



CROWD REFRESHER

TASTE THE FEELING

PROUD PARTNER OF THE





TABLE OF CONTENTS

2018 METS MEDIA GUIDETable of Contents1Community Outreach2-7Club Directory8-14
Office OF THE CHAIRMAN Office of the Chairman
FRONT OFFICE & MEDICAL Business Executives 20-24 Baseball Executives 25-29 Medical Staff/Training Staff 30-35 Mets Ambassadors 36-40 Mets Staff 41-49 Sterling Equities 49 Metropolitan Hospitality 50-51 Florida Operations 52 Kingsport Mets 52 Brooklyn Cyclones 53 Queens Ballpark Company, L.L.C 54
MANAGER & COACHES Mickey Callaway
2018 NEW YORK METS Player Biographies74-206
SCOUTING & MINOR LEAGUES Scouting Staff
Minor Leagues & Player Development Staff.
magaza

2017 YEAR IN REVIEW

Day-by-Days/Home Attendance	305-307 308 309 310
HISTORY	
Mets Hall of Fame	
Mets Retired Numbers	
The 1964 & 2013 All-Star Games	
Mets All-Star Selections Mets National Award Winners	
Mets National League Award Winners	
Mets All-Time Roster & Numerical Roster	
Mets Uniform History	
Mets Firsts: Polo Grounds, Shea, & Citi Field	
All-Time Batting/Pitching Leaders	
Single-Season Batting/Pitching Leaders	
Rookie Batting/Pitching Leaders	
All-Time Leaders	
Mets National League Leaders	
All-Time Team Statistics	364-365
Year-by-Year Records	366
All-Time Win/Loss Breakdown	367-368
Historical Records	369-376
Last Trade With	
No-Hitters & One Hitters in Mets History	
Opening Day Results/Line-Ups	
Attendance Records	
Important Dates in Mets History	
Mets vs. NL/AL Opponents	
When Was The Last Time	
Year-by-Year Pinch-Hit Home Runs	
Year-by-Year Grand Slams	422

POSTSEASON

Game by Game Results	426-460
Postseason Records	461-471

MFNIA

Mets Radio/TV	474-481
Mets on the Air	482-483
Spring Training Information	484-486
Citi Field Diagram	487
Filler Index	488
2018 Promotions	489
2018 New York Mets Schedule	490

Citi Field • Flushing, NY 11368 • 718-507-METS

MEDIA RELATIONS DEPARTMENT

718-565-4330 • mets.com • losmets.com • * * @Mets

Jay Horwitz	Vice President, Media Relations
Harold Kaufman	Exec. Director, Communications
Ethan Wilson	Director, Media Relations
Mike Passanisi	Coordinator, Media Relations
Kristin Wojcik	Coordinator, Partner Relations &
	Communications

Carlos Guillén...... Assistant, Media Relations

The New York Mets 2018 Media Guide was prepared by the Mets Media Relations Department: Jay Horwitz, Harold Kaufman, Ethan Wilson, Melissa Rodriguez, Mike Passanisi and Kristin Wojcik; and associates: Zack Becker, Will Conrad, Jasmine Gabriele, Steven Laks, James Mitchell, Charlie Mule, Dylan Rubino, Jamie Shrewsbury and Ally Winckler. Editorial assistance provided by Devon Sherwood. Design & Layout by Mike Passanisi and Emma Carroll. Cover by Emma Carroll. Photography by Marc S. Levine, Chris Kasprak, Kayla Rice, AP Photos, Getty Images, Sports Illustrated, The Baseball Hall of Fame & MLB Photos. The book was printed by Ben Franklin Press.

Statistics used in the guide were generated by the Elias Sports Bureau, MLB Advanced Media, MLB Information Systems and baseballreference.com.

Copyright 2018 Sterling Mets L.P. All rights reserved. All information is of January 26, 2018.

METS IN THE COMMUNITY

WELCOME HOME DINNER

The Mets held their annual Welcome Home Dinner presented by Alliance Building Services for the first time at Citi Field the night before Opening Day. The event raised more than \$700,000 for the Mets Foundation, which funds and promotes a variety of educational, social and athletic programs and charitable causes.

The intimate evening featured Mets
Ownership, General
Manager Sandy
Alderson and the entire
Mets roster. Comedian
and Saturday Night
Live veteran Jim Breuer
hosted a game show
featuring Mets players.

Guests had the opportunity to taste cuisine from our worldrenowned culinary partners and bid on Mets autographed memorabilia and exclusive experiences through the Amazin' Auction. After the dinner, guests were invited onto the field where they were able to walk in the Mets dugout and tour the Mets Clubhouse.







HOLIDAY SHOPPING SPREE

The Mets Foundation's Holiday Shopping Spree presented by Delta Air Lines helped 10 children from Queens experience a holiday season like never before. Mets players Amed Rosario and Dominic Smith, along with Delta volunteers, surprised the children with a \$400 Target gift card to spend on themselves and then helped the children go shopping throughout the store.

After the shopping was over, children enjoyed a pizza party and made holiday decorations with the players and Delta volunteers. The children were in for one more treat. The players surprised them again with a second \$400 Target gift card to give to their guardians to help with the holidays or basic needs of the household.





YA GOTTA READ!

The Mets partnered with Queens Borough President Melinda Katz to launch the "Ya Gotta Read!" program to help foster a love of reading in students. The pilot program was offered to 1,000 third, fourth and fifth graders at P.S. 19 Marino Jeantet, the largest elementary school in New York.

Mr. Met helped launch the program at a kick-off rally at the school. The Mets challenged the students to read one grade-level book a week and write a book report for each during the six-week program, which coincided with the start of Mets Spring Training. Students were rewarded with Mets-themed prizes after they read a certain number of books. Those who read six books or more received tickets to a Mets game! The class that read the most books won a visit from Mr. Met and a Mets player!

The students at P.S. 19 stepped up to the plate and read a total of 4,061 books. They embraced reading and hit the game-winning home run for the inaugural Mets Ya Gotta Read! program.







HURRICANE RELIEF DRIVES

In response to the devastating hurricanes that ravaged Puerto Rico, Florida and Texas, the Mets held two Hurricane Relief Drives to help those impacted by Hurricanes Maria, Irma and Harvey.

The Mets partnered with New York Governor Andrew M. Cuomo on the Empire State Relief & Recovery Effort for Puerto Rico to collect relief items at Citi Field during the last week of September. The team worked with Queens Borough President Melinda Katz to spread the word and collect donations to help those affected in Houston and Florida.

Mets fans and New Yorkers heeded the call and turned out in full force to help others in need. The Mets collected over 300,000 pounds of food, water, diapers, toiletries, paper products and more.

The supplies for Puerto Rico were sent to the island via charter planes and cargo ships. An 18-wheel truck loaded with items for Florida headed to First Data Field in Port St. Lucie where more than 60 Mets minor leaguers unloaded the supplies and distributed them to groups working with Mustard Seed assisting the community in Ft. Pierce. The second 18-wheeler bound for Texas was received by the Houston Food Bank.

The drive would not have been a success without the generosity of hundreds of New Yorkers and Mets partners including Alliance Building Services, Hain Celestial, Anheuser-Busch, Coca-Cola and Aramark.



METSGIVING









6

TURKEY GIVEAWAY

The Mets hosted their fourth annual turkey giveaway in advance of Thanksgiving, distributing 500 turkeys with the help of Uber throughout the five boroughs to help families in need. Mets infielder Wilmer Flores went door to door in Corona delivering turkeys and all the fixings for a Thanksgiving dinner, while Mets employees volunteered to hand out turkeys at various locations throughout the city.

The Mets worked with Mets Community Partner the River Fund NY to give away turkeys to families in Richmond Hill in Queens, Cayuga Centers in the South Bronx, Mets Community Partner New York Common Pantry in East Harlem in Manhattan, Project Hospitality in Staten Island and Agape Food Rescue in East New York in Brooklyn. The Mets also worked with the NYPD Community Affairs office from the 110th precinct to select 25 families who received complete Thanksgiving meals.

KIDS HOLIDAY PARTY


The Mets hosted 125 children from local Queens schools for the annual Kids Holiday party at Citi Field. The festivities included lunch, games and holiday performances from each school. Mets outfielder Brandon Nimmo dressed up as Santa while teammates Noah Syndergaard, Jerry Blevins and Kevin Plawecki served as his elves and handed out presents to the children.

COAT DRIVE

The Mets provide annual support to the New York Cares Coat Drive with their own "Warm-Up" Holiday Coat Drive at Citi Field presented by United Healthcare. Mets outfielder Michel Conforto helped welcome fans and collected coats during the Coat Drive. In total, Mets fans donated more than 1,200 coats to help those in need. Fans who donated received a pair of tickets to a Mets game.

FOOD DRIVE

The Mets and Hain Celestial teamed up for the annual Food Drive benefiting the River Fund NY, a hunger-relief organization based in Richmond Hill, Queens. Fans who donated at least 10 non-perishable items received a voucher good for two tickets to a Mets home game in 2018. The November drive generated 5,000 pounds of food.







WALTER REED

The Mets made their annual trip to the Walter Reed National Military Medical Center in Bethesda, Maryland, to say thank you to the men and women of the military and their families. Mets Chairman Fred Wilpon, General Manager Sandy Alderson and the entire team along with Mr. Met hosted a barbeque lunch at the USO Center at Walter Reed. The day featured fun and games along with a DJ and face painting for the children. The players posed for photos and signed autographs for the soldiers and listened to their experiences of life in the military.





7

CLUB DIRECTORY

OFFICE OF THE CHAIRMAN

Fred Wilpon	Chairman of the Board & Chief Executive Officer
	President
	Chief Operating Officer
	Executive Assistant to the President
Katherine Fullam	Senior Executive Assistant to the Chief Operating Officer
Karen Malin	Executive Assistant to the Chairman & CEO
Audrey Dwyer	Administrative Assistant to the President
	Administrative Assistant to the Chairman and CEO

PARTNERS & BOARD OF DIRECTORS

Fred Wilpon	Partner/Director
Saul B. Katz	Partner/Director
Jeff Wilpon	Partner/Director
Richard Wilpon	Partner/Director
Michael Katz	Partner/Director
David Katz	Partner/Director
Tom Osterman	Partner/Director
Marvin Tepper	Partner
Steve Greenberg	Director
Stuart Sucherman	Director

OFFICERS

	Chairman of the Board & Chief Executive Officer
Saul B. Katz	President
Jeff Wilpon	Chief Operating Officer
David P. Cohen	Executive Vice President & Chief Legal Officer
Lou DePaoli	Executive Vice President & Chief Revenue Officer
Mark Peskin	
Sandy Alderson	
Mike Landeen	Senior Vice President, Venue Services & Operations
	Senior Vice President, Marketing & Communications
	Senior Vice President, Baseball Operations; Assistant General Manager
Chris Brown	Vice President, Guest Experience & Venue Services
Heather Collamore	Vice President Metropolitan Hospitality
Tom Festa	
Jav Horwitz	Vice President. Media Relations
Neal Kaplan	Vice President. Deputy General Counsel
Len Labita	Vice President, Controller
Holly Lindvall	Vice President, Controller Vice President, Human Resources
Sue Lucchi	Vice President, Ballpark Operations
Haeda Mihaltses	Vice President, External Affairs & Community Engagement
Tommy Tanous	Vice President. International & Amateur Scouting
Peter Woll	Vice President, Financial Planning & Analysis
	Vice President Ticket Sales & Services

RASERALL OPERATIONS

BASEBALL OPERATIONS	
Sandy Alderson	General Manager
	Senior Vice President; Assistant General Manager
	Special Assistant to the General Manager
	Special Assistant to the General Manager
Terry Collins	Special Assistant to the General Manager
Thomas Tanous	Vice President, International & Amateur Scouting
Jim D'Aloia	Sr. Director, Professional Scouting
Chris Becerra	Sr. Director, International Scouting
	Director, Baseball Research & Development
	Director, Player Development
	Director, Minor league Operations
	Director, Team Travel
	Director, Amateur Scouting
	Director, Player Relations/Programs & Community Engagement
	Assistant Director, Pro Scouting
	Assistant Director, Player Development
	Manager, Video Operations
	Senior Coordinator, Baseball Systems
	Coordinator, Baseban Operations
Chris Pana	Analyst, Baseball Research & Development
lanine Lahov-Gonzalez	Administrative Assistant, Baseball Operations
Samile Eastly Conzulez	
MEDICAL DEPARTMENT	
Dr. David Altchek	Medical Director
	Team Physician
	Associate Team Physician
	Orthopedist
	Orthopedist
	Hand Specialist
	Primary Care Specialist
	Foot & Ankle Specialist
	Cardiologist
	Cardiologist
	Physical Therapy Specialist

CLUBHOUSE STAFF

Kevin Kierst	Clubhouse Manager
Dave Berni	
Tony Carullo	3

Mike Barwis Senior Advisor, Strength & Conditioning Dr. George Hribar Dentist Dr. Michael Jacobs Dermatologist Dr. Rock Positano Podiatrist Dr. Wayne Winnick Chiropractor Dr. Sangwoo Lee Ophthalmologist Jim Cavallini Director of Performance and Sports Science Brian Chicklo Head Trainer Joseph Golia Assistant Trainer Dustin Clarke Strength & Conditioning Coordinator Dohn Zajac Physical Therapist Dr. Derick Anderson Mental Skills Program Director

BUSINESS OPERATIONS

Lou DePaoli	Executive Vice President & Chief Revenue Officer
Brooklyn Covell	Executive Assistant, Business Operations

BUSINESS INTELLIGENCE & ANALYTICS

John Morris	Executive Director, Business Intelligence & Analytics
Douglas Joe	Database Architect
	Business Intelligence Analyst
Jon Cokorinos	Coordinator, Business Intelligence & Analytics

MARKETING & COMMUNICATIONS

	Senior Vice President, Marketing & Communications
Mark Fine	Executive Director, Marketing
	Senior Director, Social Media
	Team Photographer
	Director, Marketing
Jon Giebler	Manager, Creative Services
	Graphic Designer
Cait Buser	Graphic Designer
Devon Sherwood	Assistant, Marketing & Communications
Kayla Rice	Assistant, Photography & Creative Services
Tim Walsh	Assistant, Social Media
Jelani Wheeler	Assistant, Marketing

MEDIA RELATIONS

Jay Horwitz	Vice President, Media Relations
	Executive Director, Communications
Ethan Wilson	Director, Media Relations
Mike Passanisi	Coordinator, Media Relations
Kristin Wojcik	Coordinator, Partner Relations & Communications
	Media Relations Assistant/Translator

BROADCASTING/ENTERTAINMENT & VIDEO PRODUCTIONS

Joe DeVito	Executive Producer, Entertainment Marketing & Productions
Tim Gunkel	Executive Director, Entertainment Marketing & Productions
Lorraine Hamilton	Executive Director, Broadcasting & Events
Vito Vitiello	Producer, Entertainment Marketing & Productions
Bobby Clemens	Director, Scoreboard & Entertainment
Brendan McKeon	Manager, Video & Technology Systems
Josh Rosenman	Manager, Graphics Manager, Entertainment, Broadcasting & Events
Laura Verillo	Manager, Entertainment, Broadcasting & Events
Maurice Abbate	Senior Video Editor
Greg Alvarez	Senior Graphics & Animation Designer
Doug Dickey	
John Smagala	
Anthony Vario	Video Editor
Juan Alicea	Spanish Broadcast Coordinator
Alex Anthony	Public Address Announcer

PARTNERSHIP SALES

David Hayob	Senior Director, Corporate Partnership Sales
Bill Kain	Director, Corporate Partnership Sales
Katie Mahon	Director, Corporate Partnership Sales
Brian Glynn	Manager, Corporate Partnership Sales
	Senior Account Executive, Corporate Partnership Sales
Kellogg Adams	Account Executive, Corporate Partnership Sales

PARTNERSHIP ACTIVATION

Timothy Whang	Senior Director, Partnership Strategy & ActivationDirector, Partnership Strategy & Activation
	Director, Corporate ServicesSenior Manager, Partnership Activation
Autumn Barton	Senior Manager, Partnership Strategy
	Manager, Corporate Partnership Analytics Manager, Partnership Activation
	Manager, Partnership Activation
	Coordinator, Partnership Activation

TICKET SALES & SERVICES

Chris Zaber. Laura Maier Wade Graf. Kenny Koperda Jamie Ozure. Jarett Parver. Alan Aldwell. Christina Andrews. Michael Berman. Rich Gandolfo. Adam Vogel. Jake Winowich. Stephen Karl. Kerry Davis. Chris Annarumma. Chris Courchesne Jerry Gigante. Barry Gorman. Mark Hogan. Kyle Ingram Max Inouye. Diego Insuasty Luis Morales. Michael Parton. Eric Petersen. Mark Phillips. Nicholas Szpur Nicole Viscito. Ruell Barclay. Rich Leocadio.	Administrative Assistant, Ticket Sales & Services
Ruell Barclay	Senior Coordinator, Ticket Operations Coordinator, Ticket Fulfillment Senior Operator, Ticket Operations Analyst, Asian Development & Sales
-	•

Group Sales – Ryan Grady, Ryan Mavaro, Rick Mechanic, Jesse Paguaga, Aaron Ryley, Patrick Simon (Account Executives)

Group Services – Nicole Annese, Bridget Davidge, Casey Escarcega, Andrew Hicks, Max Johnson (Account Executives)

New Business Development – Derek Anderson, Sam Barlow, Matt Cohen, Shelby Davidson, Lou Gadaleta, Jesse Hahn, Joe Perez, Abbey Rice, Chris Sortino, Nick Suriani (Account Executives)

Season Ticket Account Services – Kaitlyn Wawryk (Senior Account Executive), Emily Campeas, Joe Casarella, Antonio Crincoli, Alexa Fletcher, Luke Floer, Sarah Kitchen, Bradley Klug, Steve Orlowski, Alex Pugliese, Tom Waterman (Account Executives)

Inside Sales Representatives – Nicolas Accardi, Joshua Franklin, Dylan Jones, Garrett Kelly, Taylor Kelly, Dom Neil, Alyssa Tencza, Jake Titlebaum, Hayley Whitcher

Ticket Services Representatives – Austin Blumstein, Stephanie Billini, Michelle Rachek

LEGAL	
	Executive Vice President & Chief Legal Officer
	Vice President & Deputy General Counsel
	Senior Counsel
	Senior Counsel
Brielle Speranzini	Administrative Assistant, Legal
HUMAN RESOURCES & ADMINIS	
	Vice President, Human Resources
	Director, Human Resources
	Manager, Employee Relations
	Benefits & Communications Specialist
	Assistant, Human Resources
	Manager, Office Services
Wendy Porter	Receptionist
EXTERNAL AFFAIRS & COMMUNI	TV ENCACEMENT
	Vice President, External Affairs & Community Engagement Executive Director, External Affairs & Community Engagement
Julianna Sabra	
Cudai Fana	
Sydni Epps	Assistant, External Affairs & Community Engagement
FINANCE	
	Vice President, Controller
	Vice President, Financial Planning & Analysis
	Assistant Controller
	Director, Accounting
	Director, Accounting
	Senior Accountant
	Senior Accountant
	Staff Accountant
	Senior Financial Analyst
	Accounts Payable Clerk
	Manager, Accounts Payable/Receivable
	Payroll Supervisor
	Payroll Clerk
	Administrative Assistant & Accounting Clerk
WELLIE GERWAFE & GUEST EVRERIENS	
VENUE SERVICES & GUEST EXPERIENCE	
	Senior Vice President, Venue Services & Operations
Chris Brown	Vice President, Guest Experience & Venue Services
	Executive Director, Venue Services
	Director, Venue Services
	Director, Venue Services
	Director, Guest Experience
	Manager, Guest Experience
	Manager, Guest Experience
	Coordinator, Venue Services
	Coordinator, Venue Services & Operations
	Coordinator, Venue Services
	Executive Assistant, Venue Services and Operations
Lacov Doloria	Assistant Vanua Sarvicas

Lacey Deloria.................Assistant, Venue Services C.J. Quackenbush......Assistant, Guest Experience

BALLPARK OPERATIONS

Sue Lucchi	Vice President, Ballpark Operations
Peter Cassano Michael Dohnert Michael Dohnert Michael Dohnert Michael Dohnert Michael Dohnert Michael	Executive Director, Building Operations
Michael Dohnert	Senior Director, Ballpark Operations
Sara Bollock	Director, Ballpark Operations
Bill Deacon	
Ann Marie Breyer	Director, Landscaping & Horticulture
Ryan Woodley	Manager, Field Operations
Brendan McAvoy	Manager, Ballpark Operations
Mike Newby	Manager, Building Operations
Michael Riconda	Senior Coordinator, Building Operations
Luis Soto	Senior Coordinator, Building Operations
Wonford Duberry	
Joe Mahon	
Charlie O'Neill	
Nicholas Lule	
Brendan Varrassi	
Casey Weiss	Administrative Assistant, Ballpark Operations
Tod Tillotson	Special Services Clerk

William Almon, Jimmy Backmann, Joe Badolato, Joe Baggia, Andrew Beggs, Eric Blassingame, John Brennan, Mike Brennan, Mario Caceres, Gerald Cadigan, Thomas Cassano, Jake Cohen, Hector Commacho, Christian Contreras, Rico Cruz, Alex Dejoseph, Eric Diaz, Sean Donohue, Jonathan Dostie, Mark Dragonette, Don Ford, Adam Goris, Mike Glanz, Brian Glennon, Davon Gray, Traronius Hathaway, Carl Johnson, Nick Kelly, Kevin Kender, Kurt Klappert, Fred Lang, Justin Lang, Frank Leone, Anthony Lucchi, Eric Mador, Jeffery Maiorino, Daniel Marino, Tim McAndrews, Mike McGroarty, Marian Mihov, Michael Medina, Justin Nadler, Scott Nagy, Charles O'Neil, Robert Ojeda, Russell Pace, Thomas Palgye, Richard Potter, Tanner Puff, Thomas Ray, Austin Renzetti, Chris Rodgers, Richard Shackleford, Gilbert South, Brian Sperazza, Jimmy Spillane, Mike Spiller Cesar Toro, Danny Tsang, Jeff Uemura, Joe Venezia, John Wachter, Timothy Wakely, Ebony Wilson

CORPORATE PROCUREMENT & PROJECT MANAGEMENT

Anthony DeVita	Senior Director, Corporate Procurement
	Project Coordinator
	Purchasing Agent
	Receiving Coordinator, Corporate Procurement
Bennett Sciacca	
Thomas Wigfall, Jr	Director, Transportation Services

INFORMATION SYSTEMS

Tom Festa	Vice President, Technology & Corporate Procurement
Eric Ramos	Senior Director, Information Technology
Robert Silver	Senior Network Engineer
Steve D'Costa	Help Desk Supervisor
Rey Ramirez	Systems Administrator
Rafael Alarcon	Administrative Assistant, Information Technology & Procurement
Donald Lora	Help Desk Technician
	Audio Visual Systems Specialist
	Technical Support Analyst
•	11 7

SECURITY


John McKay	
Sean Dean	Senior Director, Security Operations
Stephen Dillon	Director, Security Operations
Robert Thompson	
Dawn Lambert	Senior Supervisor, Security
John Bonner	Supervisor, Security
Vladimir Compre	Supervisor, Security
Robert George	Special Security
Brianna Dammers	

METROPOLITAN HOSPITALITY	
Heather Collamore	Vice President, Metropolitan Hospitality
Lisa Barbara	Director, Event Logistics, Metropolitan Hospitality
	Director, Events, Metropolitan Hospitality
	Director, Sales, Metropolitan Hospitality
	Director, New Business Development, Metropolitan Hospitality
Cathy Montalto	Assistant to VP & Office Manager, Metropolitan Hospitality
Jenny Ice	Manager, Events, Metropolitan Hospitality
Manny Ortiz	
	Coordinator, Events, Metropolitan Hospitality
Rachel Cohen	Coordinator, Event Logistics, Metropolitan Hospitality
Chelsea Greenway	Coordinator, Events, Metropolitan Hospitality
Elizabeth Meyer	
Kara Iorzullo	Assistant, Events, Metropolitan Hospitality
	Assistant, Event Logistics, Metropolitan Hospitality
QUEENS BALLPARK COMPANY	
	Vice President
Eric Saretsky	Vice President
FLORIDA OPERATIONS	
	Executive Director, Florida Operations
Clint Cure	
	Staff Accountant
	Director, Sales and Corporate Partnerships
	Director, Ticketing and Merchandise
Kasey Blair	Director, Group Sales & Community Relations
	Manager, Food and Beverage Operations
	Manager, Broadcast & Media Relations
	Executive Assistant
Jerry Lanigan	
BROOKYLN CYCLONES	
Steve Cohen	Vice President
Kevin Mahoney	General Manager
Gary J. Perone	Assistant General Manager
Billy Harner	Director of Communications
Greg Conway	Director of Ticketing
	Operations Manager
	Marketing Manager
	Community Outreach & Promotions
	Head Groundskeeper
	Account Executive
	Account Executive Account Executive
	Accounts Payable
	Administrative Assistant & Community Liaison
Tatiana Isdith	Staff Accountant

STERLING EQUITIES STAFF

Mike Tom	Manager, Information Systems
Peter Ryan	
Ralph Ardolina	
Nazarene Pascual	

OFFICE OF THE CHAIRMAN



OFFICE OF THE CHAIRMAN

FRFN WII PNN

CHAIRMAN OF THE BOARD & CHIEF EXECUTIVE OFFICER

- Elected Chairman of the Board in August, 2002.
- President and Chief Executive Officer of the Mets from 1980-2002.
- A Brooklyn, NY native who has been closely identified with baseball since his days as a youngster.
- Instrumental in bringing baseball back to Brooklyn as the Chairman of the Brooklyn Baseball Company, which owns the Brooklyn Cyclones.
- Co-founder and Chairman of the Board of Sterling Equities, Inc., a real estate firm that is involved in the acquisition, development, ownership, operations and management of commercial, residential, industrial and retail properties throughout the United States.
- Graduated from the University of Michigan.
- · Graduated from Lafayette High School in Brooklyn, where he played both baseball and basketball.
- Is a Trustee and serves on the boards of many organizations and institutions.




- Elected President of the New York Mets in August, 2002 after being a shareholder since 1980 after serving on the Board of Directors since 1986.
- Co-founder and President of Sterling Equities, Inc., where as Chief Operating Officer he directs Sterling's day-to-day operations and presides over Sterling's real estate and non-real estate affiliates and subsidiary companies.
- A Certified Public Accountant with a degree in Accounting from Brooklyn College...Attended Stuyvesant High School.
- · President and partner of the Brooklyn Baseball Company, which owns the Brooklyn Cyclones.
- Serves on the boards of many non-profit organizations and institutions, including: Brooklyn College Foundation and Jewish Association for the Services of the Aged; in addition to being Honorary Chairman of the Board of Northwell Health.



CHIEF OPERATING OFFICER


- Elected Chief Operating Officer of the New York Mets in August, 2002.
- Oversees the day-to-day Baseball and Business Operations of the club and the Mets Foundation.
- Chief Operating Officer of the Mets Development Company and Queens Ballpark Company, L.L.C., a wholly owned subsidiary of the New York Mets, responsible for the planning, design, development and construction of Citi Field.
- Is a Co-Managing Partner at Sterling Project Development, L.L.C. specializing in both new construction and the renovation of existing residential and commercial properties.
- Executive Vice President at Sterling Equities, where he is responsible for development and major building construction.
- · Serves on the board of MLB Business and Media.
- Managing Partner at New York Excelsior (NYXL), an esports franchise in Blizzard's global Overwatch League owned by the venture capital arm of Mets' owner Sterling Equities called SterlingVC.
- Active on a number of not-for-profit organizations locally and nationally.
- Received a Presidential Appointment in 2007 from President George W. Bush to the Board of the United States Holocaust Memorial Museum.
- A former catcher, he was drafted by the Montreal Expos in 1983.







PARTNERS & BOARD OF DIRECTORS



FRED WILPON
Partner/Director



SAUL B. KATZPartner/Director



JEFF WILPON Partner/Director



RICHARD WILPON Partner/Director



MICHAEL KATZ Partner/Director



DAVID KATZPartner/Director



TOM OSTERMAN
Partner/Director



MARVIN TEPPER
Partner



STEVE GREENBERG
Director



STUART SUCHERMAN
Director

	METS PRESIDENTS
President	Y ear
George Weiss	1962-1966
Bing Devine	1967
Joan Payson	
Lorinda de Roulet	1976-1979
Fred Wilpon	1980-2002
Saul B. Katz	

OFFICE OF THE CHAIRMAN STAFF



KAREN MALIN
Executive Assistant
to the Chairman & CEO



KATHLEEN RYAN Executive Assistant to the President



KATHERINE FULLAM
Senior Executive
Assistant to the Chief
Operating Officer



SHARON GATELY
Administrative Assistant to the Chairman & CEO



AUDREY DWYER
Administrative Assistant
to the President

OCTOBER 17, 1961

The National League officially awarded a New York franchise to Mrs. Joan Whitney Payson. Her partners included M. Donald Grant and G. Herbert Walker.

OCTOBER 4, 1975

Following the death of Joan Payson at the age of 72, her husband Charles Shipman Payson took over control of the club.

DECEMBER 6, 1975

Lorinda de Roulet was named president of the Mets, succeeding her mother, Joan Payson.

JANUARY 1, 1978

De Roulet was named Chairman of the Board of the Mets. She served until the club was sold in January, 1980.

METS OWNERSHIP HISTORY

JANUARY 24, 1980

Ownership of the New York Mets changed hands for the first time in the club's history when Nelson Doubleday announced that Doubleday & Co. Inc. had purchased controlling interest in the team along with Fred Wilpon, Chairman of the Board of Sterling Equities Inc. and City Investing Co. The purchase price was \$21,100,000, a then-record amount for a baseball club.

NOVEMBER 14, 1986

Nelson Doubleday and Fred Wilpon purchased the Club from Doubleday and Company, Inc.

AUGUST 23, 2002

Fred Wilpon and his Sterling Equities partners acquired Nelson Doubleday's 50 percent interest in the team.



BUSINESS EXECUTIVES

DAVID COHEN

EXECUTIVE VICE PRESIDENT & CHIEF LEGAL OFFICER

- Responsible for all legal affairs of the organization and oversees the human resources, procurement, IT and community engagement functions.
- Joined the Mets on May 22, 1995 as Legal Counsel...Was promoted to General Counsel on January 20, 1998, to Vice President on February 7, 2001, to Senior Vice President on April 15, 2003, and to Executive Vice President on September 28, 2005.
- Was associated with the law firm of Alston & Bird in Atlanta, GA from September 1989 to September 1993, specializing in antitrust law, intellectual property law and commercial litigation.
- In 1993, was appointed to the bench as an Associate Judge for the Juvenile Court of Fulton County, GA.
- Holds a Master's Degree in Law from Columbia University, a J.D. Degree, summa cum laude, from the University of Florida College of Law, and a B.B.A. in Accounting from Florida International University.
- Serves on the Board of Directors for Harlem RBI, a baseball and social service organization in East Harlem, NY.

LOU DEPAOLI

EXECUTIVE VICE PRESIDENT & CHIEF REVENUE OFFICER

- Joined the Mets on July 22, 2013 as Executive Vice President and Chief Revenue Officer.
- Is responsible for the club's marketing, communications, media relations, entertainment, creative services, ticket sales and services, ticket operations, premium seating, guest services, venue services, Metropolitan Hospitality, corporate sponsorship, and business intelligence & analytics functions.
- Prior to joining the Mets, was the Executive Vice President and Chief Marketing Officer for the Pittsburgh Pirates from 2008-13.
- Previous roles include; Executive Vice President & Chief Marketing Officer for the Atlanta Hawks (NBA), Atlanta Thrashers (NHL), and Philips Arena, Vice President of Team Marketing and Business Development at the NBA League Office, Vice President of Sales for the Florida Marlins (MLB), and Vice President of Sales for the Worcester Ice Cats Hockey Club of the American Hockey League (AHL).
- Graduated from the University of Massachusetts with a B.A. in Management of Professional Sports Organizations.
- Born in Mt. Kisco, NY, Lou resides in Westchester County with his wife, and they have two adult children.

MARK PESKIN

CHIEF FINANCIAL OFFICER

- Joined the Mets in December, 2002 as Chief Financial Officer.
- Prior to joining the Mets, Mark was the Chief Operating Officer and Chief Financial Officer of Art Capital Group, Inc., a financial services company specializing in the financing of works of art.
- From 1984-2000, he was the Managing Director-Chief Operating/Financial Officer of Schroder Real Estate Associates, L.P., a privately held pension fund advisor
- From 1974-1984 served at Price Waterhouse as a Senior Audit Manager and Director of Personnel for the New York office.
- Holds an M.B.A. in corporate finance from New York University...Graduated cum laude from the State University of New York with a B.S. in Economics.
- · Mark and his wife, Alison, reside in Long Island.





MIKE LANDEEN

SENIOR VICE PRESIDENT, VENUE SERVICES & OPERATIONS

- Promoted to Senior Vice President, Venue Services & Operations on January 26, 2012...Previously served as Vice President, Venue Services.
- In addition to leading the Mets' efforts in Food & Beverage, Merchandise and non-game day Hospitality, Landeen oversees Guest Experience, Ballpark Operations and Security.
- In addition to his day-to-day responsibilities at Citi Field, he works closely with Queens Ballpark Co. (QBC) implementing Citi Field development, designs and concepts including retail spaces at Citi Field.
- · Was highlighted by the Sports Business Journal as a 2017 Power Player Facility Manager.
- Was hired by the Mets in 2004 as Director of Promotions, Concessions and Fan Services.
- Prior to joining the Mets, Landeen worked with Aramark as Division Manager, Food and Beverages from 2001-2003, and Retail Division Manager from 1997-2001.
- Began his career in sports as an intern with the Norwich Navigators (AA) of the Eastern League in January 1995 and was promoted to Director, Merchandise and Promotions where he held that position for two years.
- Graduated from Point Park University in Pittsburgh, PA with a B.S. in Accounting...At Point Park, was an All-District baseball player for two seasons.
- · Mike currently resides in Trumbull, CT with his wife, Deana, and their son.

DAVID NEWMAN

SENIOR VICE PRESIDENT, MARKETING & COMMUNICATIONS

- · Named Senior Vice President, Marketing & Communications in 2005.
- Was Managing Director, Marketing & Communications for the United States Tennis Association from 2001-2005, leading promotion and publicity efforts for the U.S. Open.
- Previously held positions of increasing responsibility in nine seasons with NFL Properties (1992-2001), rising to Vice President, Marketing & Events...Oversaw the League's integrated strategic marketing initiatives involving sponsors, licensees and retailers.



- Held several corporate communications, affiliate, sponsorship marketing, and promotions positions with MTV from 1985-1992.
- Started his career in production, public relations and promotions positions with the New York Rangers, Madison Square Garden Network and Ogilvy & Mather.
- Graduated in 1983 from Columbia University.
- · Resides in Manhattan with his wife Lorraine.

CHRISTOPHER BROWN

VICE PRESIDENT, GUEST EXPERIENCE & VENUE SERVICES

- Named Vice President, Guest Experience & Venue Services in January, 2017.
- Responsible for developing and delivering the guest service training program as well as monitoring the overall gameday staff performance.
- In addition to supporting the Food & Beverage and Merchandise efforts, he directly oversees the Guest Services and Parking Operations.
- Previously served as Executive Director, Guest Experience from 2014-2016, Senior Director, from 2011-2013 and was named Director, prior to the opening of Citi Field in 2009.
- In 2003, was named Coordinator, Community Outreach before being promoted to Manager, Guest Experience prior to the 2006 season.
- Prior to joining the Mets Organization as a Corporate Ticket Sales Representative in 2001, he spent two seasons with the New Haven Ravens (AA) of the Eastern League.
- Graduated from the University of New Haven in West Haven, CT in 2000 with a B.S. in Business Management with a concentration in Sport Management.
- Born in Willingboro, NJ, Brown currently resides in Long Island with his wife, Jill, and two children, Shane and Victoria.

TOM FESTA

VICE PRESIDENT, TECHNOLOGY & CORPORATE PROCUREMENT

- Joined the Mets organization as Executive Director of Information Systems, Technology and Infrastructure in January, 2010...Responsible for technology at Citi Field, First Data Field in Port St. Lucie, MCU Park in Brooklyn and Sterling Equities.
- Prior to joining the Mets organization, Tom was a consultant for Queens Ballpark Company and was involved in the construction of Citi Field, overseeing the low voltage cabling installation and integration of technology within the ballpark.
- Started a consulting firm, Grae Consulting Services, LLC, in 2003, which specialized in technology and facility-related projects.
- From 2000-2003, was the Vice President of Facilities for Quick & Reilly/Fleet Securities.
- From 1990-2000, held positions of increasing responsibility working at Liberty Brokerage Investment Corp., rising to Vice President of Information Technology Administration.
- Served as President of the Board of Directors of the Wall Street Technology Association (WSTA), a non-profit association which specializes in technology within the financial services industry.
- Graduated with a B.B.A. in Marketing Management from Baruch College.

IAY HORWIT7

VICE PRESIDENT, MEDIA RELATIONS

- Named Vice President, Media Relations on February 7, 2001.
- Originally joined the Mets on April 1, 1980 as the Director of Public Relations.
- Won the Fishel Award, an award given to the top Media Relations person in baseball, in 1998.
- Honored at the Thurman Munson Award Dinner with the Munson Media Hero Award for outstanding contributions, dedication and hard work for the media community on January 30, 2007.
- From 1972-1980 was the Sports Information Director at Fairleigh Dickinson University in New Jersey...Was the SID at New York University from 1969-1972.
- Was inducted into FDU's Hall of Fame on September 15, 2007.
- Has a B.S. Degree in Journalism from New York University and a Masters Degree in History, also from NYU.
- · Lives in Clifton, NJ.

NEAL KAPLAN

VICE PRESIDENT, DEPUTY GENERAL COUNSEL

- Assists the General Counsel with all aspects of the legal operations of the organization.
- Joined the Mets on January 2, 2003 as Legal Counsel...Promoted to Senior Counsel on January 1, 2007, Deputy General Counsel on January 1, 2010, and Vice President on January 1, 2012...Interned in the Mets Legal department in 1996
- Worked for the Los Angeles law firm, Jeffer, Mangels, Butler & Marmaro from 1998-2001, where he specialized in intellectual property and entertainment litigation and worked on baseball salary arbitration cases for the Braves, Angels and Rockies...Worked for an entertainment litigation firm in Manhattan from 2001-2002.
- Graduated in 1998 with a J.D. degree, cum laude, from Harvard Law School, where he was Vice President of the Committee on Sports and Entertainment Law...Was also an Ames Moot Court semi-finalist.
- Received his B.S. in Industrial and Labor Relations from Cornell University in 1995, where in his senior year he was named a Merrill Presidential Scholar and ILR Degree Marshal.
- Neal was born and raised in Brooklyn, where he attended P.S. 236, I.S. 78, and Midwood High School, and watched Mets games with his father, Mel, and mother, Sharon...He now lives in Queens with his wife, Ginny, and their two children.





I FN I ARITA

VICE PRESIDENT, CONTROLLER

- · Named Vice President in 2003.
- Responsible for the accounting, reporting and treasury functions of the Club.
- Responsible for property and casualty and insurance risk management of the Club and club-related entities.
- Received his B.B.A. in Accounting from Adelphi University in 1982 and is a Certified Public Accountant in the State of New York.
- Served as Treasurer of the Board of Directors of Queens Parent Resource Center
- Served as a Board Member of North Shore Child and Family Guidance Center from January, 2011 through July, 2016.
- Prior to joining the club, Len was the New York Metro Region Controller of Sedgwick James of New York, Inc...Began his career with Coopers & Lybrand in their financial services group with a concentration in the insurance industry.
- Born in Brooklyn and raised in Queens, Len now resides in Long Island with his wife, Ellen, and their children.

HOLLY LINDVALL

VICE PRESIDENT. HUMAN RESOURCES & DIVERSITY

- Named Vice President, Human Resources in 2014.
- Reporting to the Executive Vice President & Chief Legal Officer, Holly
 partners with all departments of the organization to continuously improve
 the performance culture and process; creates a strong workforce where
 employees are highly engaged; facilitates performance management and
 organizational development; leads strategic decisions regarding employee
 compensation and benefit plans; develops recruiting strategies in support of
 business and diversity goals.



- Prior to joining the Mets team in 2013, Holly worked as the Corporate Director of Human Resources for HEI Hotels & Resorts, a private equity firm with over 50 hotel franchises of Marriott, Starwood and Hilton.
- She started her career in progressive Human Resources roles for Interstate Hotels & the Shaner Hotel Group from 1998-2003.
- Graduated from Drake University in Des Moines, IA with a B.S. Degree in Psychology.
- Serves as a mentor and corporate sponsor of Women in Sports and Events (WISE) as well as an
 industry expert for the Women's Sports Foundation Athlete Leadership Connection.
- · Grew up in Delafield, WI and now makes her home in Fairfield County with her husband and son.

SUE LUCCHI

VICE PRESIDENT, BALLPARK OPERATIONS

- · Named Vice President, Ballpark Operations in 2015.
- Oversees all day-to-day operations of Citi Field, including facility, grounds and field maintenance along with personnel.
- Started with the Mets as an intern in the Video Production Department in 1993.
- Was named Stadium Operations Manager in 1999 and was promoted to Stadium Manager in 2000, to Director of Stadium Operations in 2006, to Senior Director of Ballpark Operations in 2009, to Executive Director Ballpark Operations in 2012.
- Grew up in the home her grandfather built in Whitestone, NY, and still resides there with her sister, niece, nephew and two dogs.
- Graduated from St. John's University, with a B.S. in Athletic Administration.



HAFDA MIHAITSES

VICE PRESIDENT, EXTERNAL AFFAIRS & COMMUNITY ENGAGEMENT

- Was named Vice President, External Affairs on December 19, 2017...Serves as the main liaison with city, state and federal officials and oversees relations with community stakeholders.
- Joined the organization on March 3, 2014 as the Executive Director, External Affairs...Worked in former New York City Mayor Michael Bloomberg's administration from 2002-2013...Coordinated the City's relationship with Federal government, New York State government and City government.
- Appointed by Mayor Bloomberg to oversee the City's Hurricane Sandy relief
 effort on Staten Island...Spent three months on Staten Island coordinating overall community
 recovery including debris removal, housing, food and water distribution and small business services.
- Prior to the Mayor's Office, worked 15 years with the New York City Council's Finance Division in
 a variety of roles...Ultimately served as the first female Director, where she led negotiations for
 adopting the budget for the City of New York.
- Serves as a trustee of the Citizen Budget Commission and on the Queens Borough Public Library Board of Trustees and is the Board Chairperson at St. Michael's Home for the Elderly in Yonkers and a National Board Member of the Greek Orthodox Archdiocese of America, Ladies Philoptochos Society.
- Graduated from Fordham University with a Masters in Liberal Studies with a concentration in Public Administration and a Bachelors of Arts in Economics.
- · Lives with her husband, George in Bayside, Queens.

PFTFR WNII

VICE PRESIDENT, FINANCIAL PLANNING & ANALYSIS

- Joined the Mets organization in July 2015 as Vice President, Financial Planning & Analysis.
- Oversees financial analysis and planning for the Mets organization.
- Responsible for the preparation of budgets, forecasts, and other financial analyses. Partners with all departments of the organization to assist in financial planning and profitability management of their respective businesses.
- Prior to joining the club, Peter held positions of increasing responsibility at Dreamworks Animation, SKG from 2012-2015, rising to Head of Finance, Television (2013-2015).
- Held positions of increasing responsibility at Classic Media, a privately held independent entertainment company from 2002-2012, rising to Vice President of Financial Planning & Analysis.
- Began his career at Arthur Andersen L.P. in their Assurance Division, where he worked in positions
 of increasing responsibility from 1997- 2002.
- · Graduated from the State University of New York at Albany with a B.A. in Accounting.
- Peter was born and raised in Queens, and currently resides in Manhasset Hills, NY with his wife Michele, and their three children, Vincent, Alexandra, and Lucas.

CHRIS ZABER

VICE PRESIDENT, TICKET SALES & SERVICES

- Joined the Mets organization in December 2014 as Vice President, Ticket Sales & Services.
- Is responsible for leading the organization's overall ticket sales efforts, including premium seating, group tickets, game day hospitality, single-game ticket initiatives and ticket operations.
- Was Senior Director, Ticket Sales & Service for the Pittsburgh Pirates from 2009-2014...Also worked for the Atlanta Hawks and Atlanta Thrashers, Denver Nuggets and Colorado Avalanche, Charlotte Hornets and New Orleans Hornets in various ticketing leadership roles.
- Began his career in sports with the Carolina Panthers in their Marketing & Communications Department.
- · A native of DuBois, PA, Chris is a graduate of the University of North Carolina at Chapel Hill.
- · Chris and his family reside in Westchester.





BASEBALL EXECUTIVES

SANDY ALDERSON GENERAL MANAGER

- Richard "Sandy" Alderson joined the Mets on October 29, 2010 as the 12th General Manager in franchise history.
- Was honored as the 2015 Baseball America Executive of the Year.
- Served as a special consultant to Baseball's Commissioner for Latin America from March 2010 until his hiring by the Mets...In this position he was responsible for leading baseball's efforts to address identity fraud and other baseball issues in Latin American countries.
- In April 2005, returned to the front office and became Chief Executive
 Officer of the San Diego Padres and served in that role until March 2009...
 During his four years in San Diego, he led the franchise to back-to-back
 playoff appearances for the first time in club history (2005 & 2006) after winning the National
 League West Division title both seasons...Was responsible for the club's daily business and baseball
 operations.
- From 1998-2005, was Major League Baseball's Executive Vice President of Baseball Operations...
 Oversaw baseball operations, umpiring, on-field operations, security and facility management...
 Helped baseball expand internationally, securing MLB's participation in the historic games with the Cuban National Team in 1999 and the 2000 Summer Olympics, where Team USA won the Gold Medal in Sydney, Australia...He also aided in the creation of MLB academies in Australia, Italy and Compton, CA.
- Was the architect of the Oakland Athletics teams that won three consecutive American League pennants from 1988-1990 and won the World Series in 1989...Served as General Manager from 1983-1997 and President from 1993-1995 and again from 1997-1998.
- Before joining the Athletics, practiced law in San Francisco, working for Farella, Braun & Martell...
 Left private practice in October 1981 to join the Athletics as their General Counsel and was named
 Vice President, Baseball Operations in
- Taught undergraduate and MBA sports business courses at the University of California, Berkeley during 2009 and 2010...The Haas School of Business classes examined sports business and marketing practices in the global marketplace.

September 1983.

- Received his bachelors degree from Dartmouth College in 1969...Graduated from Harvard Law School in 1976.
- Served as a Marine Infantry Officer for four years with a tour of duty in Vietnam.
- Born in Seattle, WA, he and his wife, Linda, have two adult children and five grandchildren.

METS GENERAL MANAGERS

George Weiss	1962-1966
Bing Devine	1967
Johnny Murphy	
Bob Scheffing	1970-1974
Joe McDonald	1975-1979
Frank Cashen	1980-1991
Al Harazin	1992-1993
Joe McIlvaine	1993-1997
Steve Phillips	1997-2003
Jim Duquette	2003-2004
Omar Minaya	2004-2010
Sandy Alderson	2010-present

INHN RICCO

SENIOR VICE PRESIDENT, BASEBALL OPERATIONS & ASSISTANT GENERAL MANAGER

From 1996 until April 2004, was the Director, Contract & Salary

- Was promoted to Senior Vice President, Baseball Operations on December 20, 2016...Promoted to Vice President on May 7, 2009...Joined the Mets as the Assistant General Manager on April 15, 2004 after 12 years working in the Baseball Commissioner's Office in a variety of roles.
- Administration for Major League Baseball...In that position, managed all non-legal functions of the Labor Relations Department...In addition, worked with club General Managers and Assistant General Managers ensuring compliance with the collective bargaining agreement, assisting them with the interpretation of the agreement and advising them of upcoming deadlines...Also was the primary assistant to the Vice President, General Counsel Labor in both Salary Arbitration and the Rule 4 support programs.
- His other duties at the Commissioner's Office included conducting player salary analysis, providing clubs with contract proposals upon request, overseeing the administration of the Competitive Balance Tax rules, calculating player salaries, club payments and taxes owed and representing MLB in negotiations with the Players Association over issues that affect the major league rules.
- Served as the Supervisor-Manager, Contract & Salary Administration for the Commissioner's Office from 1999-2003.
- From 1996-1998, assisted in the administration of the collective bargaining agreement between the 30 major league clubs and the Players Association as a Contract Administrator.
- Was the Director of Waivers and Records for the American League from 1992-1996...Began his baseball career as an Assistant Public Relations Director during the 1992 season.
- Graduated from Villanova University in 1990 with a Bachelor of Arts in Communications and a minor in Business.
- John, 49, and his wife, Blakely, make their home in Cedar Grove, NJ with their three children, Chamberlain, Lillyanna and Olivia.

J.P. RICCIARDI

SPECIAL ASSISTANT TO THE GENERAL MANAGER

- Named Special Assistant to GM Sandy Alderson on November 2, 2010.
- Worked as a baseball analyst for ESPN during the 2010 season.
- Hired as the fourth General Manager in Blue Jays history on November 14, 2001...Remained in that position through the 2009 season.
- Member of the selection committee for the gold-medal winning 2000 United States Olympic Baseball team.
- Moved to the position of Director of Player Personnel for the Oakland Athletics in 1999...Was responsible for major league scouting, trade evaluation and advising the Baseball Operations department.
- Became Oakland's Special Assistant to the General Manager in 1996 and worked under two General Managers: Alderson and Billy Beane.
- In 1994, was the Athletics National Crosschecker.
- · Moved to the position of East Coast Scouting Supervisor for Oakland after the 1992 season.
- From 1986-1992, was with Oakland as a New England Area Scout and minor league instructor.
- Worked in the Milwaukee organization in 1985, acting as a coach for Helena (A) of the Pioneer League.
- · Served as a coach for Oneonta (A) of the NY-Penn League in the Yankees' system from 1982 to 1984.
- Played two seasons in the New York Mets' organization after signing as a non-drafted free agent...In 1980, he was a teammate of current A's Executive Vice President of Baseball Operations Billy Beane with Little Falls (A) of the New York-Penn League...His second season was with Shelby (A) of the South Atlantic League.
- Attended St. Leo University (FL)...Inducted into the school's Athletic Hall of Fame in 2003.
- Graduated from St. Peter Marian High School (MA) in 1977 where he played baseball and basketball...
 Won a state title in baseball with former Red Sox catcher Rich Gedman...Inducted into St. Peter Marian's Hall of Fame in 2008.
- Coached high school basketball at Holy Name High School in Worcester, MA for 11 years, taking them to three state finals.
- · His father, John, played professionally in the Red Sox organization.
- John Paul (J.P.), 58, and his wife of 31 years, Diane, have two sons, Dante (21) and Mariano (19).



NMAR MINAYA

SPECIAL ASSISTANT TO THE GENERAL MANAGER

- Begins his first year as Special Assistant to Mets General Manager Sandy Alderson...Was named to his current role on December 22, 2017.
- This will be his third tour of duty with the Mets...Worked for the club from September 23, 1997-February 11, 2002 where he was a Senior Assistant General Manager who was responsible for overseeing the Mets International Scouting Department...Returned to the organization on September 30, 2004 as the team's General Manager, a role he held until October 4, 2010.
- Spent the last three years as the Senior Advisor to the Executive Director for the Major League Baseball Players Association.
- In his new role, Omar will be involved in scouting and player development...He will also consult on player acquisitions and serve as a community ambassador.
- Became baseball's first Hispanic General Manager when he was appointed by Major League Baseball as the Vice President and General Manager of the Montreal Expos on February 12, 2002.
- Also was the San Diego Padres' Vice President of Baseball Operations from December 11, 2011-January, 2015.
- Worked for the Texas Rangers from 1985-1997 in the scouting department.
- Was a member of the selection committee for the United States Olympic and Pan-American baseball teams in 2000 when both won gold medals.
- Omar, 59, was born in the Dominican Republic and grew up in Queens where he played baseball as a catcher at Newtown High School in Elmhurst...His number (21) was retired in 1999.

TFRRY COLLINS

SPECIAL ASSISTANT TO THE GENERAL MANAGER

- The Mets went 551-583 (.486) under his leadership from 2011-2017...Ranks second in team history in wins, trailing only Davey Johnson (595).
- Managed more games than any other manager in team history (1,134)...
 Johnson is second (1,012)...Became the second manager in team history to guide the Mets to consecutive playoff appearances (2015-2016)...Also Bobby Valentine (1999-2000).
- Managed the 2016 NL All-Star team in San Diego.
- Named the NL Manager of the Year by The Sporting News and was third in the NL Manager of the Year voting by the BBWAA after leading the Mets to the World Series in 2015.
- Has a 997-1015 (.496) record in 2,012 major league games.
- Joined the Mets in 2010 as a Minor League Field Coordinator overseeing all on-field aspects of the Mets' Minor League Spring Training, mini camps, and Fall Instructional League...Was responsible for all phases of the Mets' minor league operations, including instruction, discipline, and player and staff evaluations.
- Spent six years as a major league manager, leading the Anaheim Angels and Houston Astros to winning records and second place finishes in his five full seasons...Managed the Angels from 1997-1999 and the Astros from 1994-1996.
- Served as the manager of the Orix Buffaloes in Japan's Nippon Professional Baseball League from 2007-2008.
- Guided Team China in the 2009 World Baseball Classic to its first tournament victory.
- Was the Director of Player Development for the Los Angeles Dodgers from 2005-2006 after serving as the Dodgers' Field Coordinator from 2002-2004.
- Was the third base and bullpen coach for the Tampa Bay Rays in 2001...Served as an advance scout
 with the Chicago Cubs in 2000...Was the Pittsburgh Pirates bullpen coach from 1992-1993.
- Managed 11 years in the minors from 1981-1991 with Lodi (A), Vero Beach (A), San Antonio (AA), Albuquerque (AAA) and Buffalo (AAA).
- A former minor league shortstop, he played 10 seasons in the minors with the Dodgers from 1974-1978, 1980 and 1984 and the Pirates from 1971-1973....Was originally drafted by Pittsburgh as a shortstop in the 19th round of the June, 1971 Free Agent Draft.
- A native of Midland, MI, he graduated from Eastern Michigan University in 1971 and was twice named to the NAIA Collegiate World Series All Tournament team in 1968 and 1970.
- · Was inducted into EMU's Hall of Fame in 1995.
- Terry and his wife, Deborah, make their home in Midlothian, VA.



TOMMY TANDUS

VICE PRESIDENT, INTERNATIONAL & AMATEUR SCOUTING

- Named the Vice President of International and Amateur Scouting in December of 2016
- Was the Mets Scouting Director from November, 2011 through November, 2016.
- Served as Mets Special Assignment Scout in 2011, overseeing both professional and amateur talent for the organization.
- Before joining the Mets, spent six years with the Toronto Blue Jays as a National Crosschecker (2006-2010) and Area Supervisor (2004-2005).
- In 2003 served as an Area Supervisor for the Texas Rangers.
- From 1996-2002 was an Area Supervisor for the Milwaukee Brewers.
- Played shortstop for both the Community College of Rhode Island and American International College, advancing to the College World Series with both programs.

BRIAN SMALL

DIRECTOR, TEAM TRAVEL

- Joined the Mets on January 3, 2011.
- Prior to joining the club, served nearly 20 years at the major league executive level for the Milwaukee Brewers and MLB Commissioner's office.
- Was the Manager of Waivers and Player Records for Major League Baseball after the League offices were consolidated in 2000 and remained in that position until 2007.
- Returned to the American League office in 1998 as the Director of Waivers and Player Records overseeing the administration of player transactions, contracts, and the major league rules.
- Recruited by the Milwaukee Brewers in 1991 for the newly created position of Director of Baseball Administration, a position with duties ranging from salary arbitration preparation to Spring Training accommodations for minor leaguers.
- Served as Assistant Public Relations Director in the American League office from 1990-1991.
- Is a graduate of Stanford University with a degree in Quantitative Economics and is a certified fitness trainer.
- Brian is single and resides in Hackensack, NJ.





AND THE NAME IS...

The name Mets was judged by club owner Joan Payson as the one that best met five basic criteria:

- 1. It met public and press acceptance;
- 2. It was closely related to the team's corporate name (Metropolitan Baseball Club, Inc);
- 3. It was descriptive of the Metropolitan area;
- 4. It had a brevity that delighted copy readers everywhere;
- 5. It had historical background, referring to the Metropolitans of the 19th century American Association.

Other names considered included Rebels, Skyliners, NYBs, Burros (for the five boroughs), Continentals, Avengers...As well as Jets and Islanders, names that would eventually find their way into the New York sports scene.

CLUBHOUSE STAFF

KEVIN KIERST EQUIPMENT MANAGER

- Entering his eighth year as Mets equipment manager and 28th in the Mets organization...Previously served as the Mets Minor League Equipment Manager for eight years (2003-2010) and for 12 years as the equipment manager with the Mets Triple-A affiliate in Norfolk, VA.
- Has been a bat boy, clubhouse manager, equipment manager and minor league equipment coordinator; with stops in Norfolk, VA (1991-2002), Nashville, TN (1990), Dunedin, FL (1989), Knoxville, TN (1985-1988), Florence, SC (1984) and his hometown of Auburn, NY (1975-1983).
- Was also a veteran professional ice hockey official in both the American and East Coast Hockey Leagues and was selected to work the 1993-1994 ECHL All-Star Game.
- Named 2015 National League Clubhouse Manager of the Year by the Major League Baseball Clubhouse Managers Association.
- Kevin, 53, resides in Port St. Lucie, FL with his wife Dawn, daughter Kayla and son Kyle.

DAVE BERNI

ASSISTANT CLUBHOUSE MANAGER

- Begins his 21st season with the Mets.
- Was named the assistant home clubhouse manager in January, 2007 after working as a clubhouse attendant from 2002-2006.
- Added the responsibilities of overseeing the Umpires Room in 2011.
- Joined the Mets in 1998 as a bat boy/ball boy...Held that position until 2001.
- · Attended St. Francis Preparatory High School in Fresh Meadows, NY.
- Graduated from St. John's University with a B.S. in Sports Management and a minor in Business Management in 2003.
- Has finished two New York City marathons...In 2015, he ran on behalf of The Bulldogs Care Foundation, which helps disadvantaged children through sports...In 2016, he ran on behalf of Joe Torre's Safe at Home Foundation.
- · Has a daughter, Isabella, and lives in Glen Oaks, NY.

TONY CARULLO VISITING CLUBHOUSE MANAGER

- Entering his 50th season with the Mets.
- Was the visiting team bat boy from 1969-1973...Became the Assistant Visitor's Clubhouse Manager in 1974...Was promoted to his current position in October, 1975.
- · Received his B.B.A. in business from Baruch College in 1977.
- Selected as the Visiting Clubhouse Manager of the Year in 2004 by the Major League Baseball clubhouse managers.
- Carullo, 63, is a native of Astoria, Queens and graduated from Mater Christi High School.
- Tony, who now resides in College Point, NY, is single and enjoys fishing, collecting wine, attending
 the Opera, as well as the ballet, and watching old movies.





MEDICAL STAFF

DR. DAVID ALTCHEK MEDICAL DIRECTOR

- Returned to the Mets as the Medical Director in 2005.
- Was Head Team Physician for the New York Mets organization from 1991-2001.
- Matriculated to Cornell University Medical College in 1978, having graduated from Columbia College summa cum laude...Graduated from Cornell University Medical College in 1982 and was awarded the T. Campbell Thompson Award for outstanding achievement in orthopedic surgery.
- Pursued his entire surgical career at The New York Hospital-Cornell
 University Medical College...Beginning in 1982, he did his surgical internship at The New York
 Hospital under the direction of Dr. Thomas Shires and participated in the Laboratory of Shock
 Trauma during the summer of 1983.
- Went on to do a Residency in Orthopaedic Surgery at the Hospital for Special Surgery and subsequently pursued a fellowship in Sports Medicine and Shoulder Surgery under the direction of Dr. Russell F. Warren from 1987 to 1988.
- In 2003, received the John Jay Award for Distinguished Professional Achievement, the highest honor bestowed by Columbia University to its alumni...Consequent to that, in November 2003, he received the honor of being named one of the top 250 alumni of all time by the Columbia University student body.
- Served as the Co-Chief of the Sports Medicine and Shoulder Service at the Hospital for Special Surgery from 2005-2014.
- Professor of Clinical Orthopaedic Surgery at Weill Medical College at Cornell University since 2005.
- Has been the author and co-author of approximately 100 publications in referred medical journals...
 Has been the author and co-author of 30 books and book chapters and has made over 400 presentations at scientific meetings throughout the world.
- Served as the North American Medical Director of the professional men's tennis tour (the ATP Tour) and has served in the past as the Assistant Medical Director for the U.S. Open.
- Serves on numerous committees for the Hospital for Special Surgery, including Quality Assurance and Planning.
- Served as Team Physician for the United States Davis Cup Team from 1999-2003.
- Is an active member of the following organizations: American Medical Association, American
 Orthopaedic Society for Sports Medicine, American Shoulder and Elbow Society, the Arthroscopy
 Association of North America, the U.S. Olympic Sports Medicine Society, NY County Medical
 Society, American College of Sports Medicine, NY State Society of Orthopaedic Surgeons, American
 Orthopaedic Association, International Society of Arthroscopy, Knee Surgery & Orthopaedic Sports
 Medicine, Sports Medicine Society, Medical Society of the State of New York and the Eastern
 Orthopaedic Association...Is a fellow of the American Academy of Orthopaedic Surgeons, having
 been board certified in 1990.
- Resides in Manhattan, NY with his wife, Anne.

THE METS LOGO



The circular Mets logo was unveiled on November 16, 1961 and has gone virtually unchanged throughout the history of the club. The shape of the insignia, with its orange stitching, represents a baseball, and the bridge in the foreground symbolizes that the Mets, in bringing back National League baseball to New York, represent all five boroughs. It's not just a skyline in the background, it has special meaning. At the left is a church spire, symbolic of Brooklyn, the borough of churches. The second building from the left is the Williamsburg Savings Bank, the tallest building in Brooklyn. Next is the Woolworth Building. After a general skyline view of midtown comes the Empire State Building. At the far right is the United Nations Building.

DR. STRUAN COLEMAN TEAM PHYSICIAN

- Is an ABOS Board Certified orthopedic surgeon and a member of the Sports Medicine and Shoulder Service at the Hospital for Special Surgery.
- Graduated with Honors from Harvard College in 1988 where he received an A.B. in Biochemistry and was a member of the men's varsity heavyweight crew team...Matriculated to Oxford University in 1988 on an Overseas Research Scholarship where he received a D. Phil in Biochemistry in 1991.
- Received his M.D. from Columbia College of Physicians and Surgeons in 1995 and was voted a member of the AOA Society.
- Completed a surgical internship at New York Presbyterian Hospital in 1996, followed by a Residency
 in Orthopedic Surgery at the Hospital for Special Surgery from 1996 to 2000...Went on to complete
 a fellowship in Sports Medicine at the Hospital for Special Surgery in 2002 under the direction of Dr.
 Thomas Wickiewicz and Dr. Russell F. Warren.
- Is an author and co-author of numerous scientific papers that appear in peer-reviewed medical journals...Is also the author and co-author on a number of book chapters and invited articles.
- Dr. Coleman lives in Locust Valley, NY with his wife, Isobel, and their five children.

DR. ANDREW PEARLE ASSOCIATE TEAM PHYSICIAN

- Is an ABOS Board Certified orthopedic surgeon and member of the Sports Medicine and Shoulder Service at the Hospital for Special Surgery.
- Has been an associate Team Physician for the New York Mets since 2005.
- Graduated magna cum laude from Amherst College, where he captained the rugby team...Attended Stanford University Medical School.
- Upon joining the staff at the Hospital for Special Surgery, he founded the Computer Assisted Orthopedic Surgery Center and has pioneered the use of navigation and robots for knee surgery.
- Has authored over 150 papers and spoken nationally and internationally on the use of computerassisted techniques for knee and shoulder surgery.
- Recently chaired an NIH symposium of national and international experts on use of computer assisted surgery in orthopedics.
- Dr. Pearle lives in Rye, N.Y. with his wife and four children.





MEDICAL CONSULTANTS



DR. ANIL RANAWAT
Orthopedist



DR. JOSHUA DINES
Orthopedist



DR. JONATHAN DELAND Foot & Ankle Specialist



DR. LAWRENCE INRA Cardiologist



DR. LAWRENCE LEVIN
Cardiologist



DR. JAMES KINDERKNECHT Primary Care Specialist



DR. RICHARD COHEN
Internal Medicine Specialist



DR. BERNARD RAWLINS
Spine Specialist



DR. HOWARD ROSENBERG Infectious Disease Specialist



DR. MICHELLE CARLSON
Hand Specialist



TERRANCE SGROI Physical Therapist



DR. GEORGE HRIBAR Dentist



DR. MICHAEL JACOBS

Dermatologist



DR. ROCK POSITANO Podiatrist



DR. WAYNE WINNICK Chiropractor



DR. SANGWOO LEE Ophthalmologist

IIM CAVALLINI

DIRECTOR OF PERFORMANCE AND SPORTS SCIENCE

- Was named the Mets Director of Performance and Sports Science on January 23, 2018.
- For the last three years he was the Director of Performance for the United States Army Special Operations Command at Fort Bragg, NC...He recruited, managed and led an elite team of high performance professionals which included performance coaches, athletic trainers, dietitians, sports scientists and cognitive performance coaches.
- Also oversaw all aspects of the performance program, which included
 performance coaching, testing and monitoring performance nutrition, cognitive performance and
 the reconditioning of injured operators...Coached the operators in all aspects of performance
 training, speed, strength and power development, multi-directional movement skill and energy
 system development.
- Has collaborated with the medical, physical therapy and psychology teams to develop a
 performance rehabilitation mythology.
- From 2010-2015, he managed a world-class performance training facility for the United States Army Special Operations Command, including performance coaching, testing, monitoring and reconditioning.
- Was the Assistant Strength and Conditioning Coach at the University of Virginia from August, 2007-December, 2009...Lead Performance Coach for men's lacrosse, wrestling, women's volleyball, field hockey and golf.
- Served as the Assistant Strength and Conditioning Coach at the University of Iowa from August, 2005-August, 2007...Worked with women's soccer, men's track and field, men's golf, women's volleyball, field hockey and rowing.
- Was the Graduate Assistant Strength and Conditioning Coach at Ball State for women's soccer, men's and women's tennis and women's track from August 2003-August, 2005 and was the Assistant Strength and Conditioning Coach at Drexel University for 16 Division 1 athletic teams from September, 2002-August, 2003.
- Received a Master of Science in Sport Biomechanics in 2005 from Ball State University and a Bachelor of Science in Exercise Science from Ithaca College in 2000.
- Jim and his wife, Jaclyn, have two boys, Ivan and Anders, and resides Whispering Pines, NC.

BRIAN CHICKLO HEAD TRAINER

- Begins his 20th year in the Mets organization and his first as the Mets Head Trainer...Spent the previous six years as the Mets Major League Assistant Athletic Trainer.
- Served as the Minor League Medical Coordinator in 2011...Spent the previous nine seasons as the trainer for the Mets Triple-A affiliates in Norfolk, New Orleans and Buffalo.
- Selected by the Professional Baseball Athletic Trainers Society as the 2008 Pacific Coast League's Athletic Trainer of the Year.
- Was the Head Trainer for St. Lucie (A) of the Florida State League in 2001.
- Worked as the Head Trainer at Capital City (A) of the South Atlantic League in 2000 and held a similar position with Pittsfield (A) of the New York-Penn League in 1999.
- Began his career in professional baseball with an internship for Las Vegas (AAA) of the Pacific Coast League in 1998.
- Graduated from Shenandoah University in 1995 with a Bachelor of Science in Kinesiology...Also earned an MS degree in Sports Injury Management from UNLV in 1998.
- · Brian, 46, and his wife, Ashley, reside in Tega Cay, SC with their son, Dalton and daughter, Collins.





JOSEPH GOLIA ASSISTANT TRAINER

- Enters his first season as the major league assistant trainer and his 13th in the organization...Spent the 2017 season as the Mets Minor League Medical Coordinator.
- Was the athletic trainer at Triple-A from 2011-2015 and held the same position with Binghamton (AA) from 2006-2010.
- Began his Mets training career with Brooklyn (A) of the New York-Penn League.
- Served as the head athletic trainer for the Surprise Rafters of the Arizona Fall League in 2009...Held the same position with Peoria in 2008.
- Worked as the trainer for the College of Charleston from 2002-2005.
- Was the athletic trainer for the Villanova baseball team from 2000-2002.
- Served as a minor league trainer for Trenton (AA) of the Eastern League in 2002, the Boston Red Sox affiliate.
- Graduated from West Virginia Wesleyan College, majoring in Sports Medicine, before going on to earn his master's degree in exercise and physical education from The Citadel.
- Joseph, 40, is married with two children and makes his offseason home in Charleston, SC.

DIISTIN CLARKE

STRENGTH & CONDITIONING COORDINATOR

- Enters his fourth season as the New York Mets Strength and Conditioning Coach and will be entering his eighth season in the organization.
- In his previous seasons, he has worked with the Gulf Coast Mets, Binghamton Mets and Las Vegas 51's.
- Prior to joining the Mets organization, he worked with University of Michigan football strength and conditioning, Lafayette College, and Drexel University strength and conditioning programs.
- Certified Registered Strength and Conditioning Coach NSCA, Certified Strength and Conditioning Specialist NSCA.
- Received his Masters in Exercise Science and Bachelor's in Exercise Physiology from East Stroudsburg University in Pennsylvania.
- · Currently resides in Port St. Lucie, FL.

JOHN ZAJAC

PHYSICAL THERAPIST

- Became the Mets Physical Therapist / Assistant Strength Coach in 2009.
- Was the Mets Rehabilitation Coordinator in Port St. Lucie, FL. 2007-2008.
- Has over 20 years as an outpatient physical therapist, having worked in and managed rehabilitation clinics throughout the United States.
- Completed his Doctorate in Physical Therapy from The College of St. Scholastica in Duluth, MN, (12/17/12).
- Certified by the APTA as an Orthopedic Clinical Specialist (OCS) and Sports
 Clinical Specialist (SCS)...In addition is certified by the NSCA as a Strength and Conditioning
 Specialist (CSCS).
- Also certified by the NASM as a Corrective Exercise Specialist (CES) and Performance Enhancement Specialist (PES).
- Graduated from Villanova University in 1990 with a Bachelors of Science Comprehensive Degree with minors in Mathematics and Business.
- Received his M.S degree in Physical Therapy from Widener University in 1996.
- · Originally from Philadelphia, PA, John now resides in Port St. Lucie in the community of Tradition.





MIKF BARWIS

SENIOR ADVISOR FOR STRENGTH & CONDITIONING

- Was appointed the Mets Senior Advisor for Strength and Conditioning on October 2, 2014...In his role, he serves as an advisor to the organization's Major League and Minor League strength and conditioning staffs.
- Is the founder and CEO of the Barwis Methods, an international conglomeration of training centers, manufacturing and distribution companies and affiliated charities related to strength and conditioning, human performance, and injury recovery.
- Served as a Strength & Conditioning Consultant for the Miami Dolphins in 2014.
- · Has trained over 1,000 Olympic and professional athletes in over 40 sporting events.
- Is featured on the Discovery Channel television show American Muscle, which features his work with professional athletes and people with disabilities.
- Speaks and consults with Fortune 500 companies and government agencies and is routinely featured on major media outlets.
- Is a Certified Strength and Conditioning Specialist and Registered Strength and Conditioning Coach Emeritus (indicating 20 years of experience) by the National Strength and Conditioning Association (NSCA).
- Has coached 38 National Strength and Conditioning Association (NSCA) All-Americans and was one
 of 10 coaches to receive the Bronze Award from the NSCA certification commission.
- He has been published in numerous journals, magazines, newspapers, written several books, training manuals, and produced a library of training materials and videos.
- From December 2007-January 2011, served as Director of Strength & Conditioning at the University
 of Michigan for football, ice hockey, softball, wrestling, and men's soccer.
- From 2000-2007, served as the Director of Strength & Conditioning at West Virginia University, where he designed and implemented programs for all 21 varsity sports.
- Earned his undergraduate degree in Exercise Physiology from the School of Medicine at West Virginia University and his Master's Degree in Athletic Coaching with an emphasis in Strength and Conditioning.
- Wrote and taught Master's/Undergrad curriculum in Strength and Conditioning as an adjunct professor at West Virginia.



METS AMBASSADORS

INHN FRANCO

- Returns for his ninth season as a Club Ambassador for the Mets.
- Inducted to the Mets Hall of Fame on June 3, 2012.
- Makes appearances for the club's community relations, marketing and media relations departments.
- Pitched in the major leagues for nearly 22 years (1984-2005) with the Cincinnati Reds, Mets and Houston Astros...Fashioned a 2.89 ERA in 1,245.2 innings.
- Is fourth all-time on the career saves list with 424...Has more saves than any lefthanded pitcher in history...Also has appeared in 1,119 games, third on the career list.
- Saved 30 or more games eight times, including 39 in 1988.
- Selected to four All-Star Games (1986, 1987, 1989 and 1990)...Also won two Rolaids Relief Man Awards (1988 and 1990).
- · Named the Mets captain on May 4, 2001.
- · Honored on the Mets 40th Anniversary All-Amazin' team.
- A native of Brooklyn, NY, he graduated from Lafayette High School and pitched collegiately at St. John's University...Threw two no-hitters as a freshman.
- Was presented a distinguished service award from the Fire Department of New York for his efforts assisting the FDNY and their families after 9-11.
- In addition, he has been honored by the Thurman Munson Dinner, the Catholic Youth Organization, the New York Baseball Writers Association, St. John's University and the Phi Delta International Fraternity Lou Gehrig Dinner for his work in the community.
- John and his wife, Rose, have three children: Nicole, John James (J.J.) and Ella...J.J. was an infielder
 at Brown University and is currently in the Mets minor league system.



MIKF PIA77A

- Mike Piazza, who was inducted the into Baseball Hall of Fame in 2016 and is regarded as the greatest hitting catcher in the history of the game, begins his second season as a Mets Club Ambassador.
- He reinvigorated the franchise when he was acquired from the Florida Marlins on May 22, 1998...Hit 427 home runs during his career, 396 coming as a catcher, the most in Major League Baseball history.
- Inducted into the Mets Hall of Fame in 2013 and his number #31 was retired on July 30, 2016, becoming the second player to have number retired joining Tom Seaver.
- Was a 12-time All-Star, won 10 Sliver Sluggers (the most by any catcher) and was the 1993 National League Rookie of the Year.
- He was the MVP of the 1996 All-Star Game which was played in his hometown of Philadelphia...Went 2-3 with a double, home run and two RBI.
- Led the Mets to the 2000 World Series and the 1999 NLCS.
- Had a .545 career slugging percentage, the best all-time among catchers and hit .308 during his
 career, the eighth-best mark among backstops.
- Ranks third in team history in home runs (220), third in RBI (655), first in slugging (.542) and fourth in batting average (.296).
- Cracked his 352nd home run as a catcher on May 5, 2004 off San Francisco's Jerome Williams to break Carlton Fisk's mark for home runs as a catcher.
- Set a team record with 124 RBI in 1999...Belted 40 home runs that season, the third-most in team history...Had a .614 slugging percentage in 2000, the highest single-season mark in franchise history.
- Hit a dramatic eighth-inning home run on September 22, 2001 to beat the Braves, 3-2, in the first sporting event in New York City following the 9-11 attacks.
- Batted .308, with 344 doubles, 427 home runs, 1,335 RBI and .545 slugging percentage during his 16-year career with the Dodgers, Marlins, Mets, Padres and Athletics...He was selected in the 62nd round of the 1998 draft by the Dodgers on the advice of family friend Tommy Lasorda.
- Piazza will continue to visit the Mets during Spring Training for a few days to offer personal instruction to Mets catchers.
- Represents the Mets at Corporate Partnership and charitable events.
- Caught the ceremonial first from Tom Seaver in the last game at Shea Stadium and in the first game at Citi Field.
- Is the majority owner and President of the A.C. Reggiana 1919 soccer team that plays in Italy.
- · Mike and his wife Alicia have three children, two daughters, Nicoletta and Paulina and a son, Marco.

MOST HOME RUNS HIT BY A METS OPPONENT

Willie Stargell60	Willie Mays39	Jimmy Rollins33
Mike Schmidt49	Chase Utley39	Dale Murphy32
Chipper Jones49	Barry Bonds38	Tony Perez30
Ryan Howard48	Andre Dawson36	Joe Torre30
Willie McCovey48	Giancarlo Stanton35	Gary Sheffield30
Hank Aaron45	Billy Williams34	
Pat Burrell42	Dick Allen33	

TOM SFAVER

- Tom enters his 13th year of service in the role of Club Ambassador for the Mots
- The Hall of Famer won the first of his three Cy Young Awards in 1969, when
 he posted a 25-7 record with a 2.21 ERA...Helped Manager Gil Hodges' club
 capture the World Series in miraculous fashion...New York defeated Atlanta in
 the National League Championship Series and topped Baltimore in the World
 Series in five games...Was voted Sports Illustrated's Man of the Year in 1969.
- In 1992, earned election to Baseball's Hall of Fame...Became the 37th player to be elected in his first year of eligibility receiving 425 out of a possible 430 votes (98.84 percent), the second highest percentage in Hall of Fame history, behind Ken Griffey, Jr. (99.3 percent).
- The most popular and beloved player in Mets history, Tom's #41 was retired by the team on July 24, 1988 when he was inducted into the Mets Hall of Fame...Was the first player in team history to have his number retired.
- Rejoined the team in 1999 in the role of broadcaster, marketing and community outreach
 representative and special instructor during spring training...At the conclusion of the 2005 season,
 retired from his broadcasting duties to focus full-time on his vineyard...He produces GTS Wine in
 Calistoga, CA where he makes his home with his wife, Nancy.
- The fortunes of the franchise took a dramatic turn when Seaver was awarded to the Mets in April, 1966 when a special lottery was held after an earlier contract he signed with the Braves was voided...His major league career began in 1967 with the Mets...Won 16 games with a 2.76 ERA and was the National League Rookie of the Year.
- With his parents in the stands, retired the first 25 Chicago Cubs on July 9, 1969, coming within two
 outs of a perfect game before Jimmy Qualls singled to left to break up the bid.
- Tom Terrific won 311 games during his brilliant career and was named to 12 National League All-Star teams...Is the club leader in wins (198), ERA (2.57), strikeouts (2,541), starts (395), complete games (171), shutouts (44) and innings pitched (3,045)...Established a major league record by notching 200 or more strikeouts nine consecutive seasons (1968-1976) and his 3,640 career strikeouts rank sixth on the All-Time List.
- Led the NL in strikeouts five times (1970, 1971, 1973, 1975 and 1976) and recorded 20 or more victories in 1969, 1971, 1972, 1975 and 1977.
- Tied a then-major league record with 19 strikeouts on April 22, 1970 vs. San Diego...Fanned the final 10 batters to end the game to set another major league record.
- Won his second Cy Young Award in 1973 after posting a 19-10 mark with a 2.08 ERA... Helped the
 Mets win their second NL East Division title and advance to the World Series before the Mets fell to
 the Oakland Athletics in seven games.
- · Won his third and final Cy Young Award in 1975 after going 22-9 with a 2.38 ERA.
- Was traded to Cincinnati in 1977 and pitched a no-hitter for the Reds vs. St. Louis on June 16, 1978.
- Returned to the Mets in 1983 before spending three years with the White Sox and concluding his
 career in 1986 as a member of the Red Sox, the team the Mets defeated for their second World
 Series title...Was injured and did not pitch in the playoffs for Boston.

ALMOST PERFECT

The Mets have never had a perfect game. Here are the longest perfect outings in team history.

Pitcher	Length	Date & Opponent (How Ended)
Tom Seaver	8.1 innings	July 9, 1969 vs. Chicago-NL (Jimmy Qualls single)
Tom Seaver	7.0 innings	August 30, 1968 vs. St. Louis (Orlando Cepeda double)
Bartolo Colón	6.2 innings	July 23, 2014 at Seattle (Robinson Cano single)
Matt Harvey	6.2 innings	May 7, 2013 vs. Chicago-AL (Alex Rios single)
Rick Reed	6.2 innings	June 8, 1998 vs. Tampa Bay (Wade Boggs double)

RIISTY STAIIR

- One of the most recognizable and popular Mets in team history, Rusty enters
 his 19th year as a Mets Club Ambassador, representing the club at civic and
 charitable events throughout the tri-state area.
- Has become as well known for his philanthropic work as for his stellar baseball career...Established the New York Police and Fire Widows and Children's Benefit Fund Foundation, Inc. in 1986 and serves as the Chairman of the Board...Was instrumental in the Mets' efforts following the terrorist attacks of September 11, 2001.



- Is also the President of The Rusty Staub Foundation, which has raised money to assist many charities benefiting children, the elderly and the poor.
- · Works with Cardinal Timothy Dolan on the Feeding Our Neighbors Campaign.
- · Was enshrined in the Canadian Baseball Hall of Fame on June 23, 2012.
- Is a 23-year major league veteran and a six-time All-Star...A native of New Orleans, LA, he made his
 major league debut with the Houston Colt 45's in 1963 at the age of 19...In 1967, his 44 doubles led
 the league.
- After six successful seasons in Houston, including All-Star selections in 1967 and 1968, was traded
 to the Montreal Expos on January 22, 1969...Was embraced as the expansion team's first star, and
 became one of the most popular players in Expos history...Spent three years with the Expos, playing
 in 480 games and earning three straight selections to the National League All-Star team before he
 was traded to the Mets on April 6, 1972.
- His #10 was the first number ever retired by the Montreal Expos organization.
- After stints with the Expos, Detroit Tigers and Texas Rangers, returned to the Mets prior to the 1981 season, and spent the final five seasons of his career in Flushing...Led the National League in pinch hits and pinch-hit RBI in both 1983 and 1984.
- · Was inducted into the Mets Hall of Fame in 1986.
- Over the course of his career, played in 2,951 games, had 9,720 at-bats, 1,189 runs, 2,716 hits, 499 doubles, 292 home runs, and 1,466 RBI to go with a .279 career batting average and 100 pinch hits...
 His 105 RBI in 1975 established a Mets club record that stood for 15 years.
- Is the only player in MLB history to record at least 500 hits with four different teams (Astros, Expos, Mets and Tigers).

BIG INNINGS

The biggest inning in Mets history took place on April 29, 2016 when the Mets scored 12 runs in the third inning vs. San Francisco at Citi Field.

12-Run Inning

April 29, 2016 vs. San Francisco (3rd Inning)

Yoenis Céspedes set a franchise record with six RBI in one inning. He had a two-run single in his first at-bat in the inning and later added a grand slam off Mike Broadway. New York had eight hits in the frame and drew four walks. Michael Conforto had two hits and two RBI in the inning and Asdrubal Cabrera added a two-run double.

11-Run Inning

July 16, 2006 at Chicago-NL (6th Inning)

The inning started with Chris Woodward flying out to center. The next three batters reached before Cliff Floyd hit the team's first grand slam of the inning, giving New York a 6-5 lead. Six batters later, Carlos Beltran connected on New York's second slam of the inning. The frame featured eight hits and two Chicago errors. The Mets sent a club-record 16 batters to the plate.

TIM TEIIFFI

- Tim Teufel begins his second season as a Club Ambassador as well as the club's minor league infield coordinator...Served as the third base coach with the major league team from 2012-2016.
- A former second baseman, he was a key member of the Mets' 1986 World Championship team...Acquired from the Minnesota Twins in a five-player trade on January 14, 1986.
- Batted .333 in five postseason games in 1986...Started two games during the League Championship Series and three contests in the World Series...Hit .247 in 93 games for the 1986 Mets.
- In 1987, he hit .308 in 97 contests for the Mets.
- · Hit seven pinch-hit home runs in his career, five as a Met, three short of Mark Carreon's club record.
- Cracked the third pinch-hit grand slam in club history and the first slam of his career on June 10,
 1986 to help beat the Phillies...It was the eighth pinch-hit grand slam in baseball history.
- In total, he managed for eight years in the Mets minor league system, compiling a cumulative 464-562 (.452) record as a manager.
- Started his managerial career with Brooklyn (A) of the New York-Penn League in 2003 before leading St. Lucie (A) of the Florida State League in 2004-2005 and 2008-2009, Savannah (A) of the South Atlantic League in 2007, Binghamton (AA) of the Eastern League in 2010 and Buffalo (AAA) of the International League in 2011.
- · In 2001 and 2002, he served the organization as the Mets minor league infield coordinator.
- · Returned to the Mets in 1998 as a member of the Professional Scouting Department.
- Played 11 years in the major leagues (1983-1993), including six years with the Mets (1986-1991)...Also played with the Twins and Padres.
- · Was drafted by the Twins in the second round of the June, 1980 Free Agent Draft.
- Was All-ACC and a first team All-American at Clemson University as a senior...Led the Tigers to the College World Series.
- · Was inducted to the Clemson Hall of Fame on October 10, 2015.
- Has received "Good Guy" Awards from the New York Press Photographers Association and the New York Baseball Writers Association.
- His son, Shawn, a lefthanded pitcher, was drafted by the Detroit Tigers organization...On August 18, 2011, pitching for Toledo (AAA) of the International League, Shawn went 6.0 shutout innings to turn back Tim's Buffalo team...Shawn pitched collegiately at Liberty (VA) University...He also pitched in the Mets organization in 2013 and for Camden of the Independent Atlantic League in 2014.

MOOKIE WILSON

- Mookie begins his seventh season as a Club Ambassador.
- Served as the Mets first base and outfield coach in 2011 and 1997-2002.
- Was the Mets minor league outfield and baserunning coordinator in 2010 after spending the previous four years in private business.
- In 2005, managed the Brooklyn Cyclones (A) of the New York-Penn League.
- Managed Kingsport (R) of the Appalachian League in 2003 and 2004.
- Inducted into the Mets Hall of Fame in 1996 and was voted a member of the Mets' 40th Anniversary Team in 2002.
- Returned to the Mets on December 23, 1993 as a member of the Community
 Outreach Department and a roving minor league instructor...Served there until being named the
 club's first base coach on October 17, 1996.
- In the spring of 1996, he was a baserunning and outfield instructor in the Mets' minor league camp.
- Was a Mets outfielder from 1980-1989 and ranks among the club's all-time leaders in almost every
 offensive category.
- Best remembered for perhaps the most memorable at-bat in team history, dodging a two-out, two-strike, wild pitch from Boston pitcher Bob Stanley in the 10th inning of Game 6 of the 1986 World Series that enabled Kevin Mitchell to score the tying run...Then hit a ground ball that trickled under first baseman Bill Buckner's glove, allowing Ray Knight to score the winning run and force a Game 7 that the Mets would win.
- Graduated from Spartanburg (SC) Junior College with a B.A. Degree in Liberal Arts and attended the University of South Carolina for two years, majoring in Business Administration...Graduated from Mercy College (NY) on May 26, 1996.



METS STAFF



MAURICE ABBATE Senior Video Editor



CAROLINE ACOSTA Senior Manager, Partnership Activation



KELLOGG ADAMS
Account Executive,
Corporate Partnership
Sales



RAFAEL ALARCON Administrative Assistant IT & Procurement



ALAN ALDWELL Director, Premium Services



GREG ALVAREZ Senior Graphics & Animation Designer



DEREK ANDERSON Account Executive, Season Ticket Sales



CHRISTINA ANDREWS
Director,
Suite Sales & Service



CHRIS ANNARUMMA Manager, Premium Sales



NICOLE ANNESE Senior Account Executive, Group Sales



RUELL BARCLAY Senior Coordinator, Ticket Operations



SAM BARLOW Account Executive, Season Ticket Sales



T.J. BARRA
Director, Baseball
Research & Development



AUTUMN BARTON Senior Manager, Partnership Strategy



JAMES BENESH Director, Venue Services



CLAIRE BENNETT

Benefits &

Communication Specialist



MICHAEL BERMAN
Director, Ticket
Operations



SHARON BIEBER-RYAN Manager, Office Services



STEPHANIE BILLINI Representative, Ticket Services



AUSTIN BLUMSTEIN Representative, Ticket Services



SARA BOLLOCK Ballpark Operations



JOHN BONNER
Security Supervisor



ANN MARIE BREYER
Director, Landscaping &
Horticulture



CAIT BUSERGraphic Designer



RYAN CACCHIOLI Assistant, Venue Services



RYAN CAMPBELL Analyst, Technical Support



EMILY CAMPEAS
Account Executive,
Season Ticket
Account Services



WILL CARAFELLO Senior Director, Social Media



EMMA CARROLL Graphic Designer



JOE CASARELLA
Account Executive,
Season Ticket
Account Services



PETER CASSANO Executive Director, Building Operations



YOUNG CHOI Analyst, Korean Market Development & Sales



BOBBY CLEMENS Director, Scoreboard & Entertainment



MATTHEW COHEN Account Executive, Season Ticket Sales



JON COKORINOS Coordinator, Business, Intelligence & Analytics



VLADIMIR COMPRE Supervisor, Security



SHANNON CONERTY
Staff Accountant



ALEXANDRA CONTE Partnership Activation Manager



THERESA CORDERI Coordinator, Clubhouse Catering



CHRIS COURCHESNE Senior Account Executive, Season Ticket Account Services



Executive Assistant, Business Operations



MATTHEW COWAN

Manager, Guest

Experience



ANTONIO CRINCOLI Account Executive, Season Ticket Account Services



TONY CROSLIN
Assistant, External
Affairs & Community
Engagement



STEVE D'COSTA Helpdesk Supervisor, Information Technology



BRIANNA DAMMERS
Assistant, Security



Account Executive, Group Services



SHELBY DAVIDSON
Account Executive,
Season Ticket Sales



KERRY DAVIS Manager, Suite Sales & Service



BILL DEACON Senior Director, Field Operations



SEAN DEAN Senior Director, Security Operations



Assistant, Venue Services



JAMES DENNISTON
Senior Counsel



ANTHONY DEVITA
Senior Director,
Corporate Procurement



JOE DEVITO

Executive Producer,
Entertainment, Marketing
& Productions



DOUG DICKEY Coordinator, Events



STEPHEN DILLON Director, Security Operations



MICHAEL DOHNERT Senior Director, Ballpark Operations



TARYN DONOVAN Director, Venue Services



WONFORD DUBERRY
Coordinator, Building
Operations



GABY DUNN
Manager,
Corporate Procurement



SYDNI EPPS
Assistant, External
Affairs & Community
Engagement



CASEY ESCAREGA Account Executive, Group Sales



BRIAN FANELLI Coordinator, Venue Services



MARIE FERNANDEZ
Accounts Payable Clerk



MARK FINE Executive Director, Marketing



JOHN FITZGERALD Senior Operator, Ticket Systems



ALEXA FLETCHER
Account Executive,
Season Ticket Account
Services



BRIAN FLING Senior Director, Partnership Strategy & Activation



LUKE FLOER
Account Executive,
Season Ticket Account
Services



MATT FRANCOLINO Project Coordinator, Corporate Procurement



ALLY FUTTERMAN

Coordinator,

Partnership Activation



LOU GADALETA Account Executive. Season Ticket Sales



RICHARD GANDOLFODirector, Premium Sales



ROBERT GEORGE Security



JON GIEBLER

Manager,

Creative Services



JERRY GIGANTE Manager, Premium Sales



BRIAN GLYNN Manager, Corporate Partnership Sales



BARRY GORMAN Manager, Group Sales



JILL GRABILL Director, Corporate Services



RYAN GRADY Account Executive, Group Sales



WADE GRAF Senior Director, Group Sales



TIM GUNKEL
Executive Director,
Entertainment Marketing
& Productions



SEAN HAGGANS Coordinator, Video Operations



JESSE HAHN Account Executive, Season Ticket Sales



LORRAINE HAMILTON
Executive Director,
Broadcasting & Special
Events



BRYAN HAYES Coordinator, Amateur Scouting



DAVID HAYOB Senior Director, Corporate Partnership Sales



MATTHEW HEFFLEY Manager, Corporate Partnership Analytics



ANDREW HICKS Account Executive, Group Sales



MARK HOGAN Manager, Premium Sales



ANDY HORNER Director, Guest Experience



KYLE INGRAM
Account Executive,
Season Ticket Account
Services



MAX INOUYE Manager, Premium Sales



DIEGO INSUASTY Manager, Premium Services



DOUGLAS JOE Database Architect



TOM JORDON Assistant, Human Resources




BILL KAIN Director, Corporate Partnership Sales'



STEPHEN KARL
Senior Manager,
Season Ticket Account
Services



Executive Director, Communications



RYAN KELLER Senior Accountant



JIM KELLY
Coordinator, Advance
Scouting & Video
Replay



SARAH KITCHEN
Account Executive,
Season Ticket Account
Services



ENRIKE KLEVAN Audio-Visual Systems Specialist



BRADLEY KLUG
Account Executive,
Season Ticket Account
Services



KENNY KOPERDA Senior Director, New Business Development



CLAIRE KUENY
Business Intelligence
Analyst



JANINE LABOY-GONZALEZ Administrative Assistant, Baseball Operations



CHRISTIELEE LAFEVER
Assistant,
St. Lucie Operations



DAWN LAMBERT Senior Supervisor, Security



JEFFERY LEBOW Coordinator, Baseball Operations



JOE LEFKOWITZ Senior Coordinator, Baseball Systems & Development



RICHARD LEOCADIO Coordinator, Ticket Fulfillment



MARC LEVINE Team Photographer



RONALD LINDSEY
Coordinator, Recruiting



LAUREN LOGIUDICE Senior Accountant



DONALD LORA Help Desk Technician



NICOLE LOSITO
Executive Assistant,
Venue Services
& Operations



NICK LULE Coordinator, Ballpark Operations



ELIZABETH MAHON Manager, Accounts Receivable & Payable



JOE MAHON
Coordinator, Building
Operations



KATIE MAHON Director, Corporate Partnership Sales



LAURA MAIER Administrative Assistant, Ticket Sales & Services



RYAN MAVARO Account Executive, Group Sales



BRENDAN McAVOY Manager, Building Operations



KEITH McCLOAT Senior Financial Analyst



JOHN MCKAY Executive Director, Security



RICH McKENNA Director, Accounting



BRENDAN MCKEON Manager, Video & Technology Systems



RICK MECHANIC Account Executive, Group Sales



ETHAN MITNIK

Coordinator,

Partnership Activation



DONOVAN MITCHELL
Director, Player
Relations & Community
Engagement



LUIS MORALES Manager, Accessibility Services



JOHN MORRIS
Executive Director,
Business Intelligence &
Analytics



JUNE NAPOLI Manager, Baseball Administration



TARA NAPOLI Coordinator, Venue Services & Operations



EMILY NESI
Manager, Partnership
Activation



MIKE NEWBY

Manager,

Building Operations



SHANE NOLAN Payroll Clerk



EZINNE NWAOGU Manager, Guest Experience



CHARLIE O'NEILL Coordinator, Building Operations



Account Executive, Season Ticket Account Services



JAMIE OZURE Senior Director, Season Ticket Account Services



JAN PADRON
Receiving Coordinator,
Corporate Procurement



JESSE PAGUAGA Account Executive, Group Sales



MAVERICK PALABASAN Purchasing Agent



CHRIS PANG
Analyst, Baseball
Research & Development



DANIELLE PARILLO
Executive Director,
External Affairs &
Community Engagement



MICHAEL PARTON
Ticket Portfolio Manager



JARETT PARVER Senior Director, Ticket Operations



MIKE PASSANISI Coordinator, Media Relations



JOSEPH PEREZ Account Executive, Season Ticket Sales



ERIC PETERSEN
Manager,
Ticket Operations



MARY PHELAN-COX
Payroll Supervisor



MARK PHILLIPS

Manager, Group Sales

Support



BRITTANY PINTO
Coordinator, Partnership
Activation



WENDY PORTER Receptionist



ALEX PUGLIESE
Account Executive,
Season Ticket Account
Services



C.J. QUACKENBUSH

Assistant,
Guest Experience



MICHELLE RACHEK
Ticket Audit & Services
Representative



DOMINIQUE RAMIREZ
Administrative Assistant
& Accounting Clerk



REY RAMIREZSystems Administrator



ERIC RAMOS Senior Director, Information Technology



EVA RAMSARAN Director, Human Resources



SHEILA REHILL Coordinator, Venue Services



ABBY RICE Account Executive, Season Ticket Sales



KAYLA RICE
Assistant, Photography
& Creative Services



MIKE RICONDA Senior Coordinator, Building Operations



JOSH ROSENMAN Manager, Graphics



AARON RYLEY Account Executive, Group Sales



JULIANNA SABRA Manager, External Affairs & Community Engagement



PETER SACHS Senior Account Executive, Corporate Partnerships



JOE SCAROLA Manager, Video Operations



HARRIS SCHOENFELD Director, Marketing



BRIAN SCHUTZMAN Assistant, Partnership Sales & Activation



PAUL SCHWARTZ
Executive Director,
Venue Services



COLIN SCHWARZ
Assistant, Minor League
Information



BENNETT SCIACCA Coordinator, Corporate Procurement



DEVON SHERWOOD Assistant, Marketing & Communications



ROBERT SILVER
Senior Network
Engineer



PATRICK SIMON Account Executive, Group Sales



JOHN SMAGALA Assistant, Entertainment & Productions



CHRIS SORTINO Account Executive, Season Ticket Sales



LUIS SOTO Senior Coordinator, Building Operations



BRIELLE SPERANZINI Administrative Assistant, Legal



KELLY STOCK Director, Accounting



MELISSA STROZZA Coordinator, Media Relations



EDGARDO SUERO Coordinator, Office Services



NICK SURANI Account Executive, Season Ticket Sales



NICHOLAS SZPUR Manager, Premium Sales



ROBERT THOMPSON Coordinator, Security



TOD TILLOTSON
Special Services Clerk



ANTHONY VARIO Video Editor



BRENDEN VARASSI Coordinator, Building Operations



JOHN VENTIMIGLIA Assistant Controller



LAURA VERILLO

Manager,
Entertainment,
Broadcasting & Events



JESSICA VILLANELLA Senior Counsel



NICOLE VISCITO Manager, Ticket Sales Logistics & Hospitality



VITO VITIELLO

Producer, Entertainment
Marketing & Productions



ADAM VOGEL Director, Inside Sales



TIM WALSH Assistant, Social Media



WAYNE WANG
Analyst, Asian
Development & Sales



TOM WATERMAN
Account Executive,
Season Ticket Account
Services



KAITLYN WAWRYK
Senior Account
Executive, Season
Ticket Account Services



AUBREY WECHSLER

Manager,
Employee Relations



CASEY WEISS Administrative Assistant, Ballpark Operations



TIM WHANGDirector, Partnership
Strategy & Activation



JELANI WHEELER Assistant, Marketing



THOMAS WIGFALL JR.
Director,
Transportation Services



Director,
Media Relations



Director, Group Sales



KRISTIN WOJCIK

Coordinator,
Partner Relations &
Communications



JEN WOLF Coordinator, Minor League & International Operations



RYAN WOODLEY

Manager,
Field Operations

STERLING EQUITIES



RALPH ARDOLINA Manager, Payroll



MIKE TOM
Director, Information
Systems



PETER RYAN
Network Systems &
Support Specialist



NAZARENE PASCUAL Help Desk Support Specialist

METROPOLITAN HOSPITALITY

METROPOLITAN HOSPITALITY AT CITLEFIED

A DESTINATION FOR EVERY OCCASION

Metropolitan Hospitality is the non-gameday event team at Citi Field, which hosted its first event in April, 2009. Hosting events year-round, Citi Field is a unique destination for concerts, sporting events, meetings, trade shows, weddings, Bar/Bat Mitzvahs, holiday parties, and other social or business gatherings. There are over 18 unique spaces where you can host intimate events for 50 people or large-scale events for up to 50,000 quests.

Transform your favorite game-day space, whether it is the Porsche Club or Delta SKY360° Club, and create the event of your dreams! You can even add Mr. Met, Mrs. Met and a former Mets player to your guest list or use the video boards to enhance your experience. Our dedicated team of professionals will be there every step of the way to ensure your day is a success. For more information visit MetropolitanHospitality.com or call 718-507-FOOD (718-507-3663).

HEATHER COLLAMORE

VICE PRESIDENT, METROPOLITAN HOSPITALITY

- Promoted to Vice President of Metropolitan Hospitality in December of 2013.
- Responsible for selling and managing all non-game day events at Citi Field, including: Concerts, Soccer Matches, Weddings, Bar/Bat Mitzvahs, Corporate Events, Charity Events, 5K/Races/Runs, Meetings, Trade Shows, Film/TV/ Commercial Shoots, & Large-Scale Festivals.
- Joined the Mets in 2005 as the Assistant to the Vice President of Corporate Sales & Partnerships.
- Prior to joining the Mets, spent one year with the Chattanooga Lookouts (AA) in the Southern League as Director of Promotions - managed the on-field entertainment for each game, as well as oversaw the 2004 Southern League All-Star Game.
- · Graduated Phi Beta Kappa with a B.A. in Spanish from Middlebury College in 2003.
- Originally from North Andover, MA, Heather currently resides in Port Chester, NY with her husband, Ari, and daughter, Quinn.







LISA BARBARA
Director, Event Logistics
Metropolitan
Hospitality



AMANDA CIERI Director, Events Metropolitan Hospitality



GINA PIZZUTELLO

Director, Sales

Metropolitan

Hospitality



TONY CRISCI Director, New Business Development



CATHY MONTALTO
Office Manager,
Assistant to V.P.
Metropolitan
Hospitality



JENNY ICE Manager, Events Metropolitan Hospitality



MANNY ORTIZ Coordinator, Sales Metropolitan Hospitality



CAITLYN MAIO
Coordinator, Events
Metropolitan
Hospitality



RACHEL COHEN
Coordinator, Event
Logistics
Metropolitan
Hospitality



CHELSEA GREENWAY
Coordinator, Events
Metropolitan Hospitality



ELLIE MEYER

Coordinator, Events

Metropolitan Hospitality



KARA TORZULLO
Assistant, Events
Metropolitan Hospitality



DANIELLE DELUNA
Assistant, Event Logistics
Metropolitan Hospitality

MEET THE METS

BY RUTH ROBERTS & BILL KATZ

The unofficial theme song of the Mets, this tune was created in 1962

Meet the Mets, meet the Mets,
Step right up and greet the Mets.
Bring your kiddies, bring your wife,
Guaranteed to have the time of your life.
Because the Mets are really sockin' the ball,
Knockin' those home runs over the wall.
East side, West side, everybody's coming down,
To meet the M-E-T-S Mets, of New York town.

Oh, the butcher and the baker and the people on the streets,
Where did they go? To MEET THE METS!

Oh, they're hollerin' and cheerin' and they're jumpin' in their seats, Where did they go? To MEET THE METS! All the fans are true to the orange and blue, So hurry up and come on down -'cause we've got ourselves a ball club, The Mets of New York town!

Give 'em a yell! Give 'em a hand!

And let 'em know you're rootin' in the stands!

Come on and Meet the Mets, meet the Mets,
 Step right up and greet the Mets.

Bring your kiddies, bring your wife,
Guaranteed to have the time of your life.

Because the Mets are really sockin' the ball,
 Knockin' those home runs over the wall.

East side, West side, everybody's coming down,
 To meet the M-E-T-S Mets,
 Of New York town,
 Of New York town!!!!!

FLORIDA OPERATIONS



PAUL TAGLIERI Executive Director, Minor League Facilities



TRAER VAN ALLEN General Manager, St. Lucie Mets



CLINT CURE
Assistant General
Manager,
St. Lucie Mets



SHANNON MURRAY Staff Accountant



LAUREN DeACETIS
Director, Sales &
Corporate Partnerships



Director,
Ticketing &
Merchandise



KASEY BLAIR

Director, Group Sales &

Community Relations



JOHN GALLAGHER

Manager,
Food & Beverage

Operations



ADAM MACDONALD Manager, Broadcast & Media Relations



CHRISTINA RIVERA Accounting Clerk



JOSH SEXTON Coordinator, Group Sales



MARY O'BRIEN Executive Assistant



JERRY LANIGAN Maintenance

KINGSPORT METS



BRIAN PAUPECK General Manager, Kingsport Mets

BROOKLYN CYCLONES

PARTNERS & BOARD OF DIRECTORS

FRED WILPON – Chairman & Chief Executive Officer
SAUL B. KATZ – President
JEFF WILPON – Chief Operating Officer

FRED WILPON, Chairman SAUL B. KATZ, President JEFF WILPON, Executive VP & CEO MARVIN TEPPER, Partner RICHARD WILPON, Partner MICHAEL KATZ, Partner **DAVID KATZ**, Partner **TOM OSTERMAN**, Partner **HANK AMON**, Partner



STEVE COHEN
Vice President



KEVIN MAHONEY
General Manager



GARY J. PERONE Assistant General Manager



BILLY HARNER

Director of

Communications



GREG CONWAY

Director of
Ticketing



ANGELA ANTONELLO-KARLSBERG Accounts Payable



MAX COLTEN Head Groundskeeper



CRAIG COUGHLIN
Account Executive



RAFAEL GUERRERO
Account Executive



KING HENRY
Community Outreach &
Promotions



TATIANA ISDITH
Staff Accountant



NICOLE KNEESSY
Account Executive



VLADIMIR LIPSMAN
Operations Manager



SHARON LUNDY

Administrative

Assistant & Community

Relations



CHRISTINA MOORE
Community Relations



JOE SENISI Account Executive



RICKY VIOLA
Account Executive



BRYAN WYNNE Account Executive

QUEENS BALLPARK COMPANY

Queens Ballpark Company, L.L.C. has been engaged by the New York City Industrial Development Agency as its agent to develop and operate Citi Field.

OFFICERS

FRED WILPON – Chairman & Chief Executive Officer
SAUL B. KATZ – President
JEFF WILPON – Chief Operating Officer
DAVID P. COHEN – Executive Vice President/General Counsel/Secretary
LOU DEPAOLI – Executive Vice President

ERIC SARETSKY VICE PRESIDENT

- Construction Executive on the development team for the Citi Field project.
 Led the construction management team, including structural, mechanical and other related consultants...Responsible for schedule and overall construction management of the project.
- Continues to oversee current capital improvements to Citi Field and other Mets facilities.
- Manages the capital construction activities for Sterling Equities & Sterling Project Development Group.
- Joined the firm in 1998, notable projects include: Shea Stadium (renovations), The Hospital for Special Surgery, Bear Stearns, MCU Park (Brooklyn Cyclones- initial construction and the restoration after Hurricane Sandy), and the Renovation of the Mets Spring Training facilities in Port St. Lucie, FL.



- Project Executive on the development team for Citi Field...Responsible for coordinating the team of architects and design consultants as well as overall project administration and budget.
- Responsible for ongoing capital improvements and enhancements to the facility.
- In addition to his role with the Queens Ballpark Company, Andrew also manages the real estate design and construction activities of Sterling Equities.
- Joined Sterling Equities in March, 1999, and his projects include the development of a 1.3
 million square foot high-rise in Manhattan, the historical restoration of Radio City Music Hall, the
 development of the Brooklyn Cyclones' MCU Ballpark, the renovation and expansion of Tradition
 Field, the Mets spring training facility in Florida, and new offices and studio for SNY.









MICKEY CALLAWAY

Manager

OPENING DAY AGE

BIRTHDATE

May 13, 1975

BIRTHPLACE

Memphis, TN

RESIDES

Santa Rosa Beach, FL

CONTRACT STATUS

Signed through 2020

COACHING TIMELINE

SUUS

Texas A&M International
Interim Head Baseball Coach

-2010

Cleveland Indians Lake County (A) Pitching Coach

2011

Cleveland Indians Kinston (A)Pitching Coach

5015

Cleveland Indians
Minor League Pitching
Coordinator

--**2013-2017**

Cleveland Indians

Major League Pitching Coach

--2018-

New York Mets Manager

COACHING CARFFR

- Was named the 21st manager in New York Mets history on October 23, 2017.
- From 2013 to 2017, he served as the major league pitching coach for the Cleveland Indians under Terry Francona.
- From 2014 to 2017, the Indians pitching staff led the majors in strikeouts...In 2017, the Cleveland pitching staff set a major league record for strikeouts in a single-season (1,614).
- In 2017, the Indians posted a major-league leading 3.30 ERA...Had the second-best ERA in the American League in 2015 and 2016.
- Last season, the Cleveland starting rotation boasted two 18-game winners in Corey Kluber and Carlos Carrasco and one 17-game winner in Trevor Bauer...Kluber won the AL Cy Young Award in 2014 and 2017
- During Callaway's time in Cleveland from 2013-2017, the Indians 3.65 team ERA was the fourth-best in the majors behind the Dodgers (3.44), Nationals (3.53) and the Cardinals (3.59).
- In 2016, the American League Champion Indians had a team ERA of 3.84 during the regular season (second-best in the AL) en route to winning the American League Central division...In 15 postseason games in 2016, his staff posted a 2.69 ERA.
- In his first season as the Indians pitching coach (2013) they had a 3.82 ERA, nearly a full run lower than the club's 4.78 ERA in 2012.
- Served as the Indians' minor league pitching coordinator in 2012.
- Began his professional coaching career in the Indians organization in 2010 as the pitching coach for the Lake County Captains (A) of the Midwest League...Held the same role with Kinston (A) of the Carolina League in 2011.
- Served as the interim head baseball coach for Texas A&M International in 2008.

PLAYING CAREER

- As a player, Callaway was selected in the seventh round of the 1996 First-Year Player Draft by Tampa Bay.
- Made his major league debut on June 12, 1999 with Tampa Bay and played parts of five seasons in the majors with Tampa Bay, Anaheim and Texas from 1999-2004.
- Played 14 seasons professionally from 1996-2009, including three seasons (2005-2007) in Korea and one season (2009) in Taiwan.
- · Was a two-time All-Star while playing in Korea.
- Compiled a 4-11 record with a 6.27 ERA in 40 career major league games (20 starts).
- Was part of the Angels World Series Championship team in 2002.
- Named Tampa Bay's Minor League Pitcher of the Year in 2001 and in 2002 with Anaheim...Also named Anaheim's Minor League Pitcher of the Year in 2002.

RACKGROUND

- Michael Christopher Callaway graduated from Germantown (TN)
 High School in 1993...Was named the Gatorade Tennessee High
 School Player of the Year in 1992.
- Is named after Hall of Famer Mickey Mantle.
- · Was a member of Team USA at the 1992 Goodwill Games.
- Attended the University of Mississippi where he was a three-year letterwinner.
- Finished his three-year career at Ole Miss with a 20-18 record in 61 appearances (36 starts)...Ranks eighth in school history for strikeouts in a career (224).
- · Mickey and his wife, Anna, have two daughters.

YEAR	CLUB	LEAGUE	
2013-2017	Cleveland	American	

PLAYING CAREER

YEAR	TEAM	W-L	ERA	G	GS	CG	SHO	sv	IP	н	R	ER	HR	НВ	ВВ	so	WP	вк
1996	Butte (R)	6-2	3.71	16	11	0	0	0	63.0	70	37	26	5	3	25	57	7	0
1997	St. Petersburg (A)	11-7	3.22	28	28	3	0	0	170.2	162	74	61	9	5	39	109	7	7
1998	Durham (AAA)	5-3	4.53	9	8	0	0	0	47.2	49	27	24	6	1	17	19	2	0
	Orlando (AA)	5-6	4.42	18	17	0	0	0	89.2	103	56	44	8	4	44	57	7	2
1999	TAMPA BAY (AL)	1-2	7.45	5	4	0	0	0	19.1	30	20	16	2	0	14	11	1	0
	Durham (AAA)	7-1	4.20	15	15	0	0	0	81.1	86	45	38	5	8	28	56	6	1
	Orlando (AA)	1-1	4.50	2	2	0	0	0	10.0	15	6	5	1	0	2	7	1	0
2000	Durham (AAA)	11-6	5.29	26	20	0	0	0	117.1	151	88	69	11	2	50	64	2	2
2001	TAMPA BAY (AL)	0-0	7.20	2	0	0	0	0	5.0	3	4	4	2	0	2	2	0	0
	Durham (AAA)	11-7	3.07	29	21	2	1	0	129.0	131	50	44	9	5	24	81	7	1
2002	ANAHEIM (AL)	2-1	4.19	6	6	0	0	0	34.1	31	20	16	4	3	11	23	2	0
	Salt Lake (AAA)	9-2	1.68	17	14	1	0	0	91.1	79	26	17	7	1	22	75	5	2
2003	ANAHEIM (AL)	1-4	6.81	17	4	0	0	0	38.1	57	32	29	7	1	16	22	0	0
	TEXAS (AL)	0-3	6.45	6	3	0	0	0	22.1	27	18	16	0	1	8	19	2	0
2003	Salt Lake (AAA)	1-0	2.95	7	4	0	0	0	21.1	22	8	7	1	0	6	10	1	0
2003	Oklahoma (AAA)	2-0	1.59	4	4	0	0	0	17.0	16	6	3	0	0	5	9	2	0
2004	TEXAS (AL)	0-1	7.94	4	3	0	0	0	11.1	18	10	10	2	1	7	9	0	1
	Frisco (AA)	2-0	0.00	2	2	0	0	0	12.0	3	0	0	0	0	4	9	0	0
2005	Hyundai (KBO)	16-9	3.97	32	31	0	0	0	197.1	206	99	87	17	12	54	103	3	0
2006	Hyundai (KBO)	14-7	2.87	27	27	0	0	0	166.1	171	61	53	4	8	35	95	4	0
2007	Hyundai (KB0)	2-6	4.18	11	11	1	0	0	56.0	65	36	26	3	2	22	24	2	0
2008	Laredo (Ind)	2-1	3.00	7	2	0	0	0	18.0	13	6	6	2	0	8	12	1	0
Minor	League Totals	71-35	3.58	173	146	6	1	0	850.1	887	423	338	62	29	266	553	47	15
Korea	າ League Totals	32-22	3.56	70	69	1	0	0	419.2	442	196	166	24	22	111	222	9	0
Indep	endent Lg. Totals	2-1	3.00	7	2	0	0	0	18.0	13	6	6	2	0	8	12	1	0
Major	League Totals	4-11	6.27	40	20	0	0	0	130.2	166	104	91	17	6	58	86	5	1

YEARS	MANAGER	W-L	PCT
1962-65	Casey Stengel	175-404	.302
1965-67	Wes Westrum	142-237	.375
1967	Salty Parker	4-7	.364
1968-1971	Gil Hodges	339-309	.523
1972-75	Yogi Berra	292-296	.497
1975	Roy McMillan	26-27	.491
1976-77	Joe Frazier	101-106	.488
1977-81	Joe Torre	286-420	.405
1982-83	George Bamberger	81-127	.389
1983	Frank Howard	52-64	.448
1984-1990	Davey Johnson	595-417	.588
1990-91	Bud Harrelson	145-129	.529
1991	Mike Cubbage	3-4	.429
1992-93	Jeff Torborg	85-115	.425
1993-96	Dallas Green	229-283	.447
1996-2002	Bobby Valentine	536-467	.534
2003-04	Art Howe	137-186	.424
2005-08	Willie Randolph	302-253	.544
2008-10	Jerry Manuel	204-213	.489
2011- 2017	Terry Collins	551-583	.486
2018-	MICKEY CALLAWA	Υ	





RUBEN AMARO JR.

First Base Coach

OPENING DAY AGE

53

BIRTHDATE

February 12, 1965

BIRTHPLACE

Philadelphia, PA

RESIDES

Washington Crossing, PA

APPOINTED

November 15, 2017

CONTRACT STATUS

Signed through 2019

FRONT OFFICE TIMELINE

....1998-2008

Philadelphia Phillies Assistant General Manager

-2008-2015

Philadelphia Phillies Senior Vice President/GM

COACHING TIMFLINE

···· 2016-2017

Boston Red Sox First Base Coach/Outfield Coach/Baserunning Coach

2018-

New York Mets First Base Coach/Outfield Coach/Baserunning Coach

COACHING/FRONT OFFICE CARFFR

- Named the Mets outfield and first base coach on November 15, 2017...Also will oversee baserunning instruction.
- From 2016-2017, he served as the Boston Red Sox first base coach, outfield coach and baserunning coach...Coached on the same team as Gary DiSarcina in 2017.
- In 2017, according to FanGraphs, the Red Sox led the majors in defensive runs saved (47).
- Boston ranked sixth in the majors with 106 stolen bases in 2017.
- In 2016, the Red Sox outfielders combined for nine double plays (tied for first in the majors), 35 assists (tied for fourth in the majors) and a .993 fielding percentage (first in the majors).
- In 2016, Boston ranked third in the majors with a 77.6 stolen base success rate (83 for 107).
- Served as the Senior Vice President and General Manager of the Philadelphia Phillies for parts of seven seasons from November 2008-September 2015...Was the ninth General Manager in Phillies history.
- In his first four seasons as the Phillies GM, Philadelphia posted a 373-275 (.576) record, best in the National League...Overall, the Phillies went 573-539 (.515) during his tenure...The .515 winning percentage was the fifth-highest in the NL during that span.
- His clubs posted the best record in baseball in both 2010 (97-65) and 2011 (102-60)...Prior to the 2010 campaign, the Phillies had never posted the best record in baseball over a single-season.
- Following his final season as a player in 1998, he joined the Phillies' front office as Assistant General Manager for 10 years.
- Was a key architect in the Phillies winning the 2008 World Series against the Tampa Bay Rays.

PLAYING CAREER

- Played eight seasons in the majors as an outfielder for the California Angels (1991), the Phillies (1992-1993, 1996-1998) and the Cleveland Indians (1994-1995).
- Was a member of the NL Champion Phillies in 1993 and the AL Champion Indians in 1995.
- Hit .235 with 16 home runs and 100 RBI in 485 career major league games.
- Was selected in the 11th-round of the 1987 June Draft by the California Angels...Made his debut with the Angels in 1991.

BACKGROUND

- Ruben Amaro Jr. graduated from Stanford University in 1987 with a degree in human biology.
- Was a member of Stanford's College World Series Championship team in 1987...That season, Amaro batted .344, led the team with 77 runs scored and 38 steals in 67 games.
- He and his father, Ruben Sr., a former Phillies first base coach, remain the only father-son combination to ever play for the Phillies
- Ruben and his father were both elected to the Latin American Sports Hall of Fame in 2013.
- Was elected to the John McLendon Minority Scholarship Foundation in 2012.
- · Inducted into Philadelphia's Jewish Sports Hall of Fame
- Appeared in an episode of ABC's The Goldbergs on January 3, 2017...Played the character of his father, Ruben Amaro Sr.

YEAR	CLUB	LEAGUE	
2016-2017	Boston	American	
2018-	METS	NATIONAL	

PLAYING CAREER

YEAR	CLUB	AVG	G	AB	R	н	2B	3B	HR	RBI	SH	SF	НВР	вв	so	SB	cs	SLG	ОВР	Е
1987	Salem (A)	.282	71	241	51	68	7	3	3	31	3	6	7	49	28	27	11	.373	.409	17
1988	Midland (AA)	.129	13	31	5	4	1	0	0	2	0	0	1	4	5	4	0	.161	.250	1
	Palm Springs (A)	.266	115	417	96	111	13	3	4	50	5	2	8	105	61	44	20	.341	.421	18
1989	Midland (AA)	.382	29	110	28	42	9	2	3	9	2	2	1	10	19	7	1	.582	.431	2
	Quad Cities (A)	.360	59	200	50	72	9	4	3	27	0	1	7	42	25	20	8	.490	.484	4
1990	Edmonton (AAA)	.289	82	318	53	92	15	4	3	32	5	3	7	40	43	32	14	.390	.378	2
	Midland (AA)	.357	57	224	50	80	15	6	4	38	2	2	9	29	23	10	8	.531	.447	0
1991	CALIFORNIA (AL)	.217	10	23	0	5	1	0	0	2	0	0	0	3	3	0	0	.261	.308	1
	Edmonton (AAA)	.326	121	472	95	154	42	6	3	42	9	2	6	63	48	36	18	.460	.411	5
1992	PHILADELPHIA (NL)	.219	126	374	43	82	15	6	7	34	4	2	9	37	54	11	5	.348	.303	2
	Scranton/WB (AAA)	.294	18	68	8	20	4	1	1	10	0	0	0	9	6	2	2	.426	.377	0
1993	PHILADELPHIA (NL)	.333	25	48	7	16	2	2	1	6	3	1	0	6	5	0	0	.521	.400	1
	Scranton/WB (AAA)	.291	101	412	76	120	30	5	9	37	3	3	5	31	44	25	4	.454	.346	5
1994	CLEVELAND (AL)	.217	26	23	5	5	1	0	2	5	0	0	0	2	3	2	1	.522	.280	1
	Charlotte (AAA)	.320	43	181	39	58	12	4	3	17	3	0	3	15	16	9	2	.481	.382	1
1995	CLEVELAND (AL)	.200	28	60	5	12	3	0	1	7	2	0	2	4	6	1	3	.300	.273	0
	Buffalo (AAA)	.305	54	213	42	65	15	3	6	22	3	1	7	18	29	6	1	.488	.377	1
1996	PHILADELPHIA (NL)	.316	61	117	14	37	10	0	2	15	1	0	3	9	18	0	0	.453	.380	0
	Syracuse (AAA)	.240	16	50	8	12	1	0	0	2	1	0	4	10	11	6	2	.260	.406	0
	Scranton/WB (AAA)	.278	52	180	28	50	10	3	2	22	1	0	3	14	29	7	1	.400	.340	1
1997	PHILADELPHIA (NL)	.234	117	175	18	41	6	1	2	21	0	2	2	21	24	1	1	.314	.320	1
1998	PHILADELPHIA (NL)		92	107	7	20	5	0	1	10	1	3	0	6	15	0	0	.262	.224	0
Minor	League Totals	.304	831	3117	629	948	183	44	44	341	37	22	68	439	387	235	92	.434	.400	55
Major	League Totals	.235	485	927	99	218	43	9	16	100	11	8	16	88	128	15	10	.353	.310	6

SHUTOUTS IN BACK-TO-BACK STARTS

59

The 15 times in Mets history a pitcher has thrown a shutout in consecutive starts:

Pitcher	Year	Dates
1. Jerry Koosman	1968	April 11 at Los Angeles (4-0) & April 17 vs. San Francisco (3-0)
2. Tom Seaver	1968	June 25 at Cincinnati (4-0) & June 30 at Houston (1-0)
3. Jerry Koosman	1968	July 21 at St. Louis (1-0) & July 26 vs. Cincinnati (2-0)
4. Jerry Koosman	1969	June 18 at Philadelphia (2-0) & June 22 vs. St. Louis (1-0)
5. Jim McAndrew	1969	August 20 vs. San Francisco (6-0) & August 26 at San Diego (3-0)
6. Jerry Koosman	1969	September 12 at Pittsburgh (1-0) & September 17 at Montreal (5-0)
7. Tom Seaver	1975	June 10 at San Francisco (5-0) & June 15 at San Diego (6-0)
8. Tom Seaver	1975	August 27 vs. San Diego (7-0) & September 1 vs. Pittsburgh (3-0)
9. Tom Seaver	1977	April 12 vs. St. Louis (4-0) & April 17 vs. Chicago (6-0)
10. Jon Matlack	1977	May 13 vs. Los Angeles (3-0) & May 18 vs. San Francisco (2-0)
11. Pat Zachry	1980	July 25 vs. Cincinnati (2-0) & July 30 vs. Atlanta (3-0)
12. Dwight Gooden	1984	September 7 vs. Chicago (10-0) & September 12 vs. Pittsburgh (2-0)
13. David Cone	1992	April 28 vs. Houston (4-0) & May 3 at Atlanta (7-0)
14. David Cone	1992	May 19 at San Diego (8-0) & May 24 at San Francisco (6-0)
15. Johan Santana	2012	May 26 vs. San Diego (9-0) & June 1 vs. St. Louis (8-0)



RICKY BONES

Bullpen Coach

OPENING DAY AGE

48

BIRTHDATE

April 7, 1969

BIRTHPI ACE

Salinas, PR

RESIDES

Pembroke Pines, FL

APPOINTED

October 14, 2011

CONTRACT STATUS

Signed through 2019

COACHING TIMELINE

---2004

Montreal Expos Savannah (A) Pitching Coach

-2005

Washington Nationals Potomac (A) Pitching Coach

---2006

New York Mets St. Lucie (A) Pitching Coach

---2007-2008

New York Mets Binghamton (AA) Pitching Coach

--2009-2011

New York Mets Buffalo (AAA) Pitching Coach

--5015-

New York Mets Bullpen Coach

COACHING CAREER

- Ricardo (Ricky) Bones was named the New York Mets bullpen coach. October 14. 2011.
- Served as the Pitching Coach for Team Puerto Rico during the 2017 World Baseball Classic, which lost in the finals to the United States...Held the same role for Team Puerto Rico during the 2013 World Baseball Classic, where they also finished second.
- Was the pitching coach for Caracas of the Venezuelan Winter League in 2011...His staff finished second in the league in ERA.
- Was a pitching coach in the Mets' minor league system for six years (2006-2011).
- From 2009-2011, he was the pitching coach for New York's Buffalo (AAA) team of the International League.
- In 2007 and 2008, he was with Binghamton (AA) of the Eastern League.
- In 2006, he helped St. Lucie (A) of the Florida State League to a championship.
- From 2004-2005, he was with the Montreal Expos/Washington Nationals organization...In 2005, he was the pitching coach for Potomac (A) of the Carolina League...Held the same position for Savannah (A) of the South Atlantic League in 2004.

PLAYING CARFFR

- Pitched for 11 years in the major leagues with San Diego (1991), Milwaukee (1992-1996), the Yankees (1996), Cincinnati (1997), Kansas City (1997-1998), Baltimore (1999) and Florida (2000-2001).
- Amassed a career record of 63-82 with a 4.85 ERA (689 earned runs/1278.1 innings) in 375 games (164 starts).
- Was named to the American League All-Star team in 1994, finishing the season 10-9 with a 3.43 ERA (65 earned runs/170.2 innings).
- Collected a career-high 11 wins in 203.2 innings in 1993...Won double-digit games for Milwaukee three straight years (11 in 1993, 10 in 1994 and 10 in 1995).

BACKGROUND

 His wife, Wanda, is a first cousin of former major leaguer Ricky Ledee.

YEAR	CLUB	LEAGUE	
2012-	METS	NATIONAL	

PLAYING CAREER

YR	CLUB	W-L	ERA	G	GS	CG	SHO	sv	IP	н	R	ER	HR	НВ	ВВ	so	WP	вк
1986	Spokane (A)	1-3	5.59	18	9	0	0	0	58.0	63	44	36	3	1	29	46	7	2
1987	Charleston (A)	12-5	3.65	26	26	4	1	0	170.1	183	81	69	9	6	45	130	6	2
1988	Riverside (A)	15-6	3.64	25	25	5	2	0	175.1	162	80	71	11	4	64	129	14	5
1989	Wichita (AA)	10-9	5.74	24	24	2	0	0	136.1	162	103	87	22	2	47	88	7	3
1990	Wichita (AA)	6-4	3.48	21	21	2	1	0	137.0	138	66	53	15	5	45	96	6	4
	Las Vegas (AAA)	2-1	3.47	5	5	0	0	0	36.1	45	17	14	2	1	10	25	1	0
1991	Las Vegas (AAA)	8-6	4.22	23	23	1	0	0	136.1	155	90	64	10	4	43	95	6	3
	SAN DIEGO (NL)	4-6	4.83	11	11	0	0	0	54.0	57	33	29	3	0	18	31	4	0
1992	MILWAUKEE (AL)	9-10	4.57	31	28	0	0	0	163.1	169	90	83	27	9	48	65	3	2
1993	MILWAUKEE (AL)	11-11	4.86	32	31	3	0	0	203.2	222	122	110	28	8	63	63	6	1
1994	MILWAUKEE (AL)	10-9	3.43	24	24	4	1	0	170.2	166	76	65	17	3	45	57	8	0
1995	MILWAUKEE (AL)	10-12	4.63	32	31	3	0	0	200.1	218	108	103	26	4	83	77	5	2
1996	MILWAUKEE (AL)	7-14	5.83	32	23	0	0	0	145.0	170	104	94	28	9	62	59	2	0
	NEW YORK (AL)	0-0	14.14	4	1	0	0	0	7.0	14	11	11	2	1	6	4	0	0
1997	Tucson (AAA)	5-0	2.79	8	7	0	0	0	42.0	40	18	13	2	3	8	22	0	1
	CINCINNATI (NL)	0-1	10.19	9	2	0	0	0	17.2	31	22	20	2	2	11	8	0	0
	KANSAS CITY (AL)	4-7	5.97	21	11	1	0	0	78.1	102	59	52	10	5	25	36	1	0
1998	Salt Lake (AAA)	5-1	3.42	8	8	0	0	0	47.1	41	20	18	5	3	19	41	1	0
	Omaha (AAA)	1-2	8.59	3	3	0	0	0	14.2	19	16	14	5	0	10	8	1	0
	KANSAS CITY (AL)	2-2	3.04	32	0	0	0	1	53.1	49	18	18	4	1	24	38	2	0
1999	BALTIMORE (AL)	0-3	5.98	30	2	0	0	0	43.2	59	29	29	7	2	19	26	3	0
2000	FLORIDA (NL)	2-3	4.54	56	0	0	0	0	77.1	94	43	39	6	3	27	59	2	1
2001	FLORIDA (NL)	4-4	5.06	61	0	0	0	0	64.0	71	39	36	7	3	33	41	0	0
2002	Las Vegas (AAA)	0-2	3.86	30	0	0	0	9	30.1	34	19	13	3	4	12	15	1	0
2003		0-1	9.45	3	2	0	0	1	6.2	7	7	7	1	2	7	6	0	0
Minor	League Totals	65-40	4.17	194	153	14	4	10	990.2				88		339	701	49	20
Major	League Totals	63-82	4.85	375	164	11	1	1	1278.1	1422	754	689	167	50	464	564	36	6

				PRE-GAME TIME	TABLE
Game Time	12:10	1:10	4:10	7:10	8:10
Mets Pitchers Hit	9:10-9:40	10:10-10:40	1:10-1:40	4:10-4:40	5:10-5:40
Mets BP	9:40-10:30	10:40-11:30	1:40-2:30	4:40-5:30	5:40-6:30
Visitors BP	10:30-11:10	11:30-12:10	2:30-3:10	5:30-6:10	6:30-7:10
Mets Infield	11:10-11:25	12:10-12:25	3:10-3:25	6:15-6:25	7:15-7:25
Visitors Infield	11:25-11:35	12:25-12:35	3:25-3:35	6:25-6:35	7:25-7:35
Grounds Crew	11:35	12:35	3:35	6:35	7:35



GARY DISARCINA

Bench Coach

OPENING DAY AGE **50**

BIRTHDATE

November 19, 1967

BIRTHPLACE

Malden, MA

RESIDES

Boston, MA

APPOINTED November 15, 2017

CONTRACT STATUS

Signed through 2019

COACHING TIMFLINE

---2007-2010

Boston Red Sox Lowell (A) Manager (2007-09) Minor League Field Coordinator (2010)

.2012

Los Angeles Angels Field Coordinator

-2013

Boston Red Sox Pawtucket (AAA) Manager

-2014-2016

Los Angeles Angels Third Base Coach (2014-15) First Base Coach (2016)

-2017

Boston Red Sox Bench Coach

-2018-

New York Mets Bench Coach

COACHING/FRONT OFFICE CARFER

- Was named the New York Mets Bench Coach on November 15, 2017
- Served as the Bench Coach for the American League East
 Division champion Boston Red Sox in 2017...In addition to his role
 as bench coach, DiSarcina coordinated Boston's Spring Training...
 Coached on the same team as Ruben Amaro Jr.
- The 2017 campaign marked his eighth in the Red Sox organization as a player, coach, manager or front office member.
- Worked on Mike Scioscia's staff with the Angels from 2014-2016...
 Served as the third base coach in 2014 and 2015 before serving as the first base coach in 2016.
- Managed four years in Boston's organization from 2007-2009 and 2013...Managed Lowell (A) of the New York-Penn League from 2007-2009 and Pawtucket (AAA) of the International League in 2013.
- Posted a winning record in each of his four seasons as a minor league manager and led the clubs to divisional titles in 2008, 2009 and 2013.
- Following his 2013 campaign with Pawtucket, he was named Baseball America's Minor League Manager of the Year.
- Served as the Los Angeles Angels' Field Coordinator in 2012 after holding the title of Special Assistant to the General Manager for the organization in 2011.
- Was Boston's minor league field coordinator in 2010 and a Baseball Operations consultant in 2006.
- Served on the coaching staff for Team Italy during the 2006 World Baseball Classic.

PLAYING CARFFR

- Spent his entire 12-year major league career with the Angels from 1989-2000 after being selected by the team in the sixth-round of the 1988 June First-Year Player Draft.
- Posted a .258 career batting average in 1,086 major league games...Was an All-Star in 1995 and was the team MVP in 1998.
- Made 1,056 of his starts at shortstop and played no other position from 1992-2000.
- After missing most of the 2000 season and all of 2001 due to injury, his final season came in 2002 when he appeared in 35 games with Pawtucket.

RACKGROUND

- Gary Thomas DiSarcina attended Billerica (MA) Memorial High School.
- Attended the University of Massachusetts from 1986-1988...Was a career .336 hitter in his time at UMass.
- Inducted into the UMass Athletic Hall of Fame in 2005.
- After retiring as a player, operated DiSarcina Baseball Academy in his hometown of Billerica, MA.
- Served as an analyst for NESN's pre-and-post game Red Sox coverage from 2005-2006.
- · Resides in Boston with his two children, Carlee and Gary Jr.

MANAGERIAL CAREER

YEAR	TEAM	LEAGUE	W-L	PCT.	POS
2007	Lowell (Boston)	New York-Penn	40-36	.526	2nd
2008	Lowell (Boston)	New York-Penn	40-33	.548	1st
2009	Lowell (Boston)	New York-Penn	45-30	.600	1st
2013	Pawtucket (Boston)	International	80-63	.559	1st
Minarta	anna Tatala		205 462	FFO	

Minor League Totals 205-162 .559


MAJOR LEAGUE COACHING CAREER

YEAR	TEAM	LEAGUE	
2014-2016	Los Angeles	American	
2017	Boston	American	
2018-	METS	NATIONAL	

PLAYING CAREER

YEAR	TEAM	AVG	G	АВ	R	н	2B	3B	HR	RBI	SH	SF	НВР	вв	so	SB	cs	SLG	ОВР	Е
1988	Bend (A)	.305	71	295	40	90	11	5	2	39	4	4	2	27	34	7	4	.397	.363	27
1989	Midland (AA)	.286	126	441	65	126	18	7	4	54	7	5	4	24	54	11	6	.385	.325	30
	CALIFORNIA (AL)		2	0	0	0	0	0	0	0	0	0	0	0	0	0	0			0
1990	Edmonton (AAA)	.212	97	330	46	70	12	2	4	37	5	2	4	25	46	5	3	.297	.274	24
	CALIFORNIA (AL)	.140	18	57	8	8	1	1	0	0	1	0	0	3	10	1	0	.193	.183	4
1991	Edmonton (AAA)	.310	119	390	61	121	21	4	4	58	4	3	9	29	32	16	5	.415	.369	20
	CALIFORNIA (AL)	.211	18	57	5	12	2	0	0	3	2	0	2	3	4	0	0	.246	.274	4
1992	CALIFORNIA (AL)	.247	157	518	48	128	19	0	3	42	5	3	7	20	50	9	7	.301	.283	25
1993	CALIFORNIA (AL)	.238	126	416	44	99	20	1	3	45	5	3	6	15	38	5	7	.313	.273	14
1994	CALIFORNIA (AL)	.260	112	389	53	101	14	2	3	33	10	2	2	18	28	3	7	.329	.294	9
1995	CALIFORNIA (AL)	.307	99	362	61	111	28	6	5	41	7	3	2	20	25	7	4	.459	.344	6
1996	CALIFORNIA (AL)	.256	150	536	62	137	26	4	5	48	16	1	2	21	36	2	1	.347	.286	20
1997	ANAHEIM (AL)	.246	154	549	52	135	28	2	4	47	8	5	4	17	29	7	8	.326	.271	15
1998	ANAHEIM (AL)	.287	157	551	73	158	39	3	3	56	12	3	8	21	51	11	7	.385	.321	14
1999	Lake Elsinore (A)	.083	4	12	0	1	0	0	0	0	1	0	0	1	0	0	0	.083	.154	1
	Erie (AA)	.300	5	20	1	6	0	0	0	2	0	0	0	0	4	0	2	.300	.300	0
	ANAHEIM (AL)	.229	81	271	32	62	7	1	1	29	9	1	2	15	32	2	2	.273	.273	15
2000	ANAHEIM (AL)	.395	12	38	6	15	2	0	1	11	2	0	1	1	3	0	1	.526	.425	5
2001						Dio	d Not	Play -	Injure	ed										
2002	Pawtucket (AAA)	.243	35	144	23	35	11	2	1	9	2	2	4	8	15	0	1	.368	.297	3
Minor	League Totals	.275	457	1632	236	449	73	20	15	199	23	16	23	114	185	39	21	.372	.328	105
Major	League Totals	.258	1086	3744	444	966	186	20	28	355	77	21	36	154	306	47	44	.341	.292	131

		METS FAMILY
The following is a list o	of Mets players who have played 10 or r	more years with the club:
PLAYER	# of Years	Years
Ed Kranepool	18	1962-1979
John Franco	14	1990-2004
DAVID WRIGHT	14	2004-PRESENT
Bud Harrelson		1965-1977
Jerry Grote	12	1966-1977
Cleon Jones	12	1963-1975
Tom Seaver	12	1967-1977; 1983
Craig Swan	12	1973-1984
Ron Hodges	12	1973-1984
Jerry Koosman	12	1967-1978
JOSÉ REYES		2003-2011, 2016-PRESENT
Dwight Gooden	11	1984-1994



DAVE EILAND Pitching Coach

OPENING DAY AGE

51

BIRTHDATE

July 5, 1966

BIRTHPLACE

Dade City, FL

RESIDES

Wesley Chapel, FL

APPOINTED

November 15, 2017

CONTRACT STATUS

Signed through 2020

COACHING TIMELINE

...2003-2004

New York Yankees Staten Island (A) Pitching Coach

--2005-2006

New York Yankees Trenton (AA) Pitching Coach

--**2**007

New York Yankees Scranton/Wilkes-Barre (AAA) Pitching Coach

2008-2010

New York Yankees Pitching Coach

2012-2017

Kansas City Royals Pitching Coach

-2018-

New York Mets Pitching Coach

COACHING/FRONT OFFICE CAREER

- Named the Mets pitching coach on November 15, 2017.
- Served as the pitching coach for the Kansas City Royals from 2012-2017.
- Under his direction, the Royals' pitching staff led the American League in ERA in 2013 with a 3.45 mark...It was Kansas City's lowest ERA since 1978 and first ERA title since 1986.
- The Royals ranked in the top five in bullpen ERA among American League clubs from 2012-2016...The club's 3.04 bullpen ERA in that time was the lowest in MLB.
- In 2015, the Kansas City bullpen set a franchise record with 56 saves...Overall, the Royals' bullpen that year was second in the majors with a 2.72 ERA.
- Spent the 2011 season in the Tampa Bay Rays organization as a special assistant to Executive VP of Baseball Operations Andrew Freidman.
- Served as the New York Yankees major league pitching coach for three seasons from 2008-2010, including the 2009 World Championship club.
- Led the Yankees pitching staff to improvements in club ERA over each of his three seasons in New York.
- Began his coaching career in 2003 as the pitching coach with the Staten Island Yankees (A) of the New York-Penn League.
- Also served as a pitching coach at Trenton (AA) of the Eastern League from 2005-2006 and Scranton/Wilkes Barre (AAA) of the International League in 2007.

PLAYING CAREER

- Appeared in 92 major league games, including 70 starts over 10 seasons with the New York Yankees (1988-1991), San Diego Padres (1992-1993, 1995) and Tampa Bay Devil Rays (1998-2000)... Compiled a 12-27 career record with a 5.74 ERA in those 92 major league games.
- Two Tommy John surgeries led to his retirement in 2002.
- Was selected by the Yankees in the seventh-round of the 1987 June Draft.
- Was both the Yankees Minor League Pitcher of the Year and the International League Pitcher of the Year in 1990.

BACKGROUND

- David William Eiland graduated from Zephyrhills High School (FL) where he played baseball, football, basketball and golf...Had his baseball number retired at Zephyrhills.
- Began his collegiate career at the University of Florida in 1985, originally to play football for the Gators, before transferring to the University of South Florida in 1986 to play baseball.
- Earned All-Sun Belt Honors and was a pre-season All-American in 1986.
- In 1999, he served as a consultant as well as a body double for Kevin Costner in the film For the Love of the Game.
- Inducted into the International League's Hall of Fame in 2012.
- Is active in charity work with the Pediatric Cancer Foundation.
- Dave and his wife, Sandra, make their home in Wesley Chapel, FL...They have two daughters, Nicole and Natalie.

YEAR	TEAM	LEAGUE	
2008-2010	New York	American	
2012-2017	Kansas City	American	
2018-	METS	NATIONAL	

PLAYING CAREER

YEAR	TEAM	W-L	ERA	G	GS	CG	SHO	sv	IP	Н	R	ER	HR	НВ	ВВ	so	WP	вк
1987	Fort Lauderdale (A)	5-3	1.88	8	8	4	1	0	62.1	57	17	13	0	0	8	28	1	1
	Oneonta (A)	4-0	1.84	5	5	0	0	0	29.1	20	6	6	1	0	3	16	2	0
1988	NEW YORK (AL)	0-0	6.39	3	3	0	0	0	12.2	15	9	9	6	2	4	7	0	0
	Columbus (AAA)	1-1	2.59	4	4	0	0	0	24.1	25	8	7	4	1	6	13	1	0
	Albany-Colonie (AA)	9-5	2.56	18	18	7	2	0	119.1	95	39	34	8	1	22	66	2	0
1989	NEW YORK (AL)	1-3	5.77	6	6	0	0	0	34.1	44	25	22	5	2	13	11	0	0
	Columbus (AAA)	9-4	3.76	18	18	2	0	0	103.0	107	47	43	10	1	21	45	1	1
1990	NEW YORK (AL)	2-1	3.56	5	5	0	0	0	30.1	31	14	12	2	0	5	16	0	0
	Columbus (AAA)	16-5	2.87	27	26	11	3	0	175.1	155	63	56	8	1	32	96	2	2
1991	NEW YORK (AL)	2-5	5.33	18	13	0	0	0	72.2	87	51	43	10	3	23	18	0	0
	Columbus (AAA)	6-1	2.40	9	9	2	0	0	60.0	54	22	16	5	2	7	18	1	0
1992	SAN DIEGO (NL)	0-2	5.67	7	7	0	0	0	27.0	33	21	17	1	0	5	10	0	1
	Las Vegas (AAA)	4-5	5.23	14	14	0	0	0	63.2	78	43	37	4	0	11	31	0	0
1993	SAN DIEGO (NL)	0-3	5.21	10	9	0	0	0	48.1	58	33	28	5	1	17	14	1	0
	Charlotte (AAA)	1-3	5.30	8	8	0	0	0	35.2	42	22	21	8	1	12	13	0	0
	Okla. City (AAA)	3-1	4.29	7	7	1	0	0	35.2	39	18	17	1	1	9	15	0	0
1994	Columbus (AAA)	9-6	3.58	26	26	0	0	0	140.2	141	72	56	12	1	33	84	2	0
1995	NEW YORK (AL)	1-1	6.30	4	1	0	0	0	10.0	16	10	7	1	1	3	6	1	0
	Columbus (AAA)	8-7	3.14	19	18	1	1	0	109.0	109	44	38	0	3	22	62	1	0
1996	Louisville (AAA)	0-1	5.55	8	6	0	0	0	24.1	27	17	15	2	2	8	17	0	0
	Columbus (AAA)	8-4	2.92	15	15	3	0	0	92.1	77	37	30	9	2	13	76	2	0
1997	Columbus (AAA)	4-2	6.64	13	11	0	0	0	62.1	80	47	46	8	0	14	43	0	0
	Tampa (A)	1-0	3.75	3	3	0	0	0	12.0	11	5	5	0	0	0	11	0	0
	GCL Yankees (R)	0-1	9.00	2	1	0	0	0	7.0	12	8	7	0	0	0	5	0	0
1998	TAMPA BAY (AL)	0-1	20.25	1	1	0	0	0	2.2	6	6	6	0	0	3	1	0	0
	Durham (AAA)	13-5	2.99	28	28	2	1	0	171.2	177	70	57	13	1	27	112	2	0
1999	TAMPA BAY (AL)	4-8	5.60	21	15	0	0	0	80.1	98	59	50	8	3	27	53	2	1
	Durham (AAA)	5-3	3.36	10	10	0	0	0	59.0	60	26	22	7	1	9	46	0	0
2000	TAMPA BAY (AL)	2-3	7.24	17	10	0	0	0	54.2	77	46	44	8	4	18	17	1	0
	Durham (AAA)	2-1	4.63	4	4	0	0	0	23.1	31	13	12	2	0	3	10	0	0
	Orlando (AA)	1-0	1.59	2	2	0	0	0	11.1	7	3	2	2	1	1	8	0	0
Minor	League Totals	109-58	3.42	248	241	33	8	0	1421.2	1404	627	540	104	19	261	815	17	4
Maior	League Totals	12-27	5.74	92	70	0	0	0	373.0	465	274	238	46	16	118	153	5	2

LONGEST TEAM SCORELESS STREAKS

The club record for consecutive shutout innings is 42.0, held by the 1969 World Champions from September 23-September 28 as they were gearing up for the playoffs...Included in that streak were six shutout frames vs. St. Louis on September 23, a complete game victory by Gary Gentry over the Cards on September 24, complete game wins by Jerry Koosman and Tom Seaver at Philadelphia on September 26 and 27 and a 2-0 victory over the Phillies on September 28...Just a few weeks earlier, the same Mets pitching staff had tossed 36.0 straight shutout innings from September 10-September 13...The longest the Mets have ever been held scoreless is 39.0 innings, from September 11-September 15, 1963.

TEAM SCORELESS STREAKS

42.0 innings — September 23-September 28, 1969

36.0 innings — September 10-September 13, 1969

35.0 innings — May 25-May 28, 2010



PAT ROESSLER
Hitting Coach

OPENING DAY AGE 58

BIRTHDATE

December 27, 1959

BIRTHPI ACE

Phoenix, AZ

RESIDES

Sarasota, FL

APPOINTED November 15, 2017

CONTRACT STATUS

Signed through 2019

COACHING CAREER

- Promoted to hitting coach on November 15, 2017...Previously served as the club's assistant hitting coach from December 4, 2014 through the 2017 season.
- The Mets had a franchise-record 224 home runs in 2017...Broke the mark set in 2016 (218 homers).
- From September, 2004-2014, he was the Director of Player Development for the New York Yankees...From September, 2004-2013, was the Field Coordinator, and in 2005, 2012 and 2013 he was also the team's hitting coordinator.
- In 2006, served as the manager of Charleston (A) of the South Atlantic League from July 12 through the end of the season.
- From 2002-2004, he was the minor league hitting coordinator for the Houston Astros.
- In 2000 and 2001, was the major league hitting coach for the Montreal Expos.
- In addition, he served as the minor league hitting coordinator for the Expos from 1995-1997.
- Worked in the Chicago White Sox organization from 1988-1994...
 Was the hitting coach for South Bend (A) of the Midwest League in 1994, for Sarasota (A) of the Florida State League in 1993, for Birmingham (AA) of the Southern League from 1990-1992, for Sarasota again in 1989...Was a roving hitting instructor in 1988.
- From 1983-1988, he was an assistant baseball coach with Old Dominion (VA) University.

RACKGROUND

- In 1983 he received a B.A. degree in Physical Education from the University of Arizona and an M.A. in Sports Management from Old Dominion in 1987...Was a member of the 1980 College World Series champions at Arizona.
- · Nicknamed "Six" because of his uniform number.

COACHING TIMELINE

...1983-1988

Old Dominion University Assistant Baseball Coach

---1988-1994

Chicago White Sox Roving Minor League Hitting Instructor (1988) Sarasota (A) Hitting Coach (1989, 1993) Birmingham (AA) Hitting Coach (1990-1992) South Bend (A) Hitting Coach (1994)

--1995-2001

Montreal Expos Minor League Hitting Coordinator (1995-1997) Hitting Coach (2000-2001)

-2002-2004

Houston Astros Minor League Hitting Coordinator

-2004-2014

New York Yankees

Director of Player Development (2004-2014)

Field Coordinator (2004-2013)

Major League Hitting Coordinator (2005, 2012-2013)

Manager - Charleston (A) (July 2006-End of season)

--2N15-

New York Mets Assistant Hitting Coach (2015-2017) Hitting Coach (2018-present)

YEAR	CLUB	LEAGUE
2000-2001	Montreal	National
2005	New York	American
2012-2013	New York	American
2015-	METS	NATIONAL

MANAGERIAL RECORD

YEAR	TEAM	LEAGUE	W-L	PCT.	POS
2006	Charleston	South Atlantic (A)	29-22	.569	2nd

Acta, Manny	2005-2006
Alicea, Luis	2009
Aguayo, Luis	2008
Alomar, Sandy, Sr	2005-2009
Apodaca, Bob	
Baylor, Don	2003-2004
Benedict, Bruce	
BONES, RICKY	
Berra, Yogi	
Brantley, Mickey	
Burgess, Tom	1977
Cavaretta, Phil	
Chambliss, Chris	
Conti, Guy	2005-2008
Cottier, Chuck	
Cubbage, Mike	
Debus, Jon	
Down. Rick	
Dusan, Gene	
Edwards, Doc	
Engle, Dave	
Floyd, Bobby	
Foote, Barry	1002 1002
Frey, Jim	
2 '	
Galante, Matt	
Geren, Bob	
Gibson, Bob	1981
Goodwin, Tom	
Haddix, Harvey	
Hale, Chip	
Harder, Mel	
Harrelson, Bud	
Heffner, Don	
Hemus, Solly	
Henderson, Rickey	
Herzog, Whitey	
Hiller, Chuck	
Hornsby, Rogers	1962

Hoscheit, Vern	. 1984-1987
Hough, Charlie	
Howard, Frank	
Hudgens, Dave	
Jackson, Al	1999-2000
Johnson, Darrell	
Johnson, Deron	
Johnson, Howard	
Johnson, Lamar	
Kress, Red	
Landestoy, Rafael	
La Roche, Dave	
Lavagetto, Cookie.	1962-1963
Long, Kevin	2015-2017
Long, Keviir Lopez, Juan	
Manuel, Jerry	
Maxvill, Dal	
Mays, Willie	
McCraw, Tom	
McCullough, Clyde	
McMillan, Roy	
Monbouquette, Bill	
Murphy, John	
Natera, Luis	
Niemann, Randy	.1997-1999,
2001-2002,	2009-2010
Nieto, Tom	2008
Oberkfell, Ken	
Parker, Salty	
Pavlick, Greg	
1988-1991	
Perlozzo, Sam	
Peterson, Rick	
Pettis, Gary	
Pignatano, Joe	
Robinson, Bill	
Robinson, Sheriff	1964-1967,
	1972

Robson, Tom 1997-2000,2002 ROESSLER, PAT......2015-Rojas, Cookie......1997-2000 Ruffing, Red.....1962 Ruhle, Vern.....2003 Scott, Dick......2016-2017 SHERLOCK, GLENN......2017-Shines, Razor.....2009-2010 Silverio, Nelson.....2004 Sisler, Dick.....1979-1980 Sommers, Dennis 1977-1978 Spahn, Warren.....1965 Spencer, Tom.....1991 Staub, Rusty 1982* Stearns, John...... 2000-2001 Stephenson, John .. 1992-1993 Stottlemyre, Mel..... 1984-1993 Swisher, Steve1994-1996 Tim Teufel 2012-2016 Valentine, Bobby 1983-1985 Waits, Rick2003 Walker, Rube.....1968-1981 Wallace, Dave1999-2000 Walling, Denny 2003-2004 Warthen, Dan...... 2008-2017 Westrum, Wes.....1964-1965 White, Ernie1963 Wilson, Mookie......1997-2002,2011 Wine, Bobby.....1993-1996

Yost, Ed......1968-1975

ALL-TIME COACHES



GLENN SHERLOCK

Third Base Coach

OPENING DAY AGE

57

BIRTHDATE

September 26, 1960

BIRTHPLACE

Nahant, MA

RESIDE

Scottsdale, AZ

APPOINTED

November 15, 2016

CONTRACT STATUS

Signed through 2019

COACHING TIMELINE

.....1990

New York Yankees GCL Yankees (R) Manager (1990)

Ft. Lauderdale (A) Manager (1991)

GCL Yankees (R) Manager (1993)

....1993

Australian Baseball League Canberra Bushrangers Manager

---1996-2016

Arizona Diamondbacks Minor League Catching Coordinator (1996-1997) Bullpen/Catching Coach (1998-2002 and 2005-2013) Bench Coach (2003, 2015-2016) Third Base Coach (2004, 2014)

....2N17-

New York Mets Third Base Coach/Catching Coach

COACHING CARFFR

- Glenn Patrick Sherlock was named the Mets third base coach and catching instructor on November 15, 2016.
- Enters his 35th year in professional baseball.
- Prior to joining the Mets, he spent 19 years on the Arizona Diamondbacks coaching staff...He was the only coach to be on the staff since the club's inception in 1998...He spent three years as the DBacks bench coach (2003, 2015-2016) and was their bullpen and catching coach from 1998-2002 and 2005-2013.
- Was Arizona's third base coach in 2004 and 2014 and also served as Arizona's minor league catching coordinator from 1996-1997.
- Served as a scout for Arizona during the 1997 Expansion Draft.
- Was Mariano Rivera's first manager in professional baseball in 1990 with the Gulf Coast Yankees.
- Managed three seasons in the Yankees organization, going 121-128 from 1990-1991, and 1993 with the rookie level Gulf Coast Yankees and Fort Lauderdale (A) affiliate in the Florida State League...Was a catching instructor in 1992.
- Managed the Canberra Bushrangers of the Australian Baseball League in 1993.
- Among catchers he has coached are: Jorge Posada, Mike Stanley, Bob Melvin, Brad Ausmus, Jim Leyritz, Kelly Stinnett, Miguel Montero, Henry Blanco and Tuffy Gosewisch.

PLAYING CAREER

- A former catcher, he played 297 minor league games in the Astros (1983-1986) and Yankees (1987-1989) organizations...Reached Triple-A with the Yankees.
- Was drafted in the 21st-round of the 1983 Free Agent Draft by the Houston Astros.

RACKGROUND

- Earned a B.A. in Environmental Studies at Rollins College (FL)...
 Honored with the Rollins College Hall of Fame Achievement Award and earned Sunshine State All-Star status.
- Played three years for Yarmouth-Dennis in the Cape Cod Summer League.
- Graduated in 1979 from St. John's Prep in Danvers, MA...Was allstate in baseball...Also played football.
- · Operates a catching camp in Arizona during the offseason.
- · Completed the 2013 Ironman Arizona.
- Glenn and his wife, Lisa, have a son, Tim, and a daughter, Cara...
 Tim was the DBacks' 40th-round pick in the 2009 First-Year
 Player Draft from Duke University...He was originally selected
 by the Phillies in the 32nd round of the 2005 draft, but chose to
 attend Duke...Tim played from 2009-2010, hitting .219 in 81 minor
 league games.

YEAR	CLUB	LEAGUE	
1998-2016	Arizona	National	
2017-	METS	NATIONAL	

MANAGERIAL RECORD

YEAR	TEAM	LEAGUE	W-L	PCT.	POS
1990	Yankees (R)	Gulf Coast	32-30	.516	T4th
1991	Ft. Lauderdale (A) Florida State		59-69	.461	5th
1993	Yankees (R)	Gulf Coast	30-29	.508	3rd
Minor Le	ague Totals		121-128	.486	

PLAYING CAREER

YEAR	TEAM	AVG	G	АВ	R	н	2B	3B	HR	RBI	SH	SF	НВР	вв	so	SB	cs	SLG	ОВР	Е
1983	Auburn (A)	.328	35	125	15	41	5	1	1	18	1	1	1	9	17	2	0	.408	.375	1
1984	Auburn (A)	.226	57	177	13	40	4	0	0	16	3	1	0	8	29	6	1	.249	.258	13
	Asheville (A)	.244	31	82	9	20	4	1	2	13	2	0	1	7	11	2	1	.390	.311	1
1985	Osceola (A)	.198	40	81	8	16	2	1	0	8	3	1	1	8	16	2	1	.247	.275	1
	Asheville (A)	.274	22	62	5	17	3	0	1	8	0	0	0	4	8	0	0	.371	.318	3
1986	Osceloa (A)	.246	59	175	12	43	3	0	1	22	1	0	0	9	18	0	0	.280	.283	5
	Columbus (AA)	.308	4	13	4	4	0	1	1	5	0	0	0	3	2	0	0	.692	.438	1
1987	Albany-Colonie (AA)	.250	4	12	0	3	1	0	0	2	1	1	0	1	2	0	0	.333	.286	1
	Columbus (AAA)	.214	6	14	1	3	0	0	0	0	1	0	0	1	3	0	0	.214	.267	0
1988	Albany-Colonie (AA)	.125	6	16	0	2	0	0	0	1	0	0	0	1	5	0	0	.125	.176	0
	Columbus (AAA)	.253	32	95	9	24	4	0	1	6	0	0	0	7	18	0	0	.326	.304	1
1989	Albany-Colonie (AA)		1	0	0	0	0	0	0	0	0	0	0	0	0	0	0			0
Minor	League Totals	.250	297	852	76	213	26	4	7	99	12	4	3	58	129	12	3	.315	.299	27

					MARATHON GAMES	
Date	Opponent	Inn.	Score	Winner	Loser	Site
9-11-74	Cardinals	25	L, 3-4	S. Siebert	Webb	Shea
4-15-68	Astros	24	L, 0-1	Blasingame	Rohr	Houston
5-31-64	Giants	23	L, 6-8	G. Perry	Cisco	Shea
4-17-10	Cardinals	20	W, 2-1	Rodriguez	Mather	St. Louis
6-8-13	Marlins	20	L, 1-2	Slowey	Marcum	Citi Field
7-4-85	Braves	19	W, 16-13	Gorman	Camp	Atlanta
5-24-73	Dodgers	19	W, 7-3	Stone	Rau	LA
7-19-15	Cardinals	18	W, 3-1	C. Torres	Martinez	St. Louis
4-28-85	Pirates	18	W, 5-4	Gorman	Tunnell	Shea
8-26-80	Padres	18	L, 6-8	Rasmussen	Falcone	Shea
6-18-79	Astros	18	L, 2-3	Roberge	Hausman	Houston
9-16-75	Expos	18	W, 4-3	Baldwin	DeMola	Shea
8-1-72	Phillies	18	W, 3-2	Sadecki	Brandon	Shea
10-2-65	Phillies	18	0-0	_	_	Shea
8-5-71	Braves	17	L, 1-2	Barber	R. Taylor	Atlanta
8-19-68	Giants	17	L, 0-1	Linzy	R. Taylor	Shea
5-21-68	Pirates	17	W, 4-3	R. Taylor	Moose	Shea
5-13-66	Giants	17	L, 4-5	Priddy	Eilers	Shea
4-19-76	Cardinals	17	W, 4-3	Apodaca	Wallace	St. Louis
7-9-77	Expos	17	W, 7-5	P. Siebert	McEnaney	Shea
6-10-83	Expos	17	W, 4-2	Ownbey	B. Smith	Shea
9-29-93	Cardinals	17	W, 1-0	Greer	Lancaster	Shea
7-7-07	Astros	17	W, 5-3	Sele	Moehler	Houston



TOM SLATER Asst. Hitting Coach

OPENING DAY AGE

49

BIRTHDATE

April 6, 1968 BIRTHPLACE

Charlottesville, VA

DECIDES

Lutz, FL

APPOINTED

November 15, 2017

CONTRACT STATUS

Signed through 2019

COACHING TIMELINE

.....1995-2000

Auburn University Assistant Coach

....5001-2003

Virginia Military Institute Head Coach

2004

University of Florida Assistant Coach

---2005-2008

Auburn University Head Coach

----2006

USA Baseball National Team Hitting/Third Base Coach

-2009-2017-----

New York Yankees GCL (R) Manager (2009-10) Staten Island (A) Manager (2011) Trenton (AA) Hitting Coach (2012, 2017) Roving Hitting Instructor (2013-14) Tampa (A) Hitting Coach (2015-16)

COACHING CARFFR

- Named the Mets Assistant Hitting Coach on November 15, 2017.
- Prior to joining the Mets, Slater spent nine seasons as a coach in the Yankees' organization.
- Served as the hitting coach for the Trenton Thunder (AA) of the Eastern League in the New York Yankees system in 2017.
- In his first stint as Trenton's hitting coach in 2012, the Thunder led the league with a .423 slugging percentage and a club-record 162 home runs.
- Also was a hitting coach with Tampa (A) of the Florida State League in 2015 and 2016.
- Served as the Yankees' roving minor league hitting instructor from 2013-2014.
- Managed the Staten Island Yankees to a New York-Penn League Championship in 2011.
- Was the manager of the GCL Yankees (R) in 2009 and 2010, winning the division title in 2009.
- Prior to joining the Yankees he was a collegiate baseball coach for 17 years with stays at Auburn University (1995-2000 and 2005-2008), the Virginia Military Institute (2001-2003) and the University of Florida (2004).
- Served as the hitting coach and third base coach for the 2006 USA Baseball National team that captured gold at the World Championships in Cuba.
- Was the head coach at VMI from 2001-2003 and at Auburn from 2005-2008...In 2003, his final year at the Virginia Military Institute, Slater was named the Southern Conference Coach of the Year as the club collected a school-record for wins (24) and posted its first winning record in league play in 14 seasons.
- During his college tenure, Slater was a part of staffs that have advanced to seven NCAA Regional appearances, three regional championships (1997, 1999 and 2004), a pair of Super Regional berths (1999 and 2004) and one appearance in the College World Series (1997).
- Began his coaching career in 1991 with St. Christopher's School in Richmond, VA before serving as an assistant with Marshall in 1992 and VMI in 1993-1994.

RACKGROUND

- Tom Slater graduated from the Virginia Military Institute in 1990.
- Was a four-year starter for the Keydets...Ended his career ranked in the school's top-five in RBI, total bases, runs scored and doubles...Helped lead VMI to a Southern Conference Northern Division Championship in 1988.
- Tom and his wife, Beth, have two children (Julie and Jack).

-2018-

New York Mets Assistant Hitting Coach



DAVE RACANIELLO

Bullpen Catcher

OPENING DAY AGE 39

BIRTHDATE

June 3, 1978

Stamford, CT

Stamford, CT

- David (Dave) Racaniello begins his 18th season as a Mets bullpen catcher.
- Played baseball for two years at Norwalk Community College...His team won the Junior College World Championship.
- Attended Central Connecticut College for one year.
- Graduated from West Hill High School in Stamford, CT where he played baseball for coach Frank Donatucci.
- Climbed Mount Kilimanjaro in January, 2012.
- · Completed his second NYC Marathon in 2014.



ERIC LANGILL

Bullpen Catcher

OPENING DAY AGE

BIRTHDATE

April 9, 1979

BIRTHPLACE

Kirkland, Quebec, CA

Kirkland, Quebec, CA

- Eric Joseph Langill joined the Mets in June of 2011 and begins his eighth full season as a bullpen catcher.
- Was a 34th round draft pick of Montreal in the June, 1999 First-Year Player Draft and played in the Expos' farm system until 2002...Joined the Dodgers organization that season.
- With Los Angeles, he was invited to major league spring training in 2006 and spent parts of two seasons at Las Vegas (AAA) of the Pacific Coast League in 2004 and 2006.
- · Attended Des Moines (IA) Community College.
- Eric was born and still makes his home in Kirkland, Quebec, Canada.



#1 Overall Network
Performance in America
eight times in a row.

ROOT Metrics®



verizon

Rankings based on the RootMetrics U.S. National RootScore® Report: 1H 2017. Tested with best commercially available smartphones on four national mobile networks across all available network types. Your experiences may vary. The RootMetrics award is not an endorsement of Verizon. Visit www.rootmetrics.com for more details.



| **≥ 230** | **=** R ∓ R

BIRTHDATE: December 7, 1994 BIRTHPLACE: Tampa, FL RESIDES: Tampa, FL

MLB SERVICE TIME: 0 Years, 0 Days

SIGNED BY: Jon Updike

HOW OBTAINED: Mets second-round pick in

the 2016 First-Year Player Draft

2017 SFASON

- Began and spent most of the season with St. Lucie (A) of the Florida State League...Promoted to Binghamton (AA) of the Eastern League on August 24.
- · Named a MiLB organization All-Star and a Baseball America High Class-A All-Star.
- · Selected to the Florida State League postseason All-Star team.
- Was tied for second in the FSL in homers (16) and was tied for 10th in RBI (58).
- · Was the FSL Player of the Week twice (June 19-25 and July 17-23).
- Earned Florida State League Player of the Month honors in July after hitting .336 (39-116) with seven doubles, eight homers and 26 RBI.
- · Hit safely in nine of his 11 games (14-45, .311) with the Rumble Ponies, including a two home run performance against Erie on August 30.
- Placed on the Disabled List on April 12 with a broken left hand after being hit by a pitch while playing against Bradenton Marauders on April 11...Returned to action on May 26.

2016 SFASON

- · Made his professional debut for Brooklyn (A) of the New York-Penn League on July 9 against Hudson Valley, going 1-4 with a double.
- Named a mid-season New York-Penn League All-Star
- Was a Raseball America short-season All-Star.

BACKGROUND

 Peter Morgan Alonso graduated from Plant High School (FL) the same school as Hall of Famer Wade Boggs...Recipient of the 2013 Wade Boggs Athletic Achievement Award, based upon outstanding athletic skills, academic

ALONSO ON SOCIAL MEDIA



@PeterAlonso20



@pistol_pete20

achievement and good sportsmanship...Turned in a career high school batting average of .460 (116-252) and drove in 99 runs.

- Was invited to the USA Baseball 18-U National Team trials.
- Attended University of Florida...Was named to the 2015 SEC All-Tournament Team as a sophomore and a 2016 Dick Howser Trophy Semi-Finalist as a junior...Also was a NCBWA first-team All America, Perfect Game/Rawlings first-team All America, ABCA/Rawlings secondteam All America, a Baseball America third-team All America and an All-SEC second-team selection during his junior season.
- As a junior he ranked fourth in the SEC with a .374 batting average (79-211),...Tallied 60 RBI and 51 runs scored...His .659 slugging percentage led the conference.
- Hit .500 (16-32) in the 2016 NCAA Tournament with five home runs and 13 RBI...Was named the Most Outstanding Player of the Gainesville Regional.

CARFFR TRANSACTIONS

Selected by the New York Mets in the secondround (64th overall) of the 2016 First-Year Player Draft

CARFFR STATISTICS

YEAR	TEAM	AVG	G	AB	R	Н	2B	3B	HR	RBI	SH	SF	НВ	ВВ	so	SB	cs	SLG	OBP	Е
2016	Brooklyn (A)	.321	30	109	20	35	12	1	5	21	0	2	1	11	22	0	1	.587	.382	0
2017	St. Lucie (A)	.286	82	308	45	88	23	0	16	58	0	1	12	25	64	3	4	.516	.361	18
	Binghamton (AA)	.311	11	45	7	14	4	1	2	5	0	0	0	0	7	0	0	.578	.340	1
Minor	League Totals	.297	123	462	72	137	39	2	23	84	0	3	13	38	93	3	5	.539	.364	19



± 6-0 | ≥ 194 | ± R ± R | 5 24

BIRTHDATE: April 16, 1993
BIRTHPLACE: Springfield, GA
RESIDES: Punta Gorda, FL
MLB SERVICE TIME: 0 Years, 0 Days
SIGNED BY: Jim Bryant

HOW OBTAINED: Mets 11th-round pick in the 2013 First-Year Player Draft

CONTRACT STATUS: Signed through 2018

2017 SEASON

- Began and spent most of the season with St. Lucie (A) of the Florida State League...Promoted to Binghamton (AA) of the Eastern League on July 21.
- Named to the mid-season Florida State League All-Star team.
- Did not allow a run in his 12 games with the Rumble Ponies (14.2 innings)...Was 1-0 and was 3-3 in save opportunities...Allowed seven hits, walked four and struck out 23...Opponents went 7-49 (143) against him with Binghamton.
- Earned a save in Game 1 of Binghamton's Eastern League semi-finals playoffs vs. Trenton...
 Had three strikeouts in 1.0 inning of work.
- Was 10-14 in save opportunities with St. Lucie.
- Stuck out 61 batters in 35.0 innings with St. Lucie (15.7 strikeouts per 9.0 innings).
- Whiffed five batters in 2.0 innings on May 31 vs. Daytona Beach.

2016 SFASON

- Was 4-2 with a 2.50 ERA (14 earned runs/50.1 innings) in 34 games for Columbia (A) of the South Atlantic League... Also appeared in four games for St. Lucie (A) of the Florida State League.
- Was his first game action since undergoing Tommy John surgery in 2014.

BASHLOR ON SOCIAL MEDIA



2014-2015 SFASONS

 Did not play while recovering from Tommy John surgery performed in 2014.

RACKGROUND

- Tyler Morris Bashlor graduated from the Calvary Day High School (GA) in Savannah before attending South Georgia State College.
- Pitched in the Futures Collegiate Baseball League in Connecticut following his freshman year at South Georgia State College, where he played the outfield...Returned for his sophomore year where he pitched for the Hawks.

CARFFR TRANSACTIONS

 Selected by the New York Mets in the 11th-round of the 2013 First-Year Player Draft.

CAREER STATISTICS

									_									
YEAR	TEAM	W-L	ERA	G	GS	CG	SHO	sv	IP	Н	R	ER	HR	НВ	BB	SO	WP	вк
2013	Kingsport (R)	0-1	5.74	13	0	0	0	0	15.2	14	12	10	1	4	12	18	4	0
2014							Did	Not F	Play - Inji	ured								
2015							Did	Not F	Play - Inji	ured								
2016	Columbia (A)	4-2	2.50	34	0	0	0	3	50.1	35	16	14	2	5	28	68	11	0
	St. Lucie (A)	0-1	5.06	4	0	0	0	0	5.1	4	3	3	0	1	2	5	1	0
2017	St. Lucie (A)	2-2	4.89	34	0	0	0	10	35.0	33	21	19	1	2	21	61	0	0
	Binghamton (AA)	1-0	0.00	12	0	0	0	3	14.2	7	0	0	0	0	4	23	0	0
Minor	League Totals	7-6	3.42	97	0	0	0	16	121.0	93	52	46	4	12	67	175	16	0

BIRTHDATE: May 31, 1995
BIRTHPLACE: San Juan, DR
RESIDES: Juan de Herrera, DR
MLB SERVICE TIME: 0 Years, 0 Days
SIGNED BY: Manny Nanita (Boston)
HOW OBTAINED: Acquired from Boston
along with RHP Jamie Callahan and
RHP Stephen Nogosek in exchange
for RHP Addison Reed on July 31, 2017
CONTRACT STATUS: Signed through 2018

2017 SFASON

- Acquired from the Boston Red Sox along with RHP Jamie Callahan and RHP Stephen Nogosek in exchange for RHP Addison Reed on July 31.
- Was assigned to St. Lucie (A) of the Florida State League after the trade...Went 0-1 with five saves, a 1.26 ERA (two earned runs/14.1 innings) and 20 strikeouts for St. Lucie.
- Was clocked throwing over 100 mph.
- Prior to the trade, Bautista was 3-2 with four saves, a 5.16 ERA (26 earned runs/45.1 innings) in 27 games for Salem (A) of the Carolina League.

2016 SFASON

- Made eight appearances for Lowell (A) of the New York-Penn League and 15 appearances for Greenville (A) of the South Atlantic League.
- Righthanded batters had a .171 (13-76) combined average against him.

2015 SFASON

- Posted a 2.77 ERA (16 earned runs/52.0 innings) in 12 games, 11 starts for the GCL Red Sox (R).
- Ranked among the GCL leaders in ERA (fifth), starts (tied for second) and batting average against (.196, second).

BALITISTA ON SOCIAL MEDIA

@g_bautista8787

2014 SEASON

- Led the Dominican Summer League with a 1.03 ERA (seven earned runs/61.0 innings)...Ranked second in batting average against (.174).
- Did not allow one earned run in his first 30.0 innings to open the season (June 6-July 5).
- Allowed one earned run or fewer in 11 of his 12 starts

BACKGROUND

- · Enjoys vacationing with his family and fishing.
- Entering the 2017 season he ranked as having the best fastball among Red Sox minor leaguers according to Baseball America.

CARFFR TRANSACTIONS

- Signed by the Boston Red Sox as a non-drafted free agent on April 1, 2013.
- Acquired by the Mets along with RHP Jamie Callahan and RHP Stephen Nogosek in exchange for RHP Addison Reed on July 31, 2017.

CAREER STATISTICS

YEAR	TEAM	W-L	ERA	G	GS	CG	SHO	sv	IP	н	R	ER	HR	нв	ВВ	so	WP	вк
2014	DSL Red Sox (R)	2-1	1.03	13	12	0	0	0	61.0	37	15	7	1	2	21	32	8	1
2015	GCL Red Sox (R)	3-3	2.77	12	11	0	0	0	52.0	36	18	16	1	2	27	41	8	0
2016	Lowell (A)	0-0	0.87	8	0	0	0	5	10.1	5	1	1	0	0	2	13	1	0
	Greenville (A)	1-4	3.24	15	0	0	0	1	25.0	20	11	9	3	2	11	23	2	0
2017	Salem (A)	3-2	5.16	27	0	0	0	4	45.1	54	33	26	2	3	28	53	10	1
	St. Lucie (A)	0-1	1.26	10	0	0	0	5	14.1	10	3	2	0	0	3	20	0	0
Minor	League Totals	9-11	2.64	85	23	0	0	15	208.0	162	81	61	7	9	92	182	29	2



± 6-6 | ≥ 190 | ± L ± L | 5 34

BIRTHDATE: September 6, 1983
BIRTHPLACE: Johnson City, TN

RESIDES: Findlay, OH

MLB SERVICE TIME: 8 Years, 81 Days

SIGNED BY: Brian Williams (Chicago-AL)
HOW OBTAINED: Signed as a major league free

agent on February 9, 2017

CONTRACT STATUS: Signed through 2018

2017 SEASON

- Became the third pitcher in team history to win six or more games without a loss in a single-season...The other two were Tom Gorman (6-0 in 1984) and Pat Mahomes (8-0 in 1999).
- Was tied for seventh in the majors with a career-high 75 outings...Pitched in 73 games in 2016...Is one of 10 relievers to appear in 70 or more games in each of the last two years.
- Allowed five runs in 21.0 innings (2.14 ERA) after the All-Star break, going 2-0.
- Stranded 36 inherited runners, tied for the ninth-most in the majors...Over the last two years is second in the majors with 83 stranded runners...Only Marc Rzepczynski has more (86).
- Has the fourth-lowest exit velocity (81.8) among relievers over the last three years (min. 50.0 innings).
- Has the highest swing and miss rate (46.1) by a lefthander throwing a curveball over the last three years (min. 20.0 innings).
- Led team with 19 holds.
- Had 69 strikeouts in 49.0 innings (12.67 strikeouts per nine innings)...He struck out a career-high 31.8 percent of the batters he faced.
- Made his 500th career appearance on September 30 at Philadelphia...Is one of seven active lefthanders who has pitched in at least 500 games...The others are Boone Logan (619), Craig Breslow (576), Oliver Perez (552), Tony Sipp (526), CC Sabathia (509) and Mike Dunn (502)...Research courtesy of Elias.

BLEVINS ON SOCIAL MEDIA



CAREER BESTS

WIN STREAK

7 games 9/23/12-4/6/14

LOSS STREAK

2 games

3x, last, 5/28/14-6/20/14

STRIKEOUTS, GAME

5 strikeouts

2x, last, 9/25/14 (Game 1) Washington vs. New York-NL

LONGEST OUTING

2.2 innings

4x, last, 8/25/13, Oakland at Baltimore

MOST WALKS, GAME

3 walks

2x, last, 6/22/17 at Los Angeles-NL

SCORELESS STREAK

13.1 innings 9/12/14-4/12/16

- Earned his first save of the season on July 21 vs. Oakland after pitching 1.2 innings of scoreless relief in a 7-5 win...It was his first save since September 18, 2016 vs. Minnesota and the fifth save of his career... The five-out save was the longest of his career...The last time he worked 1.2 innings or more was September 25, 2014 with Washington vs. the Mets when he pitched 2.0 innings.
- Was 2-0 with a 0.74 ERA (two earned runs/24.1 innings) at home (35 games).
- Held lefthanded batters to a .197 (24-122) batting average and righties to a .288 (19-66) mark.
- Was unscored upon in 63 of his 75 outings.

2016 SFASON

- Made a career-high 73 appearances...Previous best was 67 games in 2013 with Oakland...Has pitched
 in 60 or more games in four of the last five years.
- Stranded 47 of 55 inherited runners, tied for the most stranded runners in the majors with San Francisco's Javier Lopez...Ranked second on the team with 16 holds.
- Did not allow a run over 21 games from April 30-June 22, the second-longest streak in team history... Had a 13.0 scoreless inning streak during that span.

POSTSFASON

Was on the roster for the Wild Card Game vs.
 San Francisco but did not pitch.

2015 SEASON

- Made seven appearances for the Mets after being acquired from Washington on March 30 in exchange for outfielder Matt den Dekker...
 Placed on the 15-Day Disabled List on April 21.
- Fractured his left forearm when he was struck by a Dee Gordon line drive on April 19 vs. Miami.
- Did not allow a hit or a run in his seven outings with the Mets (5.0 innings pitched).
- Re-fractured his left forearm on August 3 when he fell off a curb in Port St. Lucie, FL.

2014 SFASON

- Made 64 appearances in his first year with Washington, his third straight season of 60 or more games.
- Allowed only 11.4% (4-35) of inherited runners to score, good for fifth in the majors and fourth in the NL.

POSTSEASON

 Struck out two in 3.1 perfect innings over three appearances in the NLDS vs. San Francisco.

2013 SEASON

 Limited hitters to a .218 batting average against, including a .190 (23-121) mark against righthanded hitters.

2012 SEASON

 Compiled career-bests with 65.1 innings, 14 holds, and a 2.48 ERA...Also limited lefthanders

to a career-best .182 (20-110) mark.

POSTSEASON

 Tossed 3.2 scoreless innings and allowed one hit in Oakland's ALDS loss to Detroit.

2010 SFASON

- In his first full MLB season, posted 11 holds.
- Recorded his first major league save in Oakland's 4-3 win on August 19 vs. Tampa Bay with a perfect ninth inning.
- Suffered one blown save in 63 appearances.

2008 SFASON

- Began the year with Sacramento (AAA) of the Pacific Coast League before the A's recalled him for the remainder of the season on July 4.
- Earned his first MLB win on July 27 vs. Texas.

2007 SEASON

- Made his major league debut on September 16 vs. Texas...Struck out one (David Murphy) in 1.0 perfect inning.
- Combined to finish 5-5 with 10 saves (in 10 opportunities) and a 1.63 ERA in 56 relief appearances with four minor league teams in two different organizations.

2005 SFASON

 Pitching for Peoria (A) of the Midwest League, finished second in the Midwest League with 14 saves.

2004 SFASON

· Tied for team lead in both wins and saves.

RACKGROUND

- Jerry Richard Blevins attended the University of Dayton (OH) and walked on to the Flyers' baseball team...ls a 2001 graduate of Arcadia (OH) High...Was later inducted into Arcadia's Hall of Fame.
- Won a Gold Medal with Team USA in 2007 World Cup played in Taiwan.
- Loves to watch movies...Favorite film is The Shawshank Redemption.
- Labels himself as a voracious reader, especially science fiction.



CAREER TRANSACTIONS

- Selected by Chicago-NL in the 17th-round in the 2004 First-Year Player Draft.
- Acquired by the Oakland Athletics with catcher Rob Bowen in exchange for catcher Jason Kendall and cash considerations on July 17, 2007.
- Acquired by the Washington Nationals in exchange for outfielder Billy Burns on December 11, 2013.

- Acquired by the New York Mets in exchange for outfielder Matt den Dekker on March 30, 2015.
- On 15-Day Disabled List, April 21, 2015 (retroactive to April 20), distal radius fracture of left arm...Transferred to the 60-Day Disabled List, June 13, 2015.
- Signed with the New York Mets as a free agent to a one-year contract on December 15, 2015.
- Signed with the New York Mets as a free agent to a one-year contract on February 9, 2017.

CAREER STATISTICS

YEAR	TEAM	W-L	ERA	G	GS	CG	SHO	sv	IP	н	R	ER	HR	нв	ВВ	so	WP	вк
2004	Boise (A)	6-1	1.62	23	0	0	0	5	33.1	17	7	6	1	3	21	42	2	0
2005	Peoria (A)	3-7	5.54	48	2	0	0	14	76.1	75	51	47	6	5	38	96	5	0
2006	Daytona (A)	0-1	9.00	8	0	0	0	1	11.0	18	12	11	0	1	4	9	0	1
	Boise (A)	1-2	6.04	16	0	0	0	0	22.1	27	22	15	3	3	8	19	1	0
	West Tenn (AA)	0-0	1.42	5	0	0	0	1	6.1	5	1	1	0	1	1	8	0	0
2007	Daytona (A)	1-0	0.38	15	0	0	0	6	23.2	13	1	1	0	1	5	32	0	0
	Tennessee (AA)	2-2	1.53	23	0	0	0	3	29.1	23	5	5	1	1	8	37	1	0
	Midland (AA)	1-3	3.32	17	0	0	0	1	21.2	18	10	8	2	0	5	29	2	0
	Sacramento (AAA)	1-0	0.00	1	0	0	0	0	2.2	1	0	0	0	0	0	4	0	0
	OAKLAND (AL)	0-1	9.64	6	0	0	0	0	4.2	8	6	5	1	0	2	3	0	0
2008	Sacramento (AAA)	2-2	2.78	28	0	0	0	10	32.1	31	16	10	3	2	6	36	2	0
	OAKLAND (AL)	1-3	3.11	36	0	0	0	0	37.2	32	14	13	2	3	13	35	0	0
2009	Sacramento (AAA)	5-3	3.84	45	0	0	0	2	63.1	65	28	27	5	4	18	62	3	0
	OAKLAND (AL)	0-0	4.84	20	0	0	0	0	22.1	19	12	12	2	0	6	23	0	0
2010	OAKLAND (AL)	2-1	3.70	63	0	0	0	1	48.2	54	20	20	7	1	18	46	0	0
2011	Sacramento (AAA)	2-0	4.85	27	0	0	0	0	29.2	25	16	16	3	1	7	35	1	0
	OAKLAND (AL)	0-0	2.86	26	0	0	0	0	28.1	24	14	9	2	1	14	26	0	0
2012	OAKLAND (AL)	5-1	2.48	63	0	0	0	1	65.1	45	20	18	7	5	25	54	2	0
2013	OAKLAND (AL)	5-0	3.15	67	0	0	0	0	60.0	47	23	21	7	4	17	52	2	0
2014	WASHINGTON (NL)	2-3	4.87	64	0	0	0	0	57.1	48	31	31	3	1	23	66	2	0
2015	METS	1-0	0.00	7	0	0	0	0	5.0	0	0	0	0	0	0	4	0	0
2016	METS	4-2	2.79	73	0	0	0	2	42.0	36	14	13	4	1	15	52	1	0
2017	METS	6-0	2.94	75	0	0	0	1	49.0	43	16	16	4	4	24	69	2	0
Minor	League Totals	24-21	3.76	256	2	0	0	43	352.0	318	169	147	24	22	121	409	17	1
Major	League Totals	26-11	3.38	500	0	0	0	5	420.1	356	170	158	39	20	157	430	9	0

CAREER PLAYOFF STATISTICS

YEAR	RND	TEAM/OPP	W-L	ERA	G	GS	CG	SHO	sv	IP	н	R	ER	HR	нв	ВВ	so	WP	BK
2012	ALDS	OAK vs. DET	0-0	0.00	3	0	0	0	0	3.2	1	0	0	0	0	0	0	0	0
2014	NLDS	WSH vs. SF	0-0	0.00	3	0	0	0	0	3.1	0	0	0	0	0	0	2	0	0
2016	NLWC	NYM VS. SF						Did	Not Pi	tch									
	eason To	tals	0-0	0.00	6	0	0	0	0	7.0	1	0	0	0	0	0	2	0	0
	otals		0-0	0.00	6	0	0	0	0	7.0	1	0	0	0	0	0	2	0	0

MAJOR LEAGUE HITTING TOTALS

YEAR T	EAM	AVG.	G	AB	R	Н	2B	3B	HR	RBI	SH	SF	HBP	BB	so	SB	CS	SLG	OBP	Е
2017 N	METS		75	0	0	0	0	0	0	0	0	0	0	0	0	0	0			1
Career T	otals .	.000	500	2	0	0	0	0	0	0	0	0	0	0	1	0	0	.000	.000	

CAREER FIELDING

POS	G	PO	Α	Е	PCT.	TC	DP
Р	500	4	37	9	820	50	1



± 6-0 | ≥ 225 | ± L ≠ R | ♥ 27

BIRTHDATE: July 23, 1990
BIRTHPLACE: Arlington Heights, IL
RESIDES: Arlington Heights, IL
MLB SERVICE TIME: 0 Years, 0 Days
SIGNED BY: Joel Murrie (Los Angeles-AL)
HOW OBTAINED: Signed as a minor league
free agent on November 22, 2017
CONTRACT STATUS: Signed through 2018

2017 SFASON

- Batted .311 (28-90) with nine home runs and 28 RBI in 26 August games for Reno (AAA) of the Pacific Coast League.
- Went 7-10 (.700) with six runs scored, four home runs and 11 RBI in two games at Las Vegas from August 9-10...Went 4-5 with two homers and six RBI on August 9 and 3-5 with two homers and five RBI on August 10...Also knocked in five runs on June 19 vs. Las Vegas and July 6 vs. Tacoma.
- Had 26 multi-hit games (19, two-hit games, five, three-hit games and two, four-hit games).
- Batted .200 (5-25) with three doubles and two RBI for Team Israel in the World Baseball Classic.

2016 SFASON

 Was a non-roster invite to Major League Spring Training with Arizona.

2015 SEASON

 Named to the Southern League mid-season All-Star team while playing for Mobile (AA).

2013 SFASON

 Named the Most Valuable Player of the California (A) League and was the Angels Minor League Player of the Year.

- Also named the Topps California League Player of the Year and was voted a Class-A All-Star.
- Named a California League mid-season and post-season All-Star.

BACKGROUND

- Zachary Jordan Borenstein graduated from Buffalo Grove (IL) High School...Played four years of baseball and two years of basketball.
- Named a Louisville Slugger Freshman All-American and a first-team Ohio Valley Conference All-Freshman team selection in 2009 while at Eastern Illinois University.
- Named a first-team Ohio Valley Conference selection in 2011.

CARFFR TRANSACTIONS

- Selected by the Angels in the 23rd-round of the 2011 First-Year Player Draft.
- Acquired by the Arizona Diamondbacks with righthanded pitcher Joey Krehbiel on July 5, 2014 in exchange for lefthanded pitcher Joe Thatcher and outfielder Tony Campana.
- Signed by the New York Mets as a minor-league free agent on November 22, 2017.

CARFER STATISTICS

YEAR	TEAM	AVG	G	AB	R	н	2B	3B	HR	RBI	SH	SF	НВР	вв	so	SB	cs	SLG	OBP	Е
2011	AZL Angels (R)	.274	31	113	21	31	6	4	2	21	0	0	6	17	21	12	1	.451	.397	0
2012	Cedar Rapids (A)	.266	79	293	42	78	25	3	11	50	0	1	6	27	60	13	5	.485	.339	7
2013	Inland Empire (A)	.337	112	407	76	137	22	7	28	95	1	7	7	43	88	5	5	.631	.403	4
2014	Arkansas (AA)	.266	48	184	23	49	13	2	5	28	0	2	0	21	53	6	4	.440	.338	1
	Salt Lake (AAA)	.256	30	117	11	30	4	0	2	22	1	1	1	3	33	0	2	.342	.279	1
	Mobile (AA)	.241	23	87	13	21	4	2	3	14	0	2	1	12	17	3	0	.437	.333	0
	Reno (AAA)	.260	20	73	12	19	4	1	5	15	0	1	0	7	22	0	1	.548	.321	1
2015	Reno (AAA)	.154	18	52	3	8	2	0	0	3	0	0	0	1	14	0	0	.192	.170	1
	Mobile (AA)	.314	85	280	45	88	15	5	10	57	0	6	3	38	55	6	4	.511	.394	2
2016	Reno (AAA)	.272	120	357	57	97	23	5	9	57	0	2	2	34	116	15	1	.440	.337	6
2017	Reno (AAA)	.279	122	384	80	107	27	7	24	91	0	4	0	45	126	2	1	.573	.351	4
Minor	League Totals	.283	688	2347	383	665	145	36	99	453	2	26	26	248	605	62	24	.502	.355	27

WORLD BASEBALL CLASSIC

YEAF	CLUB	AVG.	G	AB	R	н	2B	3B	HR	RBI	SH	SF	нв	ВВ	so	SB	CS	SLG	OBP	Е
2017	Israel	.200	6	25	3	5	3	0	0	2	0	0	0	3	8	0	0	.320	.286	0



± 6-3 | ≥ 227 | □ L = L | ♥ 30

BIRTHDATE: April 3, 1987
BIRTHPLACE: Beaumont, TX

RESIDES: Houston, TX

MLB SERVICE TIME: 9 years, 125 days SIGNED BY: Brian Wilson (Cincinnati) HOW OBTAINED: Signed as a free agent on January 16, 2018

CONTRACT STATUS: Signed through 2020

CARFFR HIGHLIGHTS

- Is a three-time National League All-Star (2011-2012, 2016).
- Silver Slugger Award winner in 2012 and 2013.
- Has seven seasons of 25 or more home runs since 2010, tied for most in the majors with Adam Jones.
- Has 263 home runs as a rightfielder since 2008, tied with Giancarlo Stanton for most by a rightfielder in that time...His 800 RBI as a rightfielder since 2008 are the most during that time among rightfielders while his 91 outfield assists are the most for an outfielder since 2008.



BRUCE ON SOCIAL MEDIA

₩ @JayBruce87

- Has been named a National League Player of the Week five times in his career (September 27-October 3, 2010, May 23-29, 2011, August 8-14, 2011, April 23-29, 2012 and September 3-9, 2012).
- Named the National League Player of the Month in May, 2011.

2017 SFASON

- Hit a career-high 36 home runs and had 101 RBI combined between the Mets and Indians...Was his second-season with 100 or more RBI (drove in a career-best 109 in 2013).
- Had five multi-homer games in 2017, tied for eighth-most in the majors...The five multi-homer games, four of which came with the Mets, matched his career-best mark from 2010.
- Went 3-4 with a pair of home runs and five RBI on April 19 vs. the Phillies...Was the fourth time in his
 career (first time as a Met) that he delivered a pair of go-ahead homers in the same game...Became the
 first Met to deliver a pair of go-ahead home runs in the sixth inning or later since Mike Piazza did so on
 July 3, 2002 against the Phillies...Research courtesy of Elias.
- Went 2-5 with two home runs (one being his fifth career grand slam) and a career-high six RBI on May 2 at Atlanta.
- Had 41 extra-base hits prior to the All-Star break, most by a Met in the first half since Carlos Beltrán had 43 extra-base hits in the first half in 2011.
- Homered in three straight games from July 4-8, his longest streak since career-best five straight games, July 23-27, 2016...Hit 23 first-half home runs, tied for the fourth-most in team history.
- Traded to Cleveland on August 9 in exchange for righthanded pitcher Ryder Ryan.
- With Cleveland he made 40 starts in right field and appeared in one game at first base...Indians were 32-8 (.800) in his starts in right and after the August 9 trade the club went 42-9 (.824).
- Recorded his 25th-career multi-homer game, and fifth of the season, August 18 at Kansas City.
- · Reached 25 homer mark for the third-straight season and the seventh time in his career.
- Delivered a walk-off RBI double to extend the Indians 22-game winning streak on September 14 in a 3-2 win in 10 innings.

POSTSFASON

- · Started all five games of the ALDS with Cleveland vs. New York-AL.
- · Homered in each of the first two games of the series, both Cleveland victories.
- Went 5-18 (.278) with a 1.000 OPS in the series, notching two homers, a double, four RBI, five runs scored and two walks.

2016 SEASON

- Acquired by the Mets on August 1 in exchange for infielder
 Dilson Herrera and minor league lefthanded pitcher Max
 Wotell...Was batting .265 (98-370) with 22 doubles, six triples,
 25 home runs, 80 RBI and 60 runs scored in 97 games with
 Cincinnati before the trade.
- Was the first player to be traded during a season while leading his league in RBI since the stat became an official stat in 1920...Research courtesy of Elias.
- Finished the season among the National League leaders in home runs (33, T-6th) and RBI (99, 8th).
- Batted .219 (37-169) with five doubles, eight home runs and 19 RBI in 50 games after joining the Mets.
- Hit his first home run as a Met on August 4 at the Yankees, a three-run shot in the fifth inning...Bruce became the second Met who's first career hit as a Met was a home run versus the Yankees...The other Met to do so was Shawn Estes, who homered off Roger Clemens at Shea in 2002 (Elias).
- Hit his first career pinch-hit homer in the ninth inning on September 24 vs. Philadelphia...Was his 30th home run of the season...Was the fourth 30-homer season of his career.
- Homered in three consecutive games for the second time in 2016 from Sept. 27-30 (first time with the Mets)...Homered in a career-best five straight games with Cincinnati from July 23-27.
- Was one of nine players in the majors with at least 35 doubles, 26 home runs and 87 RBI.

POSTSFASON

 Started in rightfield in the NL Wild Card Game vs. San Francisco.

2015 SEASON

- Finished the season with 65 extra-base hits, eighth-most in the National League.
- Recorded 11 outfield assists, third-most among National League outfielders.
- Notched his 1,000th career hit on September 7 off Pittsburgh's Jeff Locke...Hit his 200th career home run off San Diego's Ian Kennedy on August 10...Recorded his 600th career RBI on July 22 vs. Chicago-NL.

CAREER BESTS

HITS, GAME 5 hits

6/17/15, Cincinnati vs. Detroit

HOME RUNS, GAME 3 home runs

8/27/10, Cincinnati vs. Chicago-NL

MULTI-HR GAMES

25 multi-home run games

24 two-home run games 1 three-home run game

LEADOFF HR

3 leadoff home runs

last, 8/30/10, Cincinnati vs. Milwaukee (Randy Wolf)

INSIDE-THE-PARK HR

1 inside-the-park home run

6/15/12, Cincinnati at New York-NL (Dillon Gee)

WALK-OFF HOME RUNS

5 walk-off home runs

last, 6/14/13, Cincinnati vs. Milwaukee (Burke Badenhop)

PINCH-HIT HOME RUNS

1 pinch-hit home run

9/24/16 vs. Philadelphia (Michael Mariot)

RBI, GAME

6 RBI

5/2/17 at Atlanta

STOLEN BASES, GAME

2 stolen bases

3x, last, 4/19/16, Cincinnati vs. Colorado

HITTING STREAK

13 games

7/27/08-8/9/08

GRAND SLAMS

5 grand slams

last, 5/2/17, at Atlanta (Matt Wisler)

2014 SEASON

- Finished the season with 18 home runs, his first season as a major leaguer where he did not hit 20 or more.
- · Saw his first career action at first base on July 7 and played a total of three games at first.

2013 SEASON

- Won his second consecutive Silver Slugger Award.
- · Led all rightfielders in home runs, RBI, doubles and extra-base hits.
- Ranked among the National League leaders in home runs (3rd), RBI (T-2nd), total bases (4th), doubles (T-3rd), extra-base hits (2nd) and outfield assists (T-3rd).
- Set career-highs for games played (160), hits (164), doubles (43), RBI (109) and outfield assists (13).

POSTSFASON

• Went 1-4 with an RBI in Cincinnati's Wild Card game loss at Pittsburgh.

2012 SEASON

- Selected to participate in his second career All-Star Game.
- Won his first Silver Slugger Award.
- Was one of three players in the majors to collect at least 35 doubles, 34 home runs and 99 RBI... Milwaukee's Ryan Braun and Detroit's Miguel Cabrera were the other two.
- Was named the National League Player of the Week twice during the season (April 23-29 and September 3-9).
- Hit his only career inside-the-park home run on June 5 at Citi Field vs. the Mets (off Dillon Gee).
- Finished among the league leaders in home runs (3rd), RBI (9th), extra-base hits (4th), slugging percentage (9th) and total bases (9th).

POSTSEASON

 Played in all five games of the NLDS vs. San Francisco...Went 5-19 (.263) with two doubles, one home run and four RBI...Had an RBI in each of the first three games of the series and hit safely in four of the five games.

2011 SFASON

- · Selected to his first NL All-Star team.
- Was among the National League leaders in home runs (8th), RBI (T-8th), intentional walks (T-8th) and outfield assists (T-6th).
- Batted .353 (12-34) with four home runs and 13 RBI to earn his National League Player of the Week honors for the week of May 23-29.
- Tabbed as the National League Player of the Month for May, when he batted .342 (38-111) with 12 home runs and 33 RBI...His 12 home runs, 33 RBI, .739 slugging percentage, 23 runs and 19 extra-base hits all led the National League.
- Earned his second NL Player of the Week honor from August 8-14 when he led the majors with 15 RBI, a 1.120 slugging percentage and 28 total bases.

2010 SEASON

- Garnered his first National League Player of the Week award during the last week of the regular season (September 27-October 3)...Batted .444 (8-18) with four home runs, five RBI and 20 total bases.
- Hit a walk-off home run on September 28 vs. Houston off Tim Byrdak to clinch the National League Central division.
- Connected on a career-high three home runs on August 27 vs. Chicago-NL (all off lefthanded pitching)...Was the first lefthanded batter to hit three home runs off lefties in the same game since Milwaukee's Geoff Jenkins did so on April 28, 2001 vs. Montreal...The three home runs came in three straight plate appearances over a five-pitch span.

POSTSFASON

 Played in all three games of the National League Division Series vs. Philadelphia...Homered in the fourth inning of Game 2 off Roy Oswalt to give the Reds a 3-0 lead.

2009 SEASON

 On the 15-Day Disabled List from July 12-September 13 with a broken right wrist suffered while diving for a ball on July 11 at the Mets.

2008 SEASON

- Promoted to Cincinnati on May 27 and made his major league debut that night vs. Pittsburgh (started in centerfield for his debut)...Went 3-3 with a double and two RBI.
- Had 15 hits and three home runs during his first week in the major leagues.
- Hit his first career home run off Manny Acosta on May 31 vs. Atlanta in the bottom of the 10th inning...Was a walk-off homer to win the game.
- Started 49 of the Reds' final 53 games in rightfield after Ken Griffey Jr. was traded to Chicago-AL on July 31.
- Was named a Topps Rookie All-Star following the season.

2007 SEASON

- Selected as Baseball America's Minor League Player of the Year...Also named The Sporting News Minor League Player of Year.
- Played for the US squad in the Futures Game...
 Went 1-3 with a triple.

2006 SEASON

 Named Baseball America's Low-A Player of the Year after playing with Dayton (A) of the Midwest League.

BACKGROUND

- Jay Allen Bruce graduated from West Brook High School in Beaumont, TX...Was a National High School Player of the Year candidate his senior season after batting .538 with 12 home runs, 31 RBI and 13 stolen bases.
- Donated \$100,000 to help upgrade the baseball field and stadium at Brian Wilson Field, home to the University of Cincinnati Clermont College's baseball squad.
- Became a charter member of the Taylor Hooton Foundation's advisory board in 2014...The Hooton Foundation is widely acknowledged as the leader in the advocacy against the use of performance and appearance-enhancing drugs by the youth of America.
- With the assistance of Cleveland Indians Charities, assisted in raising over \$350,000 for his flood and hurricane-ravaged hometown of

Beaumont, Texas following Hurricane Harvey, including a personal donation of \$100,000.

CARFFR TRANSACTIONS

- Selected by the Reds in the first-round (12th overall pick) of the 2005 First-Year Player Draft.
- On the 15-Day Disabled List, July 12-September 13, 2009, with a broken right wrist.
- On the 15-Day Disabled List, May 6-20, 2014, with a torn meniscus in his left knee.
- On the Bereavement List, July 29-August 1, 2014.

- · On the Paternity List, April 25-28, 2016.
- Acquired by the Mets on August 1, 2016 in exchange for infielder Dilson Herrera and lefthanded pitcher Max Wotell.
- Acquired by the Cleveland Indians on August 9, 2017 in exchange for righthanded pitcher Ryder Ryan.
- Signed as a free agent by the New York Mets to a three-year contract on January 16, 2018.

CAREER STATISTICS

YEAR	TEAM	AVG	G	AB	R	Н	2B	3B	HR	RBI	SH	SF	HBP	BB	so	SB	CS	.SLG	.OBP	Е
2005	GCL Reds (R)	.270	37	122	29	33	9	2	5	25	0	2	1	11	31	4	6	.500	.331	2
	Billings (R)	.257	17	70	16	18	2	0	4	13	0	0	0	11	22	2	2	.457	.358	2
2006	Dayton (A)	.291	117	444	69	129	42	5	16	81	0	6	4	44	106	19	9	.516	.355	5
2007	Sarasota (A)	.325	67	268	49	87	27	5	11	49	0	4	2	24	67	4	4	.586	.379	6
	Chattanooga (AA)	.333	16	66	10	22	7	1	4	15	0	0	0	8	20	2	1	.652	.405	0
	Louisville (AAA)	.305	50	187	28	57	12	2	11	25	0	1	1	15	48	2	2	.567	.358	3
2008	Louisville (AAA)	.364	49	184	34	67	9	5	10	37	0	5	0	12	45	8	1	.630	.393	1
	CINCINNATI (NL)	.254	108	413	63	105	17	1	21	52	0	2	4	33	110	4	6	.453	.314	11
2009	Louisville (AAA)#	.278	5	18	3	5	0	0	0	0	0	0	0	2	3	2	0	.278	.350	0
	CINCINNATI (NL)	.223	101	345	47	77	15	2	22	58	1	1	2	38	75	3	3	.470	.303	2
2010	CINCINNATI (NL)	.281	148	509	80	143	23	5	25	70	0	5	1	58	136	5	4	.493	.353	3
2011	CINCINNATI (NL)	.256	157	585	84	150	27	2	32	97	1	2	5	71	158	8	7	.474	.341	4
2012	CINCINNATI (NL)	.252	155	560	89	141	35	5	34	99	0	7	4	62	155	9	3	.514	.327	6
2013	CINCINNATI (NL)	.262	160	626	89	164	43	1	30	109	0	5	2	63	185	7	3	.478	.329	3
2014	CINCINNATI (NL)	.217	137	493	71	107	21	1	18	66	1	5	2	44	149	12	3	.373	.281	7
2015	CINCINNATI (NL)	.226	157	580	72	131	35	4	26	87	0	9	2	58	145	9	5	.434	.294	3
2016	CINCINNATI (NL)	.265	97	370	60	98	22	6	25	80	0	3	2	27	83	4	2	.559	.316	5
	METS	.219	50	169	14	37	5	0	8	19	0	0	1	17	43	0	0	.391	.294	1
2017	METS	.256	103	406	61	104	20	0	29	75	0	2	1	39	102	0	1	.520	.321	4
	CLEVELAND (AL)	.248	43	149	21	37	9	2	7	26	0	1	1	18	37	1	0	.477	.331	2
Minor	League Totals	.308	358	1359	238	418	108	20	61	245	0	18	8	127	342	43	25	.551	.366	19
Major	League Totals	.249	1416	5205	751	1294	272	29	277	838	3	42	27	528	1378	62	37	.472	.319	51

rehabilitation assignment

CAREER PLAYOFF STATISTICS

YEAR	RND	TEAM/OPP	AVG	G	AB	R	Н	2B	3B	HR	RBI	SH	SF	HBP	ВВ	so	SB	cs	SLG	OBP	Е
2010	NLDS	CIN vs. PHI	.250	3	8	1	2	0	0	1	1	0	0	0	2	0	0	0	.625	.400	1
2012	NLDS	CIN vs. SF	.263	5	19	2	5	2	0	1	4	0	0	1	2	2	0	1	.526	.364	0
2013	NLWC	CIN vs. PIT	.250	1	4	0	1	0	0	0	1	0	0	0	0	2	0	0	.250	.250	0
2016	NLWC	NYM vs. SF	.000	1	3	0	0	0	0	0	0	0	0	0	0	1	0	0	.000	.000	0
2017	ALDS	CLE vs. NYY	.278	5	18	5	5	1	0	2	4	0	1	0	2	8	0	0	.667	.333	0
Posts	eason To		.250	15	52	8	13	3	0	4	10	0	1	1	6	13	0	1	.538	.333	1
WC To			.143	2	7	0	1	0	0	0	1	0	0	0	0	3	0	0	.143	.143	
LDS T			.267	13	45	8	12	3	0	4	9	0	1	1	6	10	0	1		.358	1

ALL-STAR GAMES

YEAR LEAGUE/SITE	AVG.	G	AB	R	Н	2B	3B	HR	RBI	SH	SF	НВ	ВВ	so	SB	cs	SLG	OBP	Е
2011 NL/Arizona	.000	1	1	0	0	0	0	0	0	0	0	0	0	1	0	0	.000	.000	1
2012 NL/Kansas City	.000	1	2	0	0	0	0	0	0	0	0	0	0	0	0	0	.000	.000	0
2016 NL/San Diego	.000	1	2	0	0	0	0	0	0	0	0	0	0	2	0	0	.000	.000	0
All-Star Totals	.000	3	5	0	0	0	0	0	0	0	0	0	0	3	0	0	.000	.000	1

CAREER FIELDING

POS	G	PO	Α	E	PCT.	TC	DP
OF	1370	2746	91	47	.984	2884	17
1R	15	91	6	4	960	101	7



BIRTHDATE: November 13, 1985 BIRTHPLACE: Puerto La Cruz, VZ

RESIDES: Anzoategui, VZ

MLB SERVICE TIME: 10 Years, 27 Days
SIGNED BY: Emilio Carrasquel (Seattle)

HOW OBTAINED: Signed as a free agent on December 11, 2015

ALL-STAR: 2011 (AL), 2012 (AL)

CABRERA ON SOCIAL MEDIA

SILVER SLUGGER: 2011

@ajcabrera13

CONTRACT STATUS: Signed through 2018

CAREER HIGHLIGHTS

- Is a two-time All-Star (2011 and 2012).
- Has 121 home runs since 2011, sixth-most for a switch-hitter...
 Also has 223 doubles (tied for the third-most for a switch-hitter) and 985 total hits, third-most for a switch-hitter during that time.
- Won a Louisville Slugger Silver Slugger award with Cleveland in 2011
- Is a three-time Player of the Week Award winner (NL: August 22-28, 2016, AL: April 4-10, 2011 and AL: September 8-14, 2008).

2017 SEASON

- Was on the 10-Day Disabled List from May 16 (retroactive to May 14) to May 25 and from June 13-23 with a sprained left thumb.
- Hit .307 (77-251) with 21 doubles, six home runs and 35 RBI in 72 games after the All-Star break...
 Batted .250 (57-228) with 11 doubles, eight home runs and 24 RBI in 63 games prior to the All-Star break.
- Batted .392 (49-125) vs. lefties, the second-best mark vs. lefties in the NL (min. 100 at-bats) behind Nolan Arenado (.420)...Was the third-best average vs. lefties in the majors (min. 100 at-bats) behind Arenado and Avisail Garcia (.424).
- · Led the Mets with 14 games of three or more hits.
- Over his final 34 games, Cabrera hit .366 (41-112) with 12 doubles, five homers, 24 RBI and 16 runs scored...The .366 average was sixth-best in the majors (and third-best in the NL) from August 25 through the end of the season (min. 100 plate appearances)...His .431 on-base percentage in that time was eighth-best in the majors while his 12 doubles were tied for fifth in the majors.
- In September, Cabrera batted .371 (33-89) with nine doubles, four homers and 17 RBI (27 games)...His .371 September average was third-best in the NL...Also ranks among the NL leaders during the month in doubles (nine, tied for second), slugging percentage (.607, fourth) and on-base percentage (.431, fourth).
- Played 45 games at shortstop, 32 at second base and 44 at third base...Made first career start at third base on July 22 vs. Oakland.
- Batted .406 (28-69) with four home runs and 13 RBI in 17 games vs. the Phillies.
- · Hit two homers on June 12 vs. the Cubs (both off John Lackey)...His sixth career multi-homer game.
- Had an 11-game hitting streak from September 4-17 where he batted .526 (20-38) with eight doubles, two homers and eight RBI...The 11-game streak is tied for the third-longest streak of his career.
- Delivered a two-run pinch-hit homer on September 17 at Atlanta...Was the second pinch-hit homer of his career.
- Hit a go-ahead, three-run homer in the 11th inning on September 30 at Philadelphia...Finished the game 4-6.

2016 SEASON

 Hit the second-most home runs he's hit in a single season in his career (23) in his first season with the Mets...His 23 home runs were the most since he hit 25 in 2011...His 62 RBI were his most in a singleseason since driving in 64 runs in 2013 for Cleveland.

- The 22 homers as a shortstop (had one as a pinch-hitter) set a Mets franchise record for home runs by a Mets shortstop in a single-season...Passed the 19 by José Reyes in 2006.
- Hit 18 home runs at Citi Field, second-most in a single-season in Citi Field history.
- Was named the NL Player of the Week for the week of August 22-28, 2016.
- Had a .986 fielding percentage (seven errors/511 total chances), fourth-best in the majors among shortstops (secondbest among NL shortstops).
- Homered twice in the Mets 10-2 win over the Cubs on July 1 at Citi Field...Was his first multi-homer game since May 6, 2013 vs. Oakland while playing for Cleveland...Was the first Mets shortstop to hit two home runs in a game since José Reyes did so on September 27, 2011.
- Turned in his second multi-homer game of the season and the fifth of his career on August 26 vs. Philadelphia...Homered from both sides of the plate in his multi-homer game...Was the first Met to homer from both sides of the plate since Carlos Beltran did so on May 12, 2011 at Colorado and the 11th Met to do it overall.
- Hit his first career pinch-hit homer on September 1 vs. Miami.

POSTSFASON

 Was 1-3 with a walk in the NL Wild Card Game vs. San Francisco.

2015 SFASON

Recorded his 1,000th career hit on May 13 vs. the Yankees...
 Collected his 500th career RBI on September 20 vs.
 Baltimore.

2014 SFASON

- Spent a majority of the season with Cleveland before being traded to Washington on July 31.
- Had one error in 206 total chances (.995 fielding percentage) at second base after being acquired by Washington...Had not played at the position since 2009.

POSTSEASON

 Started each of the four games of the NLDS vs. San Francisco at second base for Washington...Homered in Game 1 of the NLDS (off Hunter Strickland)...Was his second career postseason home run.

2013 SEASON

- Ranked second among AL shortstops in home runs behind Baltimore's J.J. Hardy...His 60 RBI were fifth-most for AL shortstops.
- Suited up for Venezuela in the World Baseball Classic and started all three games.

POSTSFASON

· Started at shortstop in the AL Wild Card Game vs. Tampa Bay.

2012 SFASON

- · Named to his second straight All-Star team.
- Was first among AL shortstops in slugging percentage (.425), OPS (.765)...Was tied for first in doubles and was second in home runs.

2011 SFASON

• Selected to his first All-Star Team...Also named a Sporting News AL All-Star after the season.

CAREER BESTS

HITS, GAME 5 hits

5/22/11, Cleveland vs. Cincinnati

HOME RUNS, GAME

2 home runs

6x, last, 6/12/17 vs. Chicago-NL

MULTI-HR GAMES

6 games

6, two-home run games

LEADOFF HR None

INSIDE-THE-PARK HR None

WALK-OFF HOME RUNS

4 walk-off home runs last, 9/22/16 vs. Philadelphia (Edubray Ramos)

PINCH-HIT HOME RUNS

2 pinch-hit home runs 9/17/17 at Atlanta (José Ramirez)

RBI, GAME

5 RBI

3x, last, 9/22/11, Cleveland vs. Chicago-AL

STOLEN BASES, GAME

2 stolen bases

10x, last, 4/28/17, at Washington

HITTING STREAK

12 games

2x, last, 5/25/12-6/10/12

GRAND SLAMS

3 grand slams

last, 9/25/16, vs. Philadelphia (Frank Herrmann)

- Also won a Silver Slugger Award after putting up career highs in home runs, RBI, runs, hits and stolen bases.
- Paced American League shortstops in RBI and was tied for first in hits.
- His 25 home runs set a single-season record for Venezuelan-born shortstops.

2010 SFASON

- Missed two months of the season while on the 60-Day Disabled List from May 19-July 20 with a fractured left forearm.
- Suffered his fractured left forearm on May 17 at Tampa Bay when colliding with Jhonny Peralta.

2009 SFASON

 Batted .308 (161-523) to lead the team while also leading the team in doubles.

2008 SFASON

- · Made his first Opening Day roster
- Recorded the 14th unassisted triple play in major league history on May 12 vs. Toronto in the second game of a doubleheader...Made a diving catch of a Lyle Overbay line drive with a double steal in motion...Subsequently stepped on second base to retire Kevin Mench and tagged out Marco Scutaro.

2007 SEASON

- Made his major league debut on August 8 at Chicago-AL.
- Named the Indians Minor League Player of the Year as well as USA Today's Indians Minor League Player of the Year.

POSTSEASON

- Started all 11 games at second base during Cleveland's run to the ALCS.
- Hit a home run off Chien-Ming Wang in Game 1 of the ALDS vs. the Yankees...Hit the home run at age 21, 325 days...At the time, only two AL players had hit a postseason home run

at a younger age (Mickey Mantle and Manny Machado — both at age 20).

RACKGROUND

- Asdrubal Jose Cabrera (pronounced as-DROObull) graduated from Placida Maneiro High School (VZ).
- During the 2007 season, which the Indians went to the playoffs, he wore a necklace made by his wife.
- Turned the 14th unassisted triple play in MLB history in the second game of a doubleheader on May 12, 2008 for the Indians against Toronto.

CAREER TRANSACTIONS

- Signed as a non-drafted free agent by Seattle on August 26, 2002.
- Acquired by the Cleveland Indians on June 30, 2006 in exchange for IF Eduardo Perez.
- On the 15-Day Disabled List, June 3-June 28, 2009, sprained left shoulder.
- On the 15-Day Disabled List, May 18, 2010...On the 60-Day Disabled List, May 19-July 20, 2010, fractured left forearm.
- On the Bereavement List, April 16-April 23, 2012.
- On the 15-Day Disabled List, June 4-June 26, 2013, with a right quadriceps strain.
- Acquired by the Washington Nationals on July 31, 2014 in exchange for IF Zach Walters.
- Signed by Tampa Bay to a one-year contract on January 10, 2015.
- Signed by the New York Mets to a two-year contract on December 11, 2015.
- On the 15-Day Disabled List, August 1-19, 2016, with a strained patella tendon in his left knee.
- On the 10-Day Disabled List, May 16, retroactive to May 14-25, 2017, with a sprained left thumb.
- On the 10-Day Disabled List, June 13-23, with a sprained left thumb.

METS FROM BOTH SIDES

The following Mets have hit home runs from both sides of the plate in one game:

Player	Date
Lee Mazzilli	9/3/78 at Los Angeles
Howard Johnson	8/31/91 at Cincinnati
Bobby Bonilla	4/23/93 vs. San Diego
Bobby Bonilla	6/10/93 vs. Philadelphia
Bobby Bonilla	5/4/94 vs. San Francisco
Todd Hundley	6/18/94 at Florida
Bobby Bonilla	5/12/95 vs. Montreal
Todd Hundley	5/18/96 at San Francisco
Todd Hundley	6/10/96 vs. Atlanta
Carl Everett	4/20/97 vs. Chicago (G1)
Todd Hundley	5/5/97 vs. Colorado

Player	Date
Todd Hundley	7/30/97 vs. Cincinnati
Tony Clark	8/3/03 vs. St. Louis
José Reyes	8/23/03 at Atlanta
Carlos Beltrán	7/30/06 at Atlanta
José Reyes	8/15/06 at Philadelphia
Carlos Beltrán	6/30/07 at Philadelphia
Carlos Beltrán	9/17/08 at Washington
Carlos Beltrán	9/26/10 at Philadelphia
Carlos Beltrán	5/12/11 at Colorado
Asdrúbal Cabrera	8/26/16 vs. Philadelphia

CAREER STATISTICS

YEAR	TEAM	AVG.	G	АВ	R	н	2B	3В	HR	RBI	SH	SF	нв	вв	so	SB	cs	SLG	ОВР	Е
2003	VSL Mariners (R)	.283	55	198	31	56	12	4	0	29	3	1	11	16	31	5	5	.384	.367	0
2004	Everett (A)	.272	63	239	44	65	16	3	5	41	7	5	2	21	43	7	5	.427	.330	19
2005	Wisconsin (A)	.318	51	192	26	61	12	3	4	30	2	3	1	30	32	2	6	.474	.407	4
	Inland Empire (A)	.284	55	225	31	64	15	6	1	26	1	3	0	15	47	3	1	.418	.325	10
	Tacoma (AAA)	.217	6	23	4	5	0	1	0	3	1	0	0	1	4	0	0	.304	.250	0
2006	Tacoma (AAA)	.236	60	203	27	48	12	2	3	22	1	2	3	24	51	7	5	.360	.323	4
	Buffalo (AAA)	.263	52	190	26	50	11	0	1	14	4	6	3	8	39	5	4	.337	.295	14
2007	Akron (AA)	.310	96	368	78	114	23	3	8	54	2	7	3	45	42	23	7	.454	.383	15
	Buffalo (AAA)	.316	9	38	6	12	3	0	0	3	0	0	0	2	8	2	0	.395	.350	0
	CLEVELAND (AL)	.283	45	159	30	45	9	2	3	22	5	3	2	17	29	0	0	.421	.354	1
2008	Buffalo (AAA)	.326	34	141	25	46	7	1	4	13	0	0	4	7	25	2	2	.475	.375	10
	CLEVELAND (AL)	.259	114	352	48	91	20	0	6	47	11	5	4	46	77	4	4	.366	.346	8
2009	Akron (AA)#	.250	4	16	5	4	1	0	0	0	0	0	1	1	2	2	0	.313	.333	1
	CLEVELAND (AL)	.308	131	523	81	161	42	4	6	68	10	3	1	44	89	17	4	.438	.361	10
2010	Mahoning Valley (A)#	.333	2	6	0	2	1	0	0	2	0	0	0	1	1	0	0	.500	.429	0
	Akron (AA)#	.357	4	14	4	5	2	0	1	1	0	0	0	3	3	2	0	.714	.471	0
	CLEVELAND (AL)	.276	97	381	39	105	16	1	3	29	11	3	5	25	60	6	4	.346	.326	12
2011	CLEVELAND (AL)	.273	151	604	87	165	32	3	25	92	4	4	11	44	119	17	5	.460	.332	15
2012	CLEVELAND (AL)	.270	143	555	70	150	35	1	16	68	1	2	6	52	99	9	4	.423	.338	19
2013	CLEVELAND (AL)	.242	136	508	66	123	35	2	14	64	6	5	8	35	114	9	3	.402	.299	9
2014	CLEVELAND (AL)	.246	97	378	54	93	22	2	9	40	0	4	7	27	79	7	2	.386	.305	14
	WASHINGTON (NL)	.229	49	175	20	40	9	2	5	21	1	2	0	22	29	3	0	.389	.312	1
2015	TAMPA BAY (AL)	.265	143	505	66	134	28	5	15	58	1	6	3	36	107	6	3	.430	.315	9
2016	METS	.280	141	521	65	146	30	1	23	62	0	2	7	38	103	5	1	474	.336	7
	St. Lucie (A)#	.333	2	6	2	2	2	0	0	2	0	1	0	0	2	0	0	.667	.952	1
2017	METS	.280	135	479	66	134	32	0	14	59	1	5	5	50	83	3	2	.434	.351	17
	St Lucie (A)#	.375	2	8	1	3	0	0	0	1	0	0	0	0	0	0	0	.375	.375	0
	Binghamton (AA)#	.400	2	5	0	2	0	0	0	0	0	0	0	0	0	0	0	.400	.400	1
Minor	League Totals	.289	497	1874	310	539	117	23	27	241	21	28	28	174	330	66	35	.422	.351	79
Major	League Totals	.270	1382	5140	692	1387	310	23	139	630	51	44	59	436	988	86	32	.420	.331	122

^{*} led league | # rehabilitation assignment

CAREER PLAYOFF STATISTICS

YEAR	RND	TEAM/OPP	AVG	G	AB	R	н	2B	3B	HR	RBI	SH	SF	НВР	вв	so	SB	cs	SLG	ОВР	Е
2007	ALDS	CLE vs. NYY	.176	4	17	3	3	0	0	1	2	3	0	0	1	4	0	0	.353	.222	1
	ALCS	CLE vs. BOS	.241	7	29	2	7	0	0	0	4	0	1	0	1	8	0	0	.241	.258	1
2013	ALWC	CLE vs. TAM	.000	1	4	0	0	0	0	0	0	0	0	0	0	1	0	0	.000	.000	0
2014	NLDS	WAS vs. SF	.200	4	15	2	3	1	0	1	2	0	0	0	0	5	0	0	.467	.200	0
2016	NLWC	NYM vs. SF	.333	1	3	0	1	0	0	0	0	0	0	0	1	0	0	0	.333	.500	0
Posts	eason To		.206	17	68	7	14	1	0	2	8	3	1	0	3	18	0	0			_
Wild C	ard Tota		.143	2	7	0	1	0	0	0	0	0	0	0	1	1	0	0		.250	
LDS T	otals		.188	8	32	5	6	1	0	2	4	3	0	0	1	9	0	0	.406	.212	1
LCS To			.241	7	29	2	7	0	0	0	4	0	1	0	1	8	0	0	.241	.258	1

ALL-STAR GAMES

YEAR LEAGUE/SITE	AVG.	G	AB	R	Н	2B	3B	HR	RBI	SH	SF	НВ	ВВ	so	SB	CS	SLG	OBP	Е
2011 AL/Arizona	.000	1	2	0	0	0	0	0	0	0	0	0	0	1	0	0	.000	.000	0
2012 AL/Kansas City	.000	1	1	0	0	0	0	0	0	0	0	0	1	1	0	0	.000	.500	0
All-Star Game Totals	000	2	3	0	0	0			0		0	0	1	2		0		250	

WORLD BASEBALL CLASSIC

YEAR CLUB	AVG.	G	AB	R	Н	2B	3B	HR	RBI	SH	SF	НВ	BB	so	SB	CS	SLG	OBP	Е	
2013 Venezuela	.125	3	8	1	1	0	0	0	0	0	0	1	2	3	0	0	.125	.364	0	

CAREER FIELDING

POS	G	PO	Α	E	PCT.	TC	DP
SS	1047	1445	2739	110	.974	4294	633
2B	242	464	699	6	.995	1169	193
3B	45	19	63	6	.932	88	6



± 6-3 | ≥ 231 | ± R ≠ R | 5 23

BIRTHDATE: August 24, 1994
BIRTHPLACE: Florence, SC

RESIDES: Hamer, SC

MLB SERVICE TIME: 0 years, 30 days

SIGNED BY: Quincy Boyd (Boston)

HOW OBTAINED: Acquired from Boston along with along with RHP Gerson Bautista and RHP Stephen Nogosek in exchange for RHP Addison Reed on July 31, 2017

CONTRACT STATUS: Arbitration Eligible after 2020. Eligible Free Agent after 2023

2017 SEASON

- Acquired from the Red Sox along with RHP Stephen Nogosek and RHP Gerson Bautista in exchange for RHP Addison Reed on July 31.
- Had his contract selected from Las Vegas (AAA) of the Pacific Coast League on September 1...
 Made his major league debut on September 2 at Houston in the first game of a doubleheader.
- Closed out the season with 3.1 scoreless innings over five appearances...Was unscored upon in seven of his nine outings.
- Lefthanders went 2-14 (.143) and righthanders were 5-14 (.357).
- Struck out 66 batters in 52.0 minor league innings (11.42 strikeouts per nine innings).
- Went 1-1 with one save and a 1.80 ERA (two earned runs/10.0 innings) in nine games with Las Vegas (AAA) of the Pacific Coast League.
- Was 5-2 with a 3.21 ERA (15 earned runs/42.0 innings) with 56 strikeouts in 32 appearances between Portland (AA) of the Eastern League and Pawtucket (AAA) of the International League.

2016 SFASON

- Began his first full season as a reliever.
- Allowed one home run in 65.2 innings pitched... Held righthanded hitters to a .197 (24-122) average and a .569 OPS.

2015 SFASON

- Made first six appearances as a starter before spending the rest of the season as a reliever...
 Went 7-3 with three saves and a 3.06 ERA (23 earned runs/67.2 innings) as a reliever.
- Did not allow a home run to a lefthanded batter (148 at-bats).

CALLAHAN ON SOCIAL MEDIA



2014 SFASON

- Made 25 starts with Greenville (A) of the South Atlantic League.
- Struck out 89 and walked 66 in 108.2 innings, the most innings he's thrown in any season of his career.

2013 SFASON

- Was the youngest pitcher (19) to make at least 10 starts in the New York-Penn League.
- Earned consecutive NYPL Pitcher of the Week honors (7/22-28, 7/29-8/4) after allowing one hit and striking out 17 over 12.0 scoreless innings in that span, including 6.0 perfect innings on July 31 vs. Auburn.

RACKGROUND

- James Douglas (Jamie) Callahan graduated from Dillon High School (SC) in 2012.
- Named the 2012 Gatorade South Carolina Baseball Player of the Year...Went 7-1 with one save, a 0.89 ERA, and 113 strikeouts in 50.0 innings for Dillon as a senior in 2012...Also hit .439 with five home runs and 32 RBI.
- Had committed to play collegiately at South Carolina prior to signing with Boston.
- Selected to play in the Under Armour All-American Game at Wrigley Field in 2011 with current teammate Gavin Cecchini.

INDIVIDUAL SCORFLESS STREAKS

			INDIVID	OHE DOOKE	LOO OTHERINO	
Player	Year	Innings	Player	Year	Innings	
1. R.A. Dickey	2012	32.2	6. Tom Seaver	1975	28.0	
2. Jerry Koosman	1973	31.2	7. Jesse Orosco	1983	27.2	
Dwight Gooden	1984	31.0	8. Pat Zachry	1980	27.0	
Bartolo Colón	2015	31.0				
Tom Seaver	1971	31.0				

CAREER TRANSACTIONS

 Selected by Boston in the second-round of the 2012 First-Year Player Draft. Acquired by the New York Mets along with RHP Gerson Bautista and RHP Stephen Nogosek in exchange for RHP Addison Reed on July 31, 2017.

CAREER STATISTICS

YEAR	TEAM	W-L	ERA	G	GS	CG	SHO	sv	IP	н	R	ER	HR	нв	ВВ	so	WP	вк
2012	GCL Red Sox (R)	1-0	5.19	5	4	0	0	0	8.2	8	5	5	0	0	3	7	0	0
2013	Lowell (A)	5-1	3.92	13	12	0	0	0	59.2	48	27	26	4	2	17	54	3	1
2014	Greenville (A)	3-13	6.96	25	25	0	0	0	108.2	137	95	84	12	5	66	89	10	1
2015	Greenville (A)	7-6	4.53	31	6	0	0	3	89.1	94	52	45	4	3	33	94	6	0
2016	Salem (A)	5-3	3.29	36	0	0	0	7	65.2	53	30	24	1	4	38	63	4	0
2017	Portland (AA)	4-1	1.38	10	0	0	0	2	13.0	8	2	2	0	0	0	20	1	0
	Pawtucket (AAA)	1-1	4.03	22	0	0	0	4	29.0	28	14	13	2	0	13	36	1	0
	Las Vegas (AAA)	1-1	1.80	9	0	0	0	1	10.0	12	5	2	2	0	4	10	0	0
	METS	0-0	4.05	9	0	0	0	0	6.2	7	4	3	0	0	1	5	0	0
Minor	League Totals	27-26	4.71	151	47	0	0	17	384.0	388	230	201	25	14	174	373	25	2
Major	League Totals	0-0	4.05	9	0	0	0	0	6.2	7	4	3	0	0	1	5	0	0

CAREER FIELDING

POS	G	PO	Α	E	PCT.	TC	DP
Р	9	1	1	0	1,000	2	0

MOST RUNS ALLOWED BY INNING

	MUST RUNS ALLUWED BY INNING
1st Inning	10, July 19, 1988 at Cincinnati
2nd Inning	8, three times, last, August 9, 1984 vs. Pittsburgh
3rd Inning	10, July 30, 1969 (Game Two) vs. Houston
4th Inning	11, April 7, 2004 at Atlanta
5th Inning	9, May 7, 2007 at San Francisco
6th Inning	11, April 11, 1997 at San Diego
7th Inning	8, August 12, 1982 vs. Chicago
8th Inning	11, July 18, 1964 at St. Louis
9th Inning	11, July 30, 1969 (Game One) vs. Houston
10th Inning	6, May 18, 1985 vs. San Francisco
11th Inning	6, June 23, 2001 vs. Atlanta
12th Inning	6, May 19, 1979 vs. St. Louis
13th Inning	6, June 7, 1985 vs. St. Louis
14th Inning	5, September 12, 1980 vs. Chicago
15th Inning	2, four times, last, April 29, 2013 at Miami
16th Inning	5, August 20, 1973 vs. Cincinnati
17th Inning	1, three times, last, August 5, 1971 at Atlanta
18th Inning	2, August 26, 1980 vs. San Diego
19th Inning	2, July 4, 1985 at Atlanta
20th Inning	1, June 8, 2013 vs. Miami
21st Inning	None
22nd Inning	None
23rd Inning	2, May 31, 1964 (Game Two) vs. San Francisco
24th Inning	1, April 15, 1968 at Houston
25th Inning	1, September 11, 1974 vs. St. Louis



± 6-2 | ≥ 200 | ± R ± R | 5 24

BIRTHDATE: December 22, 1993
BIRTHPLACE: Lake Charles, LA
RESIDES: Lake Charles, LA
MLB SERVICE TIME: 0 Years, 82 Days
SIGNED BY: Tommy Jackson
HOW OBTAINED: Mets first-round pick (12th

HOW OBTAINED: Mets first-round pick (12th overall) in the 2012 First-Year Player Draft CONTRACT STATUS: Arbitration Eligible after 2020. Eligible Free Agent after 2023

2017 SFASON

- Was with the Mets from June 15-June 23 and August 17 through the remainder of the season.
- Played in a career-high 32 games...In the field,
 Cecchini played all 20 of his games at second base (18 starts).
- Hit his first major league homer off Clayton Kershaw at Dodger Stadium on June 19...Was the third player to hit his first career homer off Kershaw...Darnell McDonald and Hector Gomez were the others.
- Turned in a career-high three hits on September 16 at Atlanta...
 Also matched his career-high in RBI (two)...Hit safely in 13 of his 18 starts.
- Batted .280 (7-25) with one double and one homer off lefthanded pitching.
- Batted .267 (121-453) with 27 doubles, three triples, six home runs, 39 RBI and 68 runs scored in 110 games for the 51s...Hit .287 (39-136) after the Triple-A All-Star break.
- Played four games for Team Italy in the World Baseball Classic...Had one double and one RBI.

2016 SEASON

- Called up from Las Vegas (AAA) on September 6 and was on the major league roster for the first time in his career...Made his major league debut as a pinch-hitter on September 11 at Atlanta.
- Recorded his first career hit and RBI with an RBI double on September 24 vs. Philadelphia...Finished the game 2-3 with two doubles and two RBI.
- Ranked among the Pacific Coast League leaders in average (.325, third), hits (145, fourth), on-base percentage (.390, fifth) and lowest total plate appearance/strikeout ratio (9.07, 2nd).

2015 SEASON

- Was named the Eastern League's Rookie of the Year...Was the first Binghamton player to win the award since Paul Wilson in 1995.
- Finished second in the Eastern League batting (.317).
- Selected to the Eastern League's mid-season and post-season All-Star team.
- Won the Sterling Award emblematic of the top player at Binghamton.

2014 SFASON

- Played for three Mets affiliates: Savannah (A) of the South Atlantic League, St. Lucie (A) of the Florida State League and Binghamton (AA) of the Eastern League.
- At the end of the year he was the second-youngest player in the Eastern League.

CECCHINI ON SOCIAL MEDIA



CARFFR RESTS

HITS, GAME
3 hits
9/16/17 at Atlanta

HOME RUNS, GAME
1 home run
6/19/17 at Los Angeles-NL

MULTI-HR GAMES
None

LEADOFF HR None

INSIDE-THE-PARK HR None

WALK-OFF HOME RUNS
None

PINCH-HIT HOME RUNS
None

RBI, GAME

4x, last, 9/16/17 at Atlanta

STOLEN BASES, GAME None

HITTING STREAK
4 games

6/19/17-6/22/17

GRAND SLAMS None Scored the game-winning run on Jayce Boyd's walk-off double in the EL's Championship Series clincher September 12 vs. Richmond.

RACKGROUND

- Gavin Cecchini led Barbe (LA) High School to the State 5A championship in 2012.
- · Named Louisiana's Mr. Baseball as a senior.
- · Played for Team USA Under-18 in 2011.
- His brother, Garin, was an infielder in the Kansas City Royals organization in 2017.
- His father Glenn was a high school coach and now manages the Team USA under-18 squad.

- Made a personal contribution to the Mayor's Fund following Superstorm Sandy.
- Raised \$5,000 for the victims of Hurricane Harvey.
- Played four games for Team Italy in the World Baseball Classic.

CAREER TRANSACTIONS

 Selected by the New York Mets in the first-round (12th overall) of the 2012 First-Year Player Draft.

CAREER STATISTICS

YEAR	TEAM	AVG	G	AB	R	н	2B	3B	HR	RBI	SH	SF	НВР	вв	so	SB	cs	SLG	ОВР	E
2012	Kingsport (R)	.246	53	191	21	47	9	2	1	22	0	2	1	18	43	5	4	.330	.311	5
	Brooklyn (A)	.000	5	5	2	0	0	0	0	0	0	0	1	0	1	0	0	.000	.167	0
2013	Brooklyn (A)	.273	51	194	18	53	8	0	0	14	2	2	0	14	30	2	3	.314	.319	8
2014	Savannah (A)	.259	57	228	42	59	17	4	3	25	1	3	2	25	41	7	1	.408	.333	12
	St. Lucie (A)	.236	68	233	36	55	10	1	5	31	0	5	1	32	40	3	3	.352	.325	15
	Binghamton (AA)	.250	1	4	1	1	0	0	0	0	0	0	0	0	1	0	0	.250	.250	0
2015	Binghamton (AA)	.317	109	439	64	139	26	4	7	51	0	2	2	42	55	3	4	.442	.377	28
2016	Las Vegas (AAA)	.325	117	446	71	145	27	2	8	55	4	1	0	48	55	4	1	.448	.390	34
	METS	.333	4	6	2	2	2	0	0	2	0	0	1	0	2	0	0	.667	.429	0
2017	Las Vegas (AAA)	.267	110	453	68	121	27	3	6	39	2	0	2	40	61	5	4	.380	.329	13
	METS	.208	32	77	4	16	2	0	1	7	0	0	1	4	19	0	1	.273	.256	0
Minor	League Totals	.283	571	2193	323	620	124	16	30	237	9	15	9	219	327	29	20	.395	.348	115
Major	League Totals	.217	36	83	6	18	4	0	1	9	0	0	2	4	21	0	1	.301	.270	0

WORLD BASEBALL CLASSIC

YEAR CLUB	AVG.	G	AB	R	Н	2B	3B	HR	RBI	SH	SF	НВ	BB	so	SB	CS	SLG	OBP	E	
2017 Italy	.133	4	15	0	2	1	0	0	1	0	0	0	0	2	0	0	.200	.133	2	

CARFFR FIFI DING

POS	G	PO	Α	E	PCT	TC	DP
2B	20	33	33	0	1.000	66	10
SS	2	0	1	0	1.000	1	0

LAST TIME THE METS ALLOWED

RUNS

- 26 June 11, 1985 at Philadelphia
- 23 April 30, 2017 at Washington
- 19 July 26, 2004 at Montreal
- 18 April 27, 2012 at Colorado
- 17 September 13, 2017 at Chicago-NL
- 16 September 20, 2012 vs. Philadelphia
- 15 August 19, 2009 vs. Atlanta
- 14 September 14, 2017 at Chicago-NL

HITS

- 24+ June 11, 1985 at Philadelphia (27)
- 23 April 30, 2017 at Washington
- 22 June 16, 1966 at Atlanta
- 21 September 20, 2012 vs. Philadelphia
- 20 July 4, 2007 at Colorado
- 19 September 18, 2017 at Miami
- 18 August 25, 2013 vs. Detroit
- 17 September 5, 2017 vs. Philadelphia



± 5-10 | ≥ 225 | ± R ± R | ♥ 32

BIRTHDATE: October 18, 1985

BIRTHPLACE: Campechuela, Cuba RESIDES: Port St. Lucie, FL MLB SERVICE TIME: 6 Years, 0 Days HOW OBTAINED: Signed as a free agent on November 30, 2016

CONTRACT STATUS: Signed through 2020

CARFFR HIGHLIGHTS

- Finished second in the AL Rookie of the Year voting in 2012.
- Two-time All-Star (2016 with the Mets and 2014 with Oakland).
- · Named a 2016 NL Silver Slugger.
- Won the 2013 Home Run Derby at Citi Field...Won the 2014
 Home Run Derby at Target Field in Minneapolis, MN...He and
 Ken Griffey, Jr. are the only two players in major league history
 to win back-to-back Home Run Derby titles.
- Won a Rawlings Gold Glove award for his play in leftfield with Detroit in 2015.
- Was the NL Player of the Week for the week of September 7-13, 2015...Named the AL Player of the Week for the week of July 9-15, 2012.
- · Since making his major league debut in 2012, his 63 outfield assists are the most in the majors.
- Owns a .451 (23-51) average with the bases loaded, second among active players (min. 40 at-bats) to Josh Donaldson (.459)...Cespedes' .863 slugging percentage with the bases full is the highest for any player who debuted in the expansion era (since 1961).
- Is the only player in team history with multiple three-homer games (April 11, 2017 at Philadelphia & August 21, 2015 at Colorado).

2017 SFASON

- On the 10-Day Disabled list from April 28-June 10 with a left hamstring strain and also from August 26end of the season with a right hamstring strain.
- Hit his 150th career homer with his three-run, go-ahead homer in the third inning on August 11 at Philadelphia...Is one of seven Cuban-born players in major league history to reach the 150-homer mark...The others are Rafael Palmeiro, José Canseco, Tony Perez, Tony Oliva, Minnie Minoso and Kendrys Morales.
- Tied the franchise record with three home runs on April 11 at Philadelphia (also had a double, five RBI and three runs scored)...Became the first Mets player to have multiple three-homer games (his other three homer game came on August 21, 2015 at Colorado)...His four extra-base hits tied a franchise record and he is the first player in Mets history to have a pair of four extra-base hit games.
- Batted .321 (45-140) with nine doubles, two triples, eight home runs, 23 RBI and 25 runs scored in 39 games following the All-Star break...Over his final 15 games, hit .404 (19-47) with three doubles, five home runs, 11 RBI and 10 runs scored.
- His home run in the first inning on April 11 at Philadelphia was his 50th as a member of the Mets (came
 in his 197th game as a Met)...The only player who reached 50 homers as a Met quicker was Dave
 Kingman, who did it in 164 games...Research courtesy of Elias.
- By hitting three home runs in the first five innings on April 11, Céspedes joined Gary Carter (1985 at Padres) and Kirk Nieuwenhuis (2015 vs. Arizona) as the only Mets to hit three home runs within the first five innings of a game...Research courtesy of Elias.
- Turned in a two-homer game on April 13 at Miami to give him five home runs over a three-game span from April 11-13...Only four other Mets have had five home runs in a three-game span...Frank Thomas (six in 1962), Gary Carter (1985), Carlos Beltran (2006) and Lucas Duda (2015).
- Hit six home runs in the club's first 10 games...The only other Mets to hit six or more home runs in the team's first 10 games of the season were Dave Kingman, who hit seven in the Mets' first 10 games in 1976, and John Buck, who hit six in 2013.

ALL-STAR: 2014 (AL), 2016 (NL) **SILVER SLUGGER:** 2016

GOLD GLOVE: 2015

HR DERBY CHAMPION: 2013, 2014

CÉSPEDES ON SOCIAL MEDIA

@ynscspds

(i) @ycespedes52

- Activated off the 10-Day DL for Game 1 of a doubleheader in Atlanta on June 10...Went 2-5 with his fifth career grand slam...Was his first grand slam since September 11, 2016, which also came in Atlanta...The only other visiting player to hit multiple grand slams against the Braves over a twoseason span was Frank Schulte for the Cubs...Schulte hit two grand slams against the Boston Braves in 1911...Research courtesy of Elias.
- Homered in three straight games from August 11-14...Was
 the first time he'd homered in three straight games since
 September 1-4, 2015 and his fourth time overall (second with
 the Mets).

2016 SFASON

- Was named an All-Star for the second time in his career...Was selected to start the game for the National League but did not participate due to injury.
- Named a NL Silver Slugger.
- · Finished eighth in the NL MVP voting.
- Reached the 30-homer plateau for a second time in his career.
- Was on the 15-Day Disabled List from August 4-19 with a strained right quad... After he returned from the DL, the Mets were 26-10 in the 36 games that he started.
- Has hit at least 20 home runs in each of his first five major league seasons, becoming the 18th major leaguer to accomplish the feat...Céspedes reached 20 home runs on July 1, the fastest a Met reached that plateau since Carlos Beltran in 2006.
- Had at least one extra-base hit in a franchise-record nine straight games from April 15-29.
- Hit a grand slam and drove in six runs in the third inning on April 29 vs. San Francisco...The six RBI in a single inning set a franchise record for any Met player in team history, passing Butch Huskey's previous mark of five RBI on May 26, 1998 at Florida.
- Hit his 30th home run as a member of the Mets in his 92nd game...According to the Elias Sports Bureau, that was the quickest to 30 home runs in team history...Dave Kingman held the previous mark with 30 homers in his first 111 games.

CAREER BESTS

HITS, GAME
5 hits
8/21/15 at Colorado

HOME RUNS, GAME

3 home runs 2x, last, 4/11/17 at Philadelphia

MULTI-HR GAMES 10 games

2 three-home run games & 8 two-home run games

LEADOFF HR None

INSIDE-THE-PARK HR None

WALK-OFF HOME RUNS

2 walk-off home runs last, 8/29/16, vs. Miami (Nick Wittgren)

PINCH-HIT HOME RUNS

1 pinch-hit home run 4/26/16, vs. Cincinnati (Brandon Finnegan)

RBI, GAME
7 RBI
8/21/15 at Colorado

STOLEN BASES, GAME

2 stolen bases 2x, last, 7/12/13, Oakland vs. Boston

HITTING STREAK

15 games 6/15/14-7/2/14

GRAND SLAMS

5 grand slams last, 6/10/17 at Atlanta (Luke Jackson)

POSTSEASON

· Started in leftfield for the NL Wild Card Game vs. San Francisco.

2015 SEASON

- Acquired by the Mets on July 31 from Detroit in exchange for minor league RHPs Michael Fulmer and Luis Cessa.
- Was third in the majors with 83 extra-base hits, was tied for sixth in the majors with a career-high 42 doubles and was ninth in the majors with a career-high 105 RBI...Led the majors with a .623 road slugging percentage.
- Hit .287 (66-230) with 39 runs scored, 14 doubles, four triples, 17 home runs and 44 RBI in 57 games for the Mets.
- Was the NL Player of the Week for September 7-13...Hit .345 (10-29) with four home runs and led the majors with 12 RBI.
- Is the first Cuban-born player with back-to-back 100 RBI seasons since Rafael Palmeiro did so in 2002-03.
- Is the second player since 1920 to switch teams mid-season and record at least 15 home runs and 40 RBI within his first 40 games playing for his new squad...Hank Sauer was the first (15 home runs and 47

- RBI in his first 40 games with the Cubs in 1949)... Information courtesy of Elias.
- Went 5-for-6 with three home runs, including a grand slam, seven RBI and five runs scored on August 21 at Colorado...The five hits, three home runs, seven RBI and five runs scored all were career-highs...His seven RBI were tied for thirdmost in a single game in franchise history...His 15 total bases were the second-most in a single game in franchise history...Tied the franchise record and was the third Mets player to homer three times in a game in 2015...Became the third player in history to hit grand slams in both leagues in a single season.
- Became the first player in major league history to record at least five hits in a game with three home runs including a grand slam...Also became the second Mets player in team history to record five hits, five runs and five RBI in a single game, joining Edgardo Alfonzo who was 6-for-6 vs. Houston on August 30, 1999.
- Went 3-5 with three doubles on August 3 at Miami...Three doubles in a single game tied a franchise record (28th time).
- · Set a career-high with 23 RBI in August.

POSTSFASON

- Homered twice and drove in four runs in five games during the NLDS vs. Los Angeles.
- Batted .286 (4-14) during the NLCS vs. Chicago with a double and three RBI
- Started all five games of the World Series vs. Kansas City.

2014 SEASON

- Was selected to the American League All-Star team for the first time in his career.
- Won the Home Run Derby for a second straight season...Only other player to win it in back-toback years was Ken Griffey, Jr.
- Acquired by Boston on July 31 in exchange for LHP Jon Lester, OF Jonny Gomes and cash considerations...Oakland also sent a 2015 competitive balance pick to Boston in the deal.
- · Led the major leagues with 16 outfield assists.

2013 SFASON

 Placed on the Disabled List from April 13-28 with a strained muscle in his left hand.

POSTSFASON

 Played in all five games during the Athletics ALDS series with Detroit...Batted .381 (8-21) with one double, one triple, one home run, four RBI and three runs scored...Had multi-hit games in three of the five games.

2012 SFASON

- Signed by Oakland as an international free agent on March 3.
- Finished second in the voting for the BBWAA's American League Rookie of the Year.
- Ranked second among AL rookies in runs (70), hits (142), doubles (25), home runs (23), walks (43), extra-base hits (53), total bases (246) and multi-hit games (40).
- Made his major league debut on March 28 vs.
 Seattle...Recorded first ML hit (a double) off Felix Hernandez in the seventh inning.
- Hit a home run in three consecutive games from March 29-April 7...Was the third player in ML history since 1918 to hit a home run in three of his first four games...The other two are: Trent Oeltjen (2009) and Mike Jacobs (2005).
- Placed on the 15-Day Disabled List from May
 7-June 1 with a strained muscle in his left hand.
- Selected as the American League Rookie of the Month for September...Hit .266 (29-109) with five doubles, two triples, seven home runs, 19 RBI and 18 runs scored.

POSTSFASON

 Played in all five games of the ALDS vs. Detroit...
 Hit .316 (6-19) with one double, two RBI and one run scored...Hit safely in all five postseason games.

RACKGROUND

- Yoenis Céspedes Milanés was originally signed as an international free agent on March 3, 2012 by the Oakland Athletics.
- Spent eight seasons (2003-10) playing for Granma in Cuba's Serie Nacional...Finished his career with 177 home runs and a .565 slugging percentage.
- Established residency in the Dominican Republic following the 2010-11 Serie Nacional season.
- Played for Cuba in the 2009 World Baseball Classic...Batted .458 (11-24) with two home runs and five RBI in six games.
- Became the 11th Cuban-born player to play for the Mets.
- His mother, Estela, was a pitcher for Cuba at the 2000 Summer Olympics in Sydney, Australia.
- Enjoys fishing, golfing and spending time on his farm.

CARFFR TRANSACTIONS

- Signed by Oakland as an international free agent on March 3, 2012.
- On the 15-Day Disabled List from May 7-June 1, 2012 with a strained muscle in his left hand.
- On the 15-Day Disabled List from April 13-28, 2013 with a strained muscle in his left hand.

- Acquired by the Boston Red Sox along with a 2015 competitive balance draft pick in exchange for LHP Jon Lester, OF Jonny Gomes and cash considerations on July 31, 2014.
- Acquired by the Detroit Tigers along with LHP Gabe Speier and RHP Alex Wilson in exchange for RHP Rick Porcello on December 11, 2014.
- Acquired by the New York Mets on July 31, 2015 in exchange for RHP Luis Cessa and RHP Michael Fulmer.
- Signed as a free agent by the New York Mets to a three-year contract on January 26, 2016.

- On the 15-Day Disabled List from August 4-19, 2016 with a strained right quad.
- Signed as a free agent by the New York Mets to a four-year contract on November 30, 2016.
- On the 10-Day Disabled List from April 28-June 10, 2017 with a left hamstring strain.
- On the 10-Day Disabled List from August 26-end of the 2017 season, with a right hamstring strain.

CAREER STATISTICS

YEAR	TEAM	AVG	G	AB	R	н	2B	3B	HR	RBI	SH	SF	НВР	вв	so	SB	cs	SLG	ОВР	Е
2012	Sacramento (AAA)#	.333	3	9	1	3	0	0	0	0	0	0	1	1	1	0	0	.333	.455	1
	OAKLAND (AL)	.292	129	487	70	142	25	5	23	82	0	3	7	43	102	16	4	.505	.356	3
2013	Sacramento (AAA)#	.333	3	9	5	3	0	0	1	4	0	0	0	2	3	1	0	.667	.455	1
	OAKLAND (AL)	.240	135	529	74	127	21	4	26	80	0	3	5	37	137	7	7	.442	.294	4
2014	OAKLAND (AL)	.256	101	399	62	102	26	3	17	67	0	4	1	28	80	3	2	.464	.303	4
	BOSTON (AL)	.269	51	201	27	54	10	3	5	33	0	3	2	7	48	4	0	.423	.296	2
2015	DETROIT (AL)	.293	102	403	62	118	28	2	18	61	0	4	1	19	87	3	4	.506	.323	5
	METS	.287	57	230	39	66	14	4	17	44	0	1	4	14	54	4	1	.604	.337	2
2016	METS	.280	132	479	72	134	25	1	31	86	0	6	7	51	108	3	1	.530	.354	5
	St. Lucie (A)#	.222	3	9	1	2	1	0	0	2	0	0	0	0	2	0	0	.333	.222	0
2017	METS	.292	81	291	46	85	17	2	17	42	0	2	2	26	61	0	1	.540	.352	6
	St. Lucie (A)#	.000	2	6	1	0	0	0	0	0	0	0	0	1	0	0	0	.000	.143	0
Minor	League Totals	.242	11	33	8	8	1	0	1	6	0	0	1	4	6	1	0	.364	.342	2
Major	League Totals	.274	788	3019	452	828	166	24	154	495	0	26	29	225	677	40	20	.498	.328	31

[#] Rehabilitation Games

CAREER PLAYOFF STATISTICS

YEAR	RND	TEAM/OPP	AVG	G	AB	R	н	2B	3B	HR	RBI	SH	SF	НВР	вв	so	SB	cs	SLG	ОВР	Е
2012	ALDS	OAK vs. DET	.316	5	19	1	6	1	0	0	2	0	0	0	2	2	2	0	.368	.381	0
2013	ALDS	OAK vs. DET	.381	5	21	3	8	1	1	1	4	0	0	1	0	4	0	0	.667	.409	1
2015	NLDS	NYM vs. LAD	.250	5	20	4	5	0	0	2	4	0	0	0	0	8	0	0	.550	.250	0
	NLCS	NYM vs. CHC	.286	4	14	2	4	1	0	0	3	0	0	0	1	3	1	0	.357	.333	0
	WS	NYM vs. KC	.150	5	20	1	3	0	0	0	1	0	1	0	0	6	0	0	.150	.143	0
2016	NLWC	NYM vs. SF	.000	1	4	0	0	0	0	0	0	0	0	0	0	2	0	0	.000	.000	0
Posts	eason To		.265	25	98	11	26	3	1	3	14	0	1	1	3	25	3	0	.408	.291	1
Wild C	ard Tota		.000	1	4	0	0	0	0	0	0	0	0	0	0	2	0	0	.000	.000	0
LDS T	otals		.317	15	60	8	19	2	1	3	10	0	0	1	2	14	2	0	.533	.349	1
LCS To	otals		.286	4	14	2	4	1	0	0	3	0	0	0	1	3	1	0	.357	.333	0
WS To			.150	5	20	1	3	0	0	0	1	0	1	0	0	6	0	0	.150	.143	0

ALL-STAR GAMES

YEAR	LEAGUE/SITE	AVG	G	AB	R	Н	2B	3B	HR	RBI	SH	SF	HBP	ВВ	so	SB	CS	SLG	OBP	Е
2014	AL/Minnesota	.000	1	2	0	0	0	0	0	0	0	0	0	0	0	0	0	.000	.000	0
2016	NL/San Diego							Did No	ot Pla	y										

WORLD BASEBALL CLASSIC

YEAR CLUB	AVG	G	AB	R	Н	2B	3B	HR	RBI	SH	SF	HBP	ВВ	so	SB	cs	SLG	OBP	E
2009 Cuba	458	6	24	5	11	1	3	2	5	0	0	0	1	5	0	0	1000	500	1

CAREER FIELDING

POS	G	PO	Α	E	PCT.	TC	DP
OF	686	1385	63	31	979	1479	3



± 6-1 | ≥ 215 | ± L ± R | 5 25

BIRTHDATE: March 1, 1993
BIRTHPLACE: Seattle, WA
RESIDES: Woodinville, WA

MLB SERVICE TIME :2 Years, 43 Days

SIGNED BY: Jim Reeves

HOW OBTAINED: Mets first-round pick (10th overall) in the 2014 First-Year Player Draft

CONTRACT STATUS: Arbitration Eligible after 2018. Eligible Free Agent after 2021

CAREER HIGHLIGHTS

- · Named to the 2017 NL All-Star team.
- Was the first Met in team history to record four multi-homer games from the leadoff spot in a single season in 2017.

2017 SEASON

- Made his second Opening Day roster...Placed on the Disabled List on August 25 with a dislocation of his left shoulder and a tear in the posterior capsule in the shoulder...Did not play the remainder of the season...Had surgery to repair the tear in the posterior capsule in his left shoulder on September 6 in Los Angeles...Was also on the 10-Day DL from July 1 (retroactive to June 28) through July 8 with a bruised left hand.
- Set career-highs in home runs (27), RBI (68), OPS (.939), hits (104), walks (57) and runs scored (72).
- Named to his first All-Star team...Was the 12th Mets outfielder named to an All-Star team in team history...Went 1-2 in the game with a single.
- At the time of his season-ending injury, Conforto ranked among NL league leaders in OPS (.939, 12th), OBP (.384, 13th) and slugging percentage (.555, 12th).
- Is the first Met to hit at least 25 home runs in his age 24 season or younger since David Wright hit 30 homers in his age 24 season in 2007...Was also the second Met age 24 or younger to hit 20 or more home runs before the end of July... The other was Wright in 2006...It's the 10th time a Mets player has posted a 20 homer season at age 24 or younger...Is the first Mets outfielder since Darryl Strawberry to have multiple 10 or more home run seasons through age 24.
- Had four multi-homer games (all from the leadoff spot) with his last multi-homer game coming July 28 at Seattle...Is the first Met in team history to record four multi-homer games from the leadoff spot in a single season...Has five career multi-homer games overall (also Game 4 of the 2015 World Series).
- His six leadoff homers were tied for most in the NL and tied for third-most in the majors...His six leadoff homers were tied for third-most for a single-season in Mets history with José Reyes (2006).
- Had nine first-inning homers, tied for the sixth-most in the major leagues.
- Hit his first career leadoff homer on April 21 vs. Washington (off Tanner Roark).
- Went 3-4 with two homers and a career-high four RBI on May
 23 vs. San Diego...Drove in three of his four runs in the first inning...According to Elias, was the first
 Met to have three RBI from the leadoff spot in the first inning in team history...Was also the first player

AWARDS

ALL-STAR: 2017 (NL)

TOPPS ROOKIE ALL-STAR: 2015

CONFORTO ON SOCIAL MEDIA

@mconforto8

CAREER BESTS

HITS, GAME 4 hits

7/25/15 vs. Los Angeles-NL

HOME RUNS, GAME

2 home runs

4x, last, 7/28/17 at Seattle

MULTI-HR GAMES

4 multi-home run games 4 two-home run games

LEADOFF HR

6 leadoff home runs

last, 8/8/17 vs. Texas (A.J. Griffin)

INSIDE-THE-PARK HR None

WALK-OFF HOME RUNS
None

PINCH-HIT HOME RUNS
None

RBI, GAME 4 RBI

3x, last, 7/21/17 vs. Oakland

STOLEN BASES, GAME

1 stolen base

4x, last, 6/18/17 vs. Washington

HITTING STREAK
9 games

7/27/17-8/5/17

GRAND SLAMS

None

- in Mets history to hit a leadoff homer in the first inning and get an RBI hit later that inning...Only four other players in the last 30 seasons have hit a home run to lead off the first inning and had an RBI hit later in the inning...Eric Young did so for Colorado in 1996, Ryan Christenson for Oakland in 2000, Curtis Granderson for Detroit in 2006 and Ian Kinsler for Detroit in 2016...Research courtesy of Elias.
- Ranked among the NL league leaders in May in the following categories (min. 90 plate appearances): extra-base hits (17, tied for first), runs scored (25, tied for second), on-base percentage (.426, fifth), slugging percentage (.627, fourth), RBI (21, tied for seventh) and home runs (7, tied for eighth).
- Hit safely in a career-best nine games from July 27-August 5...Batted .350 (14-40) with three homers, five RBI and eight runs scored during the streak.
- Had five straight hits go for home runs from August 5-13...The five straight hits for homers were tied for the longest such streak for any major leaguer in 2017 according to Elias...The two others to do so were Yonder Alonso (May 6-9) and lan Happ (June 4-14)...He was the fifth Mets player in team history to have a streak of five straight hits (or more) going for home runs... Bobby Bonilla had a streak of five in 1992, Ike Davis a streak of five in 2012, Lucas Duda a streak of eight in 2015 and Neil Walker a streak of five in 2016...Research courtesy of Elias.
- Posted six doubles, 13 home runs and 27 RBI in 39 games after the All-Star break...At the time of his injury, his 13 homers following the break were tied for fifth-most in the majors...He was tied for 13th in the NL in RBI (27) after the All-Star break and tied for 10th in runs scored (25) at the time of his injury.

2016 SEASON

- Made his first Opening Day roster...Was with New York from Opening Day-June 25, July 18-August 12 and from September 1-end of the season.
- Had 17 home runs through his first 100 games as a Met, tied for the third-most in team history behind Darryl Strawberry (22) and David Wright (20).
- Had six consecutive games with a double from April 24-30, tying a franchise record by Joe Christopher from August 14-18, 1964.
- Had a career-best 17 game on base streak from April 10-30...Batted .377 (23-61) with a .443 OBP.

2015 SFASON

- Named to the 2015 Topps Rookie All-Star team.
- Had his contract selected on July 24 from Binghamton (AA) of the Eastern League.

- Made his major league debut on July 24 vs.
 Los Angeles-NL...Became the 1,000th Met in
 franchise history when he debuted...Was 0-for-3
 in his debut with an RBI.
- Had six outfield assists, tied for the most in the NL by a rookie with Washington's Michael A.
 Taylor, despite playing in 82 fewer games.
- Went 4-for-4 with four runs scored in his second career game on July 25 vs. Los Angeles-NL...
 Collected his first major league hit off Zach Lee...Became the first Met in franchise history to record a four-hit game within his first two career games.
- Hit his first ML home run on August 3 at Miami (off Tom Koehler)...It was a three-run home run that gave the Mets the lead.
- Was a three time Player of the Week in the minor leagues (two with St. Lucie and one with Binghamton)...Named a Florida State League mid-season All-Star but did not participate in game due to promotion to Double-A.
- Participated in the SiriusXM Futures Game in Cincinnati...Started the game in leftfield and went 2-for-2 at the plate...Also threw out a runner at home plate.

POSTSFASON

- Hit two solo home runs in Game 4 of the World Series...Became the fifth rookie to hit two home runs in a World Series game and the first since Atlanta's Andruw Jones in 1996 in Game 1 at the Yankees...Was the third-youngest player to have a multi-home run game in the World Series behind Jones and the Yankees' Tony Kubek...Became the second Mets player to collect a multi-home run game in the World Series, joining Gary Carter (1986 World Series in Game 4)...It was also the sixth time in franchise history a Mets player has hit two home runs in a postseason game and first since Carlos Beltran in Game 4 of the 2006 NLCS.
- · Had four RBI in the World Series.
- Became the second Met in team history to hit a home run in his first postseason at-bat in Game 2 of the NLDS at Los Angeles-NL (Zack Greinke)...Edgardo Alfonzo hit a solo home run off Arizona's Randy Johnson in the 1999 NLDS (Game 1).
- Struck out but reached on a wild pitch in the sixth inning in Game 3 of the NLCS at Chicago-NL...
 The go-ahead run scored on the play.

RACKGROUND

 Michael Thomas Conforto graduated from Redmond (WA) High School where he was named All-State and All-League after his senior campaign...Batted .400 as a senior with five doubles, one triple, seven home runs and 19 RBI in 29 games.

- Also lettered two years in football as a quarterback and a free safety.
- Attended Oregon State University...Was named the Pac-12 Freshman of the Year during his first season on campus...Hit a team-leading .349 and led the Pac-12 with 76 RBI as a freshman... Followed it up with Pac-12 Player of the Year selections his sophomore (2013) and junior (2014) seasons...Batted .328 with 14 doubles, 11 home runs and 47 RBI his sophomore season...In his final collegiate season, he hit .345 with seven home runs and 56 RBI.
- Played in 16 games for the USA Baseball Collegiate National Team during the summer of 2012.
- His selection as the 10th pick in the first round made him the highest player drafted in Oregon State history...Was Oregon State's first-ever three-time All American...Was a finalist for the Golden Spikes and Dick Howser Awards as the nation's top player for his performance during his junior season.
- His father, Mike, played football as a linebacker at Penn State University from 1976-1978...

- His mother, Tracie, won two gold medals in synchronized swimming at the 1984 Summer Olympics in Los Angeles and a silver medal in 1988 in Seoul...She was inducted into the International Swimming Hall of Fame.
- Became the 1,000th player in team history when he made his major league debut on July 24.
- Helped collect coats at the Mets Warm-Up Holiday Coat Drive at Citi Field on December 13, 2017.

CAREER TRANSACTIONS

- Selected by the New York Mets in the first-round (10th overall) of the 2014 First-Year Player Draft.
- On the 10-Day Disabled List, July 1 (retroactive to June 28) to July 8, 2017, with a bruised left hand.
- On the 10-Day Disabled List, August 25 through the end of the 2017 season, with a dislocation of his left shoulder and a tear in the posterior capsule in the shoulder.

CARFFR STATISTICS

YEAR	TEAM	AVG	G	AB	R	Н	2B	3B	HR	RBI	SH	SF	НВР	вв	so	SB	cs	SLG	ОВР	Е
2014	Brooklyn (A)	.331	42	163	30	54	10	0	3	19	0	2	5	16	29	3	0	.448	.403	6
2015	St. Lucie (A)	.283	46	184	25	52	12	0	7	28	0	2	3	17	26	0	1	.462	.350	1
	Binghamton (AA)	.312	45	173	21	54	12	3	5	26	0	0	1	23	35	1	0	.503	.396	1
	METS	.270	56	174	30	47	14	0	9	26	0	2	1	17	39	0	1	.506	.335	0
2016	METS	.220	109	304	38	67	21	1	12	42	0	3	5	36	89	2	1	.414	.310	3
	Las Vegas (AAA)	.422	33	128	30	54	8	2	9	28	0	0	2	13	18	2	2	.727	.483	4
2017	METS	.279	109	373	72	104	20	1	27	68	0	2	8	57	113	2	0	.555	.384	3
Minor	League Totals	.330	166	648	106	214	42	5	24	101	0	4	11	69	108	6	3	.522	.402	12
Major	League Totals	.256	274	851	140	218	55	2	48	136	0	7	14	110	241	4	2	.495	.348	6

CARFER PLAYNEE STATISTICS

YEAR	RND	TEAM/OPP	AVG	G	AB	R	Н	2B	3B	HR	RBI	SH	SF	HBP	ВВ	so	SB	CS	SLG	OBP	Е
2015	NLDS	NYM vs. LAD	.143	4	7	1	1	0	0	1	2	0	1	0	0	1	0	0	.571	.125	0
	NLCS	NYM vs. CHC	.000	3	8	0	0	0	0	0	0	0	0	1	1	4	0	0	.000	.200	0
	WS	NYM vs. KC	.333	5	15	2	5	0	0	2	4	0	1	0	0	3	0	0	.733	.313	0
2016	NLWC	NYM vs. SF					Die	d Not	Play												
Postse	eason To	tals	.200	12	30	3	6	0	0	3	6	0	2	1	1	8	0	0	.500	.235	0

ALL-STAR GAME

YEAR LEAGUE/SITE	AVG	G	AB	R	Н	2B	3B	HR	RBI	SH	SF F	ŀВР	BB	so	SB	CS	SLG	OBP	Е
2017 NL/Miami	.500	1	2	0	1	0	0	0	0	0	0	0	0	1	0	0	.500	.500	0

CAREER FIELDING

POS	G	PO	Α	E	PCT	TC	DP
OF	234	394	15	6	.986	415	3



E 6-0 | № 180 | № L = L | ₩ 24

BIRTHDATE: November 11, 1993
BIRTHPLACE: Belfast, Northern Ireland
RESIDES: Placentia, CA
MLB SERVICE TIME: 0 Years, 0 Days
SIGNED BY: Fred Mazuca
HOW OBTAINED: Mets 13th-round pick in

the 2015 First-Year Player Draft
CONTRACT STATUS: Signed through 2018

RN I HP

2017 SEASON

- Tossed three complete-game, 7.0-inning shutouts...His first, a one-hitter, came in the second game of a doubleheader on May 6 at New Hampshire...Also tossed two three-hitters, May 24 at Richmond and July 18 vs. Akron.
- Compiled an 8-8 record with a 3.57 ERA (51 earned runs/128.2 innings pitched) in 22 starts...
 In 128.2 innings as a starter, he gave up 125 hits,
 52 runs with 35 walks and 100 strikeouts.
- Was 0-1 with one save in six relief outings...Gave up one unearned run and five hits coming out of the bullpen...Went 1.1 innings to earn a save at home vs. Erie on August 30.
- Tossed a season-high 8.0 innings in a 1-0 loss to Akron at home on May 11.
- Pitched 6.0 or more innings 15 times, including seven starts of 7.0 or more innings.
- Had a season-best nine strikeouts at New Hampshire on May 6.
- Went 3-2 with a 2.91 ERA (11 earned runs/34.0 innings pitched) in five starts in May...In 34.0 innings, he permitted 28 hits with three walks and 25 strikeouts.
- Went 3-1 with a 1.65 ERA (six earned runs/32.2 innings) in five July starts...Permitted 28 hits with six walks and 23 strikeouts in 32.2 innings.

2016 SFASON

- Named the Sterling Organizational Pitcher of the Year...Went a combined 12-2 with a 1.65 ERA (26 earned runs/142.0 innings) between Columbia (A) of the South Atlantic League and St. Lucie (A) of the Florida State League.
- Was selected to the South Atlantic League midseason All-Star team.
- Led all Mets minor leaguers with a 1.65 ERA...His

CONLON ON SOCIAL MEDIA



12 victories were tied for second-most among Mets minor leaguers.

- Worked 10.0 innings on June 4 vs. Hagerstown (threw 97 total pitches)...Was the first minor league pitcher in 11 years to pitch at least 10 innings in a game.
- Voted as having the best changeup in the South Atlantic League by Baseball America.
- Voted Minor League Baseball's Fans' Choice for Best Starting Pitcher in 2016

BACKGROUND

- Patrick Joshua (P.J.) Conlon graduated from El Dorado (CA) High School where he posted a career 2.15 ERA and 111 strikeouts.
- Attended the University of San Diego...Became the first freshman in USD history to begin a season 9-0...Was a two-time all-WCC first-team selection (freshman and junior seasons).
- Helped lead USD to a West Coast Conference Championship as a junior.
- Was born in Belfast, Northern Ireland before his parents moved the family to California in 1996.
- The only Belfast native to play in the major leagues was Harry McIlveen for the New York Highlanders from 1906-1909.
- Younger brother, Noah, is a freshman at UC San Diego...Noah is a middle infielder and a righthanded pitcher.

CARFFR TRANSACTIONS

 Selected by the New York Mets in the 13th round of 2015 First-Year Player Draft.

CAREER STATISTICS

YEAR	TEAM	W-L	ERA	G	GS	CG	SHO	sv	IP	Н	R	ER	HR	НВ	ВВ	so	WP	вк
2015	Brooklyn (A)	0-1	0.00	17	0	0	0	0	17.0	8	2	0	0	0	2	25	0	0
2016	Columbia (A)	8-1	1.84	12	12	0	0	0	78.1	68	19	16	4	4	10	61	2	0
	St. Lucie (A)	4-1	1.41	12	11	0	0	1	63.2	47	10	10	1	1	14	51	11	0
2017	Binghamton (AA)	8-9	3.38	28	22	3	3	1	136.0	130	53	51	14	4	38	108	2	1
Minor League Totals		20-12	2.35	69	45	3	3	2	295.0	253	84	77	19	9	64	245	15	1



BIRTHDATE: February 10, 1989 BIRTHPLACE: Long Beach, CA RESIDES: Long Beach, CA

MLB SERVICE TIME: 4 Years, 44 Days SIGNED BY: Tim Kissner (Philadelphia)

HOW OBTAINED: Acquired from Toronto along with RHP Noah Syndergaard, C John Buck and OF Wuilmer Becerra, in exchange for RHP R.A. Dickey, C Josh Thole and C Mike Nickeas on December 17, 2012

CONTRACT STATUS: Eligible Free Agent after 2019

2017 SEASON

- Was on the 10-Day Disabled List from May 5-May 24 with a bruised right wrist.
- Set career-highs in home runs (16), RBI (57) and games played (112).
- His 16 home runs were tied for sixth-most among NL catchers while his 54 RBI as a catcher were also sixth-most in the NL...The last Mets catcher with 16 or more home runs in a season was Mike Piazza, who had 19 in 2005.
- · Made his fourth career Opening Day roster.
- Nine of his 16 home runs this season either gave the Mets a lead or tied the game.
- Hit .302 (26-86) with eight doubles, three home runs and 19 RBI vs. lefthanded pitching.
- Batted .293 (29-99) with eight doubles, six home runs, 20 RBI and 13 runs scored over his final 32 games of the season dating to August 17.
- Surpassed his RBI total from 2016 (15) by the end of April (16 in 2017)...According to Elias, since 1920, when RBI became an official statistic, he was the first player to exceed his RBI total from the previous year by April 30 of the next season (min. 275 plate appearances).
- In 20 games in September, he batted .297 (19-64) with five doubles, six home runs, 19 RBI and a .343 OBP...His six home runs were tied for eighth-most in the NL during September while his 19 RBI were tied for 11th-most...The six home runs and 19 RBI in September were both his highest totals for any month in his career.
- Had a career-high four hits and four RBI on April 13 at Miami...
 Hit a go-ahead, solo homer in the 16th inning to give the Mets the lead (and eventual win)...His 16th-inning home run was the latest home run hit by a Mets player in terms of innings since May 23, 2006, when Carlos Beltrán hit one in the 16th inning vs. Philadelphia, and latest ever for a catcher who had caught the entire game...Research courtesy of Elias.
- Became the third player since 1920 (when runs batted in became an official statistic) to collect at least four hits and four RBI, including a game-winning home run in the 16th inning or later, in one game...George Brett did so against the Orioles on May 28, 1979 and Adrián González did so vs. the Reds on May 25, 2008...Research courtesy of Elias.

AWARDS

TOPPS ROOKIE ALL-STAR: 2014

D'ARNAUD ON SOCIAL MEDIA

(i) @travisdarnaud

CAREER BESTS

HITS, GAME 4 hits

4/13/17 at Miami

HOME RUNS, GAME

2 home runs 2x. last. 9/22/17 vs. Washington

MULTI-HR GAMES

2 multi-home run games

2 two-home run games

LEADOFF HR None

INSIDE-THE-PARK HR None

WALK-OFF HOME RUNS
None

PINCH-HIT HOME RUNS
None

RBI, GAME 5 RBI

4/28/17 at Washington

STOLEN BASES, GAME

1 stolen base 4/25/14 vs. Miami

HITTING STREAK

7 games 3x, last, 4/18/15-6/16/15

GRAND SLAMS
None

- Was the first Mets catcher to collect at least four hits and four RBI in a game since Mike Piazza
 recorded five hits (four as a catcher before moving to first base later in the game) and four RBI on April
 7, 2004 at Atlanta.
- Went 2-3 with his first career multi-homer game and a career-high five RBI on April 28 at Washington...

The last Mets catcher to drive in five or more runs in a game was Paul Lo Duca, who drove in seven runs on September 4, 2007 in the Mets 11-7 win at Cincinnati...Turned in his second career multi-homer game on September 22 vs. Washington.

- Made his first professional start at third base on August 16 vs. the Yankees...Also played second base during the game...Is the fourth player in Mets history to appear in games at third base, second base and catcher in the same season... The other three are Jeff McKnight (1993), Tucker Ashford (1983) and Alex Trevino (1979-1981).
- Threw out 11-of-88 potential basestealers (17 percent).

2016 SFASON

- · Made his third career Opening Day roster.
- Was on the 15-Day Disabled List from April 26-June 21 with a right rotator cuff strain after leaving the game on April 25 vs. Cincinnati.
- Hit .282 (20-71) with two home runs, four RBI and 12 runs scored in 19 games during August... Matched his career and season-high of three hits on August 15 at Arizona...Was his second three-hit game of August, fourth of the season and the 12th of his career.

2015 SEASON

- Made his second Opening Day roster...Tied his career-high with 41 RBI in 67 games...Also had 41 RBI in 108 games in 2014.
- Was the first Mets catcher to have double-digit home runs in back-to-back seasons since Mike Piazza in 2002-03.
- Went on the 15-Day Disabled List from April 21-June 10 (metacarpal fracture of the right little finger) and again from June 21-July 30 (left elbow strain).
- Suffered injury to the little finger of his right hand on April 19 vs. Miami after being hit by a pitch...Returned to the majors on June 10 and hit .267 (8-30) before a collision with Atlanta's A.J. Pierzynski on June 20 where he left the game with a sprained left elbow.

POSTSFASON

- Had three home runs and seven RBI in 14
 postseason games...His three home runs are
 the second-most by a Mets catcher in a single
 postseason (Mike Piazza hit four homers in
 2000).
- Had a fourth-inning sacrifice fly to tie Game 5 of the NLDS at Los Angeles.
- Hit the first postseason home run in Citi Field history in Game 3 of the NLDS vs. Los Angeles (hit the Home Run Apple)...Went 3-5 with three RBI and three runs scored...His three RBI matched the most RBI by a Mets catcher in a

postseason game...Gary Carter did it twice (both in 1986) while Mike Piazza did it once (1999).

2014 SFASON

- Named to the Topps' Rookie All-Star team...
 Led NL rookies in home runs, and tied for fourth
 among all rookies...Became the third Met to lead
 NL rookies in home runs (Darryl Strawberry, 26
 in 1983 and Ron Swoboda, 19 in 1965)...His 13
 home runs set the franchise rookie-record for
 home runs by a catcher.
- Finished third among NL rookies with 41 RBI.
- Went to the 7-Day Disabled List with a concussion on May 15, retroactive to May 14... Transferred to the 15-Day Disabled List on May 28 and reinstated on May 29...Also did not play after September 23 because of a bone chip in his right elbow...Underwent surgery on September 30 at the Hospital for Special Surgery to remove the chip.

2013 SEASON

- Recalled from Vegas on August 17...Was 0-2 with two walks in his MLB debut that night at San Diego.
- Suffered a non-displaced fracture of the first metatarsal of the left foot on April 17 that landed him on the minor league Disabled List the next day...Returned July 31.

2012 SEASON

- His season was cut short by injury...Suffered a tear to the posterior cruciate ligament of his left knee...Did not play after June 25...No surgery was required.
- Named to the Futures Game to represent Team USA...Did not play due to injury.

2011 SEASON

- · Named the Eastern League's Most Valuable Player.
- Was named to both the EL's mid-season and post-season All-Star teams.

2010 SFASON

 Was selected to the mid-season and postseason Florida State League All-Star teams.

2008 SFASON

 Began the year with Williamsport (A) of the New York-Penn League...Promoted to Lakewood (A) of the South Atlantic League on August 15...
 Named to the NYPL All-Star team.

BACKGROUND

- Travis E. d'Arnaud graduated from Lakewood (CA) High School.
- His older brother, Chase, played with Atlanta, Boston and San Diego in 2017.
- Was a three-time All American at Lakewood from 2005-2007.

- Played for Team USA in the IBAF Baseball World Cup in Panama in 2011.
- Trekked to Spring Training in 2016 in an RV from California to Port St. Lucie...Made stops at the Grand Canyon, Austin, TX and New Orleans, LA.

CAREER TRANSACTIONS

- Selected by the Philadelphia Phillies in the firstround (37th overall) of the 2007 First-Year Player Draft.
- Acquired by the Toronto Blue Jays along with righthanded pitcher Kyle Drabek and outfielder Michael Taylor in exchange for righthanded pitcher Roy Halladay and cash on December 16, 2009.
- Acquired along with catcher John Buck, righthanded pitcher Noah Syndergaard and outfielder Wuilmer Becerra from Toronto in

- exchange for righthanded pitcher R.A. Dickey and catchers Josh Thole and Mike Nickeas on December 17. 2012.
- On the 7-Day Disabled List on May 14, 2014 with a concussion...Transferred to the 15-Day Disabled List, May 28-June 8, 2014.
- On the 15-Day Disabled List, April 21-June 10, 2015, with a metacarpal fracture of the little finger of his right hand.
- On the 15-Day Disabled List, June 21-July 30, 2015, with a strained left elbow.
- On the 15-Day Disabled List, April 26-June 26, 2016, with a right rotator cuff strain.
- On the 10-Day Disabled List, May 5-May 24, 2017 with a bruised right wrist.

CAREER STATISTICS

							•													
YEAR	TEAM	AVG	G	AB	R	н	2B	3B	HR	RBI	SH	SF	НВР	вв	so	SB	cs	SLG	ОВР	Е
2007	GCL Phillies (R)	.241	41	141	18	34	3	0	4	20	0	2	4	4	23	4	2	.348	.278	4
2008	Williamsport (A)	.309	48	175	21	54	13	1	4	25	0	3	1	18	29	1	2	.463	.371	6
	Lakewood (A)	.297	16	64	12	19	5	0	2	5	0	0	1	5	10	0	0	.469	.357	4
2009	Lakewood (A)	.255	126	482	71	123	38	1	13	71	0	9	8	41	75	8	4	.419	.319	6
2010	Dunedin (A)	.259	71	263	36	68	20	1	6	38	0	5	4	20	63	3	1	.411	.315	2
2011	New Hampshire (AA)	.311	114	424	72	132	33	1	21	78	0	1	8	33	100	4	2	.542	.371	6
2012	Las Vegas (AAA)	.333	67	279	45	93	21	2	16	52	0	2	3	19	59	1	1	.595	.380	4
2013	GCL Mets (R)#	.318	6	22	4	7	3	0	0	5	0	0	0	1	2	0	0	.455	.348	1
	Binghamton (AA)#	.222	7	27	2	6	2	1	1	3	0	0	0	3	9	0	0	.481	.300	2
	Las Vegas (AAA)	.304	19	56	19	17	8	0	2	12	0	1	0	21	12	0	0	.554	.487	2
	METS	.202	31	99	4	20	3	0	1	5	0	1	0	12	21	0	0	.263	.286	0
2014	Binghamton (AA)#	.125	3	8	2	1	0	0	1	2	0	0	0	1	0	0	0	.500	.222	0
	Las Vegas (AAA)	.436	15	55	13	24	8	0	6	16	0	0	1	3	5	0	0	.909	.475	2
	METS	.242	108	385	48	93	22	3	13	41	1	1	2	32	64	1	0	.416	.302	9
2015	METS	.268	67	239	31	64	14	1	12	41	0	2	4	23	49	0	0	.485	.340	3
	St. Lucie (A)#	.375	5	16	0	6	0	0	0	4	0	0	0	2	2	0	0	.375	.444	0
	Binghamton (AA)#	.300	5	20	3	6	1	0	0	1	0	0	0	0	2	0	0	.350	.300	0
	Las Vegas (AAA)#	.125	2	8	0	1	1	0	0	0	0	0	0	0	2	0	0	.250	.125	0
2016	METS	.247	75	251	27	62	7	0	4	15	2	1	3	19	50	0	0	.323	.307	1
	St. Lucie (A)#	.310	8	29	3	9	2	0	0	5	0	0	0	9	5	1	0	.379	.474	0
	Las Vegas (AAA)#	.333	3	12	2	4	2	0	0	2	0	0	0	2	3	0	0	.500	.429	0
2017	METS	.244	112	348	39	85	19	1	16	57	0	3	2	23	59	0	0	.443	.293	4
	St. Lucie (A)#	.250	2	8	0	2	0	0	0	0	0	0	0	0	1	0	0	.250	.250	0
	Las Vegas (AAA)#	.231	4	13	1	3	2	0	0	1	0	0	0	0	2	0	0	.385	.231	0
Minor	Minor League Totals .290		562	2102	324	609	162	7	76	340	0	23	30	182	404	22	12	.482	.351	39
Major	League Totals	.245	393	3 1322 149 324 65 5 <mark>46 159</mark> 3 8 11 109 243 1 0 <mark>.406</mark>		.306	17													

rehabilitation assignment

CAREER PLAYOFF STATISTICS

YEAR	RND	TEAM/OPP	AVG	G	AB	R	Н	2B	3B	HR	RBI	SH	SF	HBP	ВВ	so	SB	cs	SLG	OBP	Е
2015	NLDS	NYM vs. LAD	.158	5	19	3	3	0	0	1	4	0	1	0	0	8	0	0	.316	.150	0
	NLCS	NYM vs. CHC	.267	4	15	2	4	0	0	2	2	0	0	1	0	5	0	0	.667	.313	1
	WS	NYM vs. KC	.143	5	21	0	3	1	0	0	1	0	0	0	0	4	0	0	.190	.143	0
2016	NLWC	NYM vs. SF							Did	Not I	Play										
Postse	eason To	tals	.182	14	55	5	10	1	0	3	7	0	1	1	0	17	0	0	.364	.193	1

CARFFR FIFI DING

POS	G	PO	Α	Е	PCT	TC	DP
С	365	2966	153	17	.995	3136	21
2B	1	1	0	0	1.000	1	0
3B	1	0	0	0		0	0

BIRTHDATE: June 19, 1988
BIRTHPLACE: DeLand, FL
RESIDES: DeLand, FL
MLB SERVICE TIME: 3 Years, 139 Days
SIGNED BY: Steve Nichols

≥ 180

HOW OBTAINED: Mets ninth-round pick in the 2010 First-Year Player Draft CONTRACT STATUS: Eligible Free Agent after 2020

b L ∓ R

CAREER HIGHLIGHTS

- Named to the 2015 NL All-Star team...Struck out the side on 10 pitches.
- Named the 2014 NL Rookie of the Year by the BBWAA...Also named the Sporting News NL Rookie of the Year and the Player's Choice NL Outstanding Rookie.
- Named the National League Rookie of the Month for July and for September, 2014.
- Tied the modern-era major league record with eight consecutive strikeouts to begin his start on September 15, 2014 vs. Miami.
- Named NL Co-Player of the Week, June 1-7, 2015, and June 12-18, 2017...Also NL Co-Player of the Week, July 21-27, 2014.
- Has allowed one run or fewer 46 times, the most such starts in any major league starter's first 107 career games in the last century.
- His 2.98 career ERA is the second-lowest among all pitchers with at least 100 starts...Trails only Clayton Kershaw (2.36).
- Is 17-8 with a 1.99 daytime ERA (55 earned runs/248.1 innings) in 38 career daytime starts...The 1.99 ERA is the lowest by any player in the daytime since 1913 (min. 200 daytime innings pitched).

2017 SFASON

- His 15 wins, 31 starts, 201.1 innings pitched, 239 strikeouts and 10.68 K/9 IP were all career-highs, surpassing his previous single-season highs in 2015...His 239 strikeouts were fifth-most in the majors (second-most in the NL)...His 10.68 K/9 IP, ranked third-best in the NL.
- Was named the National League Player of the Week for the week of June 12-18...Went 2-0 with a 0.53 ERA (one earned run/ 17.0 innings) including a complete game against the Cubs on June 12.
- Had 11 strikeouts on September 24 start against the Nationals...It was his 21st career double-digit strikeout game and his 11th of the season...His 11 double-digit strikeout games are the most double-digit strikeouts games he's had in a single season and the most by a Met in a single season since Dwight Gooden had 11 such games in 1985...He ranked fourth in double-digit strikeout games in the majors behind Chris Sale (18 games), Max Scherzer (15 games) and Corey Kluber (15 games)...His 21 career double-digit strikeout games are the sixth-most in team history...He was also the first pitcher in team history to have four double-digit strikeout games among the team's first 31 games of a season.
- Won eight consecutive starts from June 12-July 24...During that stretch, he had a 1.61 ERA (11 earned runs/61.2 innings pitched)...Tied a single-season franchise record with his eight consecutive wins...
 Tom Seaver (1969), David Cone (1988) and Bobby Jones (1997) also accomplished the feat in a single season...Research courtesy of Elias...His eight-consecutive games with a win was tied for the longest streak in the majors in 2017...Clayton Kershaw won eight-consecutive games from June 7-July 18.
- He surpassed the 200-strikeout mark for the second time in his career...He is one of four pitchers with multiple 200-strikeout seasons in team history...Tom Seaver (1968-1976), Dwight Gooden (1984-1986, 1990) and David Cone (1988, 1990-1992) are the others...His 239 strikeouts are the ninth-most in team history in a single season.
- Induced 465 swings and misses on his pitches in his 31 starts, the fifth-highest total in the major leagues...Batters swung and missed 225 times at his four-seam fastball, the most in the major leagues...The swing-and-miss rate on his four-seam fastball was 14.40%, also the highest in the league (min. 1,100 total swings).

AWARDS



DEGROM ON SOCIAL MEDIA



- Was 12-5 following a Mets loss...The 12 such wins were tied for the most in the majors with the Marlins José Ureña.
- Went 6-0 with a 2.10 ERA in his first 10 career starts vs. the Phillies...The Mets were 10-0 in those 10 starts...Only Tom Seaver (13 starts from 1969-1972) went unbeaten in 10 or more consecutive starts.
- Hit his first major-league home run down 1-0, an opposite-field shot off the Nationals' Joe Ross, in the third inning on June 18 vs. Washington....Was called upon to pinch-hit for the 10th time in his career on September 9 vs. Cincinnati...The 10 pinch-hit appearances are the most by a starting pitcher in Mets history.
- Hit .211 (15-71) with one home run, one double and four RBI...
 His 15 hits led Mets pitchers and were the most by a Mets
 pitcher in a season since Mike Hampton had 20 hits in 2000...
 Stole his first career base in the third inning of his August
 4 start against the Dodgers...lt was the first stolen base by
 a Mets pitcher since Oliver Perez on May 11, 2008 against
 Cincinnati.

2016 SEASON

- Did not pitch after September 1...Had surgery to reposition the ulnar nerve in his right elbow on September 21.
- Went 5-3 with a 2.11 ERA (19 earned runs/81.0 innings) in 13 home starts...His 2.11 home ERA ranked fourth in the majors (min. 80 home innings).
- In nine no-decisions, he had a 1.92 ERA (13 earned runs/61.0 innings).
- Tossed his first career complete-game one-hit shutout on July 17 at Philadelphia...Struck out seven and walked one in the 105-pitch effort...The one hit he allowed came on a single by the pitcher, Zach Eflin, in the third inning...It was the fifth time in Mets history that a Mets pitcher pitched a complete-game one-hitter where the opposing pitcher came up with the one hit.

2015 SEASON

 Named to the 2015 NL All-Star team...Struck out Oakland's Stephen Vogt, Cleveland's Jason Kipnis, and Detroit's José Iglesias in the sixth inning of the 2015 All-Star Game in Cincinnati...DeGrom became the first player in All-Star history to strike out three batters in an inning with 10 pitches or fewer.

CARFFR RESTS

WIN STREAK 8 games6/12/17-7/24/17

LOSS STREAK

4 games

3x, last, 8/18/16-4/22/17

STRIKEOUTS, GAME

13 strikeouts

2x, last, 4/15/17 at Miami

DOUBLE-DIGIT STRIKEOUT GAMES

21 games

last, 11 strikeouts, 9/24/17 vs. Washington

LONGEST OUTING, STARTER
9.0 innings

2x, last, 6/12/17 vs. Chicago-NL

MOST WALKS, GAME 6 walks

4/22/17 vs. Washington

SCORELESS STREAK 20.0 innings 7/28/16-8/7/16

LAST COMPLETE GAME 6/12/17 vs. Chicago-NL (Won, 6-1)

LAST COMPLETE-GAME

SHUTOUT
7/17/16 at Philadelphia (Won, 5-0)

FEWEST HITS. COMPLETE GAME

1 hit 7/17/16 at Philadelphia (Won. 5-0)

FEWEST WALKS, COMPLETE GAME

1 walk 7/17/16 at Philadelphia (Won, 5-0)

- Became the 11th pitcher in team history to record 200 strikeouts in a season...Finished fourth in the NL with a 2.54 ERA, tied for eighth in strikeouts (205), tied for seventh in wins (14) and fifth in opponents' batting average against (.215).
- Named co-NL Player of the Week with Clayton Kershaw for the week of June 1-7.
- Retired 23 straight batters after giving up a one-out single to Matt Carpenter in the first inning on May 21 vs. St. Louis...Pitched 8.0 scoreless innings, allowing one hit in that start...Also struck out a season-high 11 and walked none in that start, becoming the fourth pitcher in franchise history to allow one or fewer hits, strike out at least 10 and walk none in a game.
- Collected a career-high and tied a franchise-record for a pitcher with three hits on May 16 against
 Milwaukee, including two hits in the Mets' 10-run fourth inning...lt was the 26th time a Mets pitcher
 recorded three hits in a game and first since Chris Young on April 5, 2011.

POSTSFASON

- Won each of his first three starts (Game 1 NLDS, Game 5 NLDS and Game 3 NLCS)...Was the second starter in Mets franchise history to win three consecutive postseason starts, joining Jerry Koosman who did so spanning the 1969 and 1973 postseasons.
- Had 29 strikeouts, the third-most in franchise history for a single postseason, trailing only Tom Seaver in 1973 (35) and Al Leiter in 2000 (31).

- Won three road games, matching a Major League record for most wins on the road in a single postseason, joining Madison Bumgarner (2014), Cliff Lee (2010), Freddy Garcia (2005) and John Smoltz (1996).
- Tied a postseason franchise record with 13 strikeouts in Game 1 of the NLDS at Los Angeles...Tom Seaver also struck out 13 in Game 1 of the 1973 NLCS at Cincinnati...Became the first pitcher in major league history to record six strikeouts in the first 2.0 innings of his postseason debut.

2014 SEASON

- Named the National League Rookie of the Year by the Baseball Writer's Association of America...
 Was the fifth Mets player to receive the honor...
 Also named the Sporting News NL Rookie of the Year and the Player's Choice NL Outstanding Rookie.
- Began the year with Las Vegas (AAA) of the Pacific Coast League before being recalled on May 13...
 Went on to make 22 starts, and win the NL Rookie Triple Crown, leading in strikeouts (144), ERA (2.69) and tying for the league lead with nine wins.
- Was named the NL Rookie of the Month for July and for September, becoming the second Mets player to earn the award since the award was established in 2003 (Justin Turner, May 2011).
- Was co-NL Player of the Week for July 21-July 27, going 2-0 with 0.68 ERA during the period.
- Tied the modern-era major league record with eight consecutive strikeouts to begin his start on September 15 vs. Miami...Tied Houston's Jim Deshaies, who did it on September 23, 1986 vs. Los Angeles (NL)...The Mets record was six to begin a game, held by Pete Falcone, who did it on May 1, 1980 vs. Philadelphia...The eight consecutive strikeouts at any point are the second most in team history behind Tom Seaver's MLB-record 10 on April 22, 1970 vs. San Diego.
- Established a rookie franchise-record, hurling 67.1 innings from June 5-August 7 without allowing a home run.
- Went 7.0 innings and allowed one run, earned, with six strikeouts in his debut on May 15 vs.
 New York (AL)...The 7.0 innings tied the longest outing by a Mets pitcher in his debut since 1982, when Brent Gaff tossed 7.2 innings, losing 3-2 to San Francisco despite allowing three unearned runs on July 7, 1982.
- Won his first major league game on June 21 at Miami with 7.0 shutout innings.
- Pitched 6.2 no-hit innings in his start on August 2 vs. San Francisco before Pablo Sandoval doubled...It was the third-longest no-hit bid by a rookie in franchise history...Randy Tate pitched 7.1-hitless innings against the Expos at Shea on August 4, 1975 and Dwight Gooden tossed

- 8.0-hitless innings at Pittsburgh on June 6, 1984.
- Mets pitchers were 0-64 at the plate before he singled in his first at-bat, May 15 vs. the Yankees.
- Finished the season hitting .217 (10-46)...His 10 hits tied with Rick Aguilera (1985), Ron Darling (1984), Mark Bomback (1980) and Jon Matlack (1972) for third-most by a Mets rookie pitcher, behind Doc Gooden (14, 1984) and Tom Seaver (11, 1967).

2011 SEASON

 Missed the entire year after undergoing Tommy John surgery.

RACKGROUND

- Jacob Anthony deGrom graduated from Cavalry Christian Academy (FL) where he played baseball and basketball...Helped his team win the American Legion State Championship in 2006.
- Attended Stetson University...Played third base and shortstop his first two years before converting to a pitcher as a junior in 2010...Was 4-5 with two saves in 17 games, 12 starts as a junior...Stetson is one of two schools to have two MLB award winners in the same season (AL Cy Young Award winner Corey Kluber).
- Got married two days before winning the 2014 NL Rookie of the Year.
- Was the guest speaker at the annual St. John's baseball dinner on January 22, 2014.
- Was honored by the New York Chapter of the BBWAA, along with teammates Matt Harvey, Steven Matz and Noah Syndergaard, as the "Toast of the Town" at the organization's annual dinner in Manhattan on January 23, 2016.

CARFFR TRANSACTIONS

- Selected by the New York Mets in the ninthround (272nd overall) of the 2010 First-Year Player Draft.
- On the 15-Day Disabled List, August 8-August 23, 2014, with right rotator cuff tendinitis.
- On the Bereavement/Family Medical Emergency List, April 16-23, 2016.

CAREER STATISTICS

V= 4 B				_				61 /			_						14/15	Б./
YEAR	TEAM	W-L	ERA	G	GS	CG	SHO	sv	IP	Н	R	ER	HR	НВ	BB	so	WP	BK
2010	Kingsport (R)	1-1	5.19	6	6	0	0	0	26.0	35	15	15	2	0	6	22	1	0
2011						lnj	ured - l	Did N	ot Pitch									
2012	Savannah (A)	6-3	2.51	15	15	0	0	0	89.2	77	33	25	3	1	14	78	2	1
	St. Lucie (A)	3-0	2.08	4	4	0	0	0	21.2	14	5	5	1	1	6	18	3	0
2013	St. Lucie (A)	1-0	3.00	2	2	0	0	0	12.0	12	4	4	1	1	2	13	1	0
	Binghamton (AA)	2-5	4.80	10	10	0	0	0	60.0	69	38	32	4	2	20	44	3	1
	Las Vegas (AAA)	4-2	4.52	14	14	0	0	0	75.2	87	41	38	6	1	24	63	3	0
2014	Las Vegas (AAA)	4-0	2.58	7	7	0	0	0	38.1	39	13	11	2	1	10	29	2	0
	METS	9-6	2.69	22	22	0	0	0	140.1	117	44	42	7	1	43	144	1	0
2015	METS	14-8	2.54	30	30	0	0	0	191.0	149	59	54	16	2	38	205	6	0
2016	METS	7-8	3.04	24	24	1	1	0	148.0	142	53	50	15	3	36	143	4	0
2017	METS	15-10	3.53	31	31	1	0	0	201.1	180	87	79	28	2	59	239	7	0
Minor	League Totals	21-11	3.62	58	58	0	0	0	323.1	333	149	130	19	7	82	267	15	2
Major	League Totals	45-32	2.98	107	107	2	1	0	680.2	588	243	225	66	8	176	731	18	0

CAREER PLAYOFF STATISTICS

YEAR	RND	TEAM/OPP	W-L	ERA	G	GS	CG	SHO	sv	IP	Н	R	ER	HR	НВ	BB	so	WP	BK
2015	NLDS	NYM vs. LAD	2-0	1.38	2	2	0	0	0	13.0	11	2	2	0	0	4	20	0	0
	NLCS	NYM vs. CHC	1-0	2.57	1	1	0	0	0	7.0	4	2	2	2	0	1	7	0	0
	WS	NYM vs. KC	0-1	7.20	1	1	0	0	0	5.0	6	4	4	0	0	3	2	0	0
Postse	ason To	tals	3-1	2.88	4	4	0	0	0	25.0	21	8	8	2	0	8	29	0	0

ALL-STAR GAME

YEAR LEAGUE/SITE	W-L	ERA	G	GS	CG	SHO	sv	IP	Н	R	ER	HR	НВ	BB	so	WP	BK
2015 NL/CINCINNATI	0-0	0.00	1	0	0	0	0	1.0	0	0	0	0	0	0	3	0	0

MAJOR LEAGUE HITTING TOTALS

YEAR	TEAM	AVG.	G	AB	R	Н	2B	3B	HR	RBI	SH	SF	HBP	ВВ	so	SB	CS	SLG	OBP	Е
2017	METS	.211	37	71	6	15	1	0	1		4	_	_	2		1	0	.268		
TOTAL		.193	118	218	18	42	5	0	1	12	19	0	0	9	63	1	0	.229	.225	

Last Home Run — June 18, 2017 vs. Washington (Joe Ross) Most Hits, Game — 3, May 16, 2015 vs. Milwaukee Most RBI, Game — 2, 2x, last - May 3, 2017 at Atlanta

CAREER FIELDING

POS	G	PO	Α	E	PCT	TC	DP
Р	107	43	98	3	979	144	10



BIRTHDATE: August 10, 1987

BIRTHPLACE: Fort Lauderdale, FL
RESIDES: Palm Beach Gardens, FL
MLB SERVICE TIME: 5 Years, 47 Days
SIGNED BY: Marlin McPhail
HOW OBTAINED: Signed as a minor league
free agent on February 15, 2018

CONTRACT STATUS: Signed through 2018

2017 SFASON

- Began the season in the Marlins organization with New Orleans (AAA) of the Pacific Coast League...Was released and signed as a minor league free agent by Detroit on May 20 and assigned to Toledo (AAA) of the International League.
- Appeared in four games with the Detroit Tigers and went 1-7 (.143) with a run scored.

2016 SEASON

- Hit his first career leadoff home run on April 24 vs. Minnesota off Tyler Duffey.
- Hit .207 (77-372) with 14 doubles, one triple, eight home runs 44 RBI, 40 walks, 20 stolen bases and 41 runs scored in 106 games for Syracuse (AAA) of the International League.

2015 SEASON

- Made Washington's Opening Day Roster after joining the organization at the end of Spring Training..Set career highs in home runs (five), RBI (12), batting average (.253), slugging percentage (.485), OPS (.800) and games played (55).
- Posted a .512 slugging percentage against righthanded pitching.
- Appeared in 73 games for Syracuse (AAA) of the International League, hitting .249 with 12 doubles, two triples, eight home runs, 32 RBI and eight stolen bases.

2014 SEASON

- Had three stints with the Mets, spending the rest of the season with Las Vegas (AAA) of the Pacific Coast League.
- Sent to Las Vegas out of Spring Training and the Mets recalled him on May 26...Optioned to the 51s on June 1, recalled again on June 2 and optioned back on June 18...Recalled for a final time on August 9
- After returning on August 9, hit .290 (31-107) over 36 games, 31 starts...Had a .81 BB/K mark (17 walks/21 strikeouts) over that stretch...For the full season,only 11 players produced a higher ratio than .81.
- Closed out the season with a career-best eight game hitting streak (.379, 11-29)...Hit a team-best .328 (19-58, minimum 40 at-bats) in September...Compiled a .426 on-base percentage for the month.
- Was leading the Pacific Coast League in hitting (.334) at the time of his August 9 recall...Named All-PCL by the managers and coaches of the league.

DEN DEKKER ON SOCIAL MEDIA © OpperDekker



CARFFR RESTS

HITS, GAME

4 hits

9/27/15, Washington vs. Philadelphia

HOME RUNS, GAME

1 home run

7x, last, 4/24/16, Washington vs. Minnesota

LEADOFF HR

1 leadoff home run

4/24/16, Washington vs. Minnesota (Tyler Duffey)

INSIDE-THE-PARK HR

WALK-OFF HOME RUNS

None

PINCH-HIT HOME RUNS

1 pinch-hit home run 7/17/15, Washington vs. Los Angeles-NL (Pedro Baez)

RBI, GAME

2 RBI

6x, last, 4/6/16, Washington at Atlanta

STOLEN BASES, GAME

1 stolen base

12x, last, 4/28/16, Washington vs. Philadelphia

HITTING STREAK

8 games 9/17/14-9/28/14

GRAND SLAMS

None

2013 SEASON

- Spent the majority of the year with Las Vegas (AAA) of the Pacific Coast League...Had his contracted selected from Las Vegas on August 27.
- Made his major league debut, August 29 vs.
 Philadelphia...Went 0-5, stole a base and scored a run...Collected his first hit and RBI on August 31 at Washington.
- Appeared in games at all three outfield spots...
 Played 16 games, 12 starts, in centerfield, seven, two starts, in rightfield and one game, no starts in left...Handled all his 34 chances cleanly
- Hit .338 (48-142) against righthanded pitching at Triple-A...Hit a combined .291 (69-237) with six home runs and 42 RBI in 67 minor league games.
- Fractured his right wrist in Spring Training...
 Returned on June 17.

2012 SEASON

- Split the season between Binghamton (AA) of the Eastern League and Buffalo (AAA) of the International League...Hit 17 home runs in 135 games between the two stops.
- · Named a MiLB.com Organizational All-Star.
- Named the Eastern League Player of the Week on June 11.

2011 SFASON

- Split the season between St. Lucie (A) of the Florida State League and Binghamton (AA) of the Eastern League...Hit a combined .265 (143-539) with 17 home runs, 68 RBI, 103 runs scored and 24 stolen bases in a combined 139 games.
- · Named a FSL mid-season All-Star.

RACKGROUND

- Matthew Gerrit den Dekker graduated from Westminster Academy (FL).
- Named to the All-SEC team for three straight years, becoming only the second player in conference history to accomplish the feat.
- Was also an All-SEC selection as a sophomore and a senior at the University of Florida...Led the Gators to the SEC title as a senior.
- Is a cousin of former Astros pitcher Kevin Chapman.

CAREER TRANSACTIONS

- Selected by the Mets in the fifth-round of the 2010 First-Year Player Draft.
- Acquired by Washington in exchange for lefthanded pitcher Jerry Blevins on March 30, 2015.
- Signed by Miami as a minor league free agent on November 30, 2016.
- Signed by Detroit as a minor league free agent on May 20, 2017.
- Signed by the Mets as a minor league free agent on February 15, 2018.

CARFFR STATISTICS

YEAR	TEAM	AVG	G	АВ	R	Н	2B	3B	HR	RBI	SH	SF	нв	вв	so	SB	cs	SLG	ОВР	E
2010	GCL Mets (R)	.278	5	18	2	5	7	0	0	5	1	0	0	2	5	0	0	.389	.739	0
	Savannah (A)	.346	27	104	21	36	13	0	0	15	0	0	1	9	28	3	0	.471	.404	2
2011	St. Lucie (A)	.296	67	267	54	79	19	8	6	36	4	2	5	24	65	12	5	.494	.362	1
	Binghamton (AA)	.235	72	272	49	64	13	3	11	32	6	4	5	27	91	12	5	.426	.312	1
2012	Binghamton (AA)	.340	58	238	47	81	21	4	8	29	1	4	5	20	64	10	7	.563	.397	3
	Buffalo (AAA)	.220	77	295	37	65	10	4	9	47	1	5	2	14	90	11	2	.373	.256	2
2013	St. Lucie (A)	.276	14	58	8	16	2	0	0	4	0	1	0	3	6	1	0	.310	.306	1
	Las Vegas (AAA)	.296	53	179	34	53	8	4	6	38	0	2	1	20	46	8	1	.486	.366	1
	METS	.201	27	58	7	12	1	0	1	6	0	0	1	4	23	4	1	.276	.270	0
2014	Las Vegas (AAA)	.334	93	335	70	112	31	7	8	46	3	3	3	40	65	9	5	.540	.407	2
	METS	.250	53	152	23	38	11	0	0	7	0	0	1	21	34	7	4	.322	.345	1
2015	Syracuse (AAA)	.249	73	269	35	67	12	2	8	32	1	0	4	24	63	8	1	.398	.320	3
	WASHINGTON (NL)	.253	55	99	12	25	6	1	5	12	2	0	0	9	20	0	1	.485	.315	1
2016	WASHINGTON (NL)	.176	19	34	3	6	1	0	1	4	0	0	1	4	10	1	0	.294	.282	0
	Syracuse (AAA)	.207	106	372	41	77	14	1	8	44	0	3	6	40	110	20	5	.315	.292	3
2017	New Orleans (AAA)	.247	20	77	9	19	7	1	3	13	0	1	1	3	20	2	1	.481	.280	1
	Toledo (AAA)	.251	59	179	28	45	10	3	5	16	2	1	0	24	50	8	5	.425	.338	1
	DETROIT (AL)	.143	4	7	1	1	0	0	0	0	0	0	0	1	4	0	0	.143	.316	0
Minor	League Totals	.270	724	2663	435	719	162	37	72	357	17	26	33	250	703	104	37	.440	.777	17
Major	League Totals	.234	158	350	46	82	19	1	7	29	2	0	3	39	91	12	6	.354	.316	2

CAREER FIELDING

POS	G	PO	Α	Е	PCT.	TC	DP
OF	129	166	4	2	988	172	0

± 5-10 | ≤ 212 | to R ≠ R | ♥ 25

BIRTHDATE: September 10, 1992
BIRTHPLACE: Whittier, CA
RESIDES: Carlsbad, CA
MLB SERVICE TIME: 0 Years, 24 Days
SIGNED BY: Fred Mazuca

HOW OBTAINED: Mets 15th-round pick in the 2011 First-Year Player Draft CONTRACT STATUS: Arbitration Eligible after 2020. Eligible Free Agent after 2023

2017 SEASON

- Had his contract selected from Las Vegas (AAA) on September 8...Made his major league debut as a pinch-hitter that night vs. Cincinnati.
- Grabbed his first major league hit with a pinch-hit double on September 9...Made his first career start on September 17 at Atlanta...
 Collected his first RBI and scored his first run on September 17 at Atlanta.
- Went 4-12 (.333) with one double as a pinchhitter
- Appeared in six games at third base and two games at second base.
- Batted .279 (130-466) with 26 doubles, three triples, 11 home runs, 56 RBI and 58 runs scored in 127 games for the 51s in his first season at the Triple-A level...Hit .328 (61-186) with 15 of his 26 doubles and six of his 11 home runs in the second half.

2016 SEASON

 Won the Eastern League batting title while playing at Binghamton (AA) with a .335 (121-361) average...Had 30 doubles, which was tied for the fifth-most in the EL.

EVANS ON SOCIAL MEDIA



 Began the year with St. Lucie (A) of the Florida State League and moved to Binghamton on April 22.

BACKGROUND

- Phillip Matthew Evans graduated from La Costa Canyon (CA) High School where he batted .392 with seven home runs and 32 RBI during his senior season.
- Was committed to play collegiately at San Diego State University before signing with the Mets.

CAREER TRANSACTIONS

 Selected by the New York Mets in the 15thround of 2011 First-Year Player Draft.

CAREER STATISTICS

YEAR	TEAM	AVG	G	AB	R	Н	2B	3B	HR	RBI	SH	SF	HBP	ВВ	so	SB	cs	SLG	OBP	Е
2011	GCL Mets (R)	.333	4	15	3	5	2	0	0	1	0	0	0	2	3	0	1	.467	.412	2
	Kingsport (R)	.364	3	11	3	4	2	0	0	3	0	0	0	1	2	0	0	.545	.417	2
	Brooklyn (A)	.125	2	8	1	1	0	0	0	0	0	0	0	0	0	0	0	.125	.125	0
2012	Brooklyn (A)	.252	73	294	32	74	8	1	5	29	0	1	3	31	48	2	0	.337	.328	13
2013	Savannah (A)	.203	106	350	35	71	13	1	2	25	1	5	3	30	60	4	2	.263	.268	26
2014	St. Lucie (A)	.247	111	389	34	96	16	0	4	39	1	6	2	39	59	0	1	.319	.314	18
	GCL Mets (R)	.667	1	3	0	2	0	0	0	0	0	0	0	0	1	0	0	.667	.667	1
2015	St. Lucie (A)	.234	77	252	19	59	14	3	0	32	0	3	1	24	44	2	2	.313	.300	18
2016	St. Lucie (A)	.143	9	28	3	4	0	0	0	2	0	0	0	5	3	0	0	.143	.273	1
	Binghamton (AA)	.335	96	361	50	121	30	0	8	39	1	1	4	19	60	1	1	.485	.374	12
2017	Las Vegas (AAA)	.279	127	466	58	130	26	3	11	56	0	0	2	42	79	2	3	.418	.341	24
	METS	.303	19	33	4	10	2	0	0	1	0	0	1	4	8	0	0	.364	.395	0
Minor	League Totals	.260	609	2177	238	567	111	8	30	226	3	16	15	193	359	11	10	.360	.323	116
Major	League Totals	.303	19	33	4	10	2	0	0	1	0	0	1	4	8	0	0	.364	.395	0

CARFFR FIFI DING

POS	G	PO	Α	Е	PCT	TC	DP
2B	2	3	10	0	1.000	13	1
3B	6	5	5	0	1.000	10	0



≥ 242 ≥ R = R

BIRTHDATE: October 10, 1989 BIRTHPLACE: Santo Domingo, DR RESIDES: Yaquate, San Cristobal, DR MLB SERVICE TIME: 5 Years, 23 Days SIGNED BY: Ismael Cruz & Marcelino Vallejo **HOW OBTAINED: Signed as a non-drafted** free agent on July 13, 2007 **CONTRACT STATUS: Eligible Free Agent** after 2018

CARFFR HIGHLIGHTS

- · Named a 2016 National League All-Star.
- Led the majors with 51 saves in 2016, setting a single-season franchise record...Was the 13th pitcher in major league history to reach the 50-save plateau.
- Has 106 career saves, fourth on the club's all-time saves list... Jesse Orosco is third with 107.
- Has the sixth-lowest home run rate (1.1%) over the last three years (min. 100.0 innings).
- · Is one of two pitchers over the last three years with a groundball rate higher than 60 percent and a strikeout rate greater than 25 percent (min. 100 innings)...Zach Britton is the other.

2017 SFASON

- Was on the Disabled List from May 11-August 25 with an arterial clot in his right shoulder...Underwent surgery to repair a blockage of the posterior circumflex humeral artery on his right side on May 12...The surgery was performed by Dr. Robert Thompson in St. Louis.
- Activated from the Restricted List on April 19...Missed the first 15 games of the year...Tossed 2.0 scoreless innings in two minor league outings.
- Pitched 1.0 inning on August 26 at Washington...It was his first action in the majors since May 10.
- · Had six saves, moving into fourth place on the franchise alltime saves list with 106, passing Billy Wagner...Jesse Orosco is third on the list with 107 saves.
- · Allowed eight earned runs in 15.1 innings (4.70 ERA) after his return from the Disabled List, but just one earned run in his final 7.1 innings (1.23 ERA)....Was unscored upon in nine of his first 10 games through May 9.
- Over the last three years, he has the sixth-highest swing and miss rate (52.3%)...Minimum 60 batters faced.
- · Earned his first save since May 5 on September 22 vs. Washington in a 7-6 win...Struck out Victor Robles with two runners aboard.
- Righthanders were 10-52 (.192) and lefties went 11-39 (.282).
- · Had two saves and didn't allow a run in 3.1 innings in four games for the Dominican Republic in the WBC.

2016 SEASON

2018 New York Mets Media Guide

- · Led the majors with 51 saves...Was the first Mets reliever to lead the majors in saves...John Franco led the NL in saves in 1990 and 1994...Set a franchise record for saves in a single season...Set the team record with his 44th save on August 31 vs. Miami...Armando Benitez (2001) and Familia (2015) held the previous mark with 43 saves.
- Was the first Dominican-born reliever to notch 50 or more saves in a season...José Valverde (2011) and

ALL-STAR: 2016 (NL) MLB SAVES LEADER: 2016

CAREER BESTS

AWARDS

WIN STREAK

2 games 2x, last, 5/21/16-5/27/16

LOSS STREAK

3 games 5/29/16-7/28/16

STRIKEOUTS, GAME

3 strikeouts

14x, last, 8/29/17 at Cincinnati

LONGEST OUTING, STARTER

4.0 innings 10/1/12 at Miami

LONGEST OUTING, RELIEVER

2.1 innings

2x, last, 6/7/14 at San Francisco

MOST WALKS, GAME

6 walks

10/1/12 at Miami

SCORELESS STREAK

17.0 innings 6/8/16-7/19/16 Francisco Cordero (2004) each had 49 saves.

- Became the 13th pitcher to reach the 50-save plateau and his 51 saves were tied for the ninthmost in major league history.
- Recorded 52 straight saves in the regular season from August 1, 2015-July 26, 2016, the longest streak in team history and the thirdlongest streak in major league history...Eric Gagne (84 consecutive saves) owns the longest while Tom Gordon (54 straight) is second.
- Recorded his 100th career save to clinch the NL Wild Card on October 1 at Philadelphia.
- Named to his first All-Star team...Did not pitch.
- Had a save in a team-record 14 straight appearances from June 21-July 26.
- Posted a career-best 17.0 scoreless inning streak from June 8-July 19.

POSTSFASON

 Suffered the loss in New York's Wild Card game vs. San Francisco...Surrendered a three-run home run to the Giants' Conor Gillaspie in the ninth inning.

2015 SFASON

- Finished third in the majors with 43 saves...Tied the club's single-season save record closing out a 1-0 win on the last day of the season, October 4 vs. Washington.
- Was tied for the seventh-lowest ERA in team history (min. 70.0 innings).
- Recorded the final three outs in the Mets' 10-2 win on September 26 at Cincinnati that clinched the NL East division title.

POSTSFASON

- Allowed one earned run in 14.2 innings (0.61 ERA) during the postseason...Had three blown saves in the World Series (Games 1, 4 and 5).
- Set a single-season postseason franchise record with five saves...Had three NLCS saves which tied a NLCS record...Recorded the final three outs in Game 4 of the NLCS at Chicago.
- Retired all 16 batters he faced in the NLDS vs.
 Los Angeles...Pitched 2.0 perfect innings for the
 save in a 3-2 Game 5 NLDS win at Los Angeles...
 Became the third pitcher to have a six-out, nobaserunner save in a winner-take-all postseason
 game, joining the Cardinals' Bruce Sutter (Game
 7, 1982 World Series) and the Mets' Jesse
 Orosco (Game 7, 1986 World Series).
- Closed out Game 1 of the NLDS at Los Angeles with a four-out save in a 3-1 win...Was the first Mets reliever with a save of more than 1.0 inning in a postseason game since Jesse Orosco, Game 7 of the 1986 World Series vs. Boston.

2014 SFASON

- Established a franchise rookie record with 76 appearances...Led all major league rookies in games pitched.
- · Had 23 holds, the most by a rookie in team history.
- Underwent bilateral sports hernia surgery on October 25, 2014...Dr. Bill Meyers performed the procedure in Philadelphia.
- Earned his first major league win on April 25 vs.
 Miami with 1.0 scoreless inning in a 4-3 triumph.
- Collected his first major league hit, a single, on May 28 vs. Pittsburgh (off Bryan Morris).

2013 SFASON

- Underwent right elbow surgery on June 5 at the Hospital for Special Surgery to remove bone spurs and loose bodies...Mets Medical Director Dr. David Altchek performed the procedure.
- Placed on the 15-Day Disabled List, retroactive to May 9, with right biceps tendinitis...
 Transferred to the 60-Day DL on June 8...
 On September 14, was returned from his rehabilitation assignment and reinstated from the DL.

2012 SFASON

- Recalled from Buffalo (AAA) of the International League on September 4.
- Made his major league debut on September 4 throwing 1.0 scoreless inning.
- Made his first major league start on October 1 at Miami...Tossed 4.0 scoreless innings.

2010 SFASON

 Played for the World Team in the XM Radio Futures Game.

2009 SFASON

 Named the Sterling Organizational Pitcher of the Year for Savannah (A) of the South Atlantic League, emblematic of the team's MVP.

RACKGROUND

- Jeurys Familia (pronounced Jeh-ohh-reise) graduated from Liceo Analilian Miranda High School in 2007.
- Built a house for his parents in the Dominican Republic...Finished it in 2015.
- Enjoys listening to music and playing video games.
- Was honored at the 2016 Thurman Munson Dinner for his success and inspiration on the field of play and community outreach efforts.
- Was an elf at the 2014 Mets Holiday Party, which is held annually for local school children.

CAREER TRANSACTIONS

- Signed by the New York Mets as a non-drafted free agent on July 13, 2007.
- Placed on the 15-Day Disabled List, May
 9-September 14, 2013, after undergoing right elbow surgery to remove bone spurs and loose bodies.
- · On the Restricted List from April 2-19, 2017.
- On the 10-Day Disabled List, May 11-August 25, 2017, with an arterial clot in his right shoulder.

CAREER STATISTICS

YEAR	TEAM	W-L	ERA	G	GS	CG	SHO	sv	IP	Н	R	ER	HR	НВ	BB	so	WP	BK
2008	GCL Mets (A)	2-2	2.79	11	11	0	0	0	51.2	46	20	16	2	3	13	38	4	2
2009	Savannah (A)	10-6	2.69	24	23	0	0	0	134.0	109	49	40	3	12	46	109	17	5
2010	St. Lucie (A)	6-9	5.58	24	24	0	0	0	121.0	117	87	75	7	15	74	137	25	3
2011	St. Lucie (A)	1-1	1.49	6	6	0	0	0	36.1	21	7	6	1	1	8	36	1	0
	Binghamton (AA)	4-4	3.49	17	17	0	0	0	87.2	85	43	34	10	8	35	96	10	0
2012	Buffalo (AAA)	9-9	4.73	28	28	1	0	0	137.0	145	84	72	8	4	73	128	13	2
	METS	0-0	5.84	8	1	0	0	0	12.1	10	8	8	0	0	9	10	0	0
2013	Brooklyn (A)#	0-0	0.00	1	1	0	0	0	1.0	1	1	0	0	0	0	0	0	0
	St. Lucie (A)#	0-1	3.00	3	1	0	0	0	3.0	2	1	1	0	0	2	3	2	0
	Las Vegas (AAA)	0-0	0.00	4	0	0	0	1	5.0	5	0	0	0	0	1	4	0	0
	METS	0-0	4.22	9	0	0	0	1	10.2	12	5	5	2	0	9	8	3	0
2014	METS	2-5	2.21	76	0	0	0	5	77.1	59	26	19	3	2	32	73	9	0
2015	METS	2-2	1.85	76	0	0	0	43	78.0	59	16	16	6	2	19	86	4	0
2016	METS	3-4	2.55	78	0	0	0	51	77.2	63	25	22	1	1	31	84	3	0
2017	METS	2-2	4.38	26	0	0	0	6	24.2	21	14	12	1	1	15	25	1	0
	St. Lucie (A)#	0-0	0.00	3	0	0	0	0	3.0	1	0	0	0	0	2	5	0	0
	Binghamton (AA)#	0-0	0.00	1	0	0	0	0	1.0	0	0	0	0	0	0	1	0	0
	Brooklyn (A)#	0-0	0.00	2	0	0	0	0	2.0	1	0	0	0	0	0	1	0	0
Minor	League Totals	32-32	3.77	124	111	1	0	1	582.2	533	292	244	31	43	254	558	72	12
Major	League Totals	9-13	2.63	273	1	0	0	106	280.2	224	94	82	13	6	115	286	20	0

rehabilitation assignment

CAREER PLAYOFF STATISTICS

YEAR	RND	TEAM/OPP	W-L	ERA	G	GS	CG	SHO	sv	IP	н	R	ER	HR	НВ	ВВ	so	WP	вк
2015	NLDS	NYM vs. LAD	0-0	0.00	4	0	0	0	2	5.1	0	0	0	0	0	0	3	0	0
	NLCS	NYM vs. CHC	0-0	0.00	4	0	0	0	3	4.1	2	0	0	0	0	2	3	0	0
	WS	NYM vs. KC	0-0	1.80	4	0	0	0	0	5.0	3	2	1	1	0	0	3	0	0
2016	NLWC	NYM vs. SF	0-1	27.00	1	0	0	0	0	1.0	2	3	3	1	0	1	1	0	0
Posts	eason To	tals	0-1	2.30	13	0	0	0	5	15.2	7	5	4	2	0	3	10	0	0

ALL-STAR GAME

 YEAR
 LEAGUE/SITE
 W-L
 ERA
 G
 GS
 CG
 SHO
 SV
 IP
 H
 R
 ER
 HR
 HB
 BB
 SO
 WP
 BK

 2016
 NL/SAN DIEGO
 Did Not Pitch
 Did Not Pitch
 Did Not Pitch
 Did Not Pitch

WORLD BASEBALL CLASSIC

YEAR CLUB W-L **ERA** G GS CG SHO sv IP R ER HR HB BB so WP 2017 Dominican Republic 0-0 0.00

MAJOR LEAGUE HITTING TOTALS

YEAR TEAM	AVG.	G	AB	R	н	2B	3B	HR	RBI	SH	SF	HBP	вв	so	SB	CS	SLG	OBP	Е
2017 METS	.000	26	1	0	0	0	0	0	0	0	0	0	0	1	0	0	.000	.000	1
Career Totals	.400	273	5	0	2	0	0		1		0			2		0		.400	4

Last Home Run - None

Most Hits, Game — 1, two times, last, July 30, 2014 vs. Philadelphia

Most RBI, Game — 1, July 30, 2014 vs. Philadelphia

CAREER FIELDING

POS	G	PO	Α	E	PCT	TC	DP
Р	273	14	43	4	.934	61	3



± 6-3 | ≥ 230 | ± R ± R | ♥ 23

BIRTHDATE: July 1, 1994
BIRTHPLACE: Newark, CA

RESIDES: Fremont, CA

MLB SERVICE TIME: 0 years, 67 days

SIGNED BY: Jim Blueberg

HOW OBTAINED: Mets 14th-round pick in the 2012 First-Year Player Draft CONTRACT STATUS: Arbitration Eligible

after 2020. Eligible Free Agent after 2023

2017 SEASON

- Was recalled from Binghamton (AA) of the Eastern League on July 27 and went 3-6 with a 7.88 ERA (42 earned runs/48.0 innings) in 14 games, nine starts with the Mets.
- Made his major league debut on July 27 at San Diego...
 Suffered the loss in his first career start, allowing four runs
 (three earned) on five hits in 3.0 innings...Was the first Met to
 make his major league debut coming straight from Double-A
 since Michael Conforto did so in 2015...Is the first Mets starting
 pitcher to do so since righthanded pitcher Mike Pelfrey on July
 8, 2006 vs. Florida.
- Was 3-5 with a 7.78 ERA (36 earned runs/41.2 innings) in nine starts...Walked 29 and struck out 28 in that time...Allowed 10 home runs in his 41.2 innings pitched as a starter.
- Five of his last six outings came out of the bullpen...Was 0-1 with a 8.53 ERA (six earned runs/6.1 innings pitched) in those five outings.
- On August 8 vs. Texas, he collected his first major league win and his first major league hit.
- Combined to make 10 starts with both St. Lucie (A) of the Florida State League and Binghamton (AA)...Was 6-1 with a 1.76 ERA (12 earned runs/61.1 innings pitched)...Struck out 63 and walked 10, good for a 6.3 strikeout-to-walk ratio...Was 6-1 with a 1.66 ERA (nine earned runs/48.2 innings) in seven starts for Binghamton.
- Was named the Eastern League Pitcher of the Week for the week of July 10-16.

FLEXEN ON SOCIAL MEDIA

@chris_flexen

CAREER BESTS

WIN STREAK

2 games 8/8/17-8/13/17

LOSS STREAK

4 games 8/29/17-present

STRIKEOUTS, GAME

5 strikeouts

2x, last, 8/23/17 vs. Arizona

LONGEST OUTING, STARTER

6.0 innings

8/23/17 vs. Arizona

LONGEST OUTING, RELIEVER

2.0 innings 9/20/17 at Miami

MOST WALKS, GAME 4 walks

5x, last, 8/29/17 at Cincinnati

SCORELESS STREAK

7.0 innings 9/14/17-9/25/17

2016 SEASON

 Worked a career-high 134.0 innings...Led St. Lucie in starts (25) and was second on the team in strikeouts (95).

2015 SFASON

- Pitched in 12 games (nine starts) after recovering from Tommy John surgery.
- Went a combined 4-2 with a 2.42 ERA (14 earned runs/52.0 innings) between the GCL Mets (R), Brooklyn (A) of the New York-Penn League and Savannah (A) of the South Atlantic League.

2014 SFASON

- Made 13 starts for Savannah (A) of the South Atlantic League...Was 3-5 with a 4.83 ERA (37 earned runs/69.0 innings) in those 13 starts.
- Placed on the 7-Day Disabled List on July 1 with right triceps inflammation.
- · Underwent Tommy John surgery in July.

2013 SFASON

· Led the Appalachian League in wins (eight), complete games (two) and shutouts (two).

"LEXEN, CHRIS

RACKGROUND

- Christopher Flexen graduated from Newark Memorial High School (CA) in 2012...Played four years of baseball and was a quarterback on the football team for two years.
- Was committed to Arizona State before signing with the Mets.

CARFFR TRANSACTIONS

 Selected by the New York Mets in the 14thround of the 2012 First-Year Player Draft.

CAREER STATISTICS

YEAR	TEAM	W-L	ERA	G	GS	CG	SHO	sv	IP	Н	R	ER	HR	НВ	BB	so	WP	BK
2012	Kingsport (R)	1-3	5.63	7	6	0	0	0	32.0	38	23	20	2	0	14	26	2	0
2013	Kingsport (R)	8-1	2.09	11	11	2	2	0	69.0	53	18	16	6	6	12	62	3	0
2014	Savannah (A)	3-5	4.83	13	13	0	0	0	69.0	75	41	37	5	4	37	46	5	0
2015	GCL Mets (R)	0-0	0.00	3	2	0	0	0	6.0	2	0	0	0	0	1	5	0	0
	Brooklyn (A)	0-2	5.11	3	2	0	0	0	12.1	15	8	7	0	1	8	13	0	0
	Savannah (A)	4-0	1.87	6	5	0	0	0	33.2	28	9	7	0	0	7	33	1	0
2016	St. Lucie (A)	10-9	3.56	25	25	1	1	0	134.0	125	62	53	6	6	51	95	5	0
2017	St. Lucie (A)	0-0	2.13	3	3	0	0	0	12.2	12	6	3	1	0	3	13	2	0
	Binghamton (AA)	6-1	1.66	7	7	2	1	0	48.2	28	10	9	4	0	7	50	1	0
	METS	3-6	7.88	14	9	0	0	0	48.0	62	44	42	11	2	35	36	1	0
Minor	League Totals	32-21	3.28	78	74	5	4	0	417.1	376	177	152	24	17	140	343	19	0
Major	League Totals	3-6	7.88	14	9	0	0	0	48.0	62	44	42	11	2	35	36	1	0

MAJOR LEAGUE HITTING TOTALS

YEAR TEAM	AVG.	G	AB	R	Н	2B	3B	HR	RBI	SH	SF	HBP	ВВ	so	SB	CS	SLG	OBP	Е
2017 METS	.154	14	13	0	2	1	0	0	0	1	0	0	0	7	0	0	.231	.154	0

Last Home Run — None

Most Hits, Game — 1, 2x, last - August 29, 2017 at Cincinnati

Most RBI, Game - None

CAREER FIELDING

POS	G	PO	Α	E	PCT	TC	DP
P	14	3	9	0	1.000	12	1

HOME RUN IN FIRST AT-BAT

In 2005, Mets rookie Mike Jacobs hit a three-run, pinch-hit home run in his first major league at-bat... The following is a complete list of players who have also hit home runs in their first at-bat with the Mets.

Player Benny Ayala

Mike Fitzgerald

Date

August 27, 1974* September 13, 1983*

Rick Cerone April 9, 1991
Jose Vizcaino April 4, 1994
(walked in his first plate appearance)

#First Pitch *First major league at-bat

Player

Todd Pratt Mike Bordick Bubba Trammo Date July 4, 1997

Bubba Trammell Kazuo Matsui Mike Jacobs July 29, 2000# July 30, 2000 April 6, 2004#*

August 21, 2005*



BIRTHDATE: August 6, 1991
BIRTHPLACE: Valencia, VZ

RESIDES: Valencia, VZ

MLB SERVICE TIME: 4 Years, 3 Days
SIGNED BY: Sandy Johnson, Ismael Cruz,

Robert Alfonzo

HOW OBTAINED: Signed as a non-drafted free agent on August, 6, 2007

CONTRACT STATUS: Eligible Free Agent

after 2019

CARFFR HIGHLIGHTS

 Since September 8, 2014, he leads the majors with his six walkoff RBI.

2017 SEASON

- Broke his nose on a foul ball off his bat in the second game of the doubleheader with Houston on September 2...Did not play the remainder of the season...Was also on the 10-Day Disabled List with a right knee infection from April 20-May 3.
- Hit a career-high 18 home runs (his previous best was 16 in both 2015 and 2016)...Hit his 18th home run of the season with his fourth career grand slam in the first game of a doubleheader with Houston on September 2...Has one grand slam in each of the last four seasons.
- Is one of five Mets to have three seasons of at least 15 home runs at age 25 or younger...The other four are Darryl Strawberry (five such seasons), David Wright (four such seasons), Lee Mazzilli (three such seasons) and John Milner (three such seasons).
- After May 8, Flores batted .289 (58-201) with 11 doubles, one triple, 11 homers and 37 RBI versus righthanded pitching.
- Hit .291 (30-103) with seven home runs and 13 RBI vs. lefthanders...Since the beginning of 2016, Flores has 18 home runs vs. lefthanders.
- Started 20 games at first base, 10 at second base and 49 at third base.
- Cracked two pinch-hit homers (May 15 at Arizona and July 20 vs. St. Louis)...Has three career pinch-hit home runs.
- His .379 (25-66) batting average in May was the third-best in the majors behind Houston's Carlos Correa (.386) and Marwin Gonzalez (.382) (min. 60 plate appearances).
- Belted his second career walk-off homer with his walk-off blast on July 22 vs. Oakland (his other came July 31, 2015 vs. Washington)...Has six career walk-off RBI...The six walk-off RBI are tied for fifth-most in team history.

2016 SFASON

- Underwent surgery to remove the hook of the hamate bone in his right wrist on October 6 at the Hospital for Special Surgery.
- Made his second career Opening Day roster...Played in 51 games at third base, 27 at first base, 18 at second base and eight at shortstop.
- Was on the Disabled List from May 11-29 with a mild strain of his left hamstring...Did not play after September 10 due to a wrist injury he suffered while sliding into home plate at Washington.

FLORES ON SOCIAL MEDIA

@catire4

CAREER BESTS

HITS, GAME

6 hits

7/3/16 vs. Chicago-NL

HOME RUNS, GAME

2 home runs

4x, last, 7/6/16 vs. Miami

MULTI-HR GAMES

4 multi-home run games 4 two-home run games

LEADOFF HR

INSIDE-THE-PARK HR

WALK-OFF HOME RUNS

2 walk-off home runs last, 7/22/17 vs. Oakland (Simon Castro)

PINCH-HIT HOME RUNS

3 pinch-hit home runs last, 7/20/17 vs. St. Louis (Brett Cecil)

RBI, GAME 6 RBI

2x, last, 9/16/14 vs. Miami

STOLEN BASES, GAME 1 stolen base

3x, last, 4/13/17 vs. Atlanta

HITTING STREAK

9 games 8/18/16-8/31/16

GRAND SLAMS

4 grand slams

last, 9/2/17 at Houston (Game 1) (off Will Harris)

- Became the second player in franchise history to record six hits in a game when he went 6-6 on July 3 vs. Chicago-NL.
- Recorded a multi-homer game as part of his six-hit day on July 3...Turned in his second multihomer game of the season on July 6 vs. Miami... Was his fourth career multi-homer game... Became the first Mets third baseman to have a pair of multi-homer games over a span of four games.

2015 SEASON

- · Made his first Opening Day roster.
- Set career highs in nearly every offensive category: average (.263), hits (127), doubles (22), home runs (16) and RBI (59).
- Led the team in walk-off RBI (May 26 vs. Philadelphia, June 15 vs. Toronto and July 31 vs. Washington)...Was tied for third in the majors with his three walk-off RBI.
- Made 96 starts at shortstop and 30 at second base.
- Became the fifth Mets middle infielder in team history to hit 15 or more home runs in a season... Joined Edgardo Alfonzo, Jeff Kent, José Reyes and José Valentin.
- Connected for his first career walk-off home run on July 31 vs. Washington and drove in both runs in the Mets' 2-1 win.

POSTSEASON

- Batted .286 (4-14) during the NLCS...Hit .300 (3-10) in the NLDS.
- Went 2-3 with two runs scored in his first postseason start in Game 3 of the NLDS vs. Los Angeles-NL.

2014 SEASON

- Opened the year with Las Vegas (AAA) of the Pacific Coast League, before the Mets recalled him on April 2...Optioned to Las Vegas on April 5 before returning to the majors on May 8... Optioned again on June 25...Recalled for the final time on July 24.
- Had two, career-high six-RBI games...Hit his first career grand slam (off Phillippe Aumont) and drove in six runs on June 2 at Philadelphia... Became the third Mets shortstop with six RBI in a game and first since Dick Schofield on July 19, 1992 vs. San Francisco...Hit two home runs (off Brad Penny, 2), his first career multi-home run game, and drove in six on September 16 vs. Miami.

2013 SFASON

 Started the season with Las Vegas (AAA) of the Pacific Coast League before he was recalled by the Mets on August 6...Made his major league debut that night vs. Colorado. Drove in 11 runs in his first 11 games, tied for the highest total through 11 games in franchise history...José Reyes drove in 11 in 2003...Had an RBI in five of his first six games, one of 12 major leaguers since 1916 to do this.

2012 SFASON

- Was named the Sterling Organizational Player of the Year.
- · Named a MiLB.com Organizational All-Star.
- Was selected the MVP of the FSL All-Star Game, going 3-4 with three RBI to help the South All-Stars to a 6-3 win over the North squad on June 17 at Charlotte Sports Park in Port Charlotte, FL.
- Selected to the 2012 All-Star Futures Game, his second (also, 2009)...Played for the World team.

PNIN SFASON

 Was the Sterling Award winner for St. Lucie (A) of the Florida State League, emblematic of the top player on his team.

2009 SEASON

Played in Major League Baseball's Futures
 Game in St. Louis...Played for the World team.

2008 SFASON

· Was the Sterling Award winner at Kingsport (R).

BACKGROUND

- Wilmer Alejandro Flores graduated from Inra High School in Valencia, VZ in 2007.
- Became the second Mets player to make his major league debut on his birthday, joining righthanded pitcher John Pacella, who made his major league debut on September 15, 1977 at Philadelphia...Also was signed by the Mets on his 16th birthday (August 6, 2007).
- His favorite TV show is Friends...Has used the show's theme song "I'll Be There For You" as his at-bat music...One of the ways he improved his English was by watching all 236 episodes.
- Delivered turkeys to Queens families on November 15, 2017.
- Received the Thurman Munson Award on February 7, 2017.
- Appeared on *Jimmy Kimmel Live!* after the Mets won the National League with teammates Jacob deGrom, Matt Harvey and David Wright.
- Enjoys swimming.

CARFFR TRANSACTIONS

- Signed by the New York Mets as a non-drafted free agent on August 6, 2007.
- On the 15-Day Disabled List, May 11-29, 2016, with a mild strain of his left hamstring.
- On the 10-Day Disabled List, April 20-May 3, 2017, with a right knee infection.

CAREER STATISTICS

YEAR	TEAM	AVG	G	AB	R	н	2B	3B	HR	RBI	SH	SF	НВР	вв	so	SB	cs	SLG	ОВР	Е
2008	Kingsport (A)	.310	59	245	36	76	12	4	8	41	1	2	5	12	28	2	1	.490	.352	19
	Savannah (A)	.400	1	5	1	2	0	0	0	0	0	0	0	0	2	0	0	.400	.400	0
	Brooklyn (A)	.267	8	30	3	8	1	0	0	1	1	0	0	1	7	0	0	.300	.290	2
2009	Savannah (A)	.264	125	488	44	129	20	2	3	36	3	6	9	22	72	3	3	.332	.305	13
2010	Savannah (A)	.278	66	277	30	77	18	2	7	44	0	2	5	23	37	2	1	.433	.342	12
	St. Lucie (A)	.300	67	277	32	83	18	1	4	40	0	2	2	9	40	2	4	.415	.324	14
2011	St. Lucie (A)	.269	133	516	52	139	26	2	9	81	2	8	6	27	68	2	2	.380	.309	20
2012	St. Lucie (A)	.289	64	242	31	70	12	0	10	42	1	8	3	18	30	3	2	.463	.336	8
	Binghamton (AA)	.311	66	251	37	78	18	2	8	33	1	2	1	20	30	0	0	.494	.361	4
2013	Las Vegas (AAA)	.321	107	424	69	136	36	4	15	86	3	8	3	25	63	1	3	.531	.357	11
	METS	.211	27	95	8	20	5	0	1	13	0	1	0	5	23	0	0	.295	.248	2
2014	Las Vegas (AAA)	.323	55	220	43	71	11	2	13	57	1	3	1	16	39	0	2	.568	.367	12
	METS	.251	78	259	28	65	13	1	6	29	1	1	1	12	31	1	0	.378	.286	5
2015	METS	.263	137	483	55	127	22	0	16	59	2	2	4	19	63	0	1	.408	.295	14
2016	METS	.267	103	307	38	82	14	0	16	49	0	3	2	23	48	1	1	.469	.319	10
	Binghamton (AA)	235	5	17	1	4	0	0	0	1	0	1	0	1	2	0	0	.235	.263	1
2017	METS	.271	110	336	42	91	17	1	18	52	0	6	3	17	54	1	1	.488	.307	9
	St. Lucie (A)#	.375	2	8	4	3	1	0	1	2	0	0	1	0	2	0	0	.875	.444	0
	Las Vegas (AAA)#	.500	1	4	1	2	0	0	0	1	0	0	0	0	0	0	0	.750	.500	0
Minor	League Totals	.292	759	3004	384	878	173	19	78	465	13	42	36	174	420	15	18	.441	.334	116
Major	League Totals	.260	455	1480	171	385	71	2	57	202	3	13	10	76	219	3	3	.426	.298	40

CAREER PLAYOFF STATISTICS

YEAR	RND	TEAM/OPP	AVG	G	AB	R	Н	2B	3B	HR	RBI	SH	SF	HBP	BB	so	SB	CS	SLG	OBP	Е
2015	NLDS	NYM vs. LAD	.300	4	10	2	3	1	0	0	0	0	0	0	2	4	0	0	.400	.417	1
	NLCS	NYM vs. CHC	.286	4	14	0	4	1	1	0	0	0	0	0	1	2	1	0	.500	.333	0
	WS	NYM vs. KC	.059	5	17	2	1	0	0	0	0	1	0	1	2	3	0	0	.059	.200	0
Postse	ason To	tals	195	13	41	4	8	2	1	0	0	1	0	1	5	9	1	0	293	298	1

CAREER FIELDING

POS	G	PO	Α	E	PCT	TC	DP
1B	56	293	21	1	.997	315	30
2B	88	147	204	4	.989	355	50
3B	133	72	191	16	.943	279	20
SS	162	182	410	19	.969	611	96





± 6-3 | ≥ 220 | ± R ± R | ♥ 32

BIRTHDATE: February 12, 1986
BIRTHPLACE: Toms River, NJ
RESIDES: Toms River, NJ

ALL-STAR: 2014-2015 (NL)

@FlavaFraz21

@flavafraz29

HR DERBY CHAMPION: 2015

TOPPS ROOKIE ALL-STAR: 2012

FRAZIER ON SOCIAL MEDIA

MLB SERVICE TIME: 6 years, 71 days SIGNED BY: Lee Seras (Cincinnati)

HOW OBTAINED: Signed a free agent on

February 7, 2018

CONTRACT STATUS: Signed through 2019

CARFFR HIGHLIGHTS

- Is a two-time National League All-Star (2014 and 2015)
- Since his first full season in the majors (2012), Frazier has hit 154 home runs as a third baseman, second most by a third baseman behind Toronto's Josh Donaldson (164)...Additionally, Frazier is one of three third basemen to hit at least 25 home runs in each of his last four seasons joining Donaldson and Seattle's Kyle Seager.
- Has 101 home runs since 2015, fifth-most among infielders in that time behind Nolan Arenado (120), Manny Machado (105), Donaldson (104) and Brian Dozier (102).



- Since 2012, he has played in 897 games, second most among third basemen in that time behind Seager's 947 games played.
- His 29 defensive runs saved since 2012 are fifth-most among qualified third basemen in that time behind Arenado (104), Machado (81), Adrian Beltre (56) and Donaldson (52).

2017 SFASON

- Batted .213 (101-474) with 19 doubles, 27 home runs, 76 RBI, a career-high 83 walks and a career-best .344 on-base percentage in 147 combined games between the White Sox and Yankees.
- Opened the season with the White Sox before being acquired by the Yankees on July 18 along with righthanded pitchers David Robertson and Tommy Kahnle in exchange for righthanded pitcher Tyler Clippard, lefthanded pitcher Ian Clarkin and outfielders Blake Rutherford and Tito Polo.
- · Scored four runs on August 9 at Toronto, matching his career-high (second time).
- Reached base safely in a season-best 15 consecutive games from September 7-24, posting a .448 onbase percentage with 10 hits and 12 walks.
- Hit safely in a season-high nine straight games from April 23-May 2, hitting .313 (10-32) with two home runs, nine RBI and nine runs scored.

POSTSFASON

Played in each of the Yankees 13 postseason games...Went 8-43 (.186) with two doubles, one home run
and five RRI

2016 SFASON

- Finished sixth in the American League with a career-high 40 home runs.
- · Also set career-highs in RBI (98) and runs scored (89).
- Made 149 starts at third base, third-most in the American League.

2015 SFASON

- Selected to his second straight All-Star Game and made his first career start in the game, which was held at his home ballpark (Cincinnati's Great American Ball Park).
- · Was a finalist for an NL Gold Glove award.
- Won the Home Run Derby, defeating Prince Fielder, Josh Donaldson and Joc Pederson...Became the second player to win the Derby in his home ballpark, joining Ryne Sandberg who won it in 1990 at Wrigley Field.

- Was one of four players in the majors to record at least 40 doubles and 35 home runs.
- Recorded back-to-back multi-homer games on June 16 at Detroit and June 17 vs. Detroit.

2014 SFASON

- · Selected to his first All-Star Game.
- Was the only player in the major leagues with at least 25 home runs, 80 RBI and 20 stolen bases.
- Led all National League third basemen in home runs and steals...Ranked second in RBI among NL third basemen.
- Hit safely in a career-best 14 straight games from April 29-May 15...Batted .321 (17-53) during the streak.

2013 SFASON

- Had a career-best 42 game errorless streak from April 23-June 13.
- Recorded a career-best five game streak of multi-hit games from June 1-5.

POSTSEASON

 Went 1-4 with a double in the Reds' loss at Pittsburgh in the NL Wild Card Game.

2012 SFASON

- Won the Players Choice Award for the NL's Most Outstanding Rookie...Finished third in the BBWAA voting for NL Rookie of the Year.
- His 67 RBI were second-most among NL rookies while his 19 homers were third-most.
- Named the NL Rookie of the Month for August after batting .330 (36-109) with six home runs and 25 RBI.
- Reached base safely in 30 straight games from August 8-September 8.
- Began the season with Louisville (AAA) of the International League...Was recalled on April 17 and spent the rest of the season in the majors.

POSTSFASON

 Appeared in all four games of Cincinnati's NLDS matchup with San Francisco...Went 1-6 with one RBI in the series.

2011 SFASON

- Made his major league deubt as a pinch hitter on May 23 at Philadelphia.
- Appeared in 41 games (27 starts) over two stints with the Reds.

2010 SEASON

 Following the minor league season, he played for Team USA in the COPABE Pan Am Games qualifying tournament in San Juan, PR...Batted .313 with one home run and seven RBI.

2007 SEASON

 Named the top prospect in the Pioneer League following the season...Was also named a Baseball America Rookie All-Star.

RACKGROUND

- Todd Brian Frazier graduated from Toms River (NJ) South High School in 2004 where he played baseball and was also a four-year starter on the basketball team...Set a school record with 27 rebounds in one game.
- Was a member of the Toms River team that won the 1998 Little League World Series Championship...

CAREER BESTS

HITS, GAME 4 hits

4x, last - 5/9/16, Chicago-AL at Texas

HOME RUNS, GAME 2 home runs

8x, last - 6/30/17, Chicago-AL vs. Texas

MULTI-HR GAMES

8 multi-home run games 8 two-home run games

> LEADOFF HR None

INSIDE-THE-PARK HR None

WALK-OFF HOME RUNS

2 walk-off home runs last, 6/17/15, Chicago-AL vs. Detroit (Joakim Soria)

PINCH-HIT HOME RUNS

1 pinch-hit home runs 9/2/11, Cincinnati at St. Louis (Chris Carpenter)

> RBI, GAME 6 RBI

5/9/16, Chicago-AL at Texas

STOLEN BASES, GAME

2 stolen bases 3x, last, 9/25/16, Chicago-AL at

Cleveland

HITTING STREAK

14 games 4/29/14-5/15/14

GRAND SLAMS

3 grand slams last, 5/9/16, Chicago-AL at Texas (off Cesar Ramos)

- Went 4-4 with a home run in the championship game vs. Japan and also recorded the last out as a pitcher.
- Attended Rutgers University...Was the pre and post-season Big East Player of the Year in 2007... His 22 home runs in 2007, tied for fourth-most in the NCAA, set a single-season school record.
- He is still Rutgers all-time leader in career home runs (42) and runs scored (210).
- His brother, Jeff, was selected by the Detroit
 Tigers in the third round of the 2004 First-Year
 Player Draft...He reached the majors in 2010 and
 played nine career major league games with the
 Tigers.
- Todd served as an analyst for MLB Network's postseason coverage following the 2013 and 2015 seasons...Worked for TBS' postseason coverage following the season in 2014.
- In 2013, he designated the Baseball United Foundation's Grand Slam for Sandy fundraising effort as the recipient of a \$10,000 grant from the Major League Baseball Players Trust...The donation was part of a \$20,000 charitable contribution he received for being named the 2012 NL Outstanding Rookie in the Players Choice Awards balloting.
- Won the 2016 Heart and Hustle Award presented by the MLB Players Alumni Association to honor an active player who demonstrates a passion for the game and best embodies the values, spirit and tradition of the game.

 In 2016, he and his brothers Charlie and Jeff and the USABL launched the Frazier Elite World Series for 16U and 18U teams.

CAREER TRANSACTIONS

- Selected by Cincinnati in the supplementalround (34th overall) of the 2007 First-Year Player Draft.
- Acquired by Chicago-AL on December 15, 2015 as part of a three-team trade that sent righthanded pitcher Frankie Montas, infielder Micah Johnson and outfielder Trayce Thompson to Los Angeles-NL and infielders Brandon Dixon and Jose Peraza along with OF Scott Schebler to Cincinnati.
- Acquired by the Yankees on July 18, 2017 along with righthanded pitchers Tommy Kahnle and David Robertson in exchange for righthanded pitcher Tyler Clippard, lefthanded pitcher lan Clarkin and outfielders Blake Rutherford and Tito Polo
- Signed by the New York Mets as a free agent on February 7, 2018 to a two-year contract.



CAREER STATISTICS -

YEAR	TEAM	AVG	G	АВ	R	н	2B	3B	HR	RBI	SH	SF	НВР	вв	so	SB	cs	SLG	ОВР	E
2007	Dayton (A)	.318	6	22	4	7	3	0	2	5	0	0	0	2	4	0	0	.727	.375	1
	Billings (R)	.319	41	160	29	51	6	5	5	25	0	1	7	18	22	3	3	.513	.409	9
2008	Sarasota (A)	.281	100	366	62	103	20	3	12	54	0	3	4	41	84	8	4	.451	.357	10
	Dayton (A)	.321	30	112	25	36	10	0	7	20	0	0	0	15	28	4	2	.598	.402	7
2009	Louisville (AAA)	.302	16	63	9	19	5	0	2	9	0	0	0	6	12	2	0	.476	.362	4
	Carolina (AA)	.290	119	451	59	131	40	2	14	68	0	5	2	42	67	7	8	.481	.350	7
2010	Louisville (AAA)	.258	130	480	71	124	32	4	17	66	1	2	10	45	127	14	4	.448	.333	5
2011	Louisville (AAA)	.260	90	315	47	82	18	1	15	46	0	4	6	34	82	17	4	.467	.340	6
	CINCINNATI (NL)	.232	41	112	17	26	5	0	6	15	0	0	2	7	27	1	0	.438	.289	2
2012	Louisville (AAA)	.231	10	39	4	9	2	0	1	7	0	0	0	2	11	3	0	.359	.268	1
	CINCINNATI (NL)	.273	128	422	55	115	26	6	19	67	0	4	3	36	103	3	2	.498	.331	7
2013	CINCINNATI (NL)	.234	150	531	63	124	29	3	19	73	2	3	14	50	125	6	5	.407	.314	10
2014	CINCINNATI (NL)	.273	157	597	88	163	22	1	29	80	0	4	7	52	139	20	8	.459	.336	14
2015	CINCINNATI (NL)	.255	157	619	82	158	43	1	35	89	1	7	7	44	137	13	8	.498	.309	19
2016	CHICAGO (AL)	.225	158	590	89	133	21	0	40	98	1	7	4	64	163	15	5	.464	.302	12
2017	CHICAGO (AL)	.207	81	280	41	58	15	0	16	44	0	3	4	48	71	4	3	.432	.328	8
	NEW YORK (AL)	.222	66	194	33	43	4	1	11	32	0	2	10	35	54	0	0	.423	.365	6
Minor	League Totals	.280	542	2008	310	562	136	15	75	300	1	15	29	205	437	58	25	.475	.353	50
Major	League Totals	.245	938	3345	468	820	165	12	175	498	4	30	51	336	819	62	31	.459	.321	78

CAREER PLAYOFF STATISTICS

YEAR	RND	TEAM/OPP	AVG	G	AB	R	н	2B	3B	HR	RBI	SH	SF	НВР	вв	so	SB	cs	SLG	ОВР	Е
2012	NLDS	CIN vs SFG	.167	4	6	0	1	0	0	0	1	0	0	0	1	2	0	0	.167	.286	0
2013	NLWC	CIN vs PIT	.250	1	4	0	1	1	0	0	0	0	0	0	0	1	0	0	.500	.250	0
2017	ALWC	NYY vs MIN	.000	1	4	0	0	0	0	0	0	0	0	0	0	1	0	0	.000	.000	0
	ALDS	NYY vs CLE	.235	5	17	3	4	1	0	0	1	0	0	0	2	5	0	1	.294	.316	2
	ALCS	NYY vs HOU	.182	7	22	3	4	1	0	1	4	0	0	0	2	4	0	0	.364	.250	1
Postse	eason To		.189	18	53	6	10	3	0	1	6	0	0	0	5	13	0	1	.302	.259	3
WC To	tals		.125	2	8	0	1	1	0	0	0	0	0	0	0	2	0	0	.250		0
LDS To	otals		.217	9	23	3	5	1	0	0	2	0	0	0	3	7	0	1	.261	.308	2
	otals		.182	7	22	3	4	1	0	1	4	0	0	0	2	4	0	0	.364	.250	1

ALL-STAR GAME

YEAR LEAGUE/SITE	AVG	G	AB	R	Н	2B	3B	HR	RBI	SH	SF	HBP	ВВ	so	SB	cs	SLG	OBP	Е
2014 NL/Minnesota		1	0	0	0	0	0	0	0	0	0	0	1	0	0	0		1.000	0
2009 NL/St Louis	.000	1	3	0	0	0	0	0	0	0	0	0	0	0	0	0	.000	.000	0
All-Star Game Totals	.000	2	3	0	Ω	0	0	0	0	0	0	0	1	0	0	0	.000	.250	0

CAREER FIELDING

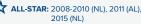
POS	G	PO	Α	E	PCT.	TC	DP
3B	808	499	1400	69	.965	1968	141
1B	94	690	52	9	.988	751	57
OF	14	15	1	0	1.000	16	0
SS	2	2	1	0	1.000	3	0
2B	2	2	1	0	1.000	3	2



CAREER HIGHLIGHTS

- Is a five-time All-Star (2008-2011 and 2015).
- Ranks among the active major league leaders in hits (2,010, 11th), doubles (432, sixth), home runs (311, ninth), RBI (1,176, sixth), and total bases (3,399, seventh).
- Is a two-time Silver Slugger Award winner (2011, 2014).
- Is a four-time Gold Glove winner (2008-2009, 2011, 2014).
- Is one of six active major leaguers with at least 300 home runs and 400 doubles...The other five are Adrián Beltré, Miguel Cabrera, Robinson Canó, Matt Holliday and Albert Pujols.

AVVARL



X SILVER SLUGGER: 2011, 2014

GOLD GLOVE: 2008-2009, 2011, 2014

GONZÁLEZ ON SOCIAL MEDIA



2017 SEASON

- Right elbow soreness and lower back discomfort limited him to 71 games...His last game of the season came September 26 vs. San Diego where he hit a home run in his final at-bat.
- Went on the 10-Day Disabled List for the first time in his career on May 5 with right elbow soreness...
 Was activated on May 18...Was placed on the 10-Day DL on June 12 with lower back discomfort...
 Transferred to the 60-Day DL on July 29...Was activated from the 60-Day DL on August 18.

2016 SEASON

- Reached 90 RBI for the 10th consecutive season dating to 2007, becoming the only major leaguer in that time to accomplish the feat.
- Hit his 400th career double on July 8 vs. the Padres and cracked his 300th career home run on August 7 vs. Boston off Junichi Tazawa.
- Went 3-6 with a career-high tying three home runs (also April 8, 2015 vs. San Diego) and a career-high eight RBI on August 22 at Cincinnati.

POSTSFASON

· Hit two home runs with six RBI in 11 games for the Dodgers between the NLDS and NLCS.

2015 SEASON

- · Selected to the National League All-Star team.
- Finished the year tied for eighth in the NL in home runs (28) and 10th in the NL in RBI (90).
- Named the National League's Player of the Month for April...Became the first player in major league history to hit five home runs in his team's first three games of a season...Research courtesy of Elias.

POSTSEASON

· Hit safely in all five games and had five RBI during the NLDS vs. the Mets.

2014 SFASON

- Led the majors with 116 RBI...Was his fifth consecutive season with at least 100 or more RBI.
- Also ranked among the NL league leaders in doubles (41, third) and extra-base hits (68, tied for third).
- · Won his fourth Rawlings Gold Glove Award.

POSTSEASON

· Hit one homer and drove in three runs in four games for the Dodgers in the NLDS vs. St. Louis.

2013 SFASON

• Finished tied for fifth in the National League with 100 RBI.

POSTSFASON

- Hit safely in eight of the Dodgers' 10 postseason games, batting .316 (12-38) with three home runs, seven RBI, two doubles and seven runs scored.
- In Game Five of the NLCS vs. the Cardinals, he went 3-4 with a pair of solo home runs and three runs scored in the Dodgers' 6-4 win at Dodger Stadium.

2012 SEASON

 Batted .299 (188-629) with a career-high 47 doubles, 18 home runs and 108 RBI in 159 games between the Dodgers and Red Sox.

2011 SEASON

- Tied for the major league lead with a career-best 213 hits...
 Also set career-best marks in runs, batting average, on-base percentage and total bases.
- · Named to his fourth straight All-Star team.

2010 SFASON

- Selected to the NL All-Star team...Finished fourth in the NL MVP voting.
- Led the majors with a .407 (48-118) average with runners in scoring position.
- · Hit a walk-off home run on June 2 vs. the Mets (Raul Valdes).

2009 SFASON

- Established career highs in home runs (40), walks (119) and slugging percentage (.551)...His 40 home runs were fifth-most in the majors while hits 119 walks led the majors.
- Was selected to his second consecutive All-Star Game and won his second consecutive Gold Glove Award.

2008 SFASON

- Selected to his first All-Star team and also won his first Gold Glove Award.
- · Registered 119 RBI, third-most in the National League.

2006 SEASON

Had 173 hits in his first full major league season.

POSTSFASON

• Went 5-14 (.357) with three walks and two runs scored for San Diego in the NLDS vs. St. Louis.

2005 SFASON

Made his first Opening Day roster and played 43 games over three stints with Texas.

2004 SFASON

 Appeared in 16 games over two different stints with the Rangers...Made his major league debut on April 18 at Seattle.

RACKGROUND

- · Adrián Sabin González graduated from Eastlake High School in Chula Vista, CA in 2000.
- His father, David, played amateur baseball in Mexico and was a first baseman on the Mexican National Team.

CAREER BESTS

HITS, GAME 6 hits

8/11/09, San Diego at Milwaukee

HOME RUNS, GAME 3 home runs

2x, last, 8/22/16, Los Angeles-NL at Cincinnati

MULTI-HR GAMES

21 multi-home run games

19 two-home run games 2 three-home run games

LEADOFF HR None

INSIDE-THE-PARK HR None

WALK-OFF HOME RUNS

2 walk-off home runs last, 6/2/10, San Diego vs. New York-NL (Raul Valdes)

PINCH-HIT HOME RUNS

1 pinch-hit home runs 9/16/09, San Diego vs. Arizona

(Esmerling Vasquez) RBI, GAME 8 RBI

8/22/16, Los Angeles-NL at Cincinnati

STOLEN BASES, GAME 1 stolen base

6x, last, 3/23/14, Los Angeles-NL at

HITTING STREAK

18 games 6/20/12-7/7/12

GRAND SLAMS

5 grand slams

last, 7/24/16, Los Angeles-NL at St. Louis (Mike Mayers)

- His older brother, Edgar, made his major league debut with the Padres on May 12, 2008...On May 13, 2008 at Chicago-NL, the duo started in the same infield with Adrián playing first base and Edgar playing third base.
- Played for Team Mexico in the World Baseball Classic in 2006, 2009, 2013 and 2017.
- Was honored by Mexico with its national sports award, the 2014 Premio Nacional del Deporte.
- Helped renovate a Little League baseball field in Tijuana in 2012, which was renamed in his honor...González continues to financially support two baseball fields in Tijuana for youth, Campo Adrián González en la Liga Municipal de Tijuana.
- In December 2014 he made a significant commitment in support of youth baseball in Mexico, creating Liga de Béisbol Telmex Adrián González.

CARFFR TRANSACTIONS

- Selected by Florida in the first round (first overall) of the 2000 First-Year Player Draft.
- Acquired by Texas on July 11, 2003 with outfielder Will Smith and lefthanded pitcher Ryan Snare in exchange for righthanded pitcher Ugeth Urbina.
- Acquired by San Diego on January 4, 2006 with righthanded pitcher Chris Young and outfielder

- Terrmel Sledge in exchange for rigthhanded pitcher Adam Eaton, righthanded pitcher Akinori Otsuka and catcher Billy Killian.
- Acquired by Boston on December 6, 2010 in exchange for outfielder Reymond Fuentes, righthanded pitcher Casey Kelly, infielder Anthony Rizzo and infielder Eric Patterson.
- Acquired by Los Angeles-NL on August 25, 2012 with outfielder Carl Crawford, righthanded pitcher Josh Beckett, infielder Nick Punto and cash in exchange for infielder James Loney, infielder Ivan De Jesus, righthanded pitcher Allen Webster, righthanded pitcher Rubby De La Rosa and outfielder Jerry Sands.
- On the 10-Day Disabled List from May 5-18, 2017 with right elbow soreness.
- On the 10-Day Disabled List, June 12, 2017 with lower back discomfort...Transferred to the 60-Day Disabled List on July 29, 2017...Activated from the DL on August 18.
- Acquired by Atlanta on December 16, 2017 along with infielder Charlie Culberson, lefthanded pitcher Scott Kazmir, righthanded Brandon McCarthy and cash in exchange for outfielder Matt Kemp...Released by Atlanta on December 18, 2017.
- Signed by the New York Mets to a one-year contract on January 18, 2018.

CAREER STATISTICS

YEAR	TEAM	AVG	G	AB	R	Н	2B	3B	HR	RBI	SH	SF	HBP	ВВ	so	SB	CS	SLG	OBP	Е
2000	GCL Marlins (R)	.295	53	193	24	57	10	1	0	30	0	2	2	32	35	0	0	.358	.397	7
2000	Utica (A)	.310	8	29	7	9	3	0	0	3	0	0	0	7	6	0	0	.414	.444	2
2001	Kane County (A)	.312	127	516	86	161	37	1	17	103	0	6	5	57	83	5	5	.486	.382	14
2002	Portland (AA)	.266	138	508	70	135	34	1	17	96	0	3	8	54	112	6	3	.437	.344	16
2003	Albuquerque (AAA)	.216	39	139	17	30	5	1	1	18	0	1	0	14	25	1	0	.288	.286	1
	Carolina (AA)	.307	36	137	15	42	9	1	1	16	0	1	0	14	25	1	1	.409	.368	4
	Frisco (AA)	.283	45	173	16	49	6	2	3	17	0	2	1	11	27	0	0	.393	.326	7
2004	Oklahoma (AAA)	.304	123	457	61	139	28	3	12	88	2	4	6	39	73	1	1	.457	.364	6
	TEXAS (AL)	.238	16	42	7	10	3	0	1	7	0	0	0	2	6	0	0	.381	.273	1
2005	Oklahoma (AAA)	.338	84	328	61	111	17	1	18	65	0	4	4	32	44	0	0	.561	.399	5
	TEXAS (AL)	.227	43	150	17	34	7	1	6	17	0	2	0	10	37	0	0	.407	.272	3
2006	SAN DIEGO (NL)	.304	156	570	83	173	38	1	24	82	1	5	3	52	113	0	1	.500	.362	7
2007	SAN DIEGO (NL)	.282	161	646	101	182	46	3	30	100	0	6	3	65	140	0	0	.502	.347	10
2008	SAN DIEGO (NL)	.279	*162	616	103	172	32	1	36	119	0	3	7	74	142	0	0	.510	.361	6
2009	SAN DIEGO (NL)	.277	160	552	90	153	27	2	40	99	1	4	5	*119	109	1	1	.551	.407	7
2010	SAN DIEGO (NL)	.298	160	591	87	176	33	0	31	101	2	4	2	93	114	0	0	.511	.393	8
2011	BOSTON (AL)	.338	159	630	108	*213	45	3	27	117	0	5	6	74	119	1	0	.548	.410	4
2012	BOSTON (AL)	.300	123	484	63	145	37	0	15	86	0	7	5	31	81	0	0	.469	.343	4
	LOS ANGELES (NL)	.297	36	145	12	43	10	1	3	22	0	1	0	11	29	2	0	.441	.344	1
2013	LOS ANGELES (NL)	.293	157	583	69	171	32	0	22	100	0	10	1	47	98	1	0	.461	.342	11
2014	LOS ANGELES (NL)	.276	159	591	83	163	41	0	27	*116	0	11	2	56	112	1	1	.482	.335	6
2015	LOS ANGELES (NL)	.275	156	571	76	157	33	0	28	90	0	3	6	62	107	0	1	.480	.350	6
2016	LOS ANGELES (NL)	.285	156	568	69	162	31	0	18	90	0	6	4	55	117	0	2	.435	.349	2
2017	LOS ANGELES (NL)	.242	71	231	14	56	17	0	3	30	0	4	0	16	43	0	1	.355	.287	2
	Okla. City (AAA)#	.308	5	13	1	4	0	0	1	6	0	4	0	0	3	0	0	.538	.235	0
	Rancho Cucamonga (A)#	.208	6	24	4	5	2	0	0	2	0	0	0	3	2	0	0	.292	.296	0
Minor	League Totals	.295	664	2517	362	742	151	11	70	444	2	27	26	263	435	14	10	.447	.364	62
Major	League Totals	.288	1875	6970	982	2010	432	12	311	1176	4	71	44	767	1367	6	7	.488	.359	76

^{*} led league | # rehabilitation assignment

CAREER PLAYOFF STATISTICS

YEAR	RND	TEAM/OPP	AVG	G	AB	R	Н	2B	3B	HR	RBI	SH	SF	HBP	ВВ	so	SB	cs	SLG	OBP	Е
2006	NLDS	SD vs. STL	.357	4	14	2	5	0	0	0	0	0	0	0	3	3	0	0	.357	.471	0
2013	NLDS	LAD vs. ATL	.333	4	18	1	6	0	0	1	4	0	0	0	0	4	0	0	.500	.333	2
	NLCS	LAD vs. STL	.300	6	20	6	6	2	0	2	3	0	0	0	3	3	0	0	.700	.391	0
2014	NLDS	LAD vs. STL	.188	4	16	1	3	0	0	1	3	0	0	0	1	2	0	0	.375	.235	0
2015	NLDS	LAD vs. NYM	.316	5	19	4	6	1	0	1	5	0	0	0	2	9	0	0	.526	.381	0
2016	NLDS	LAD vs. WAS	.200	5	20	1	4	0	0	1	2	0	0	0	1	4	0	0	.350	.238	0
	NLCS	LAD vs. CHC	.190	6	21	2	4	0	0	1	4	0	0	0	2	4	1	0	.333	.261	0
Postse	eason To	tals	.266	34	128	17	34	3	0	7	21	0	0	0	12	29	1	0	.453	.329	2
LDS T	otals		.276	22	87	9	24	1	0	4	14	0	0	0	7	22	0	0	.425	.330	2
LCS To	otals		.244	12	41	8	10	2	0	3	7	0	0	0	5	7	1	0	.512	.326	0

ALL-STAR GAME

YEAR	LEAGUE/SITE	AVG	G	AB	R	Н	2B	3B	HR	RBI	SH	SF	HBP	ВВ	so	SB	cs	SLG	OBP	E
2008	NL/New York-AL	.333	1	3	0	1	0	0	0	1	0	1	0	0	1	0	0	.333	.250	0
2009	NL/St Louis		1	0	0	0	0	0	0	0	0	0	0	1	0	0	0		1.000	0
2010	NL/Anaheim	.000	1	2	0	0	0	0	0	0	0	0	0	0	0	0	0	.000	.000	0
2011	AL/Arizona	.500	1	2	1	1	0	0	1	1	0	0	0	0	0	0	0	2.000	.500	0
2015	NL/Cincinnati	.000	1	1	0	0	0	0	0	0	0	0	0	0	1	0	0	.000	.000	0
All-Sta	ar Game Totals	.250	5	8	1	2	0	0	1	2	0	1	0	1	2	0	0	.625	.300	0

WORLD BASEBALL CLASSIC

YEAR CLU	JB A	AVG	G	AB	R	н	2B	3B	HR	RBI	SH	SF	НВР	вв	so	SB	cs	SLG	ОВР	Е
2006 Me	cico .	.188	5	16	1	3	1	0	0	2	0	0	0	1	5	0	0	.250	.235	0
2009 Me	kico	273	6	22	6	6	2	0	2	7	0	0	0	5	5	0	0	.636	.407	0
2013 Me	kico .	429	3	7	2	3	0	0	1	3	0	0	1	6	1	0	0	.857	.714	0
2017 Me	kico .	083	3	12	1	1	0	0	0	1	1	0	0	1	2	0	0	.083	.143	0
WBC Total		228	17	57	10	13	3	0	3	13	1	0	1	13	13	0	0	439	.380	0

CAREER FIELDING

POS	G	РО	Α	E	PCT.	TC	DP	
1B	1788	14629	1357	75	.995	16061	1350	
OF	21	21	1	3	.880	25	1	

LAST TIME THE METS SCORED

RUNS

- 23 August 17, 1987 at Chicago-NL
- 20 August 7, 1971 at Atlanta
- 19 June 12, 1990 at Chicago-NL
- 18 September 5, 2010 at Chicago-NL
- 17 September 25, 2016 vs. Philadelphia
- 16 May 3, 2017 at Atlanta
- 15 July 25, 2015 vs. Los Angeles-NL
- 14 July 14, 2017 vs. Colorado
- 13 April 29, 2016 vs. San Francisco

HITS

- 28 July 4, 1985 at Atlanta
- 23 April 29, 2000 at Colorado
- 22 July 3, 2016 vs. Chicago-NL
- 21 August 21, 2015 at Colorado
- 20 June 23, 2017 at San Francisco
- July 14, 2017 vs. Colorado 19
- 18 September 5, 2014 at Cincinnati
- 17 June 6, 2017 at Texas
- 16 April 13, 2017 at Miami



± 6-4 | ≥ 200 | ± R ± R | 5 24

BIRTHDATE: July 18, 1993
BIRTHPLACE: Santa Monica, CA
RESIDES: Los Angeles, CA
MLB SERVICE TIME: 1 Year, 42 Days
SIGNED BY: Chris Becerra

HOW OBTAINED: Mets 13th-round pick in the 2011 First-Year Player Draft CONTRACT STATUS: Arbitration Eligible after 2019. Eligible Free Agent after 2022

2017 SEASON

- Made his first Opening Day roster and went 8-7 with a 5.19
 ERA (69 earned runs/119.2 innings) in 25 games, 22 starts, for the Mets...His eight wins were second-most on the team behind Jacob deGrom's 15 victories...The Mets were 11-11 in his 22 starts.
- On the 10-Day DL from June 28-August 15, with a strained left hamstring.
- Over his final eight starts (August 16 to the end of the season), went 3-2 with a 3.50 ERA (17 earned runs/43.2 innings) including his first-career complete game, a rain-shortened 6.0-inning contest vs. Philadelphia on September 6.
- Posted a 2.25 ERA (one earned run/4.0 innings) in three relief outings.
- Won three straight starts while posting a 1.42 ERA from May 29-June 10...Only three other rookies in team history won three straight decisions with an ERA under 1.50...Jae Seo (2003), Jacob deGrom (2014) and Steven Matz (2016) are the others.
- Had a 49.3% groundball rate in 2017, which led all Mets starters (min. 10 games started)...In his two seasons in the majors, Gsellman owns a 50.4% groundball rate.
- Went 0-3 with a 7.07 ERA (22 earned runs/28.0 innings) in six starts from June 15-August 26...The Mets were 0-6 in those six starts.

2016 SEASON

- Underwent left shoulder labrum repair surgery on October 12 at the Hospital for Special Surgery.
- Recalled from Las Vegas (AAA) on August 22 and went 3-2 with a 2.63 ERA (12 earned runs/41.0 innings) as a starter and 1-0 with a 0.00 ERA in one relief appearance (3.2 innings).

 Tossed 3.2 scoreless innings in relief in his major league debut on August 23 at St. Louis and earned a victory after entering in the first inning...The only other pitcher in the modern era (since 1900) to earn a win in his major league debut as a relief pitcher who entered the game in the first inning was the Giants' John Montefusco on September 3, 1974...Research courtesy of Elias.

2015 SFASON

- · Was named the Sterling Organizational Pitcher of the Year.
- Led the organization in wins and was third in ERA among qualified pitchers.
- Named to the Florida State League's mid-season All Star team.

2014 SEASON

Finished third in the South Atlantic League in ERA and first in complete games.

GSELLMAN ON SOCIAL MEDIA



CAREER BESTS

WIN STREAK 3 games

5/29/17-6/10/17

3 games 6/15/17-8/26/17

STRIKEOUTS, GAME

8 strikeouts 9/25/16 vs. Philadelphia

LONGEST OUTING, STARTER

7.0 innings 4x, last, 9/17/17 at Atlanta

LONGEST OUTING, RELIEVER

3.2 innings 8/23/16 at St. Louis

MOST WALKS, GAME

5 walks

9/12/17 at Chicago-NL

SCORELESS STREAK 10.2 innings

10.2 innings 9/14/16-9/20/16

LAST COMPLETE GAME

9/6/17 vs. Philadelphia (6.0 innings, Won, 6-3)

2013 SEASON

- Was named to the New York-Penn League All Star Team.
- Won the Sterling Award for being named the MVP of his Cyclones club.

RACKGROUND

- Robert John Gsellman graduated from Westchester (CA) High School...Played basketball and baseball.
- Won the California state title in basketball in 2010 as a junior...The team was ranked third nationally and played several games on ESPNU...Also won the state title as a senior.

- Tossed a shutout at Dodger Stadium to win the LA High School championship in 2009.
- His father, Bob, played professionally in the Phillies minor league system...He was a catcher from 1984-1987.

CAREER TRANSACTIONS

- Selected by the New York Mets in the 13thround of the 2011 First-Year Player Draft.
- On the 10-Day DL, June 28-August 14, 2017, with a strained left hamstring.

 v	P P N	 INI	151	TCS

											_							
YEAR	TEAM	W-L	ERA	G	GS	CG	SHO	sv	IP	Н	R	ER	HR	НВ	BB	so	WP	BK
2011	GCL Mets (R)	0-0	4.15	7	1	0	0	1	13.0	15	6	6	1	1	2	8	1	0
2012	Kingsport (R)	1-3	3.92	11	5	0	0	0	43.2	42	27	19	3	5	18	33	2	0
2013	St. Lucie (A)	1-0	3.00	2	2	0	0	0	9.0	5	3	3	1	0	5	5	0	0
	Savannah (A)	2-3	3.72	5	5	0	0	0	29.0	35	17	12	2	1	6	14	0	0
	Brooklyn (A)	3-3	2.06	12	12	0	0	0	70.0	59	23	16	2	6	12	64	3	0
2014	Savannah (A)	10-6	2.55	20	20	4	1	0	116.1	122	42	33	2	9	34	92	6	0
2015	St. Lucie (A)	6-0	1.76	8	8	0	0	0	51.0	37	10	10	1	3	11	37	2	1
	Binghamton (AA)	7-7	3.51	16	16	0	0	0	92.1	89	47	36	4	1	26	49	6	0
2016	Binghamton (AA)	3-4	2.71	11	11	0	0	0	66.1	57	23	20	2	6	15	48	3	0
	Las Vegas (AAA)	1-5	5.73	9	9	0	0	0	48.2	56	35	31	8	0	16	40	1	0
	METS	4-2	2.42	8	7	0	0	0	44.2	42	12	12	1	1	15	42	1	0
2017	METS	8-7	5.19	25	22	1	0	0	119.2	138	85	69	17	8	42	82	4	0
	Las Vegas (AAA)	0-0	7.50	1	1	0	0	0	6.0	10	7	5	1	0	3	3	0	0
	Binghamton (AA)#	1-0	2.92	4	4	0	0	0	12.1	15	7	4	0	0	5	9	1	0
Minor	League Totals	35-31	3.15	106	94	4	1	1	557.2	542	247	195	27	32	153	402	25	1
Major	League Totals	12-9	4.44	33	29	1	0	0	164.1	180	97	81	18	9	57	124	5	0

rehabilitation assignment

CAREER PLAYOFF STATISTICS

YEAR	RND	TEAM/OPP	W-L	ERA	G	GS	CG	SHO	sv	IP	Н	R	ER	HR	НВ	BB	so	WP	BK
2016	NIWC	NYM vs. SF						Did	Not F	Pitch									

MAJOR LEAGUE HITTING TOTALS

YEAR	TEAM	AVG.	G	AB	R	Н	2B	3B	HR	RBI	SH	SF	HBP	ВВ	SO	SB	CS	SLG	OBP	Е
2017	METS	.147	27	34	2	5	0	0	0	4	3	1	0	6	14	0	0	.147	.268	4
	Totals	.122	36	49	2	6	0	0	0	4	5	1	0	6	23	0	0	.122	.214	4

Last Home Run - None

Most Hits, Game — 1, 6x, last - September 6, 2017 vs. Philadelphia Most RBI, Game — 2, May 29, 2017 vs. Milwaukee

CARFFR FIFI DING

POS	G	PO	Α	Е	PCT	TC	DP
Р	33	10	27	4	.902	41	3



± 5-10 | ≥ 195 | ± L ± R | ₩ 23

BIRTHDATE: September 27, 1994
BIRTHPLACE: Caracas, VZ
RESIDES: Davie, FL

MLB SERVICE TIME: 0 Years, 0 Days SIGNED BY: Mike Silvestri

HOW OBTAINED: Mets 10th-round of the

2013 First-Year Player Draft
CONTRACT STATUS: Signed through 2018

2017 SEASON

- Was named an Eastern League Mid-Season and Post-Season All-Star.
- Won the Mets Sterling Award, symbolic of the Most Valuable Player at Binghamton (AA).
- Finished fourth in the EL in hits (136), second in walks (72) and led the Rumble Ponies with a .376 OBP.
- Was the toughest player in the Eastern League to strikeout, once every 10.15 plate appearances.
- Hit over .300 in three separate months...Hit .342 (26-76) in 20 April games, .320 (32-100) in 26 contests in June and .301 (31-103) in 30 games in August.
- Compiled a .291 (104-357) batting average vs. righthanded pitching.
- Hit .311 (41-132) with men in scoring position.
- Divided his time on the field between second base and shortstop...Also saw limited action at third base.
- Went 5-5 at Portland on April 12...Hit his Ione home run at Harrisburg on August 5.
- Named to the Arizona Fall League Rising Stars team after he hit .289 (13-45) with three doubles and three RBI in 11 games for Scottsdale.

2016 SFASON

- Appeared in 72 games at shortstop and 52 games at second base while playing the entire season with St. Lucie (A) of the Florida State League.
- Played for Spain during the 2016 World Baseball Qualifier at Rod Carew Stadium in Panama City, Panama...Went 1-7 with one RBI and two walks in two games.

GUILLORME ON SOCIAL MEDIA



2015 SFASON

- Named the South Atlantic League's Most Valuable Player and a South Atlantic League post-season All-Star.
- Was Mets Sterling Award winner at Savannah, emblematic of the top player on his Savannah team
- Finished the season among the league leaders in the SAL...Was second in batting average (.318) and hits (142)...Had the fourth-best on-base percentage (.391).

RACKGROUND

- Luis Miguel Guillorme graduated from Coral Springs Charter HS (FL) where he played four years of baseball.
- Last spring training, he caught a bat in midair in the dugout after it slipped out of Adeiny Hechavarria's hand...The video went viral and ended up as a SportsCenter Top Play.
- Participated in a youth baseball Futures clinic at Hinton Park with fellow Sterling Award winners in September, 2015.

CARFFR TRANSACTIONS

 Selected by the New York Mets in the 10thround of the 2013 First-Year Player Draft.

CAREER STATISTICS

YEAR	TEAM	AVG	G	AB	R	н	2B	3B	HR	RBI	SH	SF	НВР	вв	so	SB	cs	SLG	ОВР	Е
2013	GCL Mets (R)	.258	41	159	22	41	4	0	0	11	4	0	2	17	17	6	4	.283	.337	8
2014	Kingsport (R)	.282	57	238	38	67	10	0	0	17	6	0	3	17	28	6	4	.324	.337	15
	Savannah (A)	.333	3	9	2	3	0	0	0	0	1	0	0	1	0	0	0	.333	.400	1
2015	Savannah (A)	.318	122	446	67	142	16	0	0	55	16	4	2	54	70	18	8	.354	.391	15
2016	St. Lucie (A)	.263	123	441	47	116	16	2	1	46	13	3	4	43	63	4	2	.315	.332	18
2017	Binghamton (AA)	.283	128	481	70	136	20	0	1	43	2	2	1	72	55	4	3	.331	.376	12
Minor	League Totals	.285	474	1774	246	505	66	2	2	172	42	9	12	204	233	38	21	.328	.361	69



± 6-4 | ≥ 217 | □ R = R | □ 29

BIRTHDATE: March 27, 1989
BIRTHPLACE: New London, CT

RESIDES: Mystic, CT

MLB SERVICE TIME: 5 Years, 72 Days

SIGNED BY: Marlin McPhail

HOW OBTAINED: Mets first-round (seventh overall) pick in the 2010 First-Year Player Draft

CONTRACT STATUS: Eligible Free Agent

after 2018

CAREER HIGHLIGHTS

- Named the 2015 Sporting News Comeback Player of the Year and 2015 Player's Choice NL Comeback Player of the Year.
- Named the starting pitcher for the National League 2013 All-Star Game, played at Citi Field.
- Was the National League Pitcher of the Month (April, 2013) and the NL Player of the Week (April 8-April 14, 2013).
- His 589 strikeouts through his first 100 career games as a Met are third-most in Mets history for a pitcher through his first 100 career games...Trails Dwight Gooden (749) and Jacob deGrom (675).

AWARDS

ALL-STAR: 2013 (NL)

COMEBACK PLAYER OF THE YEAR: 2015 (NL)

HARVEY ON SOCIAL MEDIA

@MattHarvey33

2017 SEASON

- Was placed on the Disabled List on June 16 with a stress injury to the scapula bone in his right shoulder...Before returning to the rotation on September 2, made four rehabilitation starts between Brooklyn (A) and Binghamton (AA) from August 12-26.
- Made his 100th career start on September 29 at Philadelphia and appeared in his 100th career game on September 23 vs. Washington.
- Batters had a .196 (19-97) average against him with runners in scoring position...From May 12-May 28, he held opposing batters hitless in 22 at-bats in those situations...With the bases were loaded, hitters were 1-15 (.067)...In his career, he has allowed five hits when the bases were loaded (5-38, .132).
- Worked out of the bullpen for the first time in his major league career on September 23 after Noah Syndergaard started the game and worked 1.0 inning...Pitched 4.0 innings and had a no-decision.
- Finished the year with a 6.70 ERA, the highest ERA in team history for a single season (min. 90.0 innings pitched)...Allowed a career-high 21 homers...Issued a career-high 47 walks.
- In 61 career starts when the Mets score three runs or more, he is 33-13.

2016 SEASON

- Placed on the 15-Day DL on July 6, retroactive to July 5, with right shoulder discomfort...Was later diagnosed with Thoracic Outlet Syndrome...Had surgery on July 18 to correct the Thoracic Outlet Syndrome injury...The surgery was performed by Dr. Robert Thompson in St. Louis...Transferred to the 60-Day DL on July 30.
- Made his first career Opening Day start on April 3 at Kansas City...Took the loss...Allowed four runs in 5.2 innings.
- Recorded the 11th double-digit strikeout game of his career on May 8 at San Diego when he struck out 10

2015 SFASON

- Named the Sporting News Comeback Player of the Year and Player's Choice NL Comeback Player of the Year.
- His 2.71 ERA, 1.02 WHIP, 1.76 walks per 9.0 innings and 5.08 strikeout-to-walk ratio all ranked eighth in the majors among qualified starters.
- Made his first major league start since undergoing Tommy John surgery on April 9 at Washington...
 Earned the win in the Mets' 6-3 victory, pitching 6.0 shutout innings, allowing four hits, striking out nine and walking one.

 Recorded two RBI in three straight games from July 11-25, becoming the first pitcher in team history to do so.

POSTSFASON

- Was the third pitcher in franchise history to earn a victory in each of his first two postseason starts, joining Tom Glavine in 2006 and Jacob deGrom (3-0 in 2015).
- Had 27 strikeouts, the fourth-most for a Mets pitcher in a single postseason.
- Earned the win in Game 1 of the NLCS, a 4-2 Mets victory over the Cubs on October 17 at Citi Field...Retired the first 12 batters he faced.
- Was 2-0 with a 3.04 ERA (nine earned runs/26.2 innings) in the postseason...Had two no-decisions in the World Series despite the club holding two ninth-inning leads.

2014 SEASON

 Missed the season while recovering from Tommy John surgery.

2013 SFASON

- Underwent Tommy John surgery on October 22, 2013 to repair a partial tear of the ulnar collateral ligament in the right elbow...Dr. James Andrews performed the procedure in Gulf Breeze, FL.
- Became the fifth pitcher to start an All-Star Game less than a year after his major league debut...Became the fourth pitcher in club history to make the All-Star team in his first full season in the majors...Joined Tom Seaver (1967), Jerry Koosman (1968) and Dwight Gooden (1984)...Became the third Mets pitcher to start an All-Star Game...Gooden started the 1988 All-Star Game at Cincinnati and the 1986 Game at Houston... Seaver started the 1970 All-Star Game in Cincinnati...Was the first pitcher to start an All-Star Game in his home park since Houston's Roger Clemens in 2004.
- Tossed 2.0 scoreless innings and struck out three during the All-Star Game...The three strikeouts were the most by a Mets pitcher in an All-Star Game since Sid Fernandez also had three strikeouts in the 1986 All-Star Game.
- Voted National League Pitcher of the Month for the month of April
- Finished third in the majors with a 2.27 ERA (45 earned runs/178.1 innings), 6.16 strikeouts per walks ratio, .282 opponent slugging percentage and .530 OPS...Ranked second in the majors with a 0.93 WHIP, .248 opponent on-base percentage and 8.58 baserunners per nine innings.
- Retired the first 20 batters he faced against Chicago (AL) at Citi Field on May 7...The 6.2 perfect innings are tied for the third-longest streak in team history...In the game, he became the third Mets pitcher to allow only one baserunner in 9.0 innings of work...Tom Seaver (July 9, 1969 vs. the Cubs) and Jonathon Niese (June 10, 2010 vs. the Padres) are the other two...Became the first player in the modern era (since 1900) to pitch 9.0 innings with 12 or more strikeouts, allowing no walks and only one hit to receive a no-decision.
- Took a no-hitter into the seventh inning three times: April 13 at Minnesota, May 7 vs. Chicago (AL) and June 18 at Atlanta.
- Was unbeaten after his first 13 starts, becoming the first Mets pitcher to remain undefeated after his first 12 starts of a season.
- · Collected the first complete game and shutout of his career on August 7 against Colorado.
- Struck out a career-high 13 on June 18 at Atlanta in the first game of a doubleheader.

CAREER BESTS

WIN STREAK

5 games

3x, last 7/25/15-9/26/15

LOSS STREAK

4 games

10/3/15-4/16/16

STRIKEOUTS, GAME

13 strikeouts

6/18/13 at Atlanta (Game 1)

DOUBLE-DIGIT STRIKEOUT GAMES

11, double-digit strikeout games last, 5/8/16 at San Diego (10)

LONGEST OUTING, STARTER 9.0 innings

2x. last. 8/7/13 vs. Colorado

LONGEST OUTING, RELIEVER

4.0 innings

9/23/17 vs. Washington

MOST WALKS, GAME

5 walks

4x, last 5/12/17 at Milwaukee

SCORELESS STREAK

16.0 innings

3x, last 8/5/15-8/16/15

LAST COMPLETE GAME

8/7/13 vs. Colorado (Won 5-0)

LAST COMPLETE-GAME SHUTOUT

8/7/13 vs. Colorado (Won 5-0)

FEWEST HITS, COMPLETE GAME

4 hits

8/7/13 vs. Colorado (Won, 5-0)

FEWEST WALKS, COMPLETE GAME

0 walks

8/7/13 vs. Colorado (Won, 5-0)

2012 SEASON


- Finished the season with a 2.73 ERA, the fourthbest ERA in franchise history for a Mets rookie who made at least 10 starts.
- Struck out 11 and recorded two hits in his major league debut on July 26 at Arizona...Became the first player in modern history (1900 to date) to strike out 10 or more batters and collect at least two hits in his major league debut.
- His 11 strikeouts were the most in franchise history for a pitcher that was making his major league debut.
- Doubled in his first major league plate appearance off Wade Miley and singled in the fourth inning in his second trip to the plate.
- Named MiLB.com Top Star honors at the 2012
 Triple-A All-Star Game on July 11 at Buffalo
 (AAA)...Threw 2.0 hitless innings, striking out two.

2011 SEASON

- In his first professional season, finished with a combined 13-5 record and a 3.32 ERA (50 earned runs/135.2 innings) in 26 starts with St Lucie (A) of the Florida State League and Binghamton (AA) of the Eastern League.
- Selected to the Florida State League midseason All-Star team.
- Was the Sterling Award recipient at St. Lucie, emblematic of the team MVP.
- Worked 0.1 innings and picked up a save in the Futures All-Star Game on July 10 at Chase Field in Arizona.

RACKGROUND

- Matthew Edward (Matt) Harvey graduated from Fitch Senior High School in Groton, CT.
- Earned prep All-America honors while playing for his father at Fitch.
- Went 6-1 with a 0.64 ERA with 112 strikeouts in 54.2 innings during his senior year at Fitch and was named the Connecticut Player of the Year by The Hartford Courant and Gatorade.
- At the University of North Carolina, he was a
 first team Atlantic Coast Conference selection,
 a two-time ACC Pitcher of the Week and
 two-time National Pitcher of the Week...Left
 school ranking ninth all-time in UNC history in
 strikeouts (263) and 10th in victories (22)...Was
 22-7 with a 3.73 ERA in 54 games (43 starts)
 during his three years with the Tar Heels...In
 238.2 innings, he allowed 220 hits, 142 runs, 99
 earned, with 124 walks and 263 strikeouts.
- Was the 2007 third-round selection (118th overall) by the Los Angeles Angels of Anaheim but elected to attend the University of North Carolina.
- Honored at the Lou Gehrig Sports Award Benefit dinner on November 3, 2016
- Participated in the Kids Holiday Shopping Spree on December 14, 2016 at Target in College Point, Queens...Helped children pick out holiday gifts for them and their families.
- Received the 2013 Ben Mondor New England Player of the Year at the Boston Baseball Writers Dinner.
- Appeared on Jimmy Kimmel Live! after the Mets won the National League with his teammates Jacob deGrom, Wilmer Flores and David Wright.



- Attended the press conference on October 10, 2017 in Syracuse, NY announcing the Mets purchase of a Triple-A affiliate.
- · Enjoys cooking and walking in the city.

CAREER TRANSACTIONS

- Selected by the New York Mets in the first-round (seventh overall) in the 2010 First-Year Player Draft.
- On the 15-Day Disabled List, August 27-2013end of the season, due to a partial tear in his ulnar collateral ligament in his right elbow.

- On the 60-Day Disabled List, March 31, 2014, recovering from Tommy John surgery.
- On the 15-Day Disabled List, July 6 through the end the 2016 season...Transferred to the 60-Day DL on July 30.
- On the 10-Day Disabled List, June 16-September 1, 2017 with a stress injury to the scapula bone in his right shoulder.

CAREER STATISTICS

YEAR	TEAM	W-L	ERA	G	GS	CG	SHO	sv	IP	Н	R	ER	HR	НВ	BB	so	WP	BK
2011	St. Lucie (A)	8-2	2.37	14	14	0	0	0	76.0	67	24	20	5	2	24	92	1	0
	Binghamton (AA)	5-3	4.53	12	12	0	0	0	59.2	58	32	30	4	3	23	64	5	0
2012	Buffalo (AAA)	7-5	3.68	20	20	0	0	0	110.0	97	46	45	9	6	48	112	9	0
	METS	3-5	2.73	10	10	0	0	0	59.1	42	19	18	5	3	26	70	3	0
2013	METS	9-5	2.27	26	26	1	1	0	178.1	135	46	45	7	4	31	191	2	0
2014						Injur	ed - D	id Not I	Pitch									
2015	METS	13-8	2.71	29	29	0	0	0	189.1	156	62	57	18	5	37	188	4	0
2016	METS	4-10	4.86	17	17	0	0	0	92.2	111	55	50	8	1	25	76	4	0
2017	METS	5-7	6.70	19	18	0	0	0	92.2	110	70	69	21	6	47	67	6	1
	Brooklyn (A)#	0-0	2.25	2	2	0	0	0	4.0	2	1	1	0	0	1	3	1	0
	Binghamton (AA)# 0-0			2	2	0	0	0	7.2	9	7	5	1	1	2	5	0	0
Minor	Minor League Totals 20-10 3.53				50	0	0	0	257.1	233	110	101	19	12	98	276	16	0
Major	League Totals	34-35	3.51	101	100	1	1	0	612.1	554	252	239	59	19	166	592	19	1

rehabilitation assignment

CAREER PLAYOFF STATISTICS

YEAR	RND	TEAM/OPP	W-L	ERA	G	GS	CG	SHO	sv	IP	н	R	ER	HR	НВ	ВВ	so	WP	BK
2015	NLDS	NYM vs. LAD	1-0	3.60	1	1	0	0	0	5.0	7	3	2	0	0	2	7	0	0
	NLCS	NYM vs. CHC	1-0	2.35	1	1	0	0	0	7.2	4	2	2	1	1	2	9	0	0
	WS	NYM vs. KC	0-0	3.21	2	2	0	0	0	14.0	10	5	5	1	0	4	11	0	0
Posts	eason To	tals	2-0	3.04	4	4	0	0	0	26.2	21	10	9	2	1	8	27	0	0

ALL-STAR GAME

YEAR CLUB/SITE	W-L	ERA	G	GS	CG	SHO	sv	IP	Н	R	ER	HR	НВ	BB	so	WP	BK
2013 NL/NEW YORK (NL)	0-0	0.00	1	1	0	0	0	2.0	1	0	0	0	0	0	3	0	0

MAJOR LEAGUE HITTING TOTALS

YEAR TEAM	AVG.	G	AB	R	н	2B	3B	HR	RBI	SH	SF	HBP	BB	so	SB	CS	SLG	OBP	E
2017 METS	.059	19	34	2	2	0	0	0	1	1	0	0	1	13	0	0	.059	.086	-
TOTALS	.117	101	197	7	23	7	0	1	13	13	0	0	2	86	0	0	.168	.126	

Last Home Run — 7/11/15 vs. Arizona (Patrick Corbin)

Most Hits, Game — 2 hits, four times, last, 5/8/16 at San Diego

Most RBI, Game — 2 RBI, four times, 7/25/15 vs. Los Angeles-NL

CAREER FIELDING

POS	G	PO	Α	Е	PCT	TC	DP
Р	101	26	80	4	.964	110	5



BT

BIRTHDATE: December 31, 1991

BIRTHPLACE: Cary, IL **RESIDES: Carv. IL**

MLB SERVICE TIME: 0 Years, 0 Days

SIGNED BY: Tyler Holmes

HOW OBTAINED: Mets ninth-round pick in the

2015 First-Year Player Draft

CONTRACT STATUS: Signed through 2018

2017 SFASON

- · Was named a MiLB organizational All-Star.
- Hit .337 (31-92) in 27 May games for Binghamton (AA) of the Eastern League.
- Batted .301 (104-345) vs. righthanded pitchers.
- · Compiled a .289 (22-76) average with runners in scoring position and two outs.
- Had 25 games with two hits and nine games with three hits.
- Played mostly leftfield and rightfield for the Rumble Ponies.
- · Batted .351 (27-77) in 20 games for Scottsdale of the Arizona Fall League.

2016 SFASON

• Began the year with Columbia (A) of the South Atlantic League and was moved to St. Lucie (A) of the Florida State League on July 13.

2015 SFASON

- Named to the Appalachian League All Star team.
- Led the AL in batting average (.355), hits (91), and total bases (131).
- Won the Sterling Award, emblematic of the Most Valuable Plaver.
- Ranked second in the AL in stolen bases (20) and tied for third in runs scored (47) and games played (64).

KAC7MARSKI ON SOCIAL MEDIA



@KevinKaz4

RACKGROUND

- · Kevin Kaczmarski graduated from Prairie View (IL) High School...Played baseball and basketball...Helped Prairie View win the Illinois state title as a sophomore.
- Played baseball at the University of Evansville (IL)...Was a 2015 Dick Howser Trophy Semifinalist, USA Baseball Golden Spikes Award Semifinalist, Senior CLASS Award First Team All-American, Louisville Slugger First Team All-American, NCBWA First Team All-American... Perfect Game First Team All-American, ABCA / Rawlings Second Team All-American, Baseball America Second Team All-American.
- · Led the nation in batting average (.465), and triples (nine), while ending the year with the second best on-base percentage (.543) and slugging percentage (.746) in 2015.
- · His father, Randy, played in the San Diego Padres organization...Was an infielder and reached as high as Double-A.

CAREER TRANSACTIONS

· Selected by the New York Mets in the ninthround of the 2015 First-Year Player Draft.

CARFFR STATISTICS

YEAR	TEAM	AVG	G	AB	R	Н	2B	3B	HR	RBI	SH	SF	HBP	вв	so	SB	CS	SLG	OBP	Е
2015	Kingsport (R)	.355	64	256	47	91	18	5	4	34	0	1	3	24	33	20	9	.512	.415	0
2016	Columbia (A)	.268	69	261	41	70	19	7	2	28	4	3	4	29	50	6	6	.418	.347	2
	St. Lucie (A)	.301	42	153	28	46	210	3	0	18	0	1	0	21	26	8	0	.405	.383	0
2017	Binghamton (AA)	.274	128	452	66	124	18	5	5	52	4	4	10	61	84	15	8	.369	.370	4
Minor	League Totals	.295	303	1122	182	331	65	20	11	132	8	9	17	135	193	49	23	.418	.376	6



± 6-0 | ≥ 185 | ± S ± R | ♥ 29

BIRTHDATE: July 20, 1988
BIRTHPLACE: Dallas, TX

RESIDES: San Diego, CA

MLB SERVICE TIME: 1 Year, 69 Days
SIGNED BY: James Keller (Baltimore)

HOW OBTAINED :Signed as minor league free agent on January 23, 2018

CONTRACT STATUS: Signed through 2018

2017 SFASON

- Appeared in one game as a pinch hitter with the Mets on April
 5...Was claimed off waivers by the Toronto Blue Jays on April
 10 before being acquired by the Phillies on April 22.
- Had three stints in the majors with the Phillies, totaling 69 games...Was recalled from Triple-A Lehigh Valley May 9 and stayed with the Phillies through August 4...Recalled a final time, August 11.
- Hit a pinch-hit grand slam on August 19 at San Francisco off Cory Gearrin.
- Went 6-17 (.353) with runners in scoring position, including a .400 mark (4-10) when in that situation with two outs.
- Made 14 starts in the field...Started 10 games at second base, three in leftfield and one at third base.

2016 SEASON

- Had his contract purchased from Las Vegas (AAA) of the Pacific Coast League on May 23 and was with the Mets from May 23-June 10, June 16-22, August 2-19 and September 1 through the end of the season.
- Batted .368 (7-19) off lefthanded pitching.
- Made his major league debut on May 24 at Washington...
 Recorded his first major league hit off José Quintana on May 30 vs. Chicago-AL.
- Hit his first big league home run on June 8 at Pittsburgh (a game-tying, two-run homer)...Also were the first two RBI of his major league career.
- At the time of his first promotion from Las Vegas on May 23, Kelly was leading all of minor league baseball in batting average (.391) and on-base percentage (.478).

POSTSFASON

 Had a pinch-hit single in the NL Wild Card Game vs. San Francisco.

2014 SFASON

- · Reached base safely via a hit or walk in 109 of 134 games.
- · Finished second in the PCL in walks (85).

2013 SEASON

- Tied for second among all minor league players with 102 walks.
- · Named to the Eastern League All-Star team.

RACKGROUND

• Ty Patrick Kelly graduated from St. Mary's (CA) High School.

KELLY ON SOCIAL MEDIA



CARFFR RESTS

HITS, GAME 2 hits

4x, last, 8/18/16 at San Francisco

HOME RUNS, GAME 1 home run

3x, last, 8/19/17, Philadelphia at

LEADOFF HR None

INSIDE-THE-PARK HR None

WALK-OFF HOME RUNS None

PINCH-HIT HOME RUNS

1 pinch-hit home runs 8/19/17, Philadelphia at San Francisco (Cory Gearrin)

RBI, GAME

4 RBI

8/19/17, Philadelphia at San Francisco

STOLEN BASES, GAME None

HITTING STREAK

3 games 2x, last, 6/28/17-7/1/17

GRAND SLAMS

1 grand slam

8/19/17, Philadelphia at San Francisco (Cory Gearrin)

- Played baseball at Loyola (CA) Marymount in 2007, before transferring to UC-Davis (2008-2009)...Led the Aggies with a .397 batting average in 2008.
- Became the fourth player from UC Davis to play in the major leagues when he made his MLB debut starting at third base on May 24, 2016 at Washington.
- Has appeared at eight positions (all except catcher) in the minors.
- · Currently writing a drama-comedy movie.
- Finished shooting a YouTube web series with his roommate Matt Paré, who is a minor leaguer in the San Francisco Giants organization, for his YouTube Channel "Homeless Minor Leaguer."
- Wrote an episode for a show called *The Fifth Quarter*, which airs on Go90.
- Made six starts for Team Israel in the 2017 World Baseball Classic.

CAREER TRANSACTIONS

- Selected by the Baltimore Orioles in the 13th round of the 2009 First-Year Player Draft.
- Acquired by the Seattle Mariners in exchange for outfielder Eric Thames on June 30, 2013.
- Acquired by the St. Louis Cardinals in exchange for righthanded pitcher Sam Gaviglio on November 20, 2014.
- Claimed off waivers by the Toronto Blue Jays on July 22, 2015.
- Signed by the New York Mets as a minor league free agent on November 13, 2015.
- Claimed off waivers by the Toronto Blue Jays on April 10, 2017.
- Acquired by the Philadelphia Phillies in exchange for cash on April 22, 2017.
- Signed by the New York Mets as a minor league free agent with an invite to Major League Spring Training on January 23, 2018.

CARFFR STATISTICS

YEAR	TEAM	AVG	G	AB	R	н	2B	3B	HR	RBI	SH	SF	НВР	ВВ	so	SB	cs	SLG	ОВР	Е
2009	Aberdeen (A)	.265	61	226	31	60	5	1	1	18	5	5	2	33	29	3	3	.310	.357	11
2010	Delmarva (A)	.259	129	487	68	126	30	6	4	58	11	2	3	68	81	5	4	.370	.352	16
2011	Delmarva (A)	.274	120	457	63	125	13	0	4	46	3	3	4	67	63	11	4	.328	.369	10
2012	Frederick (A)	.346	76	263	47	91	17	0	9	41	2	2	3	54	41	2	3	.513	.460	7
	Bowie (AA)	.308	46	172	24	53	11	2	1	27	1	3	2	21	28	1	0	.413	.384	4
	Norfolk (AAA)	.278	11	36	3	10	1	0	1	2	0	0	0	4	3	1	0	.389	.350	1
2013	Bowie (AA)	.283	72	283	51	80	21	2	1	47	1	6	2	51	49	4	2	.382	.389	13
	Tacoma (AAA)	.320	54	197	34	63	6	1	3	17	2	2	0	51	41	3	7	.406	.456	6
2014	Tacoma (AAA)	.263	134	456	81	120	19	2	15	80	3	2	3	85	96	11	3	.412	.381	13
2015	Buffalo (AAA)	.264	38	144	16	38	4	0	1	12	0	1	1	14	10	0	2	.313	.331	3
	Memphis (AAA)	.203	79	227	23	46	5	4	2	21	1	2	1	38	43	3	3	.286	.317	4
2016	Las Vegas (AAA)	.328	81	271	45	89	21	1	2	35	3	3	1	38	42	5	6	.435	.409	0
	METS	.241	39	58	9	14	1	1	1	7	0	2	0	11	9	0	0	.345	.352	0
2017	METS	.000	1	1	0	0	0	0	0	0	0	0	0	0	1	0	0	.000	.000	0
	PHILADELPHIA (NL)	.193	69	88	11	17	7	0	2	14	4	3	1	8	24	0	0	.341	.257	0
	Buffalo (AAA)	.250	2	8	0	2	1	0	0	1	0	0	1	0	2	0	0	.375	.333	0
	Lehigh Valley (AAA)	.286	4	14	4	4	1	0	1	3	0	0	0	3	0	0	0	.571	.412	0
Minor	League Totals	.280	907	3241	490	907	155	19	45	408	31	32	23	527	528	49	37	.381	.381	95
Major	League Totals	.211	109	147	20	31	8	1	3	21	4	5	1	19	34	0	0	.340	.297	0

CAREER PLAYOFF STATISTICS


YEAR	RND	TEAM/OPP	AVG	G	AB	R	н	2B	3B	HR	RBI	SH	SF	HBP	ВВ	so	SB	CS	SLG	OBP	Е
2016	NLWC	NYM vs. SF	1.000	1	1	0	1	0	0	0	0	0	0	0	0	0	0	0	1.000	1.000	0

WORLD BASEBALL CLASSIC STATISTICS

YEAR	TEAM	AVG	G	AB	R	Н	2B	3B	HR	RBI	SH	SF	HBP	BB	SO	SB	CS	SLG	OBP	Е
2017	Israel	.208	6	24	6	5	1	0	0	0	0	0	0	4	5	0	0	.250	.321	1

CARFFR FIFI DING

POS	G	PO	Α	Е	PCT	TC	DP
1B	1	3	0	0	1.000	3	0
2B	16	15	23	0	1.000	38	5
3B	14	5	12	0	1.000	17	0
OF	21	14	4	0	1.000	18	2



BIRTHDATE: March 17, 1989 BIRTHPLACE: Constanza, DR

RESIDES: Constanza, DR

MLB SERVICE TIME: 4 Years, 160 Days

SIGNED BY: Ismael Cruz & Juan Mercado **HOW OBTAINED: Signed as minor league free**

agent on May 5, 2006

CONTRACT STATUS: Signed through 2019

CAREER HIGHLIGHTS

- · Won a Rawlings Gold Glove Award in 2014.
- Finished with 15 outfield assists, the third most in the majors and a franchise rookie record in 2013...Named as an outfielder on the 2013 Wilson NL Defensive Player of the Year team.

2017 SEASON

- Began the season on the 10-Day Disabled List (left oblique) before being activated on April 13...Placed on the 10-Day DL on June 16 with a fracture of the IP joint in his left thumb... Underwent surgery to repair the IP joint in his left thumb on June 19...Was activated from the DL on August 10...Had a procedure to remove the pin from his left thumb on October 9.
- Finished the year with a 24.7 UZR (Ultimate Zone Rating) per 150 games, best in the majors among outfielders who played at least 500 innings in the field...Had 15 defensive runs saved. third-most in the National League despite playing in 94 games (566.2 innings)...Trailed Jason Heyward (18 defensive runs saved in 1008.1 innings) and Yasiel Puig (18 defensive runs saved in 1201.2 innings).
- Batted .314 (22-70) with five doubles, one triple, two home runs, eight RBI and 14 runs scored in 34 games during May and June.
- Hit .269 (25-93) with five doubles, one triple, two home runs, eight RBI and 17 runs scored in 47 games prior to the All-Star break...In 47 games after the break, Lagares hit .239 (38-159) with 11 doubles, one triple, one home run, seven RBI and 20 runs scored.
- Saw action in 85 games in centerfield (58 starts)...Had seven outfield assists, tied for 12th in the NL, and three errors in 172 total chances (.983 fielding percentage).
- Tied his career-high with four hits on June 6 at Texas...Was his third career four-hit game.

2016 SEASON

• On the 15-Day Disabled List from June 16-July 2 with a sprained left thumb and again from July 29-September 16 with

a sprained left thumb...Had surgery on August 1 to repair a torn ligament in his thumb.

Was 5-16 (.313) as a pinch-hitter...Hit his second career pinch-hit homer on May 28 vs. Los Angeles-NL.

2015 SFASON

· Hit in a franchise-record 14 straight home games to start the season...Ken Singleton held the previous record with a 12-game hitting streak at Shea Stadium to begin the 1970 season (Courtesy of Elias).

GOLD GLOVE: 2015 (NL)

LAGARES ON SOCIAL MEDIA

@juanlagares2 (i) @jlagares12

CARFFR RESTS

HITS, GAME 4 hits

3x. last 6/6/17 at Texas

HOME RUNS, GAME 1 home run

20x, last, 9/7/17 vs. Cincinnati **LEADOFF HR** None

> **INSIDE-THE-PARK HR** None

WALK-OFF HOME RUNS None

PINCH-HIT HOME RUNS

2 pinch-hit home runs last, 5/28/16 vs. Los Angeles-NL (J.P. Howell)

> **RBI. GAME** 3 RBI

9x, last, 5/27/16 vs. Los Angeles-NL

STOLEN BASES, GAME

3 stolen bases 9/7/14 at Cincinnati

HITTING STREAK

13 games 4/5/14-5/4/14

GRAND SLAMS None

POSTSFASON

- Scored seven runs in 13 postseason games...Hit
 .348 (8-23) in the postseason.
- Went 2-3 with a stolen base in Game 1 of the World Series.
- Collected two hits off the bench in Game 1 of the World Series...It was the 23rd time in World Series history a player had multiple hits in a game that he did not start.
- Scored three times in Game 3 of the NLDS vs. Los Angeles...Hit .429 (3-7) with two doubles in four NLDS games vs. the Dodgers.

2014 SFASON

- · Earned his first Rawlings Gold Glove Award.
- Made his first Opening Day roster...Went to the 15-Day Disabled List twice...From April 15-May 1, had a right hamstring strain...Then from June 2-June 26, had a right intercostal strain... Also left the game on September 16 with a hyperextended right elbow that ended his year.
- Voted ESPN's Defensive Player of the Month in August...Led the majors with 13 defensive runs saved in the month.
- Collected a career-best four hits, three runs, two RBI, two stolen bases and a walk from the leadoff spot on September 2 at Miami...Marked the first time a Mets leadoff hitter reached five times in a game since 2011 (José Reyes).
- Stole a career-best three bases on September 7 at Cincinnati

2013 SEASON

- Finished among the NL rookie leaders in numerous offensive categories: games (7th), at-bats (6th), hits (6th), doubles (tied for 5th), RBI (10th) and triples (tied for 2nd).
- Hit his first major league home run, May 19 at Chicago (NL), a two-run shot off Travis Wood that tied the game in the seventh inning...They were his first two big league RBI.

2012 SEASON

 Spent the year with Binghamton (AA) of the Eastern League, and set the record for most putouts (353) by an outfielder in BMets history.

2010 SEASON

 Named to the South Atlantic League mid-season All-Star team.



Juan Lagares (right) met international soccer superstar Neymar prior to a game at Citi Field in 2016.

RACKGROUND

- Juan Osvaldo Lagares went to Centro Educativo Juan Pablo Duarte High School in San Pedro de Macoris, DR.
- · Enjoys playing video games.

CAREER TRANSACTIONS

- Signed by the New York Mets as a non-drafted free agent on May 5, 2006.
- On the 15-Day Disabled List, April 15-May 1, 2014, with a pulled right hamstring.
- On the 15-Day Disabled List, June 2-June 26, 2014, with a right intercostal muscle strain.
- On the 15-Day Disabled List, June 16-July 2, 2016, with a sprained left thumb.
- On the 15-Day Disabled List, July 29-September 16, 2016 with a torn ligament in his left thumb.
- On the 10-Day Disabled List, April 2, retroactive to March 30-April 13, 2017, with a left oblique strain.
- On the 10-Day Disabled List, June 16-August 10, 2017, with a fracture of the IP joint in his left thumb.

CAREER STATISTICS

YEAR	TEAM	AVG	G	АВ	R	н	2B	3B	HR	RBI	SH	SF	НВР	вв	so	SB	cs	SLG	ОВР	Е
2006	DSL Mets (R)	.255	57	204	36	52	7	8	3	33	3	2	4	23	48	12	5	.412	.339	14
2007	Savannah (A)	.210	83	281	26	59	12	6	2	16	3	0	2	18	64	11	7	.317	.262	40
2008	Savannah (A)	.254	46	181	14	46	9	0	2	17	4	3	1	8	28	3	4	.337	.285	13
	Brooklyn (A)	.250	19	72	8	18	7	0	1	7	3	0	2	1	10	1	3	.389	.280	6
2009	GCL Mets (R)	.208	6	24	1	5	1	0	0	1	0	0	0	1	4	1	0	.250	.240	0
	Savannah (A)	.274	47	168	23	46	6	2	0	13	0	1	2	6	42	9	4	.333	.305	1
2010	Savannah (A)	.300	67	290	42	87	13	9	5	39	2	5	3	7	44	18	2	.459	.318	3
	St. Lucie (A)	.233	33	133	16	31	5	0	2	16	0	1	1	2	18	7	3	.316	.248	2
2011	St. Lucie (A)	.338	82	308	51	104	15	6	7	49	3	2	1	21	47	5	6	.494	.380	2
	Binghamton (AA)	.370	38	162	21	60	11	3	2	22	1	1	1	5	29	10	2	.512	.391	2
2012	Binghamton (AA)	.283	130	499	69	141	29	6	4	48	2	5	4	37	93	21	10	.389	.334	2
2013	Las Vegas (AAA)	.346	17	78	13	27	3	2	3	9	0	0	0	4	14	2	3	.551	.378	2
	METS	.242	121	392	35	95	21	5	4	34	5	2	2	20	96	6	3	.352	.281	5
2014	METS	.281	116	416	46	117	24	3	4	47	3	6	7	20	87	13	4	.382	.321	5
	GCL Mets (R)#	.000	2	8	0	0	0	0	0	0	0	0	0	0	0	0	0	.000	.000	0
	St. Lucie (A)#	.250	1	4	0	1	0	0	0	0	0	0	0	0	1	0	0	.250	.250	0
	Binghamton (AA)#	.250	2	8	2	2	0	0	0	1	0	0	0	1	3	0	0	.250	.333	0
	Las Vegas (AAA)#	.444	3	9	2	4	1	0	0	0	0	0	1	0	1	0	0	.556	.500	0
2015	METS	.259	143	441	47	114	16	5	6	41	1	3	4	16	87	7	3	.358	.289	2
2016	METS	.239	79	142	15	34	7	2	3	9	4	1	2	11	27	4	2	.380	.301	1
	Binghamton (AA)#	.333	4	18	2	6	0	1	0	2	0	0	1	0	5	0	0	.444	.368	0
2017	METS	.250	94	252	37	63	16	2	3	15	2	1	3	14	56	7	3	.365	.296	3
	St. Lucie (A)#	.364	3	11	3	4	1	1	0	1	0	0	0	0	1	0	0	.636	.364	0
	Binghamton (AA)#	.241	8	29	3	7	0	0	0	0	0	0	0	0	6	0	0	.241	.241	0
Minor	League Totals	.281	648	2487			120	44	31	274	21	20	23	134	458	100			.322	
Major	League Totals	.257	553	1643	180	423	84	17	20	146	15	13	18	81	353	37	15	.366	.297	16

^{*} led league

CAREER PLAYOFF STATISTICS

YEAR	RND	TEAM/OPP	AVG	G	AB	R	н	2B	3В	HR	RBI	SH	SF	НВР	вв	so	SB	cs	SLG	ОВР	Е
2015	NLDS	NYM vs. LA	.429	3	7	3	3	2	0	0	0	0	0	0	1	0	0	0	.714	.500	0
	NLCS	NYM vs. CHC	.333	4	6	2	2	0	0	0	0	1	0	0	0	2	1	0	.333	.333	0
	WS	NYM vs. KC	.300	5	10	2	3	0	0	0	0	0	0	0	0	1	1	0	.300	.300	0
2016	NLWC	NYM vs. SF						Di	d No	Play											
Postse	eason To	tals	.348	13	23	7	8	2	0	0	0	1	0	0	1	3	2	0	.435	.375	0

CAREER FIELDING

POS	G	PO	Α	E	PCT	TC	DP
OF	523	1118	32	16	.986	1166	3

LOVE THAT GLOVE

Here are the leaders in defensive runs saved/per inning among outfielders since 2014 (minimum 2000 innings)

Player	Defensive Runs Saved	Innings
1. Kevin Kiermaier	103	3715.1
2. Jarrod Dyson	58	2890.0
3. Jason Heyward	86	4794.1
4. Mookie Betts	78	4351.2
5. JUAN LAGARES	51	2859.2

[#] rehabilitation assignment



l⇔S ∃ R

BIRTHDATE: October 21, 1984 BIRTHPLACE: Acarigua, VZ RESIDES: Acarigua, VZ

MLB SERVICE TIME: 6 Years, 138 Days SIGNED BY: Bill Clark and Ricardo Petit

(San Diego)

HOW OBTAINED: Signed as a minor league free agent on December 15, 2017 **CONTRACT STATUS: Signed through 2018**

2017 SFASON

- · Played in 51 games, the most amount of games since he performed in 66 games in 2014.
- · Hit four home runs, his most since 2013 when he had seven
- · Had four, two-hit games.

2016 SFASON

- Hit .311 with three doubles, three home runs and five RBI in his final 16 regular season starts.
- Improved his caught stealing percentage from 23.3 percent in 2015 to 28 percent.

POSTSEASON

• Hit a go-ahead three-run home run in the bottom of the fourth inning to give the Nationals a 5-2 win over the Dodgers in Game 2 of the NLDS.

2015 SFASON

- Averaged an RBI every 6.8 at bats, the best ratio of his career.
- Matched a career-high with three hits on April 28 at Atlanta... Also had three hits on May 9 vs. the Braves.

2014 SFASON

- Was acquired by Washington from Tampa Bay on February 13.
- From May 14 through the end of the season when starting behind the plate, Washington was 28-9 (.757).
- Posted the top winning percentage (38-20, .655) among catchers with 50 or more games.
- Matched a career-high with a .996 fielding percentage.

2013 SFASON

- · Appeared in a career-best 100 games.
- The Rays went 46-30 (.605) in games started.

- Started three of the Rays four postseason games.
- Hit a walk-off home run in the bottom of the ninth inning of Game 3 of the ALDS vs. Boston... A solo shot against Koji Uehara.

POSTSEASON

2012 SEASON

- Was a member of an Opening Day roster for the first time in his career.
- Hit his first career home run off Matt Lindstrom July 25 at Baltimore.

LORATÓN ON SOCIAL MEDIA



CARFFR RESTS

HITS. GAME 3 hits

12x. last. 5/9/15. Washington vs. Atlanta

HOME RUNS, GAME

1 home run 21x, last, 7/27/17, Washington vs. Milwaukee

> **LEADOFF HR** None

INSIDE-THE-PARK HR None

WALK-OFF HOME RUNS

1 walk-off home run 8/18/13

Tampa Bay vs. Toronto (Brad Lincoln)

PINCH-HIT HOME RUNS None

RBI. GAME 4 RBI

2x, last, 8/23/13, Tampa Bay vs. New York - AL

STOLEN BASES, GAME None

HITTING STREAK 5 games

6x, last, 5/7/17 - 5/25/17

GRAND SLAMS

None

141

2011 SEASON

· Missed 43 games with a left knee sprain.

POSTSEASON

 Was on Tampa Bay's active roster for the ALDS against Texas but did not play.

2009 SEASON

 His first big-league hit was a single against Colorado's Jason Marquis on July 19.

BACKGROUND

- José Manuel Lobatón married his wife Nina on July 2, 2012 in a morning ceremony at home plate at Tropicana Field...Caught that evening's 4-3 Tampa win over the Yankees.
- Has an older brother, Tomas, an infielder, played eight seasons of minor league ball with the Yankees, Brewers and Marlins organizations.
- Was an accomplished swimmer as a youngster but chose baseball instead...Often swims as part of his workouts

CARFFR TRANSACTIONS


- Selected by the San Diego Padres as a nondrafted free agent on May 13, 2002.
- Claimed off waivers by Tampa Bay on July 30, 2009.
- On the 15-Day Disabled List from August 31, 2010 through the end of the season with a right foot contusion.
- On the 15-Day Disabled List from July 18-September 2, 2011 with a sprained left knee.
- On the 15-Day Disabled List from April 13-May 28, 2012 with a sore right shoulder.
- Acquired by Washington along with lefthanded pitcher Felipe Rivero and outfielder Drew Vettleson in exchange for righthanded pitcher Nathan Karns on February 13, 2014.
- On the 15-Day Disabled List from July 29-August 20, 2016 with left elbow tendinits.
- Signed by the New York Mets as a minor league free agent with an invite to Major League Spring Training on December 15, 2017.

CARFFR STATISTICS

YEAR	TEAM	AVG	G	AB	R	н	2B	3B	HR	RBI	SH	SF	НВР	вв	so	SB	cs	SLG	ОВР	Е
2003	Idaho Falls (R)	.272	56	191	22	52	15	0	1	32	1	1	2	22	50	0	1	.366	.352	2
2004	Eugene (A)	.219	44	151	13	33	12	0	7	23	1	0	0	17	35	0	0	.437	.298	3
2005	AZL Padres (R)	.357	5	14	2	5	2	0	0	2	0	0	0	6	4	1	0	.500	.550	1
	Fort Wayne (A)	.176	9	34	2	6	1	0	0	1	1	0	0	2	5	0	0	.206	.222	1
	Eugene (A)	.281	11	32	4	9	2	0	0	3	3	0	1	6	8	0	0	.344	.410	0
2006	Lake Elsinore (A)	.213	42	122	12	26	7	0	4	15	1	1	1	20	42	0	2	.369	.326	10
	Fort Wayne (A)	.279	20	61	15	17	3	1	1	11	1	1	2	12	12	0	0	.410	.408	2
2007	Lake Elsinore (A)	.260	90	304	50	79	15	3	10	47	2	7	3	41	79	0	0	.428	.346	13
2008	San Antonio (AA)	.259	92	294	35	76	21	0	9	45	2	7	0	39	75	1	1	.422	.338	4
2009	Portland (AAA)	.241	39	133	14	32	6	0	3	8	4	1	0	10	35	0	0	.353	.292	6
	SAN DIEGO (NL)	.176	7	17	0	3	0	0	0	0	0	0	0	0	5	0	0	.176	.176	1
	Montgomery (AA)	.262	26	84	13	22	7	0	3	11	1	1	1	15	19	0	0	.452	.376	3
2010	Montgomery (AA)	.250	7	24	3	6	1	0	0	2	0	0	0	4	5	0	0	.292	.357	1
	Durham (AAA)	.261	72	241	26	63	11	0	7	33	1	1	1	27	52	1	0	.394	.337	2
2011	Durham (AAA)	.293	54	184	24	54	10	1	8	31	2	1	0	37	50	0	0	.489	.410	3
	TAMPA BAY (AL)	.118	15	34	2	4	1	0	0	0	0	0	1	4	8	0	0	.147	.231	1
	Charlotte (A)#	.444	6	18	0	8	4	0	0	2	0	0	0	2	5	0	0	.667	.500	0
2012	TAMPA BAY (AL)	.222	69	167	16	37	10	0	2	20	2	2	2	24	46	0	1	.317	.323	4
	Durham (AAA)#	.067	4	15	0	1	1	0	0	0	0	0	0	0	5	0	0	.133	.067	1
	Montgomery (AA)#	.154	4	13	1	2	1	0	0	1	0	0	0	3	3	0	0	.231	.313	0
	Charlotte (A)#	.000	2	5	0	0	0	0	0	0	0	0	0	1	1	0	0	.000	.167	0
2013	TAMPA BAY (AL)	.249	100	277	38	69	15	2	7	32	2	2	0	30	65	0	1	.394	.320	3
2014	WASHINGTON (NL)	.234	66	214	18	50	9	0	2	12	0	0	1	15	61	0	0	.304	.287	2
2015	WASHINGTON (NL)	.199	44	136	11	27	4	0	3	20	1	2	1	15	40	0	0	.294	.279	2
2016	WASHINGTON (NL)	.232	39	99	10	23	3	1	3	8	1	1	1	12	18	0	0	.374	.319	1
	Syracuse (AAA)#	.385	3	13	1	5	0	0	0	1	0	0	0	1	6	1	0	.385	.429	0
2017	WASHINGTON (NL)	.170	51	141	11	24	3	0	4	11	1	1	1	14	35	0	0	.277	.248	6
Minor	Minor League Totals		586	1933	237	496	119	5	53	268	20	21	11	265	491	4	4	.406	.346	52
Major League Totals		.218	391	1085	106	237	45	3	21	103	7	8	7	114	278	0	2	.324	.295	20

CAREER FIELDING

POS	G	PO	Α	Е	PCT.	TC	DP
С	376	2708	175	20	.993	2903	21
2B	1	0	0	0		0	Λ



\$ 225 | \to R \ \times R

BIRTHDATE: November 17, 1989 BIRTHPLACE: Shreveport, LA RESIDES: Shreveport, LA MLB SERVICE TIME: 1 Year, 82 Days **SIGNED BY: Tommy Jackson HOW OBTAINED: Mets 34th-round pick** in the 2011 First-Year Player Draft **CONTRACT STATUS: Arbitration Eligible**

after 2019. Eligible Free Agent after 2022

2017 SEASON

- Missed the first nine weeks of the season after being placed on the 10-Day Disabled List on April 2 due to right elbow inflammation...After going on a rehabilitation assignment in St. Lucie (A) on May 18, he was transferred to the 60-Day DL on May 26...Went on another rehab assignment on May 27 in Binghamton (AA) and was activated from the 60-Day Disabled List on June 11, when he made his season debut at Atlanta.
- Tied a franchise record by winning six consecutive road starts from August 25, 2016-June 29, 2017...Tom Seaver and Jerry Koosman each did that twice...Seaver did so from September 20, 1968-May 21, 1969 and August 9-September 27, 1969 while Koosman did it from April 11-June 4, 1968 and September 11, 1972-April 29, 1973.
- · Pitched 5.0 or more innings in each of his first 19 starts, the second-longest streak in team history...Matt Harvey began his career with 44 straight starts of at least 5.0 or more innings.
- Ended the year by matching his career-high scoreless streak, tossing 8.0 scoreless innings over his last three starts from September 19-30...Went 3-1 with a 1.80 ERA (three earned runs/15.0 innings).
- In his final 14 games (13 starts), opposing hitters batted .241 (13-54) off his curveball.
- Also on the 10-Day Disabled List from August 15-27, with a right shoulder impingement...Returned and started the second game of a doubleheader on August 27 against the Nationals.
- Hit his first career home run with a solo shot in his July 15 start off of Colorado's Chris Rusin in the third inning at Citi Field... Was called on to pinch-hit for the first time in his career on August 9 at Texas.
- Went 2-1 with a 4.20 ERA (seven earned runs/15.0 innings) in three starts for Puerto Rico during the World Baseball Classic... He started the Championship Game vs. the United States.

LLIGO ON SOCIAL MEDIA



CARFFR RESTS

WIN STREAK

6 games 8/25/16-6/11/17

LOSS STREAK

2 games 2x, last, 7/30/17-9/2/17

STRIKEOUTS, GAME

8 strikeouts

8/11/17 at Philadelphia

LONGEST OUTING, STARTER 7.0 innings

3x, last, 6/11/17 at Atlanta

LONGEST OUTING, RELIEVER 3.0 innings

2x, last, 7/9/17 at St. Louis

MOST WALKS, GAME

4 walks 2x. last, 8/11/17 at Philadelphia

SCORELESS STREAK 8.0 innings

2x. last. 9/19/17-9/30/17

LAST COMPLETE GAME None

2016 SFASON

- Was with the Mets from June 30-July 2, July 6-August 2 and August 12 through the end of the season.
- The Mets won each of the last seven games he started (August 25-September 28)...Went 5-0 with a 2.45 ERA (11 earned runs/40.1 innings).
- In eight starts after joining the rotation, he went 5-1 with a 2.68 ERA (14 earned runs/47.0 innings).
- Earned his first major league win in his second career start in the Mets' 10-6 victory against the Cardinals on August 25 at Busch Stadium...Tossed 5.0 scoreless innings and allowed two hits.
- Became the fourth Mets pitcher with four wins in his first five starts in the majors after his victory on September 11 at Atlanta...The other Mets pitchers with four wins in their first five major league starts were Terry Leach (4-0), Jason Jacome (4-1), and Steven Matz (4-0).

2014 SEASON

 Finished fifth in the Florida State League in strikeouts (114).

2012 SEASON

 Missed the entire season after undergoing lumbar fusion surgery.

BACKGROUND

- Jacob Seth Lugo graduated from Parkway (LA) High School...Lettered in baseball, soccer, football (punter) and track...He was a state finalist in the high-jump (6 feet, 2 inches).
- Went to Centenary (LA) College when it was a Division 1 school... Earned Second Team All-Summit League Honors in 2010.
- Was the only player from the 34th round in the 2011 draft to play in the major leagues...There are 13 players who were drafted lower than Lugo in the 2011 draft that have gone on to play in the major leagues.

 Went 2-1 with a 4.20 ERA (seven earned runs/15.0 innings) in three starts for Puerto Rico during the 2017 World Baseball Classic...He started the Championship Game vs. the United States...His paternal grandfather was born in Puerto Rico.

CAREER TRANSACTIONS

- Selected by the New York Mets in the 34th round of the 2011 First-Year Player Draft.
- On the 10-Day Disabled List, April 2 (retroactive to March 30) to June 11, 2017, due to right elbow inflammation...Transferred to the 60-Day DL on May 26.
- On the 10-Day Disabled List, August 15-27, 2017, with a right shoulder impingement.

CAREER STATISTICS

YEAR	TEAM	W-L	ERA	G	GS	CG	SHO	sv	IP	н	R	ER	HR	нв	ВВ	so	WP	вк
2011	Kingsport (R)	5-2	3.66	11	10	0	0	0	46.2	42	27	19	5	2	20	44	9	0
2012							Did	Not F	Play - Inj	ured								
2013	Brooklyn (A)	2-4	4.19	7	7	0	0	0	34.1	34	16	16	3	1	13	27	3	0
	Savannah (A)	2-2	2.53	5	5	0	0	0	32.0	22	9	9	2	1	6	39	0	0
2014	St. Lucie (A)	8-3	4.11	27	4	0	0	3	105.0	100	55	48	12	4	38	114	7	0
2015	Binghamton (AA)	6-5	3.80	19	19	0	0	0	109.0	108	54	46	8	5	30	97	6	0
	Las Vegas (AAA)	2-2	4.00	5	5	0	0	0	27.0	27	13	12	3	2	5	30	2	0
2016	Las Vegas (AAA)	3-4	6.50	21	14	0	0	0	73.1	103	63	53	10	1	20	62	4	0
	METS	5-2	2.67	17	8	0	0	0	64.0	49	19	19	7	4	21	45	1	1
2017	METS	7-5	4.71	19	18	0	0	0	101.1	114	57	53	13	2	25	85	2	1
	St. Lucie (A)#	0-1	8.10	2	1	0	0	0	6.2	9	7	6	2	1	1	4	0	0
	Binghamton (AA)#	1-1	2.77	2	2	1	0	0	13.0	14	4	4	1	0	2	15	0	0
Minor	League Totals	29-24	4.29	99	67	1	0	3	447.0	459	248	213	46	17	135	432	31	0
Major	League Totals	12-7	3.92	36	26	0	0	0	165.1	163	76	72	20	6	46	130	3	2

MAJOR LEAGUE HITTING TOTALS

YE	AR TEAM	AVG.	G	AB	R	Н	2B	3B	HR	RBI	SH	SF	HBP	ВВ	SO	SB	CS	SLG	OBP	E
201	, 111213	.138	20	29	4	4	2	0	1	2	5	0	0	0	10	0	0	.310	.138	•
	eer Totals	.156	37	45	6	7	3	0	1	3	5	1	0	1	12	0	0	.289	.170	0

Last Home Run — July 15, 2017 vs. Colorado (Chris Rusin)

Most Hits, Game — 1 hit, 7x, last, September 8, 2017 vs. Cincinnati

Most RBI, Game — 1 RBI, 3x, last - July 15, 2017 vs. Colorado

WORLD BASEBALL CLASSIC

YEAR	CLUB	W-L	ERA	G	GS	CG	SHO	sv	IP	Н	R	ER	HR	нв	BB	SO	WP	BK
2017	Puerto Rico	2-1	4.20	3	3	0	0	0	15.0	11	7	7	3	0	5	12	1	0

CAREER FIELDING

POS	G	PO	Α	Е	PCT	TC	DP
Р	36	10	17	0	1.000	27	2





± 6-2 | ≥ 201 | ± R ≠ L | ♥ 26

BIRTHDATE: May 29, 1991
BIRTHPLACE: Stony Brook, NY
RESIDES: Nashville, TN
MLB SERVICE TIME: 2 Years, 99 Days
SIGNED BY: Larry Izzo Jr.
HOW OBTAINED: Mets second-round pick
in the 2009 First-Year Player Draft
CONTRACT STATUS: Arbitration Eligible

after 2018. Eligible Free Agent after 2021

2017 SEASON

- Underwent surgery to decompress and reposition the ulnar nerve in his left elbow on August 23...The surgery was performed at the Hospital for Special Surgery...Was placed on the 10-Day Disabled List on August 22, retroactive to August 19...Made his last start on August 17 vs. the Yankees.
- Began the season on the 10-Day Disabled List with left elbow inflammation...Went 0-1 with a 6.06 ERA (11 earned runs/16.1 innings) in four combined rehabilitation starts between St. Lucie (A) of the Florida State League and Las Vegas (AAA) of the Pacific Coast League...Made his season debut in Game 2 of a doubleheader on June 10 at Atlanta...Earned the win, tossing 7.0 innings and giving up just one earned run.
- Had back-to-back scoreless starts, June 28 & July 3, as part of a 17.0 scoreless inning streak from June 22-July 3.
- Picked up his 200th career strikeout on August 6...Became the eighth Mets starter in franchise history to strikeout 200 or more batters in their first 39 career starts, joining Dwight Gooden, Matt Harvey, Noah Syndergaard, Jacob deGrom, Sid Fernandez, Zack Wheeler and Nolan Ryan.
- Recorded his 15th career victory with his win on June 28 at Miami in his 32nd career start, the second-fastest of any pitcher who began their major league career with the Mets... Only Dwight Gooden (28th game) reached 15 wins faster.
- Over his final nine starts of the season, went 0-6 with a 8.39 ERA (37 earned runs/39.2 innings).
- Was called on to pinch-hit with the bases loaded on June 14
 against the Cubs and reached on an infield single to drive in a run...Was the second pitcher in franchise
 history to drive in a run as a pinch hitter...Dwight Gooden accomplished the feat on October 3, 1993
 against the Marlins.

2016 SEASON

- Had a bone spur removed from his left elbow on October 4 at the Hospital for Special Surgery... He
 also received a PRP injection in his left shoulder.
- Placed on the 15-Day Disabled List on August 22 (retroactive to August 15) with left shoulder tightness...Was shut down for the remainder of the season.
- Was tied for sixth in the NL Rookie of the Year voting.
- In his final start of the season, a 5-1 win vs. San Diego on August 14 at Citi Field, he tossed 7.1 no-hit
 innings before he allowed a single to Alexei Ramirez.. It was the deepest a Mets pitcher had taken a
 no-hitter since Johan Santana no-hit the Cardinals on June 1, 2012.
- Was named the NL Rookie of the Month for May, going 4-0 with a 1.31 ERA (five earned runs/34.1 innings) in five starts...Struck out 31, walked five and limited opposing hitters to a .172 average.
- Began the year 7-1 with a 2.36 ERA (13 earned runs/49.2 innings) in his first eight starts of the season...
 Struck out 50 and walked nine.
- Went 11-1 in his first 14 career regular season starts...According to the Elias Sports Bureau, since 1900,

MATZ ON SOCIAL MEDIA

©Smatz88

CAREER BESTS

WIN STREAK 7 games 4/17/16-5/25/16

LOSS STREAK 6 games 7/9/17-present

STRIKEOUTS, GAME

9 strikeouts 2x. last 8/9/16 vs. Arizona

LONGEST OUTING

8.0 innings 5/25/16 at Washington

MOST WALKS, GAME 5 walks

6/22/17 at Los Angeles-NL

SCORELESS STREAK 19.0 innings

5/20/16-5/31/16

LAST COMPLETE GAME None

he is one of two lefthanders to win 11 of their first 14 major league starts...The other was Kazuhisa Ishii for the Dodgers in 2002...Became the first pitcher in franchise history to win 11 of his first 12 major league decisions.

2015 SFASON

- Became the first pitcher in Mets history to allow two runs or fewer in each of his first five major league starts...His 1.80 ERA after five games was the lowest for any pitcher in team history after five career outings with at least 30.0 total innings pitched.
- Became the first Mets pitcher to begin his career 4-0 after five career games or starts...
 He became the third pitcher in team history to remain undefeated after his first six career starts...Joined Eric Hillman (1992) and Mike Scott (1979).
- Recalled from Las Vegas (AAA) on June 27 and made his major league debut on June 28 at Citi Field...Earned the win in the Mets 7-2 victory against the Reds...Pitched 7.2 innings, allowing two runs, earned, on five hits, striking out six and walking three...Was the first Met to win such a start since Gary Gentry tossed 8.2 innings to beat Montreal on April 10, 1969.
- Went 3-for-3 with four RBI in his major league debut, including a two-run double in his first at-bat...His four RBI set a franchise record for any player's major league debut...Was the only pitcher and the 26th player in the last century to collect at least four RBI in his big league debut... He was the sixth pitcher in Mets history to record four RBI in a game...His three hits tied a Mets record for any player's major league debut and tied a club record for a pitcher in any game... Was the seventh pitcher in the last century and just the second in the last 70 years with at least three hits in his major league debut.
- Also became the 11th player and first pitcher in the last century to record at least three hits and four RBI in his major league debut...Became the first player to go 3-for-3 or better with at least four RBI in his first major-league game since at least 1920 (when RBI were first tracked)... He is the second pitcher in franchise history to have three hits and four RBI in one game...Also done by Dwight Gooden against the Pirates on September 21, 1985 at Shea.
- Was placed on the Disabled List on July 10, retroactive to July 6, with a partial tear of the lat muscle on his left side...Was reinstated from the DL on September 1.

POSTSFASON

- Became the first Mets pitcher born in New York to start a playoff game for the Mets.
- Appeared in six regular season major league games prior to starting Game 4 of the World Series...According to the Elias Sports Bureau, that is tied for the fewest career regular season games at the time a pitcher made his first major league World Series start...Marty Bystrom also had six regular season appearances before starting Game 5 of the 1980 World Series for the Phillies (also against Kansas City)...Matz' six regular season starts are the third-fewest before his first World Series starts behind Joe Black's two starts in 1952 for Brooklyn and Bystrom's five career starts in 1980.
- Received a no-decision in the Mets' win in Game 4 of the NLCS at Wrigley Field...Started the series-clinching game and pitched 4.2 innings (allowed one run and struck out four).

2014 SFASON

- Named the Sterling Organizational Pitcher of the Year...Finished the minor league regular season with a 10-9 record and a 2.24 ERA (35 earned runs/140.2 innings) with 131 strikeouts.
- Hurled 7.1 no-hit innings on September 12 vs. Richmond in the EL clinching game...Finished with a no-decision, working 7.1 innings, allowing two hits, one run...Issued two walks and struck out 11 in a 2-1 victory.
- Named to the FSL mid-season All-Star team.

2013 SEASON

- Struck out 121 in 106.1 innings (10.24 strikeouts per nine innings) for Savannah (A) of the South Atlantic League.
- Helped lead the Sand Gnats to the SAL Championship...Went 2-0 and did not allow a run in 12.2 innings during the postseason while racking up 17 strikeouts.

2010-2011 SFASONS

 Did not pitch before undergoing Tommy John surgery on May 18, 2010.

RACKGROUNT

- Steven Jakob Matz graduated from Ward Melville (NY) High School...As a senior, he went 6-1 with a 0.47 ERA in his first seven starts of the season...In 44.0 innings, he allowed 11 hits, 15 walks with 81 strikeouts...Tossed a completegame, two-hitter with 11 strikeouts in the first round of the Class AA playoff that year.
- Became the 15th player and the 12th pitcher to appear with the Mets who played high school baseball on Long Island.
- Became the 999th player in Mets history.

- Hosted TRU32 program every Wednesday during the 2016 season...Welcomed 32 police or firemen, military members and other first responders to Citi Field...Each member received a pair of tickets, behind the scenes tour and met with Matz.
- Raised over \$20,000 in 2016 for Angela's House in Long Island via strikeout totals...Angela's House assists families caring for medically frail children living at home with their parents or in special homes that offer 24 hour nursing support.
- Donated equipment through the Cal Ripken Sr. Foundation to area Little Leagues.
- Was Santa at the Mets 2015 Holiday party for school children.
- Spent a week during the 2015-16 offseason in Honduras...Worked with the non-profit group Hearts 2 Honduras...Helped build a three-room learning center and also played baseball with the youngsters.

CARFFR TRANSACTIONS

- Selected by the New York Mets in the secondround of the 2009 First-Year Player Draft.
- On the 15-Day Disabled List, July 6-September 1, 2015, with a partial tear of the lat muscle on his left side.
- On the 15-Day Disabled List, August 15 through the end of the 2016 season, with left shoulder tightness.
- On the 10-Day Disabled List, April 2, retroactive to March 30, with left elbow inflammation.
- On the 10-Day Disabled List, August 22, retroactive to August 19, due to surgery to decompress and reposition the ulnar nerve in his left elbow.

CARFFR STATISTICS

YEAR	TEAM	W-L	ERA	G	GS	CG	SHO	sv	IP	Н	R	ER	HR	НВ	BB	so	WP	BK
2010						lnj	ured - l	Did N	ot Play									
2011						lnj	ured - l	Did N	ot Play									
2012	Kingsport (R)	2-1	1.55	6	6	0	0	0	29.0	16	10	5	1	1	17	34	0	0
2013	Savannah (A)	5-6	2.62	21	21	1	1	0	106.1	86	36	31	4	5	38	121	1	0
2014	Binghamton (AA)	6-5	2.27	12	12	1	0	0	71.1	66	23	18	3	2	14	69	0	0
	St. Lucie (A)	4-4	2.21	12	12	0	0	0	69.1	66	21	17	0	5	21	62	2	0
2015	METS	4-0	2.27	6	6	0	0	0	35.2	34	9	9	4	1	10	34	0	0
	St. Lucie (A)#	0-0	4.91	2	2	0	0	0	3.2	7	2	2	0	0	1	3	1	0
	Binghamton (AA)#	1-0	0.00	2	2	0	0	0	11.1	2	0	0	0	0	2	10	0	0
	Las Vegas (AAA)	7-4	2.19	15	14	0	0	0	90.1	69	25	22	6	1	31	94	0	0
2016	METS	9-8	3.40	22	22	0	0	0	132.1	129	53	50	14	5	31	129	3	1
2017	METS	2-7	6.08	13	13	0	0	0	66.2	83	46	45	12	3	19	48	1	0
	St. Lucie (A)#	0-0	3.00	1	1	0	0	0	3.0	2	1	1	0	0	2	3	0	0
	Las Vegas (AAA)#	0-1	6.75	3	3	0	0	0	13.1	13	10	10	3	0	2	17	0	0
Minor	League Totals	25-21	2.40	74	73	2	1	0	397.2	327	128	106	17	14	128	413	4	0
Major	League Totals	15-15	3.99	41	41	0	0	0	234.2	246	108	104	30	9	60	211	4	1

CAREER PLAYOFF STATISTICS

YEAR	RND	TEAM/OPP	W-L	ERA	G	GS	CG	SHO	sv	IP	Н	R	ER	HR	НВ	ВВ	so	WP	BK
2015	NLDS	NYM vs. LAD	0-1	5.40	1	1	0	0	0	5.0	6	3	3	0	0	2	4	0	0
	NLCS	NYM vs. CHC	0-0	1.93	1	1	0	0	0	4.2	4	1	1	0	0	2	4	0	0
	WS	NYM vs. KC	0-0	3.60	1	1	0	0	0	5.0	7	2	2	0	0	0	5	0	0
	ason To	tals	0-1	3.68	3	3	0	0	0	14.2	17	6	6	0	0	4	13	0	0

MAJOR LEAGUE HITTING TOTALS

YEAR TEAM	AVG.	G	AB	R	н	2B	3В	HR	RBI	SH	SF	HBP	BB	so	SB	CS	SLG	OBP	E
2017 METS	.143	17	21	1	3	0	0	0	1	3	0	0	0	7	0	0	.143	.143	1
Career Totals	.169	47	71	2	12	2	1	0	8	7	1	0	4	19	0	0	.225	.211	2

Last Home Run — None

Most Hits, Game — 3 hits, 6/28/15 vs. Cincinnati **Most RBI, Game** — 4 RBI, 6/28/15 vs. Cincinnati

CARFFR FIFI DING

POS	G	PO	Α	E	PCT	TC	DP
Р	41	5	46	2	962	53	5



\$ 210 \b L \ \ R

BIRTHDATE: October 14, 1993 BIRTHPLACE: Springfield, MA RESIDES: Davtona, FL

MLB SERVICE TIME: 0 Years, 0 Days

SIGNED BY: Jon Updike

HOW OBTAINED: Mets eighth-round pick in the 2015 First-Year Player Draft **CONTRACT STATUS: Signed through 2018**

2017 SFASON

- · Began the year with St. Lucie (A) of the Florida State League...Was promoted to Binghamton (AA) of the Eastern League on August 14.
- Named to the mid-season and post-season Florida State League All-Star teams.
- · Batted .314 (54-172) over the first two months of the season with St. Lucie.
- Batted .363 (33-91) with 42 RBI with runners in scoring position while playing for St. Lucie.
- Recorded 26 multi-hit games (19 two-hit games and seven three-hit games) with St. Lucie.
- Had a 13-game hitting streak from April 26-May 9 where he batted .479 (23-48).
- · Drove in five runs on May 21 vs. Dunedin.
- · Saw action at catcher, first base and designated hitter during the season.

2016 SEASON

- · Batted .367 (22-60) with runners in scoring position.
- · Hit .305 (61-200) vs. righthanded pitching and .308 (12-39) vs. lefthanded pitching.

2015 SFASON

- · Named to the Appalachian League's postseason All-Star team.
- · Was the Sterling Award co-winner at Kingsport, emblematic of the top player on his team.

MAZEIKA ON SOCIAL MEDIA



@pattayymaz10



(i) @pattayymaz10

· Led the Appalachian League in doubles (27) and on-base percentage (.451)...Was second in the circuit in batting average (.354), RBI (48) and hits (80)...Was tied for second in extra-base hits (32), third in slugging percentage (.540) and fourth in total bases (122).

RACKGROUND

- Patrick Alan Mazeika graduated from Salisbury (CT) High School before attending Stetson University.
- Earned first-team Atlantic Sun all-conference honors during his freshman and junior seasons at Stetson.
- Also voted a first-team freshman All-American by Baseball America in 2013.

CAREER TRANSACTIONS

· Selected by the New York Mets in the eighthround of the 2015 First-Year Player Draft.

CARFFR STATISTICS

YEAR	TEAM	AVG	G	АВ	R	н	2B	3B	HR	RBI	SH	SF	НВР	вв	so	SB	cs	SLG	ОВР	Е
2015	Kingsport (R)	.354	62	226	44	80	27	0	5	48	0	1	17	24	26	1	0	.540	.451	1
2016	Columbia (A)	.305	70	239	34	73	14	0	3	35	1	5	10	38	39	2	0	.402	.414	4
2017	St. Lucie (A)	.287	100	352	45	101	21	0	7	50	0	2	12	48	53	2	2	.406	.398	5
	Binghamton (AA)	.333	6	21	3	7	5	0	0	5	0	0	0	2	6	0	0	.571	.391	0
Minor	League Totals	.311	238	838	126	261	67	0	15	138	1	8	39	112	124	5	2	.445	.413	10

BIRTHDATE: October 18, 1991 BIRTHPLACE: Nashua, NH

RESIDES: Nashua, NH

MLB SERVICE TIME: 0 Years, 38 Days

SIGNED BY: Art Pontarelli

HOW OBTAINED: Mets 13th-round of the 2013 First-Year Player Draft

CONTRACT STATUS: Arbitration Eligible after 2020. Eligible Free Agent after 2023

2017 SEASON

- Had his contract selected from Las Vegas (AAA) of the Pacific Coast League on August 13... Was optioned to Las Vegas on August 17...Also with the Mets from August 22-26, August 27 as the 26th man for a doubleheader and from September 5-end of the season.
- · Made his major league debut on August 22 vs. Arizona.
- Held lefthanders to a .222 (4-18) batting average and righthanders to a .250 (4-16) mark.
- Went 6-5 with four saves and a 4.15 ERA (30) earned runs/65.0 innings) in 47 games, one start with Las Vegas (AAA).

2016 SFASON

 In 41 games (four starts) between St. Lucie (A) of the Florida State League and Binghamton (AA) of the Eastern League, he went 5-1 with two saves and a 2.29 ERA (24 earned runs/82.2 innings)...Struck out 81 and walked 21.

2014 SFASON

· Named a South Atlantic League mid-season All-Star with Savannah (A).

RACKGROUND

Kevin Michael McGowan graduated from

McGOWAN ON SOCIAL MEDIA



@kevinmcgowanjr



(i) @kevinmichaeljr

Nashua North (NH) HS where he was a twotime All-State selection...Selected to the New Hampshire vs. Connecticut All-Star Game as a

- Played four years of hockey while in high school...Was selected to the Senior All-Star Game in his final season at Nashua North.
- Attended Franklin Pierce University for three years before being selected by the Mets... Finished his career tied for the ninth-most appearances in program history (45).
- Became the second player from Franklin Pierce College (NH) to appear in the majors...LHP Steve Hathaway pitched for Arizona in 2016.
- Uncle, Sean McGowan, was a third-round selection by the San Francisco Giants in the 1999 First-Year Player draft and played six seasons in the minors with San Francisco and Boston...Sean reached Triple-A in the Giants organization (Fresno).

CARFFR TRANSACTIONS

Selected by the New York Mets in the 13th round of the 2013 First-Year Player Draft.

CARFER STATISTICS

YEAR	TEAM	W-L	ERA	G	GS	CG	SHO	sv	IP	н	R	ER	HR	НВ	ВВ	so	WP	вк
2013	Brooklyn (A)	0-2	5.28	14	1	0	0	3	30.2	33	20	18	2	4	8	27	1	0
2014	Savannah (A)	4-2	2.14	10	10	1	1	0	59.0	42	17	14	2	3	22	44	4	0
	St. Lucie (A)	3-5	5.06	11	10	0	0	0	58.2	57	37	33	3	3	24	30	3	0
2015	St. Lucie (A)	6-10	4.50	24	23	0	0	0	132.0	139	77	66	4	3	49	72	8	0
	Binghamton (AA)	0-1	9.00	2	1	0	0	0	7.0	16	8	7	0	1	4	5	2	0
2016	St. Lucie (A)	1-0	0.82	15	2	0	0	2	33.0	20	4	3	1	0	4	33	2	0
	Binghamton (AA)	4-1	3.26	26	2	0	0	0	49.2	48	20	18	2	2	17	48	3	0
	Las Vegas (AAA)	0-0	5.40	1	0	0	0	0	1.2	2	1	1	1	0	1	2	0	0
2017	Las Vegas (AAA)	6-5	4.15	47	1	0	0	4	65.0	63	35	30	8	1	25	57	4	1
	METS	0-0	5.19	8	0	0	0	0	8.2	8	5	5	2	0	6	8	0	0
Minor	League Totals	24-26	3.92	150	50	1	1	9	436.2	420	219	190	23	17	154	318	27	0
Major	League Totals	0-0	5.19	8	0	0	0	0	8.2	8	5	5	2	0	6	8	0	0

CARFFR FIFI DING

POS	G	PO	Α	Е	PCT	TC	DP
Р	8	0	0	0		0	0



± 6-3 | ≥ 220 | ± R ± R | ♥ 23

BIRTHDATE: March 8, 1995 BIRTHPLACE: Santiago, DR RESIDES: Santiago, DR

MLB SERVICE TIME: 0 Years, 0 Days SIGNED BY: Daurys Nin & Gerardo Cabrera HOW OBTAINED: Signed as a non-drafted free agent on January 11, 2012

CONTRACT STATUS: Signed through 2018

2017 SFASON

- Spent the early part of the year recovering from his September, 2015 Tommy John surgery.
- Joined St. Lucie (A) of the Florida State League on May 16 and was promoted to Binghamton (AA) of the Eastern League on June 16.
- Went a combined 5-10 with a 3.21 ERA (38 earned runs/106.2 innings) in 18 games (17 starts)...Struck out 86 and walked 26.
- Posted a 1.26 ERA (four earned runs/28.2 innings) in five starts for St. Lucie before his promotion.
- Tossed back-to-back complete games on August 11 at Akron (6.0 innings) and August 18 vs. Portland (7.0 innings).
- Worked out of the bullpen on July 30 vs. New Hampshire for his only relief appearance of the season...Tossed 6.0 innings and allowed two runs, earned, on five hits...Came out of the bullpen because Tommy Milone made a MLB rehab start with Binghamton that night.
- Tossed 6.0 or more innings in 10 of his 12 starts with Binghamton, including four outings of 7.0 innings.

2016 SEASON

- Spent the regular season recovering from Tommy John surgery in 2015.
- Returned to action in the Arizona Fall League following the season.
- Added to the 40-man roster following the 2016 season.

2015 SEASON

 Experienced right elbow problems throughout most of the season...Underwent Tommy John Surgery on September 1 at the Hospital for Special Surgery in New York...Surgery was performed by Dr. David Altchek.

2014 SFASON

- Was the Sterling Award winner for Brooklyn, emblematic of the most valuable player on his team.
- Selected to the New York-Penn League All-Star Game.
- Led the NYPL in WHIP (0.84), opponent's batting average (.170) and strikeouts (91)...Was tied for first in wins (seven) and was fourth in innings pitched (76.1).

RACKGROUND

- Marcos Molina graduated from Centro Educativo Quisqueya in Santiago.
- Brother, Marcos Lennin Molina, pitched in the Cincinnati Reds organization from 2008-2009, reaching as high as Sarasota (A) of the Florida State League.
- Enjoys playing video games in his spare time.

CAREER TRANSACTIONS

 Signed as a non-drafted free agent on January 11, 2012.

CAREER STATISTICS

YEAR	TEAM	W-L	ERA	G	GS	CG	SHO	sv	IP	Н	R	ER	HR	НВ	BB	so	WP	BK
2012	DSL Mets1 (R)	2-2	3.78	9	8	0	0	0	33.1	32	17	14	0	4	8	19	3	1
2012	DSL Mets2 (R)	3-0	3.27	5	5	0	0	0	22.0	16	8	8	0	1	6	21	4	0
2013	GCL Mets (R)	4-3	4.39	11	6	1	0	0	53.1	56	31	26	3	7	14	43	4	3
2014	Brooklyn (A)	7-3	1.77	12	12	0	0	0	76.1	46	18	15	2	6	18	91	2	0
2015	GCL Mets (R)	0-0	0.00	1	1	0	0	0	3.0	0	0	0	0	0	0	3	0	0
	St. Lucie (A)	1-5	4.57	8	7	0	0	0	41.1	49	26	21	1	2	11	36	0	2
2016						Di	d Not F	itch -	Injured									
2017	St. Lucie (A)	2-3	1.26	5	5	0	0	0	28.2	17	6	4	1	1	5	23	0	0
	Binghamton (AA)	3-7	3.92	13	12	2	0	0	78.0	77	37	34	5	2	21	63	3	0
Minor	League Totals	22-23	3.27	64	56	3	0	0	336.0	293	143	122	12	23	83	299	16	6



≥ 186 ± R ± R

BIRTHDATE: October 17, 1990 BIRTHPLACE: Higuerito, Banica, DR

RESIDES: Higuerito, Banica, DR MLB SERVICE TIME: 2 Years, 68 Days

SIGNED BY: Rafael Perez, Ismael Cruz &

Gerardo Cabrera HOW OBTAINED: Signed as a non-drafted

free agent on January 20, 2011 **CONTRACT STATUS: Arbitration Eligible** after 2018. Eligible Free Agent after 2021

2017 SFASON

- Appeared in a career-high 34 games and made a career-high 18 starts...Also set career-highs in wins, innings pitched and strikeouts.
- Earned the win on June 25 at San Francisco, his first win since September 10, 2014.
- Went 4-1 with a 3.22 ERA (13 earned runs/36.1 innings) over a seven-game (six-start) stretch from August 14-September 9.... The Mets were 5-2 in those seven games.
- Over his last nine starts, he went 4-3 with a 3.91 ERA (22 earned runs/50.2 innings pitched)...Struck out five or more batters in nine of his last 12 starts...Tossed 5.0 or more innings in seven of his last nine starts.
- Turned in a career-best 12.1 inning scoreless streak from August 30-September 4...That streak included a career-high 8.1-inning outing on August 30 at Cincinnati.
- Averaged 8.62 strikeouts per nine innings and had 11 games with 10 or more swing and misses.

2016 SFASON

- Was recalled from Las Vegas (AAA) of the Pacific Coast League on August 28...Also with the Mets from April 13-23.
- Named the Pacific Coast League Pitcher of the Week for the week of May 9-15.
- Named the Eastern League's Pitcher of the Week for the week of July 25-31.

2015 SFASON

- Made his first Opening Day roster...Optioned to Las Vegas (AAA) of the Pacific Coast League on April 17...Recalled from Vegas on April 28...Optioned once again on April 29... His option was rescinded and he was placed on the 15-Day Disabled List on April 30 with right rotator cuff inflammation... Did not pitch in the majors the rest of the season.
- Made his only start of the year on April 28 at Miami...Struck out six batters in 5.2 innings.

CARFFR RESTS

WIN STREAK

3 games 8/30/17-9/9/17

LOSS STREAK

6 games

4/10/15-5/25/17

STRIKEOUTS, GAME

10 strikeouts

5/25/14 vs. Arizona (G1)

DOUBLE-DIGIT STRIKEOUT GAMES

1 game

10 strikeouts, 5/25/14 vs. Arizona (G1)

LONGEST OUTING, STARTER

8.1 innings

8/30/17 vs. Cincinnati

LONGEST OUTING, RELIEVER

3.2 innings

2x, last, 6/19/17 at Los Angeles-NL

MOST WALKS, GAME 6 walks

8/29/16 vs. Miami

SCORELESS STREAK

12.1 innings 8/30/17-9/4/17

LAST COMPLETE GAME None

LAST COMPLETE-GAME **SHUTOUT**

None

2014 SFASON

- Made his major league debut on May 14 against the Yankees at Citi Field, taking the loss in the Mets' 4-0 defeat...Pitched 6.0 innings, allowing five hits and three earned runs...The only other Mets to make their major league debut in the Subway Series were Jaime Cerda (June 28, 2002) and Jacob deGrom (May 15, 2014).
- · Fanned a season-best 10 in his third career start on May 25 against Arizona at Citi Field.
- Earned his first major league win in his seventh career start on September 10 against Colorado at Citi Field...Pitched 5.1 scoreless innings, allowing three hits with seven strikeouts.

2013 SFASON

- Named to Baseball America's First Team Minor League All-Star team.
- Was voted the Sterling Award winner symbolic of the top player on his Las Vegas team...lt was his third year in the organization and his third Sterling Award.
- · Led all Mets' minor leaguers with 150 strikeouts.
- Started the Futures Game for the World Team on July 14 at Citi Field...Pitched a scoreless inning.

2012 SFASON

 Named the Sterling Pitcher of the Year...Finished fourth in the organization with a 2.36 ERA and third with 11 wins.

2011 SFASON

 Won the Sterling Award emblematic of Most Valuable Player on his Gulf Coast (R) team.

RACKGROUND

- Rafael Montero played baseball at Escuela Francisco Sergio Castillo en Iguerito de Banica.
- Started the SiriusXM Futures Game for the World Team on July 14, 2013 at Citi Field...Pitched a scoreless inning.
- Became the first pitcher from any organization to make a start in the Dominican Summer League and then make a start in Triple-A two years later.
- · Enjoys fishing and playing dominoes.

CARFFR TRANSACTIONS

- Signed by the New York Mets as a non-drafted free agent on January 20, 2011.
- On the 15-Day Disabled List from April 30, 2015-end of the season with right rotator cuff inflammation.

CAREER STATISTICS

YEAR	TEAM	W-L	ERA	G	GS	CG	SHO	sv	IP	н	R	ER	HR	нв	вв	so	WP	вк
2011	DSL Mets1 (R)	1-1	1.00	4	4	0	0	0	18.0	7	2	2	1	0	0	20	1	0
	GCL Mets (R)	1-2	1.45	7	4	0	0	1	31.0	28	11	5	0	5	6	32	2	0
	Kingsport (R)	2-1	4.24	4	4	0	0	0	17.0	17	8	8	2	0	6	9	1	0
	Brooklyn (A)	1-0	3.60	2	0	0	0	0	5.0	3	2	2	1	0	1	5	0	0
2012	Savannah (A)	6-3	2.52	12	12	0	0	0	71.1	61	24	20	4	1	8	54	2	1
	St. Lucie (A)	5-2	2.13	8	8	1	0	0	50.2	35	13	12	2	2	11	56	0	1
2013	Binghamton (AA)	7-3	2.43	11	11	0	0	0	66.2	51	21	18	2	0	10	72	0	2
	Las Vegas (AAA)	5-4	3.05	16	16	0	0	0	88.2	85	35	30	4	0	25	78	1	1
2014	Las Vegas (AAA)	6-4	3.60	16	16	0	0	0	80.0	69	43	32	4	1	34	80	2	1
	St. Lucie (A)#	0-0	0.00	1	1	0	0	0	4.0	2	0	0	0	0	1	4	0	0
	GCL Mets (R)#	0-0	4.50	1	1	0	0	0	2.0	3	1	1	0	0	0	3	0	0
	METS	1-3	4.06	10	8	0	0	0	44.1	44	21	20	8	0	23	42	0	0
2015	GCL Mets (R)#	0-0	0.00	3	2	0	0	0	6.0	5	0	0	0	0	0	6	0	0
	St. Lucie (A)#	0-0	3.60	2	2	0	0	0	5.0	5	2	2	0	0	3	1	0	0
	Las Vegas (AAA)	1-0	5.87	2	2	0	0	0	7.2	8	6	5	1	0	1	7	0	0
	METS	0-1	4.50	5	1	0	0	0	10.0	9	6	5	0	0	5	13	0	0
2016	Las Vegas (AAA)	4-6	7.20	16	16	0	0	0	80.0	111	70	64	12	0	40	68	3	1
	Binghamton (AA)	4-3	2.20	9	9	1	0	0	49.0	35	17	12	4	4	19	40	1	1
	METS	0-1	8.05	9	3	0	0	0	19.0	23	17	17	4	0	16	20	2	0
2017	METS	5-11	5.52	34	18	0	0	0	119.0	141	75	73	12	5	67	114	6	1
	Las Vegas (AAA)	0-2	2.48	5	5	0	0	0	29.0	18	9	8	3	0	12	37	0	0
	Minor League Totals	43-31	3.26	119	113	2	0	1	611.0	543	264	221	40	13	177	572	13	8
	Major League Totals	6-16	5.38	58	30	0	0	0	192.1	217	119	115	24	5	111	189	8	1

rehabilitation assignment

MAJOR LEAGUE HITTING TOTALS

YEAR	TEAM	AVG	G	AB	R	Н	2B	3B	HR	RBI	SH	SF	HBP	вв	SO	SB	CS	SLG	OBP	Е
2017	METS	.080	34	25	1	2	0	0	0		3	0	0	0	10	0	0		.080	-
	Totals	.047	58	43	1	2	0	0	0	1	5	0	0	0	19	0	0	.047	.047	

Last Home Run - None

Most Hits, Game — 1, 2x, last - August 3, 2017 at Colorado

Most RBI, Game — 1, August 3, 2017 at Colorado

CAREER FIELDING

POS	G	PO	Α	E	PCT	TC	DP
P	58	8	22	0	1.000	30	2



± 6-0 | ≥ 211 | ± R ∓ R | 5 23

BIRTHDATE: April 12, 1994 BIRTHPLACE: San Juan, PR RESIDES: Oviedo, FL

MLB SERVICE TIME: 0 Years, 20 Days

SIGNED BY: Mike SIlvestri

HOW OBTAINED: Mets eighth-round pick in the 2012 First-Year Player Draft CONTRACT STATUS: Arbitration Eligible after 2020. Eligible Free Agent after 2023

2017 SEASON

- Was recalled from Binghamton (AA) of the Eastern League on September 12...Made his major league debut as a pinch-hitter on September 13 at the Cubs.
- Registered his first major league hit and RBI on September 14 at the Cubs as a pinch-hitter.
- Behind the plate at Binghamton, Nido threw out 45.1% of potential basestealers (23-51)...Was an Eastern League mid-season All-Star and started the E.L. All-Star Game.
- Participated in the SiriusXM Futures Game during MLB's All-Star Week...Went 2-2 with two RBI as a catcher for the World squad.
- Played 13 games for Scottsdale in the Arizona Fall League...Drove in seven runs in 13 games with the Scorpions.
- Finished second in the Arizona Fall League's Hitting Challenge competition to Minnesota's Chris Paul

2016 SEASON

 Won the Florida State League batting title after hitting .313 (110-352) in 90 games for St. Lucie... Note Nido actually hit .320 (110-344) but his average was recalculated at the end of the season to qualify him for the batting title by adding eight extra at-bats.

NIDO ON SOCIAL MEDIA © wtnido24

- Won the Sterling Award for St. Lucie, emblematic of the most valuable player on his team.
- Named a mid-season and post-season Florida State League All-Star...Was also tabbed a High Class-A All-Star by Baseball America.

2015 SEASON

 Named to the mid-season South Atlantic League All-Star team.

RACKGROUND

- Tomas E. Nido graduated from Orangewood Christian (FL) High School...Played four years of baseball, two years of basketball and two years of volleyball while at Orangewood Christian.
- Was originally committed to Florida State before signing with the Mets.

CAREER TRANSACTIONS

 Selected by the New York Mets in the eighthround of the 2012 First-Year Player Draft.

CARFFR STATISTICS

YEAR	TEAM	AVG	G	AB	R	н	2B	3B	HR	RBI	SH	SF	НВР	вв	so	SB	cs	SLG	ОВР	Е
2012	Kingsport (R)	.242	38	124	15	30	6	0	2	15	0	3	1	12	23	1	0	.339	.307	7
2013	Brooklyn (A)	.185	33	119	3	22	6	0	1	11	1	0	1	4	21	0	1	.261	.218	4
2014	Brooklyn (A)	.277	58	188	20	52	6	1	1	21	0	1	0	14	41	2	2	.335	.325	7
2015	Savannah (A)	.259	86	317	39	82	14	2	6	40	1	4	1	12	86	1	1	.372	.284	14
2016	St. Lucie (A)	.320	90	344	38	110	23	2	7	46	0	4	3	19	42	0	1	.459	.357	9
2017	Binghamton (AA)	.232	102	367	41	85	19	1	8	60	0	6	1	30	63	0	0	.354	.287	5
	METS	.300	5	10	0	3	1	0	0	3	0	0	0	0	2	0	0	.400	.300	0
Minor	League Totals	.261	407	1459	156	381	74	6	25	193	2	18	7	91	276	4	5	.371	.304	46
Major	League Totals	.300	5	10	0	3	1	0	0	3	0	0	0	0	2	0	0	.400	.300	0

CAREER FIELDING

POS	G	PO	Α	Е	PCT	TC	DP
С	3	18	0	0	1.000	18	0



| **≥ 206** | **a** L ∓ R

BIRTHDATE: March 27, 1993 BIRTHPLACE: Cheyenne, WY **RESIDES: Cheyenne, WY**

MLB SERVICE TIME: 1 Year, 42 Days

SIGNED BY: Jim Reeves

HOW OBTAINED: Mets first-round pick (13th overall) in the 2011 First-Year Player

CONTRACT STATUS: Arbitration Eligible after 2019. Eligible Free Agent after 2022

2017 SFASON

- Began the season on the 10-Day Disabled List (right hamstring) and was optioned to Las Vegas (AAA) on May 16...Was recalled from Vegas on June 16 before landing on the 10-Day DL on July 8 with a partially collapsed lung (retroactive to July 5)... Activated from the DL on July 28.
- Established career-highs in games played (69), hits (46), doubles (11), triples (one), home runs (five), RBI (21), runs (26), stolen bases (two) and walks (33).
- Had the fourth-best on-base percentage (.379) among major league rookies (third-best among NL rookies)...Trailed Aaron Judge (.422), Rhys Hoskins (.396) and José Martinez (.379)... His 33 walks were seventh-most among NL rookies.
- Had 15.3% walk rate, which was tied for the 10th-highest among players with 200 or more plate appearances.
- · According to Statcast, he swung at 13.3% of pitches outside the strike zone, the third-lowest among more than 400 hitters who saw at least 250 or more pitches out of the strike zone.
- Batted .281 (38-135) with nine doubles and all five of his home runs vs. righthanded pitching.
- Was 5-16 (.313) with two doubles, two RBI and four walks as a pinch-hitter...In his major-league career, Nimmo is a .393 (11-28) hitter as a pinch-hitter.
- Reached base safely in all four of his plate appearances on August 23 vs. Arizona...In doing so, Nimmo became the fourth rookie in franchise history to start in the leadoff spot and reach base safely in every plate appearance with at least four times up to bat...The other rookies to accomplish the feat were Mookie Wilson (1981), Gregg Jefferies (1989) and Kazuo Matsui (2004)...The last rookie on any team to do so was Washington's Trea Turner, on August 23, 2016 at Baltimore... Research courtesy of Elias.
- Reached base safely in a career-best 10 straight games from August 27-September 5.
- Turned in his first career multi-homer game on September 7 vs. Cincinnati...Finished the day 3-4 with three RBI and three runs scored...His three hits and three RBI matched his careerhighs while his three runs scored were a new career-high.

NIMMO ON SOCIAL MEDIA

@You_Found_Nimmo

@bnimmo24

CAREER BESTS

HITS, GAME

3 hits 4x, last, 9/25/17 vs. Atlanta

HOME RUNS, GAME 2 home runs

9/7/17 vs. Cincinnati

MULTI-HR GAMES

1 multi-home run game 1 two-home run game

> **LEADOFF HR** None

INSIDE-THE-PARK HR None

WALK-OFF HOME RUNS None

PINCH-HIT HOME RUNS None

> **RBI, GAME** 3 RBI

2x, last, 9/7/17 vs. Cincinnati

STOLEN BASES, GAME 1 stolen base

2x, last, 9/5/17 vs. Philadelphia

HITTING STREAK

6 games 6/27/16-7/2/16

GRAND SLAMS None

Was the second Mets rookie with two homers from the clean-up spot...Jesse Gonder also did so on July 11, 1963 vs. the Dodgers at the Polo Grounds.

· Played for Team Italy during the 2017 World Baseball Classic (three games)...Suffered a strained right hamstring while playing for Italy.

2016 SFASON

- Received his first call-up to the major leagues on June 25 and stayed with the Mets through July 18...Was also with the Mets July 29-August 2, August 4-10 and September 6 through the end of the season.
- Made his major league debut on June 26 at Atlanta and went 0-4...Grabbed his first major league hit a day later on June 27 at Washington (a single off Joe Ross).
- Recorded his first RBI on June 30 vs.
 Chicago-NL...Came on the ninth pitch of his at-bat in the seventh inning to ignite the Mets' game-winning rally.
- Hit his first major league homer off Jason Hammel in the fourth inning on July 1 at Citi Field...Finished the game with a career-high three RBI
- Named the Sterling Minor League
 Organizational Co-Player of the Year along with
 infield prospect Amed Rosario...The award is
 given annually by the Mets organization to the
 top player(s) in their minor league system.
- Finished second in the PCL with his .352 batting average behind teammate T.J. Rivera...Nimmo led the league in on-base percentage (.423) and was fourth in slugging percentage (.541).
- Named a Baseball America Triple-A All-Star.
- Received the Webster Award at the end of the season, given annually to the Mets minor leaguer who best exemplifies the integrity and character displayed by Richard Webster.

2015 SEASON

- Began the year with Binghamton (AA) of the Eastern League...Promoted to Las Vegas (AAA) of the Pacific Coast League on July 28.
- Participated in the SiriusXM Futures Game in Cincinnati on July 12...Went 1-for-2 with an RBI and a run scored while playing centerfield.
- Named to the mid-season Eastern League All-Star team.

2014 SFASON

- Won the Sterling Award, symbolic of the Most Valuable Player on his St. Lucie team.
- Named to the mid-season FSL All-Star team.

2013 SFASON

- Spent the entire season at Savannah (A) of the South Atlantic League...Named a SAL All-Star.
- Participated in the SiriusXM Futures Game at Citi Field...Was 0-for-2.

RACKGROUND

- Brandon Tate Nimmo graduated from Cheyenne East (WY) High School where he played American Legion ball for Post 6 because his high school did not have a baseball team...He won the MVP at the 2010 Under Armour All-America Game at Wrigley Field...Also played football and ran track in high school.
- Became the first-ever first-round draft pick from the state of Wyoming...Became the 16th player born in Wyoming to play in the major leagues.
- Committed to the University of Arkansas before signing with the Mets.
- His father wrestled collegiately, while his brother was an outfielder for four years at the University of Nebraska, playing in the 2005 College World Series.
- Was Santa at the Mets annual Kids Holiday Party in 2017...Appeared as an elf at the Mets annual Kids Holiday Party in December, 2016 to help hand out presents to children.
- Participated in the inaugural Kids Holiday Shopping Spree on December 14, 2016 at Target in College Point, Queens...Helped children pick out holiday gifts for them and their families.
- Attended New York Governor Andrew Cuomo's New York State of the State in Albany on January 4, 2018.

CARFFR TRANSACTIONS

- Drafted by the New York Mets in the first-round (13th overall) in the 2011 First-Year Player Draft.
- On the 10-Day Disabled List, March 30-May 16, 2017, with a right hamstring injury.
- On the 10-Day Disabled List, July 8-28, 2017, with a partially collapsed lung.

IN A PINCH

The Mets have had five games in franchise history where two pinch-hitters have connected for home runs in the same game. Here's a look:

Date	Opponent	Hitter	Inning	Hitter	Inning
8/15/62	Phillies	Choo Choo Coleman	6th	Jim Hickman	8th
9/17/63	Phillies	Joe Hicks	7th	Frank Thomas	9th
8/4/66	Giants	John Stephenson	8th	Ron Swoboda	9th
5/4/91	Giants	Mackey Sasser	9th	Mark Carreon	9th
5/11/97	Cardinals	Butch Huskey	9th	Carl Everett	9th

CAREER STATISTICS

YEAR	TEAM	AVG	G	AB	R	Н	2B	3B	HR	RBI	SH	SF	НВР	вв	so	SB	cs	SLG	OBP	Е
2011	GCL Mets (R)	.241	7	29	5	7	0	0	2	4	0	0	0	3	9	0	0	.448	.313	0
	Kingsport (R)	.111	3	9	0	1	0	0	0	0	0	0	0	3	5	0	0	.111	.333	0
2012	Brooklyn (A)	.248	69	266	41	66	20	2	6	40	1	1	7	46	78	1	5	.406	.372	1
2013	Savannah (A)	.273	110	395	62	108	16	6	2	40	1	2	11	71	131	10	7	.359	.397	7
2014	St. Lucie (A)	.322	62	227	59	73	9	5	4	25	0	0	2	50	51	9	3	.458	.448	1
	Binghamton (AA)	.238	65	240	38	57	12	4	6	26	2	0	1	36	54	5	1	.396	.339	1
2015	Binghamton (AA)	.279	68	269	26	75	12	3	2	16	0	1	6	26	55	0	2	.368	.354	1
	St. Lucie (A)	.125	4	16	3	2	1	0	0	2	0	0	0	4	3	0	0	.188	.300	0
	Las Vegas (AAA)	.264	32	91	19	24	3	1	3	8	0	1	2	18	20	5	4	.418	.393	1
2016	Las Vegas (AAA)	.352	97	392	72	138	25	8	11	61	2	1	3	46	73	7	8	.541	.423	3
	METS	.274	32	73	12	20	1	0	1	6	0	0	1	6	20	0	0	.329	.338	1
2017	METS	.260	69	177	26	46	11	1	5	21	1	2	2	33	60	2	0	.418	.379	1
	Las Vegas (AAA)	.227	42	163	23	37	12	1	3	17	0	0	2	33	49	0	0	.368	.364	1
	St. Lucie (A)#	.222	5	18	4	4	2	0	1	4	0	0	0	5	4	0	0	.500	.391	0
Minor	League Totals	.280	564	2115	352	592	112	30	40	243	6	6	34	341	532	37	30	.418	.387	16
Maior	League Totals	.264	101	250	38	66	12	1	6	27	1	2	3	39	80	2	0	.392	.367	2

WORLD BASEBALL CLASSIC

YEAR CLUB	AVG	G	AB	R	Н	2B	3B	HR	RBI	SH	SF	НВ	BB	so	SB	CS	SLG	OBP	Е
2017 Italy	.182	3	11	3	2	0	0	1	2	0	0	0	2	2	0	0	.455	.308	0

CAREER FIELDING

POS	G	PO	Α	E	PCT.	TC	DP
OF	72	137	2	2	.986	141	0



± 6-5 | ≥ 245 | ± R ± R | 5 24

BIRTHDATE: September 3, 1993
BIRTHPLACE: San Diego, CA
RESIDES: San Diego, CA

MLB SERVICE TIME: 0 Years, 0 Days

SIGNED BY: Fred Mazuca

HOW OBTAINED: Mets seventh-round pick in the 2012 First-Year Player Draft CONTRACT STATUS: Signed through 2018

2017 SFASON

- Named the Eastern League's Pitcher of the Year after going 12-5 with a 2.28 ERA (34 earned runs/134.1 innings) in 24 starts with Binghamton (AA)...Was also tabbed the Mets' Sterling Organizational Pitcher of the Year.
- Baseball America named him to the Double-A All-Star team.
- His 2.28 ERA was best in the Eastern League among qualified pitchers and was also the lowest for any qualified starter in Double-A...
 The next-best ERA behind Oswalt was Dakota Hudson's 2.53 ERA for Springfield (AA) of the Texas League.
- The 2.28 ERA was the third-lowest ERA in Binghamton team history behind Bobby J. Jones (1.88 ERA in 1992) and Paul Wilson (2.17 ERA in 1995).
- Finished second in the EL in victories (12), third in WHIP (1.18) and fifth in opponents average against (.236).
- Named to the Eastern League's mid-season and post-season All-Star teams.
- Struck out a career-best 119 batters.
- Compiled a 4-1 record with a 1.65 ERA (six earned runs/32.2 innings) in five starts during August...In 32.2 innings, he allowed 25 hits, walked seven and whiffed 31.
- Turned in a pair of 7.0-inning complete-game victories in August (vs. Trenton on August 3 and vs. Portland on August 20)...Was named the Eastern League's Pitcher of the Week for his start on August 3 vs. Trenton (a 7.0-inning, complete-game shutout).

- Went at least 7.0 innings four times and at least 6.0 innings in 18 of his 24 starts.
- Was 9-1 with six no decisions over his final 16 starts of the season from May 25 until the end of the season...Over his final 12 starts he posted a 1.53 ERA (12 earned runs/70.1 innings).

2016 SFASON

 Pitched for Scottsdale in the Arizona Fall League following the season...Went 4-1 with a 3.33 ERA (10 earned runs/27.0 innings) in seven starts for the Scorpions...Struck out 21 in his 27.0 innings.

2014 SFASON

 Named to the mid-season New York-Penn League All-Star team.

BACKGROUND

- Corey Edward Oswalt graduated from Madison (CA) High School in 2012.
- Was committed to UC Santa Barbara as a position player (third base/shortstop) before being selected by the Mets as a pitcher in the draft...Pitched 20.0 innings as a senior at Madison
- Played three years of basketball and four years of baseball at Madison.
- Brother, Todd, was a wide receiver at California Lutheran while cousin, Chris Bonner, was a quarterback at Colorado State-Pueblo and led them to a Division II Championship in 2014.

CAREER TRANSACTIONS

• Selected by the New York Mets in the seventh round of the 2012 First-Year Player Draft.

					UN	IVLLIV	JIMII	JIIU	J									
YEAR	TEAM	W-L	ERA	G	GS	CG	SHO	sv	IP	Н	R	ER	HR	НВ	ВВ	so	WP	вк
2012	Kingsport (R)	4-3	8.15	9	6	0	0	0	35.1	49	33	32	1	4	7	20	2	1
2013	Kingsport (R)	0-1	3.46	3	2	0	0	0	13.0	14	6	5	0	0	1	11	2	0
2014	Brooklyn (A)	6-2	2.26	12	11	0	0	0	67.2	55	20	17	1	3	15	59	1	0
2015	Savannah (A)	11-5	3.36	23	23	0	0	0	128.2	153	59	48	6	1	21	99	13	2
2016	St. Lucie (A)	4-2	4.12	14	13	0	0	0	67.2	73	34	31	4	2	18	68	2	0
	GCL Mets (R)	0-0	0.00	1	1	0	0	0	1.0	0	0	0	0	1	0	3	0	0
2017	Binghamton (AA)	12-5	2.28	24	24	2	1	0	134.1	118	40	34	9	4	40	119	7	0
Minor	League Totals	37-18	3.36	86	80	2	1	0	447.2	462	192	167	21	15	102	379	27	3

PADEED STATISTICS



± 6-2 | ≥ 224 | ± R ± R | 5 27

BIRTHDATE: February 26, 1991
BIRTHPLACE: Carmel, IN

RESIDES: Phoenix, AZ

MLB SERVICE TIME: 1 Year, 167 Days

SIGNED BY: Scott Tricka

HOW OBTAINED: Mets Supplemental round pick (35th overall) in the 2012 First-Year Player Draft

CONTRACT STATUS: Arbitration Eligible after 2018. Eligible Free Agent after 2022

2017 SEASON

- Was with the Mets from April 19-May 25 and August 19 through the remainder of the season.
- Batted .303 (23-76) with four doubles, three homers, nine RBI and 12 walks in 27 games for the Mets after being recalled on August 19.
- · His three homers matched his career-high (also 2015).
- Threw out 6-of-31 potential basestealers (19%).
- Worked 1.0 scoreless inning on August 29 at Cincinnati in his second relief appearance of the season...The only other Mets position player to be used as a reliever twice in one season was Matt Franco, who worked in two games in 1999...Also pitched 2.0 innings on April 30 at Washington...Allowed three home runs...Prior to Plawecki, the last Mets position player to pitch was Anthony Recker on June 30, 2013 vs. Washington.
- Made his first career appearance/start at first base in the second game of a doubleheader on September 25 at Atlanta... The only other player in team history to play first base, catcher and pitch in the same season was Todd Zeile, who did so in 2004.
- After the Triple-A All-Star break, Plawecki batted .344 (33-96) for Las Vegas.

2016 SFASON

- Made his first Opening Day roster....Optioned to Las Vegas (AAA) on June 21 and recalled on September 1.
- In his 45 games behind the plate, Mets pitching had a 3.47 ERA (135 earned runs/349.2 innings) with opposing hitters batting .252.

POSTSFASON

• Named to the roster for the NL Wild Card Game vs. San Francisco but did not appear in the game.

PLAWECKI ON SOCIAL MEDIA awecki26

@kplawecki26

CAREER BESTS

HITS, GAME 2 hits

19x, last, 9/30/17 at Philadelphia

HOME RUNS, GAME 1 home run

7x, last, 9/26/17 vs. Atlanta

LEADOFF HR None

INSIDE-THE-PARK HR None

WALK-OFF HOME RUNS
None

PINCH-HIT HOME RUNS
None

RBI, GAME

2x. last. 9/10/15 at Atlanta

STOLEN BASES, GAME

1 stolen base 9/4/17 vs. Philadelphia

HITTING STREAK
7 games
4/29/15-5/8/15

GRAND SLAMS None

2015 SEASON

- Had his contract selected from Las Vegas (AAA) of the Pacific Coast League on April 21...Optioned to Vegas on August 12...Recalled on September 1 and spent the rest of the regular season with the Mets.
- Went 2-4 and scored two runs in his major league debut on April 21 vs. Atlanta.
- Hit his first career home run, a two-out, two-run shot, on April 25 at Yankee Stadium...Went 2-4 with three RBI...Became the third catcher in franchise history to have a home run in one of his first four games...Was the first player for either team to hit his first ML home run in a Subway Series game.
- · Had sinus surgery on December 14.

POSTSEASON

Was on the Mets postseason roster for the NLDS, NLCS and World Series.

2014 SFASON

- Began the year with Binghamton (AA) of the Eastern League and was promoted to Las Vegas (AAA) of the Pacific Coast League on June 25.
- Was the starting catcher for the United States in the Futures Game on July 13 at Minnesota.

2013 SEASON

- Named the Sterling Organizational Co-Player of the Year along with Allan Dykstra.
- · Was a mid-season SAL All-Star at Savannah.

BACKGROUND

Kevin Jeffrey Plawecki attended Westfield (IN)
High School...Was a two-time All-Indy North, All-Hoosiers Crossroads and All-Hamilton County
selection.

 Played three seasons at Purdue...Was named Purdue's Male Athlete of the Year in 2012... Became the first player in school history to be named Big Ten Player of the Year...Was named Most Outstanding Player at the 2012 Big Ten tournament...Was named second team All-America by Collegiate Baseball and was one of three finalists for the Johnny Bench Award as the nation's top collegiate catcher...Struck out 29 times in 638 career at-bats with the Boilermakers.

CARFFR TRANSACTIONS

 Selected by the New York Mets in the supplemental round of the 2012 First-Year Player Draft.

CAREER STATISTICS

YEAR	TEAM	AVG	G	AB	R	н	2B	3B	HR	RBI	SH	SF	НВР	вв	so	SB	cs	SLG	ОВР	Е
2012	Brooklyn (A)	.250	61	216	26	54	8	0	7	27	0	3	8	25	24	0	0	.384	.345	4
2013	Savannah (A)	.314	65	245	35	77	24	1	6	43	0	4	10	23	32	1	0	.494	.390	4
	St. Lucie (A)	.294	60	204	25	60	14	0	2	37	1	1	14	19	21	0	0	.392	.391	3
2014	Binghamton (AA)	.326	58	224	33	73	18	0	6	43	0	4	5	16	27	0	0	.487	.378	3
	Las Vegas (AAA)	.283	43	152	25	43	6	0	5	21	2	1	1	14	21	0	0	.421	.345	3
2015	Las Vegas (AAA)	.224	22	85	7	19	5	1	1	9	0	0	2	3	12	0	0	.341	.267	0
	METS	.219	73	233	18	51	9	0	3	21	1	3	4	17	60	0	0	.296	.280	1
2016	METS	.197	48	132	6	26	6	0	1	11	0	0	2	17	33	0	0	.265	.298	4
	Las Vegas (AAA)	.300	55	190	27	57	11	0	8	40	0	2	2	13	19	0	1	.484	.348	0
2017	Las Vegas (AAA)	.328	64	247	37	81	17	1	9	45	0	6	6	16	38	0	0	.514	.375	0
	METS	.260	37	100	11	26	5	0	3	13	0	1	3	14	17	1	0	.400	.364	0
Minor	League Totals	.297	428	1563	215	464	103	3	44	265	3	21	48	129	194	1	1	.451	.364	17
Major	League Totals	.222	158	465	35	103	20	0	7	45	1	4	9	48	110	1	0	.310	.304	5

CARFER PITCHING STATISTICS

YEAR TEAM	W-L	ERA	G	GS	CG	SHO	sv	IP	Н	R	ER	HR	НВ	ВВ	so	WP	вк
2017 MFTS	0-0	12.00	2	0	0	0	0	3.0	5	4	4	3	0	0	0	0	0

CAREER PLAYOFF STATISTICS

YEAR	RND	TEAM/OPP	AVG	G	AB	R	Н	2B	3B	HR	RBI	SH	SF	HBP	BB	so	SB	CS	SLG	OBP	Е
2015	NLDS	NYM vs LA							Di	d Not	Play										
	NLCS	NYM vs CHC							Di	d Not	Play										
	WS	NYM vs KC							Di	d Not	Play										
2016	NLWC	NYM vs SF							Di	d Not	Play										

CARFFR FIFI DING

POS	G	PO	Α	Е	PCT.	TC	DP
С	144	1070	67	5	.996	1142	4
1B	2	15	1	0	1.000	16	0
Р	2	0	0	0		0	0



± 6-4 | ≥ 215 | ± L ± L | ₩ 27

BIRTHDATE: July 17, 1990
BIRTHPLACE: Nacogdoches, TX
RESIDES: Fort Worth, TX

MLB SERVICE TIME: 0 Years, 114 days
SIGNED BY: Ed Gustafson (Washington)
HOW OBTAINED: Signed as a minor league
free agent on November 17, 2017
CONTRACT STATUS: Signed through 2018

2017 SEASON

- Held lefthanded batters to a .192 (19-99) average with Charlotte (AAA) of the International League.
- Went a season-high 2.1 innings vs. Norfolk on April 6 and Gwinnett on May 6...Also went 2.0 innings on 13 other occasions.
- Struck out 80 batters in 65.2 innings (11.0 strikeouts per 9.0 innings).
- Whiffed five on two different occasions (in 2.1 innings on May 6 vs. Gwinnett and in 2.0 innings on June 19 at Gwinnett).
- Did not allow a run in 11 straight appearances from April 15-May 18 (17.0 innings).

2016 SFASON

- Made his major league debut on May 20 at Kansas City...Worked 1.1 scoreless innings.
- Was unscored upon in his first 5.2 innings.
- Optioned to Charlotte (AAA) of the International League on June 29 and remained in the minors for the remainder of the season.

2015 SEASON

Went 3-6 with a 4.36 ERA (31 earned runs/64.0 innings) over 20 appearances (15 starts) between Hagerstown (A) of the South Atlantic League, Potomac (A) of the Carolina League and Harrisburg (AA) of the Eastern League.

2014 SFASON

- Underwent season-ending Tommy John surgery on June 13.
- Limited to eight starts prior to the surgery.

2013 SEASON

Went 6-4 with a 3.80 ERA (38 earned runs/90.0 innings) and 82 strikeouts over 18 combined starts between Hagerstown (A) of the South Atlantic League and Potomac (A) of the Carolina League.

PURKE ON SOCIAL MEDIA

@mattpurke47

2012 SEASON

 A strained left shoulder limited his season to three starts.

RACKGROUND

- Matthew Taylor Purke graduated from Klein (TX)
 High School in 2009 where he went 4-2 with a
 1.18 ERA as a senior...As a junior at Klein, Purke
 was 12-1 with a 0.37 ERA (76.2 innings) and 147
 strikeouts.
- Played two years of football and three years of basketball at Klein in addition to his time on the diamond.
- Was selected by Texas in the first-round (14th overall) of the 2009 First-Year Player Draft but did not sign and elected to attend Texas Christian University.
- In two seasons at TCU (2010-2011), he went 21-1 with a 2.61 ERA in 31 games (29 starts).
- Selected as the consensus National Freshman of the Year in 2010 after going 16-0 with a 3.02 ERA in 20 appearances...Helped the Horned Frogs reach the College World Series.
- Also was named a Louisville Slugger secondteam All-American and Freshman Pitcher of the Year...Was also tabbed as Baseball America's National Freshman of the Year.

CARFFR TRANSACTIONS

- Selected by the Washington Nationals in the third round of the of the 2011 First-Year Player Draft.
- Signed by the Chicago White Sox to a minor league contract on November 21, 2015 with an invite to Major League Spring Training.
- Signed by the New York Mets to a minor league contract on November 17, 2017 with an invite to Major League Spring Training.

CAREER STATISTICS

YEAR	TEAM	W-L	ERA	G	GS	CG	SHO	sv	IP	н	R	ER	HR	нв	ВВ	so	WP	вк
2012	Hagerstown (A)	0-2	5.87	3	3	0	0	0	15.1	15	11	10	1	1	12	14	3	0
2013	Hagerstown (A)	1-1	2.48	6	6	0	0	0	29.0	25	9	8	3	1	7	41	1	0
	Potomac (A)	5-3	4.43	12	12	0	0	0	61.0	67	36	30	3	4	18	41	9	1
2014	Harrisburg (AA)	1-6	8.04	8	8	0	0	0	31.1	42	32	28	5	1	18	22	2	1
2015	Hagerstown (A)	2-3	3.03	8	8	0	0	0	32.2	34	16	11	1	1	9	21	1	1
2015	Potomac (A)	0-0	3.86	2	2	0	0	0	7.0	5	3	3	1	0	1	3	0	0
	Harrisburg (AA)	1-3	6.29	10	5	2	0	0	24.1	33	21	17	2	1	7	19	1	0
2016	Charlotte (AAA)	0-0	3.52	26	1	0	0	2	38.1	30	20	15	4	1	23	38	10	0
	CHICAGO (AL)	0-1	5.50	12	0	0	0	0	18.0	20	12	11	0	0	12	15	2	0
2017	Charlotte (AAA)	4-5	3.84	48	0	0	0	0	65.2	61	29	28	4	5	28	80	8	1
Minor	League Totals	14-23	4.43	123	45	0	0	0	304.2	312	177	150	24	15	123	279	35	4
Major	League Totals	0-1	5.50	12	0	0	0	0	18.0	20	12	11	0	0	12	15	2	0

CAREER FIELDING

POS	G	PO	Α	E	PCT.	TC	DP
Р	12	0	3	0	1.000	3	1

SIX-HIT & FIVE HIT GAMES

There have been two six-hit games and 31 five-hit games in Mets history.

SIX-HIT GAMES

Player	Opponent	Date	AB	R	Н	2B	3B	HR	RBI
Edgardo Alfonzo	at Houston	8/30/99	6	6	6	1	0	3	5
Wilmer Flores	vs. Chicago-NL	7/3/16	6	3	6	0	0	2	4
				_					

FIVE-HIT GAMES

		TIVE IIII C	JUNITO		
Player	Opponent	Date	Player	Opponent	Date
Dick Smith	at Chicago	5/26/64	Darryl Strawberry	at Atlanta	4/30/86
Jim Hickman	at Milwaukee	9/30/64	Mookie Wilson	at San Diego	5/23/86
Phil Linz	at Philadelphia	7/6/68	Dave Magadan	Houston (G2)	7/24/87
Joe Foy	at SF (G2)	7/19/70	Kevin McReynolds	at Atlanta	7/14/88
Tommie Agee	at Pittsburgh	8/8/70	Howard Johnson	at Chicago	9/8/88
John Milner	St. Louis (G1)	9/8/72	Rico Brogna	at St. Louis	7/25/94
Rusty Staub	at Los Angeles	5/24/73	Jose Vizcaino	at Florida	9/23/95
Rusty Staub	Philadelphia	9/20/75	Alex Ochoa	at Philadelphia	7/3/96
Joel Youngblood	at Montreal	8/9/78	Mike Piazza	at Pittsburgh	4/14/00
George Foster	at St. Louis	6/19/82	Mike Piazza	at Atlanta	4/7/04
Hubie Brooks	at St. Louis	6/28/83	Ty Wigginton	at Arizona	5/10/04
Wally Backman	Pittsburgh	4/26/85	Jose Reyes	vs. Atlanta	5/5/06
Gary Carter	at Atlanta	7/4/85	Carlos Delgado	vs. Atlanta	8/21/08
Keith Hernandez	at Montreal	8/8/85	Ronny Paulino	at Philadelphia	5/1/11
Keith Hernandez	at San Diego	9/2/85	Yoenis Céspedes	at Colorado	8/21/15
Keith Hernandez	at St. Louis	10/3/85			



5-10 | \| \| 198 | \| \| R \| \| R \|

BIRTHDATE: September 20, 1986 BIRTHPLACE: Lubbock, TX

RESIDES: Lubbock, TX

MLB SERVICE TIME: 5 Years, 30 days SIGNED BY: Dennis Cardoza (Miami)

HOW OBTAINED: Acquired from Miami on July 28, 2017 in exchange for RHP Merandy **Gonzalez and OF Ricardo Cespedes**

CONTRACT STATUS: Eligible Free Agent after 2018

CARFFR HIGHLIGHTS

- Named to the 2016 National League All-Star team...Did not appear in the game.
- Since 2015, his 99 saves are fifth-most in the majors behind Kenley Jansen (124), Mark Melancon (109) Craig Kimbrel (105) and Jeurys Familia (100).

2017 SEASON

- Acquired by the Mets on July 28 in exchange for righthanded pitcher Merandy Gonzalez and outfielder Ricardo Cespedes.
- His 27 combined saves were seventh-most in the National League...Converted seven of eight save opportunities with the
- · Held lefthanded hitters to a .197 average (23-117).
- Made his Mets debut on July 30 at Seattle.
- Allowed one run over 11.0 innings (0.82 ERA) in 12 games from August 11-September 8...Went 6-for-6 in save opportunities during that span.

2016 SFASON

- · Was named to his first-career All-Star Game...Did not appear in
- Established a career-high 40 saves in 43 chances...His 40 saves were sixth in the majors.
- Converted 24 consecutive save chances to start the season... Failed to convert his first save of the year on July 1 at Atlanta... The blown save snapped a streak of 33 consecutive saves dating to September 8, 2015.
- Placed on the 15-Day Disabled List on August 6 due to a fractured right middle finger...Was recalled on August 21...

returning from the DL.

ALL-STAR: 2016 (NL)

RAMOS ON SOCIAL MEDIA

AWARDS

@theajramos (c) @theajramos

CAREER BESTS

WIN STREAK

7 games 4/3/14-9/26/14

LOSS STREAK

5 games 8/3/16-4/12/17

STRIKEOUTS, GAME

4 strikeouts

3x. last. 4/26/15 Miami vs. Washington

LONGEST OUTING, RELIEVER

2.1 innings

6/8/13, Miami at New York-NL

MOST WALKS, GAME

3 walks

12x, last, 4/19/17, Miami at Seattle

SCORELESS STREAK

19.2 innings 9/6/15-4/26/16

Went 0-3 with a 2.29 ERA (five earned runs/19.2 innings pitched) with eight saves in 20 games after

2015 SFASON

- · Established career-highs with 71 appearances and 87 strikeouts...His 87 strikeouts were tied for fourthmost among National League relievers.
- Ranked ninth among National League relievers in saves (32) and 14th in save percentage (84.2)...Also was ranked sixth in the National League in batting average against (.184) and 14th in ERA (2.30) (min. 62 games).
- · Secured his first career save on May 13 at Los Angeles-NL.
- · His loss on June 9 at Toronto snapped a streak of 119 appearances between losses...His previous loss came on July 29, 2013 against the Mets.
- Had an 0.95 ERA (three earned runs/28.1 innings) with 36 strikeouts in his first 27 appearances... Converted seven of his nine save opportunities in that time.

- Turned in a 12.0-inning scoreless streak from June 12-July 12 (12 games)...Struck out 13, walked two and permitted three hits during the run...Went 7-for-7 in save chances in that time.
- Saved both games of a doubleheader vs.
 Philadelphia on October 3.

2014 SEASON

- Held opposing hitters to a .164 (36-220) batting average against, fourth-best among NL relievers (ninth-best in the majors).
- Was first NL reliever to finish season 7-0 or better since Micah Owings (8-0) in 2011.

2013 SEASON

- Lead National League rookie relievers in innings pitched and walks, while ranking second in strikeouts, fourth in appearances and average against (.201).
- Threw 1,370 pitches for season, second-most among NL relievers, behind Josh Collmenter (1,558).

2012 SEASON

- Made his major league debut vs. Milwaukee on September 4 and struck out all three batters he faced.
- Spent entire minor league season with Jacksonville (AA) of the Southern League prior to having contract selected on September 4.

2011 SFASON

 Named to 2011 Florida State League mid-season All-Star team with Jupiter (A).

2009 SEASON

 Began career with Jamestown (A) of the New York-Penn League...Did not surrender an earned run in 12 of final 13 appearances, and converted final seven save opportunities.

BACKGROUND

- Alejandro (AJ) Hinjos Ramos (ră-mos) Jr. graduated from Estacado High School in Lubbock, TX.
- Was the 2005 Texas Sports Writers Association Class 4A Player of the Year, 2005 Lubbock Avalanche-Journal Co-MVP and District 4-4A MVP while attending Estacado.
- Attended Texas Tech University where he led the Red Raiders in strikeouts from 2007-2009, with a high of 83 in 2007...Has the sixth-most career strikeouts (241) and innings pitched (254.0) in school history, and second-most games started (tied, 44).
- Originally signed with New Mexico Junior College but signed a letter of intent with Texas Tech late in the spring of 2005.
- Helped raise funds for those affected by Hurricane Harvey in 2017...Also assisted the University of Houston football team at Saint Borromeo Catholic Church.

CARFFR TRANSACTIONS

- Selected by Florida in 21st-round of 2009 First-Year Player draft.
- On the 15-Day Disabled List, July 1-July 18, 2014 with right shoulder inflammation.
- On the 15-Day Disabled List, August 6-21, 2016 with a fractured right middle finger.
- Acquired by the Mets in exchange for minor league outfielder Ricardo Cespedes and minor league righthanded pitcher Merandy Gonzalez on July 28, 2017.



CAREER STATISTICS

YEAR	TEAM	W-L	ERA	G	GS	CG	SHO	sv	IP	н	R	ER	HR	нв	ВВ	so	WP	вк
2009	Jamestown	2-2	2.14	25	0	0	0	9	33.2	22	9	8	0	3	14	50	6	1
2010	Greensboro	3-7	3.70	49	0	0	0	28	58.1	40	26	24	3	5	32	78	7	1
2011	Jupiter	1-4	1.78	49	0	0	0	25	50.2	37	12	10	2	5	19	71	4	0
2012	Jacksonville	3-3	1.44	55	0	0	0	21	68.2	36	14	11	3	0	21	89	4	1
	MIAMI	0-0	3.86	11	0	0	0	0	9.1	8	4	4	2	1	4	13	0	0
2013	MIAMI	3-4	3.15	68	0	0	0	0	80.0	58	32	28	4	2	43	86	1	0
2014	Jacksonville	0-0	9.00	1	1	0	0	0	1.0	2	1	1	0	0	0	1	0	0
	MIAMI	7-0	2.11	68	0	0	0	0	64.0	36	16	15	1	3	43	73	7	0
2015	MIAMI	2-4	2.30	71	0	0	0	32	70.1	45	18	18	6	3	26	87	2	0
2016	MIAMI	1-4	2.81	67	0	0	0	40	64.0	52	21	20	1	4	35	73	6	0
2017	MIAMI	2-4	3.63	40	0	0	0	20	39.2	30	17	16	4	2	22	47	4	0
	METS	0-0	4.74	21	0	0	0	7	19.0	19	10	10	3	0	12	25	3	0
Minor	League Totals	9-16	2.29	179	1	0	0	83	212.1	137	62	54	8	13	86	289	21	3
Major	League Totals	15-16	2.88	346	0	0	0	99	346.1	248	118	111	21	15	185	404	23	0

ALL STAR GAME

YEAR	CLUB	SITE	W-L	ERA	G	GS	CG	SHO	sv	IP	Н	R	ER	HR	НВ	ВВ	so	WP	BK
2016	NL	San Diego						Did I	Not Pi	tch									

MAJOR LEAGUE HITTING TOTALS

YEAR	TEAM	AVG	G	AB	R	Н	2B	3B	HR	RBI	SH	SF	HBP	ВВ	so	SB	cs	SLG	OBP	Е	
2017	MIAMI		40	0	0	0	0	0	0	0	0	0	0	0	0	0	0			1	
2017	METS		21	0	0	0	0	0	0	0	0	0	0	0	0	0	0			0	
Caree	Totals		346	0	0	0	0	0	0	0	٥	0	0	_	0	٥	0			3	

CAREER FIELDING

POS	G	PO	Α	E	PCT	TC	DP
Р	346	20	34	3	.947	57	2

FIRST BATTER FACED

Here is a look at how some notable Mets fared against their first batter.

Her	e is a look at i	iow some notable iv	nets fared against the	ir iirst batter.
Pitcher	Date	Opponent	Batter	Result
Tug McGraw	4/18/65 (G2)	vs. San Francisco	Orlando Cabrera	Struck out looking
Nolan Ryan	9/11/66	vs. Atlanta	Pat Jarvis	Struck out swinging
Tom Seaver	4/13/67	vs. Pittsburgh	Matty Alou	Doubled to rightfield
Jerry Koosman	4/14/67	at Philadelphia	Clay Dalrymple	Grounded out to first
Jon Matlack	7/11/71 (G2)	at Cincinnati	Pete Rose	Grounded out to third
Ron Darling	9/6/83	vs. Philadelphia	Joe Morgan	Struck out swinging
Dwight Gooden	4/7/84	at Houston	Bill Doran	Grounded out to second
David Cone	4/11/87	vs. Atlanta	Dion James	Struck out swinging
Al Leiter	4/2/98	vs. Philadelphia	Doug Glanville	Singled to centerfield
Pedro Martinez	4/4/05	at Cincinnati	D'Angelo Jimenez	Flied out to centerfield
Johan Santana	3/31/08	at Florida	Hanley Ramirez	Struck out looking
Matt Harvey	7/26/12	at Arizona	Geraro Parra	Struck out swinging
Zack Wheeler	6/18/13 (2)	at Atlanta	Andrelton Simmons	Walk
Jacob deGrom	5/15/14	vs. Yankees	Brett Gardner	Flied out to right
Noah Syndergaard	5/12/15	at Chicago-NL	Dexter Fowler	Struck out swinging
Steven Matz	6/28/15	vs. Cincinnati	Brandon Phillips	Home Run



± 6-0 | ≥ 195 | ± S ± R | 5 34

BIRTHDATE: June 11, 1983
BIRTHPLACE: Villa Gonzalez, DR
RESIDES: Palmar Arriba, DR

MLB SERVICE TIME: 14 Years, 52 Days

SIGNED BY: Eddy Toledo

HOW OBTAINED: Signed as a free agent on

January 26, 2018

CONTRACT STATUS: Signed through 2018

CAREER HIGHLIGHTS

- Is a four-time NL All-Star (2006, 2007, 2010, 2011).
- Won the National League batting title in 2011 with a .337 average and led the NL in hits in 2008 (204).
- Ranks as the Mets franchise leader in stolen bases (403) and triples (110)...Is tied for the franchise lead in leadoff home runs (21) with Curtis Granderson.
- Is second in team history with 1,491 career-hits...Trails David Wright (1,777)...His 474 extra-base hits as a Met are also second-most in franchise history (Wright is first with 658).

AWAKUD ALL-STAR: 2006-2007 (NL), 2010-2011 (NL) BATTING CHAMPION: 2011 (NL) STOLEN BASE LEADER: 2005-2007 (NL)

REYES ON SOCIAL MEDIA



- Recorded his 2,000th career hit on May 20, 2017 vs. the Angels with a single off Alex Meyer...Enters
 the season as one of 11 active players with at least 2,000 hits...Reyes is the third player to reach 2,000
 career hits after playing his first game in a Mets uniform...The other two were Amos Otis, who made
 his debut with the Mets in 1967, and Ken Singleton, who made his debut in 1970...Research courtesy of
 Elias.
- Stole his 500th career base on July 24, 2017 at San Diego...Is one of 39 players in major league history with 500 or more steals...Is also the ninth player in major league history with 100 or more triples, 100 or more home runs and 500 or more stolen bases...Leads all active players with 512 stolen bases.
- Is the fifth player in team history to have at least 100 home runs and 100 stolen bases, joining Darryl Strawberry, Howard Johnson, Carlos Beltrán and David Wright.
- Led the NL in stolen bases each year from 2005-2007...Became the first infielder to register three
 straight seasons of 60 or more stolen bases (since the current modern stolen base rule was put into
 effect in 1898)...Was also the first major leaguer since Kenny Lofton (1992-94) to have three straight
 seasons of 60 or more steals.
- Paced the National League in triples in 2005, 2006, 2008 and 2011...Enters the season with 128 career triples, most among active players.
- Is a two-time National League Player of the Week (June 12-June 18, 2006 and June 19-25, 2006 -- was a co-winner with David Wright) and earned National League Player of the Month honors in April, 2007.

2017 SEASON

- Drove in 58 runs and moved into ninth-place on the Mets all-time RBI list (505 RBI)...Cleon Jones is eighth with 521 RBI.
- Collected his 500th career RBI on September 24 vs. Washington.
- Stole 24 bases, fifth-most in the NL...Has 10 seasons with 20 or more steals.
- Hit 15 home runs and became one of 13 players in team history to hit 100 or more home runs in his
 Mets career...Has 104 career homers as a Met, tied for 12th-most in team history with Carlos Delgado.
- Hit his 21st leadoff homer as a Met with his leadoff homer on September 13 at Chicago-NL...His 21 career leadoff homers as a Met are tied for most in team history with Curtis Granderson.
- Had two multi-homer games (June 19 at Los Angeles-NL and September 8 vs. Cincinnati) to give him 10 multi-homer games in his career (all with the Mets)...His 10 multi-homer games are tied for eighthmost in team history with Kevin McReynolds and Bobby Bonilla.
- Batted .328 (41-125) with seven doubles, one triple, six home runs, 19 RBI and 29 runs scored over his final 34 games.
- Went 2-4 with a double and a career-high tying five RBI on May 3 at Atlanta...The only other time Reyes' registered five RBI was on June 15, 2003 (his sixth game in the major leagues).

- Went 2-4 with a pair of home runs off Clayton Kershaw on June 19 at Dodger Stadium...Reyes was the fifth player to have a multi-homer game off Kershaw.
- Delivered a walk-off RBI single on July 20 vs. St. Louis...Was his fourth career walk-off RBI...Was his first walk-off RBI as a Met since April 13, 2005 (which was his first career walk-off RBI), a separation of 12 years and 98 days between walk-off RBI with the Mets..That's the longest gap between walk-off RBI for a Mets player in team history...Research courtesy of Elias.
- Had a multi-triple game on July 22 vs. Oakland...Was his ninth career multi-triple game and first since September 7, 2012 with Miami at Washington...Since 1950, Reyes is second in the majors with nine games of two or more triples...Willie Mays is first with 10 such games.
- Made his first major league start in leftfield on August 29 at Cincinnati...Was his first game in leftfield since August 4, 2000 while playing Kingsport (R) of the Appalachian League.
- Went 4-5 on September 19 at Miami for his 26th career game with four or more hits as a Met, extending his club record.

2016 SEASON

- Released by Colorado on June 23...Signed to a minor league contract by the Mets on June 25...Had his contract selected on July 5.
- The Mets were 35-25 in the games that Reyes appeared in.
- Played his first major league game of the season on July 5 vs.
 Miami.

POSTSEASON

 Started at third base in the NL Wild Card Game vs. San Francisco.

2015 SEASON

- Began the year with Toronto before being traded to Colorado along with righthanded pitchers Jeff Hoffman, Jesus Tinoco and Miguel Castro in exchange for infielder Troy Tulowitzki and righthanded pitcher LaTroy Hawkins.
- Placed on the 15-Day Disabled List from April 28-May 25 with a cracked left rib.
- Accepted a 52-game suspension without pay for violating Major League Baseball's Joint Domestic Violence, Sexual Assault and Child Abuse Policy.

2014 SFASON

• Led the Blue Jays with 175 hits, 30 stolen bases and four triples.

2013 SEASON

• Limited to 93 games in his first season with Toronto due to a left ankle sprain.

2012 SEASON

 His 26-game hitting streak from July 13-August 8 was the longest of his career and the longest in the majors...His hitting streak was the longest by a reigning batting champion since Joe DiMaggio's 56-game streak in 1941, and the first of 25-or-more games by a reigning NL champion since Rogers Hornsby, who had a 33-game streak in 1922.

2011 SEASON

- Became the 11th different shortstop to win a batting crown, first since Hanley Ramirez hit .342 in 2009.
- Named to the NL All-Star team as the starting shortstop...Was his third starting nod (also 2006 & 2007), but did not participate because of a strained left hamstring.

CAREER BESTS

HITS, GAME
5 hits
5/5/06 vs. Atlanta

HOME RUNS, GAME

3 home runs 8/15/06 at Philadelphia

MULTI-HR GAMES

10 multi-home run games 1 three-home run game and 9 two-home run games

LEADOFF HR

26 leadoff home runs last, 9/13/17 at Chicago-NL (Jon Lester)

INSIDE-THE-PARK HR

1 inside-the-park home run 9/7/06 vs. Los Angeles-NL (Brad Penny)

> WALK-OFF HOME RUNS None

> PINCH-HIT HOME RUNS None

RBI. GAME

5 RBI 2x. last. 5/3/17 at Atlanta

STOLEN BASES, GAME

3 stolen bases

10x, last, 7/11/15 Toronto at Kansas City

HITTING STREAK

26 games 7/13/12-8/8/12

GRAND SLAMS

2 grand slams last, 8/6/06 vs. Philadelphia (Scott Mathieson)

2010 SEASON

- Collected his 1,000th career hit on May 25 vs. Philadelphia...Became the quickest in franchise history to reach the milestone.
- · Named to the National League All-Star team.

2009 SEASON

 Underwent surgery on October 15 to clean up scar tissue around the accessory hamstring tendon behind his right knee (semi tendinosis).

2008 SEASON

- Led the National League and was third in the majors with 204 hits.
- Finished second in the big leagues in stolen bases and tied for fifth in the National League in runs scored.
- Became the first player to have four consecutive seasons of 50 or more stolen bases for a New York area team (Mets, Yankees, Dodgers, Giants) since the modern stolen base rule was put in effect in 1898.

2007 SEASON

- His 78 stolen bases were the most in the majors since Marquis Grissom also swiped 78 bases with Montreal in 1992...In addition, he became the first major league infielder to have 78 or more stolen bases in a season since Maury Wills had 94 stolen bases in 1965.
- Established a new franchise single-season record when he swiped third base in the fifth inning on August 22 vs. San Diego...The stolen base was the 67th of the season.

2006 SFASON

- · Led the majors with 17 triples and 64 steals.
- Became the first player in major league history to have 122 runs or more, 194 hits or more, 19 home runs or more, and 64 stolen bases or more in a single season.

POSTSEASON

- Cracked a leadoff home run (off Chris Carpenter) in Game Six of the NLCS vs. St. Louis...Became the fourth Met to hit a leadoff home run in a postseason game.
- Delivered the go-ahead RBI in Game Two of the NLDS with his RBI groundout vs. Los Angeles.

2005 SFASON

- Set the club record with 161 games played at shortstop...Bud Harrelson held the previous mark with 156 games at short in 1970.
- Established a franchise record for at-bats (696).
- Had a career-high 20-game hitting streak from July 17-August 7.

2003 SFASON

- Set a Mets rookie record for hits in a month with 39 hits in August...The old mark was set by Jay Payton with 37 hits in June, 2000.
- Went 3-4 with a grand slam (off Jarrod Washburn), five RBI and a stolen base on June 15 at Anaheim...Became the second Mets player in history (Jack Hamilton-May 20, 1967 vs. the Cardinals) to have his first major league home run be a grand slam.
- Made his major league debut, June 10 at Texas (started at shortstop)...Went 2-4 with a double and two runs...Singled in his first major league at-bat (off John Thomson)...In that game, he became the ninth teenager to play for the Mets...Turned 20 years old on June 11.

2002 SEASON

- Captured the Mets Sterling Organization Player of the Year Award.
- Honored as USA Today's Minor League Player of the Year.
- Named the Most Valuable Player of the Futures All-Star Game, played on July 8 at Milwaukee... Had a three-run, game-winning triple.
- Picked to both the Florida State League and Eastern League All-Star teams.

2001 SEASON

 Shared Capital City's Doubleday Award, emblematic of the team's Most Valuable Player.

RACKGROUND

- José Bernabe Reyes attended Liceo Delia Reyes High School in the Dominican Republic.
- Played for Felix de Leon, since his high school did not have a baseball team.
- Participated in Major League Baseball's All-Star Tour of Japan in November 2006.
- Founded the Santiago RBI program, which is an extension of Major League Baseball's RBI program...This program is designed to help youngsters learn the fundamentals of baseball while gaining an education...As part of the program, José continues to donate money to help rebuild fields in his hometown.
- Has released 15 motivational songs on his label, Sietemusic, and has a recording studio in the basement of his house.

CAREER TRANSACTIONS

- Signed by the New York Mets as a non-drafted free agent on August 16, 1999.
- On the 15-Day Disabled List, September 5, 2003 (retroactive to September 1)-end of the season, with a Grade 2 sprain of the left ankle.
- On the 15-Day Disabled List, March 15-June 19, 2004, with a strained right hamstring.

- On the 15-Day Disabled List, August 13 (retroactive to August 12)-September 24, 2004, with a stress fracture of the left fibula.
- On the 15-Day Disabled List, May 26, 2009-end of season, with an injury to his right leg.
- On the 15-Day Disabled List, March 26-April 10, 2010, with a hyperactive thyroid.
- Placed on bereavement list, May 30-June 2, 2011
- On the 15-Day Disabled List, July 6 -July 19, 2011 with a strained left hamstring.
- On the 15-Day Disabled List, August 8-29, 2011 with a strained left hamstring.
- Signed by the Miami Marlins as a free agent on December 9, 2011.
- Acquired by Toronto, along with LHP Mark Buehrle, RHP Josh Johnson, INF/
 OF Emilio Bonifacio, C John Buck and cash considerations, in exchange for INF Yunel Escobar, INF Adeiny Hechavarria, C Jeff Mathis, RHP Henderson Álvarez, OF Jake Marisnick, LHP Justin Nicolino and RHP Anthony

- DeSclafani on November 19, 2012.
- On the 15-Day Disabled List, April 13, 2013 for a sprained left ankle...Transferred to the 60-Day Disabled List April 23 and reinstated June 23.
- On the 15-Day Disabled List, April 1-April 19, 2014 with left hamstring tightness.
- On the 15-Day Disabled List, April 28-May 25, 2015 with a cracked left rib.
- Acquired by Colorado along with RHPs Miguel Castro, Jeff Hoffman, and Jesus Tinoco, for RHP LaTroy Hawkins and INF Troy Tulowitzki, July 27, 2015.
- Signed as a free agent to a minor league contract with the Mets on June 25, 2016.
- On the 15-Day Disabled List, July 30-August 13, 2016 with a left oblique strain.
- On the 10-Day Disabled List, August 17 (retroactive to August 13)-August 26, 2017 with a left oblique strain.
- Signed by the New York Mets as a free agent on January 26, 2018.

CAREER STATISTICS

YEAR	TEAM	AVG	G	AB	R	Н	2B	3B	HR	RBI	SH	SF	HBP	вв	so	SB	cs	.SLG	.OBP	E
2000	Kingsport (R)	.250	49	132	22	33	3	3	0	8	3	1	3	20	37	10	4	.359	.318	11
2001	Capital City (A)	.307	108	407	71	125	22	15	5	48	5	3	2	18	71	30	10	.337	.472	18
2002	St. Lucie (A)	.288	69	288	58	83	10	11	6	38	4	4	1	30	35	31	13	.353	.462	12
	Binghamton (AA)	.287	65	275	46	79	16	8	2	24	2	0	2	16	42	27	11	.331	.425	17
2003	Norfolk (AAA)	.269	42	160	28	43	6	4	0	13	4	1	1	15	25	26	5	.333	.356	5
	METS	.307	69	274	47	84	12	4	5	32	2	3	0	13	36	13	3	.334	.434	9
2004	St. Lucie (A)	.261	6	23	3	6	2	0	0	1	0	0	0	0	3	2	0	.261	.348	2
	Binghamton (AA)#	.111	4	18	2	2	0	0	0	3	0	1	0	2	4	3	1	.190	.111	0
	METS	.255	53	220	33	56	16	2	2	14	4	0	0	5	31	19	2	.271	.373	6
2005	METS	.273	161	*696	99	190	24	*17	7	58	4	4	2	27	78	*60	15	.300	.386	18
2006	METS	.300	153	647	122	194	30	*17	19	81	2	0	1	53	81	*64	17	.354	.487	17
2007	METS	.280	160	681	119	191	36	12	12	57	5	1	1	77	78	*78	*21	.354	.421	12
2008	METS	.297	159	*688	113	*204	37	*19	16	68	5	3	1	66	82	56	*15	.358	.475	17
2009	METS	.279	36	147	18	41	7	2	2	15	0	1	0	18	19	11	2	.355	.395	5
2010	St. Lucie (A)#	.000	1	4	0	0	0	0	0	1	0	0	0	0	0	0	0	.000	.000	0
	METS	.282	133	563	83	159	29	10	11	54	4	3	2	31	63	30	10	.321	.428	15
2011	Brooklyn (A)#	.333	1	3	1	1	1	0	0	0	0	0	0	0	0	0	0	.333	.667	0
	Binghamton (AA)#	.333	3	9	3	3	0	0	1	1	0	0	0	1	0	0	0	.400	.667	0
	METS	*.337	126	537	101	181	31	*16	7	44	2	4	0	43	41	39	7	.384	.493	18
2012	MIAMI (NL)	.287	160	642	86	184	37	12	11	57	5	6	0	63	56	40	11	.347	.433	18
2013	Dunedin (A)#	.417	3	12	3	5	0	0	0	1	0	0	0	0	2	1	0	.417	.417	0
	Buffalo (AAA)#	.412	4	17	3	7	1	0	0	1	0	0	0	0	0	1	0	.412	.471	0
	TORONTO (AL)	.296	93	382	58	113	20	0	10	37	0	2	1	34	47	15	6	.353	.427	9
2014	Dunedin (A)#	.000	2	6	3	0	0	0	0	1	0	0	0	2	0	0	0	.250	.000	0
	TORONTO (AL)	.287	143	610	94	175	33	4	9	51	2	4	1	38	73	30	2	.328	.398	19
2015	Buffalo (AAA)#	.364	3	11	2	4	0	0	0	2	0	0	0	2	1	0	0	.462	.364	0
	TORONTO (AL)	.285	69	288	36	82	17	0	4	34	4	2	0	17	38	16	2	.322	.385	13
	COLORADO (NL)	.259	47	193	21	50	8	2	3	19	5	1	0	9	24	8	4	.291	.368	3
2016	Albuquerque (AAA)	.303	9	33	7	10	0	0	2	2	0	0	0	7	4	3	0	.425	.303	1
	Brooklyn (A)#	.182	4	11	3	2	1	0	0	1	0	0	0	3	4	2	0	.357	.182	0
	Binghamton (AA)	.207	9	29	6	6	1	0	0	2	0	1	0	3	3	1	1	.273	.207	0
	METS	.267	60	255	45	68	13	4	8	24	0	1	0	23	49	9	2	.443	.326	6
2017	METS	.246	145	501	75	123	25	7	15	58	5	3	2	50	79	24	6	.413	.315	8
Minor	League Totals	.284	382	1438	261	409	63	41	16	147	18	11	9	119	231	137	45	.419	.341	65
Major	League Totals	.286	1767	7324	1150	2095	375	128	141	703	49	38	11	567	875	512	125	.430	.337	193

^{*}Led League | # rehabilitation assignment

CAREER PLAYOFF STATISTICS

YEAR	RND	TEAM/OPP	AVG	G	AB	R	Н	2B	3B	HR	RBI	SH	SF	HBP	ВВ	so	SB	cs	SLG	OBP	Е
2006	NLDS	NYM vs LA	.167	3	12	2	2	0	0	0	3	0	0	0	2	2	1	1	.167	.286	0
	NLCS	NYM vs STL	.281	7	32	5	9	1	1	1	2	0	0	0	1	3	2	0	.469	.303	0
2016	NLWC	NYM vs SF	.000	1	4	0	0	0	0	0	0	0	0	0	0	0	0	0	.000	.000	0
Posts	escon To	tale	229	11	48	7	11	1	1	1	- 5		0		3	5	3	1	354	275	0

ALL-STAR GAMES

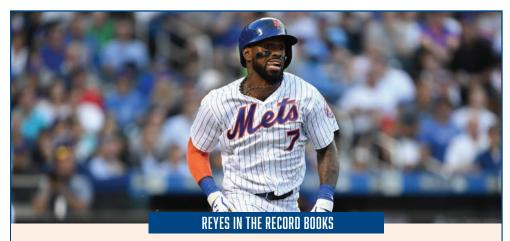
YEAR	LEAGUE/SITE	AVG	G	AB	R	Н	2B	3B	HR	RBI	SH	SF	НВ	ВВ	so	SB	CS	SLG	OBP	Е
2006	NL/Pittsburgh						Inji	ıred -	Did N	Not Pla	ay									
2007	NL/San Francisco	.750	1	4	1	3	1	0	0	0	0	0	0	0	0	1	0	1.000	.750	0
2010	NL/Anaheim						Inji	ıred -	Did N	Not Pla	ay									
2011	NL/Arizona						Inji	ıred -	Did N	Not Pla	ay									
All-Sta	er Game Totals	.750	1	4	1	3	1	0	0	0	0	0	0	0	0	1	0	1.000	.750	0

WORLD BASEBALL CLASSIC

YEAR	CLUB	AVG	G	AB	R	Н	2B	3B	HR	RBI	SH	SF	НВ	ВВ	so	SB	CS	SLG	OBP	Е
2006	Dom. Republic	.156	4	6	1	1	0	0	0	0	0	0	0	1	0	2	0	.167	.286	0
2009	Dom. Republic	.111	3	9	2	1	0	0	0	0	0	0	0	2	2	0	0	.111	.273	0
2013	Dom. Republic	.314	8	35	7	11	1	1	1	3	0	0	0	2	5	0	0	.486	.351	1
2017	Dom. Republic	.278	4	18	2	5	2	0	0	0	0	0	0	1	3	1	0	.389	.316	1
WBC 1	Totals	.265	19	68	12	18	3	1	1	3	0	0	0	6	10	3	0	.382	.324	2

CAREER FIELDING

POS	G	PO	Α	E	PCT.	TC	DP	
2B	71	114	171	4	.986	289	40	
3B	86	44	142	11	.944	197	9	
SS	1602	2077	4315	178	.973	6570	905	
OF	2	0	0	0		0	0	



The franchise leader in stolen bases and triples, José Reyes ranks among the franchise leaders in numerous other categories. Below is a breakdown of where he ranks entering 2018.

Runs Scored	Extra-Base Hits	Games Played	Hits
2. REYES 855	1. WRIGHT658 2. REYES474 3. Strawberry469	3. Harrelson1,322	2. REYES1,491
	Doubles	RBI	
	1. WRIGHT390 2. REYES260 3. Murphy228	8. Jones521	



± 6-1 | \\$ 218 | \times R ∓ R | \\$ 25

BIRTHDATE: March 16, 1993
BIRTHPLACE: Atlanta, GA
RESIDES: Corinth, TX

MLB SERVICE TIME: 0 Years, 30 Days
SIGNED BY: Calvin Jones (Los Angeles-NL)
HOW OBTAINED: Acquired from Los
Angeles-NL in exchange for OF Curtis
Granderson on August 20, 2017

CONTRACT STATUS: Arbitration Eligible after 2020. Eligible Free Agent after 2023

2017 SFASON

- Was acquired from the Los Angeles Dodgers on August 20 as the player-to-be-named-later to complete the August 19 trade that sent outfielder Curtis Granderson to the Dodgers.
- Recalled from Las Vegas (AAA) of the Pacific Coast League on September 1.
- Made his major league debut on September 2 at Houston in the first game of a doubleheader and tossed 1.1 scoreless innings.
- Earned his first major league win on September 30 at Philadelphia with 2.0 scoreless frames in a 7-4, 11-inning victory.
- Righthanders were 7-20 (.350) and lefthanders went 5-16 (.313).
- Was 0-2 with two saves, a 4.31 ERA (23 earned runs/48.0 innings) and 55 strikeouts in 41 games in relief for Oklahoma City (AAA) of the Pacific Coast League...He allowed 52 hits and issued 10 walks
- Was 0-1 with a 1.50 ERA (one earned run/6.0 innings) with no walks and 11 strikeouts in four games with Las Vegas.

2016 SEASON

- Spent the entire season with the Oklahoma City Dodgers (AAA) of the Pacific Coast League.
- Went 1-7 with a 3.29 ERA (23 earned runs/63.0 innings pitched) and seven saves in 54 appearances for Oklahoma City.
- Held opponents to a .231 batting average while striking out 70 batters and walking 28.

2015 SEASON

- Split the season with Rancho Cucamonga (A) of the California League and Tulsa (AA) of the Texas League...Combined to go 3-3 with a 2.68 ERA (17 earned runs/57.0 innings pitched) and earned three saves in 44 appearances.
- Struck out 70 batters in a combined 57.0 innings...Posted a 0.98 WHIP and held hitters to a .181 batting average.

RHAME ON SOCIAL MEDIA



2014 SEASON

- Spent the entire season with Great Lakes (A) of the Midwest League.
- Struck out 90 batters and walked 14...Held opposing hitters to a .198 average with a 0.92 WHIP.

2013 SFASON

- Spent his first professional season with Ogden (R) of the Pioneer League.
- Went 1-2 and collected eight saves with a 4.58 ERA (10 earned runs/19.2 innings pitched) in 20 appearances.

BACKGROUND

- Jacob Alan Rhame (pronounced RAME, rhymes with game) attended John H. Guyer (TX) High School
- Ranked as the No. 35 player in the state of Texas by Perfect Game in 2011 following his senior year at Guyer.
- Attended the University of Oklahoma before transferring to Grayson County Junior College (TX).
- Played a year in the Alaskan Summer League in 2012 for Anchorage.

CARFFR TRANSACTIONS

- Selected by the Los Angeles Dodgers in the sixth round of the 2013 First-Year Player Draft.
- Acquired by the New York Mets on August 20, 2017 in exchange for OF Curtis Granderson.

CAREER STATISTICS -

YEAR	TEAM	W-L	ERA	G	GS	CG	SHO	sv	IP	н	R	ER	HR	нв	ВВ	so	WP	вк
2013	Ogden (R)	1-2	4.58	20	0	0	0	8	19.2	19	13	10	2	1	9	21	2	0
2014	Great Lakes (A)	5-4	2.00	51	0	0	0	9	67.1	48	16	15	3	0	14	90	5	1
2015	Rancho Cucamonga (A)	0-0	0.00	5	0	0	0	1	7.0	2	0	0	0	0	1	13	0	0
	Tulsa (AA)	3-3	3.06	39	0	0	0	2	50.0	34	17	17	5	1	19	57	1	0
2016	Oklahoma City (AAA)	1-7	3.29	54	0	0	0	7	63.0	53	24	23	5	0	28	70	4	0
2017	Oklahoma City (AAA)	0-2	4.31	41	0	0	0	2	48.0	52	24	23	6	0	10	55	3	0
	Las Vegas (AAA)	0-1	1.50	4	0	0	0	0	6.0	2	1	1	0	0	0	11	0	0
	METS	1-1	9.00	9	0	0	0	0	9.0	12	9	9	2	0	7	7	0	0
Minor	League Totals	10-19	3.07	214	0	0	0	29	261.0	210	95	89	21	2	81	317	15	1
Major	League Totals	1-1	9.00	9	0	0	0	0	9.0	12	9	9	2	0	7	7	0	0

CAREER FIELDING

POS	G	PO	Α	E	PCT.	TC	DP	
Р	9	0	3	0	1.000	3	0	

			MOST HI	TS BY A MET	S PITCHER IN A SEASON
Year	Hits	Pitcher	Year	Hits	Pitcher
1962	14	Jay Hook	1991	15	Dwight Gooden
1963	16	Al Jackson	1992	19	Dwight Gooden
1964	15	Tracy Stallard	1993	14	Dwight Gooden
1965	12	Jack Fisher	1994	10	Bret Saberhagen
1966	13	Bob Shaw	1995	9	Bobby Jones
1967	11	Tom Seaver	1996	13	Jason Isringhausen
1968	15	Tom Seaver	1997	10	Rick Reed
1969	11	Tom Seaver	1998	9	Bobby Jones
1970	17	Tom Seaver	1999	11	Rick Reed
1971	18	Tom Seaver	2000	20	Mike Hampton
1972	13	Tom Seaver	2001	9	Steve Trachsel
1973	15	Tom Seaver	2002	10	Pedro Astacio
1974	16	Jerry Koosman	2003	11	Steve Trachsel
1975	17	Tom Seaver	2004	11	Tom Glavine
1976	17	Jerry Koosman			Steve Trachsel
		Jon Matlack	2005	13	Tom Glavine
1977	9	Craig Swan	2006	9	Tom Glavine
1978	14	Nino Espinosa	2007	12	Tom Glavine
1979	10	Craig Swan	2008	11	Johan Santana
1980	10	Mark Bomback	2009	7	Johan Santana
1981	6	Pat Zachry	2010	13	R.A. Dickey
1982	8	Craig Swan	2011	8	R.A. Dickey
1983	10	Tom Seaver	2012	12	Jonathon Niese
1984	14	Dwight Gooden	2013	8	Dillon Gee
1985	21	Dwight Gooden			Jonathon Niese
1986	11	Sid Fernandez	2014	10	Jacob deGrom
1987	14	Dwight Gooden	2015	11	Jacob deGrom
1988	18	Ron Darling	2016	11	Noah Syndergaard
1989	18	David Cone	2017	15	Jacob deGrom
1990	14	David Cone			
		Dwight Gooden			



± 6-1 | ≥ 190 | b R ± R | 5 29

BIRTHDATE: October 27, 1988
BIRTHPLACE: Bronx, NY

RESIDES: Bronx, NY

MLB SERVICE TIME: 1 Year, 54 Days SIGNED BY: Tommy Jackson

HOW OBTAINED: Signed as a non-drafted

free agent on June 15, 2011

CONTRACT STATUS: Arbitration Eligible after 2019. Eligible Free Agent after 2022

2017 SFASON

- Placed on the 10-Day Disabled List on July 28, retroactive to July 27, with a partial tear of the ulnar collateral ligament of his right elbow...Underwent surgery to repair the tear of the ulnar collateral ligament in his right elbow on September 14 in Florida.
- Established career-highs in home runs (five), RBI (27), doubles (13), hits (62) and games played (73) in his second season in the major leagues.
- Made his first career Opening Day roster...Optioned to Las Vegas (AAA) of the Pacific Coast League on April 14...Also with the Mets April 20-June 11 and June 13 until July 27.
- At the time of his injury, Rivera ranked among NL rookie leaders in batting average (.290, third), on-base percentage (.330, fifth), hits (62, seventh) and runs (27, ninth).
- His .290 average was fifth-best among all rookies (min. 200 at-bats).
- Hit his first career pinch-hit homer on June 10 at Atlanta (Game 2).
- Had a career-best 11-game hitting streak from June 29-July 16...Batted .425 (17-40) with four doubles, three home runs, 10 RBI and eight runs scored during the run...It was the longest hitting streak by a Mets rookie since Juan Lagares hit safely in 12 straight games from August 25-September 7, 2013...His 11-game hitting streak was the fourth-longest by an NL rookie this season.
- Hit .321 (36-112) with three home runs, six doubles, 14 RBI and 12 runs scored in 32 games after being recalled from Las Vegas on June 13.
- Played for Puerto Rico in the 2017 World Baseball Classic...Hit
 two home runs and drove in five runs in eight games played...
 Saw action in the tournament at first base (six games), second
 base (one game) and third base (one game).

RIVERA ON SOCIAL MEDIA



CAREER BESTS

HITS, GAME 4 hits

2x, 6/18/17 vs. Washington

HOME RUNS, GAME

1 home run

8x, last, 7/14/17 vs. Colorado

LEADOFF HR None

INSIDE-THE-PARK HR None

WALK-OFF HOME RUNS None

PINCH-HIT HOME RUNS

1 pinch-hit home run 6/10/17 at Atlanta (Game 2) RBI, GAME

3 RBI 3x, last, 7/14/17 vs. Colorado

STOLEN BASES, GAME None

11 games 6/29/17-7/16/17

GRAND SLAMS None

2016 SEASON

- Began the season with Las Vegas (AAA) before having his contract selected on August 10...Was
 optioned back to Las Vegas on August 19...Was also with the Mets from August 23-26, August 27-28
 and September 6 through the remainder of the season.
- Made his major league debut on August 10 vs. Arizona (started at third base).
- Went 4-4 with two runs scored on August 16 at Arizona, his fifth start...Became the fourth Mets player to go 4-4 or better in one of his first five starts in the majors.
- Went 3-4 on September 13 at Washington...Hit his first career major league homer in the 10th inning
 to give the Mets the win...According to Elias, the last Met to hit their first career homer in extra innings
 was Lastings Milledge June 4, 2006 at San Francisco...His three RBI were a career-high.
- Won the Pacific Coast League batting title with his .353 (143-405) average for Las Vegas, edging teammate Brandon Nimmo (.352).

- Was the Sterling Award winner at Vegas, emblematic of the Most Valuable Player on his 51s team
- · Named to the PCL mid-season All-Star team.

POSTSEASON

 Started at second base in the NL Wild Card Game vs. San Francisco and had the team's only extra-base hit (double).

2014 SFASON

- Led all qualifying Mets minor leaguers with his .349 combined batting average (158-453).
- Selected to the Florida State League midseason All-Star team.

2013 SFASON

 Selected to the Florida State League midseason All-Star squad.

2012 SEASON

 Named to the South Atlantic League midseason All-Star team.

RACKGROUND

 Thomas Javier (T.J.) Rivera graduated from Lehman High School (Bronx, NY)...Born in the

- Bronx on the same day the Mets captured the 1986 World Series.
- Played for former Met Mackey Sasser while attending junior college at Wallace Community College (AL) before attending Troy University.
- Made a surprise visit to his old high school on October 26, 2016 to meet the students and share his inspirational story of making to the major leagues.
- Delivered turkeys to Queens families in November, 2016 as part of Metsgiving.
- Was the Mets' 2017 Roberto Clemente Award winner
- Was the 2018 Thurman Munson Award winner for contributions to the community and performance on the field.
- Attended New York Governor Andrew Cuomo's New York State of the State on January 4, 2018.

CAREER TRANSACTIONS

- Signed as a non-drafted free agent on July 4, 2011.
- On the 10-Day Disabled List, July 28-end of the 2017 season, with a partial tear of the collateral ligament of his right elbow.

CAREER STATISTICS

YEAR	TEAM	AVG	G	AB	R	н	2B	3B	HR	RBI	SH	SF	НВР	вв	so	SB	cs	SLG	ОВР	Е
2011	Kingsport (R)	.290	27	93	17	27	6	0	1	14	0	0	1	8	16	3	1	.387	.353	3
	Brooklyn (A)	.326	15	43	6	14	2	0	0	5	1	2	0	2	7	0	1	.372	.340	1
2012	Savannah (A)	.333	64	261	42	87	14	1	8	37	3	3	3	26	33	4	3	.487	.396	13
	St. Lucie (A)	.306	64	255	31	78	15	3	1	29	4	1	2	14	38	7	2	.400	.346	13
2013	St. Lucie (A)	.289	125	502	76	145	23	1	2	51	7	3	13	34	73	6	2	.351	.348	10
2014	St. Lucie (A)	.341	61	252	42	86	16	0	4	47	0	3	5	14	37	2	1	.452	.383	7
	Binghamton (AA)	.358	54	201	28	72	13	0	1	28	0	5	4	11	27	1	0	.438	.394	8
2015	Las Vegas (AAA)	.306	54	183	26	56	17	1	2	21	2	0	4	7	25	0	0	.443	.345	4
	Binghamton (AA)	.341	56	220	37	75	10	0	5	27	0	0	2	12	22	1	1	.455	.380	2
2016	Las Vegas (AAA)	.353*	105	405	67	143	31	1	11	85	2	5	7	23	54	3	3	.516	.393	8
	METS	.333	33	105	10	35	4	1	3	16	0	4	1	3	17	0	0	.476	.345	3
2017	METS	.290	73	214	27	62	13	1	5	27	1	2	5	9	32	1	0	.430	.330	6
	Las Vegas (AAA)	.286	5	21	3	6	1	0	1	4	0	0	0	1	3	0	0	.476	.318	0
Minor	League Totals	.324	630	2436	375	789	148	7	36	348	19	22	41	152	335	27	14	.435	.370	69
Major	League Totals	.304	106	319	37	97	17	2	8	43	1	6	6	12	49	1	0	.445	.335	9

CAREER PLAYOFF STATISTICS

YEAR RND	TEAM/OPP	AVG	G	AB	R	Н	2B	3B	HR	RBI	SH	SF	HBP	ВВ	so	SB	CS	SLG	OBP	Е
2016 NI WC	NYM vs SF	.250	1	4	0	1	1	0	0	0	0	0	0	0	0	0	0	.500	.250	0

WORLD BASERALL CLASSIC

YEAR	CLUB	AVG	G	AB	R	Н	2B	3B	HR	RBI	SH	SF	НВ	BB	so	SB	CS	SLG	OBP	E
2017	Puerto Rico	.154	8	26	3	4	1	0	2	5	0	1	1	0	4	0	0	.423	.179	0

CARFFR FIFI DING

POS	G	PO	Α	E	PCT.	TC	DP
1B	21	130	13	1	.993	144	16
2B	38	48	66	0	1.000	114	14
3B	37	21	52	8	.901	81	6
OF	3	1	0	0	1.000	1	0



± 5-11 | ≥ 185 | ± R = R | ₩ 27

BIRTHDATE: August 13, 1990 BIRTHPLACE: Bonao, DR

RESIDES: Bonao, DR

MLB SERVICE TIME: 2 Years, 129 Days
SIGNED BY: Ramon Pena, Ismael Cruz &

Marciano Alvarez

HOW OBTAINED: Signed as a non-drafted free agent on August 21, 2008

CONTRACT STATUS: Eligible Free Agent

after 2021

2017 SFASON

- Began the season with the Mets...Was optioned to Las Vegas (AAA) of the Pacific Coast League on May 23... Recalled on July 17 and remained with the team the rest of the year.
- Was tied for sixth in the majors among all relievers with seven wins in relief...Was tied for third on the team in victories...Was 6-1 after the game on July 22...Finished the season 1-4.
- Had back-to-back seasons with six or more wins in relief (six wins in 2016)...The last Mets reliever to do that was Dennis Cook (1998-2000).
- · Allowed 10 home runs in 56.2 innings.
- Suffered five losses, including three walk-off losses (August 3 at Colorado, August 1 at Colorado and May 15 at Arizona)...Was tied for 10th among NL relievers in losses.
- Lefthanded batters hit .189 (14-74), the 14th-lowest mark in the NL (min. 60 batters faced)...Righthanders hit .246 (33-134).
- Tossed a career-best 14.1 scoreless innings from April 12-May 10...Struck out 16 and allowed seven hits during that stretch.
- Struck out 60 in 56.2 innings (9.53 strikeouts per nine innings).
- Went 4-0 with a 3.00 ERA (11 earned runs/33.0 innings) at home.
- Allowed 12 earned runs in 2.2 innings (40.50 ERA) including four homers in three outings from May 13-21...Was optioned to Las Vegas (AAA) on May 23.
- Pitched in four games for the Dominican Republic in the WBC posting a 2.45 ERA (one earned run/3.2 innings).

ROBLES ON SOCIAL MEDIA

@hrobles47

CAREER BESTS

WIN STREAK

5 games

2x, last, 9/9/16-4/29/17

LOSS STREAK

4 games

9/20/15-5/31/16

STRIKEOUTS, GAME

6 strikeouts

6/21/16 vs. Kansas City

LONGEST OUTING, RELIEVER

3.2 innings

6/21/16 vs. Kansas City

MOST WALKS, GAME

3 walks

2x, last, 8/27/17 at Washington

SCORELESS STREAK 14.1 innings

4/12/17-5/10/17

2016 SEASON

- · Made a career-high 68 appearances.
- Had 85 strikeouts in 77.2 innings...Ranked ninth among NL relievers in strikeouts.
- · His six relief wins led the Mets bullpen and was tied for fourth in the NL.
- Collected his first major league save with 2.2 scoreless innings on September 23 vs. Philadelphia.
- Worked a career-high 3.2 innings with a career-best six strikeouts on June 21 vs. Kansas City.
- Was suspended the first two games of the year for throwing at Philadelphia's Cameron Rupp on September 30, 2015.

2015 SFASON

- Recalled from Las Vegas (AAA) of the Pacific Coast League on April 21 and spent the remainder of the season with the Mets.
- Made his major league debut April 24 at Yankee Stadium with 1.0 scoreless inning while stranding two runners.

POSTSFASON

• Made three appearances during the playoffs and did not allow a run (3.0 innings).

- Appeared in his first career playoff game in Game 2 of the NLDS at Los Angeles...Pitched 1.0 scoreless inning with two strikeouts.
- His other two appearances came during the World Series (Games 2 and 4).

2014 SEASON

 Converted to a reliever in July...His first 17 appearances were as a starter.

2012 SEASON

- Named Sterling Award recipient at Brooklyn (A) of the New York-Penn League...Led the NYPL in ERA and was fifth in strikeouts.
- Closed out the regular season by not allowing a run over his final 36.0 innings.
- Tossed a complete-game shutout with 10 strikeouts in the opening round of the playoffs on September 7 vs. Hudson Valley to extend his stretch to 45.0 innings without allowing an earned run.

RACKGROUND

- Hansel Manuel Sanchez Robles attended Escuela Basica Sonador Bonao High School in the Dominican Republic.
- Enjoys doing community work in his hometown of Sonador...Delivered Christmas meals and participated in children's baseball clinics in the offseason.
- Raises cattle and enjoys hiking along the river and fields in Sonador.

CAREER TRANSACTIONS

 Signed by the New York Mets as a non-drafted free agent on August 21, 2008.

CA	ПI		וח ר	ГЛТ	TOL	ICS
ΙΔ	ĸ		7 S	ΙΔΙ	151	11 5
υп	ILL	.LI	١ш	ını	ш	ши

YFΔR	TEAM	W-L	ERA	G	GS	CG	SHO	sv	IP	н	R	ER	HR	нв	ВВ	so	WP	вк
2009	DSL Mets (R)	5-4	2.91	15	9	0	0	0	58.2	47	30	19	0	9	16	60	5	0
2010	DSL Mets1 (R)	3-3	3.09	14	12	0	0	1	67.0	64	27	23	1	5	13	51	3	1
2011	Kingsport (R)	3-1	2.68	15	0	0	0	1	37.0	28	13	11	2	10	16	42	1	1
2012	Brooklyn (A)	6-1	1.11	12	12	0	0	0	72.2	47	14	9	0	4	10	66	2	1
2013	GCL Mets (R)#	0-1	4.22	2	2	0	0	0	10.2	12	6	5	0	2	2	5	0	1
	St. Lucie (A)	5-4	3.72	16	15	0	0	0	84.2	83	38	35	8	6	29	66	4	0
2014	Binghamton (AA)	7-6	4.31	30	18	1	1	0	110.2	107	57	53	10	7	43	106	4	1
2015	Las Vegas (AAA)	1-0	0.00	5	0	0	0	0	7.2	6	0	0	0	0	1	10	0	0
	METS	4-3	3.67	57	0	0	0	0	54.0	37	27	22	8	2	18	61	2	1
2016	METS	6-4	3.48	68	0	0	0	1	77.2	69	32	30	7	1	36	85	3	0
2017	METS	7-5	4.92	46	0	0	0	0	56.2	47	31	31	10	5	29	60	2	0
	Las Vegas (AAA)	0-1	5.79	18	0	0	0	4	23.1	27	16	15	5	2	14	22	1	0
Minor	League Totals	30-21	3.24	127	68	1	1	6	472.1	421	201	170	26	45	144	428	20	5
Major	League Totals	17-12	3.97	171	0	0	0	1	188.1	153	90	83	25	8	83	206	7	1

CAREER PLAYOFF STATISTICS

YEAR	RND	TEAM/OPP	W-L	ERA	G	GS	CG	SHO	sv	IΡ	н	R	ER	HR	НВ	BB	so	WP	BK
2015	NLDS	NYM vs LAD	0-0	0.00	1	0	0	0	0	1.0	0	0	0	0	0	0	2	0	0
	NLCS	NYM vs CHC							Di	d Not	Pitch								
	WS	NYM vs KC	0-0	0.00	2	0	0	0	0	2.0	0	0	0	0	0	0	2	0	0
2016	NLWC								Di	d Not	Pitch								
	eason To	tals	0-0	0.00	3	0	0	0	0	3.0	0	0	0	0	0	0	4	0	0

WORLD BASEBALL CLASSIC

YEAR	CLUB	W-L	ERA	G	GS	CG	SHO	SV	IP	н	ĸ	EK	нк	нв	BB	SO	WP	BK
2017	Dominican Republic	0-0	2.45	4	0	0	0	0	3.2	3	1	1	0	1	0	4	0	0

MAJOR LEAGUE HITTING TOTALS

YEAR	TEAM	AVG	G	AB	R	Н	2B	3B	HR	RBI	SH	SF	нв	BB	so	SB	CS	SLG	OBP	Е
2017	METS		46	0	0	0	0	0	0	0	1	0	0	0	0	0	0			0
_		.000	171	3	0	0	0	0	0	0	1	0	0	0	2	0	0	.000	.000	

CAREER FIELDING

POS	G	PO	Α	E	PCT.	TC	DP
Р	171	9	9	0	1.000	18	0



≒ 190 l ⊞ R

BIRTHDATE: November 20, 1995 BIRTHPLACE: Santo Domingo Centro, DR RESIDES: Santo Domingo Este, DR MLB SERVICE TIME: 0 Years, 62 Days SIGNED BY: Gerardo Cabrera HOW OBTAINED: Signed as a non-drafted

free agent on July 2, 2012 **CONTRACT STATUS: Arbitration Eligible** after 2020. Eligible Free Agent after 2023

2017 SFASON

- Was recalled from Las Vegas (AAA) of the Pacific Coast League on August 1...At age 21, Rosario was the youngest Met to debut since Dilson Herrera, who was 20 when he appeared in his first game with the Mets on August 29, 2014...Rosario was the sixth-youngest player in the majors at the time of his debut.
- Recorded his first major league hit with an infield single in his major league debut on August 1 at Colorado...Grabbed his first big league RBI with his first career triple on August 2 at Colorado...Tripled in two of his first three career games and is the first Met in team history to do so.
- Was tied for fourth among NL rookies with four triples.
- Hit safely in each of his first four games with an at-bat...The last Met to do so was Daniel Murphy in 2008.
- · Missed five games (September 4-8) with swelling in his right index finger...Also missed a series in Miami (September 18-20) with gastroenteritis...Spent a night at the University of Miami hospital.
- Hit a go-ahead home run in the ninth inning on August 11 at Philadelphia for his first major league homer...At 21 years, 264 days, Rosario became the youngest Mets player to generate a go-ahead homer in the ninth inning or later -- first MLB homer or not -- since David Wright hit one at 21 years, 243 days on August 19, 2004 at Colorado...Research courtesy of Elias.
- At the time of his home run, only three active major leaguers hit their first home run as a go-ahead homer in the ninth inning or later...They were Javier Baez (2014), Jay Bruce (2008) and Miguel Cabrera (2003)...Research courtesy of Elias.
- · Hit his second career homer with his two-run home run off Aroldis Chapman on August 15...Rosario (21 years, 268 days) and Dominic Smith (22 years, 61 days) both homered on August 15 and are the first pair of Mets under the age of 23 to homer in the same game since David Wright (22 years, 247 days) and José Reyes (22 years, 74 days) did so on August 24, 2005 in the Mets' 18-4 win at Arizona.

ROSARIO ON SOCIAL MEDIA



CARFFR RESTS

HITS, GAME 3 hits 2x, 9/13/17 at Chicago-NL

HOME RUNS, GAME

1 home run 4x, last, 8/27/17 at Washington

> **LEADOFF HR** None

INSIDE-THE-PARK HR None

WALK-OFF HOME RUNS None

PINCH-HIT HOME RUNS None

RBI. GAME 2 RBI

2x, last, 8/22/17 vs. Arizona

STOLEN BASES, GAME 1 stolen base 7x, last, 9/17/17 at Atlanta

> **HITTING STREAK** 6 games

8/18/17-8/23/17 **GRAND SLAMS**

None

- Connected on his second go-ahead homer on August 27 at Washington in the first game of a doubleheader...According to Elias, at the time of his home run, Rosario and Cody Bellinger were the only two 21-year-olds to have two game-winning home runs in late-inning pressure situations.
- Batted .279 (17-61) with three doubles, one triple and eight runs scored in 17 September games.
- Hit .328 (129-393) with 19 doubles, seven triples, seven home runs, 58 RBI, 19 stolen bases and 66 runs scored in 94 games for the 51s...At the time of his promotion, Rosario was among the PCL leaders in hits (second), triples (tied for ninth), batting average (10th) and stolen bases (tied for third).
- · Was named a PCL mid-season and post-season All-Star, the PCL Rookie of the Year and participated in his second consecutive SiriusXM Futures Game.



 Entered the season as the Mets' top prospect according to Baseball America and was MLB. com's second-best prospect in all of baseball at the time of his promotion.

2016 SEASON

- Named the Sterling Organizational Co-Player of the Year along with outfielder Brandon Nimmo.
- Hit a combined .324 (155-479) with 24 doubles, 13 triples, five home runs, 71 RBI, 19 stolen bases

- and a .374 on-base percentage in 120 combined games between St. Lucie (A) of the Florida State League and Binghamton (AA) of the Eastern League.
- Selected to the World Team for the SiriusXM Futures Game on July 10 as part of All-Star Week in San Diego.
- Named a Florida State League mid-season All-Star...Selected as the Most Exciting Player in the FSL by Baseball America.

2014 SFASON

 Selected to the New York-Penn League All-Star team.

RACKGROUND

- German Amed Rosario graduated from Centro Educativo Rosario in Santo Domingo, DR
- Entered the 2017 season as the Mets top prospect according to Baseball America.
- Donates cleats, equipment and clothing to area children in his hometown.
- Enjoys watching movies, going out to eat and shopping in his free time.
- Helped underprivileged families got on a holiday shopping spree last winter.

CAREER TRANSACTIONS

 Signed as a non-drafted free agent on July 2, 2012.

CAREER STATISTICS

YEAR	TEAM	AVG	G	АВ	R	н	2B	3B	HR	RBI	SH	SF	НВР	ВВ	so	SB	cs	SLG	OBP	Е
2013	Kingsport (R)	.241	58	212	22	51	8	4	3	23	0	2	1	11	43	2	6	.358	.279	14
2014	Brooklyn (A)	.289	68	266	39	77	11	5	1	23	2	2	3	17	47	7	3	.380	.337	20
	Savannah (A)	.133	7	30	2	4	0	1	1	4	0	0	0	1	11	0	0	.300	.161	1
2015	St. Lucie (A)	.257	103	385	41	99	20	5	0	25	3	1	5	23	73	12	4	.335	.307	17
	Binghamton (AA)	.100	2	10	1	1	0	0	0	1	0	0	0	0	5	1	0	.100	.100	0
2016	St. Lucie (A)	.309	66	265	27	82	10	8	3	40	0	3	1	21	36	13	6	.442	.359	11
	Binghamton (AA)	.341	54	214	38	73	14	5	2	31	0	3	1	19	51	6	2	.481	.392	12
2017	Las Vegas (AAA)	.328	94	393	66	129	19	7	7	58	0	5	4	23	67	19	6	.466	.367	19
	METS	.248	46	165	16	41	4	4	4	10	0	0	2	3	49	7	3	.394	.271	6
Minor	League Totals	.291	452	1775	236	516	82	35	17	205	5	16	15	115	333	60	27	.405	.336	94
Major	League Totals	.248	46	165	16	41	4	4	4	10	0	0	2	3	49	7	3	.394	.271	6

CARFFR FIFI DING

POS	G	PO	Α	Е	PCT.	TC	DP
SS	45	59	107	6	965	172	22



± 6-3 | ≥ 210 | ± R ± R | 5 27

BIRTHDATE: May 26, 1990 BIRTHPLACE: Las Vegas, NV RESIDES: Las Vegas, NV

MLB SERVICE TIME: 0 Years, 160 Days

SIGNED BY: Fred Mazuca

HOW OBTAINED: Mets 10th-round pick in the 2012

First-Year Player Draft

CONTRACT STATUS: Arbitration Eligible after 2019. Eligible Free Agent after 2023

2017 SEASON

- Had his contract selected from Las Vegas (AAA) of the Pacific Coast League on April 8...Was optioned to Las Vegas on April 13...Recalled on May 1 and remained on the roster for the rest of the year.
- · Made his major league debut on April 8 vs. Miami.
- Opponents had nine hits in their final 49 at-bats (.184) with runners on base and were 7-for-their-last-42 (.167) with runners in scoring position against him.
- For the year, the opposition hit .222 (14-63) with runners in scoring position and batted .200 (7-35) with RISP and two outs.
- Suffered six losses, tied for the sixth-most in the majors among all relievers...He became the first pitcher to lose the first six decisions of his major league career while playing for the Mets...Info courtesy of Elias.
- · Was second on the team with 13 holds.
- Righthanders hit .204 (31-152) and lefthanders batted .290 (27-93).
- Racked up 69 strikeouts in 65.1 innings (9.51 strikeouts per nine innings).
- Allowed three runs over 20.0 innings (1.35 ERA) from April 11-May 29...Had a 12.91 ERA (11 earned runs/7.2 innings) from June 2-June 22 and a 5.40 ERA (14 earned runs/23.1 innings) from August 1 through the end of the year.

SEWALD ON SOCIAL MEDIA



CARFFR RESTS

WIN STREAK

None

LOSS STREAK 6 games 6/2/17-present

STRIKEOUTS, GAME

6 strikeouts 5/7/17 vs. Miami

LONGEST OUTING, RELIEVER

3.1 innings 5/7/17 vs. Miami

MOST WALKS, GAME 3 walks

9/30/17 at Philadelphia
SCORELESS STREAK

7.2 innings 5/16/17-5/28/17

2016 SEASON

 Ranked among the Pacific Coast League leaders in saves (19, T-2nd), games (56, T-1st) and games finished (40, third).

2015 SFASON

- Finished third in the Eastern League in saves (24).
- Didn't convert a save at New Hampshire on April 23...Proceeded to pick up 23 straight saves from that
 point on.
- For the year, he was successful on 24-of-25 save opportunities (96 percent)...His 24 saves were the most among any Mets farmhand.
- Named to the mid-season Eastern League All-Star team.

2013 SFASON

Had the lowest walks per nine innings ratio of any reliever in the South Atlantic League (0.96 BB/9IP).

RACKGROUND

- Paul Stanton Sewald graduated from Bishop Gorman (NV) High School where he helped lead his team to three consecutive Nevada State 4A championships.
- · Played three years of basketball in high school.

- Attended the University of San Diego, where he was named a first-team All-WCC selection during his senior season...Was a teammate of Cubs infielder Kris Bryant while at the University of San Diego.
- Hobbies include playing golf in his spare time.

CAREER TRANSACTIONS

• Selected by the New York Mets in the 10th round of the 2012 First-Year Player Draft.

n	٨	п	ΙГ	г	п	l S1	TA 1	П	וח	П	րր
	п	н		н	н	. 51	Λ	ш	51	ш	15
u	п	ш	۱L	L	I١	١U١	п	ш	J I	ш	Uυ

YEAR	TEAM	W-L	ERA	G	GS	CG	SHO	SV	IP	Н	R	ER	HR	НВ	BB	so	WP	BK
2012	Brooklyn (A)	0-2	1.88	16	0	0	0	4	28.2	26	7	6	2	1	2	35	2	0
2013	Savannah (A)	3-2	1.77	35	0	0	0	8	56.0	48	11	11	0	3	7	67	0	0
2014	St. Lucie (A)	4-1	1.73	40	0	0	0	11	52.0	38	11	10	1	2	16	62	1	0
	Binghamton (AA)	1-0	4.15	3	0	0	0	0	4.1	3	2	2	0	2	3	7	0	0
2015	Binghamton (AA)	3-0	1.75	44	0	0	0	24	51.1	34	12	10	3	0	10	56	2	0
2016	Las Vegas (AAA)	5-3	3.29	56	0	0	0	19	65.2	58	31	24	9	1	21	80	6	0
2017	Las Vegas (AAA)	1-0	2.08	8	0	0	0	4	8.2	7	2	2	1	0	2	12	0	0
	METS	0-6	4.55	57	0	0	0	0	65.1	58	36	33	8	3	21	69	3	1
Minor	League Totals	17-8	2.19	202	0	0	0	70	266.2	214	76	65	16	9	61	319	11	0
Major	League Totals	0-6	4.55	57	0	0	0	0	65.1	58	36	33	8	3	21	69	3	1

MAJOR LEAGUE HITTING TOTALS

YEAR TEAM	AVG	G	AB	R	Н	2B	3B	HR	RBI	SH	SF	нв	ВВ	so	SB	cs	SLG	OBP	Е
2017 METS	.000	57	2	0	0	0	0	0	0	0	0	0	0	1	0	0	.000	.000	1

CAREER FIELDING

POS	G	PO	Α	E	PCT.	TC	DP
Р	57	2	6	1	889	9	0

		1-O WINS DECIDED BY A HOME RUN		
Date	Opponent	Inning	Mets Batter	Opponent Pitcher
6/14/65	at Cincinnati	11	Johnny Lewis	Jim Maloney
6/21/65	at Los Angeles	9	Billy Cowan	Claude Osteen
5/26/67	vs. Atlanta	2	Jerry Buchek	Ken Johnson
4/30/68	vs. Philadelphia	2	Ron Swoboda	Chris Short
8/19/69	vs. San Francisco	14	Tommie Agee	Juan Marichal
4/11/71	vs. Cincinnati	11	Jerry Grote	Wayne Granger
4/16/71	vs. Pittsburgh	4	Donn Clendenon	Dock Ellis
9/7/73 (1)	at Montreal	1	Wayne Garrett	Steve Renko
6/17/76	vs. Los Angeles	14	Dave Kingman	Charlie Hough
10/2/83 (1)	vs. Montreal	1	Danny Heep	Charlie Lea
7/6/84 (1)	vs. Cincinnati	6	Hubie Brooks	Jeff Russell
4/12/85	vs. Cincinnati	4	Gary Carter	Mario Soto
10/1/85	at St. Louis	11	Darryl Strawberry	Ken Dayley
4/14/88	vs. Montreal	6	Lenny Dykstra	Dennis Martinez
7/29/88	vs. Pittsburgh	8	Kevin Elster	John Smiley
4/27/90	at Houston	4	Mark Carreon	Mark Portugal
5/26/96	vs. San Diego	1	Bernard Gilkey	Sean Bergman
9/14/97	vs. Montreal	5	Luis Lopez	Carlos Perez
8/21/98 (2)	vs. St. Louis	1	Edgardo Alfonzo	Manny Aybar
4/26/02	vs. Milwaukee	2	Jay Payton	Glendon Rusch
5/12/04	at Arizona	1	Kaz Matsui	Randy Johnson
8/26/05	at San Francisco	2	David Wright	Kevin Correia
4/29/06	at Atlanta	6	Paul Lo Duca	John Thomson
4/29/07	at Washington	5	Carlos Beltran	Matt Chico
8/7/10	at Philadelphia	7	Jeff Francoeur	Cole Hamels
6/19/14	at Miami	1	David Wright	Andrew Heaney
10/4/15	vs. Washington	8	Curtis Granderson	Blake Treinen
5/30/16	vs. Chicago-AL	7	Neil Walker	Jose Quintana
6/25/16	at Atlanta	11	Kelly Johnson	Dario Alvarez



 ∓ 6-0
 ≥
 556
 □ I ∃ I
 □ 55
 55

BIRTHDATE: June 15, 1995
BIRTHPLACE: Los Angeles, CA
RESIDES: Fort Pierce, FL

MLB SERVICE TIME: 0 Years, 52 Days

SIGNED BY: Drew Toussaint

HOW OBTAINED: Mets first-round pick
(11th overall) in the 2013 First-Year Player

Draft

CONTRACT STATUS: Arbitration Eligible after 2020. Eligible Free Agent after 2023

2017 SEASON

- Was promoted from Las Vegas (AAA) of the Pacific Coast League on August 11 and made his debut that night at Philadelphia.
- Named the Sterling Organizational Minor League Player of the Year.
- Picked up his first major league hit with a single on August 11 at Philadelphia...Connected on his first career major league homer on August 15 at Yankee Stadium (off Sonny Gray)...Is the second Met to hit his first career home run in the Subway Series...Kevin Plawecki was the first when he did so on April 25, 2015 off CC Sabathia at Yankee Stadium.
- Hit nine home runs in 49 games, the fifth-most in Mets history through 49 games for a player who began his career with the Mets...Trails Ron Swoboda (12), David Wright (11), Benny Agbayani (11) and Mike Jacobs (11).
- After making his MLB debut on August 11, he led the Mets in RBI (26) and home runs (nine) in that time.
- Smith (22 years, 61 days) and Amed Rosario (21 years, 268 days) both homered on August 15 and are the first pair of Mets under the age of 23 to homer in the same game since David Wright (22 years, 247 days) and José Reyes (22 years, 74 days) did so on August 24, 2005 in the Mets' 18-4 win at Arizona.
- Delivered his first career pinch-hit homer with his three-run homer in the 7th inning on September 27 vs. Atlanta...The three RBI were a season/career-high.
- Homered in back-to-back games twice after joining the Mets (September 13-14 and September 27 and 29).
- Hit six home runs and drove in 18 runs during September...The six home runs in September were tied for the team lead with Travis d'Arnaud and José Reyes...Smith is the fourth rookie in Mets history to hit at least six home runs in one season in September and October...The others were Gregg Jefferies (eight in 1989), David Wright (seven in 2004) and Mike Jacobs (seven in 2005)...Research courtesy of Elias.

SMITH ON SOCIAL MEDIA



CARFFR RESTS

HITS, GAME

2 hits

6x, last, 9/16/17 at Atlanta

HOME RUNS, GAME

1 home run

9x, last, 9/29/17 at Philadelphia

LEADOFF HR None

INSIDE-THE-PARK HR

WALK-OFF HOME RUNS

PINCH-HIT HOME RUNS

1 pinch-hit home run last, 9/27/17 vs. Atlanta

RBI, GAME 3 RBI 9/27/17 vs. Atlanta

STOLEN BASES, GAME None

HITTING STREAK 5 games9/6/17-9/10/17

GRAND SLAMS

None

- Batted .330 (151-457) with 34 doubles, two triples, 16 home runs, 76 RBI and 77 runs scored in 114 games for the 51s.
- At the time of his promotion, Smith was among the PCL leaders in hits (151, first), doubles (34, first), total bases (237, second), runs scored (77, tied for fourth) and average (.330, seventh).
- Was the Pacific Coast League Player of the Month for July after hitting .385 (42-109) and led the PCL in July with 28 runs scored...His 21 extra-base hits, total bases (79), slugging percentage (.725) and OPS (1.162) were second-best in the league during the month...Hit eight homers and drove in 26 during July.
- Had a 19-game hitting streak from June 13-July 3 where he batted .361 (26-72)...Also had a 13-game streak from July 5-21 (.426, 23-54).

- Won the Sterling Award for Binghamton, emblematic of the top player on his team.
- Finished among the Eastern League leaders in average (.302, eighth), RBI (91, third), and hits (146, third).
- Set career-highs in hits (146), triples (two), home runs (14) and RBI (91).
- Participated in the SiriusXM Futures Game in San Diego.

2015 SFASON

- Named the Florida State League's Player of the Year...Led the league in RBI and doubles, was third with a .417 slugging percentage, fourth in batting average (.305) and tied for fourth in hits (139).
- Won the Sterling Award, emblematic of the top player on his St. Lucie team.
- Named to the Florida State League post-season All-Star team.
- Participated in the Arizona Fall League following the season as a first baseman for Salt River...Hit .362 (17-47) in 14 games for the Rafters.

 Was named to the Arizona Fall League Rising Stars team.

2013 SFASON

 Won the Sterling Award, emblematic of the top player on his Gulf Coast League team.

RACKGROUND

- Dominic David Rene Smith graduated from Junipero Serra (CA) High School where he batted .493 (33-67) with seven home runs and 38 RBI in 27 games...Helped lead Serra to the CIF Division Three title in 2013.
- From ages 12-17, played for the Compton Youth RBI program sponsored by MLB.
- Helped underprivileged families go on a holiday shopping spree last winter.

CAREER TRANSACTIONS

 Selected by the New York Mets in the firstround (11th overall) in the 2013 First-Year Player Draft.

CARFFR STATISTICS

YEAR	TEAM	AVG	G	AB	R	Н	2B	3B	HR	RBI	SH	SF	НВР	вв	so	SB	cs	SLG	OBP	Е
2013	GCL Mets (R)	.287	48	167	23	48	9	1	3	22	0	3	4	24	37	2	4	.407	.384	6
	Kingsport (R)	.667	3	6	2	4	4	0	0	4	0	0	0	2	0	0	0	1.333	.750	0
2014	Savannah (A)	.271	126	461	52	125	26	1	1	44	1	3	2	51	77	5	4	.338	.344	7
2015	St. Lucie (A)	.305	118	456	58	139	33	0	6	79	0	4	2	35	75	2	1	.417	.354	10
2016	Binghamton (AA)	.302	130	484	64	146	29	2	14	91	0	5	3	50	74	2	1	.457	.302	12
2017	Las Vegas (AAA)	.330	114	457	77	151	34	2	16	76	0	1	3	39	87	1	1	.519	.386	8
	METS	.198	49	167	17	33	6	0	9	26	0	1	1	14	49	0	0	.395	.262	2
Minor	League Totals	.302	539	2031	276	613	135	6	40	316	1	16	14	201	350	12	11	.433	.366	43
Major	League Totals	.198	49	167	17	33	6	0	9	26	0	1	1	14	49	0	0	.395	.262	2

CARFFR FIFI DING

POS	G	PO	Α	E	PCT.	TC	DP
1B	46	327	26	2	.994	355	32

1-0 GAMES

The Mets have an all-time record of 131-118 in games that have ended with 1-0 scores. The Mets didn't play a 1-0 game in 2017. The Mets posted their most wins in 1-0 games in 1969, when the club went 9-5. On September 29, 1993 the Mets and Cardinals battled for 16 scoreless innings before Jeff Kent's 17th-inning double plated the game's only run. A long evening, but not a club record. That honor belongs to the 1-0 Mets loss on April 15, 1968 when the Mets and Astros went 23 scoreless innings before Houston pushed across the winning run on an infield error.



± 6-2 | ≥ 190 | ± R ± R | 5 24

BIRTHDATE: September 24, 1993
BIRTHPLACE: Fort Worth, TX
RESIDES: Crowley, TX

MLB SERVICE TIME: 0 Years, 0 Days SIGNED BY: Chris Wimmer (Detroit)

HOW OBTAINED: Acquired from the Tampa Bay Rays on July 27, 2017 in exchange for INF Lucas Duda

CONTRACT STATUS: Signed through 2018

2017 SFASON

- Pitched for five different teams and three different organizations.
- Began the season in the Tigers organization with Lakeland (A) of the Florida State League.
- Acquired by Tampa Bay on April 28 as the player-to-be-named-later to complete a trade that sent OF Mikie Mahtook to Detroit on January 18, 2017.
- Assigned to Charlotte (A) of the Florida State League following the trade.
- Was promoted to Durham (AAA) of the International League on July 2 for one appearance...Assigned to Montgomery (AA) of the Southern League on July 18.
- Acquired by the Mets on July 27 in exchange for INF Lucas Duda...Assigned to Binghamton (AA) of the Eastern League.
- Went 4-4 with a 1.65 ERA (11 earned runs/60.0 innings) in 42 combined games with 57 strikeouts.

2015 SEASON

- Named a New York-Penn League mid-season All-Star while pitching for Connecticut (A).
- Allowed one run in 27.2 innings with Connecticut (0.33 ERA) and struck out 33 in 11 games.

RACKGROUND

- Andrew David (Drew) Smith graduated from Crowley (TX) High School where he was named the 2012 District MVP...Graduated in the top 5 percent of his class and received the Marine Corps Distinguished Athlete Award.
- Pitched for the Mat-su Miners of the Alaska Baseball League during the summer of 2013 and was named the league's fifth-best prospect by Baseball America...Other notable Alaska Baseball League alumni include Aaron Judge (2011), Paul Goldschmidt (2008) and Stephen Piscotty (2010).
- Played collegiately at Dallas Baptist University for three seasons before being selected by Detroit in 2015
- At the time of his drafting, Smith was the fifthhighest draft pick in school history.

CARFFR TRANSACTIONS

- Selected by the Detroit Tigers in the third-round of the 2015 First-Year Player Draft.
- Acquired by Tampa Bay on April 28 2017 as the player-to-be-named-later to complete a trade that sent OF Mikie Mahtook to Detroit on January 18, 2017.
- Acquired by the Mets on July 27, 2017 in exchange for INF Lucas Duda.

CARFFR STATISTICS

YEAR	TEAM	W-L	ERA	G	GS	CG	SHO	sv	IP	н	R	ER	HR	нв	ВВ	so	WP	вк
2015	GCL Tigers (R)	0-0	0.00	1	0	0	0	0	1.2	1	0	0	0	1	0	3	0	0
	Connecticut (A)	2-0	0.33	11	0	0	0	2	27.2	15	1	1	0	1	4	33	2	0
	West Michigan (A)	1-0	0.00	1	0	0	0	0	1.2	1	1	0	0	0	1	2	0	0
2016	West Michigan (A)	1-2	2.96	35	0	0	0	4	48.2	34	18	16	0	4	23	62	5	0
2017	Lakeland (A)	1-0	0.77	7	0	0	0	0	11.2	4	2	1	0	0	4	12	1	0
	Charlotte (A)	0-2	2.20	20	0	0	0	7	28.2	26	11	7	1	0	5	28	0	0
	Durham (AAA)	0-0	0.00	1	0	0	0	0	1.0	1	0	0	0	0	0	0	0	0
	Montgomery (AA)	0-0	0.00	3	0	0	0	0	3.2	1	0	0	0	1	0	0	0	0
	Binghamton (AA)	3-2	1.80	11	0	0	0	0	15.0	8	4	3	1	0	5	17	0	0
Minor	League Totals	8-6	1.80	90	0	0	0	13	139.2	91	37	28	2	7	42	157	8	0



± 6-4 | ≥ 215 | ± R ± R | 5 32

BIRTHDATE: September 10, 1985
BIRTHPLACE: Fort Lauderdale, FL

RESIDES: Fort Lauderdale, FL
MLB SERVICE TIME: 6 years, 24 days

SIGNED BY: Brad Weitzel (Minnesota)

HOW OBTAINED: Signed as a free agent on

December 15, 2017

CONTRACT STATUS: Signed through 2019

2017 SFASON

- Posted a 2.33 ERA (20 earned runs/77.1 innings) and averaged a career-high 10.6 strikeouts per nine innings between with the Chicago White Sox and Milwaukee Brewers (91 total strikeouts)...Had a 1.03 WHIP, while going 6-4 with two saves in 70 contests between the two teams.
- Was acquired by Milwaukee on July 26 in exchange for minor league outfielder Ryan Cordell.
- Held lefthanded batters to a .198 (19-96) batting average and allowed just one home run to lefthanded hitters throughout the year.
- Worked a season-high 2.1 innings at the Yankees on April 17...
 Tossed 2.0 innings on five other occasions.
- Opened the year with 19.2 scoreless innings (15 outings).

2016 SEASON

Appeared in 26 games out of the bullpen for the Yankees...
 Struck out 31 batters in 31.0 innings while allowing 28 hits.

2015 SEASON

- · Made the Cleveland Indians Opening Day roster.
- Was sold to Doosan of the Korean Baseball Organization on June 16.

2014 SEASON

- Had 13 outings where he pitched 2.0 or more innings...Also pitched at least 3.0 innings on six different occasions.
- · Made four starts during the year.

2013 SFASON

- Led all major league relief pitchers with 96.0 innings pitched, the most by a Minnesota reliever since Greg Swindell (120.0 innings in 1997) and the most by any reliever since the Yankees' Scott Proctor (102.1 innings) in 2006.
- His 26 appearances with 2.0 or more innings led the major leagues...Also led major league relievers with 10 games of 3.0 or more innings pitched.

SWARZAK ON SOCIAL MEDIA



CAREER BESTS

WIN STREAK

4 games 9/10/13-7/23/14

LOSS STREAK

6 games

8/1/09-5/23/11

STRIKEOUTS GAME
6 strikeouts

3x, last 9/27/11 Minnesota vs. Kansas Citv

LONGEST OUTING, STARTER

8.0 innings

2x, last 9/5/11 Minnesota vs. Chicago-AL

LONGEST OUTING, RELIEVER 6.0 innings

6/10/11 Minnesota vs. Texas

MOST WALKS GAME

4 walks

5/28/09, Minnesota vs. Boston

SCORELESS STREAK

21.2 innings

9/30/16 - 5/15/17

LAST COMPLETE GAME None

LAST COMPLETE-GAME SHUTOUT None

2012 SEASON

- Made his first Opening Day roster with Minnesota.
- Led the American League and ranked second in the majors with 21 relief outings with at least 2.0 innings pitched.
- Opened the season in the Twins starting rotation before being moved to the bullpen on April 22 for the remainder of the season.

- Spent the majority of the season with Minnesota...Went 3-5 with a 4.52 ERA in 11 starts and 1-2 with a 3.99 ERA over 16 relief outings.
- Allowed one hit over 8.0 scoreless innings on May 28 vs. the Angels but received a nodecision...Held the Angels hitless into the eighth inning before surrendering a one-out double to Peter Bourjos.

2010 SEASON

 Pitched the entire season with Rochester (AAA) of the International League.

2009 SEASON

- Had his contract purchased by the Minnesota Twins from Rochester (AAA) of the International League on May 20.
- Made his major league debut on May 23 vs.
 Milwaukee and earned the win after tossing 7.0 shutout innings.
- Became the first pitcher in Twins history to start and throw at least 7.0 shutout innings in his major league debut...Was previously accomplished by the Washington Senators' Mike Fornieles (a complete-game shutout) on September 2, 1952 vs. the Philadelphia A's.
- Began his major league career with 11.0 scoreless innings.
- Was selected to the Triple-A All-Star Game but did not participate due to his promotion.

RACKGROUND

- Anthony Ray Swarzak graduated from Nova High School in Davie, FL in 2004.
- Named a Louisville Slugger pre-season High School All-American as a senior.
- Led Nova HS to the State 5A Championship in 20024 when they went 18-1.
- Was committed to play collegiately at LSU before signing with Minnesota.
- · He likes to fish and play golf in his pare time.

CAREER TRANSACTIONS

- Selected by the Minnesota Twins in the secondround of the 2004 First-Year Player Draft.
- On the 15-Day Disabled List from July 25-August 17, 2012 with a mild right rotator cuff strain.
- Signed by the Cleveland Indians as a minor league free agent on January 15, 2015.
- Sold to Doosan of the Korean Baseball Organization on June 16, 2015.
- Signed by the New York Yankees as a free agent on January 14, 2016.
- On the 15-Day Disabled List from August 23-September 18, 2016 with right rotator cuff inflammation.
- Signed by the Chicago White Sox as a minor league free agent on January 20, 2017.
- Acquired by the Milwaukee Brewers in exchange for outfielder Ryan Cordell on July 26, 2017.
- Signed to a two-year contract by the New York Mets as a free agent on December 15, 2017.

OUTFIELD ASSIST LEADERS Year Leader **Assists** Year **Assists** Year Leader **Assists** Leader 1974 Rusty Staub 19 1989 Kevin McReynolds 2005 Cliff Flovd 15 1975 15 1990 2006 Carlos Beltran 13 Rusty Staub Kevin McReynolds 14 7 1976 Dave Kingman 10 1991 Kevin McReynolds 9 2007 Moises Alou 7 2008 Carlos Beltran 1977 Lee Mazzilli 9 1992 Bobby Bonilla 8 1978 Steve Henderson 11 1993 Joe Orsulak 9 2009 Jeff Francoeur 5 Joel Younablood 18 1994 Joe Orsulak 8 5 1979 Angel Pagan 1980 Steve Henderson 6 1995 Carl Everett 9 2010 Jeff Francoeur 11 1981 Ellis Valentine 8 1996 Bernard Gilkey 18 2011 5 Angel Pagan 12 6 1982 George Foster 1997 Bernard Gilkey 17 2012 **Andres Torres** Mookie Wilson 12 1998 Bernard Gilkey 9 2013 Juan Lagares 15 1983 George Foster 12 1999 9 2014 Curtis Granderson 8 Roger Cedeno 1984 Darryl Strawberry 11 2000 Jay Payton 7 2015 Curtis Granderson 9 1985 George Foster 7 2001 Tsuyoshi Shinjo 12 2016 Yoenis Cespedes 9 1986 Darryl Strawberry 10 2002 Timo Perez 9 2017 7 Juan Lagares 1987 15 Kevin McReynolds 8 2003 Cliff Floyd 1988 Kevin McReynolds 18 2004 Richard Hidalgo 10

CAREER STATISTICS

YEAR	TEAM	W-L	ERA	G	GS	CG	SHO	sv	IP	н	R	ER	HR	нв	ВВ	so	WP	вк
2004	GCL Twins (R)	5-3	2.63	11	9	0	0	1	48.0	46	20	14	1	1	6	42	2	1
2005	Beloit (A)	9-5	4.04	18	18	0	0	0	91.1	81	48	41	7	7	32	101	3	1
	Fort Myers (A)	3-4	3.66	10	10	0	0	0	59.0	72	25	24	3	1	11	55	1	1
2006	Fort Myers (A)	11-7	3.27	27	27	2	1	0	145.2	131	56	53	8	1	60	131	4	3
2007	Fort Myers (A)	0-0	2.30	3	3	0	0	0	15.2	14	6	4	0	1	5	18	0	0
	New Britain (AA)	5-4	3.23	15	14	1	0	0	86.1	78	34	31	6	5	23	76	2	0
2008	New Britain (AA)	3-8	5.67	20	20	0	0	0	101.2	126	71	64	12	3	37	76	1	0
	Rochester (AAA)	5-0	1.80	7	7	0	0	0	79.2	79	31	29	4	3	21	45	2	0
2009	MINNESOTA (AL)	3-7	6.25	12	12	0	0	0	59.0	76	43	41	12	2	20	34	0	0
	Rochester (AAA)	4-5	3.28	13	13	0	0	0	45.0	41	14	9	4	4	14	26	1	0
2010	Rochester (AAA)	5-12	6.21	22	22	0	0	0	111.2	143	87	77	14	5	38	69	2	0
2011	Rochester (AAA)	2-1	3.90	6	6	1	0	0	32.1	35	14	14	3	0	7	25	0	0
	MINNESOTA (AL)	4-7	4.32	27	11	0	0	0	102.0	111	53	49	9	6	26	55	3	1
2012	MINNESOTA (AL)	3-6	5.03	44	5	0	0	0	96.2	106	57	54	15	0	31	62	3	0
2013	MINNESOTA (AL)	3-2	2.91	48	0	0	0	0	96.0	89	33	31	7	1	22	69	1	0
2014	MINNESOTA (AL)	3-2	4.60	50	4	0	0	0	86.0	100	48	44	5	0	28	47	0	2
2015	CLEVELAND	0-0	3.38	10	0	0	0	0	13.1	18	9	5	1	0	4	13	0	0
	Columbus (AAA)	0-1	3.60	6	0		0	0	5.0	6	2	2	0	0	1	5	1	1
2016	Scranton/WB (AAA)	1-4	3.86	15	6	1	0	7	46.2	47	20	20	4	0	8	43	1	0
	NEW YORK (AL)	1-2	5.52	26	0	0	0	0	31.0	28	19	19	10	1	7	31	1	0
2017	CHICAGO (AL)	4-3	2.23	41	0	0	0	1	48.1	37	12	12	2	0	13	52	2	0
	MILWAUKEE (NL)	2-1	2.48	29	0	0	0	1	29.0	21	9	8	4	2	9	39	0	0
Minor	League Totals	53-54	3.96	173	155	5	1	8	868.0	899	428	382	66	31	263	712	20	7
Major	League Total	23-30	4.22	287	32	0	0	2	561.1	586	283	263	65	12	160	402	10	3

MAJOR LEAGUE HITTING TOTALS

YEAR	TEAM	AVG	G	AB	R	Н	2B	3B	HR	RBI	SH	SF	нв	ВВ	so	SB	cs	SLG	OBP	E
2017	CHICAGO (AL)		41	0	0	0	0	0	0	0	0	0	0	0	0	0	0			0
	MILWAUKEE (NL)		29	0	0	0	0	0	0	0	0	0	0	0	0	0	0			0
	r Totals	.000	287	5	0	0	0	0	0	0	0	0	0	0	4	0	0	.000	.000	

CAREER FIELDING

POS	G	PO	Α	Е	PCT.	TC	DP
Р	287	28	44	1	.986	73	3

PITCHERS BATTING RECORDS

GAMF

Most Hits - 3

Many times, last, Steven Matz June 28, 2015 vs. Cincinnati

Most Home Runs — 2

Walt Terrell, August 6, 1983 at Chicago- NL Noah Syndergaard,

May 11, 2016 at Los Angeles-NL

Most RBI - 4

eight times, last, Noah Syndergaard, May 11, 2016 at Los Angeles-NL

OFACON

SEASON

Most Hits — 21

Dwight Gooden (1985)

Most Home Runs — 3

Tom Seaver (1972) & Walt Terrell (1983)

Most RBI — 10

Tom Seaver (1970)



± 6-6 | ≥ 242 | ± L ± R | 5 29

BIRTHDATE: August 29, 1992 BIRTHPLACE: Mansfield, TX

RESIDES: Mansfield, TX

MLB SERVICE TIME: 2 Years, 149 Days

SIGNED BY: Steve Miller (Toronto)

HOW OBTAINED: Acquired with C John Buck, C Travis d'Arnaud and OF Wuilmer Becerra from the Toronto Blue Jays in exchange for RHP R.A. Dickey, C Mike Nickeas and C Josh Thole on December 17, 2012

CONTRACT STATUS: Eligible Free Agent

after 2021

CARFFR HIGHLIGHTS

- Named to the 2016 NL All-Star team, his first career All-Star selection...Did not pitch in the game due to arm fatigue.
- Was the National League's Player of the Week for the week of May 16-22, 2016...Also was the NL Co-Player of the Week for the week of July 27-August 2, 2015.
- Enters the season with four career homers, third-most in Mets history for a pitcher behind Dwight Gooden (seven) and Tom Seaver (six).
- out 400 or more batters, while walking 80 or fewer through his first 61 starts...Has 30 career starts allowing one or fewer earned runs through his first 61 career starts, tied for fifth-most in modern major league history and is tied for third-most in Mets history through 61 career starts with Jacob deGrom... Trails Dwight Gooden (34) and Matt Harvey (31)...His 416 strikeouts through 61 career starts are third-most in Mets history...Trails Gooden (505) and Harvey (419).
- Is the first pitcher in major league history with at least a 5.0 strikeout-to-walk rate in each of his first three seasons.

2017 SEASON

- Lasted 1.1 innings and allowed five runs on April 30 at
 Washington before leaving with a lat injury...Was placed on the
 10-Day Disabled List on May 1 with a partial tear in his right lat
 muscle...Transferred to the 60-Day DL on May 7...Activated off
 the DL on September 23...Pitched 3.0 scoreless innings over
 his final two starts following his activation (September 23 vs.
 Washington and October 1 at Philadelphia).
- Pitched 6.0 shutout innings on Opening Day in the Mets 6-0 win over the Braves at Citi Field... At 24 years and 217 days old, he became the third-youngest pitcher in franchise history to start on Opening Day...Only Dwight Gooden (four times, 1985-86, 88-89) and Tom Seaver (twice, 1968-69) were younger... The last Met to start on Opening Day prior to his 25th birthday was Gooden, who did so at 24 years, 138 days in 1989... Syndergaard was the 26th different Opening Day starter in team history and the seventh different opening day starter in the past seven years.
- Struck out 31 batters to start the season without allowing a walk, the longest steak in team history to begin a season...
 Since the pitching mound was set at its current distance in 1893, only one pitcher had more than 30 strikeouts before

his first walk of the season prior to Syndergaard...Adam Wainwright rang up 35 strikeouts before his first walk in 2013...Research courtesy of Elias...Dating to his final regular season start of 2016, he tossed 32.0 consecutive walk-free innings and struck out 38 in that time...His five consecutive starts

AWARDS



TOPPS ROOKIE ALL-STAR: 2015

SYNDERGAARD ON SOCIAL MEDIA

@Noahsyndergaard

@Nsyndergaard

CAREER BESTS

WIN STREAK 6 games

5/11/16-6/22/16 LOSS STREAK

4 games 7/8/16-8/11/16

STRIKEOUTS, GAME

13 strikeouts 7/10/15 vs. Arizona

DOUBLE-DIGIT STRIKEOUT GAMES

11 games last, 4/20/17 vs. Philadelphia

LONGEST OUTING. STARTER

8.1 innings 6/15/16 vs. Pittsburgh

LONGEST OUTING, RELIEVER

1.0 inning 5/31/16 vs. Chicago-AL

MOST WALKS, GAME

5 walks 7/22/15 at Washington

SCORELESS STREAK

13.0 innings 9/27/16-4/9/17

LAST COMPLETE GAME

None

LAST COMPLETE-GAME SHUTOUT None

- without allowing a walk was tied for the secondlongest streak in franchise history with Bret Saberhagen, Eric Hillman, and Craig Swan... Bartolo Colón has the franchise-best streak (seven games).
- Syndergaard's final strikeout on April 9 was the 400th of his career, in his 57th game...The only active pitcher who reached 400 strikeouts in so few games was Yu Darvish, who got there in his 50th game in 2013...Dwight Gooden reached that mark in his 46th game in 1985 and that's the fewest games to reach 400 strikeouts for any pitcher who debuted in the major leagues since the mound was established at 60'6" in 1893.
- Struck out 10 and did not walk a batter in his April 20 start vs. Philadelphia...It was Syndergaard's sixth career game with at least 10 strikeouts and no walks, tying Dwight Gooden for the highest total since 1893 by any major league pitcher before turning 25 years old.

- Named to the 2016 NL All-Star team, his first career All-Star selection...Did not pitch in the game due to arm fatigue.
- Went 14-9 with a 2.60 ERA in his second season in the major leagues...His 2.60 ERA was third-best in the major leagues while his 218 strikeouts were tied for ninth-most in the majors (tied for fourth most in the NL)...Had a 5.07 strikeout-to-walk ratio, second-best in the NL.
- Earned NL Player of the Week honors for the week of May 16-22.
- Reached the 200 strikeout plateau for the first time in his career...It took 171.1 innings to reach the landmark, the second-fewest innings to 200 strikeouts in a season in Mets history, trailing Dwight Gooden who did so in 165.2 innings.
- Struck out 76 through his first nine starts of the year, third-most for a Met in team history...Only Tom Seaver struck out more in his first nine starts (88 in 1970 and 77 in 1971)
- Came out of the bullpen for 1.0 inning on May 31 vs. Chicago-AL and struck out two...Was his first career regular-season bullpen appearance.
- Won a career-high six consecutive decisions from May 11-June 22.
- Drove in all four Mets runs by hitting two home runs on May 11 at Dodger Stadium...Became the first pitcher since Micah Owings on August 18, 2007 to have a multi-homer game...Joined Walt Terrell as the second Met to have a multi-homer game.
- Hit his third home run of the season with a go-ahead, two-run homer in the fifth inning of his start on August 16 at Arizona off Braden Shipley...Was the second time that Syndergaard earned the win and drove in the go-ahead run

- with a homer (also May 11 at Los Angeles-NL)... According to the Elias Sports Bureau, over the last 40 years, only two other pitchers had multiple games of this type in a season: Yovani Gallardo and Micah Owings, who each had two in 2009.
- Had three home runs on the season, tied for the most in franchise history in a single season by a pitcher with Tom Seaver (1972) and Walt Terrell (1983).
- Finished the year with six extra-base hits (three doubles and three home runs), tied for secondmost all-time by a Mets pitcher in a single season with Ron Darling (1988), Dwight Gooden (1993) and Rick Reed (1997).

POSTSFASON

- Tossed 7.0 scoreless innings and allowed two hits in the NL Wild Card Game versus San Francisco...Fanned a postseason career-high 10 in his no-decision...Was the fifth time in Mets history a pitcher recorded double-digit strikeouts in a postseason game.
- Has 36 career postseason strikeouts, fourthmost for a pitcher in Mets history...Trails Tom Seaver (46), Al Leiter (40) and Dwight Gooden (38).

2015 SFASON

- Began the year with Las Vegas (AAA) of the Pacific Coast League before being recalled on May 9.
- Made his major league debut at Chicago-NL on May 12...Earned first career win five days later on May 17 vs. Milwaukee.
- Named to the Topps Rookie All-Star team.
- Logged 166 strikeouts during his rookie campaign (24 starts) to lead all major league rookies.
- Tabbed as the NL Co-Player of the Week with teammate Lucas Duda for the week of July 27-August 2...Was 2-0 with a 1.13 ERA (two earned runs/16.0 innings).
- Retired the first 18 batters in order on July 28 vs.
 San Diego...Was the deepest a Mets rookie has taken a perfect-game bid in team history.
- Hit his first major league home run, a solo homer to dead center, on May 27 vs.
 Philadelphia (off Sean O'Sullivan)...Was also his first major-league hit.

POSTSEASON

- Started three games during the playoffs, one in each round, and was credited with the win in two of the three games.
- His 26 strikeouts tied for second-most by a rookie in postseason history.

- Made his first career playoff start in Game 2 of the NLDS at Los Angeles...Turned in a quality start (6.1 innings, three runs and nine strikeouts).
- Came out of the bullpen for the first time in his major league career in Game 5 of the NLDS at Los Angeles and pitched a scoreless seventh inning with two strikeouts.
- Started and won Game 2 of the NLCS vs.
 Chicago...Limited the Cubs to one run on three hits in 5.2 innings with nine strikeouts.
- Struck out nine batters in each of his first two
 postseason starts and became the fourth
 pitcher in major league history with nine or more
 strikeouts in each of his first two postseason
 starts, joining Bob Gibson, Curt Schilling and
 Jake Arrieta.
- Was the winning pitcher in Game 3 of the World Series vs. Kansas City...Became the second youngest Met to win a World Series game... Turned in another quality start (6.0 innings, three runs, six strikeouts).

- Led the Pacific Coast League with 145 strikeouts in 133.0 innings.
- Picked up the save in the Futures Game, a 3-2 triumph for the United States over the World Team...In one inning he allowed one hit, no runs, with no walks and one strikeout.

2013 SEASON

- Named to the FSL All-Star team.
- Started and hurled a scoreless inning for Team USA in the 2013 Futures Game at Citi Field.
- Along with Jeff Walters, he won the Sterling Award as the Co-Most Valuable Player at Binghamton (AA)



2012 SFASON

 Named to the Midwest League All-Star team representing Lansing (A).

BACKGROUND

- Noah Seth Syndergaard graduated from Mansfield Legacy (TX) High School in 2010...Hit a grand slam in the second round of the playoffs his senior year...Also threw two no-hitters during his senior season.
- · Hobbies include fishing and playing golf.
- Nicknames each of the gloves he wears on the mound after his favorite TV shows and movie characters...Glove names include: Drago (Rocky IV), which was the glove he used in the 2013 Futures Game at Citi Field, Heisenberg (Breaking Bad), Jon Snow (Game of Thrones), Lion, Thor and Rick Grimes (The Walking Dead).
- Raffles off his old gloves with his signature nicknames to raise money for the Sjögren's Syndrome Foundation, a disease that his mother suffers from.
- Appeared as Synder-claus at the Mets annual Kids Holiday Party in 2016 to help hand out gifts to children.
- Took part in the inaugural Kids Holiday Shopping Spree on December 14, 2016 as part of Metsgiving...Shopped with children at the College Point Target in Queens picking out gifts for them and their families.
- Was honored by the New York chapter of the BBWAA along with fellow starters Jacob deGrom, Matt Harvey and Steven Matz as the "Toast of the Town" at the organization's annual dinner on January 23, 2016.
- Was honored by the New York chapter of the BBWAA as the NY Baseball Athlete of the Year at the organization's annual awards dinner on January 21, 2017.
- Appeared as a Lannister solider in the fourth episode of season seven of HBO's Game of Thrones.
- Was an elf at the 2017 Mets Holiday Party for kids.

CAREER TRANSACTIONS

- Selected by the Toronto Blue Jays in the supplemental round (38th overall) in the 2010 First-Year Player Draft.
- Acquired by the New York Mets with catchers John Buck and Travis d'Arnaud and outfielder Wuilmer Becerra in exchange for righthanded pitcher R.A. Dickey and catchers Mike Nickeas and Josh Thole on December 17, 2012.
- On the 60-Day Disabled List, May 1-September 23, 2017, with a partial tear in his right lat.

O I	IDE	LU.	CT	AT	STI	UU.
- 11	1KF	FK.	51	$\Delta \Pi$	1511	15

YEAR	TEAM	W-L	ERA	G	GS	CG	SHO	sv	IP	н	R	ER	HR	НВ	ВВ	so	WP	вк
2010	GCL Blue Jays (R)	0-1	2.70	5	5	0	0	0	13.1	11	7	4	0	0	4	6	1	0
2011	Vancouver (A)	1-2	2.00	4	4	0	0	0	18.0	15	5	4	0	0	5	22	2	0
	Lansing (A)	0-0	3.00	2	2	0	0	0	9.0	8	4	3	0	0	2	9	0	0
	Bluefield (R)	4-0	1.41	7	5	0	0	0	32.0	23	5	5	1	0	11	37	0	0
2012	Lansing (A)	8-5	2.60	27	19	0	0	1	103.2	81	41	30	3	3	31	122	1	0
2013	Binghamton (AA)	6-1	3.00	11	11	0	0	0	54.0	46	23	18	8	0	12	69	2	0
	St. Lucie (A)	3-3	3.11	12	12	0	0	0	63.2	61	25	22	3	1	16	64	4	1
2014	Las Vegas (AAA)	9-7	4.60	26	26	0	0	0	133.0	154	77	68	11	6	43	145	6	0
2015	Las Vegas (AAA)	3-0	1.82	5	5	1	1	0	29.2	20	7	6	2	0	8	34	1	0
	METS	9-7	3.24	24	24	0	0	0	150.0	126	60	54	19	3	31	166	6	0
2016	METS	14-9	2.60	31	30	0	0	0	183.2	168	61	53	11	2	43	218	10	1
2017	METS	1-2	2.97	7	7	0	0	0	30.1	29	14	10	0	1	3	34	3	0
	GCL Mets (R)#	0-0	0.00	1	1	0	0	0	1.0	1	2	0	0	0	0	2	0	0
	Brooklyn (A)#	0-1	13.50	1	1	0	0	0	2.0	3	3	3	0	0	2	2	0	0
Minor	League Totals	34-20	3.19	101	91	1	1	1	459.1	423	199	163	28	10	134	512	17	1
Maior	League Totals	24-18	2.89	62	61	0	0	0	364.0	323	135	117	30	6	77	418	19	1

CAREER PLAYOFF STATISTICS

YEAR	RND	TEAM/OPP	W-L	ERA	G	GS	CG	SHO	sv	IP	н	R	ER	HR	НВ	ВВ	so	WP	вк
2015	NLDS	NYM vs LAD	0-1	3.68	2	1	0	0	0	7.1	5	3	3	0	0	5	11	0	0
	NLCS	NYM vs CHC	1-0	1.59	1	1	0	0	0	5.2	3	1	1	0	0	1	9	1	0
	WS	NYM vs KC	1-0	4.50	1	1	0	0	0	6.0	7	3	3	0	0	2	6	0	0
2016	NLWC	NYM vs SF	0-0	0.00	1	1	0	0	0	7.0	2	0	0	0	0	3	10	0	0
Posts	eason To	tals	2-1	2.42	5	4	0	0	0	26.0	17	7	7	0	0	11	36	1	0

ALL-STAR GAME

YEAR CLUB	SITE	W-L	ERA	G	GS	CG	SHO	sv	IP	Н	R	ER	HR	НВ	ВВ	so	WP	вк
2016 NL	San Diego						Did I	Not Pi	tch									

MAJOR LEAGUE HITTING TOTALS

YEAR	TEAM	AVG	G	AB	R	Н	2B	3B	HR	RBI	SH	SF	НВ	ВВ	so	SB	CS	SLG	OBP	Е
2017	METS	.222	7	9	0	2	0	0	0	0	1	0	0	3	5	0	0	.222	.417	-
Career	Totals	.200	62	110	8	22	4	0	4	10	9	0	0	11	65	0	0	.345	.273	6

Last Home Run — August 16, 2016 at Arizona Last Multi-Homer Game — May 11, 2016 at Los Angeles-NL Most Hits, Game — 3, May 27, 2015 vs. Philadelphia Most RBI, Game — 4, May 11, 2016 at Los Angeles-NL

CAREER FIELDING

POS	G	PO	Α	Е	PCT.	TC	DP
Р	62	20	37	6	.905	63	0

LAST SIX HOME RUNS BY A METS PITCHER

Mets Pitcher Seth Lugo Jacob deGrom Noah Syndergaard Noah Syndergaard Bartolo Colón Matt Harvey	Date July 15, 2017 June 18, 2017 May 11, 2016 May 11, 2016 May 7, 2016 July 11, 2015	Opponent vs. Colorado vs. Washington at Los Angeles-NL at Los Angeles-NL at San Diego vs. Arizona	
---	--	---	--



± 6-1 | ≥ 245 | ± R ± R | 5 25

BIRTHDATE: January 8, 1993 BIRTHPLACE: San Antonio, TX RESIDES: Kennedale, TX

MLB SERVICE TIME: 0 Years, 0 Days

SIGNED BY: Max Semler

HOW OBTAINED: Mets seventh-round pick in the 2015 First-Year Player Draft CONTRACT STATUS: Signed through 2018

2017 SEASON

- Spent the entire year with Binghamton (AA) of the Eastern League.
- Tossed a season-best 2.1 innings vs. Erie on August 9...Worked at least 2.0 innings in 17 of his 42 games.
- Was 2-1 with a 2.77 ERA (four earned runs/13.0 innings) in May (nine games).
- Posted a 2.82 ERA (seven earned runs/22.1 innings) in 13 appearances after the All-Star break.
- Allowed 2.0 walks per 9.0 innings (14 walks in 62.1 innings).

2016 SFASON

- Converted on 20-of-23 (87 percent) of save opportunities with St. Lucie (A) of the Florida State League...His 20 saves were second-most in the FSL.
- Named a post-season Florida State League All-Star
- Allowed one home run during the season (53.0 innings).
- Named to the Arizona Fall League's Rising Stars Game...Pitched 1.0 scoreless inning with one strikeout in the game.

RACKGROUND

 Corey David Taylor graduated from Kennedale (TX) High School where he posted a 1.32 ERA in 60 innings as a senior...Was a first-team All-State selection, the 3A Player of the Year and was named the district's Most Valuable Player.

TAYLOR ON SOCIAL MEDIA



- Lettered three years in basketball and two years in football...Was second team all-district in basketball and first-team all district in football as a senior.
- Attended Cisco College (TX) in 2012 and helped lead the team to its first NJCAA Region V Championship and the school's first appearance in the JUCO World Series...Transferred to Texas Tech for his sophomore season.
- Posted a 4-0 record with a 0.31 ERA (two earned runs/57.1 innings) during his senior season in Lubbock in 19 games (one start)...The 0.31 ERA led the NCAA.

CAREER TRANSACTIONS

 Selected by the New York Mets in the seventhround in the 2015 First-Year Player Draft.

CARFFR STATISTICS

YEAR	TEAM	W-L	ERA	G	GS	CG	SHO	sv	IP	Н	R	ER	HR	нв	BB	SO	WP	BK
2015	Brooklyn (A)	1-1	1.50	18	0	0	0	0	18.0	14	6	3	1	1	4	16	1	0
2016	St. Lucie (A)	4-5	1.87	45	0	0	0	20	53.0	53	21	11	1	1	13	45	3	0
2017	Binghamton (AA)	5-5	3.61	42	0	0	0	3	62.1	69	28	25	3	3	14	47	4	2
Minor	League Totals	10-11	2.63	105	0	0	0	23	133.1	136	55	39	5	5	31	108	8	0



± 6-3 | ≥ 255 | ± L ± L | 5 30

BIRTHDATE: August 14, 1987
BIRTHPLACE: Makati City, Philippines
RESIDES: Jacksonville, FL

MLB SERVICE TIME: 0 Years, 0 Days

HOW OBTAINED: Signed as a free agent on September 8, 2016

CONTRACT STATUS: Signed through 2018

2017 SEASON

- In his first year of professional baseball, he divided the year between Columbia (A) of the South Atlantic League and St. Lucie (A) of the Florida State League.
- Started the year with Columbia and moved to St. Lucie on June 26...Played in 64 games in the SAL and 62 contests in the FSL.
- Hit a home run in his first professional at-bat with Columbia on April 6 vs. Augusta off Domenic Mazza...lt was a two-run shot.
- Slugged eight home runs combined, including a walk-off home run off Austin Orewiler to beat Daytona, 5-4, in the second game of a doubleheader on July 13.
- Had a 12-game hitting streak from July 2-14, going 12-40 (.300).
- In 29 games with St. Lucie in July, he batted .260 (26-100) with four home runs and 19 RBI.
- For the year, he had 22 multiple hit games (17 contests with two hits and five games with three hits).
- Had three RBI four times (April 9 vs. Augusta, April 16 at Augusta, July 3 at Fort Myers and July 29 at Charlotte).
- Batted .148 (4-27) during Spring Training for the major league club.

2016 SFASON

- Played for the Mets Instructional League team in Port St. Lucie, FL in September
- Hit a home run in his first Instructional League at-bat in a game against the Cardinals on September 28 in Port St. Lucie
- Played for the Scottsdale Scorpions in the Arizona Fall League...Appeared in 19 games and batted .194 (12-62) with three doubles, two RBI, eight walks and 20 strikeouts

FOOTBALL CAREER

2015 SFASON

 Was a member of the Philadelphia Eagles during the preseason.

TEBOW ON SOCIAL MEDIA



2013 SEASON

 Was a member of the New England Patriots during the preseason.

2012 SEASON

· Traded to the New York Jets on March 26.

2010-2011 SFASONS

- Selected by the Denver Broncos in the first round (25th overall) of the 2010 NFL Draft.
- Made 11 starts for the Broncos in 2011...Went 7-4 with 12 touchdowns and six interceptions.
- Led the Broncos to a 29-23 overtime Wild Card victory over the Steelers...Threw a 80-yard walkoff touchdown to Demaryius Thomas.

2009 SEASON

- Was a Heisman Trophy finalist for a third straight year...Finished his Florida career with a 35-6 record as a starter.
- Finished his four-year Florida career with 88 passing touchdowns and 57 rushing touchdowns...Set SEC records for total offense (12,232 yards), rushing touchdowns (57) and touchdowns accounted for (145).

2008 SEASON

- Led Florida to the National Championship by defeating Oklahoma 24-14...The Gators finished the season with a 12-1 record.
- · Finished third in the Heisman Trophy voting.

2007 SEASON

- Became the first sophomore to win the Heisman Trophy and was a consensus first-team All-American.
- Became the first player in NCAA history to pass and rush for at least 20 touchdowns

 Had 32 passing touchdowns and 23 rushing touchdowns...His rushing touchdown total set an SEC record and it was the most rushing touchdowns by a quarterback in FBS history.

2006 SFASON

 While at Florida, threw a touchdown in the 2007 BCS National Championship game in a 41-14 win over Ohio State.

BACKGROUND

- Timothy Richard Tebow graduated from Nease High School (FL) where as a junior he batted .448 with four home runs and 25 RBI... Was named all-first team by the Florida Times Union...Skipped his senior year of baseball to enroll early at the University of Florida.
- Created the Tim Tebow Foundation in 2010 with a mission to bring faith, hope and love to those needing a brighter day in their darkest hour of need.
- Held the fourth annual Night to Shine Prom Experience for special needs students ages 14 and older on February 9, 2018...Over 175,000 volunteers from more than 540 churches will honor more than 90,000 guests...The churches represent all 50 states, 16 countries and 33 different denominations.

- Financed the Tebow CURE Hospital located in Davao City, Philippines...The Hospital opened in 2014 and provides surgeries to heal children and adults.
- Created Timmy's Playrooms, which are spaces in hospitals that are designed for patients and their families while they undergo treatment and extended hospital stays...These playrooms are located in hospitals throughout Florida, Tennessee, Texas and Louisiana.
- Began working at ESPN in 2014 as a college football analyst...Mainly appears on the SEC Network but contributes to other ESPN platforms.
- Co-hosted Good Morning America on January 31, 2014 with Eli Manning.
- Authored three books Through My Eyes (2011), Shaken (2016) and Know Who You Are (2017).
- Was inducted into the Florida Sports Hall of Fame in a ceremony with former NFL running back Warrick Dunn and major leaguer Chipper Jones on November 8, 2017.

CAREER TRANSACTIONS

 Signed as a free agent by the New York Mets on September 8, 2016.

CAREER STATISTICS

YEAR	TEAM	AVG	G	AB	R	Н	2B	3B	HR	RBI	SH	SF	HBP	вв	so	SB	cs	SLG	OBP	E
2017	Columbia (A)	.220	64	214	29	47	14	1	3	23	0	1	5	24	69	0	1	.336	.311	7
	St. Lucie (A)	.231	62	216	21	50	10	1	5	29	1	1	5	19	57	2	1	.356	.307	3
Minor	League Totals	.226	126	430	50	97	24	2	8	52	1	2	10	43	126	2	2	.347	.309	10

MOST RIINS SCORED BY INNING

	MOST KONS SCOKED DI IMMINO
1st Inning	9, August 16, 1988,at San Francisco
2nd Inning	8, three times, last, June 6, 1980, vs. Pittsburgh
3rd Inning	12, April 12, 2016 vs. Chicago-NL
4th Inning	10, May 16, 2015 vs. Milwaukee
5th Inning	8, two times, last June 3, 2008, vs. San Francisco
6th Inning	11, July 16, 2006, at Chicago (NL)
7th Inning	8, three times, last, May 17, 2002, at San Diego
8th Inning	10, June 30, 2000, vs. Atlanta
9th Inning	9, April 6, 2002, at Atlanta
10th Inning	6, August 1, 2001, at Houston
11th Inning	6, June 30, 1979, at Chicago (NL)
12th Inning	4, April 14, 2000, at Pittsburgh
13th Inning	4, August 27, 2015 at Philadelphia
14th Inning	4, June 26, 1963, vs. Chicago (NL)
15th Inning	3, September 7, 1973 (Game Two) at Montreal
16th Inning	2, September 1, 1963 vs. Milwaukee
17th Inning	3, two times, last, July 7, 2007, at Houston
18th Inning	2, July 19, 2015 at St. Louis
19th Inning	5, July 4, 1985, at Atlanta
20th Inning	1, April 17, 2010 at St. Louis



± 6-2 | ≥ 210 | \text{\ti}\}\\ \text{\te}\}\text{\text{\text{\text{\text{\text{\text{\text{\text{\text{\tint{\text{\te}\tint{\text{\text{\text{\text{\text{\text{\text{\texi}\text{\text{\text{\texi}\text{\text{\texi}\text{\texi}\ti}\text{\text{\text{\text{\text{\text{\text{\text{\text{\text{\text{\text{\text{\t

BIRTHDATE: August 28, 1993 BIRTHPLACE: Miami, FL RESIDES: Miami, FL

MLB SERVICE TIME: 0 Years, 0 Days

SIGNED BY: Cesar Aranguren

HOW OBTAINED: Mets fourth-round pick in the 2015 First-Year Player Draft

CONTRACT STATUS: Signed through 2018

2017 SFASON

- Batted .310 (39-126) vs. lefthanded pitching with five home runs and 19 RBI for Binghamton (AA) of the Eastern League.
- Compiled a .307 (27-88) batting average during June with nine doubles, four home runs and 14 RBI (27 games).
- · Hit seven homers during August (31 games).
- Had 26 multi-hit games (21, two-hit games and five, three-hit games).
- Strung together a 12-game hitting streak from June 17-June 29 where he batted .378 (17-45).
- Played for Scottsdale in the Arizona Fall League following the season...Hit .328 (19-58) with seven doubles, two triples, one home run and five RBI in 15 games...Hit safely in 13 of his 15 games.

2016 SFASON

- Named to the South Atlantic League mid-season All-Star squad.
- Was the Sterling Award winner at Columbia, emblematic of the Most Valuable Player on his team.
- Drove in 95 runs between Columbia (A) of the South Atlantic League and St. Lucie (A) of the Florida State League...The 95 RBI led all Mets minor leaguers and were tied for 13th most in the minor leagues among all full-season players.

RACKGROUND

- David Thompson graduated from Westminster (FL) High School before attending the University of Miami.
- Played three seasons at Miami...Helped Miami reach the 2015 College World Series...Was named the MVP of the Coral Gables regional en route to playing in the College World Series.
- Missed 32 games in the middle of the 2014 season while attending Miami due to Thoracic Outlet Syndrome, which required surgery.
- Was one of three players nationwide to earn unanimous All-America first-team honors following his junior season in 2015.
- Led the country in RBI (90) in 2015 and led the ACC with his 19 home runs.

CARFFR TRANSACTIONS

 Selected by the New York Mets in the fourthround of the 2015 First-Year Player Draft.

CARFFR STATISTICS

YEAR	TEAM	AVG	G	AB	R	н	2B	3B	HR	RBI	SH	SF	НВР	вв	so	SB	cs	SLG	OBP	Е
2015	Brooklyn (A)	.218	59	206	22	45	10	1	3	22	0	6	5	11	44	3	0	.320	.268	9
2016	Columbia (A)	.294	61	228	45	67	22	2	5	58	0	7	7	14	49	3	0	.474	.344	8
	St. Lucie (A)	.265	55	204	29	54	12	0	6	37	1	2	3	15	41	3	0	.412	.321	10
2017	Binghamton (AA)	.263	133	476	62	125	29	1	16	68	0	6	7	40	92	8	6	.429	.325	12
Minor	League Totals	.261	308	1114	158	291	73	4	30	185	1	21	22	80	226	17	6	.415	.318	39



± 6-1 | ≥ 225 | ± R ± R | ♥ 23

BIRTHDATE: May 10, 1994
BIRTHPLACE: Santo Domingo, DR
RESIDES: Santo Domingo Norte, DR
MLB SERVICE TIME: 0 Years, 0 Days
SIGNED BY: Alexis De La Cruz & Gerardo

Cabrera

HOW OBTAINED: Signed as a non-drafted free agent on February 11, 2013
CONTRACT STATUS: Signed through 2018

2017 SEASON

- Spent a majority of the season with Columbia (A) of the South Atlantic League...Also appeared in games with St. Lucie (A) of the Florida State League and Binghamton (AA) of the Eastern League.
- Named to the mid-season South Atlantic League All-Star team.
- Went a combined 6-0 with a 1.51 ERA (10 earned runs/59.2 innings) in 41 games (all relief appearances) between the three levels...Struck out 67 in 59.2 innings and limited opposing hitters to a .166 average.
- Was 2-0 with eight saves and a 0.00 ERA in 18 games during June and July...Gave up one unearned run in 24.1 innings over that span.
- Tossed a season-high 3.0 innings on June 2 at Hagerstown.
- Worked 2.0 or more innings in 16 of his 41 games.

2015 SFASON

 Won the Sterling Award for the GCL Mets, emblematic for the most valuable player on his team.

UCETA ON SOCIAL MEDIA



2014 SEASON

Named a DSL Mets1 All-Star.

RACKGROUND

- His uncle, Hector De La Cruz, played 13 seasons of minor league baseball and currently works for Licey in the Dominican Winter League
- In his free time, he likes to spend time with his family and also listens to Dembow, a genre of Caribbean popular music.
- Volunteers and helps out in the local little league of his hometown.

CAREER TRANSACTIONS

• Signed by the New York Mets as a non-drafted free agent on February 11, 2013.

| CAREER STATISTICS | | CAREER STATISTIC

YEAR	TEAM	W-L	ERA	G	GS	CG	SHO	sv	IP	Н	R	ER	HR	НВ	ВВ	SO	WP	BK
2013	DSL Mets1 (R)	2-1	3.58	8	3	0	0	0	32.2	26	15	13	1	2	14	30	4	1
	DSL Mets2 (R)	0-1	10.29	6	1	0	0	0	14.0	17	17	16	0	1	12	13	5	0
2014	GCL Mets (R)	1-0	5.11	4	0	0	0	1	12.1	12	7	7	4	1	2	9	0	0
	DSL Mets1 (R)	3-2	2.33	10	10	0	0	0	54.0	50	25	14	2	4	9	36	4	0
2015	GCL Mets (R)	4-3	3.08	12	9	0	0	0	61.1	67	26	21	1	3	9	46	7	1
	Kingsport (R)	1-0	3.00	1	1	0	0	0	6.0	6	2	2	0	0	2	6	1	0
2016	Kingsport (R)	3-6	4.99	12	11	0	0	0	61.1	77	44	34	5	4	16	63	10	2
2017	Columbia (A)	4-0	1.26	29	0	0	0	11	43.0	23	7	6	0	2	16	47	4	0
	St. Lucie (A)	0-0	0.84	8	0	0	0	2	10.2	5	1	1	1	0	3	15	0	0
	Binghamton (AA)	2-0	4.50	4	0	0	0	1	6.0	6	3	3	1	0	1	5	1	0
Minor	League Totals	20-13	3.49	94	35	0	0	15	301.1	289	147	117	15	17	84	270	36	4



BIRTHDATE: February 2, 1983
BIRTHPLACE: Apple Valley, CA
RESIDES: Goodyear, AZ

MLB SERVICE TIME: 10 Years, 114 Days SIGNED BY: Robbie Cosaro (Florida)

HOW OBTAINED: Signed as a free agent on

February 18, 2018

CONTRACT STATUS: Signed through 2019

CARFFR HIGHLIGHTS

- Since the start of 2011, his 11 complete games are tied for 13th in the Majors...With seven shutouts in that span, he trails only Clayton Kershaw (14) and Adam Wainwright (eight) among all pitchers.
- From 2010-12, was one of eight lefthanded pitchers to log 192.0 innings or more each year...During that time, his 168 walks were third-fewest among MLB lefties behind only Mark Buehrle (134) and Cole Hamels (157).
- Named AL Pitcher of the Month in May, 2013, going 5-0 with a 2.30 ERA (11 earned runs/43.0 innings)...Recorded 7.0+ innings in seven of his eight starts between April 23 and May 30.
- Selected to his first All-Star team in 2017...Worked a scoreless fourth inning in Miami.
- Tied for the major league lead with a career-best 18 wins last season (also, Clayton Kershaw, Carlos Carrasco and Corey Kluber).

2017 SEASON

- Won seven consecutive starts from May 27-June 30, a new career-high...The streak was the tied for the third-longest streak in the majors behind Clayton Kershaw and Jacob deGrom's eight consecutive win streaks.
- Posted a sub-2.00 ERA in both April and June...Went 3-1 with a 1.40 ERA (four earned runs/25.2 innings) with two walks and 28 strikeouts in April...Was 6-0 with a 1.98 ERA (nine earned runs/41.0 innings) in six June starts.
- Was the first pitcher in the majors to reach 10 victories, earning his 10th win on June 18 at Angel Stadium...Led the AL with 12 victories at the All-Star Break.
- Through July 4, he led the American League in both wins (12) and ERA (2.22), while he ranked in the league's top 10 pitchers in opponent average (.237, eighth), WHIP (1.12, sixth) and walks per nine innings (2.13, fifth).
- Held opponents to a .179 average (12-for-67) with runners in scoring position over his first 16 starts...suffered from a .358 (24-for-67) average against with RISP over his remaining 16 outings.
- Collected six wins in eight day starts, tied for third-most in the AL...Posted a 3.28 ERA (17 earned runs/46.2 innings) in those games.

AWARDS



CAREER BESTS

WIN STREAK

7 games 5/27/17-6/30/17

LOSS STREAK

9 games 8/21/10-4/23/11

STRIKEOUTS, GAME

10 strikeouts

2x, last, 6/26/12, Seattle vs. Oakland

DOUBLE-DIGIT STRIKEOUT GAMES

2 games

last, 6/26/12, Seattle vs. Oakland

LONGEST OUTING, RELIEVER

6.1 innings

7/8/06, Florida at New York-NL (G2)

MOST WALKS, GAME

5 walks

7x, last, 4/27/15, Kansas City at Cleveland

SCORELESS STREAK

17.0 innings 8/8/14-8/18/14

LAST COMPLETE GAME

6/2/17, Kansas City vs. Cleveland

LAST COMPLETE-GAME SHUTOUT

6/2/17, Kansas City vs. Cleveland

FEWEST HITS. COMPLETE GAME

3 hits

3x, last, 8/13/14, Kansas City vs. Oakland

FEWEST WALKS, COMPLETE GAME

0 walks

3x, last, 8/13/14, Kansas City vs. Oakland

- Collected a season-high nine strikeouts on April 19 vs. San Francisco, his highest total since also fanning nine vs. Seattle on June 17, 2013...Was his second-career start with no walks and at least nine strikeouts, also doing it on September 26, 2011 vs. Oakland (10 K, 0 BB).
- Beat out a bunt single on June 13 at San Francisco...Was his first hit and at-bat in nearly five years (last, June 20, 2012 at Arizona).
- Induced a career-high 22 double plays, which ranked seventh in the American League.

- Made three starts with Kansas City following his return from Tommy John surgery, posting a 2.25 ERA (three earned runs/12.0 innings).
- Returned from Tommy John surgery on September 17 vs. the White Sox, allowing just one earned run on two hits in 3.0 innings...Was his first major league start since July 21, 2015.
- According to the database at The Hardball Times, his return from 'Tommy John' surgery (409 days) was the fastest by a major league starting pitcher since Gavin Floyd (363 days) in 2014.

2015 SEASON

- Made just one start after the All-Star break, suffering a torn ligament in his left elbow on July 21...Underwent 'Tommy John' surgery in July.
- Went 3-1 with a 2.31 ERA (six earned runs/23.1 innings) over his final five outings.
- Made nine starts, his fewest since 2007 season, when he made two starts for the Mets.

2014 SEASON

- Made 30 starts for the fourth time in the last five seasons, despite missing nearly a month of action following an appendectomy in July.
- Went 11-10 with a career-best 3.71 ERA with 41 walks and 128 strikeouts in 187.0 innings...His
 1.27 WHIP also ranked eighth among American League lefthanders.

POSTSEASON

 Made three postseason starts, going 1-0 with a 3.52 ERA (six earned runs/15.1 innings) with 11 strikeouts...Won the series-clinching Game 4 of the ALCS vs. the Orioles, allowing one run on two hits over 5.1 innings

2013 SFASON

- Tied for third in the American League with three complete games and two shutouts while pitching for the Los Angeles Angels.
- Named AL Pitcher of the Month in May, going 5-0 with a 2.30 ERA (11 earned runs/43.0 innings)...Recorded 7.0-plus innings in seven of his eight starts between April 23 and May 30.

2012 SFASON

- Ranked among AL leaders in games started (33, T-4th), quality starts (22, 4th), innings pitched (217.1, 6th), WHIP (1.18, 10th) and complete games (two, T-10th).
- 18 of his 33 starts followed a team loss...Went 10-4, 2.94 (40 earned runs/122.1 innings) in those games.
- Named the AL July Pitcher of the Month after going 5-0 with a 1.64 ERA (eight earned runs/44.0 innings).
- Had a five-game win streak July 7-31 (5-0, 1.75 ERA, 7 ER, 36.0 IP).
- Struck out 10 on June 10 vs. Oakland, matching a career-high.

2011 SEASON

- Tied for fourth in the AL with four complete games and tied for third in the league with three shutouts.
- Recorded career-high 10 strikeouts in final start of year Sept. 26 vs. Oakland.

2010 SEASON

• Went 7-5, with a 2.86 (33 earned runs/103.2 innings) in 16 home starts.

2009 SEASON

- Had three stints with the Mariners after missing the entire 2008 season recovering from left hip surgery in 2007.
- Was 1-0, 2.87 ERA (5 ER/15.2 innings) in nine relief appearances, tossing 2.0 or more innings in five games...Went 1-1, 2.60 ERA (10 ER/34.2 innings) in first six starts of the season.

2008 SEASON

 Missed the entire season after undergoing surgery on his left hip.

2007 SEASON

- Made two starts for the Mets going 0-1 with a 12.19 ERA (14 earned runs/10.1 innings).
- Had a bone spur removed from his left elbow on October 3...Dr. David Altchek performed the procedure at the Hospital for Special Surgery in Manhattan.

2006 SEASON

- Made his first career Opening Day roster with Florida.
- Made five starts and seven relief appearances, going 1-2 with a 7.33 ERA (35 earned runs/43.0 innings).

2005 SFASON

 Tossed 1.0 scoreless inning in his major league debut on July 14 at Philadelphia. Made 13 starts, including his first career complete game on August 21 vs. Los Angeles-NL.

RACKGROUND

- Jason Matthew Vargas graduated from Apple Valley HS (CA).
- Played collegiately at Louisiana State (2002), Cypress College (2003) and Long Beach State (2004)...Named Southern California Junior College Player of the Year in 2003...As a junior, he went 7-4 with a 4.14 ERA and hit .354 with 14 doubles and five homers as a designated hitter.
- Co-founder of Estrella Youth Sports in Goodyear, AZ, a non-profit youth program.

CAREER TRANSACTIONS

- Selected by Florida in the second-round of the 2004 First-Year Player Draft.
- Acquired by the Mets along with lefthanded pitcher Adam Bostick on November 20, 2006 in exchange for righthanded pitchers Henry Owens and Matt Lindstrom.
- On the On the 60-Day Disabled List, September 21 through the end of the 2007 season, with loose bodies in his left elbow.
- On the 60-Day Disabled List, March 23 through the end of the 2008 season, after undergoing surgery on his left hip.
- Acquired by Seattle with outfielder Endy Chavez, righthanded pitcher Aaron Heilman, infielder Mike Carp, outfielder Ezequiel Carrera, righthanded pitcher Maikel Cleto and outfielder Franklin Gutierrez on December 10, 2008 as part of a three-team, 12-player trade...The Mets received righthanded pitcher Sean Green, righthanded pitcher J.J. Putz and outfielder Jeremy Reed while the Cleveland Indians received infielder Luis Valbuena, righthanded pitcher Joe Smith.

- Acquired by Los Angeles-AL on December 19, 2012 in exchange for first baseman Kendrys Morales.
- On the 15-Day Disabled List, June 18-August 13, 2013, with a blood clot in his left arm.
- Signed to a four-year contract by the Kansas City Royals on November 22, 2013.
- On the 15-Day Disabled List, July 9-August 2, 2014, after undergoing an appendectomy.
- On the 15-Day Disabled List, May 8-26, 2015, with a left flexor strain.
- On the 15-Day Disabled List, June 9-July 21, 2015, with a left flexor strain.
- On the 15-Day Disabled List, July 22-September 1, 2015, with a left ulnar collateral ligament tear...Transferred to the 60-Day Disabled List on September 1...On the 60-Day Disabled List through the end of the 2015 season.
- On the 60-Day Disabled List, February 19-September 17, 2016, while recovering from Tommy John surgery.
- Signed by the New York Mets to a two-year contract with a team option for a third year on February 18, 2018.

CAREER STATISTICS

									_									
YEAR	TEAM	W-L	ERA	G	GS	CG	SHO	sv	IP	Н	R	ER	HR	нв	ВВ	so	WP	вк
2004	Greensboro(A)	2-1	2.37	3	3	0	0	0	19	9	5	5	1	0	2	17	0	0
	Jamestown (A)	3-1	1.96	8	8	0	0	0	41.1	35	17	9	2	3	13	41	3	0
2005	Greensboro(A)	4-1	8.0	5	5	0	0	0	33.2	16	4	3	1	2	10	33	1	0
	Jupiter (A)	2-3	3.42	9	9	0	0	0	55.1	47	24	21	6	0	14	60	0	0
	Carolina(A)	1-0	2.84	3	3	0	0	0	19	13	6	6	3	0	7	25	0	0
	MIAMI (NL)	5-5	4.03	17	13	1	0	0	73.2	71	34	33	4	4	31	59	0	0
2006	MIAMI (NL)	1-2	7.33	12	5	0	0	0	43	50	39	35	9	4	30	25	2	0
	Albuquerque(AAA)	3-6	7.43	13	13	0	0	0	69	98	60	57	11	5	28	51	0	1
2007	METS	0-1	12.19	2	2	0	0	0	10	17	14	14	4	0	2	4	1	1
	New Orleans (AAA)	9-7	4.97	24	24	0	0	0	125	141	77	69	14	3	44	108	1	1
2008	METS					Di	d Not F	Pitch -	Injured									
2009	Tacoma (AAA)	4-3	3.14	9	9	0	0	0	51.2	48	19	18	3	0	15	46	1	0
	SEATTLE (AL)	3-6	4.91	23	14	0	0	0	91.2	98	53	50	16	3	24	54	1	0
2010	SEATTLE (AL)	9-12	3.78	31	31	0	0	0	192.2	187	86	81	18	1	54	116	1	4
2011	SEATTLE (AL)	10-13	4.25	32	32	4	3	0	201	205	105	95	22	4	59	131	3	1
2012	SEATTLE (AL)	14-11	3.85	33	33	2	0	0	217.1	201	94	93	35	3	55	141	5	0
2013	Salt Lake (AAA)	0-0	7.71	1	1	0	0	0	4.2	4	4	4	3	0	3	2	1	0
	LOS ANGELES (AL)	9-8	4.02	24	24	3	2	0	150	162	68	67	17	5	46	109	0	1
2014	KANSAS CITY (AL)	11-10	3.71	30	30	1	1	0	187	197	82	77	19	6	41	128	1	1
2015	NW Arkansas (AA)	1-0	3.38	1	1	0	0	0	5.1	7	2	2	2	0	2	2	0	0
	KANSAS CITY (AL)	5-2	3.98	9	9	0	0	0	43	46	20	19	5	1	12	27	0	0
2016	AZL Royals (R)#	0-0	4.5	2	2	0	0	0	4	5	4	2	1	0	0	8	0	0
	NW Arkansas (AA)#	1-0	7.71	1	1	0	0	0	2.1	4	3	2	2	0	0	1	0	0
	Omaha (AAA)#	0-2	5.93	3	3	0	0	0	13.2	16	9	9	3	0	1	18	0	0
	KANSAS CITY (AL)	0-0	2.25	3	3	0	0	0	12	8	3	3	1	0	3	11	0	0
2017	KANSAS CITY (AL)	18-11	4.16	32	32	1	1	0	179.2	181	84	83	27	5	58	134	6	1
Minor	League Totals	29-24	4.20	82	82	0	0	0	444.0	443	234	207	52	13	139	412	7	2
Major	League Totals	85-81	4.17	248	228	12	7	0	1401.1	1423	682	650	177	36	415	939	20	9

rehabilitation assignment

CAREER PLAYOFF STATISTICS

YEAR	RND	TEAM/OPP	W-L	ERA	G	GS	CG	SHO	sv	IP	н	R	ER	HR	нв	ВВ	so	WP	вк
2014	ALDS	KC vs. LAA	0-0	3.00	1	1	0	0	0	6.0	3	2	2	2	0	1	2	0	0
	ALCS	KC vs. BAL	1-0	1.69	1	1	0	0	0	5.1	2	1	1	1	0	3	6	0	0
	WS	KC vs. SF	0-0	6.75	1	1	0	0	0	4.0	6	3	3	0	0	2	3	1	0
Posts	eason To	otals	1-0	3.52	3	3	0	0	0	15.1	11	6	6	3	0	6	11	1	0

ALL-STAR GAME

YEAR	CLUB	SITE	W-L	ERA	G	GS	CG	SHO	sv	IP	Н	R	ER	HR	HB	BB	so	WP	BK
2017	AL	Miami	0-0	0.00	1	0	0	0	0	1.0	1	0	0	0	0	0	0	0	0

MAJOR LEAGUE HITTING TOTALS

YEAR	TEAM	AVG	G	AB	R	н	2B	3B	HR	RBI	SH	SF	нв	BB	so	SB	CS	SLG	OBP	E
2017	Kansas City (AL)	.250	32	4	0	1	0	0	0	0	0	0	0	0	1	0	0	.250	.250	0
Career	Totals	.262	183	65	6	17	3	0	0	4	2	0	0	3	17	0	0	.308	.294	6

Last Home Run - None

Last Multi-Homer Game - None

Most Hits, Game — 2, 2x, last - 4/18/06, Florida at Cincinnati

Most RBI, Game — 2, 8/21/05, Florida vs. Los Angeles-NL

CAREER FIELDING

POS	G	PO	Α	Е	PCT.	TC	DP
Р	248	51	173	6	.974	230	15



± 6-4 | ≥ 196 | b L ± R | ₹ 27

BIRTHDATE: May 30, 1990 BIRTHPLACE: Smyrna, GA

RESIDES: Dallas, GA

MLB SERVICE TIME: 4 Years, 98 Days

SIGNED BY: Sean O'Connor (San Francisco)
HOW OBTAINED: Acquired from the

San Francisco Giants along with cash considerations for OF Carlos Beltran on July 8, 2011

CONTRACT STATUS: Eligible Free Agent

after 2019.

2017 SEASON

- Returned to game action after missing the 2015 and 2016 seasons recovering from Tommy John surgery...
 Made his second career Opening Day roster...Allowed one earned run or fewer in six of his 17 starts...The six such starts were second-most on the team behind Jacob deGrom's 12 starts where he allowed one earned run or fewer.
- Was placed on the 10-Day Disabled List on June 21, retroactive to June 20, with biceps tendinitis...Activated from the DL on July 1...Placed on the 10-Day DL on July 24, retroactive to July 23, with a stress reaction in his right arm...Transferred to the 60-Day Disabled List on September 23...Made his final start of the season on July 22 vs. Oakland.
- Following his first outing of the season, Wheeler went 3-2 with a 2.91 ERA (19 earned runs/58.2 innings) in his next 10 starts from April 12-June 7...His 2.91 ERA in that time was fifth-best in the National League (min 50.0 innings pitched)...The Mets were 5-5 in those 10 starts.
- Earned the win on April 12 at Philadelphia, his first win in the majors since September 19, 2014 at Atlanta.
- In his 55th career start on May 9 against San Francisco, Wheeler struck out the 300th batter of his career and became the seventh pitcher in club history to record 300 or more strikeouts in 55 or fewer starts...Joined Dwight Gooden, Noah Syndergaard, Matt Harvey, Jacob deGrom, Sid Fernandez and Nolan Ryan.
- Was used as a pinch-hitter April 21 vs. Washington and doubled down the right-field line...lt was the first hit recorded by a Mets pitcher as a pinch-hitter since Jonathon Niese tripled on May 16, 2011 vs. Florida...lt was also the third extra-base hit by a Mets pitcher serving as a pinch-hitter...ln addition to Wheeler and Niese, Dwight Gooden recorded an extra-base hit (a triple) on October 3, 1993 at Florida...That hit marked Wheeler's third double of his career.

2016 SEASON

- Did not pitch at the major league level while recovering from Tommy John Surgery.
- · Underwent a internal suture removal procedure on April 12.

2015 SFASON

 Missed the season while recovering from Tommy John surgery...Surgery was performed at the Hospital for Special Surgery on March 24.

WHEELER ON SOCIAL MEDIA



CAREER BESTS

WIN STREAK 6 games 7/6/14-8/20/14

5 games 6/1/17-7/17/17

STRIKEOUTS, GAME 12 strikeouts8/15/13 at San Diego

DOUBLE-DIGIT STRIKEOUT GAMES

3 games

last, 10 strikeouts, 8/15/14 vs. Chicago-NL

LONGEST OUTING, STARTER 9.0 innings

9.0 innings 6/19/14 at Miami

MOST WALKS, GAME 6 walks

2x, last, 5/13/14 at New York-AL

SCORELESS STREAK 10.0 innings 6/14/14-6/19/14

LAST COMPLETE GAME 6/19/14 at Miami (Won. 1-0)

LAST COMPLETE-GAME SHUTOUT

6/19/14 at Miami (Won, 1-0)

FEWEST HITS, COMPLETE GAME 3 hits

6/19/14 at Miami (Won, 1-0)

FEWEST WALKS, COMPLETE GAME

1 walk

6/19/14 at Miami (Won, 1-0)

- Set a career-high in innings pitched (185.1), wins (11), starts (32), and strikeouts (187), leading the Mets in the latter two categories.
- Threw a three-hit shutout in the Mets' 1-0 victory over the Marlins on June 19 at Marlins Park...
 It marked the first complete game of Wheeler's career.
- At 24 years and 20 days old, became the youngest Mets pitcher to throw a 1-0 shutout since Dwight Gooden threw two of them in 1985 at age 20 years and 240 days old.

2013 SEASON

- Made his major league debut on June 18 at Atlanta after beginning the year at Las Vegas (AAA) of the Pacific Coast League.
- Became the third pitcher in team history to earn a victory while throwing 6.0 or more shutout innings in his major league debut (June 18 at Atlanta).
- On July 30 at Miami took a no-hit bid into the seventh inning before Ed Lucas singled with one out in the bottom of the seventh...His no-hit bid was the third-longest by a rookie in franchise history.

2012 SEASON

- Spent the majority of the year with Binghamton (AA) of the Eastern League...Promoted to Buffalo (AAA) of the International League on August 1.
- Was the Sterling Award recipient at Binghamton.
- Named to the Eastern League All-Star Game on July 11, but did not pitch.
- Selected to play in the Futures All-Star Game July 8 in Kansas City...Pitched 0.2 hitless innings for the United States team in their 17-5 victory.

2011 SEASON

 Named to the California (A) League mid-season All-Star Game.

2010 SFASON

 Was selected to pitch in Major League Baseball's Futures Game and earned a hold with a scoreless inning.

BACKGROUND

- Zachary H. (Zack) Wheeler graduated from East Paulding (GA) High School.
- Was named the Gatorade Player of the Year for the 2008-2009 season...Posted a 9-0 record with an 0.54 ERA.
- Named the Gatorade Georgia High School Player of the Year in 2008 and 2009.
- Had his East Paulding #45 jersey retired on January 17, 2014.
- Brother, Jacob, is an artist who has shows in New York City.

CARFFR TRANSACTIONS

- Selected by the San Francisco Giants in the firstround (sixth overall) of the 2009 First-Year Player Draft.
- Acquired by the New York Mets, along with cash considerations, in exchange for outfielder Carlos Beltran on July 8, 2011.
- On the 60-Day Disabled List, April 21, 2015 through the end of the season, recovering from Tommy John surgery.
- On the 15-Day Disabled List, April 3-April 26, 2016, recovering from Tommy John surgery...On the 60-Day Disabled List, April 26, 2016 through the end of the season.
- On the 10-Day Disabled List, June 21-July 1, 2017, with biceps tendinitis.
- On the 60-Day Disabled List, July 24-end of the 2017 season, with a stress reaction in his right arm.



CAREER STATISTICS -

YEAR	TEAM	W-L	ERA	G	GS	CG	sно	sv	IP	н	R	ER	HR	НВ	вв	so	WP	вк
2010	Augusta (A)	3-3	3.99	21	13	0	0	0	58.2	47	27	26	0	7	38	70	13	2
2011	San José (A)	7-5	3.99	16	16	0	0	0	88.0	74	44	39	7	4	47	98	6	0
	St. Lucie (A)	2-2	2.00	6	6	0	0	0	27.0	26	6	6	0	2	5	31	3	0
2012	Binghamton (AA)	10-6	3.26	19	19	1	1	0	116.0	92	46	42	2	11	43	117	6	1
	Buffalo (AAA)	2-2	3.27	6	6	1	1	0	33.0	23	13	12	2	1	16	31	2	0
2013	Las Vegas (AAA)	4-2	3.93	13	13	0	0	0	68.2	61	35	30	9	2	27	73	1	0
	METS	7-5	3.42	17	17	0	0	0	100.0	90	42	38	10	4	46	84	6	0
2014	METS	11-11	3.54	32	32	1	1	0	185.1	167	84	73	14	11	79	187	9	0
2015						Inj	ured -	Did N	ot Play									
2016	St. Lucie (A)#	0-0	0.00	1	1	0	0	0	1.0	0	1	0	0	0	1	0	0	0
2017	METS	3-7	5.21	17	17	0	0	0	86.1	97	53	50	15	3	40	81	1	0
Minor	or League Totals 28-20 3.56			82	74	2	2	0	392.1	323	172	155	20	27	177	420	31	3
Major	League Totals	21-23	3.90	66	66	1	0	0	371.2	354	179	161	39	18	165	352	16	0

rehabilitation assignment

MAJOR LEAGUE HITTING TOTALS

YEAR	TEAM	AVG	G	AB	R	Н	2B	3B	HR	RBI	SH	SF	HBP	вв	so	SB	CS	SLG	OBP	Е
2017	METS	.074	18	27	1	2	1	0	0	0	1	0	0	1	12	0	0	.111	.107	1
Career	Totals	.093	70	107	3	10	3	0	0	5	16	0	0	3	49	0	0	.121	.118	3

Last Home Run — None

Most Hits, Game — 1, 10x, last, April 29, 2017 at Washington Most RBI, Game — 1, five times, last, August 5, 2014 at Washington

CAREER FIELDING

POS	G	PO	Α	Е	PCT.	TC	DP
D	66	19	37	3	9/19	50	

P 66	19 37	3	.949	59	4	MOOT CAMEO DI AV	ED DV DOOLTION
						MOST GAMES PLAY	EN RA LAZILIAN
	OUT	FIELD				SECOND BA	\SE
C. Jones				1 ¹	103	Backman	680
Strawberry				1C	85	Millan	674
Wilson						Flynn	533
Beltran					814	Alfonzo	
McReynolds				-	774	Murphy	507
Mazzilli							
Agee						FIRST BAS	SE
Swoboda						Kranepool	1304
G. Foster					617	Hernandez	
Granderson.				5	63	Duda	472
						Olerud	463
	THIR	D BASE				Delgado	458
WRIGHT	•••••			15	71		
Johnson				8	35	CATCHE	₹
Garrett				70	09	Grote	1176
Brooks				5	16	Piazza	827
Alfonzo				5	15	Hundley	745
						Stearns	698
	SHOP	RTSTOF	•			Carter	566
Harrelson				12	81		
Reyes				10	79	PITCHER	2
Ordoñez				9	07	Franco	695
Elster				5	24	Feliciano	484
Santana				4	78	Seaver	401
						Koosman	376



± 6-0 | ≥ 206 | b R ± R | ♥ 39

BIRTHDATE: December 20, 1982
BIRTHPLACE: Norfolk, VA

RESIDES: Norfolk, VA

MLB SERVICE TIME: 13 Years, 75 Days

SIGNED BY: Randy Mulligan

HOW OBTAINED: Mets first-round

Supplemental pick (38th overall) of the 2001 First-year Player Draft

CONTRACT STATUS: Signed through 2020

CAREER HIGHLIGHTS

- Named the Mets fourth team captain in club history on March 21, 2013.
- Is a seven-time National League All-Star (2006-2010, 2012-2013).
- Won the June, 2010 National League Player of the Month Award...Also was honored as the June, 2006 NL Player of the Month Award.
- Is a three-time National League Player of the Week [August 28, 2005, co-player (with José Reyes) June 25, 2006 and August 29-September 4, 2011].
- · Rawlings Gold Glove Award winner (2007 & 2008).
- Is a two-time Louisville Silver Slugger Award Winner (2007 & 2008).
- Named to Baseball America's All-Rookie team in 2004.
- Won the #FaceofMLB in February 2014, beating the A's Eric Sogard in the finals.
- Became the third player in team history to hit 30 home runs and steal 30 bases in the same season in 2007.
- Set the club single-season record with 330 total bases in 2007 and the career mark in 2011 (2,112).
- Tied Mike Piazza's franchise mark with 124 RBI during the 2008 season.
- Is the club's all-time leader in hits, runs, walks, RBI, doubles, game-winning RBI, go-ahead home runs and walk-off RBI.
- Hit a home run in his first World Series at-bat at Citi Field (October 30, 2015).
- Made his 12th Opening Day start on April 3, 2016 at Kansas City, the most Opening Day starts of any player in team history.
- Is the longest tenured active player with one team in the major leagues.

2017 SEASON

- Spent the entire season on the Disabled List recovering from cervical disc herniation surgery...Began a minor league rehabilitation assignment with St. Lucie (A) of the Florida State League on August 23...Terminated his rehabilitation assignment on August 28.
- Underwent surgery to repair his right rotator cuff on September 5 in New York...Also underwent a laminotomy procedure on his lower back in Los Angeles on October 5.
- Played in three rehab games with St. Lucie (two at third base and one as a DH) from August 22-26...Went 1-10.

AWARDS

ALL-STAR: 2006-2010 (NL), 2012-2013 (NL)

SILVER SLUGGER: 2007-2008

GOLD GLOVE: 2007-2008

FACE OF MLB: 2014

CAREER BESTS

HITS. GAME

4 hits

20x, last, 9/5/14 at Cincinnati

HOME RUNS, GAME

2 home runs

21x, last, 4/18/16 at Philadelphia

MULTI-HR GAMES

21 games

21, two-home run games

LEADOFF HR None

INSIDE-THE-PARK HR

WALK-OFF HOME RUNS

1 home run

8/7/08 vs. San Diego (Heath Bell)

PINCH-HIT HOME RUNS

None

RBI, GAME

6 RBI

3 times, last, 9/12/09 vs. Philadelphia

STOLEN BASES, GAME

4 stolen bases

5/14/09 at San Francisco

HITTING STREAK

26 games

9/17/06-4/19/079/6/17-9/10/17

GRAND SLAMS

4 grand slams

last, 8/30/06 at Colorado (Josh Fogg)

2016 SFASON

- Appeared in 37 games before having a seasonending cervical discectomy and fusion surgery on his neck on June 16...Originally placed on the 15-Day Disabled List on June 3...Transferred to the 60-Day Disabled List on July 5.
- Has 86 career go-ahead homers, most in team history...Passed Darryl Strawberry, who had 85.
- Registered the 21st multi-homer game of his career on April 18 at Philadelphia...The 21 multihomer games are second-most in team history... Trails Strawberry's 22.
- Walked in 11 consecutive games from April 27-May 12, setting a career-high...The streak tied for the second-longest in Mets history with Keith Hernandez' 11-game streak (July 7-21, 1984)... Trailed Darryl Strawberry's 12-game streak (May 16-30, 1987).

2015 SEASON

- Missed 115 games after being diagnosed with spinal stenosis...Was originally placed on the 15-Day Disabled List with a mild strain of the right hamstring.
- Homered in his first at-bat on August 24 at Philadelphia after being activated off the Disabled List.
- Played in his 1,500th game at third base April 9 at Washington...According to Elias, he became only the 14th player in major league history to play that many games at third base for one team.
- With his start at third base on August 30, Wright played his 1,510th major-league game at third base, all for the Mets, surpassing the total of games that Graig Nettles played at third base for the Yankees (1,509)...Wright has played more games at third base than any other player of major league baseball in New York dating to 1876...Information courtesy of Elias.

POSTSFASON

- Hit a home run in his first World Series at-bat at Citi Field on October 30 (Game 3)...Was his second career postseason home run...Was part of a four-RBI day.
- Drove in seven runs and walked 10 times in 14 postseason games.

2014 SEASON

- His season ended on September 9 due to persistent inflammation in the rotator cuff in his left shoulder...Also missed time with a muscle spasm in his neck and posterior soreness of the left shoulder.
- Had 30 doubles, his eighth season with 25 doubles or more to extended his franchise mark.
- Hit his second career home run in a 1-0 game when he went deep against Andrew Heaney on

June 19 at Miami, becoming the only player in franchise history with two such home runs.

2013 SFASON

- Named to his seventh All-Star Game, fifth as a starter, and joined Ron Hunt and Matt Harvey as the only Mets to start an All-Star Game in their home ballpark.
- Passed Mike Piazza for second place on the club's career home run list.
- Appeared in his third World Baseball Classic...Hit .438 (7-16) with one home run and 10 RBI in four games for Team USA...Hit a grand slam against Team Italy on March 9 in a 6-2 win...Named to the All-WBC team.
- Placed on the 15-Day Disabled List on August 3 with a right hamstring strain...Returned on September 20.
- Misplayed a ball on April 28 vs. Philadelphia, his first error in 77 games...The 77-game errorless stretch was a club record for a third baseman.
- Became the seventh player to have at least 200 home runs and a .300 batting average or higher through the game in which they collected their 1,500th hit for a New York team...Babe Ruth, Lou Gehrig, Mel Ott, Joe DiMaggio, Duke Snider and Mickey Mantle were the others.
- Had four extra-base hits (two doubles, triple, home run) on June 23 at Philadelphia to tie the franchise record.
- Hit his 220th home run, August 2 vs. KC (off Wade Davis) to tie Mike Piazza for second place on the club's career list.

2012 SFASON

- Became the Mets franchise leader in hits, runs, walks and RBI...Named to his sixth All-Star Game
- Singled on September 26 vs. Pittsburgh against Jeff Locke to break Ed Kranepool's franchise hit mark of 1,418...Singled again that night...Finished the year with 1,426 hits.

2011 SFASON

 Placed on the 15-Day Disabled List on May 18, retroactive to May 16, with a lower back stress

METS 30-30 CLUB

Three players in the club history have hit 30 home runs and swiped 30 bases in the same season:

Player	Year	HR	SB
Howard Johnson	1987	36	32
Darryl Strawberry	1987	39	36
Howard Johnson	1989	36	41
Howard Johnson	1991	38	30
DAVID WRIGHT	2007	30	34

100 OR MORE RBI, SINGLE SEASON

Player	Year	RBI
Mike Piazza	1999	124
DAVID WRIGHT	2008	124
Robin Ventura	1999	120
Bernard Gilkey	1996	117
Howard Johnson	1991	117
Carlos Beltran	2006	116
DAVID WRIGHT	2006	116
Carlos Delgado	2008	115
Carlos Delgado	2006	114
Mike Piazza	2000	113
Carlos Beltran	2007	112
Carlos Beltran	2008	112
Todd Hundley	1996	112
Edgardo Alfonzo	1999	108
Darryl Strawberry	1990	108
DAVID WRIGHT	2007	107
Gary Carter	1986	105
Rusty Staub	1975	105
Darryl Strawberry	1987	104
DAVID WRIGHT	2010	103
John Olerud	1997	102
DAVID WRIGHT	2005	102
Howard Johnson	1989	101
Darryl Strawberry	1988	101
Gary Carter	1985	100
Eddie Murray	1993	100

fracture...Reinstated on July 22 at Florida.

- Singled in the fifth inning on August 11 vs. San Diego to pass Ed Kranepool for the most total bases in franchise history with 2,048...Finished the year with 2,112 total bases...Kranepool needed 1,853 games to set the mark...Wright accomplished the feat in 1,062 games.
- Played the final two innings at shortstop on August 7 vs. Atlanta, his first professional appearance at the position.

2010 SFASON

- Collected his 1,000th career hit on April 27 vs. Los Angeles-NL...Became the eighth player to collect 1,000 hits with the Mets...Did it in only 868 career games.
- Had 143 home runs at the time of his 1,000th hit (868 games)...Only three players have recorded their first 1,000 hits for a New York team in fewer games while having as many home runs as Wright: Babe Ruth (795 games, 255 home runs), Lou Gehrig (826 games, 165 home runs) and Joe DiMaggio (711 games, 173 home runs).
- Voted the National League Player of the Month for June...It was his second career monthly award (June, 2006)...He became the first player in team history to hit at least .400 with 25 or more RBI in a calendar month...Tied his career-

- best for RBI in any calendar month with 29...He also had 29 RBI in June. 2006.
- Went 2-2 with a stolen base on July 13 at the 81st All-Star Game in Anaheim...Has hit in five straight All-Star Games, the longest streak since Wade Boggs accomplished the same feat from 1988-1992.
- His string of five consecutive All-Star Games is tied for the third-longest streak in team history with Mike Piazza (1998-2002).

2009 SFASON

- Hit over .300 for the fifth consecutive year to become the first Mets player in franchise history to do so (minimum 300 at-bats).
- Finished the decade (2000-2009) as the Mets leader in games played (846), hits (983), and batting average (.309)... Ranked second in home runs with 140.
- Collected the first Mets hit and home run at Citi Field on April 13 vs. San Diego...Recorded a double in the first inning and a three-run home run in the fifth inning, both off Walter Silva.
- Tied the Mets franchise record with four stolen bases on May 14 at San Francisco.
- Reached base at least three times in seven consecutive games from May 14-May 22, the longest single-season streak in Mets history.
- Made his fourth consecutive All-Star appearance on July 14 at St. Louis...Went 1-2 with a run scored as the starting third baseman for the National League.
- Was hit in the head by a pitch from Matt Cain in the fourth inning on August 15 vs. San Francisco and was diagnosed with a concussion...Was placed on the 15-Day Disabled List on August 16 with a concussion.
- Activated from the 15-Day Disabled List prior to the game on September 1 at Colorado.
- Had six RBI and three runs scored in the Mets' 10-9 victory over the Phillies on September 12 at Philadelphia...Was the second time in his career that he has recorded at least six RBI and three runs scored in the same game.
- Played for Team USA in the 2009 World Baseball Classic...Hit .281 (9-32) with three runs scored, one double, and five RBI...Connected on a decisive two-RBI single in the bottom of the ninth inning to score Brian Roberts and Jimmy Rollins to give Team USA a 6-5 victory over Puerto Rico on March 17 in Miami, FL.

2008 SFASON

- Set career highs in home runs, RBI, and runs scored...Tied his career—best in doubles.
- Earned his second Rawlings Gold Glove Award...
 Also received the Louisville Silver Slugger
 Award for the second consecutive year.

 Made his third All-Star appearance on July 15 at Yankee Stadium...Went 1-3 while serving as the designated hitter.

2007 SFASON

- Finished fourth in the National League's MVP voting with 182 points.
- · Won his first Rawlings Gold Glove Award.
- Became the 10th player in MLB history to win a Gold Glove and have a 30-30 season.
- Was the recipient of the Louisville Silver Slugger Award, his first career Silver Slugger.
- His 330 total bases set the franchise record, surpassing Lance Johnson's mark of 327 total bases in 1996.
- Tied his career-best with 42 doubles and finished two behind the club mark.
- Became the first player in franchise history to record three consecutive seasons with 100 or more RBI...Was also the second player in team history to have three 100-RBI seasons.
- Was elected the starting third baseman for the National League in the All-Star Game on July 10 at San Francisco...Was 1-3 in the NL's 5-4 loss.
- Hit a home run in four consecutive games, from June 7-June 10, setting a new career-high.
- Established a new career-high with a 26-game hitting streak, from September 17, 2006-April 19, 2007.
- Had at least one hit in each of the Mets first 14 games, setting a new club record for the longest hitting streak to start a season.

2006 SFASON

- Finished ninth in the National League with a .311 batting average.
- Was voted the starting third baseman for the All-Star Game, his first All-Star selection, in Pittsburgh on July 11...Was 1-3 with a solo home run in the NL's, 3-2, loss...Became the second Met in club history to hit a home run during an All-Star Game, the other was Lee Mazzilli in 1979.

- Drove in 74 runs prior to the All-Star Game, the most by a Met in franchise history.
- Named the NL's Co-Player of the Week along with José Reyes for the week ending June 18.
- Became the first player in Mets history to drive in a run in each of the team's first six games of the year (10 total), April 3-April 11.

POSTSFASON

Hit his first postseason home run (off Anthony Reyes) in the third inning of Game 4 of the NLCS at St. Louis to give New York a 2-1 lead...Had a team-high four RBI in the Division Series vs. Los Angeles...Tied the club record for extrabase hits in a Division Series game with his two doubles in Game 1...Drove in three runs in his first postseason game (Game 1 of the NLDS vs. the Dodgers).

2005 SFASON

- Collected 42 doubles to rank second on the club's single-season list.
- Tied the club record for games played at third (160)...Robin Ventura also played in 160 contests in 1999.

2004 SEASON

- Among NL rookies, he finished tied for first in batting average with Aaron Miles of Colorado.
- Was 3-5 with a career-high six RBI on August 5 at Milwaukee
- Hit his first major league home run and knocked in his first run with a solo shot in the second inning off John Patterson on July 26 at Montreal.
- Picked up his first major league hit, a double, on July 22 vs. Montreal (off Zach Day).
- Named the Sterling Minor League Player of the Year.
- Played for Team USA in Major League Baseball's Futures Game at Houston's Minute Maid Park on July 11...Went 1-3 with a single.

MFTS HITTING STRFAKS # Player **Player Dates Dates** 30 Moises Alou 8/23 - 9/26/07 **JOSÉ REYES** 7/17 - 8/7/05 26 **DAVID WRIGHT** 9/17/06 - 4/19/07 19 Tommie Agee 6/22 - 7/8/70 24 Mike Piazza 5/25 - 6/22/99 Lee Mazzilli 8/28 - 9/18/79 5/1 - 6/1/84 **Hubie Brooks** Felix Millan 7/5 - 7/26/75 23 8/25 - 9/25/70 7/11 - 8/5/75 Cleon Jones 18 Ed Kranepool 6/18 - 7/10/80 Mike Vail* 8/22 - 9/15/75 Lee Mazzilli John Olerud 7/19 - 8/9/98 7/13 - 8/1/73 Felix Millan 21 Mike Piazza 6/7 - 7/3/00 **JOSÉ REYES** 5/15 - 6/2/08 20 Tommie Agee 4/16 - 5/9/70 Darryl Strawberry 6/8 - 6/29/90 Edgardo Alfonzo 6/10 - 7/10/97 Frank Thomas 5/12 - 5/30/62 Cliff Floyd 4/8 - 5/4/05 **Butch Huskey** 8/22 - 9/13/97

 Won the Sterling Award, emblematic of the top player on his club.

RACKGROUND

- David Allen Wright graduated from Hickory (VA)
 High School, earning All-State honors in 1999,
 2000 and 2001... Batted .538, with six home
 runs and 19 RBI his senior year...Over his fouryear career at Hickory, he hit .438 with 13 home
 runs and 90 RBI.
- Named the Gatorade Virginia High School Player of the Year and the Virginia All-State Player of the Year in 2001.
- Won MLB.com's Most Outstanding Play of the Year Award in 2005 in an online vote by fans for his bare-handed, over-the-shoulder, diving catch of a pop-up at San Diego.
- Won MLB.com's 2004 Rookie of the Year Award by receiving the most online votes by fans.
- Named the New Jersey Sports Writers National League Rookie of the Year in 2004.
- Established the David Wright Foundation in 2005 to aid children in need in the New York City and Norfolk, VA areas.
- Was involved in Citi Field's groundbreaking ceremony on November 13, 2006
- Participated in Major League Baseball's All-Star Tour of Japan in November, 2006.
- Was honored by the New York Chapter of the BBWAA, along with José Reyes, as the "Toast of the Town," at the organization's annual dinner in Manhattan on January 28, 2007.
- Was invited to dinner at the White House with President George W. Bush, along with other MLB players, including Trevor Hoffman, on February 5, 2007.
- Named the Police Athletic League Athlete of the Year on December 10, 2007.
- Was the guest speaker at the second annual St. John's Baseball Bullpen Winter Banquet on January 24, 2008.
- Received the Baseball Assistance Team (BAT)
 Bart Giamatti Award for his service work for the
 BAT organization on January 29, 2008.
- Honored with a Thurman Munson Award on February 5, 2008.

- Received the Joan Payson Award on January 25, 2008 from the New York Chapter of the BBWAA.
- Was the recipient of the New Jersey Sports Writers "Sports Humanitarian Award" on January 25, 2008.
- Donated \$250,000 to the Sandy Relief efforts in 2012.
- Has raised over \$1.4 million over the last eight years at his annual charity event in Norfolk,
 VA for the Children's Hospital of the King's Daughters...This year's event was held on January 19.

CAREER TRANSACTIONS

- Selected by the New York Mets in the first-round (38th pick overall) in the 2001 First-Year Player Draft.
- On the 15-Day Disabled List, August 17-September 1, 2009, with a concussion.
- On the 15-Day Disabled List, May 18, retroactive to May 16-July 22, 2011, with a lower back stress fracture.
- On the 15-Day Disabled List, August 3-September 20, 2013 with a strained right hamstring.
- On the 15-Day Disabled List, April 15-August 24, 2015, with a mild strain of the right hamstring...
 Later diagnosed with spinal stenosis.
- On the 15-Day Disabled List, June 3-July 5, 2016 after undergoing cervical disectomy and fusion surgery...Transferred to the 60-Day Disabled List on July 5.
- On the 60-Day Disabled List from March 30end of the 2017 season while recovering from cervical disc herniation surgery.



CAREER STATISTICS

YEAR	TEAM	AVG	G	AB	R	н	2B	3B	HR	RBI	SH	SF	нв	вв	so	SB	cs	SLG	ОВР	Е
2001	Kingsport (R)	.300	36	120	27	36	7	0	4	17	0	0	2	16	30	9	1	.458	.391	5
2002	Capital City (A)	.266	135	496	85	132	30	2	11	93	1	4	5	76	114	21	5	.401	.367	19
2003	St. Lucie (A)	.270	133	466	69	126	*39	2	15	75	1	6	4	*72	98	19	5	.459	.369	16
2004	Binghamton (AA)	.363	60	223	44	81	27	0	10	40	0	3	7	39	41	20	6	.619	.467	8
	Norfolk (AAA)	.298	31	114	18	34	8	0	8	17	0	2	2	16	19	2	4	.579	.388	7
	METS	.293	69	263	41	77	17	1	14	40	0	3	3	14	40	6	0	.525	.332	11
2005	METS	.306	160	575	99	176	42	1	27	102	0	3	7	72	113	17	7	.523	.388	24
2006	METS	.311	154	582	96	181	40	5	26	116	0	8	5	66	113	20	5	.531	.381	19
2007	METS	.325	160	604	113	196	42	1	30	107	0	7	6	94	115	34	5	.546	.416	21
2008	METS	.302	160	626	115	189	42	2	33	124	0	*11	4	94	118	15	5	.534	.390	16
2009	METS	.307	144	535	88	164	39	3	10	72	0	6	3	74	140	27	9	.447	.390	18
2010	METS	.283	157	587	87	166	36	3	29	103	0	12	2	69	161	19	11	.503	.354	20
2011	METS	.254	102	389	60	99	23	1	14	61	0	3	3	52	97	13	2	.427	.345	19
	St. Lucie (A)#	.476	6	21	9	10	3	0	0	2	0	0	0	6	3	1	0	.619	.593	0
2012	METS	.306	156	581	91	178	41	2	21	93	0	5	3	81	112	15	10	.492	.391	10
2013	METS	.307	112	430	63	132	23	6	18	58	0	2	5	55	79	17	3	.514	.390	9
2014	METS	.269	134	535	54	144	30	1	8	63	0	5	4	42	113	8	5	.374	.324	15
2015	METS	.289	38	152	24	44	7	0	5	17	0	0	0	22	36	2	1	.434	.379	4
	St. Lucie (A)#	.321	8	28	5	9	0	0	0	1	0	0	0	5	6	0	0	.321	.424	3
2016	METS	.226	37	137	18	31	8	0	7	14	0	0	0	26	55	3	2	.438	.350	4
2017	St. Lucie (A)#	.100	3	10	0	1	0	0	0	0	0	0	0	0	5	0	0	.100	.100	1
Minor	League Totals	.290	412	1478	257	429	114	4	48	245	2	15	20	230	316	72	21	.470	.390	59
Major	League Totals	.296	1583	5996	949	1777	390	26	242	970	0	65	45	761	1292	196	65	.491	.376	190

^{*} led league

CAREER PLAYOFF STATISTICS

YEAR	RND	TEAM/OPP	AVG	G	AB	R	Н	2B	3B	HR	RBI	SH	SF	HBP	вв	so	SB	cs	SLG	OBP	Е
2006	NLDS	NYM vs LA	.333	3	12	1	4	2	0	0	4	0	0	0	1	4	0	0	.500	.385	1
	NLCS	NYM vs STL	.160	7	25	2	4	1	0	1	2	0	0	0	4	4	0	0	.320	.276	0
2015	NLDS	NYM vs LA	.063	5	16	1	1	0	0	0	2	0	0	0	5	7	0	0	.063	.286	0
	NLCS	NYM vs CHC	.286	4	14	5	4	2	0	0	1	0	0	0	4	5	1	0	.429	.444	0
	ws	NYM vs KC	.208	5	24	1	5	0	0	1	4	0	0	0	1	8	0	1	.333	.240	2
	eason To	otals	.198	24	91	10	18	5	0	2	13	0	0	0	15	28	1	1	.319	.311	3
LDS To			.179	8	28	2	5	2	0	0	6	0	0	0	6	11	0	0	.250	.324	1
LCS To			.205	11	39	7	8	3	0	1	3	0	0	0	8	9	1	0	.359	.340	0
WS To	tals		.208	5	24	1	5	0	0	1	4	0	0	0	1	8	0	1	.333	.240	2

ALL-STAR GAMES

YEAR LEAGUE/SITE	AVG	G	AB	R	Н	2B	3B	HR	RBI	SH	SF	нв	вв	so	SB	CS	SLG	OBP	Е
2006 NL/Pittsburgh	.333	1	3	1	1	0	0	1	1	0	0	0	0	0	0	0	1.333	.333	0
2007 NL/San Francisco	.333	1	3	0	1	0	0	0	0	0	0	0	0	0	0	0	.333	.333	0
2008 NL/New York (AL)	.333	1	3	0	1	0	0	0	0	0	0	0	1	2	0	0	.333	.500	0
2009 NL/St. Louis	.500	1	2	1	1	0	0	0	0	0	0	0	0	1	0	0	.500	.500	0
2010 NL/Anaheim	1.000	1	2	0	2	0	0	0	0	0	0	0	0	0	1	0	1.000	1.000	0
2012 NL/Kansas City	.000	1	2	0	0	0	0	0	0	0	0	0	0	1	0	0	.000	.000	0
2013 NL/New York (NL)	.333	1	3	0	1	0	0	0	0	0	0	0	0	0	0	0	.333	.333	0
All-Star Game Totals	.389	7	18	2	7	0	0	1	1	0	0	0	1	4	1	0	.556	.421	0

WORLD BASEBALL CLASSIC

YEAR	CLUB	AVG	G	AB	R	н	2B	3B	HR	RBI	SH	SF	нв	BB	so	SB	CS	SLG	OBP	Е
2009	USA	.281	8	32	3	9	1	0	0	5	0	1	0	3	8	1	0	.313	.333	2
2013	USA	.438	4	16	4	7	2	0	1	10	-	0	-	3	0	-	0		.526	-
WBC 1		.333	12	48	7	16	3	0	1	15	0	1	0	6	8	1	0	.458	.400	

CAREER FIELDING

POS	G	PO	Α	E	PCT.	TC	DP
3B	1571	1087	2945	190	.955	4222	237
CC	2	4	2	0	1 000	2	0

[#] rehabilitation assignment



SCOUTING STAFF

AMATFIIR SCOUTING

AMATEUR SCOUTING	
Thomas Tanous	Vice President, International and Amateur Scouting
	Director, Amateur Scouting
	Coordinator, Amateur Scouting
REGIONAL SUPERVISORS	
	National Crosschecker (San Jose, CA)
Steve Barningham	Global Crosschecker (Land O'Lakes, FL)
	Pitching Supervisor, National (Clemmons, NC)
	Southeast Supervisor/National Crosschecker (Orange Park, FL)
	Regional Supervisor, Northeast (Irmo, SC)Regional Supervisor, Midwest (Cantonment, FL)
	Regional Supervisor, West (Lakewood, CA)
AREA SUPERVISORS	
	Miami, FL (South Florida)
	St. Charles, MO (KS, OK, NE, MO, ND, SD, IA) Brandon, MS (LA, MS, AR)
	Raleigh, NC (NC, SC)
Jarrett England	
Tyler Holmes	Ann Arbor, MI (IL, IA, IN, MN, WI, MI, OH) Roseville, CA (Northern/Central CA, Northern NV, HI)
	Birmingham, AL (Northern FL, GA, AL)
	Milton, MA (MA, CT, ME, RI, NH, VT, NY)
	St. Lazare, Quebec, Canada (Canada)
	Gillias, WA (Western Canada, AK, WA, OK, ID, W1, W1)
Justin Schwartz	Beverly Hills, CA (Southern CA)
	Philadelphia, PA (DE, PA, MD, WV, NJ, VA, Washington, D.C.)
	Fullerton, CA (Southern California)
PROFESSIONAL SCOUTING	
Jim D'Aloia	Senior Director, Professional Scouting
Jim D'Aloia Bryn Alderson	Assistant Director, Professional Scouting (New York, NY)
Jim D'Aloia Bryn Alderson Mack Babitt	
Jim D'Aloia Bryn Alderson Mack Babitt. Conor Brooks Tom Clark	Assistant Director, Professional Scouting (New York, NY)Richmond, CAPlymouth, MAShrewsbury, MA
Jim D'Aloia	Assistant Director, Professional Scouting (New York, NY) Richmond, CAPlymouth, MA Shrewsbury, MAElks Grove, CA
Jim D'Aloia Bryn Alderson Mack Babitt Conor Brooks Tom Clark Tim Fortugno David Keller	Assistant Director, Professional Scouting (New York, NY) Richmond, CA
Jim D'Aloia Bryn Alderson Mack Babitt Conor Brooks Tom Clark Tim Fortugno David Keller Joseph Kowal Ash Lawson	
Jim D'Aloia Bryn Alderson Mack Babitt Conor Brooks Tom Clark Tim Fortugno David Keller Joseph Kowal Ash Lawson Shaun McNamara	
Jim D'Aloia Bryn Alderson Mack Babitt Conor Brooks Tom Clark Tim Fortugno David Keller Joseph Kowal Ash Lawson Shaun McNamara Art Pontarelli	Assistant Director, Professional Scouting (New York, NY) Richmond, CA
Jim D'Aloia Bryn Alderson Mack Babitt Conor Brooks Tom Clark Tim Fortugno David Keller Joseph Kowal Ash Lawson Shaun McNamara Art Pontarelli Roy Smith	
Jim D'Aloia	Assistant Director, Professional Scouting (New York, NY) Richmond, CA
Jim D'Aloia	Assistant Director, Professional Scouting (New York, NY) Richmond, CA
Jim D'Aloia Bryn Alderson Mack Babitt Conor Brooks Tom Clark Tim Fortugno David Keller Joseph Kowal Ash Lawson Shaun McNamara Art Pontarelli Roy Smith Rudy Terrasas INTERNATIONAL SCOUTING Chris Becerra Gerardo Cabrera	
Jim D'Aloia Bryn Alderson Mack Babitt Conor Brooks Tom Clark Tim Fortugno David Keller Joseph Kowal Ash Lawson Shaun McNamara Art Pontarelli Roy Smith Rudy Terrasas INTERNATIONAL SCOUTING Chris Becerra Gerardo Cabrera Hector Rincones	Assistant Director, Professional Scouting (New York, NY) Richmond, CA
Jim D'Aloia Bryn Alderson Mack Babitt Conor Brooks Tom Clark Tim Fortugno David Keller Joseph Kowal Ash Lawson Shaun McNamara Art Pontarelli Roy Smith Rudy Terrasas INTERNATIONAL SCOUTING Chris Becerra Gerardo Cabrera Hector Rincones Harold Herrera	
Jim D'Aloia. Bryn Alderson Mack Babitt. Conor Brooks Tom Clark Tim Fortugno. David Keller Joseph Kowal. Ash Lawson. Shaun McNamara. Art Pontarelli Roy Smith Rudy Terrasas INTERNATIONAL SCOUTING Chris Becerra Gerardo Cabrera Hector Rincones Harold Herrera Ismael Perez Marciano Alvarez	Assistant Director, Professional Scouting (New York, NY) Richmond, CA Plymouth, MA Shrewsbury, MA Elks Grove, CA Houston, TX Yardley, PA Athens, TN Worcester, MA Lincoln, RI Chicago, IL Santa Fe, TX Senior Director, International Scouting Coordinator of Latin American Scouting Coordinator of Latin American Scouting Supervisor, Venezuela Scout, Dominican Republic
Jim D'Aloia Bryn Alderson Mack Babitt Conor Brooks Tom Clark Tim Fortugno David Keller Joseph Kowal Ash Lawson Shaun McNamara Art Pontarelli Roy Smith Rudy Terrasas INTERNATIONAL SCOUTING Chris Becerra Gerardo Cabrera Hector Rincones Harold Herrera Ismael Perez Marciano Alvarez Kelvin Dominguez	Assistant Director, Professional Scouting (New York, NY) Richmond, CA Plymouth, MA Shrewsbury, MA Elks Grove, CA Houston, TX Yardley, PA Athens, TN Worcester, MA Lincoln, RI Chicago, IL Santa Fe, TX Senior Director, International Scouting Coordinator of Latin American Scouting Coordinator of Latin American Scouting Supervisor, Venezuela Scout, Dominican Republic Scout, Dominican Republic
Jim D'Aloia Bryn Alderson Mack Babitt Conor Brooks Tom Clark. Tim Fortugno David Keller Joseph Kowal Ash Lawson Shaun McNamara Art Pontarelli Roy Smith Rudy Terrasas INTERNATIONAL SCOUTING Chris Becerra. Gerardo Cabrera Hector Rincones Harold Herrera Ismael Perez Marciano Alvarez Kelvin Dominguez Fernando Encarnacion	Assistant Director, Professional Scouting (New York, NY) Richmond, CA Plymouth, MA Shrewsbury, MA Elks Grove, CA Houston, TX Yardley, PA Athens, TN Worcester, MA Lincoln, RI Chicago, IL Santa Fe, TX Senior Director, International Scouting Coordinator of Latin American Scouting Coordinator of Latin American Scouting Supervisor, Venezuela Scout, Dominican Republic
Jim D'Aloia. Bryn Alderson Mack Babitt. Conor Brooks Tom Clark Tim Fortugno David Keller Joseph Kowal Ash Lawson Shaun McNamara Art Pontarelli Roy Smith Rudy Terrasas INTERNATIONAL SCOUTING Chris Becerra Gerardo Cabrera Hector Rincones Harold Herrera Ismael Perez Marciano Alvarez Kelvin Dominguez Fernando Encarnacion Miguel Vasquez Gabriel Low	Assistant Director, Professional Scouting (New York, NY) Richmond, CA Plymouth, MA Shrewsbury, MA Elks Grove, CA Houston, TX Yardley, PA Athens, TN Worcester, MA Lincoln, RI Chicago, IL Santa Fe, TX Senior Director, International Scouting Coordinator of Latin American Scouting Supervisor, Venezuela Scout, Dominican Republic
Jim D'Aloia Bryn Alderson Mack Babitt Conor Brooks Tom Clark Tim Fortugno David Keller Joseph Kowal Ash Lawson Shaun McNamara Art Pontarelli Roy Smith Rudy Terrasas INTERNATIONAL SCOUTING Chris Becerra Gerardo Cabrera Hector Rincones Harold Herrera Ismael Perez Marciano Alvarez Kelvin Dominguez Fernando Encarnacion Miguel Vasquez Gabriel Low Fred Mazuca	Assistant Director, Professional Scouting (New York, NY) Richmond, CA Plymouth, MA Shrewsbury, MA Elks Grove, CA Houston, TX Yardley, PA Athens, TN Worcester, MA Lincoln, RI Chicago, IL Santa Fe, TX Senior Director, International Scouting Coordinator of Latin American Scouting Supervisor, Venezuela Scout, Dominican Republic Scout, Mexico
Jim D'Aloia Bryn Alderson Mack Babitt Conor Brooks Tom Clark. Tim Fortugno David Keller Joseph Kowal Ash Lawson Shaun McNamara Art Pontarelli Roy Smith Rudy Terrasas INTERNATIONAL SCOUTING Chris Becerra. Gerardo Cabrera Hector Rincones Harold Herrera Ismael Perez Marciano Alvarez Kelvin Dominguez Fernando Encarnacion Miguel Vasquez Gabriel Low Fred Mazuca Robert Espejo	Assistant Director, Professional Scouting (New York, NY) Richmond, CA Plymouth, MA Shrewsbury, MA Elks Grove, CA Houston, TX Yardley, PA Athens, TN Worcester, MA Lincoln, RI Chicago, IL Santa Fe, TX Senior Director, International Scouting Coordinator of Latin American Scouting Supervisor, Venezuela Scout, Dominican Republic Scout, Mexico Scout, Mexico Scout, Venezuela
Jim D'Aloia Bryn Alderson Mack Babitt Conor Brooks Tom Clark Tim Fortugno David Keller Joseph Kowal Ash Lawson Shaun McNamara Art Pontarelli Roy Smith Rudy Terrasas INTERNATIONAL SCOUTING. Chris Becerra Gerardo Cabrera Hector Rincones Harold Herrera Ismael Perez Marciano Alvarez Kelvin Dominguez Fernando Encarnacion Miguel Vasquez Gabriel Low Fred Mazuca Robert Espejo Nestor Moreno Carlos Perez	Assistant Director, Professional Scouting (New York, NY) Richmond, CA Plymouth, MA Shrewsbury, MA Elks Grove, CA Houston, TX Yardley, PA Athens, TN Worcester, MA Lincoln, RI Chicago, IL Santa Fe, TX Senior Director, International Scouting Coordinator of Latin American Scouting Supervisor, Venezuela Scout, Dominican Republic Scout, Mexico Scout, Mexico Scout, Venezuela Scout, Venezuela Scout, Venezuela Scout, Venezuela Scout, Venezuela
Jim D'Aloia Bryn Alderson Mack Babitt Conor Brooks Tom Clark Tim Fortugno David Keller Joseph Kowal Ash Lawson Shaun McNamara Art Pontarelli Roy Smith Rudy Terrasas INTERNATIONAL SCOUTING Chris Becerra Gerardo Cabrera Hector Rincones Harold Herrera Ismael Perez Marciano Alvarez Kelvin Dominguez Fernando Encarnacion Miguel Vasquez Gabriel Low Fred Mazuca Robert Espejo Nestor Moreno Carlos Perez Andres Nunez	Assistant Director, Professional Scouting (New York, NY) Richmond, CA Plymouth, MA Shrewsbury, MA Elks Grove, CA Houston, TX Yardley, PA Athens, TN Worcester, MA Lincoln, RI Chicago, IL Santa Fe, TX Senior Director, International Scouting Coordinator of Latin American Scouting Supervisor, Venezuela Scout, Dominican Republic Scout, Mexico Scout, Mexico Scout, Venezuela Scout, Venezuela Scout, Venezuela Scout, Venezuela Scout, Venezuela Scout, Venezuela
Jim D'Aloia Bryn Alderson Mack Babitt Conor Brooks Tom Clark Tim Fortugno David Keller Joseph Kowal Ash Lawson Shaun McNamara Art Pontarelli Roy Smith Rudy Terrasas INTERNATIONAL SCOUTING Chris Becerra Gerardo Cabrera Hector Rincones Harold Herrera Ismael Perez Marciano Alvarez Kelvin Dominguez Fernando Encarnacion Miguel Vasquez Gabriel Low Fred Mazuca Robert Espejo Nestor Moreno Carlos Perez Andres Nunez Bon Kim	Assistant Director, Professional Scouting (New York, NY) Richmond, CA Plymouth, MA Shrewsbury, MA Elks Grove, CA Houston, TX Yardley, PA Athens, TN Worcester, MA Lincoln, RI Chicago, IL Santa Fe, TX Senior Director, International Scouting Coordinator of Latin American Scouting Supervisor, Venezuela Scout, Dominican Republic Scout, Venezuela
Jim D'Aloia Bryn Alderson Mack Babitt Conor Brooks Tom Clark Tim Fortugno David Keller Joseph Kowal Ash Lawson Shaun McNamara Art Pontarelli Roy Smith Rudy Terrasas INTERNATIONAL SCOUTING Chris Becerra Gerardo Cabrera Hector Rincones Harold Herrera Ismael Perez Marciano Alvarez. Kelvin Dominguez Fernando Encarnacion Miguel Vasquez. Gabriel Low Fred Mazuca Robert Espejo Nestor Moreno Carlos Perez Andres Nunez Bon Kim Alejandro Bautista Carlos Capellan	Assistant Director, Professional Scouting (New York, NY) Richmond, CA —Plymouth, MA —Shrewsbury, MA —Elks Grove, CA —Houston, TX —Yardley, PA —Athens, TN —Worcester, MA —Lincoln, RI —Chicago, IL —Santa Fe, TX Senior Director, International Scouting —Coordinator of Latin American Scouting —Coordinator of Latin American Scouting —Coordinator of Latin American Scouting —Supervisor, Venezuela —Scout, Dominican Republic —Scout, Mexico —Scout, Mexico —Scout, Venezuela —Scout, Asia —Tryout Coach, Dominican Republic
Jim D'Aloia Bryn Alderson Mack Babitt Conor Brooks Tom Clark Tim Fortugno David Keller Joseph Kowal Ash Lawson Shaun McNamara Art Pontarelli Roy Smith Rudy Terrasas INTERNATIONAL SCOUTING Chris Becerra Gerardo Cabrera Hector Rincones Harold Herrera Ismael Perez Marciano Alvarez. Kelvin Dominguez Fernando Encarnacion Miguel Vasquez. Gabriel Low Fred Mazuca Robert Espejo Nestor Moreno Carlos Perez Andres Nunez Bon Kim Alejandro Bautista Carlos Capellan	Assistant Director, Professional Scouting (New York, NY) Richmond, CA Plymouth, MA Shrewsbury, MA Elks Grove, CA Houston, TX Yardley, PA Athens, TN Worcester, MA Lincoln, RI Chicago, IL Santa Fe, TX Senior Director, International Scouting Coordinator of Latin American Scouting Supervisor, Venezuela Scout, Dominican Republic Scout, Mexico Scout, Mexico Scout, Venezuela

CHRIS RECERRA

SENIOR DIRECTOR, INTERNATIONAL SCOUTING

- Promoted from West Coast Supervisor to Director of International Scouting in November of 2011.
- Joined the Mets in 2011 as an Area Supervisor in Southern California covering Orange County, Los Angeles, Santa Barbara, San Luis Obispo as well as Kern County.
- Previously worked as an Area Supervisor for the Toronto Blue Jays from 2008-2010...
 Covered Northern California, Northern Nevada, Oregon, Washington, Idaho and Montana during 2008-2009 and Orange County in 2010.
- Member of 1999 College World Series qualifying Oklahoma State University baseball team...Named a 1997 Junior College All-American at Santa Rosa Junior College.
- Assistant Baseball Coach at Santa Rosa Junior College from 2001-2004.
- Graduated from Sonoma State University with a degree in Kinesiology in 2005.
- Chris and his wife, Ciara, and daughter, Sunny, currently reside in Ventura, CA.



JIM D'ALDIA

SENIOR DIRECTOR, PROFESSIONAL SCOUTING

- Promoted to Director of Professional Scouting in November of 2011.
- Prior to joining the Mets, served as a Professional Scout for the Toronto Blue Jays from 2005-2010...Named Toronto's Pro Scout of the Year in 2009.
- Served as the Chief Financial Officer for Robert Wood Johnson Medical School in New Brunswick, New Jersey before joining the Blue Jays.
- Selected in the 33rd round of the 1980 Free Agent Draft and was a member of three minor league championship teams in the Yankees system.
- In 1982 worked as an infield coach for the Yankees Gulf Coast team.
- A St. Leo University alumni, left school ranking third in career hits (230), fourth in career runs (159) and fifth in career stolen bases (84).
- Jim and his wife, Carol, have been married for 30 years....The couple has two children, James, 28, who
 graduated from The New Jersey Institute of Technology with a Mechanical Engineering degree and Michael,
 25, who graduated from Rutgers University with an Economics degree.



- Named Director of Amateur Scouting on December 2, 2016.
- Joined the Mets in November, 2012 as the Assistant Scouting Director...Spent 2003-2012 with the Toronto Blue Jays, serving as an area scout, national scouting supervisor, and professional scout.
- Awarded the Mid-Atlantic Scouts Association Crosschecker of the Year award in 2014.
- Won the Al LaMacchia award in 2006 as Toronto Blue Jays Scout of the Year.
- · Served as an Area Scout for the Baltimore Orioles from 1996-2003.
- Served from 1993-1996 as Assistant Baseball Coach and Recruiting Coordinator for his alma mater, St. Bonaventure University, where he was second Team All-Atlantic 10 Conference selection at shortstop as a junior in 1991.
- Drafted in the 45th round of the June 1991 First-Year Player Draft by the Los Angeles Dodgers.
- · Resides in Fredonia, NY with his wife, Tanya, and the couple's two daughters, Giacinte and Callie.





NO-HITTERS VS. THE METS Pitcher (Location) Date Score June 30, 1962 Sandy Koufax (at Los Angeles-NL) 5-0 June 21, 1964 (G1) Jim Bunning (vs. Philadelphia) 6-0 (Perfect Game) September 20, 1969 Bob Moose (vs. Pittsburgh) 4-0 October 2, 1972 (G1) Bill Stoneman (at Montreal) 7-0 August 24, 1975 (G2) 6-0 Ed Halicki (at San Francisco) 7-1 September 8, 1993 Darryl Kile (at Houston) June 9, 2015 Chris Heston (vs. San Francisco) 5-0 October 3, 2015 (G2) Max Scherzer (vs. Washington) 2-0

PRO SCOUTS



BRYN ALDERSON Assistant Director, Professional Scouting



MACK BABITT



CONOR BROOKS



TOM CLARK



TIM FORTUGNO



DAVID KELLER



JOSEPH KOWAL



ASH LAWSON



SHAUN MCNAMARA



ART PONTARELLI



ROY SMITH



RUDY TERRASAS

METS FIRST-ROUND DRAFT PICKS

1965	Les Rohr, LHP	1983	Eddie Williams, IF	2000	Billy Traber, LHP
1966	Steve Chilcott, C#		Stan Jefferson, OF	2001	Aaron Heilman, RHP
1967	Jon Matlack, LHP	1984	Shawn Abner, OF#		David Wright, IF
1968	Tim Foli, IF#	1985	Gregg Jefferies, IF	2000	Scott Kazmir, LHP
1969	Randy Sterling, RHP	1986	Lee May Jr., OF	2003	Lastings Milledge, OF
1970	George Ambrow, IF*	1987	Chris Donnels, IF	2004	Philip Humber, RHP
1971	Richard Puig, IF	1988	David Proctor, RHP	2005	Mike Pelfrey, RHP
1972	Richard Bengston, C	1989	Alan Zinter, C	2006	No Selection
1973	Lee Mazzilli, OF	1990	Jeromy Burnitz, OF	2007	No Selection
1974	Cliff Speck, RHP	1991	Al Shirley, OF	2008	Ike Davis, 1B
1975	Butch Benton, C	1992	Preston Wilson, IF		Reese Havens, SS
1976	Tom Thurberg, OF		Chris Roberts, LHP	2009	No Selection
1977	Wally Backman, IF	1993	Kirk Presley, RHP	2010	Matt Harvey, RHP
1978	Hubie Brooks, IF	1994	Paul Wilson, RHP#	2011	Brandon Nimmo, OF
1979	Tim Leary, RHP		Terrence Long, IF/OF	2012	Gavin Cecchini, INF
1980	Darryl Strawberry, OF#	1995	Ryan Jaroncyk, SS	2013	Dominic Smith, INF
	Billy Beane, OF	1996	Robert Stratton, OF	2014	Michael Conforto, OF
	John Gibbons, C	1997	Geoff Goetz, LHP	2015	No Selection
1981	Terry Blocker, OF	1998	Jason Tyner, OF	2016	Justin Dunn, RHP
1982	Dwight Gooden, RHP	1999	No Selection	2017	David Peterson, LHP

CROSSCHECKERS/SUPERVISORS

DOUG THURMAN

NATIONAL CROSSCHECKER

- Named the National Crosschecker in December of 2016 after spending 2012-2016 as the West Supervisor.
- Was an area scout for the Mets covering Northern California, Nevada and Hawaii from 2008-2011.
- Prior to scouting, was in college coaching from 1992-2006...Spent 11 of those 14 seasons as San Jose State's Associate Head Coach.
- Graduated from California State University-Sacramento where he played on the 1990-1991 teams
- Received a M.A. degree in Kinesiology from Saint Mary's College in 2005.
- · Doug currently lives in San Jose, CA with his wife, Laura, and daughters Kylie, Brooke and Beverly.

STEVE BARNINGHAM

GLOBAL CROSSCHECKER

- Promoted to his current position following the 2017 season...Was the Southeast Supervisor from 2008-2017...Joined the Mets in 2006 as a Florida area scout.
- Worked as an area scout with the Oakland Athletics, covering Florida, Alabama and Georgia from 2004-2005...ln 2003, he was responsible for Oregon, Washington, Idaho, Montana and Wyoming regions.
- Was an outfielder in the Texas Rangers' organization from 1999-2001, making it as high as Charlotte (A) of the Florida State League.
- Graduated from Albertson College (ID) with a degree in Liberal Arts...Was a member of the 1998 NAIA National Championship team in baseball.
- Steve currently resides in Land O'Lakes, FL with his daughter, Addison.

JOHN HENDRICKS

PITCHING SUPERVISOR

- Joined the Mets in January, 2014 after working as Area Scout for Toronto from late 2009-2014
- Awarded the Al LaMacchia award in 2011 as the Blue Jays Scout of the Year.
- Served as Recruiting Coordinator and Pitching Coach for both Lenoir-Rhyne and Tennessee Weslevan College from 2004-2009.
- Competed on two ACC Championship teams and a Super Regional team at Wake Forest University between 1996-1999.
- Earned First Team All-America and All-ACC Tournament honors in 1998, while setting the school records at Wake Forest for wins, innings pitched, and strikeouts.
- · Selected in the 14th round by current Mets scout Marlin McPhail in 1999 and played two minor league seasons.
- · Resides in Clemmons, NC with his wife Kierston.

MIKE LEDNA

NATIONAL CROSSCHECKER/SOUTHEAST SUPERVISOR

- Enters his first season with the Mets as the Southeast Supervisor and National Crosschecker in 2018.
- Worked as the College Relief Pitcher Crosschecker with the Chicago White Sox in 2017.
- Prior to joining the White Sox, Ledna worked as part of the Phillies scouting department from 2002-2016 as a National Crosschecker.
- Began his scouting career with the Baltimore Orioles in 1985 as an area scout...Worked in the Orioles scouting department from 1985-2001 eventually working his way to becoming their Midwest Crosschecker in 1990 and their National Crosschecker in 1996.
- Was selected by the Los Angeles Dodgers in the 21st round of the 1977 Amateur Draft out
 of Buffalo Grove (IL) High School but elected to attend college...Was selected by the White Sox in the 25th round
 of the 1981 Amateur Draft out of Purdue.
- An infielder, Ledna played in 26 games for the GCL White Sox (R) in 1981 where he batted .254 (16-63).
- Attended Chipola (FL) Junior College in 1978-1979 before attending Purdue in 1980-1981.
- Mike and his wife, Kelli, have one son, Blake.





MARIIN McPHAII

NORTHEAST SUPERVISOR

- Enters his fifth season as the Northeast Supervisor.
- Was an Area Supervisor from 1995-2013 signing players such as Matt Harvey, Bobby Parnell, Josh Edgin and Ty Wigginton.
- Played in the Mets organization for five years, 1982-1986...Was a part of five minor league championship teams while catching and playing in the infield and the outfield.
- Caught Dwight Gooden's first professional start at Little Falls (A) of the New York-Penn League...Broke his thumb in the second inning after catching a fastball.
- Played in the White Sox and Expos systems from 1987-1991, spending most of his time at Triple-A.
- · Coached in the Mets minor league system from 1992-1994.
- Graduated from Cornell University in 1982...Named All-Ivy League twice.



MIDWEST SUPERVISOR

- Enters his ninth season as the Midwest Scouting Supervisor after spending 2008-2009 as an area scout for the Mets, responsible for Eastern Louisiana, Alabama and Northern Florida.
- Served as the national scouting supervisor for the Tampa Bay Rays from 2000-2005...
 Worked as an area supervisor with the Atlanta Braves, Arizona Diamondbacks and Tampa Bay Rays from 1994-2000.
- Was the pitching coach and recruiting coordinator for Jefferson Davis Community College in Brewton, AL from 1990-1994.
- Played for two seasons with the Detroit Tigers organization from 1989-1990 after being selected with their 36th round selection in 1989.
- Mac resides in Pensacola, FL with his wife, Lorri, and their three children, Mac IV, Chase and Lauren.

DREW TOUSSAINT

WEST SUPERVISOR

- Promoted to West Regional Supervisor in December, 2016...Joined the Mets as a parttime scout in February, 2012 before he was hired full-time in October, 2012.
- Was drafted by the Angels in the 13th-round of the 2004 Free Agent Draft from Southern University (LA)...Hit .271 with 71 homers as an outfielder over five minor league seasons in the Angels organization.
- Spent 2009 with the Fukuoka Softbank Hawks of the Japanese Professional Baseball League.
- Drew, 35, grew up in Compton, CA and currently resides in Lakewood, CA with his wife, Porchia and three children, Justin, Cameron and Peyton.



		BI	GGEST BLOWN LEADS
Lead Lost	Date	Opponent	Score
8 runs	4/19/80	at Chicago	12-9
7 runs	8/26/08	at Philadelphia	8-7 (13 innings)
7 runs	5/13/03	at Colorado	9-8
7 runs	5/6/95	at Cincinnati	13-11
7 runs	5/23/65	at St. Louis	8-7
6 runs	8/26/70	vs. Atlanta	9-7
6 runs	8/8/65	vs. Chicago	14-10
6 runs	4/7/04	at Atlanta	18-10
6 runs	4/16/13	at Colorado	9-8 (10 innings)
6 runs	5/3/14	at Colorado	11-10
6 runs	7/30/15	vs. San Diego	8-7

AREA & INTERNATIONAL SCOUTS



MARCIANO ALVAREZ Dominican Republic



CESAR
ARANGUREN
Area
Supervisor



ALEJANDRO
BAUTISTA
Tryout Coach
Dominican Republic



NATHAN BEUSTER Area Supervisor



JET BUTLER Area Supervisor



GERARDO CABRERA Coordinator, Latin American Scouting



CARLOS CAPELLAN Tryout Coach Dominican Republic



DANIEL COLES Area Supervisor



RAY CORBETT Area Supervisor



DOMINGUEZ International Scout



FERNANDO ENCARNACION International Scout



JARRETT ENGLAND Area Supervisor



ROBERT ESPEJO Venezuela



HAROLD HERRERA Coordinator, Latin American Scouting



CHRIS HERVEY Area Supervisor



TYLER
HOLMES
Area
Supervisor



TOMMY JACKSON Area Supervisor



KIM Asia



JOHN KOSCIAK Area Supervisor



CABRIEL LOW Mexico



MAZUCA Mexico



NESTOR MORENO Venezuela



ANDRES NUÑEZ International Scout



CLAUDE PELLETIER Area Supervisor



CARLOS PEREZ Venezuela



ISMAEL PEREZ Venezuela



JIM REEVES Area Supervisor



REID Area Supervisor



HECTOR RINCONES Coordinator, Latin American Scouting



JUSTIN SCHWARTZ Area Supervisor



MAX SEMLER Area Supervisor



SAMUEL TAVERAS Tryout Coach Dominican Republic



JIM THOMPSON Area Supervisor



JON UPDIKE Area Supervisor



VASQUEZ International Scout



WISE Area Supervisor

MINOR LEAGUE & PLAYER DEVELOPMENT

IAN LEVIN	
	Director, Minor League Operations
	Director, Latin America Operations
	International Field Coordinator
	Assistant Director, Player Development
	Coordinator, Minor League & International Operations
	Hitting Coordinator
	Hitting Performance Coordinator
	Pitching Coordinator
	Assistant Pitching Coordinator
BOB NATAL	
BENNY DISTEFANO	Outfield Coordinator
TIM TEUFEL	Infield Coordinator
JON DEBUS.	Rehabilitation Pitching Coordinator
MATT HUNTER	Medical Coordinator
DAVID PEARSON	Rehabilitation & Physical Therapy Coordinator
JON CIOFFI	Minor League Strength & Conditioning Coordinator
DR. DERICK ANDERSON	Mental Skills Program Director
RUBEN AYBAR	Short-Season Mental Skills Coordinator
KATHLEEN DILLON	Minor League Education Coordinator
GUY CONTI	Senior Advisor
BOBBY FLOYD	Special Instructor
	Special Catching Instructor
AUSTIN DAYTON	Dominican Republic Athletic Trainer
ANGEL PONCE	Dominican Republic Strength & Conditioning Coordinator
JHOMELGER GARCIA	Dominican Republic Physical Therapist
JOHN MULLIN	Equipment/Operations Manager
DREW DUNTON	Assistant Clubhouse Manager

IAN I FVIN

DIRECTOR, PLAYER DEVELOPMENT

- Promoted to his current role in January, 2017 after serving as the Director of Minor League Operations from 2015-2016.
- Worked as the Manager of Baseball Analytics from 2013-2014 and was the Coordinator of Amateur Scouting from 2007-2012.
- Served as a Baseball Operations intern in 2006...Started his Mets career as a Media Relations intern in 2005.
- Originally from Bayonne, NJ and graduated from Bayonne High School...Earned a Sport Management degree from Seton Hall in 2006 and received a MBA from Binghamton University in 2011.
- · Ian, 33, lives in White Plains, NY with his wife, Sara.



MINOR LEAGUE FIELD COORDINATOR

- Enters his third season as the Minor League Field Coordinator...Was the Mets Instruction and Infield Coordinator for 10 seasons from 2006-2015 prior to being named the Mets Minor League Field Coordinator.
- Served as the Mets Director of Minor League Operations from 2001-2005...
 Responsibilities included overseeing the continuity and consistency of instruction from the major league level through all minor league clubs, visiting the Mets minor league affiliates and assisting the front office in baseball decisions.
- Joined the Mets front office as the Assistant to the Director of Minor League Operations on March 17, 1998.
- Played four seasons in the Mets minor league system from 1994-1997...Made his major league debut for the Mets in 1997.
- Led all Eastern League shortstops in fielding percentage (.956) in 1996.
- In 1994, he switched to second base and had a .969 fielding percentage at St. Lucie (A) of the Florida State League.
- Graduated from Southeastern Louisiana University with a degree in Business Management/Marketing in 1991.
- Kevin has two daughters, Alyssa and Kallee, and a son, Kamden.





RONNY REYES

DIRECTOR, MINOR LEAGUE OPERATIONS

- Begins his first season as the Director of Minor League Operations after serving as the Manager of St. Lucie Operations from 2015-2017...The 2018 season will be his 14th season in the Mets organization.
- Served as the Coordinator of International Operations from 2013-2015.
- Was the Mets Gulf Coast League administrator from 2006-2012...Joined the organization in 2005 as a baseball operations intern.
- Graduated cum laude from New York Tech in 2004 where he also played baseball.
- Originally from Brentwood, NY, Reyes makes his home in Palm Beach Gardens, FL with his wife, Christina.

JUAN HENDERSON

DIRECTOR, LATIN AMERICAN OPERATIONS

- Enters his 15th season in the Mets organization.
- Served as the Dominican Academy Administrator since 2003 and was promoted to Director, Latin American Operations in November, 2013...Oversees the day-to-day operations and administration.
- Attended Gulf Coast Community College (FL) from 1991-1993...Drafted in the 27th round of the 1992 June draft by the Angels.
- Played five years (1993-1997) in the Angels minor league system... Was second in the Arizona League with a .323 batting average in 1993 and was third in stolen bases (47) in 1995 in the Midwest League.
- Graduated from Universidad Apec in Santo Domingo, DR with a degree in Business Administration in 2003.
- Juan, 46, and his wife, Veronica reside in Santo Domingo, DR with their children: Angel, Alex and Amy.



INTERNATIONAL FIELD COORDINATOR

- Beginning his 11th year as the International Field Coordinator...Oversees instruction for the Mets Dominican Summer League teams.
- Served as the minor league infield coordinator for the Tigers' organization from 2000-2007.
- Worked as both the outfield and baserunning coordinator as well as the manager of the Arizona League affiliate in the Diamondbacks system from 1998-1999.
- Was a coach with the Mets during the 1996 season, assuming the role of first base coach on August 26 for the remainder of the year...Managed St. Lucie (A) of the Florida State League from 1994-1995, leading the team to a 132-138 record during his tenure.
- Has worked with six different organizations during his coaching career...Started as the first base coach for the New York Yankees in 1986, followed by a stint in the same role with the Montreal Expos in 1989.
- Rafael played eight major league campaigns with Los Angeles, Cincinnati and Houston...Performed in the 1977 World Series as a member of the Dodgers.



ASSISTANT DIRECTOR, PLAYER DEVELOPMENT

- Was appointed the Mets Assistant Director of Player Development on November 1, 2017.
- Began his baseball career with the Los Angeles Angles as an advance scout in 2014.
- Worked with the Los Angeles Dodgers as an Assistant Director of Player Development from 2014-2016.
- Graduated from the Wharton School at the University of Pennsylvania with a B.S. in Economics...Then served as an officer in the United States Marine Corps.
- His father, Terry, is the Manager of the Cleveland Indians.







LAMAR INHNSON

HITTING COORDINATOR

- Continues his role after serving as the Mets hitting coach from May 17, 2014 through the
 end of the 2014 season...Enters his 14th season as the Hitting Coordinator and his 15th in
 the Mets organization...Was the hitting coach for St. Lucie (A) of the Florida State League
 in 2004.
- Was the Seattle Mariners hitting coach in 2003.
- Spent four seasons (1999-2002) as the hitting coach for the Kansas City Royals.
- · Was the Milwaukee Brewers hitting coach from 1995 until August, 1998.
- · Managed the Stockton Ports (A) of the California League in 1993 and 1994.
- · Was the hitting coach for the Denver Zephyrs (AAA) of the Pacific Coast League in 1991 and 1992.
- Began his coaching career as a hitting instructor in the Milwaukee Brewers' system from 1987-1990.
- Played nine seasons in the major leagues (1974-1982), spending his first eight with the Chicago White Sox, and his
 last with the Texas Rangers...Played first base and was a designated hitter...Compiled a .287 average (755-2,631),
 with 294 runs, 122 doubles, 12 triples, 64 home runs, and 381 RBI.
- Sang the National Anthem prior to a White Sox game in 1977, then hit a pair of home runs and a double, Chicago's only hits, in a 2-1 victory.
- Selected by the Chicago White Sox in the third round of the 1968 June Free Agent Draft.
- · Lamar, 67, lives in Arlington, TX with his wife, Valory, and their two children: son, Brian, and daughter, Larissa.

RYAN FILIS

HITTING PERFORMANCE COORDINATOR

- Enters his first season as the hitting performance coordinator.
- From 2015-2017 he served as the short-season hitting coordinator.
- Managed St. Lucie (A) of the Florida State League from 2012-2014.
- In 2011, he managed Savannah (A) of the South Atlantic League.
- In 2009 and 2010, he served as the hitting instructor and infield/outfield coach for the Savannah Sand Gnats.
- Served as a hitting and infield coach for Kingsport (R) of the Appalachian League in 2008...Was a coach for Binghamton (AA) of the Eastern League in 2007.
- Joined Norfolk (AAA) as a first base coach midway through the 2006 season.
- Was the Montreal Expos 28th round draft pick in the 2000 First-Year Player Draft.
- Coached with the Washington (PA) Wild Things of the Independent Frontier League from 2003-2005.
- Played for the Washington (PA) Wild Things of the Independent Frontier League in 2002.
- In 2000 and 2001, played for the Vermont (A) Expos of the New York-Penn League.
- Graduated from Steel Valley (PA) High School...Also played baseball at Point Park (PA) College.
- Ryan, 39, and his wife, Jodi, make their in home Port St. Lucie, FL with their son, Reece.

RON ROMANICK

PITCHING COORDINATOR

- · Begins his seventh season as the Mets Pitching Coordinator.
- Spent 2011 as the Oakland Athletics pitching coach...Served as Oakland's bullpen coach
 from 2008-2010...Before joining the A's major league coaching staff, was the club's
 minor league roving pitching instructor.
- From 1992-1998 served as pitching coordinator and coach for Seattle.
- Played three seasons (1984-1986) with the California Angels compiling a 31-29 record with an ERA of 4.24 in 82 appearances, all starts...Won 14 games in 1985.
- Pitched at Arizona State before being drafted by the Angels in the first round of the Secondary Phase of the 1981 January Draft.
- · Ron, a native of Bellevue, WA, makes his off-season home in Fountain Hills, AZ...Has a son, Robert.



TWO WINS, ONE DAY

Only three pitchers in Mets history—Craig Anderson, Willard Hunter and Jesse Orosco—have won both ends of a doubleheader. Anderson did it on May 12, 1962, beating the Braves at the Polo Grounds, 3-2 and 8-7, with a combined three innings of shutout relief. Hunter accomplished the feat on August 23, 1964 at Shea when 1.2 innings of hitless relief earned him 2-1 and 5-4 wins over Chicago-NL. Orosco joined the group on July 31, 1983 at Shea when he held the Pirates scoreless over a total of five relief innings en route to a pair of 12-inning wins, 7-6 and 1-0. John Franco earned a save and a win (respectively) in a July 30, 1996 doubleheader vs. the Pirates at Shea.



PHIL REGAN

ASSISTANT PITCHING COORDINATOR

- Enters his third season as the Assistant Pitching Coordinator after spending the previous seven seasons as the pitching coach for St. Lucie (A) of the Florida State League.
- Managed teams in the Venezuelan Winter League from 1989-2009...Managed Leones del Escogido to the Dominican Winter League championship in 1988 and 1989.
- Led the West Michigan Whitecaps (A) of the Midwest League, in the Detroit Tigers organization, during 2002 and 2003 seasons.
- Served as the pitching coach for Team USA in the 2000 Olympics.
- Was the pitching coach for the Cleveland Indians during the 1999 season and served in the same role for the Chicago Cubs in 1997 and 1998.
- Was the manager of the Baltimore Orioles during the 1995 season, guiding the team to a 71-73 record during the strike-shortened campaign.
- Pitched in 551 major league games, including 105 starts over his 13 seasons...Played for Detroit, Los Angeles
 (NL), the Chicago Cubs and the White Sox while compiling a 96-81 record with a 3.84 ERA for his career...Was a
 National League All-Star in 1966...Went 14-1 with a 1.62 ERA as a reliever in 1966.
- Phil, 80, resides in Port St. Lucie, FL with his wife, Lissette.

ROR NATAL

CATCHING COORDINATOR

- · Starts his 13th season as the Mets Minor League Catching Coordinator.
- Was the Montreal Expos/Washington Nationals bullpen coach from 2002-2005.
- Was a minor league coach and catching coordinator with the Florida Marlins organization from 1999-2001.
- Played in the major leagues for parts of six seasons with the Expos (1992) and Marlins (1993-1997)...Hit four home runs in 120 major league games.
- Was an original member of the Marlins, selected in the 1992 Expansion Draft (55th overall selection)...Spent his first full season in the big leagues in 1993 with Florida...
 Is one of six players to play for the Marlins in each of the club's first five years of existence (Conine, Arias, Nen, Sheffield, Rapp).
- Was a member of the 1997 World Champion Florida Marlins.
- Earned All-Star status at every minor league level, from Rookie League to Triple-A.
- Taken by the Montreal Expos in the 13th round of the 1987 Free Agent Draft.
- Attended the University of California at San Diego, where he was an NCAA Division III First-Team All-America selection.
- Bob lives with his wife, Audrey, and has three sons: Colby, Cooper and Cavan.

BENNY DISTEFANO

OUTFIELD COORDINATOR

- Begins his fourth season as the Outfield Coordinator...Served as the hitting coach for Brooklyn (A) of the New York-Penn League in 2014...Was in the same role in 2010.
- From 2012-2013 was the hitting coach with St. Lucie (A) of the Florida State League...
 Spent the 2011 season as the hitting coach for Savannah (A) of the South Atlantic League.
- Served as the hitting coach for the West Michigan Whitecaps (A) of the Midwest League from 2007-2009...Began his time in the Detroit Tigers organization in 2006 as the hitting coach for the Gulf Coast Tigers.
- Played professionally for 12 years including five seasons in the major leagues with
 the Pirates and the Astros...Was selected by the Pirates in the second round of the 1982 Amateur Draft out of
 Lafayette High School in Brooklyn, NY where he played with former Met John Franco.
- As a member of the Houston Astros, broke up David Cone's no-hit bid for the Mets with a single in the top of the
 eighth inning with one out on April 28, 1992.
- Benny, 56, currently lives in Missouri City, TX with his wife, Brenda, and their son, Ben.

TIM TEUFFL

INFIELD COORDINATOR

- Begins his second season as the Infield Coordinator and Club Ambassador...Served as the major league third base coach from 2012 through 2016.
- Was a manager in the Mets minor league system for eight seasons from 2003-2011...
 Compiled a 464-562 (.452) record in his eight seasons as a minor league skipper.
- For Tim's full bio, please see page 40.







ION DERIIS

REHABILITATION PITCHING COORDINATOR

- Enters his seventh season as the Mets Rehabilitation Pitching Coordinator.
- Served as the Mets bullpen coach in 2011.
- Was a professional scout from 2009-2010 for the Los Angeles Dodgers.
- Served on the coaching staff of the Orix Buffaloes in Japan's Nippon Professional Baseball League during Terry Collins' tenure as Manager from 2007-2008.
- Was the Dodgers bullpen coach in 2005.
- Worked as a minor league catching coordinator for the Dodgers from 2002-2004.
- Was the General Manager of the Elmira Pioneers of the Independent Northern League from 2000-2001.
- Coached at Albuquerque (AAA) of the Pacific Coast League for two seasons (1997-1998) and one year at Vero Beach (A) of the Florida State League in 1999.
- Compiled a 274-270 record in five years (1992-1996) as a minor league manager with the Dodgers...Led Great Falls (A) of the Pioneer League in 1992-1993 and managed Vero Beach (A) from 1994-1996.
- Was the batting coach for San Antonio (AA) of the Texas League from 1990-1991.
- Joined the Dodgers organization after being selected in the 21st round of the June, 1980 draft...Selected as an outfielder from the College of St. Francis (IL), but was converted to a catcher.
- Played 10 seasons in the minor leagues, advancing as high as Triple-A.

MATT HIINTER

MEDICAL COORDINATOR

- Embarks on his first season as the Mets Minor League Medical Coordinator after spending the last four seasons as the Athletic Trainer with St. Lucie (A) of the Florida State League...The 2018 season will be his 14th in the Mets organization.
- Was the athletic trainer for Binghamton (AA) of the Eastern League from 2011-2013... Served as the athletic trainer for St. Lucie in 2009-2010... Served in the same capacity with Brooklyn (A) of the New York-Penn League from 2006-2008.
- Spent the 2005 campaign as the athletic trainer for Hagerstown (A) of the South Atlantic League.
- Was the head trainer for Toronto's Pulaski (R) of the Appalachian League in 2004.
- In 2004, he graduated from the University of Florida with a Master of Science degree in Athletic Training/Sports Medicine...Graduated from Berry College (GA) in 2001, with a B.S. in Finance and Sports Management...Is a certified Strength and Conditioning Specialist.
- Matt, 38, and his wife, Kendra, live in Port St. Lucie with two sons, Nicolas Marco and Ryall Tomas.

NAVE PEARSON

REHABILITATION & PHYSICAL THERAPY COORDINATOR

- Joined the Mets in 2009 as the Rehabilitation and Physical Therapy Coordinator.
- Responsible for the development, delivery and progression of physical therapy services for players at the rehabilitation complex in Port St. Lucie, FL as well as the follow-up care for athletes rehabilitation both in- and off-season.
- Served as physical therapist for Jacksonville University athletics from 2006-2008.
- Worked as the manager of Heartland Rehabilitation and Outpatient Physical Therapy in Jacksonville, FL from 2005-2008.
- Served as a host athletic trainer for the Atlantic Coast Conference Baseball Tournament in Jacksonville, FL from 2005-2008.
- · Received his Bachelors Degree in Sports Medicine and Athletic Training from the University of North Florida in 1998...Earned his Masters Degree in Athletic Training from the University of Florida in 2000 before returning to the University of North Florida for his second Masters in Physical Therapy in 2002...Graduated from the College of St. Scholastica in 2017 with his Doctorate in Physical Therapy (DPT).
- Is a licensed physical therapist, certified athletic trainer, as well as strength and conditioning specialist.
- Dave currently resides in Port St. Lucie, FL with his wife, Amy, son, Colby and daughter, Ainsley.





ION CINFFI

STRENGTH & CONDITIONING COORDINATOR

- Enters his first year as the Mets Minor League Strength and Conditioning Coordinator after spending last season as the Assistant Minor League Strength and Conditioning Coordinator.
- Served as the Strength and Conditioning Coach for Las Vegas (AAA) of the Pacific Coast League in 2015 and 2016.
- Spent 2014 working with the United States military in Fort Bragg, NC.
- · Was a member of the Minnesota Twins organization from 2010-2013.
- Worked as the Strength and Conditioning Coach for Rochester (AAA) of the International League in 2013, New Britain (AA) of the Eastern League in 2012 and the GCL Twins (R) of the Gulf Coast League from 2010-2011.
- Received his bachelor's degree in exercise science from Arizona State University.
- Jon, originally from Erna, NH, now makes his home in Port St. Lucie, FL.

DR. DERICK ANDERSON

MENTAL SKILLS PROGRAM DIRECTOR

- Enters his fifth season with the Mets and is the Mental Skills Program Director, one of the most comprehensive in Major League Baseball.
- Also serves as a Clinical/Sport Psychologist for the three remaining Major American Sports; as well as a board member for the National Football League Player Care Foundation.
- Dr. Anderson conceived of, developed and administers the Mets Mental Skills internship
 program which was the first of its kind in professional Sports...The program is designed
 to provide services to Mets players and staff while providing an opportunity for aspiring
 mental skills coaches to work with a professional organization and its athletes.
- Dr. Anderson is also the Employee Assistance Professional for both the major and minor league players and staff.



RIIRFN AYRAR

SHORT-SEASON MENTAL SKILLS COORDINATOR

- Promoted to the Short-Season Mental Skills Coordinator this year...From 2009-2017, he
 worked with the Mets as a minor league Mental Skills Consultant....His duties include
 Preparing, presenting and overseeing mental skills workshops for Mets affiliates and
 carrying out individual consultations with players, coaches and staff.
- Has served as professor of psychology at the Universidad Iberoamericana (UNIBE) since 2006...Teaches courses on Clinical Psychology, General Psychology, Social Psychology, Human Relations, Cognitive Behavior Therapy and Sport Psychology.
- Has worked as a clinical psychologist for various private practices in the Dominican Republic since 2007.
- Graduated with a Master's in Clinical and Health Phsycology from the Universidad Complutense de Madrid in Spain and with a B.S. in Clinical Psychology from Universidad Iberoamericana in the Dominican Republic.
- · Ruben is married, has two daughters and lives in Santo Domingo, DR.

KATHI FFN DILLON

MINOR LEAGUE EDUCATION COORDINATOR

- Enters her first year as the Minor League Education Coordinator...Will oversee the ESL (English as a Second Language) Program, Baseball Education and staff development.
- From 2014-2017, served as a Response Officer in the U.S. Coast Guard.
- Interned with the International League's Pawtucket Red Sox in the community relations department in 2009 and in the media relations department for Tri-City of the New York-Penn League in 2008.
- Graduated from Tulane University in 2010 with a B.A. in Communications.
- Has completed two marathons (Chicago and Marine Corps Marathon in Washington D.C.).





GUY CONTI

SENIOR ADVISOR

- Enters his ninth season as a Senior Advisor to the Minor League Department.
- Served as the Mets bullpen coach from 2005-2008 before returning to the minor league system prior to the 2009 season as the Pitching Rehabilitation Coordinator...Also directed Major League Spring Training for three different managers from 2005-2017.
- From 2001-2004, he was the Mets Minor League Field Coordinator...In that role, he directed spring training for the minor league teams and the club's fall Instructional League.
- Has been involved in coaching for 53 years, 36 on the professional level.
- Was the pitching coach for Binghamton (AA) of the Eastern League in 2000.
- Was a manager with Kingsport (R) of the Appalachian League in 1999.
- In 1998, he was the Los Angeles Dodgers Minor League Pitching Coordinator.
- From 1987-1998, was a member of the Dodgers Player Development Department.
- Was a pitching coach with several Dodgers' minor league affiliates from 1988-1997.
- Spent four seasons (1983-1986) in Pittsburgh's minor league organization as a scout and a coach.
- Played a year in the Houston Astros/Colt 45's minor league organization after being drafted as a catcher...In 1961, played for Salisbury (A) in the Western Carolina League.
- Guy, 76, currently lives in Vero Beach, FL with his wife, Jan...They have four children: Kimberly, Curtis, Craig
 and Kelly.

RNRRY FINYN

SPECIAL INSTRUCTOR

- Entering his 33rd season with the Mets...Became a Special Instructor in 2009.
- Managed the rookie-level Gulf Coast Mets from 2006-2008.
- Served as the Mets Minor League Coordinator of Instruction in 2005.
- Was a bench coach with the Mets in 2004 and was the Mets infield coach in 2001.
- In 2002 and 2003, he was the manager of Norfolk (AAA) of the International League...
 Compiled a 137-149 (.479) record over those two seasons.
- From November 29, 1988 until he joined the major leagues in 2001, he worked as the Mets' Minor League Field Coordinator, and was responsible for on-field instruction, spring training and the Winter Instructional League.
- Was a manager in the Mets farm system from 1986-1988...In 1988, named the Appalachian League Manager of the Year and led Kingsport (R) to the league title.
- Managed in the Seattle Mariners organization from 1977-1985...From 1982-1985 he was Seattle's Triple-A manager.
- An infielder, he played in the major leagues for seven years with the Baltimore Orioles (1968-1970) and Kansas City Royals (1970-1974)...Was a player-coach in Omaha (AAA) in 1975.
- Was a member of the 1969 American League Champion Baltimore Orioles team.
- Was the National Association East's (AAA) All-Star shortstop in 1968.
- · Signed in 1964 with the Baltimore Orioles.
- · Attended UCLA and the University of Missouri, where he studied psychology...Played baseball at UCLA.
- · Graduated from El Segundo (CA) High School, where he was the captain of both the baseball and football teams.
- Bobby lives in Port St. Lucie, FL with his wife, Melody...They have three children: sons, Dan and Benjamin, and daughter, Sarah.

077IF VIRGII SR.

SPECIAL CATCHING INSTRUCTOR

- Starting his 11th season overseeing catching instruction for the Mets Dominican Summer League teams.
- Served as a coach on the major league level for 19 seasons...Coached with the San Francisco Giants (1969-1972, 1974-1975), Montreal Expos (1976-1981), San Diego Padres (1982-1985) and Seattle Mariners (1987-1988).
- Played in the major leagues for eight years with the New York Giants, San Francisco Giants, Detroit Tigers, Kansas City Athletics, Baltimore Orioles and Pittsburgh Pirates.
- Worked as an instructor with the San Francisco Giants and Los Angeles Angels at their academies in the Dominican Republic.
- His son, Ozzie Virgil, Jr., played 11 years in the majors (1980-1990) compiling a .243 batting average with the Phillies, Braves and Blue Jays.
- Ozzie, 85, makes his home with his wife, Stella, in Monte Christi, Dominican Republic...He is a graduate of DeWitt Clinton High School in the Bronx, NY.





Alistin navton

DOMINICAN REPUBLIC ATHLETIC TRAINER

- Joins the Mets as the Athletic Trainer for the Mets Dominican Summer League teams.
- Spent last year as the Athletic Trainer for Gate City High School (VA)...Also worked at Champion Physical Therapy in Kingsport, TN.
- Played third base at King University (TN)...Graduated with a degree in Athletic Training and a minor in coaching...Is currently working on his Masters of Sports Science at East Tennessee State University.
- Austin, 22, lives in Kingsport, TN.



DOMINICAN REPUBLIC STRENGTH & CONDITIONING SUPERVISOR

- Enters his first season as the Dominican Republic Strength & Conditioning Coordinator in 2018...Served as the Strength & Conditioning coach for the DSL Mets (R) team from 2016-2017.
- From 2014-2015, he was a personal trainer at Pump Gym in Santo Domingo, DR...Worked as a personal trainer at Tropical Gym from 2012-2014.
- Received a Sports Nutrition Certification at Palace Gym.
- Angel, 44, is single and resides in Santo Domingo, DR.



DOMINICAN REPUBLIC PHYSICAL THERAPIST

- Begins his first season in the Mets organization.
- Has over 13 years of experience as an outpatient physical therapist.
- From 2006-2008, he served as Latin America Rehabilitation Coordinator for the New York Yankees in the Dominican Republic.
- From 2015-2016, he was a physiotherapist intern for the Real Madrid Soccer Team in Spain.
- Received his Master's in Sports Physiotherapy from Real Madrid School in Spain.
- Jhomelger, 35, and his wife, Carmen Cristina have one son, Miguel Angel.



EQUIPMENT/OPERATIONS MANAGER

- Begins his eighth season with the Mets organization.
- From 2004-2010 was Washington's minor league equipment manager.
- The native of San Diego, CA graduated from San Diego State University with a degree in Economics.
- Began his career working in the clubhouse with the Arizona Diamondbacks as an assistant to Ryan Strefelder.
- "Mully" currently resides in Viera, FL with his wife, Cinthia, daughter, Abril, and son, Brayden.









MINOR LEAGUE ORGANIZATIONAL LEADERS

BATTING LEADERS

1. 2. 3. 4. 5.

BATTING AVERAGE*

BATTINGA	LICAGE	
Rigoberto Terrazas	KNG	.348
Dominic Smith	LV	.330
Wagner Lagrange	KNG/BRK	.330
Amed Rosario	LV	.328
Juan Uriarte	KNG	.305

PITCHING LEADERS



EARNED RUN AVERAGE**

Jaison Vilera	GCL	1.88
Corey Oswalt	BIN	2.28
Briam Campusano	4 teams	2.89
P.J. Conlon	BIN	3.38
Harol Gonzalez	COL/STL	3.53

HOME RUNS

	Travis Taijeron Peter Alonso	LV STL/BNG	25 18
•	Dominic Smith	LV	16
	David Thompson	BIN	16
	Cody Decker	BIN/LV	15



WINS

Corey Oswalt	BIN	12
Andrew Church	STL/BIN	12
Merandy Gonzalez	COL/STL	12
Casey Delgado	BIN	11
Jordan Humphreys	COL/STL	10



RUNS BATTED IN

1.	Travis Taijeron	LV	78
2.	Dominic Smith	LV	76
3.	Jhoan Urena	STL/LV	70
	Dash Winningham	COL	70
5.	David Thompson	BIN	68



SAVES

Cory Burns	BIN/LV	19
Adonis Uceta	COL/STL/BIN	14
Tyler Bashlor	STL/BIN	13
Chasen Bradford	LV	11
Two Tied		8





	STOLLI	1 DAGES	
1.	Champ Stuart	BIN	35
2.	Walter Rasquin	BRK	32
3.	Jacob Zanon	BRK/COL/STL	30
4.	Jose Miguel Medin	na BRK/COL/STL	29
5.	Patrick Biondi	BIN	26





STRIKEOUTS

1.	Nabil Crismatt	STL	142
2.	Corey Oswalt	BIN	119
3.	P.J. Conlon	BIN	108
4.	Harol Gonzalez	COL/STL	100
5.	Andrew Church	STL/BIN	98

^{**}minimum 0.8 IP/team game



AL JACKSON

No one exemplifies the Mets organization more than Al Jackson. Jackson has spent 50 of his 57 years in baseball in a Mets uniform. The lefthander pitched with the Mets from 1962-1965 and from 1968-1969 and still ranks among the team's all-time Top-10 list in shutouts and complete games. He began his Mets coaching career when he retired in 1970. He has worked for the organization in several roles including as an Advisor to the Baseball Operations, was the club's major league bullpen coach from 1999-2000, served as a minor league pitching coordinator, a minor league manager and a minor league pitching coach.

^{*}minimum 2.7 plate appearances/team game

2018 MINOR LEAGUE AFFILIATES

Club/League/GM Contact Info LAS VEGAS 51s

Pacific Coast League (AAA) **GM:** Chuck Johnson

GM Phone: (702) 943-7200

BINGHAMTON RUMBLE PONIES

Eastern (AA) AGM: John Bayne

GM Phone: (607) 722-3866

ST. LUCIE METS

Florida State (A) GM: Traer Van Allen GM Phone: (772) 871-2100

COLUMBIA FIREFLIES

South Atlantic (A) GM: John Katz

GM Phone: (803) 726-4487

BROOKLYN CYCLONES

New York-Penn (A) GM: Kevin Mahoney GM Phone: (718) 382-2607

KINGSPORT METS

Appalachian (R) GM: Brian Paupeck GM Phone: (423) 224-2626

GULF COAST LEAGUE METS

Gulf Coast (R) **GM:** Ronny Reyes GM Phone: (772) 871-2160

SANTO DOMINGO METS 1

Dominican Summer (R) **GM:** Juan Henderson GM Phone: (809) 707-1618

SANTO DOMINGO METS 2

Dominican Summer (R)

Manager & Coaches

Tony DeFrancesco (Manager) Glenn Abbott (Pitching Coach) Joel Chimelis (Hitting Coach) Jeremy Accardo (Bullpen Coach)

Luis Rojas (Manager) Frank Viola (Pitching Coach) Valentino Pascucci (Hitting Coach) Luis Rivera (Bench Coach)

Chad Kreuter (Manager) Marc Valdes (Pitching Coach) Joel Fuentes (Hitting Coach)

Pedro Lopez (Manager) Jonathan Hurst (Pitching Coach) Ender Chavez (Hitting Coach)

Edgardo Alfonzo (Manager) Royce Ring (Pitching Coach) Marlon Anderson (Hitting Coach) David Davalillo (Coach)

Sean Ratliff (Manager) Josue Matos (Pitching Coach) Delwyn Young (Hitting Coach)

Jose Carreno (Manager) Ariel Prieto (Pitching Coach) Rafael Fernandez (Hitting Coach)

Troy Rooney (Development Coach)

Manny Martinez (Manager) Francis Martinez (Pitching Coach) Leo Hernandez (Hitting Coach) Carlos Capellan (Infield Coach) Alejandro Bautista (Coach) Alberto Castillo (Catching Instructor)

Yucarybert De La Cruz (Manager) Rafael Roque (Pitching Coach) Benjamin Marte (Pitching Coach) Gilbert Gomez (Hitting Coach) Lillian Castro (Infield Coach) Pedro Reyes (Coach) Carlos Capellan (Coach)

Grant Hufford (Athletic Trainer) Josh Fields (Strength & Conditioning) Giovanni D'Onza (Assistant Trainer)

Bob Grimes (Athletic Trainer) Kory Wan (Strength & Conditioning)

Kiyoshi Tada (Athletic Trainer) Alex Tavarez (Strength & Conditioning) Sabrina Gomez (Mental Skills Coach)

Hiroto Kawamura (Athletic Trainer) Tanner Miracle (Strength & Conditioning) Josh Kozuch (Mental Skills Coach)

Daichi Arima (Athletic Trainer) Sam Nickelsen (Strength & Conditioning)

Daichi Arima (Athletic Trainer) John Perry (Strength & Conditioning)

Anthony Olivieri (Athletic Trainer) Seth Gregorich (Strength & Conditioning) Derek Swartout-Mosher (Mental Skills Coach)

Juan Jose De Los Santos (Athletic Trainer) Frank Galvez (Strength & Conditioning)

Antonio Sosa (Athletic Trainer) Ismael Campusano (Strength & Conditioning)

LAS VEGAS 51S (AAA) | PACIFIC COAST LEAGUE

ADDRESS: 850 Las Vegas Boulevard North, Las Vegas, NV 89101

PHONE: (702) 943-7200 WEBSITE: lv51.com

TWITTER: @LasVegas51s **AFFILIATE SINCE: 2013** 2017 STERLING AWARD WINNER: Amed Rosario (IF)

2017 PCL MID-SEASON ALL-STARS: Amed Rosario (IF)





STADIUM (CAP.): Cashman Field (9,334)

DIMENSIONS: LF (328), CF (433), RF (328)

SURFACE: Natural Grass

TONY DEFRANCESCO MANAGER



- Named the Manager of Las Vegas on January 9, 2018. From 2011-2017 he was the manager for the Houston Astros Triple-A teams in Oklahoma City (2011-2014) and Fresno (2015-2017).
- The 2018 season will be his 35th year as a player, coach or manager in professional baseball.
- His Astros' Triple-A teams went 532-463 (.535) while posting a winning year in each of his last six seasons.
- In 2015, he was named Baseball America's Minor League Manager of the Year after leading Fresno (AAA) to its first Pacific Coast League Championship in franchise history as well as its first Triple-A National Championship...During the regular season, the Grizzlies captured their first division title since 1998, going 84-59.
- In 14 seasons as a manager in the Pacific Coast League, his clubs have won eight division titles, four PCL Championships and two Triple-A National Championships...DeFrancesco is just three victories shy of reaching 1,000 wins in the PCL.
- Named the interim manager of the Houston Astros on August 19, 2012... Over their final 41 games, the Astros went 16-25...They were 15-15 over their last 30 games of the season.
- Prior to joining the Astros organization in 2011, DeFrancesco spent 19 years in the Athletics organization, serving 16 years as a manager in the club's minor league system (1994-2007) and one season as the A's major league third-base coach (2008).

MANAGERIAL CAREER						
Year	Org.	Affiliate	Record			
1994	OAK	AZL Athletics (R)	32-24			
1995	OAK	So. Oregon (A)	33-43			
1996	OAK	So. Oregon (A)	29-47			
1997	OAK	Visalia (A)	71-69			
1998	OAK	Visalia (A)	67-73			
1999	OAK	Midland (AA)	74-66			
2000	OAK	Midland (AA)	70-69			
2001	OAK	Midland (AA)	71-69			
2002	OAK	Midland (AA)	75-64			
2003	OAK	Sacramento (AAA)	92-52			
2004	OAK	Sacramento (AAA)	79-65			
2005	OAK	Sacramento (AAA)	80-64			
2006	OAK	Sacramento (AAA)	78-66			
2007	OAK	Sacramento (AAA)	84-60			
2009	OAK	Sacramento (AAA)	86-57			
2010	OAK	Sacramento (AAA)	79-65			
2011	HOU	Okla. City (AAA)	64-72			
2012	HOU	Okla. City (AAA)	78-65			
	HOU	Houston (MLB)	16-25			
2013	HOU	Okla. City (AAA)	82-62			
2014	HOU	Okla. City (AAA)	74-70			
2015	HOU	Fresno (AAA)	84-59			
2016	HOU	Fresno (AAA)	73-70			
2017	HOU	Fresno (AAA)	77-65			
Totals		23 seasons	1648-1441			

MANACEDIAL CAREER

- During his first run as manager of Triple-A Sacramento (2003-2007), he guided the team to six first-place finishes and three PCL Championships (2003-2004 and 2007), including a National Championship over Richmond in the 2007 Bricktown Showdown.
- Named the PCL Manager of the Year in 2003 after the River Cats posted a 92-52 regular season record while going 6-0 in the postseason en route to the PCL Championship.
- Made his managerial debut in 1994 with the Arizona League Athletics and spent the next two seasons as the manager of short-season Southern Oregon (A).
- Spent the 1997-998 seasons with Visalia (A) of the California League where he lead the Oaks to consecutive playoff appearances.
- Managed Midland (AA) of the Texas League from 1999-2002.
- A catcher during his playing days, he played eight seasons in the minor leagues with Boston (1984-1987) and Cincinnati (1988-1991).
- A 1981 graduate of Suffern High (NY), DeFrancesco played three seasons at Seton Hall University and was drafted in the ninth round by the Boston Red Sox in 1984.
- Makes his offseason home in Mesa, AZ with his wife, Adriene and his two children, Anthony IV and Genevive.

GIFNN ABBOTT PITCHING COACH



- Enters his eighth season with the New York Mets organization and his first as the pitching coach with Las Vegas...Spent the last six seasons as the pitching coach of Binghamton (AA) of the Eastern League...Was the pitching coach for Savannah (A) of the South Atlantic League in 2011.
- A member of the San Diego Padres' system before joining the Mets...Was the pitching coach for San Antonio (AA) of the Texas League in 2010 and 2007...Served in the same role with Portland (AAA) of the Pacific Coast League in 2008 and 2009 and with Mobile (AA) of the Southern League in 2006.
- Was a pitching coach in the Texas Rangers system from 2003-2005.
- Spent 13 seasons as a coach in Oakland's organization, 1990-2002.
- Made his coaching debut with the Mets in 1985 with Little Falls (A) of the New York-Penn League and stayed with the organization through the 1989 season.
- Played 11 years in the majors with Oakland (1973-1976), Seattle (1977-1981, 1983) and Detroit (1983-1984).
- On September 28, 1975 appeared in the first four-pitcher, no-hitter in major league history, combining with Vida Blue, Paul Linblad and Rollie Fingers against the Angels on the final day of the regular season.
- A native of North Little Rock, AR, Abbott attended the State College of Arkansas and currently resides in North Little Rock, AR with his wife Patti...The couple has three children, Todd, Jeff and Amy and are grandparents to five grandsons and five granddaughters.

JOEL CHIMELIS HITTING COACH



- Begins his first season in the Mets organization after spending 12 years in the Astros
 organization...Spent the last two years as the hitting coach at Corpus Christi (AA) of the Texas
 League.
- Also worked as a hitting coach with Corpus Christi in 2012, Quad Cities (A) of the Midwest League from 2013-2016, Lexington (A) of the South Atlantic League in 2011 and Tri-City (A) of the New York-Penn League from 2006-2010.
- Was a hitting coach in the Montreal Expos/Washington Nationals organization in 2004-2005 with Savannah (A) of the South Atlantic League.
- Served as a hitting coach for the Puerto Rican Winter League champions Cangrejeros de Santurce in 2014.
- Drafted in the 11th-round of the 1988 draft by Oakland...A middle infielder, he spent eight minor league seasons
 with the Athletics, Giants and Mets...Played 25 games for the Mets' Norfolk affiliate in the International League in
 1996.
- Also played in Mexico, Puerto Rico, Taiwan, Korea and Canada.
- Was born in Brooklyn and played baseball at Howard Junior College (TX) and for the University of Texas in 1988...
 Named to the 1988 NCAA Central Region team.
- Resides in Orlando, FL with is wife, Carmen, and three daughters Adriana, Nicole and Gabriela.

JEREMY ACCAROO BULLPEN COACH



- Enters his second season in the Mets organization and his first as the bullpen coach for Las Vegas...Was the pitching coach for the GCL Mets (R) in 2017.
- Spent eight seasons in the major leagues with San Francisco (2005-2006), Toronto (2006-2010), Baltimore (2011), Cleveland (2012) and Oakland (2012)...Went 10-20 with a 4.30 ERA and 38 saves in 262 career games during his major league career.
- Last pitched in affiliated baseball with Syracuse (AAA) of the International League in the Washington Nationals organization in 2013...Went to Spring Training with Arizona in 2015.
- · Was originally signed by the San Francisco Giants as an non-drafted free agent in 2003 after
- playing college ball at Illinois State University...Returned to Illinois State in 2016 to finish his degree.
- Served as a summer coach for the Chandler Bats world team in 2015.
- Was an assistant coach for SUV 1 baseball team in 2016.
- Jeremy, 36, and his wife, Carly, have two daughters, Leighton and Leeanne, and two sons, Larson and Locke.

GRANT HUFFORD ATHLETIC TRAINER



- Joins the Mets after spending the previous 10 years as an athletic trainer in the Astros system...
 He spent 2015-2017 as a trainer with Double-A Corpus Christi in the Texas League.
- Was named the Texas League Athletic Trainer of the Year in 2016 and was named the California League Trainer of the Year in 2013.
- Worked as a trainer for Lancaster (A) of the California League from 2013-2014, Lexington (A) of the South Atlantic League in 2011-2012 and Greeneville (R) of the Appalachian League from 2008-2010.
- Before joining the Astros, he worked for the Lawrence Orthopedic Surgery Clinic in Lawrence, KS, while also serving as the athletic trainer at Baldwin High School.
- Received his bachelor's degree in arts with an emphasis in athletic training from Benedictine College (KS)...Has an ART certification for upper extremities, massage therapy degree and is certified SFMA Level 1.
- · Lives with his wife, Jennifer and their daughters Genevieve and Emersyn.

INSH FIELDS STRENGTH & CONDITIONING COACH



- Enters his second season in the Mets organization as the strength coach for Las Vegas (AAA) of the Pacific Coast League.
- Was a strength coach in the Angels system from 2009-2015...Worked with Little Rock (AA) of the Texas League in 2009 and Salt Lake (AAA) from 2010-15.
- Served as a strength intern with Lexington (A) of the South Atlantic League in the Houston Astros organization from 2007-2008.
- Received his bachelor of sciences degree in athletic training from Emory & Henry College in 2005 where he also played third base for the baseball team.
- Earned his master's degree in nutritional sciences from the University of Kentucky in 2008.
- · Originally from Honaker, VA, Josh makes his offseason home in Johnson City, TN and has a son, Wyatt.
- Enjoys mountain biking in his free time.

GIOVANNI D'ONZA ATHLETIC TRAINER



- Enters his fifth season in the Mets organization and his first as the Assistant Athletic Trainer in Las Vegas...Spent the 2017 season as the Athletic Trainer with Brooklyn (A).
- Was the Athletic Trainer at Kingsport (R) in 2016 and the GCL Mets (R) in 2015.
- Started his Mets career in 2014 as the Dominican Republic Athletic Training Coordinator.
- Served as the athletic trainer for Team Italy in the 2017 World Baseball Classic and served as an athletic trainer for Pakistan in the 2016 World Baseball Classic Qualifier.
- Was a student trainer for the baseball team at Seton Hall University in 2012 and worked for the Wagner College (NY) baseball team in 2011.
- · Received his Master's degree from Seton Hall in 2012 and his B.S. in English from Boston College in 2010.

2017 METS DRAFT PICKS					S			
Listed b	elow are t	he draf	t picks	the Mets	signed from th	neir 2017 dr	aft class.	
Player	Pos.	B/T	Ht.	Wt.	Birthdate	Round	Pick #	Signed
David Peterson	LHP	L/L	6-6	240	9/3/95	1	20	7/7/17
Mark Vientos	IF	R/R	6-4	185	12/11/99	2	59	6/26/17
Quinn Brodey	OF	L/L	6-1	200	12/1/95	3	97	6/25/17
Tony Dibrell	RHP	R/R	6-3	190	11/8/95	4	127	6/19/17
Matt Winaker	OF	L/L	6-1	195	11/29/95	5	157	6/25/17
Marcel Renteria	RHP	R/R	5-11	185	9/27/94	6	187	6/19/17
Conner O'Neil	RHP	R/R	6-2	195	9/25/94	7	217	6/19/17
Trey Cobb	RHP	R/R	6-1	190	6/24/94	8	247	6/19/17
Cannon Chadwick	RHP	R/R	6-0	195	12/2/94	9	277	6/19/17
Stephen Villines	RHP	R/R	6-2	175	7/15/95	10	307	6/19/17
Jack Schneider	OF	R/R	6-0	190	1/22/98	11	337	7/4/17
Bryce Hutchinson	RHP	R/R	6-6	245	10/21/98	12	367	7/15/17
Nate Peden	RHP	R/R	6-4	170	10/16/98	13	397	6/19/17
Dylan Snypes	IF	L/R	6-2	180	5/1/96	15	457	6/19/17
Raphael Gladu	OF	L/R	6-2	195	6/23/95	16	487	7/5/17
Carl Stajduhar	IF	R/R	6-1	215	4/29/96	18	547	6/19/17
Yadiel Flores	RHP	R/R	6-2	165	7/31/99	20	607	6/26/17
Aaron Ford	LHP	L/L	5-11	190	9/9/94	21	637	6/19/17
Joshua Payne	RHP	R/R	6-6	260	10/3/94	22	667	6/19/17
Jose Sierra	LHP	L/L	6-3	190	2/22/96	23	697	6/19/17
Joe Cavallaro	RHP	R/R	6-4	190	7/19/95	24	727	6/19/17
Gavin Garay	IF	R/R	6-2	205	6/18/97	26	787	6/19/17
Billy Oxford	RHP	R/R	6-1	215	10/22/95	27	817	6/19/17
Jeremy Vasquez	IF	L/L	6-1	205	7/17/96	28	847	6/19/17
Liam McCall	RHP	R/R	6-4	180	2/19/99	29	877	6/19/17
Ryan Selmer	RHP	R/R	6-8	220	5/20/94	31	937	6/19/17
Kyle Wilson	RHP	R/R	6-1	185	9/27/96	35	1057	7/21/17
Robby Kidwell	С	L/R	6-3	200	10/21/97	36	1087	6/19/17
Noah Nunez	RHP	R/R	6-4	210	12/28/98	39	1177	6/19/17
Ronnie Taylor, Jr	RHP.	R/R	6-3	220	10/6/98	40	1207	7/7/17

BINGHAMTON RUMBLE PONIES (AA) | EASTERN LEAGUE

ADDRESS: 211 Henry St., Binghamton, NY 13901

PHONE: (607) 722-3866 WEBSITE: bingrp.com TWITTER: @RumblePoniesBB

AFFILIATE SINCE: 1992 2017 STERLING AWARD WINNER: Luis Guillorme (IF)

2017 EL MID-SEASON ALL-STARS: P.J. Conlon (LHP), Luis Guillorme (IF), Tomas Nido (C), Corey Oswalt (RHP) and Kevin Taylor (OF)





STADIUM (CAP.): NYSEG Stadium (6,012)

DIMENSIONS: LF (330), CF (400), RF (330)

SURFACE: Natural Grass

IIIS ROJAS MANAGER



- Enters his second season as the manager for Binghamton (AA) of the Eastern League and 13th with the Mets organization.
- Led Binghamton to a playoff berth in 2017.
- Managed St. Lucie (A) of the Florida State League from 2015-16...Led St. Lucie to a second-half Florida State League South Division title in 2016...Was St. Lucie's first appearance in the playoffs since 2012 and first second-half title since 2007.

MANAGERIAL CAREER								
Year	Org.	Affiliate	Record					
2011	NYM	GCL Mets (R)	27-29					
2012	NYM	Savannah (A)	69-67					
2013	NYM	Savannah (A)	77-61					
2014	NYM	Savannah (A)	85-51					
2015	NYM	St. Lucie (A)	68-70					
2016	NYM	St. Lucie (A)	74-61					
2017	NYM	Binghamton (AA)	85-54					
Totals		Seven seasons	485-393					

- Led the Leones del Escogido to a Dominican Winter League championship in 2015-16.
- Managed Savannah (A) of the South Atlantic League for three seasons from 2012-2014...Guided Savannah to the South Atlantic League championship in 2013...Was named the South Atlantic League Manager of the Year in 2014.
- Managed the Gulf Coast Mets (R) in 2011.
- In 2010 was a coach for Savannah (A)...Served in the same capacity from 2008-2009 with the Gulf Coast Mets (R).
- Spent 2007 as a coach with the Mets Dominican Summer League team.
- Played with the Baltimore Orioles, Florida Marlins and Montreal Expos/Washington Nationals minor league systems from 1999-2005.
- Luis makes his offseason home in Santo Domingo, DR wife his wife, Laura, and son, Luis Felipe.

ANK VINLA PITCHING COACH



- Enters his first season as the pitching coach with Binghamton (AA)...Spent the last four seasons (2014-2017) as the pitching coach for Las Vegas (AAA).
- Served as pitching coach for Savannah (A) of the South Atlantic League from 2012-2013 and for Brooklyn (A) of the New York-Penn League in 2011.
- Inducted into the College Baseball Hall of Fame on June 29, 2015...Went 26-2 with a 1.67 ERA in three seasons at St. John's.
- Was the manager of Leesburgh in the Florida Collegiate Summer League from 2008-2010, leading them to the FCSL championship in 2009 and the championship game in 2010.
- Coached at Lake Highland Prep in Florida from 1998-2007.
- Nicknamed "Sweet Music" went 176-150 with a 3.73 ERA over 15 seasons with the Minnesota Twins (1982-1989), New York Mets (1989-1991), Boston Red Sox (1992-1994), Cincinnati Reds (1995) and Toronto Blue Jays (1996).
- The three-time All-Star went 20-12 with a 2.67 ERA for the Mets in 1990.
- Was a member of the 1987 World Series Champion Minnesota Twins and was the World Series MVP...Won the Cy Young Award in 1988, going 24-7 with a 2.64 ERA.
- Frank was born in East Meadow, NY and attended St. John's University...His wife, Kathy, breeds and trains horses at their Sweet Music Farm in Orlando, FL...They have three children; Frank III, who pitched in the Chicago White Sox organization, Brittany, who was in the 2012 Olympics in platform diving and a two-time NCAA champion from the University of Miami, and Kaley who played Division I volleyball at Winthrop University and is currently an assistant coach at Davidson College.

VAI FNTIND PASCUCCI HITTING COACH



- Begins his fifth year coaching in the Mets' system, second in Binghamton, after spending the 2016 season as the hitting coach at St. Lucie (A)...Was with Savannah (A) of the South Atlantic League from 2014-2015 following his retirement after the 2013 season.
- Played with the Independent League Camden Riversharks in the Atlantic League and with the Reynosa Broncos in the Mexican League in 2013.
- Appeared in 10 games with the Mets in 2011, hitting one home run...Played in 32 games with the Montreal Expos in 2004, including the final game in Expos history on October 3, 2004 at Shea Stadium...Was selected in the 15th-round of the 1999 draft by Montreal.
- Was a 2012 All-Star with Buffalo (AAA) of the International League and won the International League Home Run Derby during the festivities...From 2010-2012, he hit 55 home runs for the Mets' Triple-A affiliate. Buffalo.
- Played for Bobby Valentine for the Chiba Lotte Marines in Japan's Pacific League...Helped Chiba Lotte capture the 2005 championship.
- · Valentino, 39, combined to hit 281 home runs over 13 minor league seasons.

LUIS RIVERA BENCH COACH



- Embarks on his first season as the bench coach at Binghamton (AA)...Was the manager of Kingsport (R) of the Appalachian League from 2015-2017...Has been with the Mets organization since 2010.
- Spent three seasons as the short-season Hitting Coordinator (2012-2014)...Also served as a hitting coach at Binghamton (AA) in 2014 when the Binghamton squad won the Eastern League championship.
- Served as hitting coach for Kingsport in 2011.
- Split the 2010 season in Savannah (A) of the South Atlantic League and Kingsport, serving as a player/coach in Savannah and infield coach for Kingsport.
- Was a middle infielder playing in the minor leagues for the Mets and Chicago Cubs from 2005-2010, making it as high as Buffalo (AAA) of the International League in 2009.
- · Luis resides in Miami with his wife, Jessica, and son Mateo Rivera.

BOB GRIMES ATHLETIC TRAINER



- Enters his third season in the Mets organization and his third as the athletic trainer with Binghamton.
- In 2015, Grimes worked in clinic outreach in Murphy, NC.
- Served as an athletic trainer in the Chicago Cubs system for 27 years from 1985-2002 and 2004 2012.
- Worked at Harris Medical Group in Western North Carolina from 2013-2015.
- Has worked as an athletic trainer in the Venezuelan Winter League in each of the last 12 years.
- Earned his bachelor's degree in athletic training from Central Washington University in Ellensburg, WA in 1981.
- Bob makes his offseason home with is wife, Neriannys Fajardo Grimes, and son, Ignacio Jose Grimes.

KNRY WAN STRENGTH & CONDITIONING COACH



- Enters his fifth season with the Mets and second with Binghamton (AA) of the Eastern League...
 Held the same role with St. Lucie (A) of the Florida State League in 2016.
- Served in the same capacity with Savannah (A) of the South Atlantic League in 2015 and with Kingsport (R) in the Appalachian League in 2014.
- Prior to joining the Mets, worked as a strength and conditioning coach at Saint Leo University
 working primarily with the baseball program and both Men's and Women's Tennis programs.
- Graduated in 2013 with a B.A. in Psychology from Saint Leo University.
- Recognized as a Certified Strength and Conditioning Specialist through the National Strength & Conditioning Association.
- Resides in Tampa, FL.

ST. LUCIE METS (A) | FLORIDA STATE LEAGUE

ADDRESS: 525 NW Peacock Blvd, Port St. Lucie, FL 34986

PHONE: (772) 871-2100 2017 STERLING AWARD WINNER: Jhoan Urena (IF) **AFFILIATE SINCE: 1988**

WEBSITE: stluciemets.com

2017 FSL MID-SEASON ALL-STARS: Tyler Bashlor (RHP), Wuilmer Becerra (OF), Jeff Diehl (IF), Patrick Mazeika (C), J.C. Rodriguez (IF) and Jhoan Urena (IF)





STADIUM (CAP.): First Data Field (7,000)

DIMENSIONS: LF (338), CF (410), RF (338)

TWITTER: @stluciemets

SURFACE: Natural Grass

Record

28-25

63-75

91-100

MANAGERIAL CAREER

Affiliate

Modesto (A)

St. Lucie (A)

Two Seasons

Year

2006

2017

Totals

Org.

COL

NYM

CHAN KREUTER MANAGER



- Enters his second season as the manager for St. Lucie (A) of the Florida State League and his second in the New York Mets organization.
- Played 16 years as a catcher in the major leagues from 1988-2003... Made his major league debut on September 14, 1988 with Texas and went 2-5 with a home run and three RBI vs. Oakland... Remained with Texas through the 1991 season.
- Signed with the Detroit Tigers in 1992 and enjoyed his best season offensively in 1993 while with the Tigers...Batted a career-high .286 (107-374) with a career-best 23 doubles, three triples, 15 home runs and 51 RBI in a career-high 119 games.
- Also spent time with Seattle (1995), Chicago-AL (1996-1998), Anaheim (1997-1998), Kansas City (1999), Los Angeles-NL (2000-2002)...Finished his career with Texas in 2003.
- Was behind the plate for 892 games in his major league career...Caught 36 percent (260-713) of basestealers in his career
- Became the Director of Operations for the University of Southern California baseball team in 2005.
- Managed the Modesto Nuts (A) of the California League in the Colorado Rockies organization to start the 2006 season before being named the head coach at USC in June of 2006...Was the fourth baseball coach at USC in 77 vears when he was hired.
- Was 111-117 in four seasons as the USC head coach from 2007-2010.
- Worked in the Arizona Diamondbacks organization as the minor league field coordinator in 2011.
- Was selected in the fifth-round of the 1985 First-Year Player Draft out of Pepperdine University.
- Chad, 53, was born in Greenbrae, CA and now makes his home in Santa Barbara, CA with his wife, Kelly...They have two sons, Caden and Cole...Caden was drafted by Arizona Diamondbacks out of high school but did not sign and played collegiately at USC and Miami...He played two seasons in the Padres organization and is the head varsity coach at St. Monica High School...Cole is currently a junior at UC Irvine (CA).

VALDES PITCHING COACH



- Begins his 12th year in the New York Mets organization and his third year in St. Lucie...Spent the 2014 season in Savannah (A) of the South Atlantic League for his second consecutive season after also serving as the pitching coach in Savannah from 2009-2010.
- From 2012-2013 was the pitching coach for Brooklyn (A) of the New York-Penn League...Was in the same role for Binghamton (AA) of the Eastern League in 2011.
- In 2007-2008, he coached at Kingsport (R) of the Appalachian League.
- Pitched in the major leagues for six seasons (1995-2001) with the Florida Marlins, Montreal Expos and Atlanta Braves...In 144 games (22 starts), he compiled a 12-15 record with four saves and a 4.95 ERA.
- From 2002-2004, he pitched in the Japanese Professional League...In 2002, he was with Hanshin and was with Chunichi from 2003-2004
- Was the Marlins number one draft pick in 1993.
- Left school as the University of Florida's all-time leader in wins (31) and innings (394.2) and ranked second in strikeouts (351) after playing for the Gators from 1990-1993.
- Marc, 46, is single and from Tampa, FL.

INFL FUENTES HITTING COACH



- Begins his 12th year in the New York Mets organization and returns to St. Lucie where he was
 the hitting coach from 2010-2011 and 2014-2015...Was the hitting coach with Columbia (A) from
 2016-2017...From 2012-2013, was the hitting coach with Savannah (A) of the South Atlantic
 League.
- Served in the same role with Brooklyn (A) of the New York-Penn League in 2008 and 2009...
 Began his Mets career as a coach with Savannah in 2007.
- Signed with the San Francisco Giants in 1997 and played in their organization until 2003, advancing to Double-A.
- Organized baseball clinics in Vega Baja, PR for children 7-11 years old in 2006.
- Joel, 41, and his wife, Edimaris, have a daughter, Joelimaris (12/16/06).

KIYOSHI TADA ATHLETIC TRAINER



- Begins his eighth season with the Mets organization and his first as the Athletic Trainer with St.
 Lucie...Was the head athletic trainer with Columbia (A) of the South Atlantic League from 2016-2017
- Spent 2015, as well as 2011, with Brooklyn (A) of the New-York Penn League.
- Was with Kingsport (R) of the Appalachian League from 2012-2014.
- Spent the 2010 season as the athletic trainer for the Arizona Royals (R) of the Arizona League...
 Spent the 2009 campaign in the same role with the Arizona Mariners (R) of the Arizona League.
- Received his B.S. from Colorado State University-Pueblo in 2007...Graduated with an M.S. from California University of Pennsylvania in 2008.
- Is a certified Muscle Activation Technique Specialist, Performance Enhancement Specialist and Speed and Explosion Specialist.
- · Kiyoshi, 34, currently resides in Aichi, Japan.

ALEX TAVAREZ STRENGTH & CONDITIONING COACH



- Begins his fifth season with the Mets and his second with St. Lucie...Served as the Strength and Conditioning coach at Columbia (A) of the South Atlantic League in 2016.
- Was the Strength and Conditioning Coach for Scottsdale during the 2016 Arizona Fall League.
- Spent 2014-2015 as the Strength and Conditioning Coach with the Gulf Coast Mets (R).
- Served as the Strength and Conditioning Coach with St. Leo University (FL) in 2013.
- Graduated from Florida Atlantic University in 2013 with a B.S. in Exercise Science and Health Promotion....Is certified by the CSCS, RSCC, USAW AND USATF.
- Alex, 28, lives in Davie, FL.

SABRINA GOMEZ MENTAL SKILLS COACH



- Begins her second season as the mental skills coach with St. Lucie (A) of the Florida State League and her third in the Mets organization...Was an intern with the GCL Mets (R) in 2016.
- Received her master's degree in sport psychology from Barry University in Miami, FL.
 Is a third degree black belt in Tae Kwon Do.
- Sabrina, who was born in the Dominican Republic, moved to Miami when she was four years old and now makes her offseason home in Miami.

COLUMBIA FIREFLIES (A) | SOUTH ATLANTIC LEAGUE

ADDRESS: 1640 Freed Street, Columbia, SC 29201

PHONE: (803) 726-4487 WEBSITE: columbiafireflies.com TWITTER: @ColaFireflies
AFFILIATE SINCE: 2016 2017 STERLING AWARD WINNER: Jordan Humphreys (RHP)

2017 SAL MID-SEASON ALL-STARS: Merandy Gonzalez (RHP), Jordan Humphreys (RHP),

Michael Paez (IF), Max Kuhns (RHP), Adonis Uceta (RHP) and Dash Winningham (IF)



MANAGERIAL CAREER

Affiliate

Savannah (A)

Pulaski (R)

AZL Rangers (R)

AZL Rangers (R)

AZL Rangers (R)

AZL Rangers (R)

Kingsport (R)

Brooklyn (A)

Savannah (A)

St. Lucie (A)

Binghamton (AA)

Binghamton (AA)

Binghamton (AA)

Binghamton (AA)

Binghamton (AA)

Las Vegas (AAA)

16 seasons

Record

31-33

38-18

32-24

22-34

33-30

45-30

72-68

68-74

86-55

83-59

77-64

63-77

56-86

865-826

75-64

27-29

54-82

Year

2001

2002

2003

2004

2005

2007

2008

2009

2010

2011

2012

2013

2014

2015

2016

2017

Totals

Org.

TEX

TFX

TEX

TFX

TEX

TEX

NYM



STADIUM (CAP.): Spirit Communications Park (10.000) DIMENSIONS: LF (319), CF (400), RF (330) SURFACE: Natural Grass

PEDRO LOPEZ MANAGER



- Enters his 11th season with the Mets organization and his first as the manager at Columbia...Was the manager at Las Vegas (AAA) in 2017.
- Spent 2012-2016 as the manager at Binghamton (AA) of the Eastern League...Led the club to an EL Championship in 2014.
- Inducted into the Binghamton Baseball Shrine in September of 2015 after becoming the all-time winningest manager in team history.
- Named the 2013 Eastern League Manager of the Year after leading Binghamton to a franchise-record 86 wins and a trip to the postseason.
- Served as the manager of St. Lucie (A) of the Florida State League in 2011 and Savannah (A) of the South Atlantic League in 2010.
- Led Brooklyn (A) of the New York-Penn League to the playoffs in 2009...Started his Mets career as a coach with Savannah in 2008... Assumed Kingsport managerial duties in mid-2008.
- Managed and coached in the Texas Rangers' system from 2000-2007...
 Was a manager for the AZL Rangers (R) from 2003-05 and 2007 and at
 - Pulaski (R) in 2002...Served as a hitting coach with Bakersfield (A) in 2006 and a coach with Savannah (A) in 2001.
- Attended Arizona Western College in Yuma, Arizona.
- Was a 21st-round draft pick of the San Diego Padres in 1988...Spent six seasons in the Padres organization, making it as high as Las Vegas (AAA) of the Pacific Coast League...Spent two years with the Milwaukee Brewers organization beginning in 1995 before ending his playing career with the Houston Astros in 2000.
- Pedro, 49, and his wife, Gladys, have twins, Leslian Marie and Lainey Marie, and make their home in Toa Baja, PR.

JONATHAN HURST PITCHING COACH



- Begins his 13th season as a pitching coach in the Mets organization and his third in Columbia
 (A) of the South Atlantic League...Also served as the pitching coach with the Mets Sally League
 affiliate in Savannah from 2007-08.
- Spent 2009-2015 with Kingsport (R) of the Appalachian League.
- Appeared in seven games for the New York Mets in 1994...Also pitched for the Montreal Expos in 1992.
- Spent the 1993 campaign with the Dodgers Triple-A affiliate in Albuquerque.
- He pitched in the Mexican League from 1995 through July of 1998...After leaving Mexico, he joined the Oklahoma Red Hawks (AAA) of the Pacific Coast League in the Texas Rangers' organization...Pitched in
- Taiwan for two-and-a-half years through 2000 following his stint in Oklahoma.

 Pitched in Japan in 2001 and went back to Taiwan from 2002-2005.
- Jonathan, 51, lives in Spartanburg, SC with his wife Teresa Chang...Has three sons: Jonathan, Jr., Kristian, and Davian.

FNNFR CHAVEZ HITTING COACH



- Embarks on his first season as the hitting coach for Columbia (A) of the South Atlantic League...
 Spent the last two seasons as the hitting coach for Kingsport (R) of the Appalachian League.
- Spent three seasons in the same role with the GCL Mets (R) from 2013-2015.
- From 2011-2012 he was the hitting coach for the DSL Mets (R).
- Played in the minor leagues for the Colorado Rockies organization from 1998-2001, New York Mets 2002-2003 and 2008 and the Montreal Expos from 2004-2007.

In 2000 he was named the MVP of the Pioneer League.

- Helped St. Lucie (A) win the Florida State League Championship in 2002.
- Played for Navegates de Magallanes of the Venezuelan Winter League from 1998-2006 and Bravos de Margarita 2007-2008.
- Worked in the Liga Paralela de Beisbol in Venezuela (Venezuelan League minors) as a coordinator for the Bravos de Margarita Paralela League affiliate in 2013 and a manager for Navegantes' Paralela team affiliate in 2014.
- Was an assisstant hitting coach with Navegantes during the 2016-17 offseason.
- Brother of former Mets outfielder Endy Chavez.
- Ender and his wife, Andrea, reside in Valencia, VZ with their children: Ender Jr., Daniel, Denisse and Delanys.

HIROTO KAWAMURA ATHLETIC TRAINER



- Begins his third season with the Mets organization and first with Columbia (A)...Worked as the athletic trainer for the GCL Mets (R) in 2017
- Spent the 2016 season as the Mets Dominican Republic Athletic Training Coordinator.
- · Was an intern with EXOS in 2015, the Boston Red Sox' affiliate in Pawtucket (AAA) in 2012.
- · Worked as an athletic trainer for the baseball team at Texas State University from 2013-2015.
- Served as an athletic trainer with Fresno (AAA) of the Pacific Coast League in the San Francisco Giants' organization from 2010-2011.
- Received his master's degree in post professional athletic training from Texas State University and his bachelor of sciences degree in athletic training and exercise science from Southern Illinois University Carbondale.
- Is a certified athletic trainer, licensed athletic trainer, corrective exercise specialist and Graston Technique specialist.
- · Hiroto, 31, currently resides in Yamagata, Japan.

IANNER MIRACLE STRENGTH & CONDITIONING COACH



- Begins his second season as the strength coach with Columbia and his third season in the New York Mets organization.
- Held the same position with the Gulf Coast League Mets (R) in 2016.
- Prior to joining the Mets, Miracle worked as the Director of Strength and Conditioning Operations for baseball at Webber International University in Babson Park, FL.
- Played two years of college football as an outside linebacker with his first season coming at Butler Community College in El Dorado, KS...His second season came at the University of Nebraska-Omaha.
- Received his bachelor of sciences degree from the University of Kansas in 2014.
- Is certified by USA Weightlifting as a Sport Performance Coach and as a CSCS by the National Strength and Conditioning Association (NSCA).
- Tanner, 26, makes his offseason home in Florida.

JOSH KOZUCH MENTAL SKILLS COACH



- Begins his third season with the Mets and his second with Columbia...Was an intern with the
 Mets in 2016, serving as the mental skills coach with Kingsport (R) of the Appalachian League.
- Played four seasons of college baseball as a catcher between Oakland University (MI) and Saginaw Valley State University (MI)...Graduated from Saginaw Valley State with a bachelor of sciences degree in biology.
- · Coached American Legion baseball with Midland Berryhill (MI) for two seasons.
- Received his master's degree in sport, exercise and performance psychology from Barry University in Miami, FL in 2016.
- Josh, 29, grew up in Kawkawlin, MI and graduated from Bay City Western HS in 2006...He currently makes his
 offseason home in South Florida.

BROOKLYN CYCLONES (A) | NEW YORK-PENN LEAGUE

ADDRESS: 1904 Surf Ave., Brooklyn, NY 11224

PHONE: (718) 449-8497 WEBSITE: brooklyncyclones.com TWITTER: @BKCyclones
AFFILIATE SINCE: 2001 2017 STERLING AWARD WINNER: Nicolas Debora (RHP)

2017 NYP MID-SEASON ALL-STARS: Jose Miguel Medina (OF) and Walter Rasquin (IF)





STADIUM (CAP.): MCU Park (7,000)

DIMENSIONS: LF (315), CF (412), RF (312)

SURFACE: Field Turf

Affiliate

Brooklyn (A)

Record

24-52

MANAGERIAI CARFER

Year

2017

Org.

NYM

EDGARDO ALFONZO MANAGER



- Enters his second year as the manager of Brooklyn (A) of the New York-Penn League...Served as a coach with Brooklyn in 2016.
- Ranks fifth in hits (1,136) and runs (614), sixth in doubles (212), seventh in RBI (538) and ninth in home runs (120) in franchise history.
- Selected an All-Star in 2000, hitting a career best .324 with 25 home runs, 40 doubles and 94 RBI while helping the Mets reach the World Series for the first time since 1986.
- On August 30, 1999, Alfonzo went 6-6 with three home runs, five RBI and six runs...He set team
 records in a game for hits, runs, total bases (16) and tied for the single-game home run mark.
- Won the Silver Slugger Award in 1999.
- · Ranked second in the National League with a .417 batting average with runners-in-scoring-position in 1997.
- Was second in the Gold Glove voting for NL third basemen in 1997.
- Made his major league debut on April 26, 1995 at Colorado.
- Won the 1994 Webster Award, an honor that is bestowed on the Mets minor league athlete who best exemplifies
 the integrity and character displayed by Mets minor leaguer Richard Webster in his life and career.
- Signed by the Mets as an undrafted free agent in 1991 to a minor league deal.
- Over the course of his career, played in 1,506 games (1,086 with the Mets), scored 777 runs, collected 1,532 hits, 282 doubles, 146 home runs, 744 RBI and a .284 career batting average.
- Also played with the San Francisco Giants, Los Angeles Angels, Toronto Blue Jays, Bridgeport Bluefish, Long Island Ducks, Yomiuri Giants, Tigres de Quintana Roo (Mexican League), and most recently, the Newark Bears.
- Continues to serve as a club ambassador for the Mets.
- His brother, Edgar Alfonzo, managed the Cyclones in 2001 and from 2007-2008...Edgar is the all-time winningest manager in Cyclones history (146-79).

ROYCE RING PITCHING COACH



- Begins his second year with Brooklyn (A) of the New York-Penn League...Spent the 2016 season as the pitching coach at Kingsport (A) of the Appalachian League
- Spent the 2014 and 2015 seasons as the pitching coach with the Gulf Coast (R) Mets.
- A lefthander, he pitched for the Mets in 2005-2006 and compiled an 0-2 record with a 3.47 ERA in 26 games.
- Played in the majors from 2005-2010 with the Mets, Braves, Padres and Yankees and had a 3-3
 record with a 5.29 ERA...Spent 2011 in the minor leagues with Seattle and Boston before going
 to Colorado's organization in 2012...Played independent ball in 2013.
- Acquired by the Mets in 2003 along with pitcher Edwin Almonte and infielder Andrew Salvo from Chicago (AL) in a trade that sent Roberto Alomar to the White Sox.
- · Selected in the first round (18th overall) by the White Sox in the June, 2002 First Year Player Draft.
- Royce, 37, lives in San Diego with his wife and two daughters.

MARI ON ANDERSON HITTING COACH



- Begins his first year as the hitting coach for Brooklyn (A) of the New York-Penn League.
- Played with the Phillies, Mets, Dodgers, Rays, Cardinals and Nationals over his 12-year major league career (1998-2009)...Hit .265 with 174 doubles, 63 homers, 371 RBI and 71 stolen bases over parts of 12 seasons.
 - Played with the Mets in 2005 and from 2007-2009...Hit .319 in 43 games for the Mets in 2007.
- From 2013-2017, he served as a baseball analyst for MLB.com...From 2014-2016, he also worked for Comcast Sportsnet covering the Phillies...Was a baseball analyst for Sirius XM from 2015-2017 in Atlanta.
- In 2011 and 2012 he was a hitting coach in the Washington Nationals farm system...Was with Hagerstown (A) of the South Atlantic League in 2011 and with Potomac (A) of the Carolina League in 2012.
- Appeared in the 2004 World Series with the Cardinals...Hit a home run in his first major league at-bat with the
 Phillies in 1998...Hit the record-breaking fourth homer of back-to-back-to-back home runs in a ninth inning
 comeback for the Dodgers in 2006...His bat was added to the Baseball Hall of Fame in Cooperstown.
- Anderson, 43, was born in Montgomery, AL and makes his home in Johns Creek, GA.

DAVID DAVALILLO COACH



- Embarks on his first season as a coach with the Brooklyn Cyclones (A)...Spent the last four seasons as a manager with the DSL Mets2.
- From 2010-2013, he was a coach with the DSL Mets (R).
- Began his coaching career in the Venezuelan Summer League with the Mets affiliate during the 2009 season.
- Previously served as an international scout for the Mets from 2006-2008.
- David, 43, currently lives in Venezuela with his wife, Migdalia, and his children: sons, David and Gabriel, and daughters, Dakary and Dayiri.

DAICHI ARIMA ATHLETIC TRAINER



- Enters his fourth season in the Mets organization and his first with Brooklyn...Spent the 2017 season as the trainer with Kingsport (R).
- Spent the 2016 season in the same capacity with the Gulf Coast Mets (R)...Started his Mets career in 2015 as the Dominican Republic Athletic Training Coordinator.
- Had an internship with the Pittsburgh Pirates in the Dominican Republic for the 2013 season.
- Received his bachelor's degree in athletic training from the University of Nevada, Las Vegas.
- · Daichi, 29, is originally from Kumamoto, Japan.

SAM NICKELSEN STRENGTH & CONDITIONING COACH



- Enters his second season with Brooklyn (A) and his second season in the Mets organization.
- Before joining the Mets, he was the Assistant Strength & Conditioning Coach for the University
 of Tampa from 2014-2016...Oversaw the baseball, softball, lacrosse and track programs...
 Additionally, he served as an athletic performance coach for Strive Athletics working with postsurgical, high school and collegiate athletes.
- Began his coaching career at the University of South Florida, where he was an athletic performance intern... Assisted with the football, baseball and volleyball programs.
- Graduated from the University of Tampa with a bachelor's degree in Exercise Physiology in 2012 and his master's in Exercise and Nutrition Science in 2014.
- Is a registered strength and conditioning coach (NSCA-RSCC), Certified Strength and Conditioning Specialist
 through the National Strength and Conditioning Association (NSCA-CSCS), Sports Performance Coach Certified
 through USA Weightlifting (USAW) and a Corrective Exercise Specialist through the National Academy of Sports
 Medicine (NASM-CES).
- · Played baseball at Hudson Valley Community College from 2011-2012 as a shortstop and pitcher.

KINGSPORT METS (R) | APPALACHIAN LEAGUE

ADDRESS: 800 Granby Rd., Kingsport, TN 37662

PHONE: (423) 224-2626 WEBSITE: kmets.com TWITTER: @Kingsport_Mets
AFFILIATE SINCE: 1980 2017 STERLING AWARD WINNER: Rigoberto Terrazas (IF)

2017 AL POST-SEASON ALL-STARS: Wagner Lagrange (OF) and Rigoberto Terrazas (IF)





STADIUM (CAP.): Hunter Wright Stadium (2,000) DIMENSIONS: LF (330), CF (410), RF (330) SURFACE: Natural Grass

SEAN RATLIFF MANAGER



- Enters his fourth year in the Mets system and his first as a manger...Spent the last two seasons as the hitting coach with Brooklyn (A).
- Started his coaching career at Kingsport (R) of the Appalachian League as a hitting coach in 2015.
- · Was the Mets' fourth-round draft pick in 2008 from Stanford University.
- Reached as high as Double-A before he was struck in the face with a foul ball forcing his
 retirement in 2012.

 Was a two-time Pac-10 First Team All-Conference, a Rawlings Gold Glove winner in 2008 and helped Stanford reach the 2008 College World Series...Graduated with a degree in Economic Sociology.

Sean, 31, and his wife, Kelly, live in Bayfield, CO.

INSUF MATOS PITCHING COACH



- Begins his second season as the pitching coach for Kingsport (R) of the Appalachian League and his third season in the Mets organization.
- Spent 2015 as the pitching coach for the GCL Mets (R).
- Served as the assistant pitching coach for Mayaguez in the Puerto Rico Winter League in 2015 and 2016.
- Was a pitching coach at Interamerican University of Puerto Rico from 2010-2013.
- Pitched in the minor leagues for the Mariners, Blue Jays and Phillies organizations from 1997-2005...Reached Triple-A.
- Pitched for Puerto Rico in the 2006 and 2009 World Baseball Classic.
- Also pitched in the Mexican League, Venezuelan Winter League, Puerto Rico Winter League, the independent Atlantic League, United Baseball League and the Can-Am Association from 2006-2011.
- · Originally drafted by Seattle in the 1996 First-Year Player Draft.
- · Josue, 40, attended Miami Dade College.

PITCHER GRAND SLAMS

In the entire history of the club, only two Mets pitchers have hit a grand slam home run. The first one came in the club's second season, on July 15, 1963. Frank Thomas, Joe Hicks and Larry Burright were the runners when Carl Willey belted a drive over the Polo Grounds right field wall off Houston's Ken Johnson. The home run came in the second inning of the Mets' 14-5 win over the Colt 45s, and also represented the first home run ever by a Mets pitcher.

Four years later, on May 20, 1967, Jack Hamilton blasted a bases-loaded home run at Shea off St. Louis' Al Jackson. Tommy Davis, Ken Boyer and Jerry Grote marched home ahead of Hamilton, who connected in the second inning of the Mets 11-9 loss to the Cards.

And it hasn't happened since.

NEIWYN YOUNG HITTING COACH



- Begins his first year in the Mets organization as the hitting coach with Kingsport (R) of the Appalachian League....Will be his first year coaching in the professional ranks.
- An infielder, Young played in the major leagues for five seasons from 2006-2010 for the Dodgers and Pirates...In 344 career games, he batted .244 (183-710) with 37 doubles and four triples...Played with the Dodgers from 2006-2008 and the Pirates from 2009-2010.
- Spent the entire 2011 season with Lehigh Valley (AAA) in the Phillies organization...Played Independent ball with Camden of the Atlantic League from 2012-2013 and with Sugar Land from 2014-2016.
- Selected in the fourth round of the 2002 First-Year Player Draft by the Los Angeles Dodgers.
- Named an All-Western College North first-team selection for Santa Barbara City College in 2002 where he
 established single-season school records in hits, home runs, RBI, runs scored and slugging percentage.
- Father, Delwyn Sr., played in the minors for 13 seasons...His grandfather, Fate, worked 35 years as a professional baseball scout while uncle Selwyn has been around baseball since helping Pepperdine advance to the College World Series in 1979.
- Appeared in the 2003 film Stuck on You with Matt Damon and Greg Kinnear.
- Delwyn, 35, was born in Los Angeles, CA and currently makes his home in Sugar Land, TX with his wife, Lacee.

JOHN PERRY STRENGTH & CONDITIONING COACH



- Joins the Mets organization as Kingsport's strength and conditioning coach.
- Was a strength and conditioning coach at Georgia Tech in 2017...Worked with the baseball and football teams.
- Served as graduate assistant strength and conditioning coach at the University of Arkansas at Little Rock from July, 2015-May, 2017...Assisted with baseball, men's and women's basketball and women's volleyball.
- Worked as strength and conditioning intern at the University of Georgia from January, 2015– June, 2015...Was involved in baseball, men's and women's basketball and women's volleyball.
- Graduated from Kennesaw State University (GA) with a B.S. in Health and Physical Education...Earned his Master's in Sports Management from Arkansas-Little Rock.
- · John, 27, lives with his wife, Kristen and daughter, Reagan in Marietta, GA.

MURPHY AWARD WINNERS

The John J. Murphy Award is given out annually to the top Mets rookie in Spring Training.

1972	John Milner, IF/OF	1987	Barry Lyons, C	2002	Jose Reyes, IF
1973	Harry Parker, RHP	1988	Kevin Elster, SS	2003	No Selection
1974	Bob Apodaca, RHP	1989	Darren Reed, OF	2004	Orber Moreno, RHP
1975	John Stearns, C	1990	Julio Machado, RHP	2005	Dae-Sung Koo, LHP
1976	N/A (Strike Year)	1991	Pete Schourek, LHP	2006	Brian Bannister, RHP
1977	Lee Mazzilli, OF		Doug Simons, LHP	2007	Joe Smith, RHP
1978	Mike Bruhert, RHP	1992	Anthony Young, RHP	2008	Jonathon Niese, LHP
1979	Kelvin Chapman, IF	1993	Mike Draper, RHP	2009	Nick Evans, IF/OF
1980	Mario Ramirez, IF	1994	Kelly Stinnett, C	2010	Ike Davis, IF
1981	Tim Leary, RHP	1995	Edgardo Alfonzo, IF	2011	Lucas Duda, OF
1982	Ron Gardenhire, IF	1996	Paul Wilson, RHP	2012	Josh Edgin, LHP
	Charlie Puleo, RHP	1997	Steve Bieser, OF	2013	Travis d'Arnaud, C
1983	Darryl Strawberry, OF	1998	Masato Yoshii, RHP	2014	Eric Campbell, IF
1984	Ron Darling, RHP	1999	Melvin Mora, IF/OF	2015	Matt Reynolds, IF
1985	Roger McDowell, RHP	2000	Garth Brooks, IF	2016	Travis Taijeron, OF
1986	Kevin Mitchell, IF/OF	2001	Tsuyoshi Shinjo, OF	2017	Amed Rosario, IF

GULF COAST METS (R) | GULF COAST LEAGUE

ADDRESS: 525 NW Peacock Blvd, Port St. Lucie, FL 34986

PHONE: (772) 871-2100 WEBSITE: -- TWITTER: --

AFFILIATE SINCE: 1988 2017 STERLING AWARD WINNER: Jaison Vilera (RHP)

2017 GCL POST-SEASON ALL-STARS: Jaison Vilera (RHP)



MANAGERIAL CAREER
. Affiliate

GCL Mets (R)

Five Seasons

Record

20-40

33-27

27-32

19-37

26-29

125-165

Year

2013

2014

2015

2016

2017

Totals

Org.

NYM

NYM

NYM

NYM

NYM



JOSE CARREÑO MANAGER



- Enters his 11th season with the Mets organization and sixth as the manager of the Gulf Coast (R) Mets.
- In 2010 and 2012, he was a coach for St. Lucie (A) of the Florida State League...Spent 2008-2009 and 2011 as a coach with Savannah (A) of the South Atlantic League.
- Prior to beginning his professional coaching career, he provided personal catching and hitting instructions for children in Tampa, FL while also coaching a 13-and-under AAU team.
- · Finished his playing career in 2003 with the Mid-Missouri Mavericks of the Independent Frontier League.
- Signed as a non-drafted free agent with Montreal in 1996 and played in the Expos organization until 2002, making
 it as high as Harrisburg (AA).
- · Jose, 38, currently lives in Riverview, FL with his wife, Milagros, and children, Nicole and Lexian Gonzalez.

ARIEL PRIETO PITCHING COACH



- Begins his first year in the Mets organization...Spent the last three years as a coach on the major league staff with the Arizona Diamondbacks...Also served as the team's interpreter.
- · Was a coach and interpreter with Oakland from 2012-2014...Worked with Yoenis Céspedes.
- Started his coaching career with the A's in the rookie level Arizona League from 2009-2011.
- Spent six years in the majors (five with the Athletics from 1995-2000 and one with Tampa Bay in 2001)...He made 70 appearances, 60 starts, going 15-24 with a 4.85 ERA.
- Pitched for the Cuban National Team from 1990-1994, going 11-0 in international play.
- Ariel, 48, lives in Miami with his wife, Patricia and has three children, Aaron, Ariel and Melanie.

RAFAEL FERNANDEZ HITTING COACH



- Begins his third year in the Mets organization as a coach and his first as the hitting coach with the GCL Mets...Spent the last two seasons as an outfield/hitting coach with the DSL Mets2.
 Was originally signed by the Mets in 2006 and played seven seasons in the minors.
- Played four seasons for Gigantes del Cibao and Estrellas Orientales in the Dominican Winter League...In 2013 played in Colombia for Leones Comfacor del Montena.
- In 2014 Played in Mexico for the Queseros de la Cuenca...In 2014 was part of the Dominican National team that participated in the Central American and Caribbean Games in Veracruz, Mexico.
- · Rafael, 29, is currently majoring in Psychology and lives in Tenares, DR.

TRNY RNONEY DEVELOPMENT COACH



- Begins his first year as the Development Coach for the Gulf Coast Mets, where his
- responsibilities will include quiding and supporting player development initiatives.
- Served as a Florida Operations intern in Port St. Lucie, FL in 2017...Handled advance reports for the Florida State League club and helped compile amateur scouting video.
- Worked for Columbia (A) of the South Atlantic League as a video intern in 2016.
- Started in the Mets organization in 2015, working as an inside ticket sales representative for the major league club.
- Graduated from the University of Alabama with a B.S. in accounting in 2015.
- Is single and resides in Winter Park, FL.

ANTHONY OLIVIERI ATHLETIC TRAINER



- Enters his second season in the Mets organization and his first as the Athletic Trainer for the GCL Mets...Spent last season as the Athletic Trainer for the Mets Dominican Summer League
- Was the head athletic trainer for Passaic Valley Regional High School (NJ) in 2016...Served as the assistant trainer for Linden High School (NJ) in 2015.
- Interned with ESPN as an athletic trainer at their Wild World of Sports complex in Disney from August, 2014-January, 2015.
- Graduated with a BS in Athletic Training with a Minor in Health Education from Kean University (NJ).
- Anthony, 27, lives in Rutherford, NJ.

SFTH GREGORICH STRENGTH & CONDITIONING COACH



- Embarks on his second season with the GCL Mets (R) and his second season in the Mets organization...The 2018 season will be his fifth in professional baseball.
- Prior to joining the Mets, he was the strength and conditioning coach for Clearwater (A) of the Florida State League from in 2015-2016...In 2014, he was the strength and conditioning coach for the GCL Tigers (R).
- Graduated with a B.S. in Health and Human Performance with an emphasis in Coaching from Bellevue University.
- Recognized as a Certified Strength and Conditioning Specialist through the National Strength & Conditioning Association.
- Born in Tacoma, WA and currently resides in Port St. Lucie, FL with his wife, Stacey.

DEREK SWARTOUT-MOSHER MENTAL SKILLS COACH



- Begins his second season as the mental skills coach for the Gulf Coast (R) Mets and his second season overall in the Mets organization.
- · Worked with Invisible Athlete Training in Ann Arbor, MI as a mental skills consultant in 2016.
- Served as a mental skills intern with Kellogg Community College (MI) baseball and the Ann Arbor Pioneer High School Girls' Golf team in 2015 and 2016.
- Received his bachelor's degree from Western Michigan University's School of Psychology in 2011 where he also minored in sociology.
- Earned his master's degree in sports psychology from John F. Kennedy University (CA) in 2016.
- Derek, 29, resides in Kalamazoo, MI with his wife, Elise.

DOMINICAN RASERALL ACADEMY

The New York Mets Dominican Baseball Academy opened in the summer of 2008 and provides the Mets a permanent presence in the Dominican Republic. Built on over 37 acres of land, the academy features three full fields (including a replica Citi Field), one half-field, four large batting tunnels, a spacious weight room, a clubhouse and training room facilities.

Players and coaches live in a modern dormitory style building that can house up to 64 permanent players, 20 tryout players and coaches. There are also two classrooms and a computer lab that is utilized to hold high-school level courses and English classes so that players have access to education while living at the complex.

To entertain players in their time between the ball field and the classroom, there are lounges equipped with televisions, video games, ping-pong tables, and a swimming pool.

DSL METS #1 (R) | DOMINICAN SUMMER LEAGUE

ADDRESS: Carretera Jubey Km #2, Jubey, Dominican Republic

PHONE: (809) 622-8443 WEBSITE: -- TWITTER: --

AFFILIATE SINCE: 1992 2017 STERLING AWARD WINNER: Miguel Ramirez (RHP)





STADIUM: Dominican Academy

DIMENSIONS: LF (335), CF (408), RF (330)

SURFACE: Natural Grass

Record

33-39

45-26

122-92

44-27

MANAGERIAL CAREER

Affiliate

DSL Mets (R)

DSL Mets (R)

DSL Mets (R)

Three Seasons

Year

2015

2016

2017

Totals

Org.

NYM

NYM

NYM

MANNY MARTINEZ MANAGER



- Begins his fourth season as a manager for the DSL Mets (R)...Spent 2010-2014 as a coach with the DSL Mets
- Played in the major leagues for the Seattle Mariners (1996), Philadelphia Phillies (1996), Pittsburgh Pirates (1999) and Montreal Expos (2000).
- Was in the Oakland Athletics organization from 1988-1994...Also played in the minor leagues for the Chicago Cubs (1995) and Florida Marlins (2000).
- Was named to the California League All-Star team in 1991, 1992 and 1993 while playing in the Athletics' minor league system.
- Played in the Dominican Winter League for the Aguilas Cibaeñas and the Tigres del Licey from 1994-2009...Was
 the Rookie of the Year in 1994...Helped win four championships with Licey and one Caribbean Series.
- Played in Korea for Samsung Lions in 2001 and LG Twins 2002 and 2003.
- Played in Mexican Pacific League from 2004-2008 for Tigres de Quintana Roo and Pericos de Puebla.
- Manny, 47, and his wife Raysa reside in San Pedro de Macorís with their children Natalie, Gerlim and Laisa.

FRANCIS MARTINEZ PITCHING COACH



- Begins his 11th season as a coach with the Mets.
 - Played in the St. Louis Cardinals minor league system from 1987-1996.
 - Played for Tigres del Licey and Gigantes del Cibao of the Dominican Summer League from 1992-1999.
 - Francis and his wife, Junisa, have three children, Eduardo Antonio, Franchesca Marian and Oliver Alejandro.

IEO HERNANDEZ HITTING COACH



- Begins his 19th year with the Mets organization and eighth with the DSL Mets, after spending 2001-2010 with the Venezuelan Mets, including three seasons as manager from 2007-2009.
- Was signed by the Mets in December of 1995 and played in the organization for three years before a career-ending injury.
- Hit .260 for the Dominican Summer League Mets in 1996 and .342 in 1997.
- Played his final season in 1998 for the VSL Mets and batted .310.
- · Leo, 40, and his wife, Glendy, have one daughter, Ashley.

CARLOS CAPELLAN COACH



- Enters his ninth season as a Coach for the DSL Mets.
- Began his playing career in the Minnesota Twins minor league system from 1987-1992, where he
 advanced to Orlando (AA) for his final two seasons.
- · Was a member of Toros del Este in the Dominican Winter League from 1989-1993.
- Ended his playing career with Palm Springs Suns of the Independent Western Baseball League in 1995 and Greenville Bluesmen of the Independent Big South League in 1996.
- Carlos lives with his wife, Rossy, in Santo Domingo with his children Karla, Harold, Robert and Carlos.

ALEJANDRO BAUTISTA COACH



- Enters his ninth season as a coach for the Dominican Summer League Mets.
- · Primarily serves as coach during tryouts at the Dominican Academy.
- · Also assists the DSL teams coaching first base.
- Alejandro, 42, and his wife Anamelfi, have three children, Yassel, Jefferson and Ana Johanny and reside in Santo Domingo, DR.

ALBERTO CASTILLO CATCHING INSTRUCTOR



- Begins his eighth season in the Dominican Summer League with the Mets...Served as their manager for four seasons.
- Played for seven major league organizations in his professional career as a catcher including the Mets, St. Louis Cardinals, Toronto Blue Jays, New York Yankees, San Francisco Giants, Kansas City Royals and Baltimore Orioles...Made his major league debut on May 28, 1995.
- Came up through the Mets organization after being signed on April 5, 1987.
- In 1999, played 93 games and was the Cardinals main starter in the second half of season...
 Threw out 44% of base runners (27 of 62)...Hit in career best 10 straight games, August 8-August 23, batting .382 (13-34).
- Played 15 years in the Dominican Winter League with Aguilas Cibaeñas helping them to win 11 championships in the Dominican Winter league and six Caribbean Series.
- · Alberto, 47, and his wife, Ingrid reside in Santo Domingo with their three children: Chelsea, April and Marcos.

WEBSTER AWARD WINNERS

The Webster Award is presented in remembrance of Mets minor league pitcher Richard Webster, who tragically lost his life in an attempt to save the lives of friends in danger. It is awarded to the Mets minor league athlete who best exemplifies the integrity and character displayed by Richard in his life and career. The following are the past recipients of this award.

1983	Brian Ballard	1993	Dale Plummer	2006	ворру Маїек	
1984	Kelvin Chapman	1994	Edgardo Alfonzo	2007	Corey Ragsdale	
	Herm Winningham	1995	Kevin Morgan	2008	Josh Thole	
1985	Rick Anderson	1996	Jay Payton	2009	Kai Gronauer	
1986	Al Pedrique	1997	Scott Hunter	2010	Luis Rivera	
1987	Keith Miller	1998	Benny Agbayani	2011	Jeurys Familia	
1988	Steve Springer	1999	Pedro Grifol	2012	Eddie Rohan	
	Andre David	2000	Paul Wilson	2013	Hamilton Bennett	
1989	Tim Bogar	2001	Jerrod Riggan	2014	Joe Tuschak	
	Jeff McKnight	2002	Chris Basak	2015	T.J. Rivera	
1990	Jeff Gardner	2003	David Wright	2016	Brandon Nimmo	
1991	Joe Delli Carri	2004	Rodney Nye	2017	Colton Plaia	
1992	Jeff Gardner	2005	Joe Hietpas			

JUAN JOSE DE LOS SANTOS ATHIETIC TRAINER



- Begins his first season in the Mets organization.
- Teaches Kinesiology at Universidad Catolica Santo Domingo (UCSD).
- Was an intern in 2014 with the DSL Reds as an Athletic Trainer.
- Graduated from Universidad Catolica Santo Domingo (UCSD) in 2010...Majored in Physical Therapy...Is currently studying for his Master's in Health Management.
- Holds certification from National Strength and Conditioning Association (CSCS).
- Juan Jose, 31, and his wife, Dilcia, resides in Santo Domingo.

FRANK GALVEZ STRENGTH & CONDITIONING COACH



- Begins his eighth year as a strength coach for the DSL Mets (R).
- Has a bachelor's degree in CPR certification, power training/explosive training.
- Since 1999, he has worked as a Track and Field Instructor for the Dominican Army Track and Field team.
- Franklin, 40, and his son, Frankely (4/26/04), reside in San Pedro de Macoris in the Dominican Republic.

METS CONNECTION TO JAPAN

The Mets have had 13 players born in Japan play for the team, the most for any major league team. The names and years are below.

Player	Year with Mets
Norichika Aoki	2017
Ryota Igarashi	2010-2011
Kazuhisa Ishii	2005
Takashi Kashiwada	1997
Satoru Komiyama	2002
Daisuke Matsuzaka	2013-2014
Kazuo Matsui	
Hideo Nomo	1998
Tsuyoshi Shinjo	2001, 2003
Hisanori Takahashi	2010
Ken Takahashi	2009
Shingo Takatsu	2005
Masato Yoshii	

DSL METS #2 (R) | DOMINICAN SUMMER LEAGUE

ADDRESS: Carretera Jubey Km #2, Jubey, Dominican Republic

PHONE: (809) 622-8443 WEBSITE: -- TWITTER: --

AFFILIATE SINCE: 1992 2017 STERLING AWARD WINNERS: Yoel Romero (IF), Luis Santana (IF)





STADIUM: Dominican Academy

DIMENSIONS: LF (335), CF (408), RF (330)

SURFACE: Natural Grass

YUCARYBERT DE LA CRUZ MANAGER



- Enters his first season as the manager of the DSL Mets2 and his fourth season on the DSL2 staff overall.
- Assisted at the Mets' Dominican Academy in 2014.
- Signed by the Mets as a non-drafted free agent in 2009.
- Played five years in the Mets organization, reaching St. Lucie (A) of the Florida State League in 2013
- Hit .238 (255-1,072) with eight home runs and 104 RBI in 288 minor league games...Batted a careerbest .296 (84-284) over 71 games with the DSL Mets (R) in 2009.
- Yucarybert, 27, lives in Santo Domingo, Dominican Republic.

RAFAEL ROOUE PITCHING COACH



- Begins his third season as pitching coach for the Dominican Summer League Mets.
- Served as a pitching coach for the Kansas City Royals in the Dominican Summer League team from 2007-2014.
- Pitched three years in the majors for the Brewers (1998-2000) going 5-8 in 56 games, 18 starts...
 Was the Opening Day starter for the Brewers vs the Cardinals in 1999...Also played with the Mets and Red Sox organizations...Pitched in the Mexican League from 2002-2004.
- Originally signed by the Mets in 1991 out of the Dominican Republic.

• Was a member of the St. Lucie (A) Florida State League Championship team in 1995...Pitched the first no-hitter at Tradition Field.

- Pitched 12 years for Tigres del Licey in the Dominican Winter League helping them to win five championships.
- Rafael has four children, Rafael Jr, Adrian...Rafael and his wife Ana Silva reside in Santo Domingo with their two children lan and Dylan.

BENJAMIN MAKIL PITCHING COACH



- Enters his 15th season as the DSL Mets (R) pitching coach.
- Was the DSL Mets assistant pitching coach from 2000-2003...Was named the pitching coach in 2004.
- Played in the Mets minor league system from 1997-1998...Was part of the Gulf Coast League Mets Championship team in 1998.
- Benjamin, 44, resides in Bayaguana, Dominican Republic with his wife, Elisinda Margarita, and their son, Elian (5/30/06).

GILBERT GOMEZ HITTING COACH



- Begins his first season in the Mets organization.
- He was the assistant hitting coach for Leones del Escogido in the Dominican Winter League from 2017-2018.
- Managed the Dominican National Team during the 2017 U-23 Baseball World Cup Qualifier in Panama leading the Dominican team as they qualified for the 2018 U-23 Baseball World Cup in Nicaragua.
- Was an outfielder in the Mets minor league system from 2009-2015...Reached as high as Binghamton (AA).
- Graduated from San Francisco De Asis High School in Santo Domingo, Dominican Republic in 2008.
- Comes from a baseball family; his brother Dariel is a professional baseball player for the St. Louis Cardinals, his brother José is a professional Scout for the Tampa Bay Rays and Director of Baseball Operations for Leones Del Escogido in the Dominican Winter League...His brother Hector is one of the top sports journalists in the Dominican Republic
- · Gilbert, 25 is single and resides in Santo Domingo, Dominican Republic.

LILIANO CASTRO INFIELD COACH



- Enters his 18th year in the Mets organization.
- From 2012-2013, was the infield coach for Escogido of the Dominican Winter League team.
- Managed the DSL Mets team from 2006-2008.
- Was the New York Mets batting practice pitcher from 2009-2011.
- Served as a coach with Kingsport (R) of the Appalachian league from 2004-2005.
- Was a coach with Oneonta (A) of the New York-Penn League in 1999 and 2000.
- Played for the Tigers organization from 1985-1988.
- Castro and his wife Rosanna have three children: Mailin (9/29/93), Wily (4/24/97) and Wilmi (9/18/01) and reside in Santo Domingo, Dominican Republic.

PEDRO REYES COACH



- Begins his seventh season as the DSL coach for the DSL Mets #2.
- Played in the minor leagues for Los Angeles Dodgers in 1990 as a catcher.
- Was a coach for the Hiroshima Toyo Carp organization from 1993-1994.
- Spent 2003-2007 working as a catching/hitting instructor for the DSL Reds.
- Served as the hitting coach for the DSL Braves from 2007 to 2011.
- Pedro and his wife Anoris have one child: Axel (12/5/00) and reside in Santo Domingo, Dominican Republic.

ANTONIO SOSA ATHLETIC TRAINER



- Begins his 11th season as trainer for the DSL Mets (R).
- In 2007 he also served as a trainer and strength & conditioning instructor for the Luis Sojo Baseball Program in the Dominican Republic.
- · Worked as the assistant trainer for the DSL San Diego Padres in 2006.
- From 1998-2000 he worked as a track & field Instructor in the Dominican Republic.
- Antonio and his wife Ingrid have three children: Edwin (5/26/99), Edward (5/6/2003) and Justin (1/27/2006) and reside in La Vega, Dominican Republic.

ISMAEL CAMPUSANO STRENGTH & CONDITIONING



- Enters his first season as the Strength & Conditioning coach for DSL Mets2.
- From 2007-2017, he worked as an assistant in the Mets Dominican Academy clubhouse.
- Ismael and his wife, Gladys, have four children: Ismar, Genesis, Marianny and Ismaily.

DOUBLEDAY/STERLING AWARDS

1982	1990
TIDEWATER (AAA)Brian Giles, 2B	TIDEWATER (AAA)Kelvin Torve, IF
JACKSON (AA)D. Strawberry, OF & J. Bittiger, RHP	JACKSON (AA) Anthony Young, RHP
LYNCHBURG (A)Jody Johnston, RHP	ST. LUCIE (A)Nikco Riesgo, 1B
SHELBY (A)John Christensen, OF	CAPITAL CITY (A)Tim Howard, IF & Tito Navarro, IF
LITTLE FALLS (A) Dave Cochrane, 3B & Jason Felice, OF	PITTSFIELD (A)Jeromy Burnitz, OF
KINGSPORT (R)Richard Diaz, 2B	KINGSPORT (R)Aaron Ledesma, IF & Omar Garcia, 1B SARASOTA (R) Jerome Tolliver, OF
1983	SARASOTA (R) Jerome Tolliver, OF
TIDEWATER (AAA)Clint Hurdle, 3B	1991
JACKSON (AA) J. Gibbons, C & H. Winningham, OF	TIDEWATER (AAA)Chris Donnels, IF
LYNCHBURG (A) L. DykStra, OF & D. Gooden, RHP	WILLIAMSPORT (AA)Jeromy Burnitz, OF
CAPITAL CITY (A)K. Brown, LHP & S. Springer, 2B	ST. LUCIE (A)Julian Vasquez, RHP
LITTLE FALLS (A)J. Innis, RHP & S. Jefferson, OF	CAPITAL CITY (A)B. Huskey, IF & J. Martinez, RHP
SARASOTA (R) Marcus Lawton, SS	PITTSFIELD (A)Randy Curtis, OF
1004	KINGSPORT (R)Ricky Otero, OF
1984	SARASOTA (R)Edgardo Alfonzo, IF
TIDEWATER (AAA) Wes Gardner, RHP	1992
JACKSON (AA)	TIDEWATER (AAA)Steve Springer, IF
CAPITAL CITY (A)	JACKSON (AA) Bobby Jones, RHP
LITTLE FALLS (A)Scott Little, OF & Mark Davis, RHP	ST. LUCIE (A)Fernando Vina, IF
KINGSPORT (R)Shawn Abner, OF	CAPITAL CITY (A)Quilvio Veras, IF
	PITTSFIELD (A) Edgardo Alfonzo, IF
1985	KINGSPORT (R)Don White, OF
TIDEWATER (AAA)Billy Beane, OF	GULF COAST (R)Rafael Guerrero, OF
JACKSON (AA)Barry Lyons, C/1B	4003
LYNCHBURG (A) S. Abner, OF & K. Hartshorn, RHP	1993
CAPITAL CITY (A)Marcus Lawton, OF LITTLE FALLS (A)Brian Givens, LHP	NORFOLK (AAA)
KINGSPORT (R) Gregg Jefferies, SS	ST. LUCIE (A)Randy Curtis, OF
Kinosi oki (k) oregg serienes, so	CAPITAL CITY (A)
1986	PITTSFIELD (A)
TIDEWATER (AAA)Dave Magadan, IF	KINGSPORT (R)Cesar Diaz, C
JACKSON (AA)Keith Miller, 2B	GULF COAST (R)Joe Atwater, LHP
LYNCHBURG (A) Gregg Jefferies, SS	4004
CAPITAL CITY (A) K. Armstrong, RHP & J. Contreras, OF	1994
LITTLE FALLS (A) Pete Bauer, RHP	NORFOLK (AAA)
KINGSPORT (R)Juan Marina, RHP	BINGHAMTON (AA)Rickey Otero, OF ST. LUCIE (A)Rey Ordoñez, SS
1987	CAPITAL CITY (A) Randy Warner, OF
TIDEWATER (AAA)Randy Milligan, IF	PITTSFIELD (A)
JACKSON (AA)Gregg Jefferies, IF	KINGSPORT (R)Jesus Sanchez, LHP
LYNCHBURG (A)Todd Welborn, RHP	GULF COAST (R)Jose Lopez, 3B
CAPITAL CITY (A)Robbie Hernandez, LHP	4005
LITTLE FALLS (A)Steve Newton, RHP	1995
KINGSPORT (R)Alex Diaz, SS	NORFOLK (AAA)B. Huskey, IF & J. Isringhausen, RHP
1988	BINGHAMTON (AA) Jay Payton, OF & Eric Ludwick, RHP ST. LUCIE (A) Sandy Pichardo, SS
TIDEWATER (AAA) Phil Lombardi, C & Dave West, LHP	CAPITAL CITY (A)Sean Johnston, LHP
JACKSON (AA)Blaine Beatty, LHP	PITTSFIELD (A) Fletcher Bates, OF & Robert Daly, IF
ST. LUCIE (A)Tim Bogar, SS & Kevin Brown, LHP	KINGSPORT (R)J. Patterson, IF & J. Simpson, OF
CAPITAL CITY (A)Mike Miller, RHP	GULF COAST (R)Octavio Dotel, RHP
LITTLE FALLS (A) Dale Plummer, RHP	1000
KINGSPORT (R)V. Zawaski, 1B & D. Furmanik, RHP	1996
40.00	NORFOLK (AAA) Derek Wallace, RHP
1989	BINGHAMTON (AA)Chris Saunders, IF ST. LUCIE (A)Scott Hunter, OF & Arnold Gooch, RHP
TIDEWATER (AAA)	CAPITAL CITY (A)Nelson Figueroa, RHP
JACKSON (AA) Julio Valera, RHP & Zoilo Sanchez, OF ST. LUCIE (A) Chris Donnels, IF	PITTSFIELD (A)
CAPITAL CITY (A)Todd Hundley, C	KINGSPORT (R)Pee Wee Lopez, C
PITTSFIELD (A)G. Langbehn, LHP & C. Butterfield, IF	GULF COAST (R)Ray Lovingood, LHP
KINGSPORT (R)James Harris, C	
CADACOTA (D)	

SARASOTA (R).....Butch Huskey, IF

	DOUBLEDAY/ST
1997	
NORFOLK (AAA)	Roberto Petagine, 1B
BINGHAMTON (AA)	Tate Seefried, 1B & Jesus Sanchez, LHP
ST. LUCIE (A)	Fletcher Bates OF
CAPITAL CITY (A)	
	& Grant Roberts RHP
PITTSFIELD (A)	
KINGSPORT (R)	
GOLF COAST (R)	Elidy Cliavez, OF
1998	
NORFOLK (AAA)	Jeff Tam, RHP
BINGHAMTON (AA)	
ST. LUCIE (A)	
CAPITAL CITY (A)	
PITTSFIELD (A)	Allen Dina. OF
KINGSPORT (R)	
GULF COAST (R)	Alfredo Garcia, OF
1999	
NORFOLK (AAA)	Tardel Harrary IF
BINGHAMTON (AA)	
ST. LUCIE (A)	
CAPITAL CITY (A)	
PITTSFIELD (A)	
KINGSPORT (R)	
GULF COAST (R)	Orlando Roman, RHP
2000	
NORFOLK (AAA)	Timo Perez, OF
BINGHAMTON (AA)	
ST. LUCIE (A)	
CAPITAL CITY (A)	
KINGSPORT (R)	
2001	
NORFOLK (AAA)	
BINGHAMTON (AA)ST. LUCIE (A)	
CAPITAL CITY (A)Craig Bi	
BROOKLYN (A) Ross Peeple	
KINGSPORT (R)	Justin Huber, C
2002	
PLAYER OF THE YEAR	loso Povos IE
PITCHER OF THE YEAR	David Mattox RHP
NORFOLK (AAA)	
BINGHAMTON (AA)	Prentice Redman, OF
ST. LUCIE (A)	Craig Brazell, 1B
CAPITAL CITY (A)Justin Hu	
BROOKLYN (A)KINGSPORT (R)	
2003	
PLAYER OF THE YEAR	
PITCHER OF THE YEAR	
NORFOLK (AAA)	Jeremy Griffiths, RHP Rodney Nye 3B

BINGHAMTON (AA) Rodney Nye, 3B
ST. LUCIE (A) David Wright, 3B
CAPITAL CITY (A) Aarom Baldiris, 3B
BROOKLYN (A) lan Bladergroen, 1B
KINGSPORT (R) Tyler Davidson, OF

2004

PLAYER OF THE YEAR	David Wright, IF
PITCHER OF THE YEAR	Yusmeiro Petit, RHP
STERLING ROOKIE OF THE YE	ARLastings Milledge, OF
NORFOLK (AAA)	Victor Diaz, OF
BINGHAMTON (AA)	Angel Pagan, OF
ST. LUCIE (A)	Brett Harper, IF
CAPITAL CITY (A)	Blake Whealy, IF
BROOKLYN (A)	Ambiorix Concepcion, OF
KINGSPORT (R)	Jesus Gamero, OF
GULF COAST (R)	Jesus Flores, C

2005

PLAYER OF THE YEAR	Mike Jacobs, IF/C
PITCHER OF THE YEAR	Brian Bannister, RHP
NORFOLK (AAA)	Jason Scobie, RHP
BINGHAMTON (AA)	Anderson Hernandez, IF
ST. LUCIE (A)	Andy Wilson, 1B
HAGERSTOWN(A)	Carlos Gomez, OF
BROOKLYN (A)	Joe Holden, OF
KINGSPORT (R)	Matt Anderson, 3B
GULF COAST (R)	Emmanuel Garcia. SS

2006

PLAYER OF THE YEAR	Mike Carp, 1B
PITCHER OF THE YEAR	Mike Devaney, RHP
NORFOLK (AAA)	Lastings Milledge, OF
BINGHAMTON (AA)	M. Abreu, 1B, C. Gomez, OF
ST. LUCIE (A)	Jesus Flores, C
HAGERSTOWN(A)	F. Martinez, OF & J. Niese, LHP
BROOKLYN (A)	Dustin Martin, OF
KINGSPORT (R)	Emmanuel Garcia, IF
GULF COAST (R)	Josh Stinson, RHP
	G. (R) Greg Veloz, IF
VENEZUELAN SUMMER	LG. (R) Gabriel Zavala, OF

2007

PLAYER OF THE YEAR	Anderson Hernandez, IF
PITCHER OF THE YEAR	Kevin Mulvey, RHP
NEW ORLEANS (AAA)	Willie Collazo, LHP
BINGHAMTON (AA)	Carlos Muniz, RHP
ST. LUCIE (A)	Daniel Murphy, 3B
SAVANNAH (A)	Brahiam Maldonado, OF
BROOKLYN (A)	Dylan Owen, RHP
KINGSPORT (R)	Jose Jimenez, 3B
GULF COAST (R)	Ezequiel Carrera, OF
DOMINICAN SUMMER LG. (R)	Pedro Zapata, OF
VENEZUELAN SUMMER LG. (F	R)Ruben Tejada, SS

2008

CO-PLAYERS OF THE YEAR.	. D. Murphy, IF & N. Evans, IF
PITCHER OF THE YEAR	Jonathon Niese, LHP
NEW ORLEANS (AAA)	Brian Stokes, RHP
BINGHAMTON (AA)	Mike Carp, 1B
ST. LUCIE (A)	Dillon Gee, RHP
SAVANNAH (A)	Gregory Veloz, 2B
BROOKLYN (A)	Brad Holt, RHP
KINGSPORT (R)	Wilmer Flores, SS
GULF COAST (R)	Jefry Marte, 3B
DOMINICAN SUMMER LG. (F	R) Gonzalez Germen, RHP
VENEZUELAN SUMMER LG.	(R)Jhonathan Torres, LHP

PLAYER OF THE YEAR	Ike Davis, 1B
PITCHER OF THE YEAR	Jeurys Familia, RHP
BUFFALO (AAA)	Jesus Feliciano, OF
BINGHAMTON (AA)	Josh Thole, C
ST. LUCIE (A)	Kirk Nieuwenhuis, OF
SAVANNAH (A)	Robert Carson, LHP
BROOKLYN (A)	Mark Cohoon, LHP
KINGSPORT (R)	Jeff Flagg, 1B
GULF COAST (R)	Julio Concepcion, OF
DOMINICAN SUMMER LG. (R).	Alexander Sanchez, 1B
VENEZUELAN SUMMER LG. (R)Andres Perez, OF

PLAYER OF THE YEAR	Lucas Duda, OF
PITCHER OF THE YEAR	Mark Cohoon, LHP
BUFFALO (AAA)	Dillon Gee, RHP
BINGHAMTON (AA)	Kirk Nieuwenhuis, OF
ST. LUCIE (A)	Wilmer Flores, IF
SAVANNAH (A)	Cesar Puello, OF
BROOKLYN (A)	Darrell Ceciliani, OF
KINGSPORT (R)	Aderlin Rodriguez, IF
GULF COAST (R)	Domingo Tapia, RHP
DOMINICAN SUMMER LG-1 (R)	Eudy Pina, OF
DOMINICAN SUMMER LG-2 (R)	Hector Alvarez, C

PLAYER OF THE YEAR	Josh Satin, IF
PITCHER OF THE YEAR	Darin Gorski, LHP
BUFFALO (AAA)	Chris Schwinden, RHP
BINGHAMTON (AA)	Jeurys Familia, OF
ST. LUCIE (A)	Matt Harvey, RHP
SAVANNAH (A)	Angel Cuan, LHP
BROOKLYN (A)	Danny Muno, IF
KINGSPORT (R)	Cam Maron, C
GULF COAST (R)	Rafael Montero, RHP
DOMINICAN SUMMER LG-1 (R) Maikis De La Cruz OF
DOMINICAN SUMMER LG-2 (R) Persio Reves. RHP

PLAYER OF THE YEAR	Wilmer Flores, IF
PITCHER OF THE YEAR	Rafael Montero, RHP
BUFFALO (AAA)	Matt Harvey, RHP
BINGHAMTON (AA)	Zack Wheeler, RHP
ST. LUCIE (A)	Alonzo Harris, IF
SAVANNAH (A)	Michael Fulmer, RHP
BROOKLYN (A)	Hansel Robles, RHP
KINGSPORT (R)	Miller Diaz, RHP
DOMINICAN SUMMER LG-1 (R)	Yoryi Nuez, RHP
DOMINICAN SUMMER LG-2 (R)	Vicente Lupo, OF

	Allan Dykstra	ı, IF & Kevin Plawecki, C
PITCHER OF THE Y	EAR	Gabriel Ynoa, RHP
LAS VEGAS (AAA).		Rafael Montero, RHP
		ah Syndergaard, RHP &
		Jeff Walters, RHP
ST. LUCIE (A)		Dustin Lawley, IF/OF
SAVANNAH (A)		Jayce Boyd, IF
BROOKLYN (A)		Robert Gsellman, RHP
KINGSPORT (R)		Robert Whalen, RHP
GULF COAST (R)		Dominic Smith, IF
DOMINICAN SUMN	/IER LG-1 (R)	John Mora, OF
DOMINICAN SUMN	MER LG-2 (R)	Jose Medina, RHP

PLAYER OF THE YEAR	Dilson Herrera, IF
PITCHER OF THE YEAR	Steven Matz, LHP
LAS VEGAS (AAA)	Matt Reynolds, IF
BINGHAMTON (AA)	Kevin Plawecki, C
ST. LUCIE (A)	Brandon Nimmo, OF
SAVANNAH (A). Dario Alvarez, LHP	& Akeel Morris, RHP
BROOKLYN (A)	Marcos Molina, RHP
KINGSPORT (R)	Vicente Lupo, OF
GULF COAST (R)	John Mora, OF
DOMINICAN SUMMER LG-1 (R)	Ali Sanchez, C
DOMINICAN SUMMER LG-2 (R)	Walter Rasquin, IF

Michael Conforto, OF
Robert Gsellman, RHP
Travis Taijeron, OF
Gavin Cecchini, IF
Dominic Smith, IF
Luis Guillorme, IF
Alex Palsha, RHP
Patrick Mazeika, C
& Kevin Kaczmarski, OF
Adonis Uceta, RHP
I (R) Wagner Lagrange, OF
2 (R) Nicolas Debora, RHP

PLAYER OF THE YEAR	Amed Rosario, IF & Brandon Nimmo, OF
PITCHER OF THE YEAR	
LAS VEGAS (AAA)	T.J. Rivera, IF
BINGHAMTON (AA)	Dominic Smith, IF
ST. LUCIE (A)	Tomas Nido, C
COLUMBIA (A)	David Thompson, IF
BROOKLYN (A)	Desmond Lindsay, OF
KINGSPORT (R)	Thomas Szapucki, LHP
GULF COAST (R)	Carlos Sanchez, C
DOMINICAN SUMMER LG-1	(R) Raul Beracierta, OF
DOMINICAN SUMMER LG-2	(R)Andres Gimenez, IF

PLAYER OF THE YEAR	Dominic Smith, IF
PITCHER OF THE YEAR	Corey Oswalt, RHP
LAS VEGAS (AAA)	Amed Rosario, IF
BINGHAMTON (AA)	Luis Guillorme, IF
ST. LUCIE (A)	Jhoan Urena, IF
COLUMBIA (A)	Jordan Humphreys, RHP
BROOKLYN (A)	Nicolas Debora, RHP
KINGSPORT (R)	Rigoberto Terrazas, IF
GULF COAST (R)	Jaison Vilera, RHP
DOMINICAN SUMMER LG-1	(R)Miguel Ramirez, RHP
DOMINICAN SUMMER LG-2	
	& Luis Santana. IF



2017 DAY-BY-DAY

#	DATE	OPPONENT	FINAL	WP	LP	SAVE	REC	POS (GB/GA)	ATT.	HOME ATT.
1	4/3	Atlanta	W, 6-0	Robles	Krol		1-0	T-1st/	44,384*	44,384
2	4/5	Atlanta	L, 1-3 (12)	J. Johnson	Montero		1-1	T-2nd/-1.0	28,113	72,497
3	4/6	Atlanta	W, 6-2	Harvey	J. García		2-1	T1st/	23,100	95,597
4	4/7	Miami	L, 2-7	Chen	Wheeler		2-2	T-2nd/-1.0	27,891	123,488
5	4/8	Miami	L, 1-8	Conley	Gsellman		2-3	T-3rd/-1.0	33,936	157,424
6	4/9	Miami	W, 5-2	Syndergaard	Volquez	Reed	3-3	T-1st/	27,420	184,844
7	4/10	@Philadelphia	W, 4-3	Blevins	Ramos	Reed	4-3	T-1st/		
8	4/11	@Philadelphia	W, 14-4	Harvey	Buchholz		5-3	T-1st/		
9	4/12	@Philadelphia	W, 5-4	Wheeler	Velasquez	Reed	6-3	1st/+1.0		
10	4/13	@Miami	W, 9-8 (16)	Robles	Conley		7-3	1st/+1.5		
11	4/14	@Miami	L,2-3	Ramos	Edgin		7-4	1st/+0.5		
12	4/15	@Miami	L, 4-5	Tazawa	Salas	Ramos	7-5	3rd/-0.5		
13	4/16	@Miami	L, 2-4	Phelps	Reed		7-6	3rd/-0.5		
14	4/18	Philadelphia	L, 2-6 (10)	García	Montero		7-7	3rd/-1.5	23,536	208,380
15	4/19	Philadelphia	W, 5-4	Robles	Ramos	Reed	8-7	T-2nd/-1.5	22,243	230,623
16	4/20	Philadelphia	L, 4-6	Nola	Syndergaard	Neris	8-8	3rd/-2.5	24,656	255,279
17	4/21	Washington	L, 3-4 (11)	Romero	Smoker	Kelley	8-9	3rd/-3.5	34,773	290,052
18	4/22	Washington	L, 1-3	Gonzalez	deGrom	Glover	8-10	4th/-4.5	42,145*	332,197
19	4/23	Washington	L, 3-6	Scherzer	Wheeler	Glover	8-11	4th/-5.5	27,044	359,241
20	4/26	Atlanta	L, 2-8	Teheran	Gsellman		8-12	4th/-6.5	22,819	382,060
21	4/27	Atlanta	L, 5-7	Dickey	Harvey		8-13	5th/-7.5	23,243	405,303
22	4/28	@Washington	W, 7-5	deGrom	Scherzer	Edgin	9-13	5th/-6.5		,
23	4/29	@Washington	W, 5-3	Robles	Strasburg	Familia	10-13	5th/-5.5		
24	4/30	@Washington	L, 5-23	Albers	Syndergaard		10-14	5th/-6.5		
25	5/1	@Atlanta	W, 7-5	Gsellman	Teheran	Familia	11-14	4th/-6.0		
26	5/2	@Atlanta	L, 7-9	Dickey	Harvey	Johnson	11-15	5th/-6.0		
27	5/3	@Atlanta	W, 16-5	deGrom	Colón	0011110011	12-15	4th/-6.0		
28	5/5	Miami	W, 8-7	Blevins	Ziegler	Familia	13-15	2nd/-6.5	25,618	430,921
29	5/6	Miami	W, 11-3	Gsellman	Despaigne		14-15	2nd/-6.5	33,339	464,260
30	5/7	Miami	L, 0-7	Ureña	Wilk		14-16	2nd/-6.5	39,197	503,457
31	5/8	San Francisco	W, 4-3	Familia	Osich		15-16	2nd/-5.5	28,453	531,910
32	5/9	San Francisco	W, 6-1	Wheeler	Samardzija		16-16	2nd/-4.5	29,030	560,940
33	5/10	San Francisco	L, 5-6	Morris	Familia	Law	16-17	2nd/-5.5	31,066	592,006
34	5/12	@Milwaukee	L, 4-7	Garza	Harvey	Hughes	16-18	2nd/-6.0		
35	5/13	@Milwaukee	L, 4-11	Davies	Gsellman		16-19	2nd/-7.0		
36	5/14	@Milwaukee	L, 9-11	Feliz	Reed	Knebel	16-20	2nd/-7.5		
37	5/15	@Arizona	L, 3-7	De La Rosa	Robles		16-21	2nd/-8.0		
38	5/16	@Arizona	L, 4-5	Greinke	Milone	Rodney	16-22	2nd/-9.0		
39	5/17	@Arizona	L, 4-5 (11)	Wilhelmsen	Montero		16-23	3rd/-9.0		
40	5/19	Los Angeles (AL)	W, 3-0	deGrom	Nolasco	Reed	17-23	3rd/-7.5	36,542	628,548
41	5/20	Los Angeles (AL)	W, 7-5	Wheeler	Meyer	Reed	18-23	3rd/-6.5	37,264	665,812
42	5/21	Los Angeles (AL)	L, 5-12	Chavez	Milone		18-24	3rd/-7.5	39,501	705,313
43	5/23	San Diego	W, 9-3	Harvey	Chacin		19-24	3rd/-8.5	24,337	729,650
44	5/24	San Diego	L, 5-6	Buchter	Smoker	Hand	19-25	3rd/-8.5	23,933	753,583
45	5/25	San Diego	L, 3-4	Lamet	Montero	Hand	19-26	3rd/-8.5	24,131	777,714
46	5/26	@Pittsburgh	W, 8-1	deGrom	Kuhl		20-26	3rd/-8.5		,
47	5/27	@Pittsburgh	L, 4-5 (10)	Watson	Pill		20-27	3rd/-9.5		
48	5/28	@Pittsburgh	W, 7-2	Harvey	Glasnow		21-27	T-2nd/-8.5		
49	5/29	Milwaukee	W, 4-2	Gsellman	Garza	Reed	22-27	T-2nd/-8.5	34,830	812,544
50	5/30	Milwaukee	W, 5-4 (12)		Peralta		23-27	2nd/-8.5	24,457	837,001
51	5/31	Milwaukee	L, 1-7	Guerra	deGrom		23-28	2nd/-9.5	26,517	863,518
52	6/1	Milwaukee	L, 1-2	Anderson	Wheeler	Knebel	23-29	2nd/-10.0	35,123	898,641
53	6/2	Pittsburgh	L, 7-12	Cole	Sewald		23-30	2nd/-11.0	33,047	931,688
54	6/3	Pittsburgh	W, 4-2	Gsellman	Glasnow	Reed	24-30	2nd/-10.0	34,035	965,723
55	6/4	Pittsburgh	L, 1-11	Williams	Pill		24-31	T-3rd/-11.0	35,323	1,001,046
56	6/6	@Texas	L, 8-10	Bibens-Dirkx			24-32	T-2nd/-12.5	,020	.,,
57	6/7	@Texas	W, 4-3	Blevins	Bush	Reed	25-32	T-2nd/-11.5		
58	6/9	@Atlanta	L, 2-3	J. Johnson	Salas		25-33	4th/-12.0		
50	5/5	_,	_,	3. 55.1115011	Calus		20 00	, 12.0		

				2 (017 DAY	BY DAY				LIOME ATT
#	DATE	OPPONENT	FINAL	WP	LP	SAVE	REC	POS (GB/GA)	ATT.	HOME ATT. CUMULATIVE
59	6/10	@Atlanta (1)	W, 6-1	Gsellman	Newcomb	Reed	26-33			
60	6/10	@Atlanta (2)	W, 8-1	Matz	Wisler		27-33	2nd/-10.5		
61	6/11	@Atlanta	W, 2-1	Lugo	García	Reed	28-33	2nd/-9.5		
62	6/12	Chicago (NL)	W, 6-1	deGrom	Lackey		29-33	2nd/-8.5	33,268	1,034,314
63	6/13	Chicago (NL)	L, 3-14	Lester	Wheeler		29-34	2nd/-9.5	32,651	1,066,965
64	6/14	Chicago (NL)	W, 9-4	Blevins	Edwards		30-34	2nd/-8.5	34,566	1,101,531
65	6/15	Washington	L, 3-8	Gonzalez	Gsellman		30-35	2nd/-9.5	30,319	1,131,850
66	6/16	Washington	L, 2-7	Scherzer	Matz	D	30-36	3rd/-10.5	37,919	1,169,769
67 68	6/17 6/18	Washington Washington	L, 4-7 W, 5-1	Strasburg deGrom	Lugo Ross	Romero	30-37 31-37	T-3rd/-11.5 T-2nd/-10.5	38,059 40,459	1,207,828 1,248,287
69	6/19	@Los Angeles (NL)		Kershaw	Wheeler		31-37	4th/-10.5	40,433	1,240,207
70	6/20	@Los Angeles (NL)		McCarthy	Gsellman	Stewart	31-39	4th/-11.5		
71	6/21	@Los Angeles (NL)		Hill	Pill		31-40	4th/-11.5		
72	6/22	@Los Angeles (NL)		Baez	Sewald	Jansen	31-41	4th/-12.0		
73	6/23	@San Francisco	W, 11-4	Lugo	Blach		32-41	4th/-12.0		
74	6/24	@San Francisco	W, 5-2	deGrom	Dyson		33-41	4th/-12.0		
75	6/25	@San Francisco	W, 8-2	Montero	Moore		34-41	4th/-11.0		
76	6/27	@Miami	L, 3-6	Barraclough	Ramirez	Ramos	34-42	4th/-11.5		
77	6/28	@Miami	W, 8-0	Matz	Locke		35-42	4th/-11.5		
78	6/29	@Miami	W, 6-3	Lugo	Ureña	Reed	36-42	3rd/-10.5		
79	6/30	Philadelphia	W, 2-1	deGrom	Lively	Reed	37-42	3rd/-9.5	37,134	1,285,421
80	7/1	Philadelphia	W, 7-6	Salas	Neshek	Reed	38-42	3rd/-8.5	33,080	1,318,501
81	7/2	Philadelphia	L, 1-7	Pivetta	Montero		38-43	3rd/-9.5	30,343	1,348,844
82	7/3	@Washington	L, 2-3	Albers	Sewald		38-44	3rd/-10.5		
83	7/4 7/7	@Washington @St. Louis	L, 4-11 W, 6-5	Ross	Lugo Martinez	Reed	38-45 39-45	3rd/-11.5 3rd/-11.0		
85	7/8	@St. Louis	L, 1-4	Wainwright	Wheeler	Oh	39-46	4th/-11.0		
86	7/9	@St. Louis	L, 0-6	Lynn	Matz	OII	39-47	4th/-12.0		
87	7/14	Colorado	W, 14-2	deGrom	Gray		40-47	4th/-12.0	27,582	1,376,426
88	7/15	Colorado	W, 9-3	Lugo	Chatwood		41-47	3rd/-12.0	34,783	1,411,209
89	7/16	Colorado	L, 4-13	Hoffman	Matz		41-48	3rd/-13.0	28,745	1,439,954
90	7/17	St. Louis	L, 3-6	Wainwright	Wheeler	Cecil	41-49	4th/-14.0	29,977	1,469,931
91	7/18	St. Louis	L, 0-5	Wacha	Montero		41-50	4th/-15.0	29,964	1,499,895
92	7/19	St. Louis	W, 7-3	deGrom	Leake	Reed	42-50	3rd/-14.0	32,228	1,532,123
93	7/20	St. Louis	W, 3-2	Reed	Rosenthal		43-50	3rd/-13.5	39,640	1,571,763
94	7/21	Oakland	W, 7-5	Robles	Blackburn	Blevins	44-50	3rd/-12.5	26,969	1,598,732
95	7/22	Oakland	W, 6-5	Robles	Castro		45-50	3rd/-12.5	39,629	1,638,361
96	7/23	Oakland	L, 2-3	Gossett	Montero	Casilla	45-51	3rd/-13.5	29,037	1,667,398
97 98	7/24 7/25	@San Diego	W, 5-3	deGrom	Richard	Reed Reed	46-51	3rd/-13.0		
99	7/25	@San Diego @San Diego	W, 6-5 L, 3-6	Lugo Chacin	Torres Matz	Hand	47-51 47-52	3rd/-12.0 3rd/-13.0		
100	7/27	@San Diego	L, 5-7	Perdomo	Flexen	Hand	47-53	T-3rd/-14.0		
101	7/28	@Seattle	W, 7-5	Blevins	Phelps	Reed	48-53	T-2nd/-13.5		
102	7/29	@Seattle	L, 2-3	Gallardo	deGrom	Díaz	48-54	T-3rd/-13.5		
103	7/30	@Seattle	L, 1-9	Paxton	Lugo		48-55	T-3rd/-14.0		
104	8/1	@Colorado	L, 4-5	Dunn	Robles		48-56	3rd/-14.5		
105	8/2	@Colorado	W, 10-5	Bradford	Chatwood		49-56	3rd/-13.5		
106	8/3	@Colorado	L, 4-5	Holland	Robles		49-57	3rd/-14.0		
107	8/4	Los Angeles (NL)	L, 0-6	Darvish	deGrom		49-58	4th/-15.0	41,187	1,708,585
108	8/5	Los Angeles (NL)	L, 4-7	Morrow	Sewald		49-59	4th/-15.0	40,060	1,748,645
109	8/6	Los Angeles (NL)	L, 0-8	Ryu	Matz		49-60	4th/-16.0	27,077	1,775,722
110	8/8	Texas	W, 5-4	Flexen	Griffin	Ramos	50-60	4th/-15.5	37,326	1,813,048
111	8/9 8/10	Texas @Philadelphia	L, 1-5 W, 10-0	Pérez deGrom	Montero Velasquez		50-61 51-61	4th/-16.5 T-3rd/-16.5	34,222	1,847,270
113	8/11	@Philadelphia	W, 10-0 W, 7-6	Robles	Neris	Ramos	52-61	3rd/-16.0		
114	8/12	@Philadelphia	L, 1-3	Nola	Matz	García	52-62	3rd/-10.0		
115	8/13	@Philadelphia	W, 6-2	Flexen	Eflin		53-62	3rd/-16.5		
116	8/14	@New York (AL)	L, 2-4	Robertson	Robles	Betances	53-63	3rd/-17.0		
117	8/15	@New York (AL)	L, 4-5	Gray	deGrom	Chapman	53-64	T-3rd/-18.0		
118	8/16	New York (AL)	L, 3-5	Kahnle	Sewald	Robertson	53-65	T-3rd/-18.0	42,260*	1,889,530
119	8/17	New York (AL)	L, 5-7	Severino	Matz	Betances	53-66	4th/-19.0	42,549*	1,932,079
120	8/18	Miami	L, 1-3	Nicolino	Flexen	Ziegler	53-67	4th/-20.0	25,958	1,958,037

2017 DAY BY DAY

#	DATE	OPPONENT	FINAL	WP	LP	SAVE	REC	POS (GB/GA)	ATT.	HOME ATT.
121	8/19	Miami	W, 8-1	Montero	Worley		54-67	T-3rd/-19.0	30,171	1,988,208
122	8/20	Miami	L, 4-6	Conley	deGrom	Ziegler	54-68	4th/-20.0	26,464	2,014,672
123	8/21	Arizona	L, 2-3 (10)	Sherfy	Goeddel	Rodney	54-69	4th/-20.5	24,265	2,038,937
124	8/22	Arizona	L, 4-7	Corbin	Milone	Rodney	54-70	4th/-21.5	25,220	2,064,157
125	8/23	Arizona	W, 4-2	Flexen	Godley	Ramos	55-70	4th/-20.5	31,277	2,095,434
126	8/24	Arizona	L, 2-3	Ray	Montero	Rodney	55-71	4th/-21.5	25,284	2,120,718
127	8/25	@Washington	W, 4-2	deGrom	Cole	Ramos	56-71	4th/-20.5		
128	8/26	@Washington	L, 4-9	González	Gsellman		56-72	4th/-21.5		
129	8/27	@Washington (1)	W, 6-5	Blevins	Blanton	Ramos	57-72			
130	8/27	@Washington (2)	L, 4-5	Roark	Robles	Doolittle	57-73	4th/-21.5		
131	8/29	@Cincinnati	L, 4-14	Romano	Flexen		57-74	4th/-23.0		
132	8/30	@Cincinnati	W, 2-0	Montero	Bailey	Ramos	58-74	4th/-23.0		
133	8/31	@Cincinnati	L, 2-7	Stephenson	deGrom		58-75	4th/-23.0		
134	9/2	@Houston (1)	L, 8-12	Morton	Harvey		58-76			
135	9/2	@Houston (2)	L, 1-4	Musgrove	Lugo	Giles	58-77	4th/-24.0		
136	9/3	@Houston	L, 6-8	Harris	Flexen	Devenski	58-78	4th/-24.0		
137	9/4	Philadelphia	W, 11-7	Montero	Leiter		59-78	4th/-24.0	28,808	2,149,526
138	9/5	Philadelphia	L, 1-9	Lively	deGrom		59-79	4th/-25.0	22,230	2,171,756
139	9/6	Philadelphia	W, 6-3 (6)	Gsellman	Pivetta		60-79	4th/-25.0	19,617	2,191,373
140	9/7	Cincinnati	W, 7-2	Harvey	Mahle		61-79	4th/-25.0	21,274	2,212,647
141	9/8	Cincinnati	W, 5-1	Lugo	Garrett	Ramos	62-79	4th/-25.0	25,864	2,238,511
142	9/9	Cincinnati	W, 6-1	Montero	Bailey		63-79	4th/-24.0	30,661	2,269,172
143	9/10	Cincinnati	L, 5-10	Stephens	Familia	Iglesias	63-80	4th/-25.0	27,590	2,296,762
144	9/12	@Chicago (NL)	L, 3-8	Quintana	Gsellman		63-81	4th/-25.0		
145	9/13	@Chicago (NL)	L, 5-17	Lester	Harvey		63-82	4th/-25.0		
146	9/14	@Chicago (NL)	L, 6-14	Montgomery	Lugo		63-83	4th/-26.0		
147	9/15	@Atlanta	L, 2-3	Newcomb	Montero	Vizcaino	63-84	4th/-26.0		
148	9/16	@Atlanta	W, 7-3	deGrom	Dickey		64-84	4th/-25.0		
149	9/17	@Atlanta	W, 5-1	Gsellman	Teheran		65-84	4th/-25.0		
150	9/18	@Miami	L, 1-13	Straily	Harvey	Worley	65-85	4th/-25.5		
151	9/19	@Miami	L, 4-5 (10)	Barraclough	Sewald		65-86	4th/-26.5		
152	9/20	@Miami	L, 2-9	Ureña	Montero		65-87	4th/-27.5		
153	9/22	Washington	W, 7-6	Bradford	Blanton	Familia	66-87	4th/-26.0	28,095	2,324,857
154	9/23	Washington	L, 3-4	Solis	Rhame	Doolittle	66-88	4th/-27.0	34,455	2,359,312
155	9/24	Washington	L, 2-3	Scherzer	deGrom	Kintzler	66-89	4th/-28.0	29,057	2,388,369
156	9/25	Atlanta (1)	L, 2-9	Sims	Flexen		66-90			
157	9/25	Atlanta (2)	W, 3-2	Lugo	Fried	Familia	67-90	4th/-28.5	21,698	2,410,067
158	9/26	Atlanta	W, 4-3	Familia	Minter		68-90	4th/-27.5	21,938	2,432,005
159	9/27	Atlanta	W, 7-1	Gsellman	Newcomb		69-90	4th/-26.5	28,617	2,460,622
160	9/29	@Philadelphia	L, 2-6	Lively	Harvey		69-91	4th/-28.0		
161	9/30	@Philadelphia	W, 7-4 (11)	Rhame	Morgan	Familia	70-91	4th/-27.0		
162	10/1	@Philadelphia	L, 0-11	Pivetta	Flexen		70-92	4th/-27.0		

^{*}Sellout

2017-18 CHRONOLOGY

IANIIARY

- Invited RHP Chasen Bradford, C Xorge Carrillo, LHP P.J. Conlon, IF Luis Guillorme, RHP Kevin McGowan, LHP Jan. 11

 David Roseboom, RHP Paul Sewald, IF Dominic Smith, OF Champ Stuart, OF Travis Taijeron, RHP Corey Taylor and RHP Logan Taylor to Major League Spring Training.
- Jan. 12 Signed LHP Adam Wilk to a minor league contract with an invite to Major League Spring Training...Signed RHP Cory Burns to a minor league contract.

FFRRIIARY

- Feb. 9 Designated IF Ty Kelly for assignment...Signed LHP Jerry Blevins to a one-year major league contract with a team option for a second year.
- Feb. 10 Traded RHP Gabriel Ynoa to the Baltimore Orioles in exchange for cash.
- Feb. 13 Outrighted IF Ty Kelly to Las Vegas (AAA) of the Pacific Coast League.
- Feb. 15 Invited IF Ty Kelly to Major League Spring Training...Signed RHP Fernando Salas to a one-year major league contract...Signed LHP Tom Gorzelanny to a minor league contract with an invite to Major League Spring Training.
- Feb. 19 Signed RHP Wilfredo Boscan to a minor league contract.

MARCH

- Mar. 14 Optioned RHP Chris Flexen, RHP Marcos Molina and OF Wuilmer Becerra to St. Lucie (A) of the Florida State League...Optioned IF Amed Rosario to Binghamton (AA) of the Eastern League.
- Mar. 17 Optioned C Tomas Nido to St. Lucie (A) of the Florida State League.
- Mar. 22 Optioned IF Gavin Cecchini, IF Matt Reynolds and RHP Erik Goeddel to Las Vegas (AAA) of the Pacific Coast League
- Mar. 28 Optioned C Kevin Plawecki to Las Vegas (AAA) of the Pacific Coast League.
- Mar. 29 Signed IF Josh Rodriguez to a minor league contract.
- Mar. 30 Optioned LHP Sean Gilmartin to Las Vegas (AAA) of the Pacific Coast League.

APRIL

- Apr. 2

 Apr. 3

 Apr. 2

 Apr. 2

 Apr. 3

 Apr. 4

 Apr. 4

 Apr. 5

 Apr. 6

 Apr. 6

 Apr. 6

 Apr. 6

 Apr. 6

 Apr. 7

 Apr. 7

 Apr. 7

 Apr. 7

 Apr. 8

 Apr. 9

 Apr. 9
- Apr. 5 Signed OF Desmond Jennings to a minor league contract and assigned him to Las Vegas (AAA).
- Apr. 8 Selected the contract of RHP Paul Sewald from Las Vegas (AAA) and designed IF/OF Ty Kelly for assignment.
- Apr. 11 Signed IF Cody Decker to a minor league contract and assigned him to Binghamton (AA).
- Apr. 13 Activated OF Juan Lagares from the Disabled List...Optioned RHP Paul Sewald to Las Vegas (AAA).
- Apr. 14 Recalled LHP Sean Gilmartin from Las Vegas (AAA)...Optioned IF T.J. Rivera to Las Vegas.
 - Activated RHP Jeurys Familia from the Restricted List...Optioned RHP Rafael Montero to Las Vegas (AAA)...
- Apr. 19 Transferred IF David Wright to the 60-Day DL...Recalled C Kevin Plawecki from Las Vegas (AAA) and optioned LHP Sean Gilmartin to Las Vegas (AAA).
- Placed IF Lucas Duda on the 10-Day DL, retroactive to April 20, with a hyper-extended left elbow, placed IF

 Apr. 20 Wilmer Flores on the 10-Day DL with a right knee infection, recalled IF T.J. Rivera from Las Vegas (AAA) and recalled LHP Sean Gilmartin from Las Vegas (AAA).
- Apr. 26 Recalled IF Matt Reynolds from Las Vegas (AAA)...Optioned LHP Sean Gilmartin to Las Vegas (AAA).
- Apr. 28 Placed OF Yoenis Céspedes on the 10-Day DL with a left hamstring strain and recalled LHP Sean Gilmartin from Las Vegas (AAA).

MAY

- Placed RHP Noah Syndergaard on the 10-Day DL with a partial tear of the right lat muscle and recalled RHP Paul

 Sewald from Las Vegas (AAA).
- May 3 Activated IF Wilmer Flores from the 10-Day DL and optioned LHP Sean Glimartin to Las Vegas (AAA).
- May 5 Placed C Travis d'Arnaud on the 10-Day DL with a bruised right wrist and recalled RHP Rafael Montero from Las Vegas (AAA).
- May 7 Selected LHP Adam Wilk from Las Vegas (AAA)...Placed RHP Matt Harvey on the Suspended List...Transferred RHP Noah Syndergaard to the 60-Day DL...Claimed LHP Tommy Milone off waivers from Milwaukee.
- May 8 Added LHP Tommy Milone to the 25-man roster...Designated LHP Adam Wilk for assignment.
- May 9 Reinstated RHP Matt Harvey from the Suspended List...Optioned LHP Josh Smoker to Las Vegas (AAA).
- May 12 Reinstated IF Lucas Duda from the Disabled List...Placed RHP Jeurys Familia on the 10-Day DL, retroactive to May 11, with a blood clot in his right arm.
- May 16 Signed free agent RHP Neil Rameriz and added him to the ML roster...Placed IF Asdrúbal Cabrera on the 10-Day
 Disabled List, retroactive to May 14, with a sprained left thumb...Transferred RHP Jeurys Familia to the 60-Day
 DL..Returned OF Brandon Nimmo from his rehabilitation assignment and optioned him to Las Vegas (AAA).
- May 23 Recalled LHP Josh Smoker from Las Vegas (AAA)...Optioned RHP Hansel Robles to Las Vegas.
- May 24 Recalled C Travis d'Arnaud from his rehabilitation assignment and activated him the Disabled List...Placed LHP Tommy Milone on the 10-Day Disabled List, retroactive to May 22, with a sprained left knee.
- May 25 Recalled IF Asdrúbal Cabrera from his rehabilitation assignment and activated him the Disabled List...Optioned C Kevin Plawecki to Las Vegas (AAA).
- May 26 Selected the contract of RHP Tyler Pill from Las Vegas (AAA)...Optioned RHP Rafael Montero to Las Vegas (AAA)...Transferred RHP Seth Lugo to the 60-Day DL.

JUNE

- Recalled OF Yoenis Céspedes from his rehabilitation assignment and activated him from the Disabled List to be the 26th man for the doubleheader at Atlanta...Recalled LHP Steven Matz from his rehabilitation assignment and activated him from the Disabled List...Optioned IF Matt Reynolds to Las Vegas (AAA).
- Recalled RHP Seth Lugo from his rehabilitation assignment and activated him from the Disabled List...Optioned

 June 11 RHP Tyler Pill and IF T.J. Rivera to Las Vegas (AAA)...Designated LHP Sean Gilmartin for assignment...

 Announced LHP Sean Gilmartin was claimed off waivers by St. Louis.
- June 13 Placed IF Asdrúbal Cabrera on the 10-Day Disabled List with a left thumb sprain...Recalled IF T.J. Rivera from Las Vegas (AAA).
- June 14 Placed LHP Josh Smoker on the 10-Day Disabled List with a left shoulder strain...Recalled RHP Rafael Montero from Las Vegas (AAA).
- June 15 Placed IF Neil Walker on the 10-Day Disabled List with a partial tear of his left hamstring...Recalled IF Gavin Cecchini from Las Vegas (AAA).
- Placed RHP Matt Harvey on the 10-Day Disabled List, retroactive to June 15, with a stress injury to the scapula bone in his right shoulder...Placed OF Juan Lagares on the 10-Day Disabled List with a fracture of the IP joint in his left thumb...Recalled IF Matt Reynolds and OF Brandon Nimmo from Las Vegas (AAA).
- June 21 Placed RHP Zack Wheeler on the 10-Day Disabled List, retroactive to June 20, with biceps tendinitis...Recalled RHP Tyler Pill and RHP Erik Goeddel from Las Vegas (AAA)...Optioned IF Matt Reynolds to Las Vegas (AAA).
- June 22 Selected the contract of RHP Chasen Bradford from Las Vegas (AAA)...Optioned RHP Tyler Pill to Las Vegas (AAA)...Transferred LHP Tommy Milone to the 60-Day DL.
- June 23 Recalled IF Asdrúbal Cabrera from his rehabilitation assignment and activated him from the Disabled List...
 Optioned IF Gavin Cecchini to Las Vegas (AAA).
- June 28 Placed RHP Robert Gsellman on the 10-Day Disabled List, with a strained left hamstring...Recalled IF Matt Reynolds from Las Vegas (AAA).

JULY

- July 1 Activated RHP Zack Wheeler from the Disabled List...Placed OF Michael Conforto on the 10-Day Disabled List, retroactive to June 28, with a bruised left hand.
- July 5 Traded minor league IF Milton Ramos to Baltimore in exchange for International Signing Bonus Pool space.
- July 7 Signed 2017 first-round pick LHP David Peterson.
- July 8 Activated OF Michael Conforto from the Disabled List...Placed OF Brandon Nimmo on the 10-Day DL, retroactive to July 5, with a partially collapsed lung.
- July 17 Recalled RHP Hansel Robles from Las Vegas (AAA) and optioned RHP Chasen Bradford to Las Vegas.
- July 20 Recalled LHP Josh Smoker from his rehabilitation assignment and activated him from the Disabled List...
 Designated RHP Neil Ramirez for assignment.
- July 23 Announced RHP Neil Ramirez elected free agency.
- July 24 Placed RHP Zack Wheeler on the 10-Day Disabled List, with a stress reaction in his right arm, retroactive to July 23 and recalled RHP Tyler Pill from Las Vegas (AAA).
- July 27 Recalled RHP Chris Flexen from Binghamton (AA)....Acquired minor league RHP Drew Smith from Tampa Bay in exchange for IF Lucas Duda.
- Recalled IF Neil Walker from his rehabilitation assignment and activated him from the Disabled List...Recalled OF Brandon Nimmo from his rehabilitation assignment and activated him from the Disabled List...Optioned RHP July 28

 Tyler Pill to Las Vegas (AAA)...Placed IF T.J. Rivera on the 10-Day DL, retroactive to July 27, with a partial tear of the ulnar collateral ligament of his right elbow...Acquired RHP AJ Ramos from Miami in exchange for minor
- July 30 Activated RHP AJ Ramos to the roster...Designated LHP Josh Edgin for assignment.

leaguers OF Ricardo Cespedes and RHP Merandy Gonzalez.

July 31 Acquired minor league RHP Stephen Nogodek, RHP Jamie Callahan and RHP Gerson Bautista from Boston in exchange for RHP Addison Reed.

AUGUST

- Aug. 1 Recalled IF Amed Rosario from Las Vegas (AAA)...Recalled RHP Chasen Bradford from Las Vegas (AAA)...
 Optioned IF Matt Reynolds to Las Vegas (AAA).
- Aug. 2 Announced LHP Josh Edgin cleared waivers and was outrighted to Las Vegas (AAA).
- Aug. 9 Acquired minor league RHP Ryder Ryan from Cleveland in exchange for OF Jay Bruce.
- Aug. 10 Recalled OF Juan Lagares from his rehabilitation assignment and activated him from the Disabled List.
- Aug. 11 Selected the contract IF Dominic Smith from Las Vegas (AAA)...Designated RHP Fernando Salas for assignment.
- Aug. 12 Acquired a player to be named later from Milwaukee in exchange for IF Neil Walker and cash.
- Aug. 13 Selected the contract of RHP Kevin McGowan from Las Vegas (AAA).
- Aug. 17 Placed IF José Reyes on the 10-Day Disabled List, retroactive to August 16, with a sore left ribcage, optioned RHP Kevin McGowan to Las Vegas (AAA) and recalled IF Gavin Cecchini and IF Matt Reynolds from Las Vegas.
- Aug. 19
 Traded OF Curtis Granderson and cash considerations to Los Angeles-NL in exchange for a player to be named later or cash considerations...C René Rivera was awarded to Chicago-NL on a waiver claim...Recalled C Kevin Plawecki from Las Vegas (AAA) and LHP Tommy Milone from his rehabilitation assignment and activated him from the Disabled List.
- Aug. 20 Acquired minor league RHP Jacob Rhame from the Dodgers as the player to be named later in the Curtis Granderson trade...Assigned Rhame to Las Vegas (AAA).

AUGUST (CONTINUED)

- Aug. 22 Placed LHP Steven Matz on the 10-Day DL, retroactive to August 19, with irritation of the ulnar nerve in his left elbow...Recalled RHP Kevin McGowan from Las Vegas (AAA).
- Placed OF **Michael Conforto** on the 10-Day, with a dislocation of his left shoulder and a tear in the posterior capsule in the shoulder...Recalled RHP **Jeurys Familia** from his rehabilitation assignment and activated him from the DL.
- Activated IF José Reyes from the Disabled List, selected the contract of OF Travis Taijeron from Las Vegas

 Aug. 26 (AAA), placed OF Yoenis Céspedes on the 10-Day DL with a strained right hamstring and optioned RHP Kevin

 McGowan to Las Vegas.

SFPTFMRFR

- Sept. 1 Recalled RHP Jacob Rhame from Las Vegas (AAA) and selected the contract of RHP Jamie Callahan from Las Vegas (AAA)...Recalled RHP Matt Harvey from his rehabilitation assignment and activated him from the DL.
- Sept. 2 Signed OF Nori Aoki to a major league contract.
- Sept. 5 Recalled RHP Kevin McGowan from Las Vegas (AAA).
- Sept. 6 Recalled RHP Robert Gsellman from Las Vegas (AAA).
- Sept. 8 Selected the contract of IF Phillip Evans from Las Vegas (AAA)...Transferred LHP Steven Matz to the 60-Day DL.
- Sept. 12 Recalled C Tomas Nido from Binghamton (AA)...Acquired RHP Eric Hanhold from Milwaukee as the player to be named later in the August 12 trade for Neil Walker.
- Sept. 23 Recalled RHP Noah Syndergaard from his rehabilitation assignment and activated him from the 60-Day DL...
 Transferred RHP Zack Wheeler to the 60-Day DL.

OCTORFR

- Oct. 2 Activated OF Yoenis Céspedes, OF Michael Conforto and IF T.J. Rivera from the 10-Day Disabled List...Recalled OF Wuilmer Becerra, RHP Marcos Molina and RHP Tyler Pill.
- Oct. 3 Named Terry Collins Special Assistant to General Manager Sandy Alderson.
- Oct. 23 Named Mickey Callaway the 21st manager in team history, agreeing to terms on a three-year contract.
- Oct. 25 Outrighted OF Wullmer Becerra, IF Phil Evans, RHP Erik Goeddel, RHP Tyler Pill and OF Travis Taijeron to Las Vegas (AAA).
- Oct. 26 LHP Tommy Milone elected free agency
- Oct. 30 Released OF Nori Aoki

NOVEMBER

- Nov. 3 Activated LHP Steven Matz, RHP Zack Wheeler and IF David Wright from the 60-Day Disabled List...Exercised club options for IF Asdrúbal Cabrera and LHP Jerry Blevins.
- Nov.15

 Nov.15

 Named Gary DiSarcina as the bench coach, Dave Eiland as the club's pitching coach, Pat Roessler was promoted to hitting coach, Glenn Sherlock as the third base coach and catching instructor, Ruben Amaro Jr. as the club's first base coach and outfield instructor, Ricky Bones as the bullpen coach and Tom Slater as the club's assistant hitting coach.
- Nov. 17 Signed LHP Matt Purke to a minor league contract with an invite to Major League Spring Training.
- Nov. 20 Added RHP Tyler Bashlor, RHP Gerson Bautista, IF Luis Guillorme and RHP Corey Oswalt to the 40-man roster.
- Nov. 22 Signed OF Zach Borenstein to a minor league contract with an invite to Major League Spring Training.

NFCFMRFR

- Dec. 14 Selected RHP Burch Smith in the major league phase of the Rule 5 draft and traded him to Kansas City in exchange for cash.
- Dec. 15 Signed RHP Anthony Swarzack to a two-year contract...Signed C José Lobaton to a minor league contract with an invite to Major League Spring Training.
- Dec. 20 Extended the contract of General Manager Sandy Alderson.
- Dec. 22 Named Omar Minaya Special Assistant to General Manager Sandy Alderson.

JANUARY 2018

- Jan. 16 Signed OF Jay Bruce to a three-year contract and designated RHP Kevin McGowan for assignment.
- Jan.18 Signed INF Adrián González to a one-year contract...Designated RHP Chasen Bradford for assignment.
- Invited INF Peter Alonso, LHP P.J. Conlon, OF Kevin Kaczmarski, C Patrick Mazeika, RHP Drew Smith, RHP

 Jan. 19
 Corey Taylor, OF Tim Tebow, INF David Thompson and RHP Adonis Uceta to Major League Spring Training...
 RHP Chasen Bradford claimed off waivers by Seattle.
- Named Jim Cavallini Director of Performance and Sports Science, promoted Brian Chicklo to head trainer and named Joseph Golia the team's assistant trainer...Signed INF/OF Ty Kelly to a minor league contract with an invite to Major League Spring Training.
- Jan. 26 Signed INF José Reyes to a one-year contract...Designated LHP Josh Smoker for assignment.
- Jan. 31 Acquired LHP Daniel Zamora from Pittsburgh in exchange for LHP Josh Smoker.

FFRRIIARY 2018

- Feb. 7 Signed INF Todd Frazier to a two-year contract...Designated INF Matt Reynolds for assignment.
- Feb. 13 Traded INF Matt Reynolds to Washington in exchange for cash considerations.

2017 FINAL STATS

DATTING OT	ATIO	TIOC	1					_				-			_								
BATTING ST	AHS	III	j																		F	INCH	ніт
PLAYER	AVG	G	AB	R	Н	TB	2B	3B	HR	RBI				B IBB	so	SB C		E		OBP	AB		R RBI
Aoki,N AL	.284	27 83	102 234	16 32	29 64	38 94	13	1	0 5	8 27		0 5		3 0 6 1	10 34		0 1 2 11	1	.373	.371 .319	1 7		0 0 0 1
+Bradford,C	.000	28	1	0	0	0	0	0	0	0	0	0	0	0 0	1	0	0 0	0	.000	.000	0	0	0 0
Bruce,J Cabrera,A	.256	103 135	406 479	61 66	104 134	211 208	20 32	0	29 14	75 59		2 5	1 3	9 0	102 83		1 9 2 19	4 17	.520	.321 .351	0 13	0	0 0 1 5
RIGHT	.392	133	125	00	49	64	6	Ö	3	14		1		0 0	17	3	5	17	.512	.434	1		0 0
LEFT	.240		354		85	144	26	0	11	45		4	5 4		66		14		.407	.323	12	4	1 5
+Cecchini,G *Cespedes,Y	.208	32 81	77 291	4 46	16 85	21 157	2 17	0	1 17	7 42		0 2		4 1	19 61	0	1 3	0 6	.273	.256 .352	12 4		0 0
*Conforto,M	.279	109	373	72	104	207	20	1	27	68	0	2	8 5	7 5	113	2	0 3	3	.555	.384	11		0 3
d'Arnaud,T	.244	112 37	348	39 6	85	154 19	19 1	1	16 1	57 4		3 0	2 2	3 3	59 22		0 12	4	.443	.293	18 4		0 1
deGrom,J Duda,L	.246	75	71 252	30	15 62	134	21	0	17	37		0		7 4	73		0 6	2	.268	.233	5		0 1
+Evans,P	.303	19	33	4	10	12	2	0	0	1		0	1	4 0	8		0 0	0	.364	.395	12		0 0
Familia,J +Flexen,C	.000	26 14	1 13	0	0	0	0	0	0	0		0 0		0 0	1 7		0 0	1	.000	.000	0		0 0
Flores,W	.271	110	336	42	91	164	17	1	18	52		6		17 1	54	1	1 14	9	.488	.307	21		2 5
	1.000	2 147	1 449	1 74	1	203	1 24	0	0 26	1 64		0		0 0	0 123		0 0		2.000		0 19	0	0 0
#Granderson, NY	.228	111	337	58	95 77	162	22	3	19	52		3 3	2 5		90		2 5	2	.452 .481	.323	16	4	1 3
+Gsellman,R	.147	27	34	2	5	5	0	0	0	4	3	1	0	6 0	14	0	0 0	4	.147	.268	0		0 0
Harvey,M #+Kelly,T	.059	19 70	34 89	2 11	2 17	2 30	0 7	0	0	1 14		0 3		1 0	13 25		0 3	1	.059	.086	0 35	8	0 0
NY	.000	1	1	0	Ő	0	ó	ő	ō	0		0		0 0	1		0 0	Ö	.000	.000	1		o ó
RIGHT	.000		0		0	0	0	0	0	0		0		0 0	0		0		.000	.000	0		0 0
LEFT Lagares,J	.000	94	1 252	37	0 63	0 92	0 16	0	0	0 15		0 1		0 0	1 56	7	0 3 6	3	.000	.000	1 10		0 0 0 1
Lugo,S	.138	20	29	4	4	9	2	0	1	2	5	0	0	0 0	10	0	0 1	ō	.310	.138	1	0	0 0
*Matz,S Milone,T #	.143	17 17	21 9	1	3 1	3 1	0	0	0	1		0		0 0	7 5		0 0	1	.143	.143 .273	2		0 1
NY	.200	11	5	Ö	1	1	0	Ö	0	1		0		1 0	4		0 0	Ö	.200	.333	0		0 0
Montero,R	.080	34	25	1	2	2	0	0	0	1		0		0 0	10		0 0	0	.080	.080	0		0 0
+Nido,T +Nimmo.B	.300	5 69	10 177	0 26	3 46	4 74	11	0	0 5	3 21		0	0 2 3	0 0	2 60		0 0	0	.400	.300	2 16		0 1
*+Pill,T	.000	7	5	0	0	0	0	ó	ō	0		0		0 0	1		0 0	Ö	.000	.000	0		o ō
Plawecki,K	.260	37 29	100 1	11	26 0	40	5 0	0	3	13 0		1		0 0	17 1		0 2	0	.400	.364	4		0 1
#Ramirez,N NY	.000	20	1	0	0	0	0	0	0	0		0		0 0	1		0 0	0	.000	.000	0		0 0
Reyes,J	.246	145	501	75	123	207	25	7	15	58		3	2 5		79	24	6 3	8	.413	.315	9		0 0
RIGHT LEFT	.267		120 381		32 91	60 147	6 19	2 5	6 9	19 39		0 3	2 1	2 1	22 57		0		.500	.343	2 7		0 0
Reynolds,M	.230	68	113	12	26	34	1	2	1	5		0		4 1	37	0	1 2	1	.301	.326	16		0 0
#Rivera,R	.252	74	218	23	55	94	9	0	10	35		1		4 3	70	0	1 4	1	.431	.305	3		0 0
NY *+Rivera,T	.230	54 73	174 214	15 27	40 62	68 92	4 13	0	8 5	23 27		1		9 3	54 32	0	1 3	1 6	.391 .430	.278	2 15	0 5	0 0
Robles,H	.000	46	0	0	0	0	0	0	0	0	1 (0	0	0 0	0	0	0 0	0	.000	.000	0	0	0 0
+Rosario,A +Sewald,P	.248	46 57	165 2	16 0	41 0	65 0	4	4	4	10 0		0 0		3 0	49 1		3 3	6 1	.394	.271	2		0 0
+Smith,D	.198	49	167	17	33	66	6	ő	9	26		1		4 0	49		0 5	2	.395	.262	4	2	1 4
+Smoker,J	.000	54	3	0	0	0	0	0	0	0		0		0 0	2		0 0	0	.000	.000	0		0 0
Syndergaard,I +Taijeron,T	.173. N	26	9 52	0	2	2 14	0	0	0	0		0 0		3 0 5 0	5 24		0 0	0	.222	.417	0 10		0 0
# Walker,N	.265	111	385	59	102	169	21	2	14	49	1 :	2		5 2	77	0	2 9	7	.439	.362	6		0 1
NY RIGHT	.264	73	265 71	40	70 15	117 21	13 6	2	10	36 3		2	4 2	7 1 8 1	47 16	0	1 4	5	.442	.339	3		0 0
LEFT	.284		194		55	96	7	2	10	33		2		9 0	31		3		.495	.353	Ö		0 0
* Wheeler,Z	.074	18	27	1	2	3	1	0	0	0		0		1 0	12		0 0	1	.111	.107	1		0 0
* Wright,D PITCHERS	.000	0 162	0 285	18	0 40	0 52	6	0	0	15	-	0 1		0 0	0 112		0 0	0 11	.000	.000	8		0 0
NEW YORK	.250				1379	2393	286	28	224	713	36 3	7 5	57 52		1291	58 2	3 118	92	.434	.320	215		6 30
OPPONENTS	.273	162	5628	863	1538	2522	278	23	220	830	49 5	3 5	55 59	3 51	1374	102 2	9 112	79	.448	.345	239	56	3 33
PITCHING S	TATI	STIC	S																				OPP
PITCHER	R/L	W-L	. ERA		G	GS C	G	GF S	зно	sv	II	Р	н	R	ER	HR	нв	ВВ	IBB	so	WP	вк	AVG
Blevins,J	L	6-0			75	0	0	5	0	1	49.		43	16	16	4	4	24	2	69	2	0	.229
+Bradford,C +Callahan,J	R R	2-0 0-0			28 9	0	0	7 5	0	0	33.: 6.:		30 7	17 4	14 3	3	0	13 1	1 0	27 5	1	0	.233 .250
deGrom,J	R	15-10	3.53	:	31	31	1	0	ŏ	Ö	201	.1	180	87	79	28	2	59	5	239	7	Ö	.237
Edgin, J	L R	0-1 2-2			46 26	0	0	0 15	0	1 6	37.0 24.1		39 21	16 14	15 12	3 1	5 1	18 15	1	27 25	1	1	.273 .231
Familia,J +Flexen,C	R	3-6			14	9	0	1	0	0	48.		62	44	42	11	2	35	0	36	1	0	.321
Gilmartin,S	L	0-0)	2	0	0	. 1	0	0	3	.1	8	5	5	2	0	1	0	4	1	0	.500
Goeddel,E +Gsellman,R	R R	0-1 8-7			33 25	0 22	0	14 1	0	0	29.0 119.1		28 138	17 85	17 69	8 17	0	11 42	0	33 82	2	0	.257 .280
Harvey,M	R	5-7			19	18	o .	o.	ő	ő	92.		110	70	69	21	6	47	3	67	6	1	.295
Lugo,S	R	7-5 2-7			19	18	0	1	0	0	101		114	57	53	13	2	25	1	85	2	1	.284
Matz,S +McGowan,K	L R	0-0			13 8	13 0	0	0	0	0	66.: 8.:		83 8	46 5	45 5	12 2	3	19 6	2	48 8	1	0	.305 .235
#Milone,T	L	1-3	7.63	;	17	8	0	2	0	1	48	.1	65	43	41	15	0	14	3	38	0	0	.317
NY Montero,R	L R	0-3 5-11			11 34	5 18	0	1 4	0	0	27 119.		36 141	28 75	26 73	9 12	0 5	12 67	3 5	22 114	0 6	0	.316 .306
+Pill,T	R	0-3			7	3	0	1	0	0	22.		22	16	13	3	2	10	2	16	0	0	.268
Plawecki,K	R	0-0	12.00)	2	0	0	2	0	0	3.0	0	5	4	4	3	0	0	0	0	0	0	.357
#Ramirez,N NY	R R	0-1 0-1			29 20	0	0	9 7	0	0	31. 21.		35 20	30 15	25 15	6 4	1	21 17	0	44 26	3 1	0	.273 .247
#Ramos,A	R	2-4	3.99)	61	0	0	55	0	27	58.	2	49	27	26	7	2	34	1	72	7	0	.223
NY Reed,A	R R	0-0 1-2			21 48	0	0	17 31	0	7 19	19.0 49.0		19 49	10 14	10 14	3 6	0	12 6	0	25 48	3 1	0	.257 .255
+Rhame,J	R	1-2			48 9	0	0	2	0	0	9.0		12	9	9	2	0	7	0	48 7	0	0	.255
Robles,H	R	7-5	4.92		46	0	Ō	9	0	0	56.	2	47	31	31	10	5	29	2	60	2	0	.226
Salas,F +Sewald,P	R R	1-2 0-6			48 57	0	0	7 12	0	0	45. 65.		60 58	35 36	30 33	7 8	0	20 21	6 2	47 69	4	0	.321 .237
+Smoker,J	L	1-2	5.11		54	0	0	7	0	0	56	.1	64	34	32	10	3	32	7	68	2	0	.282
Syndergaard,		1-2			7	7	0	0	0	0	30		29	14	10	0	1	3	1	34	3	0	.246
Wheeler,Z Wilk,A	R L	3-7 0-1			17 1	17 1	0	0	0	0	86 3.:		97 8	53 6	50 5	15 3	3	40 1	1	81 2	1	0	.284 .444
NEW YORK		70-92				162	_	60	5	34	1434.		1538	863	799	220	55	593	51	1374	55	5	.273
OPPONENTS + Rookie # To	otals	92-70	4.24	1	62 1	162	1	161	7	41	1445.	0	1379	735	681	224	57	529	31	1291	56	3	.250

2017 MISCELLANEOUS STATS

VS. NATIONAL LEAGUE

	Home		Ro	oad	Totals		
	W	L	W	L	W	L	
vs. Atlanta	5	4	7	3	12	7	
vs. Miami	4	5	3	7	7	12	
vs. Philadelphia	5	4	7	3	12	7	
vs. Washington	2	8	4	5	6	13	
Totals vs. East	16	21	21	18	37	39	

	Home		Ro	ad	Totals	
	W	L	W	L	W	L
vs. Chicago	2	1	0	3	2	4
vs. Cincinnati	3	1	1	2	4	3
vs. Milwaukee	2	2	0	3	2	5
vs. Pittsburgh	1	2	2	1	3	3
vs. St. Louis	2	2	1	2	3	4
Totals vs. Central	10	8	4	11	14	19

	Home		Ro	oad	Totals		
	W	L	W	L	W	L	
vs. Arizona	1	3	0	3	1	6	
vs. Colorado	2	1	1	2	3	3	
vs. Los Angeles	0	3	0	4	0	7	
vs. San Diego	1	2	2	2	3	4	
vs. San Francisco	2	1	3	0	5	1	
Totals vs West	6	10	6	11	12	21	

	Но	me	Ro	oad	Totals	
	W	L	W	L	W	L
TOTALS VS. N.L.	32	39	31	40	63	79

VS. AMERICAN LEAGUE

	Home		Ro	ad	Totals		
	W	L	W	L	W	L	
vs. Los Angeles	2	1	0	0	2	1	
vs. Houston	0	0	0	3	0	3	
vs. New York	0	2	0	2	0	4	
vs. Oakland	2	1	0	0	2	1	
vs. Seattle	0	0	1	2	1	2	
vs. Texas	1	1	1	1	2	2	

	Home		Ro	ad	Totals	
	W	L	W	L	W	L
TOTALS VS. A.L.	5	5	2	8	7	13

	Home		Road		Totals	
	W	L	W	L	W	L
OVERALL TOTALS	37	44	33	48	70	92

SITUATIONAL RECORDS

	Home		Ro	ad	Totals		
	W	L	W	L	W	L	
Shutouts	2	4	3	3	5	7	
SHO - Individual	0	1	0	0	0	1	
Extra Innings	1	5	2	3	3	8	
One-Run Decisions	12	10	9	14	21	24	
Two-Run Decisions	5	8	7	8	12	16	
vs. LH Starters	7	13	8	10	15	23	
vs. RH Starters	30	31	25	38	55	69	
Grass Fields	37	44	33	48	70	92	
Artificial Fields	0	0	0	0	0	0	
Day Games	6	17	8	16	14	33	
Night Games	31	27	25	32	56	59	

	W	L
Starters	49	64
Relievers	21	28
Streaks	5	7

	w	L	Split
Doubleheaders (Home)	0	0	1
Doubleheaders (Road)	1	1	1

MISCELLANEOUS

	Mets	Opp.
Double Plays	125	139
Triple Plays	0	0
Left on Base	1099	1211
Grand Slam HR	4	6
Home Runs - Home	101	96
Home Runs - Road	123	124

- ATTENDANCE

Home 2,460,622 (80 dates) 30,758 avg. Road 2,460,154 (81 dates) 30,372 avg.

2017 METS HIGHS AND LOWS

INDIVIDUAL RATTING HIGHS

INDIVIDUAL DATTING IIIGIIG
Longest Hitting Streak11, 3x. last - Cabrera, 9/4-9/17
Most Runs, Game4, Conforto, 5/14 at MIL
Most Hits, Game
Most RBI, Game6, Bruce, 5/2 at ATL
Most Doubles, Game 2, 16x, last - Nimmo, 9/25 vs. ATL G2
Most Triples, Game2, Reyes, 7/22 vs. OAK
Most Home Runs, Game3, Céspedes, 4/11 at PHI*
Home Runs, Consecutive Gm3, 3x, last - Céspedes, 8/11-8/14
Grand Slams4x, last - Flores, 9/2 at HOU G2
Pinch-Hit Home Runs 6x, last - Smith, 9/27 vs. ATL
Leadoff Home Runs11x, last - Reyes, 9/13 at CHI
Walk-off Home Runs1, Flores (off Castro), 7/22 vs. OAK
Most Walks, Game3, 14x, last - Aoki, Plawecki, 9/30 at PHI
Most Strikeouts, Game 4, 7x, last - Conforto, 7/15 vs. COL
Most Total Bases, Game14, Céspedes, 4/11 at PHI
Most Extra-Base Hits, Game4, Céspedes, 4/11 at PHI*
Most Stolen Bases, Game2, 4x, last - Reyes, 9/24 vs WAS

TEAM BATTING HIGHS

Most Runs, Game	16 E/2 at ATI
Fewest Runs, Game	
The state of the s	
Most Runs, Inning	-
Most Hits, Game	·
Fewest Hits, Game	
Most Hits, Inning8,	1st inning, 5/23 vs. SD
Most Total Bases, Game	48, 4/11 at PHI
Most Doubles, Game	9, 5/3 at ATL
Most Triples, Game	2, 4x, last - 9/17 at ATL
Most Home Runs, Game	7, 4/11 at PHI
Grand Slams, Game1, 4:	x, last - 9/2 at HOU G2
Home Runs, Consecutive Games	11 games, 4/5-4/15
Most Home Runs, Inning3,	
Back-to-Back HR	
1, 7x, last - Smith/d'Arnaud (d	off Tseng), 9/14 at CHC
Most Extra-Base Hits, Game	14, 4/11 at PHI
Most Walks, Nine-Inning Game	10, 9/27 vs. ATL
Most Walks, Extra Innings	
Most Strikeouts, Nine-Inning Game15, 2	
Most Strikeouts, Extra Innings	
Most Stolen Bases, Game	
LOB, Nine Innings	
LOB, Extra Innings	
Most Double Plays Hit into, Game3, 3x,	, last - 9/25 vs. ATL G2

FIELDING

Most Errors, Team, Game	3, 7x, last - 9/14 at CHC
Most Errors, Individual, Game 2,	8x, last -Rosario, 9/17 at ATL
Most Double Plays Turned, 9-Inn.	Gm 5, 8/19 vs. MIA*
Consecutive Errorless Gm., Team.	

INDIVIDUAL PITCHING HIGHS

Most Runs Allowed, Game9, deGrom, 9/5 vs. PHI
Most Hits Allowed, Game12, Harvey, 9/18 at MIA
Most HR Allowed, Game4, 2x, last - deGrom, 7/7 at STL
Most HR Allowed, Inning 3, 2x, last - Goeddel, 9/20 at MIA
Most Strikeouts, Game, Starter13, deGrom, 4/15 at MIA
Most Strikeouts, Game, Reliever6, Sewald, 5/7 vs. MIA
Most Walks, Game6, deGrom, 4/22 vs. WAS
Longest Winning Streak8, deGrom, 6/12-7/24
Longest Losing Streak6, 2x, Matz, Sewald (Both Active)
Most IP, Game
Most IP, Reliever4.0, 2x, last - Harvey, 9/23 at WAS
Consecutive Scoreless Inn., Starter17.0, Matz, 6/22-7/3
Consecutive Scoreless Inn., Reliever 14.0, Robles, 4/13-5/13

TEAM PITCHING HIGHS

TEMM TITOTHIO III	1110
Most Runs Allowed	23, 4/30 at WAS
Most Runs Allowed, Inning	8, 5th inning, 5/13 at MIL
Most Hits Allowed, Game	23, 4/30 at WAS
Most Hits Allowed, Inning7, 4x, last -	5th inning, 9/18 at MIA
Fewest Runs Allowed, Game	0, 5x, last - 8/30 at CIN
Fewest Hits Allowed, Game	2, 5/9 vs. SF
Most Consecutive Scoreless Innings	15.0, 2x, last - 9/7-9/8
Most Home Runs Allowed, Game	7, 4/30 at WAS*
Back-to-Back HR, Allowed	
12x, last - Ellis/Rojas o	off Goeddel, 9/20 at MIA
Grand Slams, Allowed1, 6x, Flexen	, 8/29 at CIN (Schebler)
Most Strikeouts, Nine Innings1	15, 4x, last - 8/9 vs. TEX
Most Strikeouts, Extra Innings	16, 4/13 at MIA
Most Walks Allowed, Nine Innings	11/13 at CHC
Most Walks Allowed, Extra Innings	9, 4/13 at MIA
Fewest Walks Allowed, Game	.0, 6x, last, - 7/25 @ SD
Most Pitchers Used, Nine Innings	8 - 5/10 vs. SF
Most Pitchers Used, Extra Innings	9, 2x, last - 9/30 at PHI

TEAM MISCELLANEOUS

TEAM MISCELLANEUUS	
Longest Game, Time, Nine-Inning Game	3:45, 8/24 vs. ARI
Longest Game, Time, Extra-Inning Game	5:38, 4/13 at MIA
Shortest Game, Time, Nine-Inning Game	2:23, 6/12 vs. CHC
Longest Game, Innings	16.0, 4/13 at MIA
Largest Paid Attendance, Home	44,384, 4/3 vs. ATL
Largest Paid Attendance, Road	47,715, 6/20 at LAD
Smallest Paid Attendance, Home	19,617, 9/6 vs. PHI
Smallest Paid Attendance, Road	12,491, 8.30 at CIN
Home Sellouts	4, last, 8/17 vs. NYY
Longest Winning Streak	5 games, 4/9-4/13
Longest Losing Streak	7 games, 5/10-5/17
Largest Deficit Overcome	
6 runs (Trailed 7-1 after T4,	Won 8-7), 5/5 vs. MIA
Largest Lead Lost	

......6 runs - (Led 7-1 after T5, Lost 11-9), 5/14 at MIL

RECORD BREAKDOWN

Leading After 6	58-9
Tied After 6	6-10
Trailing After 6	6-73
Leading After 7	57-6
Tied After 7	8-14
Trailing After 7	4-72
Leading After 8	60-3
Tied After 8	
Trailing After 8	0-79
Quality Start	40-22
Non Quality Start	30-70
Shutouts	
One Run Games	21-24
Two Run Games	12-16
Score 4 or More Runs	64-37
Score 3 or Less Runs	6-55

Hit a Home Run	57-65
Hit 2+ Home Runs	38-28
Do Not Allow a Home Run	32-17
Hit More Home Runs	41-16
Opponent Hits More HRs	12-43
Starter Goes 6.0 +	41-29
Starter Goes 7.0 +	21-8
Starter Goes 8.0 +	7-0
Home	37-44
Road	33-48
Day Games	14-33
Night Games	56-59
Scoring First	46-37
Opponent Scores First	24-55
vs. NL East	37-39
vs. NL Central	14-19
vs. NL West	12-21

interieague	/-13
Series at Home	11-12-3
Series on Road	9-14-3
Overall Series	20-25-6
First Game of Series	25-27
Rubber Game of Series	7-10
Last Game of Series	16-36
Series Sweeps	2-11
Errorless	47-47
Walk-off	
Last At-Bat	11-19
Extra Innings	3-8
vs. LHP Starters	14-23
vs. RHP Starters	56-69

2017 MAJOR LEAGUE STANDINGS

AMERICAN LEAGUE

MINICHIONIN CEN	UUL											
					Last 10				vs.	vs.	vs.	vs.
AL East	Won	Lost	Pct.	GB	Games	Streak	Home	Road	East	Cent	West	NL
* Boston	93	69	.574	-	5-5	Lost 1	48-33	45-36	41-35	20-14	16-16	16-4
y New York	91	71	.562	2.0	6-4	Lost 1	51-30	40-41	44-32	18-15	14-19	15-5
Tampa Bay	80	82	.494	13.0	6-4	Won 4	42-39	38-43	35-41	18-15	16-17	11-9
Toronto	76	86	.469	17.0	5-5	Won 1	42-39	34-47	33-43	13-18	21-14	9-11
Baltimore	75	87	.463	18.0	2-8	Lost 5	46-35	29-52	37-39	13-21	17-15	8-12
					Last 10				vs.	vs.	vs.	vs.
AL Central	Won	Lost	Pct.	GB	Games	Streak	Home	Road	East	Cent	West	NL
* Cleveland	102	60	.630	-	7-3	Won 1	49-32	53-28	22-12	50-26	24-8	6-14
y Minnesota	85	77	.525	17.0	7-3	Won 1	41-40	44-37	15-18	41-35	16-17	13-7
Kansas City	80	82	.494	22.0	5-5	Lost 1	43-38	37-44	17-15	35-41	19-15	9-11
Chicago	67	95	.414	35.0	6-4	Lost 1	39-42	28-53	13-20	33-43	15-18	6-14
Detroit	64	98	.395	38.0	2-8	Lost 1	34-47	30-51	16-17	31-45	9-24	8-12
					Last 10				vs.	vs.	vs.	vs.
AL West	Won	Lost	Pct.	GB	Games	Streak	Home	Road	East	Cent	West	NL
* Houston	101	61	.623	-	8-2	Won 1	48-33	53-28	21-13	15-17	50-26	15-5
Los Angeles	80	82	.494	21.0	4-6	Won 1	43-38	37-44	19-13	11-23	39-37	11-9
Seattle	78	84	.481	23.0	4-6	Lost 1	40-41	38-43	13-19	18-16	35-41	12-8
Texas	78	84	.481	23.0	2-8	Lost 1	41-40	37-44	12-20	18-16	34-42	14-6
Oakland	75	87	.463	26.0	6-4	Won 1	46-35	29-52	16-19	20-11	32-44	7-13
NATIONAL LEAI	GUE											
					Last 10				vs.	vs.	vs.	vs.
NL East	Won	Lost	Pct.	GB	Games	Streak	Home	Road	East	Cent	West	AL
* Washington	97	65	.599	-	5-5	Lost 2	47-34	50-31	47-29	19-15	21-11	10-10
Miami	77	85	.475	20.0	5-5	Lost 1	43-38	34-47	34-42	15-19	19-13	9-11
Atlanta	72	90	.444	25.0	3-7	Won 1	37-44	35-46	33-43	11-21	19-15	9-11
New York	70	92	.432	27.0	5-5	Lost 1	37-44	33-48	37-39	14-19	12-21	7-13
Philadelphia	66	96	.407	31.0	5-5	Won 1	39-42	27-54	39-37	11-21	11-23	5-15

rilliadelpilla	00	30	.407	31.0	5-5	WOIII	33-42	27-54	33-37	11-21	11-25	3-13
					Last 10				vs.	vs.	vs.	vs.
NL Central	Won	Lost	Pct.	GB	Games	Streak	Home	Road	East	Cent	West	AL
* Chicago	92	70	.568	-	7-3	Lost 1	48-33	44-37	21-13	46-30	13-19	12-8
Milwaukee	86	76	.531	6.0	5-5	Won 1	44-37	42-39	18-14	40-36	17-17	11-9
St. Louis	83	79	.512	9.0	3-7	Lost 1	44-37	39-42	22-10	34-42	19-15	8-12
Pittsburgh	75	87	.463	17.0	7-3	Won 2	44-37	31-50	21-13	33-43	11-21	10-10
Cincinnati	68	94	.420	24.0	2-8	Won 1	39-42	29-52	13-20	37-39	13-20	5-15

					Last 10				vs.	vs.	vs.	vs.
NL West	Won	Lost	Pct.	GB	Games	Streak	Home	Road	East	Cent	West	AL
* Los Angeles	104	58	.642	-	8-2	Won 2	57-24	47-34	24-10	23-9	41-35	16-4
y Arizona	93	69	.574	11.0	6-4	Won 1	52-29	41-40	19-14	17-16	45-31	12-8
y Colorado	87	75	.537	17.0	5-5	Lost 2	46-35	41-40	17-16	18-15	42-44	10-10
San Diego	71	91	.438	33.0	3-7	Lost 1	43-38	28-53	14-19	16-17	33-43	8-12
San Francisco	64	98	.395	40.0	5-5	Won 1	38-43	26-55	9-23	18-16	29-47	8-12

^{*} Division Winner y Wild Card Winner





10 MLB CENTRAL
1 HIGH HEAT SUSSON
2 THE RUNDOVN
4 MLB NOV
5 INTENTIONAL TALK
6 MLB TONIGHT





METS HALL OF FAME



INAN WHITNEY PAYSON

OWNER 1960-1975 • PRESIDENT 1968-1975

INDUCTED 1981

A Whitney family heiress, Payson became the Mets first owner when the franchise was formed in 1960...A trailblazer as the first woman to buy a Major League Baseball team... She also served as the Mets President from 1968 to 1975 and was the team's biggest fan...While a minority owner of the New York Giants, she voted against the team's move to San Francisco in 1957.



CHARLES DILLON "CASEY" STENGEL

MANAGER 1962-1965 • VICE PRESIDENT 1965-1975

INDUCTED 1981

New York Baseball Institution and seven-time World Series winning manager was lured out of retirement to become the Mets first manager...Fans grew to love the Mets as Stengel's charismatic personality and witty observations offset the club's struggles in its infancy...His 37 was the first Mets number to be retired (1965)...Elected to the National Baseball Hall of Fame in 1966.



GILBERT RAYMOND "GIL" HODGES PLAYER 1962-1963 • MANAGER 1968-1971

INDUCTED 1982

Managed the Miracle Mets to their first World Series Championship in 1969...His leadership transformed the franchise as players adopted his work ethic and were inspired by his dignity and integrity...Became a fan favorite in New York as an eight-time All-Star with the Brooklyn Dodgers...An original Met, he hit the first home run in team history...His 14 was the second Mets number to be retired (1973).



GEORGE M. WEISSPRESIDENT 1961-1966

INDUCTED 1982

The Mets first president who laid the foundation for the 1969 World Series Championship...He hired Casey Stengel to become the team's first manager...Under his leadership, the Mets signed and developed Tom Seaver, Nolan Ryan and Tug McGraw...Won seven World Series Championships as a General Manager before joining the Mets...Elected to the National Baseball Hall of Fame in 1971.



WILLIAM A. SHEA

INDUCTED 1983

Prominent New York attorney who was the driving force in the effort to bring National League baseball back to the city after the Dodgers and Giants left for California in 1957...Spearheaded New York's baseball task force, whose proposed rival league forced Major League Baseball to grant the city an expansion franchise in 1960...Shea Stadium, home of the Mets (1964-2008), was named in his honor.



JOHN JOSEPH "JOHNNY" MURPHY

CHIEF SCOUT 1961-1963 • VICE PRESIDENT 1964-1967 • VP & GENERAL MANAGER 1968-1970

INDUCTED 1983

General Manager who reshaped the Mets from lovable losers into World Champions... Recruited Gil Hodges to manage the club and engineered the acquisitions of Tommie Agee and Donn Clendenon, keys to the 1969 World Series title...The team developed pitchers Tom Seaver, Jerry Koosman, and Nolan Ryan during his tenure...A native New Yorker, he pitched on seven World Series Championship teams.



RALPH KINER BROADCASTER 1962-2014

INDUCTED 1984

An original Met...Emmy award-winning broadcaster for the Mets over five decades... Formed one of baseball's prominent broadcasting teams with Lindsey Nelson and Bob Murphy...Well-known for his post-game interviews with players on "Kiner's Korner"... The Mets Home TV Booth is named in his honor...During his 10-year playing career he hit 369 home runs...Elected to the National Baseball Hall of Fame in 1975.



BOB MURPHY BROADCASTER 1962-2003 INDUCTED 1984

An original Met and broadcaster from the team's inaugural season until his retirement in 2003...Honored with the National Baseball Hall of Fame's Ford C. Frick Award in 1994...Teamed with Ralph Kiner and Lindsey Nelson on both television and radio before moving to radio exclusively in 1982...Provided his trademark "Happy Recap" after each Mets victory...The Mets home radio booth is named in his honor.



LINDSEY NELSON BROADCASTER 1962-1978

INDUCTED 1984

An original Met...Formed one of baseball's prominent broadcasting teams for 17 seasons with Ralph Kiner and Bob Murphy...His trademark "Hello everybody, I'm Lindsey Nelson" opened each broadcast...Also worked as an announcer for Notre Dame football, the National Football League and the Cotton Bowl...Known for his colorful jackets...Honored with the National Baseball Hall of Fame's Ford C. Frick Award in 1988.



DERREL MCKINLEY "BUD" HARRELSON

SHORTSTOP 1965-1977 • COACH 1982, 1985-1990 • MANAGER 1990-1991

INDUCTED 1986

Player, coach and manager for over 20 seasons with the Mets...The only person to be in a Mets uniform for the club's two World Series Championships (player in 1969, coach in 1986)...The two-time All-Star and Gold Glove winner played shortstop for 13 seasons... Upon retirement, ranked among the team's leaders in hits (1,029) and runs (490)... Managed the Mets for two seasons, compiling a 145-129 record.



DANIEL JOSEPH "RUSTY" STAUB

"LE GRAND ORANGE" OUTFIELDER • FIRST BASEMAN 1972-1975, 1981-1985

INDUCTED 1986

The All-Star outfielder helped the Mets return to the World Series in 1973 where he batted .423...Hit three home runs in the 1973 National League Championship Series... In 1975, became the first Mets player with 100 RBI in a season...One of the most successful pinch hitters in baseball history...Well-known for his charitable efforts on behalf of New York City Police and Firefighters' families.



GEORGE THOMAS SEAVER PITCHER 1967-1977, 1983

INDUCTED 1988

The three-time Cy Young award winner became the face of the franchise and one of the most dominant pitchers in Major League Baseball history...Ranks first in club history in wins (198), ERA (2.57) and strikeouts (2,541)...Elected to the National Baseball Hall of Fame in 1992 with 311 career wins and a record (at the time) 98.84% of the vote...His 41 was the third Mets number retired (1988).



JERRY KOOSMAN "KOOZ" • PITCHER 1967-1978

INDUCTED 1989

The winningest left-handed pitcher in Mets history...Won two games during the 1969 World Series including a complete game in the decisive Game Five...Won 19 games including seven shutouts as a rookie...Among the club's leaders in wins (140), starts (346), complete games (108) and shutouts (26)...Mets scouts discovered the two-time All-Star while he was pitching for the U.S. Army.



ED KRANEPOOL FIRST BASEMAN 1962-1979

INDUCTED 1990

The only man to play in each of the Mets first 18 seasons...Finished his career as the team leader in hits (1,418) and doubles (225)...Hit a home run in Game Three of the 1969 World Series and delivered a two-run single in the deciding Game Five of the 1973 National League Championship Series...Native New Yorker was a baseball star at James Monroe High School in the Bronx.



CLEON JOSEPH JONES
OUTFIELDER 1963, 1965-1975

INDUCTED 1991

Best remembered for catching the final out of the 1969 World Series...Batted .340 that season with 12 home runs and 75 RBI and started in the All-Star Game...Established a then club record 23-game hitting streak in 1970...Had a .281 lifetime batting average with the Mets, and ranks among the team's leaders in hits (1,188), runs (563) and games played (1,201).



GERALD WAYNE "JERRY" GROTE

CATCHER 1966-1977

INDUCTED 1992

Two-time All-Star catcher who played 12 seasons with the Mets...Anchored the Mets pitching staffs of the 1969 World Series Champions and the 1973 National League Pennant Winners...One of the top defensive catchers in the game, leading National League catchers in fielding percentage in 1975...Ranks among the club's all-time leaders in games played (1,235), hits (994) and multi-hit games (258).



FRANK EDWIN "TUG" MCGRAW PITCHER 1965-1967, 1969-1974

INDUCTED 1993

The free-spirited closer whose catchphrase "Ya Gotta Believe" became the rallying cry for the Mets run to the 1973 World Series...The left-hander saved 25 games and was an emotional leader in the clubhouse as the club captured its second National League Pennant...A member of the 1969 World Series Championship team...An All-Star in 1972...Ranks among the Mets All-Time Saves Leaders with 86.



WILLIAM HAYWARD "MOOKIE" WILSON OUTFIELDER 1980-1989 • COACH 1997-2002

INDUCTED 1996

Renowned for one of the most memorable moments in Mets history in Game Six of the 1986 World Series...Wilson's trickling groundball brought home the winning run, capping a three-run rally in the 10th inning...Upon his retirement, led the Mets in stolen bases (281) and triples (62)...Wilson's postseason heroics and energetic play over 10 seasons made him one of the most popular Mets of all time.



KEITH HERNANDEZ FIRST BASEMAN 1983-1989

INDUCTED 1997

The Mets captain's leadership, clutch hitting and defense helped turn around the fortunes of the franchise, culminating with the 1986 World Series Championship...Had three RBI in Game Seven of the Series...Ranks among the Mets all-time leaders in RBI (468), batting average (.297) and hits (939)...Slick-fielding defense at first base earned him 11 straight Gold Glove Awards...The 1979 National League Co-MVP.



GARY EDMUND CARTER
"KID" • CATCHER 1985-1989

INDUCTED 2001

His acquisition for the 1985 season provided the final piece for the Mets Championship the following year...The veteran catcher belted two home runs in a crucial victory in Game Four of the World Series and ignited the 10th inning rally in Game Six...Finished his career with 324 home runs...An 11-time All-Star and three-time Gold Glove winner... Inducted into the National Baseball Hall of Fame in 2003.



TOMMIE AGEEOUTFIELDER 1968-1972

INDUCTED 2002

The Gold Glove center fielder is best remembered for his two catches in Game Three of the 1969 World Series that saved a combined five runs...He also led off that game with a home run...Hit the longest home run in Shea Stadium history on April 10, 1969, the only ball ever to be hit into the Upper Deck in fair territory.



JOHN FRANCIS "FRANK" CASHEN GENERAL MANAGER & COO 1980-1991

INDUCTED 2010

His eye for talent and leadership helped revitalize a franchise that had finished in last place for three consecutive seasons...From 1984-1990, the Mets averaged more than 95 victories each year and won a World Series Championship in 1986 with a record 108 wins...Won 100 games and another Division title two years later...Drafted future All-Star Darryl Strawberry and traded for Keith Hernandez and Gary Carter.



DWIGHT EUGENE "DOC" GOODEN
PITCHER 1984-1994

INDUCTED 2010

A four-time All-Star, his blazing fastball and double-figure strikeout games electrified the crowds at Shea Stadium for 11 years...Won 1984 National League Rookie of the Year while setting the rookie record for strikeouts (276)...In 1985, Doc became the youngest pitcher ever to win Cy Young honors at age 20 when he captured the "Triple Crown" of pitching: wins (24), strikeouts (268) and ERA (1.53).



DAVID "DAVEY" JOHNSON MANAGER 1984-1990

INDUCTED 2010

A bold leader who transformed the Mets into winners after seven straight losing seasons...In 1986, his club won 108 regular season games en route to the World Series Championship...He finished his Mets career with the best managerial record in franchise history (595-417)...From 1984-1990, the Mets averaged more than 95 victories and captured a second division crown in 1988 with 100 wins.



DARRYL STRAWBERRY
"STRAW" • OUTFIELDER 1983-1990

INDUCTED 2010

Known for his booming home runs that bounced off scoreboards and stadium roofs... His arrival in New York re-energized the franchise...A seven-time All-Star with the Mets and number one overall draft pick...Won National League Rookie of The Year in 1983... The Mets leader in home runs (252), extra-base hits (469), RBI (733) and runs (662)... Won the National League home run crown (39) in 1988.



JOHN FRANCO PITCHER 1990-2004 INDUCTED 2012

The Brooklyn native holds the club record for saves (276) and games pitched (695)... His 15-year playing career is the second longest in franchise history...A four-time All-Star, he ranks fourth on Major League Baseball's career saves list (424), the most by a left-hander...Was 2-0 with a 1.88 ERA in Mets postseason games...Named team captain in 2001...Wore his father's NYC Sanitation Department t-shirt under his uniform.



MIKE PIAZZA CATCHER 1998-2005 INDUCTED 2013

The greatest home run-hitting catcher of all-time invigorated the franchise when he was acquired on May 22, 1998...A seven-time Mets All-Star...When baseball resumed after the 9/11 attacks, his game-winning home run against the Braves lifted the spirits of our city...Hit 220 home runs and had 655 RBI during his Mets career...Ranks first in team history with a .542 slugging percentage.



				METS HALL	. OF FAME
1981	Joan Payson	1986	Bud Harrelson	1997	Keith Hernandez
	Casey Stengel		Rusty Staub	2001	Gary Carter
1982	Gil Hodges	1988	Tom Seaver	2002	Tommie Agee
	George Weiss	1989	Jerry Koosman	2010	Frank Cashen
1983	Bill Shea	1990	Ed Kranepool		Davey Johnson
	Johnny Murphy	1991	Cleon Jones		Dwight Gooden
1984	Lindsey Nelson	1992	Jerry Grote		Darryl Strawberry
	Bob Murphy	1993	Tug McGraw	2012	John Franco
	Ralph Kiner	1996	Mookie Wilson	2013	Mike Piazza

METS RETIRED NUMBERS



Casey Stengel's #37 was officially retired on September 2, 1965 in a small, private ceremony at Shea Stadium. Stengel was named the Mets first manager on September 29, 1961 and despite the team's early on-field struggles, the city proudly embraced

their "lovable losers" due to Stengel's witty charm and dynamic personality. Stengel led the Mets to a 40-120 record in 1962 and then had an 11-game improvement, going 51-111 the following year. The Mets were 31-65 when Stengel fractured his hip on July 24, 1965 ending his managerial career. Stengel continued to serve in the Mets front office as a scout, public speaker and Vice President. He was still a member of the Mets front office when he passed away due to cancer on September 29, 1975 at age 85. Stengel was elected to the Baseball Hall of Fame in 1966 and later was inducted into the Mets Hall of Fame in 1981.



Gil Hodges' #14 was retired on June 9, 1973 during the Old Timers Day ceremony at Shea. Hodges played for the Mets from 1962-1963 and hit the club's very first home run on April 11, 1962 in the team's first game at St. Louis. He was named the club's third manager

on October 11, 1967. Just two years later, after never posting a winning season, Hodges guided the Miracle Mets to the 1969 World Championship after beating the Atlanta Braves in the National League Championship Series and then topping the heavily favored Baltimore Orioles in five games in the World Series. Hodges was named the Manager of the Year by *The Sporting News* and the National League Manager of the Year by the Associated Press following the season. Hodges guided the Mets from 1968-1971, compiling 339 victories. He died from a heart attack on April 2, 1972 shocking and saddening the organization and baseball community. He was inducted into the Mets Hall of Fame in 1982.



Tom Seaver's #41 was retired in a ceremony that took place in a special tribute at Shea Stadium on June 24, 1988. Seaver won three Cy Young Awards and was a nine-time All-Star with the Mets. The Franchise won 20 or more games four times with the Mets.

He earned Rookie of the Year honors in 1967. Seaver was 25-7 in 1969 to help the Mets capture the World Series. He ranks first in team history in wins (198), complete games (171), ERA (2.57), strikeouts (2,541), and shutouts (44) after pitching with New York from 1967-1977 and returning for one final year in 1983. He was elected to the Baseball Hall of Fame in 1992 with the highest percentage (98.84) in Hall of Fame history at the time. Seaver was inducted into the Mets Hall of Fame in 1988.



The Mets retired Mike Piazza's #31 on July 30, 2016. Piazza became the second player to have his number retired joining Tom Seaver. Piazza was elected to the Baseball Hall of Fame in 2016. He was inducted into the Mets Hall of Fame in 2013.

Piazza hit 220 home runs and had 655 RBI during his Mets career (1998-2005). He was a seven-time All-Star with the Mets and helped guide the club to back-to-back playoff appearances in 1999-2000. Piazza has the highest slugging percentage (.542) in team history and is third in home runs and RBI. His 396 home runs are the most by a catcher in the history of the game. Piazza hit a gamewinning home run vs. Atlanta on September 21, 2001 in the first game in NYC after the 9/11 attacks helping to lift the spirits of the city.



On April 8, 2008, in the final home opener in Shea Stadium's history, the Mets honored William A. Shea, the man for whom their previous ballpark was named after, by placing the name "Shea" alongside the retired numbers. Thirty members of the Shea family spanning three generations took part

in the celebration. Shea was an attorney and the driving force to bring National League baseball back to New York City after the departure of the New York Giants and Brooklyn Dodgers in 1957. He spearheaded New York City Mayor Robert Wagner's four-man baseball task force, which helped form the proposed rival Continental League. Major League Baseball granted New York a National League expansion franchise in 1960 and the Continental League agreed to disband. Shea was inducted into the Mets Hall of Fame in 1983. He died at age 84 on October 2, 1991.



Ralph Kiner, one of the most beloved figures in franchise history, passed away on February 6, 2014 at age 91. An original Met, Kiner announced games on television and radio for 52 years. On Opening Day, 2014, the Mets unveiled a commemorative logo on the leftfield

wall and wore a patch on their uniforms during the season. He educated and entertained generations of Mets fans, and his post-game show "Kiner's Korner" was an integral part of Mets lore. He joined the Mets broadcast booth after a 10-year Hall-of-Fame career with the Pittsburgh Pirates. He was inducted into the Mets Hall of Fame in 1984. The television booth at Shea Stadium was dedicated in his honor on August 16, 2002 and SNY's booth at Citi Field bears Kiner's name.



On April 15, 1997 in a historic ceremony at Shea Stadium, acting commissioner Bud Selig announced the retirement of Jackie Robinson's #42 throughout Major League Baseball. "The day Jackie Robinson stepped on a major league field will forever be remembered as baseball's proudest moment," said Selig during the ceremony as he stood side-by-side with Jackie's widow Rachel and President Bill Clinton. "Major League Baseball is retiring #42 in tribute to his great achievements and for the significant contributions he made to society. Number 42 belongs to Jackie Robinson for the ages."

1964 ALL-STAR GAME

The National League posted its seventh straight All-Star Game victory with a 7-4 win over the American League on July 7, 1964 at Shea Stadium. The All-

Star Game ended in dramatic fashion as Philadelphia's Johnny Callison stroked a three-run, walk-off home run in the bottom off the ninth inning off Boston's Dick Radatz to cap a four-run frame for the NL. San Francisco's Willie Mays started the ninth inning rally with a walk and stolen base. He scored on an infield single by teammate Orlando

an infield single by teammate Orlando
Cepeda's infield single and error by
Yankees first baseman Joe Pepitone. The
Cardinals' Curt Flood ran for Cepeda and
Cincinnati's Johnny Edwards followed
with a walk. Two outs later, Callison
sent National League fans home happy.
Ron Hunt became the first Met to start

an All-Star Game with his appearance at second base. Hunt went 1-3 with a single. The AL jumped out on top 1-0 in the first inning on a RBI single by Minnesota's Harmon Killebrew off Los Angeles' Don Drysdale. The Cubs' Billy Williams and St. Louis' Ken Boyer each belted solo home runs in the bottom of the fourth off Kansas City's John Wyatt to give the

National League a 2-1 lead. The NL extended its lead to 3-1 in the fifth when Pittsburgh's

Roberto Clemente singled and scored from first on a two-out double by the Cardinals' Dick Groat. The American League tied the contest up 3-3 in the sixth when the Yankees' Mickey Mantle and Killebrew opened the frame with singles. One out later, Baltimore's Brooks Robinson tripled both runs home as Mays just missed what would have been a spectacular diving catch. The AL retook a one run lead in the seventh inning. The Yankees' Elston Howard was hit by a pitch and Kansas City's Rocky Colavito laced a pinch-hit double to put

runners at second and third. The Angels' Jim Fregosi lofted a sacrifice fly to center to score Howard. Boyer finished 2-4 for the NL while Killebrew was 3-4 and Robinson went 2-4 for the AL.

AMERICAN LEAGUE NATIONAL LEAGUE

0 0

0 0 2

1 0 0

- 4 9

AMERICAN

N	Λ	_	- 1	\cap	NI	Λ	- 1
1.4	\sim			$^{\circ}$	1.4	\sim	- 1-

	AB	R	н	RBI	вв	so	РО	Α	
Fregosi, ss	4	1	1	1	0	1	4	1	-
Oliva, rf	4	0	0	0	0	1	0	0	
Radatz, p	1	0	0	0	0	1	0	0	
Mantle, cf	4	1	1	0	0	2	2	0	
Hall, cf	0	0	0	0	0	0	0	0	
Killebrew, If	4	1	3	1	0	0	0	0	
Hinton, If	0	0	0	0	0	0	0	0	
Allison, 1b	3	0	0	0	1	2	9	0	
Pepitone, pr/1b	0	0	0	0	0	0	1	0	
Robinson, 3b	4	0	2	2	0	0	1	2	
Richardson, 2b	4	0	1	0	0	1	0	4	
Howard, c	3	1	0	0	0	2	9	0	
Chance, p	1	0	0	0	0	0	0	1	
Wyatt, p	0	0	0	0	0	0	0	1	
Siebern, ph	1	0	0	0	0	0	0	0	
Pascual, p	0	0	0	0	0	0	0	1	
Colavito, ph/rf	2	0	1	0	0	0	0	0	
Totals	35	4	9	4	1	10	26	10	Ī

E: Pepitone (1). 2B: Colavito (1 off Farrell). 3B: Robinson (1 off Short). SF: Fregosi (1 off Farrell). HBP: Howard (1 by Farrell)

	AB	R	Н.	RBI	BB	so	PO	Α	
Clemente, rf	3	1	1	0	0	1	1	0	
Short, p	0	0	0	0	0	0	0	1	
Farrell, p	0	0	0	0	0	0	0	0	
White, ph	1	0	0	0	0	1	0	0	
Marichal, p	0	0	0	0	0	0	0	0	
Groat, ss	3	0	1	1	0	1	0	0	
Cardenas, pr/ss	1	0	0	0	0	1	1	0	
Williams, If	4	1	1	1	0	0	1	0	
Mays, cf	3	1	0	0	1	0	7	0	
Cepeda, 1b	4	0	1	0	0	0	6	0	
Flood, pr	0	1	0	0	0	0	0	0	
Boyer, 3b	4	1	2	1	0	1	0	2	
Torre, c	2	0	0	0	0	0	5	0	
Edwards, c	1	1	0	0	1	1	5	0	
Hunt, 2b	3	0	1	0	0	1	1	0	
Aaron, ph	1	0	0	0	0	1	0	0	
Drysdale, p	0	0	0	0	0	0	0	3	
Stargell, ph	1	0	0	0	0	0	0	0	
Bunning, p	0	0	0	0	0	0	0	0	
Callison, ph/rf	3	1	1	3	0	0	0	0	
Totals	34	7	8	6	2	8	27	6	

PB: Torre (1). 2B: Groat (1 off Pascual). HR: Williams (1-4th inning off Wyatt); Boyer (1-4th inning off Wyatt); Callison (1-9th inning off Radatz). IBB: Edwards (1 by Radatz). SB: Mays (1)

AMERICAN LEAGUE	IP	Н	HR	R	ER	BB	K
Chance	3.0	2	0	0	0	0	2
Wyatt	1.0	2	2	2	2	0	0
Pascual	2.0	2	0	1	1	0	1
Radatz, L (0-1)	2.2	2	1	4	4	2	5
Totals	8.2	8	3	7	7	2	8

NATIONAL LEAGUE	IP	Н	HR	R	ER	BB	K
Drysdale	3.0	2	0	1	0	0	3
Bunning	2.0	2	0	0	0	0	4
Short	1.0	3	0	2	2	0	1
Farrell	2.0	2	0	1	1	1	1
Marichal, W (1-0)	1.0	0	0	0	0	0	1
Totals	9.0	9	0	4	3	1	10

WP: Drysdale (1). HBP: Farrell (1-Howard). IBB: Radatz (1-Edwards) Time of Game: 2:37. Attendance: 50,850. Umpires: Ed Sudol (NL), Joe Paparella (AL), Frank Secory (NL), Nestor Chylak (AL), Al Salerno (AL), Doug Harvey (NL)

2013 ALL-STAR GAME

The Mets hosted their second All-Star Game in team history on July 16, 2013 at Citi Field and the American League pushed across single runs in the fourth,

fifth and eighth innings to come away with

a 3-0 victory over the National League...A sellout crowd of 45,186 witnessed the event, the first All-Star Game in Queens since the 1964 contest at Shea...New York was represented by 24-year old RHP Matt Harvey who started for the NL, third baseman David Wright, who became the second Met to start an All-Star Game on his own field, and Manager Terry Collins.

who was a coach for the third time...Harvey worked 2.0 scoreless innings racking up three strikeouts, including Miguel Cabrera, while yielding just one hit...Harvey became the third pitcher in team history to start an All-Star Game, joining Tom Seaver (1970) and Dwight Gooden (1986, 1988)...The last

pitcher to start an All-Star Game in his home park was Roger Clemens in 2004 at Houston...Wright, who was 1-3 and picked up one of three NL hits (a seventh

inning single) was selected to his seventh All-Star Game and it was his fifth start, tying

Darryl Strawberry for the second-most in team history...Wright's seven All-Star appearances are tied for second-most in franchise history with Piazza and Strawberry...Chicago's Chris Sale worked 2.0 perfect innings to pick up the win for the AL...Cleveland's Jason Kipnis, Toronto's José Bautista

and Baltimore's J.J. Hardy knocked in the runs for the American League....The

Yankees' Mariano Rivera took home MVP honors after receiving a standing ovation from both teams and the entire stadium when he entered the game in the eighth inning...Rivera retired all three hitters he faced.

AMERICAN LEAGUE
NATIONAL LEAGUE

0 0 0

1 1 0

0 1 0

- 3 9 0

AMERICAN

I C A N N A T I O N A L

	AB	R	Н	RBI	вв	so	РО	Α
Trout, If-cf	3	0	1	0	0	0	1	0
Hunter, ph-cf	1	0	0	0	0	0	0	0
Cano, 2b	0	0	0	0	0	0	0	0
Pedroia, pr-2b	2	0	0	0	0	1	1	2
Kipnis, 2b	1	0	1	1	0	0	1	1
Cabrera, 3b	3	1	1	0	0	1	1	3
Machado, 3b	1	0	0	0	0	1	0	1
Davis, 1b	3	0	1	0	0	1	7	1
Fielder, 1b	1	0	1	0	0	0	3	0
Bautista, rf	1	0	0	1	0	1	0	0
Cruz, rf	1	0	0	0	1	0	0	0
Ortiz, dh	2	0	0	0	0	0	0	0
Encarnacion, ph	2	0	0	0	0	0	0	0
Jones, cf	3	1	1	0	0	2	2	0
Gordon, If	1	0	0	0	0	0	1	0
Mauer, c	2	0	1	0	0	0	4	0
Perez, c	1	1	1	0	0	0	1	1
Hardy, ss	2	0	0	1	0	0	1	1
Peralta, ss	1	0	1	0	0	0	0	1
Scherzer, p	0	0	0	0	0	0	1	0
Sale, p	0	0	0	0	0	0	0	1
Hernandez, p	0	0	0	0	0	0	0	0
Moore, p	0	0	0	0	0	0	0	0
Balfour, p	0	0	0	0	0	0	0	0
Holland, p	0	0	0	0	0	0	0	0
Cecil, p	0	0	0	0	0	0	0	0
Delabar, p	0	0	0	0	0	0	0	0
Rivera, p	0	0	0	0	0	0	0	0
Nathan, p	0	0	0	0	0	0	0	0
Totals	31	3	9	3	1	7	27	11

	АВ	R	н	RBI	вв	so	РО	Α
Phillips, 2b	2	0	0	0	0	0	1	2
Carpenter, 2b	2	0	0	0	0	1	1	2
Beltrán, rf	2	0	1	0	0	0	2	0
McCutchen, pr-cf	2	0	0	0	0	2	1	0
Votto, 1b	2	0	0	0	0	1	1	0
Goldschmidt, 1b	2	0	1	0	0	0	6	0
Wright, 3b	3	0	1	0	0	0	0	0
Alvarez, 3b	1	0	0	0	0	0	0	0
Gonzalez, If	2	0	0	0	0	1	1	0
Brown, If	1	0	0	0	0	1	0	0
Molina, c	2	0	0	0	0	0	3	0
Posey, c	1	0	0	0	0	1	4	0
Tulowitzki, ss	2	0	0	0	0	1	2	2
Segura, ss	1	0	0	0	0	0	1	
Cuddyer, dh	1	0	0	0	1	0	0	0
Craig, ph	1	0	0	0	0	0	0	0
Harper, cf-rf	2	0	0	0	0	0	4	0
Gomez, rf	1	0	0	0	0	0	0	0
Harvey, p	0	0	0	0	0	0	0	0
Kershaw, p	0	0	0	0	0	0	0	0
Corbin, p	0	0	0	0	0	0	0	0
Lee, p	0	0	0	0	0	0	0	0
Fernandez, p	0	0	0	0	0	0	0	0
Chapman, p	0	0	0	0	0	0	0	0
Kimbrel, p	0	0	0	0	0	0	0	0
Grilli, p	0	0	0	0	0	0	0	0
Totals	30	0	3	0	1	8	27	9
2B: Goldschmidt, SE	3: McC	Cutch	en. V	VP: Ki	mbre	l.		

2B: Goldschmidt. SB: McCutchen. WP: Kimbrel HBP: Harvey

2B: Cabrera, Trout, Kipnis, Jones. 3B: Fielder.

SF: Bautista. HBP: Cano.

AMERICAN LEAGUE	IP	н	HR	R	ER	вв	K
Scherzer	1.0	0	0	0	0	0	1
Sale (W)	2.0	0	0	0	0	0	2
Hernandez	1.0	1	0	0	0	0	0
Moore	1.0	0	0	0	0	0	0
Balfour	1.0	0	0	0	0	1	1
Holland	0.1	1	0	0	0	0	0
Cecil	0.1	0	0	0	0	0	1
Delabar	0.1	0	0	0	0	0	1
Rivera	1.0	0	0	0	0	0	0
Nathan (S)	1.0	1	0	0	0	0	2
Totals	9.0	3	0	0	0	1	8

NATIONAL LEAGUE	IP	Н	HR	R	ER	BB	K
Harvey	2.0	1	0	0	0	0	3
Kershaw	1.0	0	0	0	0	0	0
Corbin (L)	1.0	2	0	1	1	0	0
Lee	1.0	2	0	1	1	0	0
Fernandez	1.0	0	0	0	0	0	2
Chapman	1.0	0	0	0	0	1	1
Kimbrel	1.0	3	0	1	1	0	1
Grilli	1.0	1	0	0	0	0	0
Totals	9.0	9	0	3	3	1	7

WP: Kimbrel. HBP: Harvey. Time of Game: 3:06. Attendance: 45,186.

Umpires: HP-John Hirschbeck, 1B-Wally Bell, 2B-Larry Vanover, 3B-Paul Emmel, LF-Rob Drake, RF-Chad Fairchild.

METS ALL-STAR SELECTIONS

4060	District Astronomy OF	4005	Carrie Carriant C	2002	Miles Dissess C
1962	Richie Ashburn, OF	1985	Gary Carter+, C Ron Darling, RHP		Mike Piazza*, C
1963	Duke Snider, OF		Dwight Gooden, RHP		Armando Benitez, RHP
1964	Ron Hunt*, 2B		Darryl Strawberry*, OF	2004	Tom Glavine, LHP Mike Piazza*, C
1965	Ed Kranepool, 1B	1986	Gary Carter*, C	2005	
1966	Ron Hunt, 2B		Sid Fernandez, LHP	2005	Carlos Beltrán*, OF Pedro Martinez, RHP
1967	Tom Seaver, RHP		Dwight Gooden*, RHP		Mike Piazza*, C
1968	Jerry Grote*, C		Keith Hernandez*, 1B	2006	Carlos Beltrán*, CF
	Jerry Koosman, LHP Tom Seaver, RHP		Darryl Strawberry*, OF		José Reyes+, SS
1969		1987	Gary Carter*, C		David Wright*, 3B
1909	Cleon Jones*, OF Jerry Koosman, LHP		Sid Fernandez, LHP Keith Hernandez, 1B		Paul Lo Duca*, C
	Tom Seaver, RHP		Darryl Strawberry, OF		Tom Glavine, LHP
1970	Bud Harrelson*, SS		Davey Johnson**		Pedro Martinez, RHP
	Tom Seaver*, RHP	1988	Gary Carter*, C	2007	Carlos Beltrán*, CF
	Gil Hodges**		David Cone, RHP		José Reyes*, SS David Wright*, 3B
1971	Bud Harrelson, SS		Dwight Gooden*, RHP		Billy Wagner, LHP
	Tom Seaver, RHP		Darryl Strawberry*, OF	2008	David Wright, 3B
1972	Willie Mays*, OF	1989	Howard Johnson*, 3B		Billy Wagner, LHP
	Tug McGraw, LHP		Darryl Strawberry+, OF	2009	David Wright*, 3B
	Tom Seaver, RHP	1990	John Franco, LHP		Francisco Rodriguez, RHP
1973	Willie Mays, OF		Darryl Strawberry, OF		Johan Santana, LHP
4074	Tom Seaver, RHP	1001	Frank Viola, LHP		Carlos Beltrán+, OF
1974	Jerry Grote, C Jon Matlack, LHP	1991	Howard Johnson, 3B Frank Viola, LHP	2010	David Wright*, 3B
	Yogi Berra**	1992	David Cone, RHP		José Reyes+, SS
1975	Jon Matlack, LHP	1993	Bobby Bonilla, IF	2011	Carlos Beltrán*, OF (DH)
1373	Tom Seaver, RHP	1994	Bret Saberhagen, RHP	2042	José Reyes*+, SS
1976	Dave Kingman*, OF	1995	•	2012	David Wright, 3B R.A. Dickey, RHP
	Jon Matlack, LHP	1996	Bobby Bonilla, IF/OF Todd Hundley, C		Terry Collins, Coach
	Tom Seaver, RHP	1990	Lance Johnson, OF	2013	David Wright*, 3B
1977	John Stearns, C	1997	Todd Hundley, C	20.0	Matt Harvey*, RHP
1978	Pat Zachry, RHP	1337	Bobby Jones, P		Terry Collins, Coach
1979	Lee Mazzilli, OF	1998	Mike Piazza*, C	2014	Daniel Murphy, 2B
	John Stearns, C		Rick Reed, P	2015	Jacob deGrom, RHP
1980	John Stearns, C	1999	Mike Piazza*, C	2016	Noah Syndergaard+, RHP
1981	Joel Youngblood, OF	2000	Edgardo Alfonzo, 2B		Yoenis Céspedes*+, OF
1982	John Stearns, C		Al Leiter, P		Jeurys Familia, RHP
1983	Jesse Orosco, LHP		Mike Piazza+, C		Bartolo Colón, RHP
1984	Dwight Gooden, RHP	2001	Mike Piazza*, C		Terry Collins**
	Keith Hernandez, 1B		Rick Reed, P	2017	Michael Conforto, OF
	Jesse Orosco, LHP		Bobby Valentine**		
	Darryl Strawberry*,OF				

^{*} Starter

ALL-STAR GAME MOST VALUABLE PLAYER

1975 Jon Matlack, LHP

^{**} Manager

⁺ Injured/Did not play

TOPPS	ROOKIE ALL-STAR TEAM	THE SP	ORTING NEWS NL ALL-STAR TEAM
1962	Al Jackson, LHP	1964	Ron Hunt, 2B
1963	Jesse Gonder, C	1969	Cleon Jones, OF
1965	Ron Swoboda, OF		Tom Seaver, RHP**
1966	Cleon Jones, OF	1971	Bud Harrelson, SS
1967	Tom Seaver, RHP	1973	Tom Seaver, RHP
1968	Jerry Koosman, LHP	1975	Tom Seaver, RHP**
	Ken Boswell, 2B	1984	Keith Hernandez, 1B
1972	Jon Matlack, LHP	1985	Gary Carter, C
1981	Hubie Brooks, 3B		Keith Hernandez, 1B
	Mookie Wilson, OF		Dwight Gooden, RHP**
1983	Darryl Strawberry, OF	1986	Gary Carter, C
1984	Dwight Gooden, RHP	4000	Keith Hernandez, 1B
	Mike Fitzgerald, C	1988	Darryl Strawberry, OF
1985	Roger McDowell, RHP	1989	Howard Johnson, 3B
1989	Gregg Jefferies, 2B	1990	John Franco, LHP
1992	Todd Hundley, C	1000	Frank Viola, LHP Mike Piazza. C
2000	Jeff Kent, 2B	1998 1999	Mike Piazza, C
2000	Jay Payton, OF	1999	Edgardo Alfonzo, 2B
2001	Tsuyoshi Shinjo, OF	2000	Mike Piazza, C
2003	Ty Wigginton, 3B Omir Santos, C	2001	Mike Piazza, C
2009	,	2002	Mike Piazza, C
2014	Travis d'Arnaud, C	2006	José Reyes, SS
2015	Michael Conforto, OF	2000	David Wright, 3B
	Noah Syndergaard, RHP		Carlos Beltrán, OF
THE SPC	ORTING NEWS NL ROOKIE OF THE YEAR	2007	David Wright, 3B
1968	Jerry Koosman, LHP	2008	David Wright, 3B
1972	Jon Matlack, LHP	2012	R.A. Dickey, RHP**
1983	Darryl Strawberry, OF	2016	Yoenis Céspedes, OF
1984	Dwight Gooden, RHP	** 5	611 M
2014	Jacob deGrom, RHP	** Pitche	r of the Year

	TIE DAMES
September 9, 1962	7-7 vs. Colt 45's at Houston
June 7, 1964 (Game 2)	1-1 vs. Dodgers at Shea
May 31, 1965 (Game 2)	3-3 vs. Cubs at Chicago
October 2, 1965 (Game 2)	0-0 vs. Phillies at Shea (18 innings)
, , ,	This is the longest 0-0 night game in major league history. The
	Phillies' Chris Short struck out 18 Mets in 15 innings of work.
	Rob Gardener hurled 15 innings to tie Al Jackson's one-game
	Met record.
September 2, 1968 (Game 2)	2-2 vs. Braves at Shea
May 25, 1979	3-3 vs. Pirates at Shea (11 innings)
•	Game called after Pirate leftfielder Bill Robinson lost Joel
	Youngblood's leadoff fly in the 11th in the thick fog at Shea.
April 22, 1981	2-2 vs. Pirates at Pittsburgh
October 1, 1981	2-2 vs. Cubs at Shea

NATIONAL AWARD WINNERS

	HATIOHAL AW	MILL	WINILIO		
CV V	OUNG AWARD WINNERS	THES	PORTING NEWS EXECUTIVE OF THE YEAR		
1969	Tom Seaver	1969	Johnny Murphy		
1969	Tom Seaver Tom Seaver	1986	Frank Cashen		
1975	Tom Seaver	1900	Flalik Casileli		
1985	Dwight Gooden	DACE	DALL AMEDICA EVECUTIVE OF THE VEAD		
2012	3		BALL AMERICA EXECUTIVE OF THE YEAR		
2012	R.A. Dickey	2015	Sandy Alderson		
POOL	KIE OF THE YEAR	TUE 0	PODETING NEWS MANAGED OF THE VEAD		
1967	Tom Seaver, RHP		SPORTING NEWS MANAGER OF THE YEAR		
1972	Jon Matlack, LHP	1969	Gil Hodges		
1983	Darryl Strawberry, OF	2015	Terry Collins		
1984	Dwight Gooden, RHP				
2014	Jacob deGrom, RHP	THE	SPORTING NEWS		
2011	Sucos de Grom, Krii	COM	EBACK PLAYER OF THE YEAR		
RAWI	LINGS GOLD GLOVE WINNERS	1969	Tommie Agee		
1970	Tommie Agee, OF	1986	Ray Knight		
1971	Bud Harrelson, SS	1999	Rickey Henderson		
1980	Doug Flynn, 2B	2008	Fernando Tatis		
1983	Keith Hernandez, 1B	2015	Matt Harvey		
1984	Keith Hernandez, 1B				
1985	Keith Hernandez, 1B	FISH	EL AWARD		
1986	Keith Hernandez, 1B	1998	Jay Horwitz (Public Relations Executive)		
1987	Keith Hernandez, 1B				
1988	Keith Hernandez, 1B	BASE	BALL AMERICA'S		
1989	Ron Darling, RHP	ORG	ANIZATION OF THE YEAR		
1997	Rey Ordoñez, SS		1984, 1995		
1998	Rey Ordoñez, SS	1903,	1964, 1995		
1999	Rey Ordoñez, SS, Robin Ventura, 3B	SDOE	RTS ILLUSTRATED MAN OF THE YEAR		
2006	Carlos Beltrán, OF				
2007	David Wright, 3B, Carlos Beltrán, OF	1969	Tom Seaver		
2008	David Wright, 3B, Carlos Beltrán, OF	DODI	DTO CLEMENTE AWARD		
2014	Juan Lagares, CF		ERTO CLEMENTE AWARD		
		1989	Gary Carter		
	SVILLE SILVER SLUGGER TEAM	2000 2006			
1984	Keith Hernandez, 1B	2016	Carlos Delgado Curtis Granderson		
1985	Gary Carter, C	2016	Curtis Granderson		
1986	Gary Carter, C	DDAN	NCH RICKEY AWARD		
1988	Darryl Strawberry, OF				
1989	Howard Johnson, 3B	1999	Al Leiter		
1990	Darryl Strawberry, OF	2002	,		
1991	Howard Johnson, 3B	2012	R.A. Dickey		
1992 1998	Dwight Gooden, P	NAA DI	VINI MULLED MANLOE THE AWARD		
1998	Mike Piazza, C		VIN MILLER MAN OF THE AWARD		
2000	Mike Piazza, C, Edgardo Alfonzo, 2B Mike Piazza, C, Mike Hampton, LHP	2016	Curtis Granderson		
2000	Mike Piazza, C, Mike Hampton, LHF				
2002	Mike Piazza, C		GEHRIG MEMORIAL AWARD		
2006	José Reyes, SS, Carlos Beltrán, OF	2001	John Franco		
2007	David Wright, 3B, Carlos Beltrán, OF	2016	Curtis Granderson		
2008	David Wright, 3B, Carlos Beltrán, OF				
2016	Yoenis Céspedes, OF	NL C	HAMPIONSHIP SERIES MVP		
		2000	Mike Hampton, LHP		
PLAY	ER'S CHOICE NL COMEBACK PLAYER	2015	Daniel Murphy, 2B		
2008	Fernando Tatis, OF				
2015	Matt Harvey, RHP	WOR	LD SERIES MVP		
	* ***	1969	Al Weis, IF (BBWAA)		
PLAY	ER'S CHOICE		Donn Clendenon, 1B (Sport Magazine)		
	DOKIE OF THE YEAR	1986	Ray Knight, 3B (BBWAA)		
2014 Jacob deGrom, RHP		BASE	BASEBALL AMERICA MINOR LEAGUE		
DOL 4	AIDS RELIEF MAN	PLAY	ER OF THE YEAR		
		1983	Dwight Gooden, RHP		
1990	John Franco, LHP	1984	Dwight Gooden, RHP		

1986

1987

Gregg Jefferies, SS

Gregg Jefferies, SS

TOPPS ORGANIZATION OF THE YEAR

2001 Armando Benitez, RHP

1995

NATIONAL LEAGUE AWARDS

PLAYER C	F THE WEEK	6/10/90	Darryl Strawberry	
4/29/73	Jerry Koosman	4/14/91	Dwight Gooden	
6/3/73	Tom Seaver	10/6/91	David Cone	
6/17/73	Felix Millan	5/3/92	David Cone	
9/16/73	1 Olive Trillian		(co-winner with Tom Glavine)	
9/10/73	Tug McGraw	4/18/94	Jeff Kent	
	Wayne Garrett	5/30/94	Bobby Bonilla	
9/1/74	Tug McGraw	7/23/95	Brett Butler	
6/15/75	Tom Seaver	5/4/97	Rick Reed	
7/27/75	Dave Kingman	5/11/97	Todd Hundley	
9/7/75	Tom Seaver	6/22/97	Dave Mlicki	
6/27/76	Mike Phillips	9/28/97	John Olerud	
8/8/76	Joe Torre	9/20/98	John Olerud	
4/17/77	Tom Seaver	8/9/98	John Olerud	
7/31/77	Steve Henderson	7/11/99	Mike Piazza	
5/25/80	Frank Taveras	7/11/33	Octavio Dotel	
6/8/80	Steve Henderson	8/1/99	Robin Ventura	
7/6/80	Neil Allen	4/16/00	Mike Piazza	
8/10/80	Doug Flynn	4/16/00	Derek Bell	
5/31/81	Dave Kingman	9/15/02	Mike Piazza	
8/23/81	Neil Allen			
9/20/81	Hubie Brooks	8/24/03	Steve Trachsel	
5/23/82	Randy Jones	8/28/05	David Wright	
7/18/82	Dave Kingman	6/11/06	Carlos Beltrán	
5/8/83	George Foster	6/18/06	José Reyes & David Wright	
6/19/83	Rusty Staub	6/25/06	José Reyes	
8/7/83	Jesse Orosco	4/22/07	Carlos Beltrán	
8/14/83	Jesse Orosco	8/19/07	Carlos Beltrán	
6/10/84	Jesse Orosco	7/13/08	Mike Pelfrey	
6/17/84	Hubie Brooks	8/17/08	Johan Santana	
7/8/84	Dwight Gooden	9/4/11	David Wright	
7/22/84	Darryl Strawberry	9/11/11	Jason Bay	
9/9/84	Dwight Gooden	5/27/12	R.A. Dickey	
	(co-winner with Bruce Sutter)	6/3/12	Johan Santana	
7/14/85	Keith Hernandez	4/14/13	Matt Harvey	
7/21/85	Darryl Strawberry	7/21/13	Juan Lagares	
8/4/85	Dwight Gooden	9/1/13	Daniel Murphy	
8/11/85	Darryl Strawberry	7/24/14	Jacob deGrom	
9/8/85	Gary Carter	6/7/15	Jacob deGrom	
9/22/85	Dwight Gooden		(co-winner with Clayton Kershaw)	
6/8/86	George Foster	8/2/15	Noah Syndergaard & Lucas Duda	
7/13/86	Lenny Dykstra	9/6/15	Bartolo Colón	
8/10/86	Keith Hernandez	9/13/15	Yoenis Céspedes	
5/1/88	Keith Hernandez	5/8/16	Bartolo Colón	
9/11/88	Gregg Jefferies		(co-winner with Ben Zobrist)	
9/25/88	Kevin McReynolds	5/22/16	Noah Syndergaard	
6/25/89	Howard Johnson	8/28/16	Asdrúbal Cabrera	
10/1/89	Sid Fernandez	6/18/17	Jacob deGrom	

PLAYER OF THE MONTH

June, 1970 Tommie Agee April, 1973 Jerry Koosman July, 1975 Dave Kingman July, 1985 Keith Hernandez September, 1985 Gary Carter September, 1987 Darryl Strawberry Kevin McReynolds September, 1988 June, 1989 Howard Johnson September, 1991 Howard Johnson June, 2006 David Wright April, 2007 José Reyes June, 2010 David Wright

ROOKIE OF THE MONTH

May, 2011Justin TurnerJuly, 2014Jacob deGromSeptember, 2014Jacob deGromMay, 2016Steven Matz

DHL RELIEVER OF THE MONTH

July, 2007 Billy Wagner

PITCHER OF THE MONTH

June. 1975 Tom Seaver April, 1977 Tom Seaver July, 1980 Pat Zachry Jesse Orosco August, 1983 June, 1984 Ron Darling September, 1984 Dwight Gooden September, 1985 Dwight Gooden April, 1986 Dwight Gooden April, 1987 Sid Fernandez May, 1988 David Cone September, 1990 Dwight Gooden July, 1994 Bret Saberhagen May, 1997 **Bobby Jones** June, 1999 Al Leiter June, 2000 Al Leiter April, 2007 John Maine Johan Santana September, 2008 April, 2009 Johan Santana June, 2012 R.A. Dickey April, 2013 Matt Harvey

INSIDE-THE-PARK HOME RUNS

There have been 27 inside-the-park home runs in Mets history. Here is the complete list.

#	Date	Player	Pitcher	Site
1	5/16/62	Gil Hodges	Dick Ellsworth, CHI	Polo Grounds
2	6/23/62	Richie Ashburn	Darragh Stone, HOU	Polo Grounds
3	5/7/63	Charlie Neal +	Art Mahaffey, PHI	Polo Grounds
4	6/5/66	Ron Hunt	Sandy Koufax, LAD	Shea Stadium
5	8/17/67	Bud Harrelson	Juan Pizarro, PIT	Forbes Field
6	9/5/71	Don Hahn	Woodie Fryman, PHI	Veterans Stadium
7	6/12/79	Doug Flynn #	Dave Tomlin, CIN	Shea Stadium
8	8/19/79	Gil Flores	Bill Bonham, CIM	Riverfront Stadium
9	6/27/80	Lee Mazzilli	Steve Carlton, PHI	Veterans Stadium
10	8/12/80	Steve Henderson	Kent Tekulve, PIT	Three Rivers Stadium
11	7/31/82	Wally Backman	Enrique Romo, PIT	Shea Stadium
12	9/10/82	Dave Kingman	Doug Bair, STL	Busch Stadium
13	8/31/83	Mark Bradley	Fernando Valenzuela, LAD	Shea Stadium
14	6/17/84	Darryl Strawberry *	Bruce Sutter, STL	Busch Stadium
15	9/20/87	Howard Johnson	Mike Bielecki, PIT	Three Rivers Stadium
16	5/3/89	Darryl Strawberry	Jose Rijo, CIN	Shea Stadium
17	6/26/90	Kevin Elster	Bryn Smith, STL	Busch Stadium
18	8/14/93	Tim Bogar *	Bobby Thigpen, PHI	Veterans Stadium
19	5/6/95	Edgardo Alfonzo	Matt Grott, CIN	Riverfront Stadium
20	9/24/00	Timo Perez	Bruce Chen, PHI	Veterans Stadium
21	6/11/05	Marlon Anderson **	Francisco Rodriguez, LAA	Shea Stadium
22	4/11/06	Kazuo Matsui	Jake Peavy, SD	PETCO Park
23	9/7/06	José Reyes	Brad Penny, LAD	Shea Stadium
24	8/2/07	Damion Easley	Chris Capuano, MIL	Miller Park
25	8/23/09	Angel Pagan +	Pedro Martinez, PHI	Citi Field
26	5/19/10	Angel Pagan	Livan Hernandez, WAS	Nationals Park
27	9/2/15	Ruben Tejada	Aaron Nola, PHI	Citi Field

[#] Second at-bat of the inning + Leadoff Home Run

^{*} Was the second home run in consecutive at-bats for player ** Pinch-Hit Home Run

METS ALL-TIME ROSTER (1,043)

A (46)

AARDSMA, David 2013 (RHP) AASE, Don 1989 (RHP) ABBOTT, Kurt 2000 (SS) ABREU, Bobby 2014 (OF) ACEVEDO, Juan 1997 (RHP) ACOSTA, Manny 2010 -2012 (RHP) ADKINS, Jon 2007 (RHP) AGBAYANI, Benny 1998-2001 (OF) AGEE, Tommie 1968-1972 (OF) AGUILA, Chris 2008 (OF) AGUILERA, Rick 1985-1989 (RHP) AKER, Jack 1974 (RHP) ALEXANDER, Manny 1997 (IF) ALFONZO, Edgardo 1995-2002 (IF) ALLEN, Neil 1979-1983 (RHP) ALLENSWORTH, Jermaine 1998-99 (OF) ALMON, Bill 1980, 1987 (IF) ALMONTE, Edwin 2003 (RHP) ALOMAR, Roberto, 2002-2003 (2B) ALOMAR, Sandy 1967 (SS) ALOMAR, Jr., Sandy 2007 (C) ALOU, Jesus 1975 (OF) ALOU, Moises 2007-2008 (OF) ALTMAN, George 1964 (OF) ALVARADO, Luis 1977 (2B) ALVAREZ, Dario 2014-2016 (LHP) AMBRES, Chip 2007 (OF) ANDERSON, Craig 1962-1964 (RHP) ANDERSON, Jason 2003 (RHP) ANDERSON, Marlon 2005, 2007-09 (IF) ANDERSON, Rick 1986 (RHP) ANKIEL, Rick 2013 (OF) AOKI, Norichika 2017 (OF) APODACA, Bob 1973-1979 (RHP) APPIER, Kevin 2001 (RHP) ARIAS, Joaquin 2010 (IF) ARMAS, Jr., Tony 2008 (RHP) ARRIGO, Gerry 1966 (LHP) ASHBURN, Richie 1962 (OF) ASHFORD, Tucker 1983 (IF) ASPROMONTE, Bob 1971 (IF) ASTACIO, Pedro 2002-2003 (RHP) ATCHINSON, Scott 2013 (RHP) AYALA, Benny 1974-1976 (OF) AYALA, Luis 2008 (RHP) AYBAR, Manny 2005 (RHP)



Carlos Beltrán

(97)

BACKMAN, Wally 1980-1988 (IF) BACSIK, Mike 2002-2003 (LHP) BAERGA, Carlos 1996-1998 (IF) BAEZ, Kevin 1990, 1992-1993 (IF) BAILOR, Bob 1981-1983 (IF) BALDWIN, Billy 1976 (OF) BALDWIN, James 2004 (RHP) BALDWIN, Rick 1975-1977 (RHP) BANNISTER, Brian 2006 (RHP) BARAJAS, Rod 2010 (C) BARNES, Lute 1972-1973 (IF) BARRY, Jeff 1995 (OF) BASS, Kevin 1992 (OF) BASTARDO, Antonio 2016 (LHP) BATISTA, Miguel 2011-2012 (RHP) BAUTA, Ed 1963-1964 (RHP) BAXTER, Mike 2011-2013 (OF) BAY, Jason 2010-2012(OF) BEANE, Billy 1984-1985 (OF) BEARNARTH, Larry 1963-1966 (RHP) BEATO, Pedro 2011-2012 (RHP) BEATTY, Blaine 1989-1991 (LHP) BEAUCHAMP, Jim 1972-1973 (1B) BECKER, Rich 1998 (OF) BELL, Derek 2000 (OF) BELL, Gus 1962 (OF) BELL, Heath 2004-2006 (RHP) BELL, Jay 2003 (IF) BELTRÁN, Carlos 2005-2011 (OF) BELTRAN, Rigo 1998-1999 (LHP) BENITEZ, Armando 1999-2003 (RHP) BENNETT, Dennis 1967 (LHP) BENNETT, Gary 2001 (C) BENSON, Kris 2004 (RHP) BENTON, Butch 1978-1980 (C) BERENGUER, Juan 1978-1980 (RHP) BERENYI, Bruce 1984-1986 (RHP) BERNARD, Dwight 1978-1979 (RHP) BERRA, Yogi 1965 (C) BERROA, Angel 2009 (IF) BETHKE, Jim 1965 (RHP) BIESER, Steve 1997 (OF) BIRKBECK, Mike 1995 (RHP) BISHOP, Mike 1983 (C) BLAIR, Willie 1998 (RHP) BLACK, Vic 2013-2014 (RHP) BLANCO, Henry 2010 (C) **BLEVINS, JERRY 2015- (LHP)** BLOCKER, Terry 1985 (OF) BOCHY, Bruce 1982 (C) BOGAR, Tim 1993-1996 (IF) BOHANON, Brian 1997-1998 (LHP) BOISCLAIR, Bruce 1974,1976-79 (OF) BOITANO, Dan 1981 (RHP) BOMBACK, Mark 1980 (RHP) BONILLA, Bobby 1992-95, 1999 (IF) BORDICK, Mike 2000 (SS) BORLAND, Toby 1997 (RHP) BOSCH, Don 1967-1968 (OF) BOSTON, Daryl 1990-1992 (OF) BOSWELL, Ken 1967-1974 (2B) BOTTALICO, Ricky 2004 (RHP) BOUCHEE, Ed 1962 (1B) BOWA, Larry 1985 (SS)

BOYER, Blaine 2011 (RHP) BOYER, Ken 1966-1967 (3B) BRADFORD, Chad 2006 (RHP) BRADFORD, Chasen 2017 (RHP) BRADLEY, Mark 1983 (OF) BRAGG, Darren 2001 (OF) BRAZELL, Craig 2004 (IF) BRESSOUD, Ed 1966 (SS) BROADWAY, Lance 2009 (RHP) BROGNA, Rico 1994-1996 (1B) BROOKS, Hubie 1980-84, 1991 (IF) BROSS, Terry 1991 (RHP) BROWN, Andrew 2013-2014 (OF) BROWN, Emil 2009 (OF) BROWN, Kevin 1990 (LHP) BROWN, Leon 1976 (OF) BRUCE, Jav 2016-2017 (OF) BRUHERT, Mike 1978 (RHP) BUCHANAN, Brian 2004 (OF) BUCHEK, Jerry 1967-1968 (2B) BUCHHOLTZ, Taylor 2011 (RHP) BUCK, John 2013 (C) BUFORD, Damon 1995 (OF) BURGOS, Ambiorix 2007 (RHP) BURKE, Greg 2013 (RHP) BURKE, Tim 1991-1992 (RHP) BURNITZ, Jeromy 1993-94, 02-03 (OF) BURRIGHT, Larry 1963-1964 (IF) BURRIS, Ray 1979-1980 (RHP) BUTLER, Brett 1995 (OF) BYRD, Marlon 2013 (OF) BYRD, Paul 1995-1996 (RHP) BYRDAK, Tim 2011-2013 (LHP)

C (80)

CABRERA, ASDRÚBAL 2016- (IF) CAIRO, Miguel 2005 (IF) CALLAHAN, JAMIE 2017- (RHP) CAMERON, Mike 2004-2005 (OF) CAMMACK, Eric 2000 (RHP) CAMPBELL, Eric 2014-2016(1B) CANCEL, Robinson 2008-2009 (C) CANDELARIA, John 1987 (LHP) CANGELOSI, John 1994 (OF) CANNIZZARO, Chris 1962-1965 (C) CAPRA, Buzz 1971-1973 (RHP) CAPUANO, Chris 2011 (LHP) CARDENAL, Jose 1979-1980 (OF) CARLYLE, Buddy 2014-2015 (RHP) CARDWELL, Don 1967-1970 (RHP) CARMEL, Duke 1963 (1B) CARR, Chuck 1990-1991 (OF) CARRASCO, D.J. 2011-2012 (RHP) CARREON, Mark 1987-1991 (OF) CARSON, Rob 2012-2013 (LHP) CARTER, Chris 2010 (OF) CARTER, Gary 1985-1989 (C) CASANOVA, Raul 2008 (C) CASTILLO, Alberto 1995-1998 (C) CASTILLO, Juan 1994 (RHP) CASTILLO, Luis 2007-2010 (IF) CASTILLO, Tony 1991 (LHP) CASTRO, Ramon 2005-2009 (C) CATALANOTTO, Frank 2010 (OF) CECCHINI, GAVIN 2016- (IF)

CECILIANI, Darrell 2015 (OF) CEDENO, Roger 1999, 2002-03 (OF) CEDENO, Ronny 2012 (IF) CENTENO, Juan 2013-2014 (C) CERDA, Jamie 2002-2003 (LHP) CERONE, Rick 1991 (C) CÉSPEDES, YOENIS 2015- (OF) CHACON, Elio 1962 (IF) CHANCE, Dean 1970 (RHP) CHAPMAN, Kelvin 1979, 1984-85 (IF) CHARLES, Ed 1967-1969 (3B) CHAVEZ, Endy 2006-2008 (OF) CHEN, Bruce 2001-2002 (LHP) CHILES, Rich 1973 (OF) CHITI, Harry 1962 (C) CHRISTENSEN, John 1984-1985 (OF) CHRISTENSEN, McKay 2002 (OF) CHRISTOPHER, Joe 1962-1965 (OF) CHURCH, Ryan 2008-2009 (OF) CISCO, Galen 1962-1965 (RHP) CLARK, Brady 2002, 2008 (OF) CLARK, Mark 1996-1997 (RHP) CLARK, Tony 2003 (IF) CLENDENON, Donn 1969-1971 (1B) CLINES, Gene 1975 (OF) CLIPPARD, Tyler 2015 (RHP) CLONTZ, Brad 1998 (RHP) COLEMAN, Clarence 1962-63, 1966 (C) COLEMAN, Vince 1991-1993 (OF) COLLAZO. Willie 2007 (LHP) COLLINS, Kevin 1965, 1967-69 (IF) Colón, Bartolo 2014-2016 (RHP) CONE, David 1987-92, 2003 (RHP) CONFORTO, MICHAEL 2015- (OF) CONINE, Jeff 2007 (1B) CONNORS, Bill 1967-1968 (RHP) COOK, Cliff 1962-1963 (OF) COOK, Dennis 1998-2001 (LHP) CORA, Alex 2009-2010 (IF) CORCORAN, Tim 1986 (1B) COREY, Mark 2001-2002 (RHP) CORNEJO, Mardie 1978 (RHP) CORNELIUS, Reid 1995 (RHP) COWAN, Billy 1965 (OF) COWGILL, Collin 2013 (OF) CRAIG, Roger 1962-1963 (RHP) CRAM, Jerry 1974-1975 (RHP) CRAWFORD, Joe 1997 (LHP)



CUBBAGE, Mike 1981 (IF)

CUDDYER, Michael 2015 (OF)

Donn Clendenon

(40)

D'AMICO, Jeff 2002 (RHP) d'ARNAUD, TRAVIS 2013-(C) DARENSBOURG, Vic 2004 (LHP) DARLING, Ron 1983-1991 (RHP) DAUBACH, Brian 2005 (OF) DAVIAULT, Ray 1962 (RHP) DAVIS, Ike 2010-2014 (1B) DAVIS, Kane 2002 (RHP) DAVIS, Tommy 1967 (OF) DE AZA, Alejandro 2016 (OF) deGROM, JACOB 2014- (RHP) DeJEAN, Mike 2004-2005 (RHP) DeMERIT, John 1962 (OF) DESSENS, Elmer 2009-2010 (RHP) DePASTINO, Joe 2003 (C) DELGADO, Carlos 2006-2009 (1B) DELGADO, Wilson 2004 (IF) den DEKKER, Matt 2013-2014 (OF) DENEHY, Bill 1967 (RHP) DEWEY, Mark 1992 (RHP) DIAZ, Carlos 1982-1983 (LHP) DIAZ, Mario 1990 (IF) DIAZ, Victor 2004-2006 (OF) DICKEY, R.A. 2010-2012 (RHP) DIFELICE, Mike 2005-2007 (C) DiLAURO, Jack 1969 (LHP) DILLON, Steve 1963-1964 (LHP) DIPOTO, Jerry 1995-1996 (RHP) DONNELS, Chris 1991-1992 (IF) DOTEL, Octavio 1999 (RHP) DOZIER, D.J. 1992 (OF) DRAKE, Sammy 1962 (2B) DRAPER, Mike 1993 (RHP) DUDA, Lucas 2010-2017 (1B) DUNCAN, Jeff 2003-2004 (OF) DUNSTON, Shawon 1999 (OF) DWYER, Jim 1976 (OF) DYER, Duffy 1968-1974 (C) DYKSTRA, Lenny 1985-1989 (OF)

(19)

EASLEY, Damion 2007-2008 (IF/OF) EDENS, Tom 1987 (RHP) EDGIN, Josh 2012-2017 (LHP) EGBERT, Jack 2012 (RHP) EILERS, Dave 1965-1966 (RHP) ELLIOT, Larry 1964, 1966 (OF) ELLIS, Dock 1979 (RHP) ELSTER, Kevin 1986-1992 (SS) EMAUS, Brad 2011 (IF) ERICKSON, Scott 2004 (RHP) ESCOBAR, Alex 2001 (OF) ESPINOSA, Nino 1974-1978 (RHP) ESPINOZA, Alvaro 1996 (IF) ESTES, Shawn 2002 (LHP) ESTRADA, Chuck 1967 (RHP) ESTRADA, Francisco 1971 (C) EVANS, Nick 2008-2011 (OF) **EVANS, PHIL 2017- (INF)** EVELAND, Dana 2014 (LHP) EVERETT, Carl 1995-1997 (OF)

(39)

FABREGAS, Jorge 1998 (C)

FALCONE, Pete 1979-1982 (LHP) FAMILIA, JEURYS 2012- (RHP) FARNSWORTH, Kyle 2014 (RHP) FELICIANO, Jesus 2010 (OF) FELICIANO, Pedro 2002-04, 2006-10, 2013 (LHP) FERNANDEZ, Chico 1963 (SS) FERNANDEZ, Sid 1984-1993 (LHP) FERNANDEZ, Tony 1993 (IF) FERRER, Sergio 1978-1979 (IF) FIGUEROA, Nelson 2008-09 (RHP) FILER, Tom 1992 (RHP) FISHER, Jack 1964-1967 (RHP) FITZGERALD, Mike 1983-1984 (C) FITZMAURICE, Shaun 1966 (OF) FLEXEN, CHRIS 2017- (RHP) FLORENCE, Don 1995 (LHP) FLORES, Gil 1978-1979 (OF) FLORES, WILMER 2013- (IF) FLOYD, Cliff 2003-2006 (OF) FLYNN, Doug 1977-1981 (IF) FOLI, Tim 1970-71, 1978-79 (IF) FOLKERS, Rich 1970 (LHP) FORDYCE, Brook 1995 (C) FORTUNATO, Bartolome 2004-06 (RHP) FOSS, Larry 1962 (RHP) FOSSUM, Casey 2009 (LHP) FOSTER, George 1982-1986 (OF) FOSTER, Leo 1976-1977 (IF) FOY, Joe 1970 (3B) FRANCISCO, Frank 2012-13 (RHP) FRANCO, John 1990-2004 (LHP) FRANCO, Julio 2006-2007 (IF) FRANCO, Matt 1996-2000 (IF) FRANCOEUR, Jeff 2009-2010 (OF) FREGOSI, Jim 1972-1973 (3B) FRIEND, Bob 1966 (RHP) FRISELLA, Danny 1967-1972 (RHP) FYHRIE, Mike 1996 (RHP)

G (58)

GAFF, Brent 1982-1984 (RHP) GALLAGHER, Bob 1975 (OF) GALLAGHER, Dave 1992-1993 (OF) GARCIA, Danny 2003-2004 (IF) GARCIA, Karim 2004 (OF) GARDENHIRE, Ron 1981-1985 (SS) GARDNER, Jeff 1991 (IF) GARDNER, Rob 1965-1966 (LHP) GARDNER, Wes 1984-1985 (RHP) GARRETT, Wayne 1969-1976 (3B) GASPAR, Rod 1969-1970 (OF) GEE, Dillon 2010-2015 (RHP) GENTRY, Gary 1969-1972 (RHP) GERMAN, Gonzalez 2013-2014 (RHP) GIBBONS, John 1984, 1986-87 (C) GIBSON, Bob 1987 (RHP) GIBSON, Paul 1992-1993 (LHP) GILBERT, Shawn 1997-1998 (IF) GILES, Brian 1981-1983 (IF) GILKEY, Bernard 1996-1998 (OF) GILMARTIN, Sean 2015-2017 (LHP) GINSBERG, Joe 1962 (C) GINTER, Matt 2004 (RHP) GLAVINE, Mike 2003 (IF) GLAVINE, Tom 2003-2007 (LHP) GLYNN, Ed 1979-1980 (LHP)

GOEDDEL, Erik 2014-2017 (RHP) GOMEZ, Carlos 2007 (OF) GONDER, Jesse 1963-1965 (C) GONZALEZ, Dicky 2001-2002 (RHP) GONZALEZ, Jeremi 2006 (RHP) GONZALEZ, Raul 2002-2003 (OF) GOODEN, Dwight 1984-1994 (RHP) GOOSSEN, Greg 1965-1968 (C) GORMAN, Tom 1982-1985 (LHP) GOSGER, Jim 1969, 1973-74 (OF) GOTAY, Ruben 2007 (IF) GOZZO, Mauro 1993-1994 (RHP) GRAHAM, Bill 1967 (RHP) GRAHAM, Wayne 1964 (3B) GRANDERSON, Curtis 2014-2017 (OF) GRAVES, Danny 2005 (RHP) GREEN, Andy 2009 (IF) GREEN, Dallas 1966 (RHP) GREEN, Pumpsie 1963 (3B) GREEN, Sean 2009 (RHP) GREEN, Shawn 2006-2007 (1B/OF) GREENE, Charlie, 1996 (C) GREER, Kenny 1993 (RHP) GRIEVE, Tom 1978 (OF) GRIFFITHS, Jeremy 2003-2004 (RHP) GROTE, Jerry 1966-1977 (C) GRZENDA, Joe 1967 (LHP) **GSELLMAN, ROBERT 2016- (RHP)** GUETTERMAN, Lee 1992 (LHP) GUNDERSON, Eric 1994-1995 (LHP)

(83)

GUTHRIE, Mark 2002 (LHP)

GUTIERREZ, Ricky 2004 (IF)

HAHN, Don 1971-1974 (OF) HAIRSTON, Scott 2011-2012 (OF) HALL, Tom 1975-1976 (LHP) HALTER, Shane 1999 (IF) HAMILTON, Darryl 1999-2001 (OF) HAMILTON, Jack 1966-1967 (RHP) HAMPSON, Justin, 2012 (LHP) HAMPTON, Ike 1974 (C) HAMPTON, Mike 2000 (LHP) HAMULACK, Tim 2005 (LHP) HANEY, Todd 1998 (IF) HARANG, Aaron 2013 (RHP) HARDTKE, Jason 1996-1997 (IF) HARE, Shawn 1994 (OF) HARKNESS, Tim 1963-1964 (1B) HARNISCH, Pete 1995-1997 (RHP) HARRELSON, Bud 1965-1977 (SS) HARRIS, Greg 1981 (RHP) HARRIS, Willie 2011 (OF) HARRIS, Lenny 1998, 2000-2001 (IF) HARTS, Greg 1973 (PH) HARVEY, MATT 2012- (RHP)

HARVET, MAIT 2012* (KHP)
HASSLER, Andy 1979 (LHP)
HAUSMAN, Tom 1978-1982 (RHP)
HAWKINS, LaTroy 2013 (RHP)

HEARN, Ed 1986 (C)
HEBNER, Richie 1979 (3B)
HEEP, Danny 1983-1986 (OF)
HEFNER, Jeremy 2012-2013 (RHP)
HEIDEMANN, Jack 1975-1976 (IF)
HEILMAN, Aaron 2003-2008 (RHP)

HEISE, Bob 1967-1969 (IF) HENDERSON, Jim 2016 (RHP) HENDERSON, Ken 1978 (OF) HENDERSON, Rickey 1999-00 (OF) HENDERSON, Steve 1977-1980 (OF) HENDLEY, Bob 1967 (LHP) HENN, Sean 2013 (LHP) HENNIGAN, Phil 1973 (RHP) HENRY, Doug 1995-1996 (RHP) HEPLER, Bill 1966 (LHP) HERBEL, Ron 1970 (RHP) HEREDIA, Felix 2005 (LHP) HERNANDEZ, Anderson 2005-07, 2009 (IF) HERNANDEZ, Keith 1983-1989 (1B) HERNANDEZ, Livan 2009 (RHP) HERNANDEZ, Luis 2010 (IF) HERNANDEZ, Manny 1989 (RHP) HERNANDEZ, Orlando 2006-08 (RHP) HERNANDEZ, Roberto 2005-06 (RHP) HERR, Tom 1990-1991 (2B) HERRERA, Daniel 2011-2012 (LHP) HERRERA, Dilson 2014-2015 (IF) HERRSCHER, Rick 1962 (IF) HERSHISER, Orel 1999 (RHP) HESSMAN, Mike 2010 (IF) HICKMAN, Jim 1962-1966 (OF) HICKS, Joe 1963 (OF) HIDALGO, Richard 2004 (OF) HIETPAS, Joe 2004 (C) HILLER, Chuck 1965-1967 (IF) HILLMAN, Dave 1962 (RHP) HILLMAN, Eric 1992-1994 (LHP) HINCHLIFFE, Brett 2001 (RHP) HINSLEY, Jerry 1964, 1967 (RHP) HODGES, Gil 1962-1963 (1B) HODGES, Ron 1973-1984 (C) HOLMAN, Scott 1980, 1982-83 (RHP) HOOK, Jay 1962-1964 (RHP) HOUSIE, Wayne 1993 (OF) HOWARD, Mike 1981-1983 (OF) HOWELL, Pat 1992 (OF) HU, Chin-lung 2011 (IF) HUDEK, John 1998 (P) HUDSON, Jesse 1969 (LHP) HUGHES, Keith 1990 (OF) HUMBER, Philip 2006-2007 (RHP) HUNDLEY, Todd 1990-1998 (C) HUNT, Ron 1963-1966 (2B) HUNTER, Willard 1962, 1964 (LHP) HURDLE, Clint 1983, 1985, 1987 (C) HURST, Jonathan 1994 (RHP)



Todd Hundley

(4

IGARASHI, Ryota 2010 2011 (RHP) INNIS, Jeff 1987-1993 (RHP) ISHII, Kazuhisa 2005 (LHP) ISRINGHAUSEN, Jason 95-99, 11 (RHP)

(27)

JACKSON, AI 1962-65, 68-69 (LHP) JACKSON, Darrin 1993 (OF) JACKSON, Roy Lee 1977-1980 (RHP) JACOBS, Mike 2005, 2010 (IF) JACOME, Jason 1994-1995 (LHP) JEFFERIES, Gregg 1987-1991 (IF) JEFFERSON, Stanley 1986 (OF) JELIC, Chris 1990 (C) JOHNSON, Ben 2007 (OF) JOHNSON, Bob D. 1969 (RHP) JOHNSON, Bob W. 1967 (IF) IOHNSON Howard 1985-1993 (IF) JOHNSON, Kelly 2015-2016 (IF) JOHNSON, Lance 1996-1997 (OF) JOHNSON, Mark, 2000-2001 (IF) JOHNSON, Rob 2012 (C) JONES, Barry 1992 (RHP) JONES, Bobby J. 1993-2000 (RHP) JONES, Bobby M. 2000-2002 (LHP) JONES, Chris 1995-1996 (OF) JONES, Cleon 1963, 1965-75 (OF) JONES, Randy 1981-1982 (LHP) JONES, Ross 1984 (SS) JONES, Sherman 1962 (RHP) JORDAN, Ricardo 1997 (LHP) JORGENSEN, Mike 68, 70-71, 80, 83 (1B) JULIO, Jorge 2006 (RHP)

(23)

KAISER, Jeff 1993 (LHP)

KANEHL, Rod 1962-1964 (IF) KASHIWADA, Takashi 1997 (LHP) KELLY, TY 2016- (IF) KENT, Jeff 1992-1996 (IF) KEPPINGER, Jeff 2004-2005 (IF) KINGMAN, Dave 75-77, 81-83 (IF/OF) KINKADE, Mike 1998-2000 (IF) KIRBY, Wayne 1998 (OF) KLAUS, Bobby 1964-65 (IF) KLEVEN, Jav 1976 (C) KLIMCHOCK, Lou 1966 (PH) KNIGHT, Brandon 2008 (RHP) KNIGHT, Ray 1984-86 (3B) KOBEL, Kevin 1978-80 (LHP) KOLB, Gary 1965 (OF) KOMIYAMA, Satoru 2002 (RHP) KOO, Dae-Sung 2005 (LHP) KOONCE, Cal 1967-70 (RHP) KOOSMAN, Jerry 1967-78 (LHP) KRANEPOOL, Ed 1962-79 (1B) KROLL, Gary 1964-65 (RHP)

(44)

LABINE, Clem 1962 (RHP) LAFFEY, Aaron 2013 (RHP) LAGARES, JUAN 2013- (OF)

KUNZ, Eddie 2008 (RHP)

LAMABE, Jack 1967 (RHP) LAMB, David 2000 (IF) LANDRITH, Hobie 1962 (C) LANDRUM, Ced 1993 (OF) LANNAN, John 2014 (LHP) LARY, Frank 1964-1965 (RHP) LATHAM, Bill 1985 (LHP) LAWRENCE, Brian 2007 (RHP) LAWTON, Matt 2001 (OF) LEACH, Terry 1981-82, 85-89 (RHP) LEATHERSICH, JACK 2015 (LHP) LEARY, Tim 1981, 1983-1984 (RHP) LEDEE, Ricky 2006-2007 (OF) LEDESMA, Aaron 1995 (IF) LEITER, AI 1998-2004 (LHP) LEWIS, Fred 2012 (OF) LEWIS, Johnny 1965-1967 (OF) LIDDELL, Dave 1990 (C) LIDLE, Cory 1997 (RHP) LIMA, Jose 2006 (RHP) LINDEMAN, Jim 1994 (OF/1B) LINTON, Doug 1994 (RHP) LINZ, Phil 1967-1968 (2B) LITTLE, Mark 2002 (OF) LLOYD, Graeme 2003 (LHP) LOCKE, Ron 1964 (LHP) LOCKWOOD, Skip 1975-1979 (RHP) Lo DUCA, Paul 2006-2007 (C) LOLICH, Mickey 1976 (LHP) LONEY, James 2016 (IF) LOMBARDI, Phil 1989-1990 (C) LOMON, Kevin 1995 (RHP) LONG, Terrence 1998-1999 (OF) LOOPER, Braden 2004-2005 (RHP) LOPEZ, Luis 1997-1999 (IF) LUGO, SETH 2016- (RHP) LUPLOW, AI 1966-1967 (OF) LUTZ, Zach 2012-2013 (IF) LYNCH, Ed 1980-1986 (RHP) LYON, Brandon 2013 (OF) LYONS, Barry 1986-1990 (C)

(107)

MacDONALD, Bob 1996 (LHP) MacKENZIE, Ken 1962-1963 (LHP) MACHADO, Julio 1989-1990 (RHP) MADDOX, Elliott 1978-1980 (OF) MADDUX, Mike 1993-1994 (RHP) MAGADAN, Dave 1986-1992 (IF) MAHOMES, Pat 1999-2000 (RHP) MAINE, John 2006-2010 (RHP) MANGUAL, Pepe 1976-1977 (OF) MANKOWSKI, Phil 1980, 1982 (3B) MANN, Jim 2000 (RHP) MANTILLA, Felix 1962 (IF) MANUEL, Barry 1997 (RHP) MANZANILLO, Josias 93-95, 98-99 (RHP) MARCUM, Shaun 2013 (RHP) MARRERO, Eli 2006 (C) MARSHALL, Dave 1970-1972 (OF) MARSHALL, Jim 1962 (1B) MARSHALL, Mike 1981 (RHP) MARSHALL, Mike A. 1990 (OF) MARTIN, J.C. 1968-1969 (C) MARTIN, Jerry 1984 (OF) MARTIN, Tom 2001 (LHP) MARTINEZ, Fernando 2009-11 (OF)

MARTINEZ, Pedro A. 1996 (LHP) MARTINEZ, Pedro J. 2005-08 (RHP) MARTINEZ, Ramon 2008-2009 (IF) MARTINEZ, Teddy 1970-1974 (IF) MASON, Roger 1994 (RHP) MATLACK, Jon 1971-1977 (LHP) MATSUI, Kazuo 2004-2006 (IF) MATSUZAKA, Daisuke 2013-2014 (RHP) MATTHEWS JR., Gary 2002, 2010 (OF) MATTHEWS, Mike 2005 (LHP) MATZ, STEVEN 2015- (LHP) MAY, Jerry 1973 (C) MAYBERRY, John 2015 (OF) MAYNE, Brent 1996 (C) MAYS, Willie 1972-1973 (OF) MAZZILLI, Lee 1976-81, 86-89 (OF) McANDREW, Jim 1968-1973 (RHP) McCLURE, Bob 1988 (LHP) McCRAY, Rodney 1992 (OF) McDANIEL, Terry 1991 (OF) McDOWELL, Roger 1985-1989 (RHP) McELROY, Chuck 1999 (LHP) McEWING, Joe 2000-2004 (IF/OF) McGOWAN, KEVIN 2017- (RHP) McGRAW, Tug 1965-67, 69-74 (LHP) McGUIRE, Ryan 2000 (OF) McHUGH, Collin 2012-2013 (RHP) McKNIGHT, Jeff 1989, 1992-94 (IF) McMICHAEL, Greg 1997-1999 (RHP) McMILLAN, Roy 1964-1966 (IF) McRAE, Brian 1997-1999 (OF) McREYNOLDS, Kevin 87-91, 94 (OF) MEDICH, George 1977 (RHP) MEJIA, Jenrry 2010-2015 (RHP) MENDOZA, Carlos 1997 (OF) MERCADO, Orlando 1990 (C) METZGER, Butch 1978 (RHP) MIDDLEBROOK, Jason 2002 (RHP) MIENTKIEWICZ, Doug 2005 (IF) MILLAN, Felix 1973-1977 (2B) MILLEDGE, Lastings 2006-2007 (OF) MILLER, Bob G, 1962 (LHP) MILLER, Bob L. 1962, 1973-74 (RHP) MILLER, Dyar 1980-1981 (RHP) MILLER, Keith 1987-1991 (IF/OF) MILLER, Larry 1965-1966 (LHP) MILLIARD, Ralph 1998 (IF) MILLIGAN, Randy 1987 (OF) MILNER, John 1971-1977 (OF) MILONE, Tommy 2017 (LHP) MINOR, Blas 1995-1996 (RHP)



Pedro Martinez

MISCH, Pat 2009-2011 (LHP) MITCHELL, John 1986-1989 (RHP) MITCHELL, Kevin 1984, 1986 (OF) MIZELL, Wilmer 1962 (LHP) MLICKI, Dave 1995-1998 (RHP) MOFORD, Herb 1962 (RHP) MOLINA, Gustavo 2008 (C) MONELL, Johnny 2015 (C) MONTANEZ, Willie 1978-1979 (1B) MONTERO, RAFAEL 2014- (RHP) MOOCK, Joe 1967 (3B) MOORE, Tommy 1972-1973 (RHP) MOORHEAD, Bob 1962, 1965 (RHP) MORA, Melvin 1999-2000 (OF) MORALES, Jerry 1980 (OF) MORAN, AI 1963-1964 (IF) MORENO, Jose 1980 (IF) MORENO, Orber 2003-2004 (RHP) MORGAN, Kevin 1997 (IF) MORRIS, Akeel 2015 (RHP) MOTA, Guillermo 2006-2007 (RHP) MUNIZ, Carlos 2007-2008 (RHP) MUNO, Danny 2015 (IF) MURPHY, Bill 1966 (OF) MURPHY, Daniel 2008-2015 (IF) MURRAY, Dan 1999 (RHP) MURRAY, Dale 1978-1979 (RHP) MURRAY, Eddie 1992-1993 (IF) MUSGRAVES, Dennis 1965 (RHP) MUSSELMAN, Jeff 1989-1990 (LHP) MYERS, Randy 1985-1989 (LHP) MYRICK, Bob 1976-1978 (LHP)

(21

NADY, Xavier 2006 (OF) NAPOLEON, Dan 1965-1966 (OF) NAVARRO, Tito 1993 (IF) NEAL, Charlie 1962-1963 (IF) NEWHAN, David 2007 (OF) NICKEAS, Mike 2010-2012 (C) NIDO, TOMAS 2017- (C) NIEMANN, Randy 1985-1986 (LHP) NIESE, Jonathon 2008-2016 (LHP) NIEUWENHUIS, Kirk 2012-2015 (OF) NIEVE, Fernando 2009-2010 (RHP) NIMMO, BRANDON 2016- (OF) NITKOWSKI, CJ 2001 (LHP) NIXON, Trot 2008 (OF) NOBOA, Junior 1992 (IF) NOLAN, Joe 1972 (C) NOMO, Hideo 1998-1999 (RHP) NORMAN, Dan 1977-1980 (OF) NUNEZ, Abraham 2008 (IF) NUNEZ, Edwin 1988 (RHP)

(2

O'BRIEN, Charlie 1990-1993 (C)
O'FLAHERTY, Eric 2015 (LHP)
O'CONNOR, Mike 2011 (LHP)
O'DAY, Darren 2009 (RHP)
O'MALLEY, Tom 1989-1990 (IF)
OCHOA, Alex 1995-1997 (OF)
OFFERMAN, Jose 2005 (IF)
OJEDA, Bob 1986-1990 (LHP)
OLERUD, John 1997-1999 (IF)

NUNNALLY, Jon 2000 (OF)

OLIVER, Darren 2006 (LHP)
OLSON, Garrett 2012 (LHP)
OQUENDO, Jose 1983-1984 (IF)
ORDONEZ, Rey 1996-2002 (IF)
OROSCO, Jesse 1979, 81-87 (LHP)
ORSULAK, Joe 1993-1995 (OF)
ORTIZ, Junior 1981-1983 (C)
OSTROSSER, Brian 1973 (SS)
OTERO, Ricky 1995 (OF)
OTIS, Amos 1967, 1969 (OF)
OWENS, Henry 2006 (RHP)
OWNBEY, Rick 1982-1983 (RHP)

P (41

PACELLA, John 1977, 1979-80 (RHP) PACIOREK, Tom 1985 (OF) PADILLA, Juan 2005-2008 (RHP) PAGAN, Angel 2008-2011 (OF) PAQUETTE, Craig 1998 (IF) PARK, Chan Ho 2007 (RHP) PARKER, Harry 1973-1975 (RHP) PARKER, Rick 1994 (OF) PARNELL, Bobby 2008-2015 (RHP) PARRA, Jose 2004 (RHP) PASCUCCI, Valentino 2011 (OF) PARSONS, Tom 1964-1965 (RHP) PAULINO, Ronny 2011 (C) PAYTON, Jay 1998-2002 (OF) PECOTA, Bill 1992 (IF) PEDRIQUE, AI 1987 (IF) PELFREY, Mike 2006-2012 (RHP) PEMBERTON, Brock 1974-1975 (1B) PENA, Alejandro 1990-1991 (RHP) PEREZ, Timo 2000-2003 (OF) PEREZ, Oliver 2006-2010 (LHP) PEREZ, Yorkis 1997 (LHP) PERSON, Robert 1995-1996 (RHP) PETAGINE, Roberto 1996-1997(1B) PFEIL, Bob 1969 (3B) PHILLIPS, Andy 2008 (IF) PHILLIPS, Tony 1998 (OF) PHILLIPS, Jason 2001-2004 (C) PHILLIPS, Mike 1975-1977 (IF) PIAZZA, Mike 1998-2005 (C) PIERSALL, Jim 1963 (OF) PIGNATANO, Joe 1962 (C) PILL, TYLER 2017- (RHP) PLAWECKI, KEVIN 2015- (C) POWELL, Grover 1963 (LHP) PRATT, Todd 1997-2001 (C) PRIDIE, Jason 2011 (OF) PUIG, Rich 1974 (IF) PULEO, Charlie 1981-1982 (RHP) PULSIPHER, Bill 1995-98, 2000 (LHP) PUTZ, J.J. 2009 (RHP)

(1)

QUINTANILLA, Omar 2012-2014 (IF)



RAJSICH, Gary 1982-1983 (1B) RAMIREZ, Elvin 2012 (RHP) RAMIREZ, Mario 1980 (IF) RAMIREZ, Neil 2017 (RHP) RAMIREZ, Ramon 2012 (RHP)

RAMOS, AJ 2017- (RHP)

RANDLE, Lenny 1977-1978 (IF) RANDOLPH, Willie 1992 (IF) RAUCH, Bob 1972 (RHP) RAUCH, Jon 2012 (RHP) REARDON, Jeff 1979-1981 (RHP) RECKER, Anthony 2013-2015 (C) REDDING, Tim 2009 (RHP) REDMAN, Prentice 2003 (OF) REED. Addison 2015-2017 (RHP) REED, Darren 1990 (OF) REED, Jeremy 2009 (OF) REED. Steve 2002 (RHP) REED, Rick 1997-2001 (RHP) RELAFORD, Desi 2001 (IF) REMLINGER, Mike 1994-1995 (LHP) RENIFF, Hal 1967 (RHP) REYES, Argenis 2008 (IF) REYES, JOSÉ 2003-2011, 2016- (IF) **REYNOLDS, MATT 2016- (IF)** REYNOLDS, Ronn 1982-83, 1985 (C) REYNOLDS, Tom 1967 (OF) REYNOSO, Armando 1997-98 (RHP) RHAME, JACOB 2017- (RHP) RIBANT, Dennis 1964-1966 (RHP) RICHARDSON, Gordon 1965-66 (LHP) RIGGAN, Jerrod 2000-2001 (RHP) RICE, Scott 2013-2014 (LHP) RINCON, Ricardo 2008 (LHP) RING, Royce 2005-2006 (LHP) RIVERA, Luis 1994 (IF) RIVERA, René 2016-2017 (C) RIVERA, T.J. 2016- (IF) ROACH, Jason 2003 (RHP) ROBERSON, Kevin 1996 (OF) ROBERTS, Dave 1981 (LHP) ROBERTS, Grant 2000-2004 (RHP) ROBLES, HANSEL 2015- (RHP) RODRIGUEZ, Francisco 2009-11 (RHP) RODRIGUEZ, Rich 2000 (LHP) ROGERS, Kenny 1999 (LHP) ROHR, Les 1967-1969 (LHP) ROJAS, Mel 1997-1998 (RHP) ROSADO, Luis 1977, 1980 (1B) ROSARIO, AMED 2017- (IF) ROSE, Brian 2001 (RHP) ROSE, Don 1971 (RHP) ROTTINO, Vinny 2012 (C) ROWE, Don 1963 (LHP) RUGGIANO, Justin 2016 (OF) RUSCH, Glendon 1999-2001 (LHP) RUSTECK, Dick 1966 (LHP) RYAN, Nolan 1966, 1968-71 (RHP)

5 (102)

SABERHAGEN, Bret 1992-95 (RHP)
SADECKI, Ray 1970-74, 1977 (LHP)
SALAS, Fernando 2016-2017 (RHP)
SAMBITO, Joe 1985 (LHP)
SAMUEL, Amado 1964 (IF)
SAMUEL, Juan 1989 (IF)
SANCHEZ, Duaner 2006-2008 (RHP)
SANCHEZ, Rey 2003 (IF)
SANDERS, Ken 1975-1976 (RHP)
SANTANA, Johan 2008-2013 (LHP)
SANTANA, Rafael 1984-1987 (SS)
SANTIAGO, Jose 2005 (RHP)



Rusty Staub

SANTOS, Omir 2009 (C) SASSER, Mackey 1988-1992 (C) SATIN, Josh 2011-2014 (IF) SAUNDERS, Doug 1993 (IF) SAUVEUR, Rich 1991 (LHP) SCARCE, Mac 1975 (LHP) SCHAFFER, Jim 1965 (C) SCHATZEDER, Dan 1990 (LHP) SCHIRALDI, Calvin 1984-1985 (RHP) SCHMELZ, AI 1967 (RHP) SCHNECK, Dave 1972-1974 (OF) SCHNEIDER, Brian 2008-2009 (C) SCHOENEWEIS, Scott 2007-08 (LHP) SCHOFIELD, Dick 1992 (SS) SCHOUREK, Pete 1991-1994 (LHP) SCHREIBER, Ted 1963 (IF) SCHULZE, Don 1987 (RHP) SCHWINDEN, Chris 2011-12 (RHP) SCOTT, Mike 1979-1982 (RHP) SCUTARO, Marco 2002-2003 (IF) SEARAGE, Ray 1981 (LHP) SEAVER, Tom 1967-77, 1983 (RHP) SEGUI, David 1994-1995 (1B) SELE, Aaron 2007 (RHP) SELMA, Dick 1965-1968 (RHP) SEMINARA, Frank 1994 (RHP) SEO, Jae 2002-2005 (RHP) SEWALD, PAUL 2017- (RHP) SHAMSKY, Art 1968-1971 (OF) SHAW, Bob 1966-1967 (RHP) SHAW, Don 1967-1968 (LHP) SHEFFIELD, Gary 2009 (OF) SHERRY, Norm 1963 (C) SHINJO, Tsuyoshi 2001, 2003 (OF) SHIPLEY, Craig 1989 (IF) SHIRLEY, Bart 1967 (2B) SHOPPACH, Kelly 2012 (C) SHORT, Bill 1968 (LHP) SIEBERT, Paul 1977-1978 (LHP) SIMONS, Doug 1991 (LHP) SINGLETON, Ken 1970-1971 (OF) SISK, Doug 1982-1987 (RHP) SMITH, Bobby Gene 1962 (OF) SMITH, Charley 1964-1965 (3B) SMITH, Dick 1963-1964 (OF) SMITH, DOMINIC 2017- (IF) SMITH, Joe 2007-2008 (RHP) SMITH, Pete 1994 (RHP) SMOKER, JOSH 2016- (LHP) SNEAD, Esix 2002-2003 (OF) SNIDER, Duke 1963 (OF)

SPAHN, Warren 1965 (LHP) SOLER, Alay 2006 (RHP) SOSA, Jorge 2007-2008 (RHP) SPEHR, Tim 1998 (C) SPENCER, Shane 2004 (OF) SPIERS, Bill 1995 (IF) SPRINGER, Steve 1992 (IF) SPRINGER, Dennis 2000 (RHP) STAHL, Larry 1967-1968 (OF) STAIGER, Roy 1975-1977 (3B) STALLARD, Tracy 1963-1964 (RHP) STANTON, Leroy 1970-1971 (OF) STANTON, Mike 2003-2004 (LHP) STAUFFER, Tim 2015 (RHP) STAUB, Rusty 1972-75, 81-85 (OF) STEARNS, John 1975-1984 (C) STEPHENSON, John 1964-1966 (C) STERLING, Randy 1974 (RHP) STINNETT, Kelly 1994-95, 2006 (C) STINSON, JOSH 2011 (RHP) STOKES, Brian 2008-2009 (RHP) STONE, George 1973-1976 (LHP) STONER, Tobi 2009-2010 (RHP) STRANGE, Pat 2002-2003 (RHP) STRAWBERRY, Darryl 1983-90 (OF) STRICKLAND, Scott 2002-2004 (RHP) STROHMAYER, John 1973-74 (RHP) STROM, Brent 1972 (LHP) STUART, Dick 1966 (1B) STURDIVANT, Tom 1964 (RHP) SUDAKIS, Bill 1972 (C) SULLIVAN, Cory 2009 (OF) SULLIVAN, John 1967 (C) SUTHERLAND, Darrell 1964-1966 (RHP) SWAN, Craig 1973-1984 (RHP) SWITZER, Jon 2009 (LHP) SWEET, Rick 1982 (C) SWOBODA, Ron 1965-1970 (OF) SYNDERGAARD, NOAH 2015- (RHP)

T (54)

TABLER, Pat 1990 (OF) TAIJERON, Travis 2017 (OF) TAKAHASHI, Hisanori 2010 (LHP) TAKAHASHI, Ken 2009 (LHP) TAKATSU, Shingo 2005 (RHP) TAM, Jeff 1998-1999 (RHP) TANANA, Frank 1993 (LHP) TAPANI, Kevin 1989 (RHP) TARASCO, Tony 2002 (OF) TATE, Randy 1975 (RHP) TATIS, Fernando 2008-2010 (OF) TATUM, Jim 1998 (OF) TAVERAS, Frank 1979-1981 (SS) TAYLOR, Billy 1999 (LHP) TAYLOR, Hawk 1964-1967 (C) TAYLOR, Chuck 1972 (RHP) TAYLOR, Ron 1967-1971 (RHP) TAYLOR, Sammy 1962-1963 (C) TEAGARDEN, Taylor 2014 (C) TEJADA, Ruben 2010-2015 (IF) TELGHEDER, Dave 1993-1995 (RHP) TEMPLETON, Garry 1991 (IF) TERRELL, Walt 1982-1984 (RHP) TERRY, Ralph 1966-1967 (RHP) TEUFEL, Tim 1986-1991 (IF) THAYER, Dale 2011 (RHP)

THEODORE, George 1973-74 (OF) THOLE, Josh 2009-2012 (C) THOMAS, Frank 1962-1964 (OF) THOMPSON, Ryan 1992-1996 (OF) THOMSON, John 2002 (RHP) THORNTON, Lou 1989-1990 (OF) THRONEBERRY, Marv 1962-63 (1B) THURMAN, Gary 1997 (OF) TIDROW, Dick 1984 (RHP) TILLMAN, Rusty 1982 (OF) TOCA, Jorge 1999 (OF) TODD, Jackson 1977 (RHP) TOMBERLIN, Andy 1996-1997 (OF) TORRE, Joe 1975-1977 (IF) TORRES, Andres 2012 (OF) TORRES, Alex 2015 (LHP) TORRES, Carlos 2013-2015 (RHP) TORREZ, Mike 1983-1984 (RHP) TORVE, Kelvin 1990-1991 (1B) TOVAR, Wilfredo 2013-2014 (IF) TRACHSEL, Steve 2001-2006 (RHP) TRAMMELL, Bubba 2000 (OF) TREVINO, Alex 1978-1981, 1990 (C) TRLICEK, Rick 1996; 1997-98 (RHP) TUCKER, Michael 2006 (OF) TURNER, Justin 2010-2013 (IF) TWITCHELL, Wayne 1979 (RHP) TYNER, Jason 2000 (OF)

(3)

UNSER, Del 1975-1976 (OF) URDANETA, Lino 2007 (RHP) URIBE, Juan 2015 (IF)



VAIL, Mike 1975-1977 (OF) VALDES, Raul 2010 (LHP) VALDESPIN, Jordany 2012-13 (IF) VALDEZ, Wilson 2009 (IF) VALENT, Eric 2004-2005 (OF) VALENTIN, John 2002 (IF) VALENTIN, José 2006-2008 (IF) VALENTINE, Bobby 1977-1978 (2B) VALENTINE, Ellis 1981-1982 (OF) VALERA, Julio 1990-1991 (RHP) VALVERDE, José 2014 (RHP) VARGAS, Claudio 2008 (RHP) VARGAS, Jason 2007-2008 (LHP) VAUGHN, Mo 2002-2003 (1B) VELANDIA, Jorge 2000-2003 (IF) VENTURA, Robin 1999-2001 (IF) VERRETT, Logan 2015-2016 (RHP) VERYZER, Tom 1982 (SS) VINA, Fernando 1994 (IF/OF) VIOLA, Frank 1989-1991 (LHP) VITKO Ine 1992 (RHP) VIZCAINO, José 1994-1996 (IF)



WAGNER, Billy 2006-2009 (LHP)
WAKEFIELD, Bill 1964 (RHP)
WALKER, Chico 1992-1993 (IF/OF)
WALKER, Neil 2016-2017 (IF)
WALKER, Pete 1995, 2001-02 (RHP)
WALKER, Tyler 2002-2003 (RHP)

WALL, Donnie 2001 (RHP) WALLACE, Derek 1996-1999 (RHP) WALTER, Gene 1987 (LHP) WASHINGTON, Claudell 1980 (OF) WATSON, Allen 1999 (LHP) WATSON, Matt 2003 (OF) WEATHERS, David 2002-2004 (RHP) WEBB, Hank 1972-1976 (RHP) WEIS, AI 1968-1971 (IF) WENDELL, Turk 1997-2001 (RHP) WEST, Dave 1988-1989 (LHP) WESTON, Mickey 1993 (RHP) WHEELER, Dan 2003-2004 (RHP) WHEELER, ZACK 2013- (RHP) WHITE, Rick 2000-2001 (RHP) WHITEHURST, Wally 1989-92 (RHP) WIGGINTON, Ty 2002-2004 (IF) WILK, Adam 2017 (LHP) WILKINS, Rick 1998 (C) WILLEY, Carl 1963-1965 (RHP) WILLHITE, Nick 1967 (LHP) WILLIAMS, Charlie 1971 (RHP) WILLIAMS, Dave 2007 (LHP) WILLIAMS, Gerald 2004-2005 (OF) WILSON, Mookie 1980-1989 (OF) WILSON, Paul 1996-2000 (RHP) WILSON, Preston 1998 (OF) WILSON, Tom 2004 (C) WILSON, Vance 1999-2004 (C) WINNINGHAM, Herman 1984 (OF) WISE, Matt 2008 (RHP) WOODLING, Gene 1962 (OF) WOODWARD, Chris 2005-2006 (IF) WRIGHT, DAVID 2004- (IF) WYNNE, Billy 1967 (RHP)



YATES, Tyler 2002-2005 (RHP) YNOA, Gabriel 2016 (RHP) YOSHII, Masato 1998-1999 (RHP) YOUNG, Anthony 1991-1993 (RHP) YOUNG, Chris 2011-2012 (RHP) YOUNG, Chris 2014 (OF) YOUNG, JR., Eric 2013-2015 (OF) YOUNGBLOOD, Joel 1977-82 (OF)

Z (4

ZACHRY, Pat 1977-1982 (RHP) ZAMBRANO, Victor 2004-06 (RHP) ZEILE, Todd 2000-2001, 2004 (1B) ZIMMER, Don 1962 (3B)

METS NUMERICAL ROSTER

00

Tony Clark (2003)



Terry McDaniel (1992) Rey Ordonez (1996-1997) Omar Quintanilla (2014)

1

Richie Ashburn (1962) Cliff Cook (1963) Duke Carmel (1963) Charley Smith (1964-1965) Ed Bressoud (1966) Jerry Buchek (1967-1968) Kevin Collins (1969) Bobby Pfeil (1969) Lute Barnes (1972-1973) Gene Clines (1975) Leo Foster (1976-1977) Bobby Valentine (1977-1978) Sergio Ferrer (1979) Mookie Wilson (1980-89, 97-02) Lou Thornton (1990) Chuck Carr (1990) Vince Coleman (1991-1992) Tony Fernandez (1993) Kevin Baez (1993) Fernando Vina (1994) Ricky Otero (1995) Lance Johnson (1996-1997) Esix Snead (2004) Anderson Hernandez (2005-2007) Luis Castillo (2007-2010) Mookie Wilson (2011) Jordany Valdespin (2012-2013) Chris Young (2014) Darrell Ceciliani (2015) Eric Young Jr. (2015) Justin Ruggiano (2016) Amed Rosario (2017)

2

Mary Throneberry (1962-1963) Jimmy Piersall (1963) George Altman (1964) Chuck Hiller (1965-1967) Phil Linz (1967-1968) Bob Aspromonte (1971) Jim Fregosi (1972-1973) Brock Pemberton (1974-1975) Roy Staiger (1976-1977) Tom Grieve (1978) Phil Mankowski (1980) Jose Oguendo (1983-1984) Larry Bowa (1985) Kevin Elster (1986) Bill Almon (1987) Mackey Sasser (1988-1992) Wayne Housie (1993) Doug Saunders (1993)

Damon Buford (1995)
Bobby Valentine (1985, 1996-2002)
Gary Pettis (2003-2004)
Sandy Alomar, Sr. (2005-2009)
Justin Turner (2010-2013)
Dilson Herrera (2014-2015)
Juan Uribe (2015)
Gavin Cecchini (2016-2017)



Gus Bell (1962) Ed Bouchee (1962) Tim Harkness (1963-1964) Bill Cowan (1965) Bud Harrelson (1965-77, 82, 89-91) Sergio Ferrer (1978) Richie Hebner (1979) Mario Ramirez (1980) Mike Cubbage (1981) Rafael Santana (1984-1987) Junior Naboa (1992) Darrin Jackson (1993) Luis Rivera (1994) Carl Everett (1995-1997) Vance Wilson (1998-2000) Jason Phillips (2001) Vance Wilson (2001-2004) Miguel Cairo (2005) Manny Acta (2006) Damion Easley (2007-2008) Alex Cora (2009) Luis Hernandez (2010) Josh Satin (2011-2012) Omar Quintanilla (2013) Curtis Granderson (2014-2017)

4

Charlie Neal (1962-1963) Duke Snider (1963) Wayne Graham (1964) Ron Swoboda (1966-1970) Rusty Staub (1972-1974) Bruce Boisclair (1976-1979) Jose Moreno (1980) Bob Bailor (1981-1983) Lenny Dykstra (1985-1989) Lou Thornton (1989) Mike Cubbage (1990-1996) Cookie Rojas (1997-1998) Robin Ventura (1999-2001) John Valentin (2002) Matt Galante (2003-2004) Chris Woodward (2005-2006) Ben Johnson (2007) Anderson Hernandez (2007) Robinson Cancel (2008) Argenis Reyes (2008) Wilson Valdez (2009) Angel Berroa (2009) Henry Blanco (2010) Brad Emaus (2011) Mike Nickeas (2012) Collin Cowaill (2013)

5

Hobie Landrith (1962) Joe Pignatano (1962) Norm Sherry (1963) Chris Cannizzaro (1965) Shaun Fitzmaurice (1966) Sandy Alomar, Sr. (1967) Ed Charles (1967-1969) Joe Foy (1970) Francisco Estrada (1971) Jim Beauchamp (1972-1973) Jim Gosger (1974) Jerry Moses (1975) Mike Phillips (1975-1977) Steve Henderson (1977) Mike Howard (1981-1983) Davey Johnson (1984-1990) Charlie O'Brien (1991) Jeff McKnight (1992) Jeromy Burnitz (1993-1994) Brook Fordyce (1995) Chris Jones (1995-1996) John Olerud (1997-1999) Mark Johnson (2000, 2002) Tsuyoshi Shinjo (2001, 2003) David Wright (2005-2017)



David Wright



Jim Marshall (1962) Cliff Cook (1962) Rick Herrscher (1962) Larry Burright (1963-1964) Bobby Klaus (1964-1965) Lou Klimchock (1966) Jim Hickman (1966) Bart Shirley (1967) Bob W. Johnson (1967) Al Weis (1968-1971) Greg Harts (1973) Rich Puig (1974) Mike Vail (1976-1977) Jose Cardenal (1979-1980) Wally Backman (1981-1988) Mike Marshall (1990) Alex Trevino (1990) Darren Reed (1990) Daryl Boston (1991-1992)

Joe Orsulak (1993-1995) Carlos Baerga (1996) Manny Alexander (1997) Carlos Mendoza (1997) Rich Becker (1998) Tony Phillips (1998) Melvin Mora (1999-2000) Timo Perez (2000-2003) Ricky Gutierrez (2004) Gerald Williams (2004) Tom Wilson (2004) Jeff Keppinger (2004) Mike DiFelice (2006) Ruben Gotay (2007) Gustavo Molina (2008) Abraham Nunez (2008) Trot Nixon (2008) Ramon Martinez (2009) Nick Evans (2008-2011) Omar Quintanilla (2012) Kelly Shoppach (2012) Marlon Byrd (2013) Matt den Dekker (2013-2014)

Pat Roessler (2015-2017)

Elio Chacon (1962) Chico Fernandez (1993) Amado Samuel (1964) Ed Kranepool (1965-1979) Hubie Brooks (1981-1984, 1991) John Christensen (1985) Kevin Mitchell (1986) Clint Hurdle (1987) Juan Samuel (1989) Chuck Carr (1990) Daryl Boston (1990) D.J. Dozier (1992) Jeff McKnight (1993) Bobby Wine (1993-1996) Charlie Greene (1996) Todd Pratt (1998-2001) Gary Bennett (2001) Jason Phillips (2002) Bob Geren (2012-2014) Travis d'Arnaud (2015-2016) José Reves (2003-2011, 2016-2017)



Gary Carter

Chris Cannizzaro (1962-1964) Yogi Berra (1965-1975) Dan Norman (1979-1980) Rick Sweet (1982)
Phil Mankowski (1982)
Ronn Reynolds (1982)
John Gibbons (1984)
Gary Carter (1985-1989)
Dave Gallagher (1992-1993)
Steve Swisher (1994-1996)
Carlos Baerga (1997-1998)
Cookie Rojas (1999-2000)
Desi Relaford (2001)
Matt Galante (2002)

Jim Hickman (1962-1965)

Wes Westrum (1966-1967) J.C. Martin (1968-1969) Randy Bobb (1970) Bill Sudakis (1972) George Theodore (1973-1974) Joe Torre (1975-1981) Bruce Bochy (1982) Mark Bradley (1983) Jerry Martin (1984) Ronn Reynolds (1985) Gregg Jefferies (1987-1991) Todd Hundley (1992-1998) Todd Zeile (2000-2001) Ty Wigginton (2002-2004) Craig Brazell (2004) Ricky Ledee (2006-2007) Mike DiFelice (2007) Marlon Anderson (2008-2009) Omir Santos (2009-2010) Ronny Paulino (2011) Kirk Nieuwenhuis (2012-2015) Brandon Nimmo (2016-2017)

10

Rod Kanehl (1962-1964) Kevin Collins (1965) Greg Goossen (1966-1968) Mike Jorgensen (1968) Duffy Dyer (1969-1974) Rusty Staub (1975, 1981-1985) Ken Henderson (1978) Kelvin Chapman (1979) Dave Magadan (1990-1991) Jeff Torborg (1992-1993) Butch Huskey (1993) David Segui (1994) Tom McGraw (1995-1996) Gary Thurman (1997) Kevin Morgan (1997) Roberto Petagine (1997) Rey Ordonez (1998-2002) Rey Sanchez (2003) Joe Depastino (2003) Jeff Duncan (2004) Brian Buchanan (2004) Joe Hietpas (2004) Shinio Takatsu (2005) Endy Chavez (2006-2008) Gary Sheffield (2009) Terry Collins (2011-2017)



Ed Bouchee (1962) Gene Woodling (1962) Duke Snider (1963) Roy McMillian (1964-1965) Wayne Garrett (1969-1976) Pepe Mangual (1976) Lenny Randle (1977-1978) Frank Taveras (1979-1981) Tom Veryzer (1982) Mike Bishop (1983) Tucker Ashford (1983) Kelvin Chapman (1984-1985) Garry Templeton (1991) Dick Schofield (1992) Vince Coleman (1993) Rick Parker (1994) Aaron Ledesma (1995) Tim Bogar (1996) Cory Lidle (1997) Preston Wilson (1998) Wayne Kirby (1998) Shane Halter (1999) Jason Tyner (2000) Jorge Velandia (2000-2001) Joe McEwing (2003-2004) Ramon Castro (2005-2009) Argenis Reyes (2009) Anderson Hernandez (2009) Ruben Tejada (2010-2015) Tim Teufel (1986-1991, 2016) Norichika Aoki (2017)

12

Joe Ginsberg (1962) Sammy Drake (1962) Jesse Gonder (1963-1965) Cleon Jones (1965) John Stephenson (1966) Tommy Davis (1967) Ken Boswell (1968-1974) Jack Heidemann (1975-1976) Lee Mazzilli (1976) John Stearns (1977-84, 2000-01) Ron Darling (1985-1989) Keith Hughes (1990) Willie Randolph (1992, 2005-2008) Jeff Kent (1993-1996) Alvaro Espinoza (1996) Shawn Gilbert (1997-1998) Jorge Fabregas (1998) Shawon Dunston (1999) Roberto Alomar (2002-2003) Danny Garcia (2003) Jeff Francoeur (2009-2010)


Juan Lagares (2013-2017)

Joaquin Arias (2010)

Scott Hairston (2011-2012)

Roger Craig (1963) Neil Allen (1981-1983) Clint Hurdle (1985) Lee Mazzilli (1986-1989)

Jeff Musselman (1989-1990) Rick Cerone (1991) Rodney McCray (1992) Steve Springer (1992) Steve Swisher (1993) Jonathan Hurst (1994) Edgardo Alfonzo (1995-2002) Jorge Velandia (2003) Matt Ginter (2004) Brian Daubach (2005) Billy Wagner (2006-2009) Alex Cora (2010) Mike Nickeas (2010-2011) Ronny Cedeno (2012) Satin, Josh (2013-2014) Jerry Blevins (2015) Asdrúbal Cabrera (2016-2017)



15

Al Jackson (1962-1965) Jerry Grote (1966-1977) Butch Benton (1978) Claudell Washington (1980) Dave Roberts (1981) Brian Giles (1981) George Foster (1982-1986) Rick Aguilera (1987-1988) Don Aase (1989) Jeff McKnight (1989) Ron Darling (1989-1991) Kevin Elster (1992) Darrell Johnson (1993) José Vizcaino (1994-1995) Matt Franco (1996-2000) Brady Clark (2002) Denny Walling (2003-2004) Richard Hidalgo (2004) Carlos Beltrán (2005-2011) Valentino Pascucci (2011) Fred Lewis (2012) Travis d'Arnaud (2013-2014) Bob Geren (2015) Matt Reynolds (2016-2017)

16

Bobby Gene Smith (1962) Sammy Taylor (1962-1963) Jesse Gonder (1963) Dick Smith (1963-1964) Dan Napoleon (1965-1966) Tom Reynolds (1967) Kevin Collins (1968) Mike Jorgensen (1969, 1971) Felix Millan (1973) Dave Schneck (1974) John Stearns (1975-1976) Lee Mazzilli (1977-1981) Dwight Gooden (1984-1994) Hideo Nomo (1998) Derek Bell (2000) David Cone (2003) Doug Mientkiewicz (2005) Paul Lo Duca (2006-2007) Angel Pagan (2008-2011) Rob Johnson (2012) Rick Ankiel (2013) Daisuke Matsuzaka (2013-2014) Dilson Herrera (2015)

Alejandro De Aza (2016) 17 Don Zimmer (1962)

Danny Muno (2015)

Choo Choo Coleman (1962-1963) Frank Lary (1964-1965) Dennis Ribant (1964) Jim Schaffer (1965) Dick Stuart (1966) Larry Elliot (1966) Don Bosch (1967-1968) Rod Gaspar (1969-1970) Teddy Martinez (1970, 1971-1973) Felix Millan (1974-1977) Gil Flores (1978-1979) Jerry Morales (1980) Ellis Valentine (1981-1982) Keith Hernandez (1983-1990) David Cone (1991-1992) Jeff McKnight (1993) Bret Saberhagen (1994-1995) Brent Mayne (1996) Luis Lopez (1997-1998) Mike Bordick (2000) Kevin Appier (2001) Satoru Komiyama (2002) Graeme Lloyd (2003) Jason Anderson (2003) Wilson Delgado (2004) Dae Sung Koo (2005) Jose Lima (2006) David Newhan (2007) Fernando Tatis (2008-2010)

18

Felix Mantilla (1962) Pumpsie Green (1963) Dennis Ribant (1965) Gary Kolb (1965) Al Luplow (1966-1967)

Joe Moock (1967) Duffy Dyer (1968) Jim Gosger (1969) Dave Marshall (1970-1972) George Theodore (1973) Benny Ayala (1974, 1976) Joel Youngblood (1977-1982) Darryl Strawberry (1983-1990) Bret Saberhagen (1992-1993) Jeff McKnight (1994) Jeff Barry (1995) Kevin Roberson (1996) Takashi Kashiwada (1997) Craig Paquette (1998) Todd Haney (1998) Darryl Hamilton (1999-2001) Jeff D'Amico (2002) Art Howe (2003-2004) Marlon Anderson (2005) José Valentin (2006) Moises Alou (2007-2008) Jeremy Reed (2009) Ryota Igarashi (2010-2011) Tim Teufel (2012-2015) Travis d'Arnaud (2016-2017)

19

Ken MacKenzie (1962-1963) Ed Bauta (1963) Hawk Taylor (1964-65, 1966-67) John Stephenson (1965) Kevin Collins (1967) Tim Foli (1970-1971, 1978-1979) Tommy Moore (1972) Jim Gosger (1973) Brian Ostrosser (1973) Tom Hall (1975-1976) Luis Alvarado (1977) Leo Foster (1977) Butch Benton (1980) Ron Gardenhire (1981-1985) Bob Ojeda (1986-1990) Jeff Gardner (1991) Anthony Young (1992-1993) Shawn Hare (1994) Bill Spiers (1995) Jason Hardtke (1996-1997) Jim Tatum (1998) Lenny Harris (1998, 2000-2001) Roger Cedeno (1999, 2002-2003) Scott Erickson (2004) Heath Bell (2004-2006) Lino Urdaneta (2007) Sandy Alomar Jr. (2007) Jeff Conine (2007) Ryan Church (2008-2009) Cory Sullivan (2009) Gary Matthews, Jr. (2010) Mike Hessman (2010) Daniel Herrera (2011) Zach Lutz (2012-2013) Johnny Monell (2015) Jay Bruce (2016-2017)

337

20

Craig Anderson (1962-1964) Greg Goossen (1965) Choo Choo Coleman (1966) Bob Friend (1966) John Sullivan (1967) Tommie Agee (1968-1972) Jerry May (1973) Ike Hampton (1974) John Pacella (1977, 1979-1980) Greg Harris (1981) Rick Ownbey (1982-1983) Mike Fitzgerald (1983-1984) Howard Johnson (1985-93, 2008-10) Ryan Thompson (1994-1995) Roberto Petagine (1996) Bruce Benedict (1997-1999) Kurt Abbott (2000) Mark Johnson (2001) Jeromy Burnitz (2002-2003) Prentice Redman (2003) Karim Garcia (2004) Ricky Bottalico (2004) Victor Diaz (2005-2006) Shawn Green (2006-2007) Jason Pridie (2011) Anthony Recker (2013-2015) Neil Walker (2016-2017)



Tommie Agee

21

Ed Kranepool (1962-1964) Warren Spahn (1965) Bob Moorhead (1965) Cleon Jones (1966-1975) Billy Baldwin (1976) Pepe Mangual (1977) Elliott Maddox (1978-1980) Gary Rajsich (1982-1983) Ross Jones (1984) Herm Winningham (1984) Terry Blocker (1985) Ron Gardenhire (1986) Kevin Elster (1987-1991) Terrel Hansen (1992) Kevin Bass (1992) David Segui (1994-1995) Bill Pulsipher (1995-1998) Masato Yoshii (1998-1999) Bobby M. Jones (2000, 2002) Mark Little (2002) Raul Gonzalez (2002-2003) Gerald Williams (2004-2005) Carlos Delgado (2006-2009) Rod Barajas (2010) Lucas Duda (2010-2017)

22Bob Moorhead (1962)

Joe Hicks (1963) Jack Fisher (1964-1967) Donn Clendenon (1969-1971) Bill Cotton (1972) Jack Aker (1974) Bob Gallagher (1975) Jay Kleven (1976) Doc Medich (1977) Dale Murray (1978-1979) Mike Jorgensen (1980-1983) Bobby Valentine (1984) Ray Knight (1984-1986) Kevin McReynolds (1987-91, 1994) Charlie O'Brien (1992-1993) Brett Butler (1995) Alex Ochoa (1995-1997) Al Leiter (1998-2004) Royce Ring (2005) Xavier Nady (2006) Michael Tucker (2006) José Valentin (2007) Ramon Martinez (2008) J.J. Putz (2009) Raul Valdes (2010) Willie Harris (2011) Eric Young, Jr. (2013-2014) Kevin Plawecki (2015) Tom Goodwin (2016-2017) Dominic Smith (2017)

23

Bob G. Miller (1962) Joe Christopher (1962-1965) Bill Murphy (1966) Bob Heise (1967-1968) Leroy Stanton (1971) Dave Schneck (1972-1973) Teddy Martinez (1974) Jesus Alou (1975) Leon Brown (1976) Doug Flynn (1977-1981) Brian Giles (1982-1983) Bud Harrelson (1986-1988) Chuck Hiller (1990) Chris Donnels (1991-1992) Tim Bogar (1993-1995) Bernard Gilkey (1996-1998) Jermaine Allensworth (1998) Pat Mahomes (1999-2000) Brian Rose (2001) Matt Lawton (2001) McKay Christensen (2002) Esix Snead (2002) Jason Phillips (2003-2004) Kazuhisa Ishii (2005) Julio Franco (2006-2007)

Brian Schneider (2008-2009) Chris Carter (2010) Blaine Boyer (2011) Mke Baxter (2011-2013) Taylor Teagarden (2014) Michael Cuddyer (2015) Dick Scott (2016-2017)

24

Bob L. Miller (1962)
Jerry Hinsley (1964)
Johnny Lewis (1965-1967)
Ed Charles (1967)
Ken Boswell (1967)
Art Shamsky (1968-1971)
Jim Beauchamp (1972)
Willie Mays (1972-73, 1974-79)
Kelvin Torve (1990)
Rickey Henderson (1999-00, 2007)

25

Frank Thomas (1962-1964) Gary Kroll (1964) Larry Stahl (1967-1968) Bob W. Johnson (1967) Amos Otis (1969) Don Hahn (1971-1974) Del Unser (1975-1976) Jim Dwyer (1976) Willie Montanez (1978-1979) Bill Almon (1980) Randy Jones (1981) Charlie Puleo (1981-1982) Danny Heep (1983-1986) Al Pedrique (1987) Keith Miller (1987-1991) Bobby Bonilla (1992-1995, 1999) Yorkis Perez (1997) Jay Payton (1998) Bill Pulsipher (2000) Alex Escobar (2001) Garv Matthews, Jr. (2002) Scott Strickland (2002) Don Baylor (2003) Kazuo Matsui (2004-2006) Pedro Feliciano (2007-2010) Chin-lung Hu (2011) Ricky Bones (2012-2017)

26

Herb Moford (1962)
Vinegar Bend Mizell (1962)
Galen Cisco (1992-1965)
Bob Shaw (1966-1967)
Bill Graham (1967)
Bruce Boisclair (1974)
Dave Kingman (1975-77, 1981-83)
Mike Bruhert (1978)
Ray Burris (1979)
Scott Holman (1980)
Bill Robinson (1984)
Terry Leach (1985-1989)
Kevin Tapani (1989)
Frank Viola (1989)
Alejandro Pena (1990-1991)

Marlon Anderson (2007)

Barry Foote (1992-1993) Ced Landrum (1993) Rico Brogna (1994-1996) Barry Manuel (1997) Ralph Milliard (1998) Terrence Long (1999) Billy Taylor (1999) Jon Nunnally (2000) David Lamb (2000) Jason Phillips (2001) Marco Scutaro (2002-2003) Jae Seo (2004-2005) Orlando Hernandez (2006-2008) Ramon Martinez (2009) Fernando Martinez (2009-2011) Tom Goodwin (2012-2015) Kevin Plawecki (2016-2017)

27Larry Foss (1962-1963)

Tom Parsons (1964-1965)

Jim Hickman (1966) Dallas Green (1966) Don Cardwell (1967-1970) Dean Chance (1970) Craig Swan (1973-1984) Bruce Berenvi (1984) Wes Gardner (1984-1985) Stanley Jefferson (1986) Randy Milligan (1987) Bob McClure (1987) Tom O'Malley (1989-1990) Chuck Carr (1991) Tom McGraw (1992-1994) Pete Harnisch (1995-1997) Dennis Cook (1998-2001) Mark Corey (2001-2002) Jason Middlebrook (2002-2003) Mike Glavine (2003) Todd Zeile (2004) Mike Matthews (2005) Mike Jacobs (2005) Darren Oliver (2006) Carlos Gomez (2007) Nelson Figueroa (2008-2009) Frank Catalanotto (2010) Jesus Feliciano (2010) Pedro Beato (2011) Jeurys Familia (2012-2017)

28

Sherman Jones (1962)
Carl Willey (1963-1965)
Jim Bethke (1995)
Bill Hepler (1966)
Amos Otis (1967)
Bob Heise (1969)
John Milner (1971-1977)
Dwight Bernard (1978-1979)
Wally Backman (1980)
Mike Marshall (1981)
Scott Holman (1982-1983)
Bobby Valentine (1984)
Bill Robinson (1985-1989)
Darren Reed (1990)

Dave LaRoche (1992-1993)
Bobby J. Jones (1993-2000)
Scott Strickland (2003)
Juan Padilla (2005)
Jeff Conine (2007)
Sandy Alomar, Jr. (2007)
Brandon Knight (2008)
Daniel Murphy (2008-2015)
James Loney (2016)
Travis Taijeron (2017)

29

John DeMerit (1962) Williard Hunter (1962) Don Rowe (1963) Craig Anderson (1963) Rob Gardner (1965-1966) Nick Willhite (1967) Danny Frisella (1967-1969) Bob D. Johnson (1969) Ken Singleton (1970-1971) Rich Chiles (1973) Hank Webb (1974-1975) Mickey Lolich (1976) Alex Trevino (1978-1981) Tom Gorman (1982-1985) Tim Corcoran (1986) Dave Magadan (1986-1989, 1992) Frank Viola (1990-1991) Frank Tanana (1993) Jim Lindeman (1994) Jason Isringhausen (1995) Robert Person (1995-1996) Steve Bieser (1997) Masato Yoshii (1998) Octavio Dotel (1998-1999) Eric Cammack (2000) Steve Trachsel (2001-2006) Jorge Sosa (2007-2008) Andy Phillips (2008) Chris Aguila (2008) Gustavo Molina (2008) Emil Brown (2009) Robinson Cancel (2009) Andy Green (2009) Tobi Stoner (2009-2010) Ike Davis (2010-2014) Eric Campbell (2014-2016) Tommy Milone (2017)

30

Dennis Ribant (1965-1966)
Nolan Ryan (1967-1971)
Hank Webb (1973, 1976)
Bob L. Miller (1973-1974)
Jackson Todd (1977)
Mike Scott (1979-1982)
Mike Torrez (1983-1984)
Mel Stottlemyre (1985-1993)
Doug Linton (1994)
Alberto Castillo (1995-1998)
Allen Watson (1999)
Jorge Toca (1999-2001)
Cliff Floyd (2003-2006)
Aaron Sele (2007)
Raul Casanova (2008)

Josh Thole (2009-2012) David Aardsma (2013) Andrew Brown (2014) Michael Conforto (2015-2017)



32

Jack Hamilton (1966-1967) Hal Reniff (1967) Dean Chance (1970) Jon Matlack (1971-1977) Tom Hausman (1978-1982) Carlos Diaz (1982-1983) Dick Tidrow (1984) Kevin Mitchell (1984) Rick Anderson (1986) Tom Edens (1987) Mark Carreon (1987-1989) Doc Edwards (1990-1991) Bill Pecota (1992) John Stephenson (1993) Pete Smith (1994) Paul Wilson (1996) Mike Hampton (2000) Brett Hinchliffe (2001) Bruce Chen (2001-2002) Tyler Yates (2002) Mike Stanton (2003-2004) Danny Graves (2005) Jeremi Gonzalez (2006) Eli Marrero (2006) Dave Williams (2006-2007) Carlos Muniz (2008-2009) Jenrry Mejia (2010-2012) LaTroy Hawkins (2013) John Lannan (2014) Steven Matz (2015-2017)

33

Ron Hunt (1963-1966) Chuck Estrada (1967) Bob Hendley (1967) Billy Connors (1968) Les Rohr (1969) Ray Sadecki (1970-1974, 1977) Mac Scarce (1975) Ken Sanders (1975-1976) Dan Norman (1977-1978) Pete Falcone (1979-1982) Clint Hurdle (1983) Bill Lathem (1985) Barry Lyons (1986-1990) Charlie O'Brien (1990) Anthony Young (1991) Eddie Murray (1992-1993) Kelly Stinnett (1994-1995) Andy Tomberlin (1996-1997) Tim Spehr (1998) Mike Kinkade (1998-2000) Bubba Trammell (2000) Donne Wall (2001) Mike Bacsik (2002-2004) Tyler Yates (2004) Mike DiFelice (2005) Jose Santiago (2005) John Maine (2006-2010) Taylor Buchholz (2011) Vinny Rottino (2012) Matt Harvey (2012-2017)

34

Dave Hillman (1962) Jimmy Piersall (1963) Cleon Jones (1963-1965) Dennis Musgraves (1965) Gerry Arrigo (1966) Nolan Ryan (1966) Jack Lamabe (1967) Cal Koonce (1967-1970) Danny Frisella (1970-1972) Phil Hennigan (1973) Bob Apodaca (1973-77, 1997-99) Ray Burris (1980) Ed Lynch (1981) Rusty Tillman (1982) Junior Ortiz (1983-1984) Sam Perlozzo (1987-1989) Mario Diaz (1990) Julio Valera (1990-1991) Chico Walker (1994) Frank Seminara (1994) Blas Minor (1995-1996) Rick Trlicek (1996) Mac Suzuki (1999) Chuck McElroy (1999) Dennis Springer (2000) Jerrod Riggan (2000) Tom Martin (2001) Pedro Astacio (2002-2003) Ricky Bottalico (2004) Kris Benson (2004-2005) Jorge Julio (2006) Mike Pelfrey (2006-2012)

Brandon Lyon (2013) Noah Syndergaard (2015-2017)

35Ray Daviault (1962)

Larry Miller (1965-1966)

Don Shaw (1967-1968) Billy Wynne (1967) Jon Matlack (1970) Charlie Williams (1971) Joe Nolan (1972) Randy Sterling (1974) Roy Staiger (1975) Luis Rosado (1977) Dock Ellis (1979) Ed Lynch (1980-1981) Randy Jones (1981-1982) John Christensen (1984-1985) Joe Sambito (1985) Billy Beane (1985) Kevin Mitchell (1986) John Gibbons (1986-1987) Craig Shipley (1989) Orlando Mercado (1990) Pat Tabler (1990) Lee Guetterman (1992) Kenny Grier (1993) Doug Henry (1995-1996) Rick Reed (1997-2001) David Weathers (2002-2004) Mike DeJean (2004-2005) Jose Offerman (2005) Jerry Manuel (2006) Joe Smith (2007-2008) Lance Broadway (2009) Mike Jacobs (2010) Dillon Gee (2010-2015) Logan Verrett (2015-2016) Adam Wilk (2017) Jacob Rhame (2017)

36


Sherman Jones (1962) Bob G. Miller (1962) Tracy Stallard (1963-1964) Roger Craig (1963) Jim Bethke (1965) Jerry Koosman (1967-1978) Wayne Twitchell (1979) Mark Bomback (1980) Dan Boitano (1981) Ed Lynch (1982-1986) Manny Hernandez (1989) Dave Liddell (1990) Kevin Baez (1990, 1992) Tony Castillo (1991) Tito Navarro (1993) Mike Birkbeck (1995) Don Florence (1995)

Don Florence (1995) Greg McMichael (1997-1999) Jeff Tam (1998)

Grant Roberts (2000-2004) Manny Aybar (2005) Henry Owens (2006) Kelly Stinnett (2006)

Chip Ambres (2007)

Willie Collazo (2007-2008)
Al Reyes (2008)
Darren O'Day (2009)
Ken Takahashi (2009)
Manny Acosta (2010)
Dale Thayer (2011)
Collin McHugh (2012-2013)
Juan Centeno (2013-2014)
Sean Gilmartin (2015-2017)



38

Roger Craig (1962-1963) Ed Bauta (1964) Willard Hunter (1964) Dave Eilers (1965-1966) Ralph Terry (1966-1967) Dennis Bennett (1967) Billy Wynne (1967) Billy Connors (1967) Al Jackson (1968-1969) Jesse Hudson (1969) Rich Folkers (1970) Buzz Capra (1971-1973) Jerry Cram (1974-1975) Skip Lockwood (1975-1979) Tim Leary (1981-1984) Rick Aquilera (1985-1986, 1989) Bob L. Gibson (1987) Blaine Beatty (1989-1991) Pat Howell (1992) Dave Telgheder (1993-1994) Dave Mlicki (1995-1998) Jeff Tam (1998-1999) Jerrod Riggan (2001) Jae Seo (2002) Pat Strange (2002-2003) James Baldwin (2004) Victor Zambrano (2004-2006) Carlos Muniz (2007) Matt Wise (2008) Fernando Nieve (2009-2010) Chris Capuano (2011) Garrett Olson (2012) Shaun Marcum (2013) Vic Black (2013-2014) Dan Warthen (2016-2017)


39

Steve Dillon (1963-1964) Dick Selma (1965-1968) Gary Gentry (1969-1972) Tommy Moore (1973) John Strohmayer (1973-1974) Nino Espinosa (1975-1978) Hubie Brooks (1980) Doug Sisk (1982-1987) Phil Lombardi (1989) Kelvin Torve (1990-1991) Rich Sauveur (1991) Jeff Kent (1992) Josias Manzanillo (1993-95, 98-99) Juan Acevedo (1997) Rick Wilkins (1998) Benny Agbayani (1998) Jim Mann (2000) Dicky Gonzalez (2001) Steve Reed (2002)

Dan Wheeler (2003-2004)
Vic Darensbourg (2004)
Roberto Hernandez (2005-2006)
Pedro Feliciano (2006)
Jon Adkins (2007)
Jason Vargas (2008)
Claudio Vargas (2008)
Bobby Parnell (2008-2015)
Jerry Blevins (2016-2017)

40

Al Moran (1963-1964) Dick Rusteck (1966) Jerry Hinsley (1967) Bill Short (1968) Brent Strom (1972) George Stone (1973-1975) Pat Zachry (1977-1982) Calvin Schiraldi (1984-1985) Randy Niemann (1986) Jeff Innis (1987-1993) Eric Gunderson (1994-1995) Dave Telgheder (1995) Mike Fyhrie (1996) Armando Reynoso (1997-1998) Ryan McGuire (2000) C.J. Nitknowski (2001) Tony Tarasco (2002) Jae Seo (2003) Braden Looper (2004-2005) Brian Bannister (2006) Ambiorix Burgos (2007) Robinson Cancel (2008) Tim Byrdak (2011-2013) Bartolo Colón (2014-2016) AJ Ramos (2017)





43

Ted Schreiber (1963) Bill Wakefield (1964) Darrell Sutherland (1965-1966) Dick Rusteck (1966) Joe Grzenda (1967) Jim McAndrew (1968-1973) Paul Siebert (1977-1978) Juan Berenguer (1979-1980) Terry Leach (1981-1982) Billy Beane (1984) John Gibbons (1985) John Mitchell (1986-1989) Kevin Brown (1990) Dan Schatzeder (1990) Doug Simmons (1991) Mark Dewey (1992) Mickey Weston (1993) Mike Remlinger (1994-1995) Paul Byrd (1995-1996) Toby Borland (1997) Todd Pratt (1997)

John Hudek (1998)
Rigo Beltran (1998-1999)
Pete Walker (2001-2002)
Jaime Cerda (2002-2003)
Shane Spencer (2004)
Bartolome Fortunato (2004-2006)
Royce Ring (2006)
Jason Vargas (2007)
Brian Stokes (2008-2009)
R.A. Dickey (2010-2012)
Sean Henn (2013)
Buddy Carlyle (2015)
Addison Reed (2015-2017)
Jamie Callahan (2017)

44

Harry Chiti (1962) Bill Denehy (1967) Al Schmelz (1967) Jim Bibby (1969, 1971) Leroy Stanton (1970) Bob Rauch (1972) Mac Scarce (1975) Bob Myrick (1976-1978) Andy Hassler (1979) Jeff Reardon (1981) Rav Searage (1981) Ron Darling (1983-1984) Bill Lathem (1985) Tom Paciorek (1985) David Cone (1987-1991) Howard Johnson (1991) Tim Burke (1991-1992) Tom Filer (1992) Ryan Thompson (1992-1993) John Cangelosi (1994) Kevin Lomon (1995) Jason Isringhausen (1995-97, 1999) Jay Payton (1999-2002) Jay Bell (2003) Mike Cameron (2004-2005) Lastings Milledge (2006-2007) Brady Clark (2008) Tony Armas, Jr. (2008) Brandon Knight (2008) Eddie Kunz (2008) Tim Redding (2009) Jason Bay (2010-2012) John Buck (2013) Aaron Harang (2013) Kyle Farnsworth (2014) Buddy Carlyle (2014) John Mayberry Jr. (2015) Eric O'Flaherty (2015) René Rivera (2016-2017) AJ Ramos (2017)

45

Ron Locke (1964)
Tug McGraw (1965-67, 1969-74)
Darrell Sutherland (1966)
Billy Connors (1968)
Rick Baldwin (1975-1977)
Butch Metzger (1978)
Jeff Reardon (1979-1980)
Bob Gibson (1981)

Brent Gaff (1982-1984)
John Candeleria (1987)
Edwin Nunez (1988)
Mark Carreon (1990-1991)
Paul Gibson (1992-1993)
Mauro Gozzo (1993-1994)
Jerry DiPoto (1995-1996)
Randy Niemann (1997-1998)
John Franco (1998-2004)
Pedro Martinez (2005-2008)
Jason Isringhausen (2011)
Justin Hampson (2012)
Zack Wheeler (2013-2017)

46

Neil Allen (1979-1980) Randy Niemann (1985) David West (1988-1989) Chris Jelic (1990) Terry Bross (1991) Barry Jones (1992) Dallas Green (1993-1996) Brian Bohanon (1997-1998) Willie Blair (1998) Jermaine Allensworth (1999) Rich Rodriguez (2000) Tyler Walker (2002) Jeremy Griffiths (2003) Jose Parra (2004) Tim Hamulack (2005) Oliver Perez (2006-2010) Dale Thayer (2011) Manny Acosta (2011-2012) Greg Burke (2013) Tyler Clippard (2015) Chasen Bradford (2017)

47

Jay Hook (1962-1964) Tom Sturdivant (1964) Darrell Sutherland (1964) Mardie Corneio (1978) Jesse Orosco (1979, 1981-1987) Wally Whitehurst (1989-1992) Mike Draper (1993) Jason Jacome (1994-1995) Reid Cornelius (1995) Derek Wallace (1996) Joe McEwing (2000-2002) Tom Glavine (2003-2007) Casey Fossum (2009) Hisanori Takahashi (2010) Miguel Batista (2011-2012) Aaron Laffey (2013) Andrew Brown (2013) José Valverde (2014) Hansel Robles (2015-2017)

48

Red Kress (1962) Joe Nolan (1973) Nino Espinosa (1974) Randy Tate (1975) Juan Berenguer (1978) Ed Glynn (1979-1980) Mel Stottlemyre (1984)
Randy Myers (1985-1989)
Julio Machado (1990)
Pete Schourek (1991-1994)
Roger Mason (1994)
Pedro A. Martinez (1996)
Ricardo Jordan (1997)
Randy Niemann (1998-1999)
Dan Murray (1999)
Glendon Rusch (1999-2001)
Kane Davis (2002)
Aaron Heilman (2003-2008)
Pat Misch (2009-2011)
Frank Francisco (2012-2013)
Jacob deGrom (2014-2017)

49 John Stephenson (1964)

Kevin Kobel (1978-1980) Dyar Miller (1980-1981) Walt Terrell (1982-1984) Ed Hearn (1986) Don Schulze (1987) Don Aase (1989) Todd Hundley (1990-1991) Mike Birkbeck (1992) Ine Vitko (1992) Pete Walker (1995) Bob MacDonald (1996) Joe Crawford (1997) Brad Clontz (1998) Armando Benitez (1999-2003) Orber Moreno (2003-2004) Felix Heredia (2005) Roberto Hernandez (2006) Philip Humber (2006-2007) Ruddy Lugo (2008) Jonathon Niese (2008-2016) Josh Smoker (2017)

50

Phil Cavaretta (1975-1978)
Sid Fernandez (1984-1993)
Juan Castillo (1994)
Rick Trlicek (1997)
Benny Agbayani (1999-2001)
John Thomson (2002)
Matt Watson (2003)
Victor Diaz (2004)
Manny Acta (2005)
Duaner Sanchez (2006-2008)
Sean Green (2009-2010)
Mike O'Connor (2011)
Scott Atchison (2013)
Rafael Montero (2014-2017)

51

Cookie Lavagetto (1962-1963) Wes Westrum (1964-1965) Roy McMillan (1973-1976) Denny Sommers (1977-1978) Dick Sisler (1979-1980) Deron Johnson (1981) Jim Frey (1982-1983) Vern Hoscheit (1984-1987)

Tom Spencer (1991) John Stephenson (1992) Mike Maddux (1993-1994) Lance Johnson (1996) Mookie Wilson (1997) Mel Rojas (1997-1998) Rick White (2000-2001) Dave Engel (2002) Chris Chambliss (2002) Rick Peterson (2004-2008) Luis Aguayo (2008) Luis Alicea (2009) Chip Hale (2010-2011) Dave Hudgens (2012-2014) Jack Leathersich (2015) Jim Henderson (2016) Paul Sewald (2017)

52

Solly Hemus (1962-1964) Don Heffner (1964-1965) Harvey Haddix (1966-1967) Joe Pignatano (1968-1981) Greg Pavlick (1985-1986, 1988-1991, 1994-1996) Dave Wallace (1999-2000) Randy Niemann (2002-2003) Rick Waits (2003) Tony Clark (2003) Don Baylor (2004) Guy Conti (2005, 2008) Howard Johnson (2007) Razor Shines (2009-2010) Dave Hudgens (2011) Ramon Ramirez (2012) Carlos Torres (2013-2015) Yoenis Céspedes (2015-2017)

53

Rogers Hornsby (1962) Ernie White (1963) Mel Harder (1964) Sheriff Robinson (1966-1967) Eddie Yost (1968-1976) Tom Burgess (1977) Dal Maxville (1978) Chuck Cottier (1979-1981) Bud Harrelson (1982) Bobby Valentine (1983) Eric Hillman (1992-1994) Rafael Landestoy (1996) Tom Robson (1997-1999, 2000) Mickey Brantley (1999) Dave Engle (2001) Mark Guthrie (2002) Verne Ruhle (2003) Jerry Manuel (2005) Chad Bradford (2006) Jerry Manuel (2008-2010) Eric Langill (2011) Jeremy Hefner (2012-2013) Bobby Abreu (2014) Dave Racaniello (2015-2016)

Glenn Sherlock (2017)

54

Red Ruffing (1962) Clyde McCullough (1963) Whitey Herzog (1966) Salty Parker (1967) Rube Walker (1968-1971) Rob Dromerhauser (1987-1991) Mark Clark (1996-1997) Al Jackson (1999-2000) Charlie Hough (2001-2002) Rick Waits (2003) Rick Down (2005-2007) Brian Lawrence (2007) Dave Racaniello (2008-2014) Alex Torres (2015) Tim Stauffer (2015) T.J. Rivera (2016-2017)

55

Sherrif Robinson (1972) Joe Fitzgerald (1973-1975) Joe Frazier (1976-1977) Frank Howard (1982-1984) Orel Hershiser (1999) Bobby Floyd (2001) Shawn Estes (2002) Pedro Feliciano (2002-2004) Tom Nieto (2005-2007) Ken Oberkfell (2008) Randy Niemann (2009-2010) Chris Young (2011-2012) Pedro Feliciano (2013) Ty Kelly (2016) Kelly Johnson (2015-2016) Neil Ramirez (2017)

56

Dyar Miller (1980) Bill Monbouquette (1982) Gene Dusan (1983) Jeff Kaiser (1993) Bob Apodaca (1996) Brian McRae (1997-1998) Darren Bragg (2001) Edwin Almonte (2003) Dave Racaniello (2004) Guy Conti (2006-2007) Luis Ayala (2008) Jon Switzer (2009) Dave Jauss (2010) Jon Debus (2011) Andres Torres (2012) Scott Rice (2013-2014) Ty Kelly (2016-2017)

Tyler Pill (2017) **57**

Bobby Floyd (1997, 2004) Tom Robson (2002) Jason Roach (2003) Eric Valent (2004-2005) Johan Santana (2008-2013) Lamar Johnson (2014) Kevin Long (2015-2017)

58

Luis Rosado (1980) Anderson Garcia (2006) Sandy Alomar Jr. (2008-2009) Rafael Arroyo (2010) Ken Oberkfell (2011) Jenrry Mejia (2013-2015) Josh Smoker (2016) Dave Racaniello (2017)

59

Ed Lynch (1980) Alay Soler (2006) Guillermo Mota (2006-2007) Dan Warthen (2008-2015) Antonio Bastardo (2016) Josh Smoker (2016) Fernando Salas (2016-2017)

60

Al Odmundsen (1979-1980) Rob Dromerhauser (1987) Juan Lopez (2002-2003, 2006) Scott Schoeneweis (2007-2008) Lillan Castro (2009-2011) Luis Natera (2014)

61

Jesse Orosco (1979) Mario Ramirez (1980) Jeff Duncan (2003) Chan Ho Park (2007) Livan Hernandez (2009) Jack Egbert (2012) Dana Eveland (2014) Kevin McGowan (2017)

62

Hubie Brooks (1980) Juan Lopez (2008) Erik Goeddel (2014-2017)

63

Chris Schwinden (2011-2012) Elvin Ramirez (2012) Gabriel Ynoa (2016)

64

Elmer Dessens (2009-2010) Josh Stinson (2011) Akeel Morris (2015) Chris Flexen (2017)

65

Robert Gsellman (2016-2017)

66

Josh Edgin (2012-2017)

67

Seth Lugo (2016-2017)

68

Dario Alvarez (2014-2015)

70

Wilfredo Tovar (2013-2014)

71

Gonzalez German (2013-2014)

72

Carlos Torres (2015) Phil Evans (2017)

73

Kenny Rogers (1999) Ricardo Rincon (2008) Rob Carson (2012-2013)

75

Francisco Rodriguez (2009-2011)

77

D.J. Carrasco (2011-2012) Tomas Nido (2017)

78

Eric Langill (2012-2017)

84

Nelson Silverio (2003)

88

Tom Goodwin (2017)

99

Turk Wendell (1997-2001)



Turk Wendell

CAP AND UNIFORM HISTORY

1962 - Home Uniform: The colors chosen were "Dodgers Blue" and "Giants Orange," and the NY monogram on the cap was a resurrection of the Giants' logo. The jersey was white with blue pinstripes and "Mets" in script across the chest on an upward slant, which was based on the Brooklyn Dodgers uniform. Road Uniform: The words "New York" in all capital letters with orange piping were used. The home pinstripe base was replaced by a solid gray color. The same royal blue cap was used for both home and road uniforms.

1964-1965 - During the team's first two seasons at Shea Stadium, a patch commemorating the city's hosting of the World's Fair replaced the Mets skyline logo on the sleeve of the home and road jersey. This was a relatively new innovation in baseball uniforms across the country and in New York.

1965 - Numbers are added to the front of both the home and away uniform jerseys.

1966 - The Mets skyline logo appeared on the left sleeve for the first time.

1969 - A patch commemorating the 100th Anniversary of Major League Baseball is worn on the left sleeve of both the home and road jerseys, again replacing the skyline logo.

1972 - The Mets wear a black armband on the left sleeve of both the home and road uniforms in memory of Mets manager Gil Hodges, who passed away prior to the start of the 1972 campaign. Both the home and road uniforms are changed from flannel uniforms with double-knit lettering to tackle twill.

1973 - During the second half of their NL Championship season (and through the NLCS and World Series) the Mets wore a vertical patch on the right sleeve of their warmup jackets commemorating the 75th Anniversary of the incorporation of New York City into five boroughs in 1898 (prior to 1898, Brooklyn had been a separate city). The patch featured a stylized "75" logo with a map of the five boroughs place in the loop of the "5."

1974 - The "zig-zag" pinstripes are featured on the home uniform. "New York" on the front of the road jersey is replaced by "Mets." 1976 - The Mets once again wear black armbands commemorating the passing of two of the primary figures at the time of the club's inception — owner/president Joan Payson and manager Casey Stengel-both of whom passed away following the 1975 season. In addition, a patch commemorating the National League Centennial is on the right sleeve. For selected games during the season the team also wore a special striped hat as part of the celebration surrounding the NL Centennial.

1978 - The white jersey changes to a pullover with a two-button, crew-neck style collar. Two blue stripes and one orange stripe, equal in width, are added to the cuff of both the left and right sleeve, as well as around the collar. In addition, orange and blue striping is added down the leg of the road pants.

1979 - The Mets add names to the back of their home uniforms.

1979-1980 - The years of the mismatched uniforms, with some of the old 1979 uniforms still being worn in 1980, when the design changed slightly. Some had logo patches on the sleeve and some didn't. Some had the uniform numbers high up on the players' backs, some had the numbers way down low. Most had player names on the back, but some didn't (Claudell Washington was with the Mets for a month until they could find a plaque big enough to fit his name).

1982 - The Mets add an alternate blue road jersey. The royal blue pullover jersey features thick orange and blue racing stripes with "Mets" across the chest.

1983 - The pullover white pinstriped jersey with thick striping from the neck all the way down to the socks is unveiled. In addition, the skyline logo is removed from the jersey. The Mets road jersey also changed to the pullover variety with "Mets" in script across the chest of the gray jersey with the thick stripes down the side.

1986 - The team wears a special 25th Anniversary patch commemorating the franchise's founding year of 1962.





1962-1998

1999-PRESENT











1962-1992

1993-PRESENT

1997 HOME ALTERNATE

1998-2011 ROAD/ALTERNATE

1998-2014 ALTERNATE







2013-PRESENT ALTERNATE 2015-PRESENT ROAD ALTERNATE 2014-2015 ALTERNATE











HOME - 1966-68, 1970-81 ROAD - 1962-68, 1970-81

1969



1976

1986







1997

1993, 1995-98

1994

1994

1999-2011, 2013-PRESENT









1999-2013 ALTERNATE

APRIL 9, 2001

2001-2002

5005 INAUGURAI SEASON



'Ya Gotta Believe' TUG

2004

2008 HOME, ALT HOME

2009 HOME, ALT HOME

2012

2004



2014-2015 ALTERNATE

2016 ALTERNATE

2013

2014 2014-2016 ALTERNATE

UNIFORM PATCHES

1987 - The only Mets uniform to last but a single year. The 1987 road uniform marked the first appearance of the words "New York" written in script across the chest.

1988 - "New York" on the front of the road jersey was changed to block lettering in an arch across the chest. A white outline was added to the outline of all letters and numbers as well as to the racing stripe down the side of the uniform.

1991 - Buttons return to the uniform. The home jersey still featured the script "Mets" and the road jersey keeps the block-lettered "New York".

1992 - A special "S" patch was added to the sleeve of both the home and road jerseys in tribute to the late William A. Shea, who was instrumental in the birth of the franchise.

1993 - The skyline logo returned to the left sleeve of both the home and road jerseys while the thick racing stripes were removed from both uniforms. A new script was used for the "Mets" lettering across the chest of the home uniform. The lettering was similar to the script "Mets" used from the team's inception, with an added tail that underlines the entire word. In addition, the "zig-zag" pinstripes that had been featured on the home uniform since 1972 were changed to a straight pinstripe. The road jersey featured a script lettering "New York" that also is underlined. Finally all hats worn by teams across Major League Baseball featured the MLB logo, centered on the back of the cap.

1994 - A patch commemorating the 125th Anniversary of Major League Baseball is worn on the right sleeve of both the home and road uniforms. The skyline logo on the left sleeve was also replaced for this season with a special patch commemorating the 25th Anniversary of the Miracle Mets.

1995 - The skyline logo returned to the sleeve of both the home and road uniforms, while the underlining of the "Mets" and "New York" on both versions of the jerseys was removed in favor of the more classic lettering. The button atop the blue Mets cap was changed from royal blue to orange.

1997 - An alternate home "snow white" uniform was added. The jersey is very similar to the traditional home uniform, without the pinstripes. The team also added an alternate white cap with a blue brim and an interlocking orange NY. Teams across Major League Baseball featured a special 50th Anniversary patch commemorating Jackie Robinson breaking baseball's color barrier.

1998 - The alternate white cap was scrapped in favor of a new black cap with royal blue trim and an interlocking NY in royal blue. The team added a second alternate jersey, which is worn both at home as well as on the road. The black uniform, with "Mets" across the chest on an upward slant,

featured blue letters and numbers with a white and orange drop shadow.

1999 - A second alternate cap was added. The all-black cap features an interlocking NY in royal blue with a white and orange drop shadow. In addition, player names were removed from all three jerseys worn at home – white pinstripes, "snow white," and black alternate. An alternate black road jersey was added as well, similar to the alternate black home jersey, but featuring "New York" across the chest. Additionally, a slight change was made in the Mets skyline logo, as the small interlocking NY is removed. This was the first change to the skyline logo since the team's inception in 1962.

2000 - All teams added the Major League Baseball logo to the back of the home, road and alternate jerseys. The team also opens the season in Tokyo, Japan and featured a special patch commemorating the first games played outside North America. Player names returned to the back of all versions of the home jersey after a one-year hiatus. Finally, the Mets wore a patch with the official logo of the 2000 World Series during that year's Fall Classic.

2001 - The team wore a special patch in memory of the passing of Mets legend Tommie Agee, who died of a heart attack prior to the season and prospect Brian Cole, who was killed in an automobile accident. The patch featured 20 and 60, the numbers worn by Agee and Cole, and was worn for the Mets home opener on April 9, 2001. Later in the season, in response to the attacks on September 11th, the Mets wore caps honoring the NYPD, FDNY, Port Authority, Emergency Medical Services, and numerous other city services that were affected by the terrorist attacks. An American flag was also added to the back of all jerseys league wide, and American flags were also added to the side of all caps.

2002 - The Mets honored the franchise's 40th Anniversary with a commemorative patch on the right sleeve of the home jerseys, below which was stitched "9-11-01" in remembrance of the September 11th attacks.

2004 - The team celebrated Shea Stadium's 40th birthday with a patch on the right sleeve of the home jersey. The logo was split between blue and orange and features the iconic pitcher and batter neons which adorned Shea Stadium's exterior. All jerseys also featured an embroidered "Ya Gotta Believe-Tug" patch, in memory of former Mets reliever Tug McGraw. The team also honored the passing of the voice of the Mets, as "Bob Murphy" was embroidered above the Mets logo on the left sleeve in memory of the Hall of Fame broadcaster.

2008 - In recognition of the team's final season at Shea Stadium, the Mets wore a patch commemorating their time in the ballpark which opened in 1964. The logo was adorned to the right sleeve and featured a split image of the stadium's original facade from 1964 coupled with a more modern version. The imagery was then surrounded by the wording "Shea Stadium 1964-2008."

2009 - The Mets opened Citi Field with a patch commemorating their first year in their new world-class home. The logo was placed on the right sleeve of the Mets home jersey and resembled the Citi Field logo, but featured the wording "lnaugural Season 2009."

2010 - The Mets introduced a new pinstripe jersey that combines elements of both new and old Mets uniforms. The natural color and pinstripes were staples of the Mets uniform when the team debuted in 1962, and were complemented by a more modern day script "Mets" across the chest.

2012 - To celebrate the club's 50th Anniversary, the team wore white and road gray uniforms reflecting the look of the original uniform from their inaugural season. The black dropshadow was removed from the Mets script logo, letters and numbers. The pinstripe jersey was the primary home uniform. The Mets also introduced a 50th Anniversary logo that incorporates the basic elements of the original blue and orange skyline logo, with gold accents in celebration of the franchise's golden anniversary. The Mets wore a new blue and orange batting practice jersey.

2013 - The Mets introduced a blue alternate home and road jersey for the 2013 season. Both versions feature Mets blue with orange piping with the orange lettering on the home jersey and gray lettering on the road one. The 2013 All-Star

logo patch was featured on the left sleeve. The club also introduced two new caps. The first was a training cap that is crafted from high-performance materials and features a royal blue crown and an orange button and visor. The logo was a running Mr. Met. The other cap had a royal blue crown with an orange button and visor. The logo was an orange "NY" with a bold white outline.

2014 - The Mets wore camouflage jerseys and hats during Monday night home games in 2014-2015 to salute U.S. servicemen and women. The club also wore a patch reading "Ralph Kiner 1922-2014" with a microphone on all jerseys after the legendary broadcaster passed away during the winter. The Mets added a "FC" patch to the uniform on July 4 after former GM Frank Cashen passed away. A Mr. Met patch was also added to the Mets alternate home and road jerseys.

2015 - The Mets featured an all white pinstripe uniform. The road alternate cap was royal blue with a gray "NY" logo outlined in orange.

2016 - All uniforms were upgraded to the new Majestic "Flex Base" pattern, however, they looked exactly the same. The Mets wore a throwback 1986 uniform at home on Sundays to honor the 30th Anniversary of the Mets' 1986 World Championship.

2017 - All on-field jerseys featured the iconic Mets skyline patch on the left sleeve. Two new caps were introduced, a home alternate Mets blue cap with a two-color orange and white "NY" and orange button. The other cap was a new batting practice cap with an orange visor. Mr. Met was removed from all uniform elements.

	EXPANSION METS
	The 22 original Mets selected in the expansion draft of October 10, 1961.
\$125,000	Pitchers—Jay Hook (Cincinnati), Bob L. Miller (St. Louis); Infielder—Don Zimmer (Chicago); Outfielder—Lee Walls (Philadelphia).
\$75,000	Pitchers—Craig Anderson (St. Louis), Roger Craig (Los Angeles), Ray Daviault (San Francisco), Al Jackson (Pittsburgh). Catchers—Chris Cannizzaro (St. Louis), Clarence Coleman (Philadelphia), Hobie Landrith (San Francisco) Infielders—Ed Bouchee (Chicago), Elio Chacon (Cincinnati), Sammy Drake (Chicago), Gil Hodges (Los Angeles), Felix Mantilla (Milwaukee). Outfielders—Gus Bell (Cincinnati), Joe Christopher (Pittsburgh), John DeMerit (Milwaukee), Bobby Gene Smith (Philadelphia).
\$50,000	Pitcher—Sherman Jones (Cincinnati); Outfielder—Jim Hickman (St. Louis).







MFTS FIRSTS

METS

Game: April 11, 1962 at St. Louis (Cardinals 11, Mets 4)

WP-Larry Jackson; LP-Roger Craig

Batter: April 11, 1962; Richie Ashburn at St. Louis,

flied out to centerfielder Curt Flood off Larry Jackson

Run: April 11, 1962; Richie Ashburn at St. Louis

on Charlie Neal's RBI single off Larry Jackson, third inning

Hit: April 11, 1962; Gus Bell at St. Louis, second inning, single off Larry Jackson (also first Mets baserunner)

Double:April 11, 1962; Felix Mantilla at St. Louis, seventh inning off Carey JacksonTriple:April 23, 1962; Bobby Smith at Pittsburgh, eighth inning off Jack LamabeHome Run:April 11, 1962; Gil Hodges at St. Louis, fourth inning off Larry Jackson

RBI: April 11, 1962; Charlie Neal at St. Louis, third-inning RBI single off Larry Jackson

Stolen Base: April 25, 1962; Richie Ashburn at Cincinnati, third inning, second base Walk: April 11, 1962; Felix Mantilla at St. Louis, third inning by Larry Jackson

OPPOSITION

Strikeout: April 11, 1962; Roger Craig at St. Louis, third inning by Larry Jackson

Batter: April 11, 1962; Curt Flood, St. Louis,

flied out to centerfielder Richie Ashburn off Roger Craig

Run: April 11, 1962; Julian Javier, St. Louis,

on Stan Musial's RBI single off Roger Craig, first inning

Hit: April 11, 1962; Julian Javier, St. Louis, first inning single off Roger Craig

Double: April 11, 1962; Stan Musial, St. Louis, third inning off Roger Craig

Triple: April 13, 1962; Bill Mazeroski, Pittsburgh, second inning off Sherman Jones
Home Run: April 14, 1962; Bill Mazeroski, Pittsburgh, second inning off Al Jackson

RBI: April 11, 1962; Stan Musial, St. Louis, first inning

Batter to Walk: April 11, 1962; Stan Musial, St. Louis, fifth inning by Bob Moorhead

Batter to Strike Out: April 11, 1962; Gene Oliver, St. Louis, second inning by Roger Craig

GENERAL

Error: April 11, 1962; Charlie Neal (second base) at St. Louis, sixth inning

on a ball hit by Julio Gotay

Pinch Hitter: April 11, 1962; Ed Bouchee at St. Louis, fourth inning,

walked vs. Larry Jackson (Batted for Craig)

Relief Pitcher: April 11, 1962; Bob Moorhead at St. Louis, fourth inning (relieved Craig)

Home Game: April 13, 1962 at the Polo Grounds (Pirates 4, Mets 3)

WP-Tom Sturdivant; LP-Sherman Jones

Victory: April 23, 1962 at Pittsburgh (Mets 9, Pirates 1) WP-Jay Hook; LP-Tom Sturdivant

Shutout: April 29, 1962 vs. Philadelphia (Game One, Won, 8-0)

WP-Al Jackson; LP-Art Mahaffey

Extra-Inning Game: April 17, 1962 vs. Houston (Lost, 5-2 in 11 innings)

WP- Jim Golden; LP- Herb Moford

Night Game: April 11, 1962 at St. Louis (Lost, 11-4) WP-Larry Jackson; LP-Roger Craig

Doubleheader: April 29, 1962 vs. Philadelphia (Won Game One, 8-0, lost Game Two, 10-2)

Game 1, WP-AI Jackson; LP-Art Mahaffey. Game 2, WP-Bobby Locke; LP-Sherman Jones

No-Hitter: June 1, 2012 vs. St. Louis, Won 8-0 (Johan Santana)

					MILESTONE WINS
Win#	Date	Score/Opponent	Win#	Date	Score/Opponent
1	4/23/62	9-0 at Pittsburgh	2000	5/2/89	7-1 at Atlanta
100	5/15/64	4-2 at San Francisco	2500	4/14/96	10-4 at Colorado
500	4/19/70	10-2 vs. Philadelphia	3000	9/3/01	10-7 at Philadelphia
1000	5/22/76	4-1 at Montreal	3500	4/4/08	4-3 (12) vs. Philadelphia
1500	4/6/84	8-1 at Houston	4000	7/8/14	8-3 at Atlanta

POLO GROUNDS

For the first two years of their existence, the Mets played their home games at the historic Polo Grounds while waiting for the finish of the construction of Shea Stadium.

The stadium where the Mets won 56 games during the 1962 and 1963 seasons actually was the fourth venue to carry the name the "Polo Grounds." The first structure, located between 110th and 112th Streets and Fifth and Sixth Avenues in upper Manhattan, opened its doors in 1876 as a home to polo matches. In 1880, the New York Metropolitans leased the grounds for baseball with the New York Giants following suit three years later.

The second Polo Grounds, sporting a 15,000-seat wooden grandstand, was located on 155th Street and Eighth Avenue with the Giants as the main tenants. Although polo was not played there, the team brought the name of its former home. It was here that the famous quirky dimensions—475 feet to centerfield and only 258 feet out to right—were first unveiled. After a fire destroyed the stadium in 1911, it was rebuilt later that year with a capacity of 34,000.

In 1913, the Yankees joined the Giants as tenants, but left after an attendance dispute in 1922. Finally, in 1924, the fourth remodeling of the Polo Grounds was finished, complete with seating for 55,987. It was this incarnation that the Mets began calling home in 1962.

The Giants left New York and the Polo Grounds in 1957, leaving the stadium with only the memories of some of the most famous moments in baseball history, such as Bobby Thomson's game-winning "Shot Heard 'Round the World" to clinch the 1951 pennant, and Willie Mays' over-the-shoulder catch



The Mets' first game at the Polo Grounds, April 13, 1962.

in the 1954 World Series. Without a Major League Baseball team as a regular tenant, the stadium deteriorated to the point where the Mets needed to spend \$300,000 to refurbish the ballpark before moving in to start the 1962 season.

With a fresh coat of paint, a new scoreboard, better lighting, more dining options for fans and a complete overhaul of the outfield and infield grass, the Mets played their first home game in the Polo Grounds on April 13, 1962 and lost 4-3 to the Pittsburgh Pirates. New York played 160 more games at their temporary home over the next two seasons and left for good following a 5-1 loss to Philadelphia Phillies on September 18, 1963.

The aging stadium was finally demolished over a period of four months in 1964. A housing development now occupies the famous site.

METS ALL-TIME HR/RBI LEADERS BY POSITION

Catcher First Base Second Base Shortstop Third Base Leftfield Centerfield

Rightfield

Pitcher

Position

Player - Home Runs (Year) Todd Hundley - 41 ('96) Carlos Delgado - 38 ('06 & '08)

Edgardo Alfonzo - 27 ('99)

ASDRÚBAL CABRERA - 22 ('16)

Howard Johnson - 38 ('91)

Dave Kingman - 36 ('75) Carlos Beltrán - 41 ('06) Darryl Strawberry - 38 ('87 & '88)

Tom Seaver - 3 ('72)

NOAH SYNDERGAARD - 3 ('16)

Player - RBI (Year) Mike Piazza - 124 ('99)

Carlos Delgado - 115 ('08) Edgardo Alfonzo - 108 ('99)

JOSÉ REYES - 81 (2006) DAVID WRIGHT - 124 ('08)

Bernard Gilkey - 117 ('96) Carlos Beltrán - 116 ('06) Darryl Strawberry - 108 ('90)

Tom Seaver - 10 ('70)

POLO GROUNDS' FIRSTS

Game: April 13, 1962 vs. Pittsburgh (Pirates-4, Mets-3). WP-Tom Sturdivant; LP-Sherman Jones

Batter: Bill Virdon, Pittsburgh. Grounded out, shortstop Felix Mantilla to Jim Marshall, off Sherman Jones

Mets Batter: Richie Ashburn. Grounded out, second baseman Bill Mazeroski to first baseman Dick Stuart,

facing Tom Sturdivant

 Hit:
 April 13, 1962; Smokey Burgess, Pittsburgh, second inning off Sherman Jones

 Mets Hit:
 April 13, 1962; Sherman Jones vs. Pittsburgh, third inning single off Tom Sturdivant

 Single:
 April 13, 1962; Smokey Burgess, Pittsburgh, second inning off Sherman Jones

Double: April 13, 1962; Don Hoak, Pittsburgh, second inning off Sherman Jones

Mets Double: April 13, 1962; Jim Marshall, fifth inning off Tom Sturdivant

Triple: April 13, 1962; Bill Mazeroski, Pittsburgh, second inning off Sherman Jones

Mets Triple: April 27, 1962; Charlie Neal vs. Philadelphia, sixth inning off Cal McLish

Home Run: April 13, 1962; Frank Thomas vs. Pittsburgh, sixth inning solo shot off Tom Sturdivant

RBI: April 13, 1962; Don Hoak, Pittsburgh, second inning
Mets RBI: April 13, 1962; Richie Ashburn vs. Pittsburgh, fifth inning
Run: April 13, 1962; Smokey Burgess, Pittsburgh, second inning
Mets Run: April 13, 1962; Jim Marshall vs. Pittsburgh, fifth inning

Stolen Base: April 18, 1962; Julian Javier, St. Louis, second base, fourth inning

Mets Stolen Base: April 29, 1962; Elio Chacon vs. Philadelphia (Game One), second base, fourth inning

Strikeout:April 13, 1962; Bob Skinner, Pittsburgh, first inning by Sherman JonesWalk:April 13, 1962; Jim Marshall vs. Pittsburgh, second inning by Tom SturdivantHit Batter:April 14, 1962; Felix Mantilla vs. Pittsburgh, eighth inning by Vinegar Bend Mizell

Wild Pitch: April 13, 1962; Herb Moford vs. Pittsburgh, sixth inning
Error: April 13, 1962; Roy Face, Pittsburgh, eighth inning
Mets Victory: April 28. 1962; vs. Philadelphia (Won. 8-6).

April 28, 1962; vs. Philadelphia (Won, 8-6). WP-Roger Craig; LP-Frank Sullivan

Shutout: April 29, 1962; vs. Philadelphia (Game One, Won, 8-0).

WP-Al Jackson; LP-Art Mahaffey

Extra-Inning Game: April 17, 1962; vs. Houston (Lost, 5-2 in 11 innings).

WP-Jim Golden; LP-Herb Moford

Night Game: May 1, 1962; vs. Cincinnati (Lost, 8-2).

WP-Joey Jay; LP-Jay Hook

Doubleheader: April 29, 1962; vs. Philadelphia (Won Game One, 8-0, lost Game Two, 10-2)

Game 1, WP-AI Jackson; LP-Art Mahaffey. Game 2, WP-Bobby Locke; LP-Sherman Jones

MILESTONE HOME RUNS IN METS HISTORY

Gil Hodges hit the first home run in Mets history in the team's first game on April 11, 1962 at St. Louis. Below is a list of milestone home runs in club history.

Home Run	Player	Date
#1	Gil Hodges	4/11/62 at St. Louis
#1,000	Cleon Jones	7/25/71 vs. Houston
#2,000	Dave Kingman	5/6/83 vs. Cincinnati
#2,500	Darryl Strawberry	4/16/87 at Philadelphia
#3,000	Howard Johnson	5/5/90 vs. Houston
#4,000	Bernard Gilkey	7/20/97 vs. Cincinnati
#5,000	Jason Phillips	8/30/03 vs Philadelphia
#6,000	Anderson Hernandez	9/13/09 at Philadelphia (G1)
#7,000	Jay Bruce	9/4/16 vs. Washington

SHEA STADIUM

In 1964, the Mets moved from Manhattan to Queens and their brand-new home, William A. Shea Municipal Stadium. Located on 126th Street and Roosevelt Avenue, Shea would welcome more than 94 million fans and some of the most famous moments in Mets history during its 45 years.

The stadium originally was to be called "Flushing Meadows Stadium." But in 1962, behind a movement led by department store magnate Bernard Gimbel, the Flushing Meadows Stadium label was dropped in favor of a name that honored the man most responsible for returning National League baseball to New York, prominent attorney Bill Shea. Shea Stadium was born.

Architect John Waterbury drew up the plans for the stadium and the ceremonial ground-breaking took place on October 28, 1961. The designs called for the city to contribute \$24.5 million to construct the ballpark, with the Mets to chip in another \$6.5 million for office space, restaurants and other amenities.

The 55,300-seat stadium was completed and Shea opened to 48,736 fans on April 17, 1964. But in a scene reminiscent of Opening Day at the Polo Grounds two years earlier, the Pirates again beat the Mets, 4-3.

In their first season at Shea, the Mets drew 1,732,597 fans and hosted the All-Star Game before baseball handed off the reigns to football and the New York Jets for the winter. Football would be a permanent winter staple in Queens until 1983, when the Jets left for New Jersey.

Shea was designed to be a multi-purpose complex it was the first major stadium in the United States to have two movable field box sections—and as such held a variety of events. The Beatles gave the firstever concert at Shea Stadium on August 15, 1965, in front of more than 55,000 fainting, crying and screaming fans.

It was, and remains to this day, the most historic concert ever, as it was the first time in history that a sports stadium was used for a rock concert.



Pope John Paul II addresses the crowd at Shea in 1979.



The Mets first game at Shea Stadium, April 17, 1964.

The groundbreaking Beatles concert at Shea set new attendance records at the time; it was the first large-scale, outdoor concert that demonstrated such events could be hugely successful and profitable.

Other unforgettable Shea moments include the historic papal Mass celebrated by Pope John Paul II in 1979, plus concerts staged by music legends including Billy Joel, The Rolling Stones, Elton John, Eric Clapton, Jimi Hendrix and Bruce Springsteen. The stadium also played host to a wide variety of sporting events, such as soccer, boxing and wrestling matches and college football, along with the normal schedule of baseball and NFL football games.

In 1975, Shea was the center of the New York sports world. The Mets, Yankees, Jets and Giants all called the stadium home, marking the first and only time in professional sports history that two baseball teams and two football teams shared the same facility in the same year. Both the Yankees and Giants needed a temporary home while Yankee Stadium underwent renovations.

Throughout the years, Shea was the site for some of the most memorable moments in Mets history: Cleon Jones catching the clinching out of the 1969 World Series, the amazing comeback in Game Six of the 1986 World Series, and President Bill Clinton joining Jackie Robinson's widow, Rachel, to retire the Hall of Famers' uniform number 42 on April 15, 1997. Shea finally closed its doors on September 28, 2008 following the Mets' 4-2 loss to the Florida Marlins.

The demolition of Shea took several months, with the final piece coming down on February 18, 2009 at 11:22 a.m. Citi Field's Parking Lot D covers the grounds where Shea once stood, with markers commemorating the original locations of the stadium's home plate, bases and pitching mound.

SHEA STADIUM FIRSTS

Game: April 17, 1964; Pirates, 4, Mets 3 (WP-Bob Friend; LP-Ed Bauta)

Batter: Dick Schofield, Pittsburgh. Popped up to Mets second baseman Larry Burright

off pitcher Jack Fisher

Mets Batter: Tim Harkness Grounded out, shortstop Dick Schofield to first baseman

Donn Clendenon off Bob Friend

Hit: April 17, 1964; Willie Stargell, Pittsburgh; second-inning home run off Jack Fisher

 Mets Hits:
 April 17, 1964; Tim Harkness; third-inning single off Bob Friend

 Single:
 April 17, 1964; Bob Bailey, Pittsburgh; second inning off Jack Fisher

Double: April 17, 1964; Ron Hunt, Mets; fourth inning off Bob Friend

Triple: April 18, 1964; Roberto Clemente, Pittsburgh; sixth inning off Jerry Hinsley

Mets Triple: May 8, 1964; Jesse Gonder, vs. St. Louis, first inning off Ernie Broglio

Home Run: April 17, 1964; Willie Stargell, Pittsburgh, second inning off Jack Fisher

Mets Home Run: April 23, 1964; Ron Hunt, vs. Chicago (NL), eighth inning off Dick Ellsworth

Run: April 17, 1964; Willie Stargell, Pittsburgh, second inning

Mets Run: April 17, 1964; Ron Hunt vs. Pittsburgh, fourth inning

RBI: April 17, 1964; Willie Stargell, Pittsburgh, second inning

Mets RBI: April 17, 1964; Jesse Gonder vs. Pittsburgh, fourth inning

Stolen Base: April 19, 1964; Joe Christopher, Mets; sixth inning vs. Pittsburgh

Strikeout: April 17, 1964; Roberto Clemente, Pirates; first inning by Jack Fisher

Walk: April 17, 1964; Jim Hickman, Mets vs. Pittsburgh, second inning by Bob Friend
Hit Batter: April 17, 1964; Jim Hickman, Mets vs. Pittsburgh, fourth inning by Bob Friend

May 6, 1964; Larry Bearnarth, Mets vs. Cincinnati, fifth inning

Error: April 17, 1964; Bill Mazeroski, Pittsburgh, sixth inning

Mets Victory:April 19, 1964; vs. Pittsburgh (Won, 6-0) WP-Al Jackson; LP-Bob VealeShutout:April 19, 1964; vs. Pittsburgh (Won, 6-0) WP- Al Jackson; LP- Bob VealeExtra-Inning Game:May 31, 1964; vs. San Francisco (Game Two, Lost, 8-6, 23 innings)

WP-Gaylord Perry; LP-Galen Cisco

Night Game: May 6, 1964; vs. Cincinnati (Lost, 12-4) WP-Sammy Ellis; LP-Bill Wakefield Doubleheader: May 10, 1964; vs. St. Louis (Won Game One, 4-1, lost Game Two, 10-1)

Game 1, WP-Tracy Stallard; LP-Roger Craig Game 2, WP-Ray Washburn; LP-Jerry Hinsley

NEVER TOO YOUNG

Ten teenagers have played for the Mets, ranging from 17-year old Ed Kranepool in 1962 to 19-year old José Reyes in 2003. Here are the 10 Met teenagers, starting with the youngest:

Name	Dirtiidate	rirst Game	Age at First Game
Ed Kranepool	November 8, 1944	September 22, 1962	17 years, 10 months, 14 day
Jim Bethke	November 5, 1946	April 12, 1965	18 years, 5 months, 7 days
Jerry Hinsley	April 9, 1945	April 18, 1964	19 years, 9 days
Kevin Collins	August 4, 1946	September 1, 1965	19 years, 28 days
Dwight Gooden	Nov. 16, 1964	April 7, 1984	19 years, 4 months, 22 days
Nolan Ryan	January 31, 1947	September 11, 1966	19 years, 7 months, 11 days
Greg Goossen	December 14, 1945	September 3, 1965	19 years , 8 months, 20 days
Tim Foli	December 8, 1950	September 11, 1970	19 years, 9 months, 3 days
Jose Oquendo	July 4, 1963	May 2, 1983	19 years, 9 months, 28 days
José Reyes	June 11, 1983	June 10, 2003	19 years, 11 months, 30 days

CITI FIELD



OPENED April 13, 2009 (Mets vs. San Diego Padres) 41,922

SQUARE FEET

1.3 million

SUITES

10 Sterling Suites 39 Porsche Suites 5 Porsche Party Suites CLUBS

Delta Sky360° Club, Hyundai Club, Porsche Grille, Foxwoods Club, Promenade Club

FEATURED CULINARY PARTNERSHIPS

- Danny Meyer of Union Square Hospitality Group
 Shake Shack, Blue Smoke on the Road, El
 Verano Taqueria. Box Frites & Papa Rosso
- David Chang of Momofuku Group Fuku and Milk Bar
- Drew Nieporent of Myriad Restaurant Group Porsche Grille
- Dave Pasternack of Esca Catch of the Day
- Pat LaFrieda of Pat LaFrieda Meat Purveyors
 Pat LaFrieda's Chop House, Pat LaFrieda's
 Original Filet Mignon Steak Sandwich Stand
- Josh Capon of Lure Fishbar, B&B Winepub, El Toro Blanco and Bowery Meat Company – Josh Capon's Bash Burger

JACKIE ROBINSON ROTUNDA

The iconic main entry to Citi Field honors Jackie Robinson, the great American trailblazer who became the first African-American player to break Major League Baseball's color barrier with the Dodgers in 1947. Evoking the classic design of Ebbets Field, the Rotunda recognizes and perpetuates the humanitarian ideals of one of our country's civil rights pioneers. Engraved

into the Rotunda's 160-foot diameter floor and etched into its 70-foot archways are words and larger-than-life images that defined Jackie's "nine values": Courage, Excellence, Persistence, Justice, Teamwork, Commitment, Citizenship, Determination, and Integrity. The Rotunda features an eight-foot sculpture of Jackie's number 42, which was retired in perpetuity throughout Major League Baseball in 1997.

OUTFIELD FENCES

The Mets moved in portions of the outfield wall at Citi Field after the 2014 season. The changes affected were located in center to rightfield ranging from three to 11 feet. Citi Field's dimensions are:

Leftfield Line - 335 feet Leftfield - 358 feet Left-center - 370 feet Center - 408 feet Right-center - 380 feet Rightfield - 370 feet Rightfield Line - 330 feet

DAKTRONICS HIGH-DEFINITION CENTERFIELD VIDEO BOARD

The Mets installed a new Daktronics high definition centerfield video board before the 2015 season that is 62% larger than the original screen prior to 2015. The new board measures 5,670 square feet (Up from 3,500 square feet)

and puts the Mets in the top 10 largest displays in professional baseball. The board makes Citi Field one of the few baseball venues to feature more than one video capable LED display in the seating bowl. The installation brings the total square footage of all displays in the Mets' supersystem to more than 17.000 square feet. The center field scoreboard measures 54 feet high by 105 feet wide and features a 13HD pixel layout resulting in more than 1.5 million pixels. The two ribbon displays along the left field fascia of the seating areas measure approximately five feet high by 234 feet wide and five feet high by 49 feet wide respectively. The larger display will feature sponsor messaging and the other display will track strikeouts of opposing batters by Mets pitchers via a "K-Board."



Daktronics high-definition centerfield video board

METS HISTORY

The Mets Hall of Fame and Museum at Citi Field is the home for six decades of Mets history. Located adjacent to the Jackie Robinson Rotunda, the museum is a virtual walk down memory lane, featuring a treasure trove of artifacts and images. Its interactive touch-screen exhibits showcase video and audio highlights of the franchise's signature moments.

Citi Field's VIP entrances are named after individuals who made an indelible mark on the club and whose numbers have been retired. First Base VIP honors Gil Hodges, the manager who led the Mets to their first World Championship in 1969. Third Base VIP recognizes Tom Seaver, the Hall of Fame pitcher and Mets leader in wins, earned run average and strikeouts. Left Field VIP is named after Casey Stengel, the first manager in Mets history.

Photographic imagery of famous Mets and historic moments are displayed inside Citi Field along the concourses and outside the ballpark with banners on Mets plaza, in the parking lots and encasing the ramp in leftfield. More than 27,000 bricks outside the Rotunda on the Citi Field Fanwalk pay tribute to the Mets, their fans and the Amazin' Moments



Mets Hall of Fame & Museum

in team history.

The original Home Run Apple from 1981 is one of the most popular attractions at Citi Field and its position on Mets Plaza serves as a meeting spot for many fans.

ARCHITECTURAL DESIGN

Inspired by Mets' National League Heritage. The brick, limestone, granite and cast stone throughout the ballpark closely resembles the masonry used at Ebbets Field, the legendary home of the Brooklyn Dodgers. The dark green seats and soot-colored exposed steel recall the Mets' first home, the historic Polo Grounds and former home of the New York Giants. Shea Bridge in right-center is named after William A. Shea, extending the legacy of the man who was the driving force behind bringing National League baseball back to New York and for whom Shea Stadium was named.

CITI FIELD & THE ENVIRONMENT

The Mets have implemented a wide range of sustainable environmental initiatives in the design, construction and operation of Citi Field. The ballpark was built with recycled concrete and construction vehicles were fueled with ultra-low sulfur diesel. Citi Field's building management system monitors and automatically controls all aspects of energy operation from temperatures to lights to minimize energy consumption. Grease and cooking oil are recycled along with cardboard, glass, metal, bottles, cans, light bulbs and batteries. The Mets save more than four million gallons of water per year by using 414 hands-free faucets, 635 automated toilet flush-valves and 270 waterless urinals. A 11,000 square foot green roof atop the administration building in rightfield, white PVC roofs throughout the ballpark, high mast parking lot light fixtures, permeable pavers, and an underground well used to irrigate the playing field are other ways the Mets are working to protect the environment.

CITI FIELD FIRSTS

Game: April 13, 2009 vs. San Diego (Padres 6, Mets 5).

WP-Edward Muiica: LP-Brian Stokes

Batter: April 13, 2009; Jody Gerut, San Diego, home run to rightfield off Mike Pelfrey

Mets Batter: April 13, 2009; José Reyes vs. San Diego,

grounded out to first baseman Adrian Gonzalez off Walter Silva

Hit: April 13, 2009; Jody Gerut, San Diego, home run, first inning off Mike Pelfrey

Mets Hit: April 13, 2009; David Wright vs. San Diego, double, first inning off Walter Silva

Single:April 13, 2009; David Eckstein, San Diego, first inning off Mike PelfreyMets Single:April 13, 2009; José Reyes vs. San Diego, third inning off Walter SilvaDouble:April 13, 2009; David Wright vs. San Diego, first inning off Walter SilvaTriple:April 19, 2009; José Reyes vs. Milwaukee, fifth inning off Jeff SuppanHome Run:April 13, 2009; Jody Gerut, San Diego, first inning, home run off Mike Pelfrey

Mets Home Run:April 13, 2009; David Wright vs. San Diego, fifth inning off Walter SilvaRBI:April 13, 2009; Jody Gerut, San Diego, first inning, home run off Mike PelfreyMets RBI:April 13, 2009; Luis Castillo vs. San Diego, second inning, RBI double scoring

Brian Schneider off Walter Silva

Run: April 13, 2009; Jody Gerut, San Diego, first inning, home run off Mike Pelfrey

Mets Run: April 13, 2009; Brian Schneider vs. San Diego, second inning
Grand Slam: April 27, 2009; Omir Santos vs. Florida, first inning off Anibal Sanchez

Leadoff Home Run: April 13, 2009; Jody Gerut, San Diego off Mike Pelfrey

Mets Leadoff Home Run: August 23, 2009; Angel Pagan vs. Philadelphia off Pedro Martinez

Pinch-hit Home Run: April 17, 2009: Gary Sheffield vs. Milwaukee, seventh inning off Mitch Stetter

Walk-off Home Run: May 7, 2010; Rod Barajas vs. San Francisco off Sergio Romo
Walk-off Grand Slam: April 24, 2013, Jordany Valdespin vs. Los Angeles-NL off Josh Wall
Inside-the-park Home Run: August 23, 2009; Angel Pagan vs. Philadelphia off Pedro Martinez
Stolen Base: April 15, 2009; José Reyes vs. San Diego, seventh inning

 Strikeout:
 April 13, 2009; Nick Hundley, San Diego, second inning by Mike Pelfrey

 Walk:
 April 13, 2009; Chase Headley, San Diego, first innings by Mike Pelfrey

 Mets Walk:
 April 13, 2009; Ryan Church vs. San Diego, second inning by Walter Silva

 Hit Batter:
 April 18, 2009; Gary Sheffield vs. Milwaukee, sixth inning by Yovani Gallardo

Wild Pitch: April 13, 2009; J.J. Putz vs. San Diego, eighth inning

Error: April 13, 2009; Ryan Church, San Diego, sixth inning, dropped fly ball

Mets Victory: April 15, 2009; vs. San Diego (Mets 7, Padres 2).

WP-Oliver Perez; LP-Kevin Correia

Shutout: April 18, 2009; vs. Milwaukee (Mets 1, Brewers 0).

WP-Johan Santana; LP-Yovani Gallardo

Extra-inning Game: May 12, 2009; vs. Atlanta (Mets 4, Braves 3 in 10 innings).

WP-Francisco Rodriguez; LP-Jeff Bennett

Night Game: April 13, 2009; vs. San Diego (Padres 6, Mets 5).

WP-Edward Mujica; LP-Brian Stokes

Day Game: April 18, 2009; vs. Milwaukee (Mets 1, Brewers 0).

WP-Johan Santana; LP-Yovani Gallardo

Doubleheader: July 30, 2009; vs. Colorado (Won Game One, 7-0, Lost Game Two, 4-2)

Game 1, WP-Johan Santana; LP-Jason Hammel

Game 2, WP-Jorge De La Rosa; LP-Jonathon Niese

No-Hitter: June 1, 2012 vs. St. Louis, Won 8-0, Johan Santana

Postseason Game: October 12, 2015 vs. Los Angeles-NL (NLDS - Game 3, Won, 13-7)

World Series Game: October 30, 2015 vs. Kansas City (Game 3, Won, 9-3)

ALL-TIME BATTING LEADERS

HOME RUNS	RUNS BATTED IN	STOLEN BASES	TOTAL BASES
Strawberry, Darryl 252	WRIGHT, DAVID970	REYES, JOSÉ403	WRIGHT, DAVID 2,945
WRIGHT, DAVID242	Strawberry, Darryl733	Wilson, Mookie 281	REYES, JOSÉ 2,283
Piazza, Mike	Piazza, Mike655	Johnson, Howard 202	Kranepool, Ed2,047
Johnson, Howard 192	Johnson, Howard 629	WRIGHT, DAVID 196	Strawberry, Darryl2,028
Kingman, Dave154	Kranepool, Ed614	Strawberry, Darryl 191	Piazza, Mike 1,885
Beltrán, Carlos149	Beltrán, Carlos 559	Mazzilli, Lee152	Johnson, Howard1,823
Duda, Lucas	Alfonzo, Edgardo 538	Dykstra, Lenny 116	Alfonzo, Edgardo1,736
Hundley, Todd124	Jones, Cleon 521	Harrelson, Bud115	Jones, Cleon1,715
McReynolds, Kevin 122	REYES, JOSÉ505	Backman, Wally106	Wilson, Mookie 1,586
Alfonzo, Edgardo120	Hernandez, Keith 468	Cedeño, Roger105	Beltrán, Carlos1,567
Allolizo, Lugardo120	Herriandez, Keitii 400	Cedeno, Roger105	Beilian, Canos,1,507
EXTRA-BASE HITS	AVERAGE*	GAMES	AT-BATS
WRIGHT, DAVID658	Olerud, John	Kranepool, Ed1,853	WRIGHT, DAVID 5,996
REYES, JOSÉ474	Hernandez, Keith297	WRIGHT, DAVID 1,583	Kranepool, Ed5,436
Strawberry, Darryl 469	WRIGHT, DAVID296	Harrelson, Bud1,322	REYES, JOSÉ 5,209
Johnson, Howard424	Piazza, Mike	REYES, JOSÉ1,255	
Piazza, Mike 415	Magadan, Dave	Grote, Jerry1,235	Harrelson, Bud4,390
	=		Jones, Cleon4,223
Beltrán, Carlos374	Alfonzo, Edgardo292 Murphy, Daniel288	Jones, Cleon1,201	Wilson, Mookie4,027
Kranepool, Ed368 Alfonzo, Edgardo346	Henderson, Steve288	Johnson, Howard1,154	Johnson, Howard3,968
		Wilson, Mookie1,116	Strawberry, Darryl3,903
Murphy, Daniel310	REYES, JOSÉ286	Strawberry, Darryl1,109	Alfonzo, Edgardo3,897
Jones, Cleon308	CÉSPEDES, YOENIS285	Alfonzo, Edgardo 1,086	Grote, Jerry3,881
RUNS	HITS	DOUBLES	TRIPLES
WRIGHT, DAVID949	WRIGHT, DAVID1,777	WRIGHT, DAVID390	REYES, JOSÉ110
REYES, JOSÉ855	REYES, JOSÉ1,491	REYES, JOSÉ260	Wilson, Mookie62
Strawberry, Darryl 662	Kranepool, Ed1,418	Murphy, Daniel228	Harrelson, Bud45
Johnson, Howard627	Jones, Cleon1,188	Kranepool, Ed 225	Jones, Cleon33
Alfonzo, Edgardo614	Alfonzo, Edgardo1,136	Johnson, Howard 214	Henderson, Steve31
Wilson, Mookie592	Wilson, Mookie1,112	Alfonzo, Edgardo 212	Strawberry, Darryl30
Jones, Cleon563	Harrelson, Bud1,029	Beltrán, Carlos208	Johnson, Lance27
Beltrán, Carlos 551	Piazza, Mike1,028	Piazza, Mike193	Flynn, Doug26
Kranepool, Ed536	Strawberry, Darryl1,025	Strawberry, Darryl187	WRIGHT, DAVID26
Piazza, Mike 532	Johnson, Howard997	Jones, Cleon182	Kranepool, Ed25
	,		•
PINCH-HITS	PINCH-HIT HOME RUNS	SLUGGING PERCENTAGE*	ON-BASE PERCENTAGE*
Kranepool, Ed90	Carreon, Mark8	CÉSPEDES, YOENIS550	Olerud, John
Staub, Rusty77	Hairston, Scott6	Piazza, Mike542	Magadan, Dave
Franco, Matt58	Staub, Rusty6	Strawberry, Darryl520	Hernandez, Keith387
Hodges, Ron48	Kranepool, Ed6	Delgado, Carlos506	WRIGHT, DAVID376
Anderson, Marlon38	Valdespin, Jordany 6	Olerud, John501	Piazza, Mike
Boisclair, Bruce38	Johnson, Kelly5	Beltrán, Carlos	Beltrán, Carlos
Mazzilli, Lee38	Franco, Matt5	Bonilla, Bobby	Alfonzo, Edgardo367
Wilson, Mookie37	Swoboda, Ron5	WRIGHT, DAVID491	Castillo, Luis
Harris, Lenny35	Teufel, Tim5	Floyd, Cliff	Ventura, Robin
Sasser, Mackey32		Ventura, Robin	Henderson, Steve360
HIT-BY-PITCHES	SACRIFICE FLIES	WALKS	MULTI-HIT GAMES
Duda, Lucas48	WRIGHT, DAVID65	WRIGHT, DAVID761	WRIGHT, DAVID495
WRIGHT, DAVID45	Kranepool, Ed58	Strawberry, Darryl 580	REYES, JOSÉ435
Hunt, Ron41	Johnson, Howard50	Harrelson, Bud573	Kranepool, Ed341
Jones, Cleon39	Jones, Cleon41	Johnson, Howard 556	Jones, Cleon334
Floyd, Cliff37	Alfonzo, Edgardo40	Garrett, Wayne482	Alfonzo, Edgardo314
Millan, Felix36	Strawberry, Darryl39	Hernandez, Keith471	Wilson, Mookie308
Tejada, Ruben33	Beltrán, Carlos38	Alfonzo, Edgardo 458	Piazza, Mike278
Delgado, Carlos33	Staub, Rusty37	Kranepool, Ed 454	Strawberry, Darryl 266
	McReynolds, Kevin 33	Beltrán, Carlos 449	Murphy, Daniel260
Alfonzo, Edgardo29 Kent, Jeff28	Carter, Gary31	Mazzilli, Lee	Grote, Jerry 258
Olerud John 28	Hernandez, Keith31		Orote, Jerry256

^{*} minimum 1,000 at-bats

Kent, Jeff......28 Carter, Gary.....31 Olerud, John.....28 Hernandez, Keith.....31

ALL-TIME PITCHING LEADERS

GAMES	STARTS	COMPLETE GAMES	WINS
Franco, John 695	Seaver, Tom395	Seaver, Tom171	
Feliciano, Pedro 484	Koosman, Jerry 346	Koosman, Jerry108	Seaver, Tom198 Gooden, Dwight157
Seaver, Tom 401	Gooden, Dwight 303	Gooden, Dwight67	Koosman, Jerry140
Koosman, Jerry376	Fernandez, Sid250	Matlack, Jon65	Darling, Ron99
Orosco, Jesse372	Darling, Ron241	Jackson, Al41	Fernandez, Sid98
McGraw, Tug	Leiter, Al 213	Fisher, Jack35	Leiter, Al95
Benitez, Armando333	Matlack, Jon199	Cone, David34	Matlack, Jon82
Parnell, Bobby 329	Jones, Bobby190	Craig, Roger27	Cone, David81
Heilman, Aaron305	Swan, Craig184	Darling, Ron25	Jones, Bobby74
Gooden, Dwight305	Niese, Jonathon179	Swan, Craig25	Trachsel, Steve66
. 3			
LOSSES	INNINGS PITCHED	HITS ALLOWED	ERA*
Koosman, Jerry137	Seaver, Tom3,045.2	Seaver, Tom2,431	Seaver, Tom 2.57
Seaver, Tom124	Koosman, Jerry2,544.2	Koosman, Jerry2,281	Orosco, Jesse2.73
Gooden, Dwight85	Gooden, Dwight2,169.2	Gooden, Dwight1,898	Dickey, R.A 2.95
Matlack, Jon81	Darling, Ron1,620.0	Darling, Ron1,473	deGROM, JACOB2.98
Jackson, Al80	Fernandez, Sid1,584.2	Matlack, Jon1,312	Matlack, Jon 3.03
Fernandez, Sid78	Matlack, Jon1,448.0	Jones, Bobby1,255	Koosman, Jerry 3.09
Fisher, Jack73	Leiter, Al1,360.0	Leiter, Al1,222	Franco, John 3.10
Swan, Craig71	Swan Craig1,230.2	Swan, Craig1,191	Gooden, Dwight3.10
Darling, Ron70	Jones, Bobby1,215.2	Fernandez, Sid1,167	Ojeda, Bobby3.12
Leiter, Al 67	Cone, David1,209.1	Niese, Jonathon 1,147	Cone, David3.13
	0.0.750 (0.0.05, 40.00)		
STRIKEOUTS	SAVES (SINCE 1969)	SHUTOUTS	WALKS
Seaver, Tom2,541	Franco, John276	Seaver, Tom44	Seaver, Tom847
Gooden, Dwight1,875	Benitez, Armando160	Koosman, Jerry26	Koosman, Jerry820
Koosman, Jerry1,799	Orosco, Jesse107	Matlack, Jon26	Gooden, Dwight 651
Fernandez, Sid1,449	FAMILIA, JEURYS 106	Gooden, Dwight23	Darling, Ron614
Cone, David1,172	Wagner, Billy101	Cone, David15	Fernandez, Sid596
Darling, Ron1,148	McGraw, Tug86	Darling, Ron10	Leiter, Al 546
Leiter, Al1,106	McDowell, Roger84	Jackson, Al10	Cone, David431
Matlack, Jon1,023	Rodriguez, Francisco83	Fernandez, Sid	Matlack, Jon 419
Niese, Jonathon838	Allen, Neil69	Ojeda, Bobby9	Swan, Craig368
deGROM, JACOB731	Lockwood, Skip65	Gentry, Gary8	Trachsel, Steve354
WHIP*	STRIKEOUT PER 9*	BATTING AVERAGE*	HOME RUNS ALLOWED
Seaver, Tom1.076	deGROM, JACOB9.67	Ryan, Nolan	Seaver, Tom 212
Saberhagen, Bret1.079	Cone, David8.72	Fernandez, Sid204	Koosman, Jerry187
Fernandez, Sid1.113	HARVEY, MATT8.70	Seaver, Tom	Darling, Ron155
deGROM, JACOB1.122	Ryan, Nolan8.70	Orosco, Jesse	Fernandez, Sid138
Dickey, R.A1.150	Perez, Oliver 8.55	Cone, David	Jones, Bobby137
Reed, Rick1.155	Fernandez, Sid 8.23	Gentry, Gary	Trachsel, Steve124
Gooden, Dwight1.175	Gooden, Dwight7.78	deGROM, JACOB233	Gooden, Dwight 123
HARVEY, MATT 1.176	Maine, John7.75	Maine, John	Leiter, Al118
Ojeda, Bobby1.182	Orosco, Jesse7.65	Gooden, Dwight235	Reed, Rick116
McAndrew, Jim1.184	Santana, Johan7.62	McGraw, Tug	Swan, Craig112
1101.50	OHALITY STARTS	DICKOFFO	
HOLDS	QUALITY STARTS	PICKOFFS	
Feliciano, Pedro103	Seaver, Tom	Koosman, Jerry45	
Heilman, Aaron68	Koosman, Jerry231	Darling, Ron37	
Parnell, Bobby59	Gooden, Dwight209	Matlack, Jon31	

Cook, Dennis.....56 Wendell, Turk.....55 F Franco, John53 Reed, Addison.....50 Weathers, David49 BLEVINS, JERRY.....40 Two tied at35

Seaver, Tom 293	Koosman, Jerry45
Koosman, Jerry231	Darling, Ron37
Gooden, Dwight209	Matlack, Jon31
Darling, Ron160	Leiter, Al26
Fernandez, Sid157	Gooden, Dwight23
Leiter, Al140	Scott, Mike20
Matlack, Jon134	Craig, Craig14
Cone, David111	Glavine, Tom13
Jones, Bobby110	Ojeda, Bobby12
Niese, Jonathon108	Four tied with11

PICKOFFS	
Koosman, Jerry	45
Darling, Ron	37
Matlack, Jon	31
Leiter, Al	26
Gooden, Dwight	23
Scott, Mike	20
Craig, Craig	14
Glavine, Tom	13
Ojeda, Bobby	12
Four tied with	11

^{*} minimum 500 innings pitched

SINGLE-SEASON BATTING LEADERS

HOME RUNS

Hundley, Todd41 ('96)
Beltrán, Carlos 41 ('06)
Piazza, Mike40 ('99)
Strawberry, Darryl. 39 ('87)
Strawberry, Darryl. 39 ('88)
Johnson, Howard38 ('91)
Piazza, Mike38 ('00)
Delgado, Carlos38 ('06)
Delgado, Carlos38 ('08)
Kingman, Dave37 ('76)
Kingman, Dave37 ('82)
Strawberry, Darryl. 37 ('90)

RUNS BATTED IN

KONS BALLED IN
Piazza, Mike124 ('99)
WRIGHT, DAVID124 ('08)
Ventura, Robin 120 ('99)
Johnson, Howard117 ('91)
Gilkey, Bernard117 ('96)
Beltrán, Carlos 116 ('06)
WRIGHT, DAVID116 ('06)
Delgado, Carlos 115 ('08)
Delgado, Carlos114 ('06)
Piazza, Mike 113 ('00)

STOLEN BASES

REYES, JOSÉ	78 ('07)
Cedeño, Roger	66 ('99)
REYES, JOSÉ	64 ('06)
REYES, JOSÉ	60 ('05)
Wilson, Mookie	58 ('82)
REYES, JOSÉ	56 ('08)
REYES, JOSÉ Wilson, Mookie	
•	54 ('83)
Wilson, Mookie Johnson, Lance Wilson, Mookie	54 ('83) 50 ('96) 46 ('84)
Wilson, Mookie Johnson, Lance	54 ('83) 50 ('96) 46 ('84)

TOTAL BASES

WRIGHT, DAVID334 (
WRIGHT, DAVID330	('07)
Johnson, Lance327 ((96)
REYES, JOSÉ327 ((08)
Gilkey, Bernard321 ((96)
Johnson, Howard.319 (('89)
Alfonzo, Edgardo 315 (
REYES, JOSÉ 315 ((06)
Ventura, Robin311 (('99)
Strawberry, Darryl310	
Delgado, Carlos 310 ((08)

EXTRA-BASE HITS

Johnson, Howard80 ('89
Beltrán, Carlos80 ('06
Gilkey, Bernard 77 ('96
WRIGHT, DAVID 77 ('08)
Strawberry, Darryl76 ('87
Johnson, Howard 76 ('91
Hundley, Todd74 ('96
WRIGHT, DAVID 73 ('07)
REYES, JOSÉ 72 ('08)
Beltrán, Carlos 72 ('08

AVERAGE*

Olerud, John	.354 ('98
Jones, Cleon	.340 ('69
REYES, JOSÉ	.337 ('11
Johnson, Lance	.333 ('96
Magadan, Dave	.328 ('90
WRIGHT, DAVID	.325 ('07
Piazza, Mike	.324 ('00
Piazza, Mike Alfonzo, Edgardo	.324 ('00 .324 ('00
Piazza, Mike Alfonzo, Edgardo Jones, Cleon	.324 ('00 .324 ('00 319 ('71
Piazza, Mike Alfonzo, Edgardo	.324 ('00 .324 ('00 319 ('71

GAMES

OAME	•
Millan, Felix	.162 ('75
Olerud, John	162 ('99)
Ventura, Robin	161 ('99)
REYES, JOSÉ	.161 ('05)
Beltrán, Carlos	161 ('08)
Murphy, Daniel	161 ('13)
Johnson, Lance	160 ('96)
Olerud, John	
WRIGHT, DAVID	
WRIGHT, DAVID16	0(07&08
REYES, JOSÉ	160 ('07)

AT-BATS

REYES, JOSÉ	696 ('05)
REYES, JOSÉ	688 ('08)
Johnson, Lance	. 682 ('96)
REYES, JOSÉ	. 681 ('07)
Millan, Felix	676 ('75)
Murphy, Daniel	658 ('13)
REYES, JOSÉ	.647 ('06)
Wilson, Mookie	639 ('82)
Millan, Felix	638 ('73)
Wilson, Mookie	638 ('83)

RUNS

Beltrán, Carlos127 ('06 Alfonzo, Edgardo123 ('99 REYES, JOSÉ 122 ('06
REYES, JOSÉ 119 ('07)
Johnson, Lance117 ('96
Beltrán, Carlos 116 ('08
WRIGHT, DAVID 115 ('08)
WRIGHT, DAVID 113 ('07)
REYES, JOSÉ 113 (*08)
Alfonzo, Edgardo109 ('00

HITS

Johnson, Lance		
REYES, JOSÉ	204	('08
Olerud, John	197	('98
WRIGHT, DAVID	196	('07
REYES, JOSÉ	194	('06
Millan, Felix	191	('75
Alfonzo, Edgardo	. 191	('99
REYES, JOSÉ	. 191	('07
REYES, JOSÉ	190	('05
WRIGHT, DAVID	.189	('08

DOUBLES

Gilkey, Bernard 44 ('96)
WRIGHT, DAVID 42 ('05)
WRIGHT, DAVID 42 ('07)
WRIGHT, DAVID 42 ('08)
Johnson, Howard 41 ('89)
Alfonzo, Edgardo 41 ('99)
WRIGHT, DAVID41 ('12)
Five tied at40

TRIPLES

Johnson, Lance	21 ('06)
	٠,
REYES, JOSÉ	19 ('08)
REYES, JOSÉ	17 ('05)
REYES, JOSÉ	17 ('06)
REYES, JOSÉ	16 ('11)
REYES, JOSÉ	12 ('07)
Pagan, Angel	11 ('09)
Wilson, Mookie	10 ('84)
REYES JOSÉ	10 (40)

WALKS

Olerud, John125 ('99)
Hernandez, Keith97 ('84)
Strawberry, Darryl97 ('87)
Olerud, John96 ('98)
Harrelson, Bud 95 ('70)
Alfonzo, Edgardo95 ('00)
Beltrán, Carlos95 ('06)
Hernandez, Keith 94 ('86)
WRIGHT, DAVID 94 ('07)
WRIGHT, DAVID 94 ('08)

SLUGGING PCT.*

Piazza, Mike614 ('00)
Beltrán, Carlos594 ('06)
Strawberry, Darryl583 ('87)
Piazza, Mike575 ('99)
Piazza, Mike573 ('01)
Gilkey, Bernard562 ('96)
Johnson, Howard559 ('89)
Olerud, John551 ('98)
Hundley, Todd550 ('96)
Hundley, Todd549 ('97)

ON-BASE PERCENTAGE*

Olerud, John447 ('98)
Olerud, John427 ('99)
Alfonzo, Edgardo425 ('00)
Henderson, Rickey423 ('99)
Jones, Cleon422 ('69)
Magadan, Dave417 ('90)
WRIGHT, DAVID416 ('07)
Hernandez, Keith413 ('86)
Hernandez, Keith409 ('84)
Olerud, John400 ('97)

HIT BY PITCH

Duda, Lucas	. 14 ('15)
Hunt, Ron	13 ('63)
Olerud, John	13 ('97)
Millan, Felix	12 ('75)
Viña, Fernando	12 ('94)
Floyd, Cliff	12 ('06)
Six tied at	11

PINCH-HITS

Staub, Rusty	24 ('83)
Harris, Lenny	21 ('01)
McKnight, Jeff	19 ('93)
Franco, Matt	19 ('97)
Carter, Chris	19 ('10)
Staub, Rusty	18 ('84)
Anderson, Marlo	n18 ('05)
Kranepool, Ed	17 ('74)
Mazzilli, Lee	17 ('87)
Seven tied with	15

Staub, Rusty25 ('83) Staub, Rusty18 ('84) Kranepool, Ed17 ('78)	
Kranepool, Ed14 ('77)	
Anderson, Marlon 14 ('07)	
Staub, Rusty13 ('82)	
Franco, Matt13 ('97)	
Valentin, John13 ('02)	
Three tied with11	

PINCH-HIT RBI PINCH-HIT HOME RUNS

Valdespin, Jordany5 ('12)
Heep, Danny4 ('83)
Carreon, Mark4 ('89)
Johnson, Kelly4 ('16)
10 tied with(3)

MULTI-HIT GAMES

Johnson, Lance	75 ('96)
REYES, JOSÉ	64 ('08)
Millan, Felix	58 ('73)
Mazzilli, Lee	58 ('79)
Olerud, John	58 ('98)
Alfonzo, Edgardo	58 ('99)
Wilson, Mookie	57 ('83)
REYES, JOSÉ	57 ('07)
REYES, JOSÉ	57 ('11)
REYES, JOSÉ	56 ('06)

*minimum 500 plate appearances

SINGLE-SEASON PITCHING LEADERS

GAMES

Feliciano, Pedro 92 ('10)
Feliciano, Pedro88 ('09)
Feliciano, Pedro86 ('08)
Stanton, Mike 83 ('04)
Smith, Joe82 ('08)
Heilman, Aaron 81 ('07)
Wendell, Turk80 ('99)
Reed, Addison80 ('16)
Green, Sean79 ('09)
Three tied with 78

STARTS

Fisher, Jack	36	('65)
Seaver, Tom	36	('70)
Seaver, Tom	36	('73)
Seaver, Tom	36	('75)
13 players tied with		35

COMPLETE GAMES

WINS

Seaver, Tom	25 ('69
Gooden, Dwight.	24 ('85
Seaver, Tom	22 ('75
Seaver, Tom	21 ('72
Koosman, Jerry	21 ('76
Seaver, Tom	20 ('71
Cone, David	
Viola, Frank	20 ('90
Dickey, R.A	20 ('12
Three tied with	19

LOSSES

Craig, Roger	24 ('62
Fisher, Jack	24 ('65
Craig, Roger	22 ('63
Jackson, Al	20 ('62
Stallard, Tracy	20 ('64
Jackson, Al	20 ('65
Koosman, Jerry	20 ('77
Hook, Jay	19 ('62
Cisco, Galen	19 ('64
Fisher, Jack	18 ('67

INNINGS PITCHED
Seaver, Tom290.2 ('70)
Seaver, Tom290.0 ('73)
Seaver, Tom 286.1 ('71)
Seaver, Tom 280.1 ('75)
Seaver, Tom 278.0 ('68)
Gooden, Dwight276.2 ('85)
Seaver, Tom 273.1 ('69)
Seaver, Tom 271.0 ('76)
Matlack, Jon265.1 ('74)
Koosman, Jerry 265.0 ('74)

HITS ALLOWED

Craig, Roger261 ('62)
Viola, Frank 259 ('91)
Koosman, Jerry 258 ('74)
Fisher, Jack256 ('64)
Fisher, Jack252 ('65)
Fisher, Jack251 ('67)
Craig, Roger249 ('63)
Jackson, Al244 ('62)
Gooden, Dwight242 ('88)
Swan, Craig241 ('79)

RUNS ALLOWED

Hook, Jay	137 ('62)
Craig, Roger	133 (162)
Jackson, Al	132 ('62)
Jackson, Al	128 ('63)
Fisher, Jack	124 ('64)
Fisher, Jack	121 ('65)
Fisher, Jack	121 ('67)
Torrez, Mike	120 ('83)
Craig, Roger	117 ('63)
Espinosa, Niño.	117 ('78)

FARNED RUNS ALLOWED

LAMITED MONE	ALLONED
Craig, Roger	117 ('62)
Hook, Jay	115 ('62)
Fisher, Jack	115 ('67)
Jackson, Al	113 ('62)
Fisher, Jack	111 ('65)
Torrez, Mike	108 ('83)
Fisher, Jack	107 ('64)
Espinosa, Niño.	107 ('78)
Pelfrey, Mike	103 ('09)
Three tied with	102

WALKS

WALKO	
Ryan, Nolan	116 ('71)
Darling, Ron	114 ('85)
Torrez, Mike	113 ('83)
Perez, Oliver	105 ('08)
Darling, Ron	.104 ('84)
Matlack, Jon	99 ('73)
Hampton, Mike	99 ('00)
Koosman, Jerry	98 ('75)
Ryan, Nolan	97 ('70)
Leiter, Al	97 ('04)

SHUTOUTS

Gooden, Dwight	8 ('85
Koosman, Jerry	7 ('68
Matlack, Jon	7 ('74
Koosman, Jerry	.6 ('69
Matlack, Jon	6 ('76
Seaver, Tom5 ('74-'76	,'68-'69
Ojeda, Bobby	.5 ('88
Cone, David	.5 ('92

STRIKEOUTS

STRIKEOUTS
Seaver, Tom289 ('71)
Seaver, Tom283 ('70)
Gooden, Dwight276 ('84)
Gooden, Dwight 268 ('85)
Seaver, Tom251 ('73)
Seaver, Tom249 ('72)
Seaver, Tom 243 ('75)
Cone, David241 ('91)
deGROM, JACOB 239 ('17)
Seaver, Tom235 ('76)

ERA*

Gooden, Dwight 1.53 ('85)
Seaver, Tom 1.76 ('71)
Koosman, Jerry. 2.08 ('68)
Seaver, Tom 2.08 ('73)
Seaver, Tom 2.20 ('68)
Seaver, Tom 2.21 ('69)
Cone, David 2.22 ('88)
HARVEY, MATT 2.27 ('13)
Koosman, Jerry. 2.28 ('69)
Matlack, Jon 2.32 ('72)

SAVES

FAMILIA, JEURYS51 ('16)
Benitez, Armando 43 ('01)
FAMILIA, JEURYS43 ('15)
Benitez, Armando 41 ('00)
Wagner, Billy40 ('06)
Franco, John38 ('98)
Franco, John 36 ('97)
Rodriguez, Francisco 35 ('09)
Wagner, Billy 34 ('07)
Two tied with33

HOME RUNS AL	LOWED
Craig, Roger	.35 ('62)
Astacio, Pedro	.32 ('02)
Hook, Jay	31 ('62)
Harnisch, Pete	.30 ('96)
Reed, Rick	.30 ('98)
Reed, Rick	.28 ('00)
Craig, Roger	. 28 ('63)
Trachsel, Steve	28 ('01)
deGROM, JACOB	. 28 ('17)
Capuano, Chris	27 ('11)

HOLDS

HOLDS
Reed, Addison40 ('16
Weathers, David 26 ('03)
Heilman, Aaron26 ('06
Stanton, Mike 25 ('04
Feliciano, Pedro 24 ('09
Feliciano, Pedro 23 ('10
FAMILIA, JEURYS23 ('14)
Heilman, Aaron 22 ('07
Wendell, Turk21 ('99)
Feliciano, Pedro21 ('08
Sanchez Duaner 21 ('08)

K PER 9*

Gooden, Dwight	11.39 ('84)
SYNDERGAARD, N	10.68 ('16)
deGROM, JACOB	10.68 (417)
Cone, David	9.91 ('90)
Cone, David	9.79 ('92)
deGROM, JACOB	. 9.66 ('15)
deGROM, JACOB HARVEY, MATT	
•	.9.64 ('13)
HARVEY, MATT	. 9.64 ('13) 9.51 ('85)
HARVEY, MATT Fernandez, Sid	. 9.64 ('13) 9.51 ('85) 9.32 ('91)

K/BB RATE*

Saberhagen, Bret 11.00 ('94)
HARVEY, MATT 6.16 ('13)
Colón, Bartolo5.67 ('15)
deGROM, JACOB 5.39 (45)
Reed, Rick 5.28 ('98)
HARVEY, MATT 5.08 (45)
SYNDERGAARD, N 5.07 ('16)
Colón, Bartolo5.03 ('14)
Seaver, Tom 4.74 ('71)
Martinez Pedro 443 ('05)

QUALITY STARTS

Gooden, Dwight	. 33 ('85
Seaver, Tom	31 ('68
Seaver, Tom	31 ('71
Seaver, Tom	31 ('73
Seaver, Tom	. 29 ('69
Santana, Johan	. 28 ('08
Five tied with	27

WHIP

HARVEY, MATT 0.931 ('13)
Seaver, Tom0.946 ('71)
Martinez, Pedro0.949 ('05)
Gooden, Dwight0.965 ('85)
Seaver, Tom 0.976 ('73)
Seaver, Tom 0.978 ('68)
deGROM, JACOB 0.979 ('15)
Fernandez, Sid 0.986 ('93)
Ojeda, Bobby1.004 ('88)
Reed, Rick1.010 ('01)

^{*} minimum 160 innings

ROOKIE BATTING LEADERS

HOME RUNS

Strawberry, Darryl26 ('83)
Davis, Ike19 ('10)
Swoboda, Ron19 ('65)
Milner, John17 ('72)
Payton, Jay 17 ('00)
Lewis, Johnny15 ('65)
Agbayani, Benny 14 ('99)
WRIGHT, DAVID14 ('04)
Hickman, Jim 13 ('62)
Burnitz, Jeromy 13 ('93)
Valent, Eric13 ('04)
d'ARNAUD, TRAVIS13 ('14)

RUNS BATTED IN

Strawberry, Darryl74 ('83)
Wigginton, Ty 71 ('03)
Davis, Ike71 ('10)
Henderson, Steve65 ('77)
Payton, Jay62 ('00)
Phillips, Jason58 ('03)
Jones, Cleon 57 ('66)
Jefferies, Gregg56 ('89)
Shinjo, Tsuyoshi56 ('01)
Everett, Carl 54 ('95)

STOLEN BASES

Wilson, Mookie	. 24 ('81
Mazzilli, Lee	22 ('77
Jefferies, Gregg	. 21 ('89
Strawberry, Darryl.	.19 ('83
Jones, Cleon	.16 ('66
Dykstra, Lenny	.15 ('85
Matsui, Kazuo	.14 ('04
REYES, JOSÉ	.13 ('03
Wigginton, Ty	.12 ('03
Gomez, Carlos	. 12 ('07

TOTAL BASES

Davis, Ike230 ('10) Wigginton, Ty227 ('03)
Payton, Jay 218 ('00)
Strawberry, Darryl215 ('83)
Hunt, Ron211 ('63)
Jefferies, Gregg 199 ('89)
Jones, Cleon184 ('66)
Lewis, Johnny183 ('65)
Mazzilli, Lee182 ('77)
Matsui, Kazuo182 ('04)

EXTRA-BASE HITS

Wigginton, Ty	. 53 ('03)
Davis, Ike	53 ('10)
Strawberry, Darryl	48 ('83)
Hunt, Ron	. 42 ('63)
Jefferies, Gregg	. 42 ('89)
Payton, Jay	41 ('00)
Matsui, Kazuo	41 ('04)
d'ARNAUD, TRAVIS	38 (44)
Swoboda, Ron	37 ('65)
Two tied with	36

AVERAGE*

AVENAGE
Brooks, Hubie307 ('81)
Phillips, Jason298 ('03)
Henderson, Steve297 ('77)
Payton, Jay291 ('00)
Alfonzo, Edgardo278 ('95)
Mitchell, Kevin277 ('86)
Jones, Cleon275 ('66)
Hunt, Ron
Matsui, Kazuo272 ('04)
Wilson, Mookie271 ('81)

GAMES

Mazzilli, Lee	.159 ('77)
Wigginton, Ty	.156 ('03)
Ordoñez, Rey	151 ('96)
Elster, Kevin	.149 ('88)
Payton, Jay	149 ('00)
Lewis, Johnny	.148 ('65)
Davis, Ike	147 ('10)
Hunt, Ron	143 ('63)
Gardenhire, Ron	141 ('82)
Jefferies, Grega	141 ('89)

AT-BATS

Wigginton, Ty	.573 ('03
Mazzilli, Lee	
Hunt, Ron	.533 ('63)
Davis, Ike	. 523 ('10)
Jefferies, Gregg	508 ('89)
Ordoñez, Rey	502 ('96)
Jones, Cleon	.495 ('66)
Payton, Jay	488 ('00)
Lewis, Johnny	. 477 ('65)
Matsui, Kazuo	460 ('04)

RUNS

HITS

11113	
Wigginton, Ty	146 ('03)
Hunt, Ron	145 ('63)
Payton, Jay	142 ('00)
Davis, Ike	138 ('10)
Jones, Cleon	136 ('66)
Mazzilli, Lee	134 ('77)
Jefferies, Gregg	.131 ('89)
Ordoñez, Rey '	129 ('96)
Matsui, Kauo	125 ('04)
Phillips, Jason	120 ('03)

DOUBLES

Wigginton, Ty	
Davis, Ike	33 ('10)
Matsui, Kazuo	.32 ('04)
Turner, Justin	
Hunt, Ron	. 28 ('63)
Jefferies, Gregg	.28 ('89)
Phillips, Jason	
Mazzilli, Lee	24 ('77)
Payton, Jay	.23 ('00)
Shinjo, Tsuyoshi	23 ('01)

TRIPLES

Wilson, Mookie	8 ('81)
Strawberry, Darryl	7 ('83)
Henderson, Steve	6 ('77)
Burnitz, Jeromy	6 ('93)
Wigginton, Ty	6 ('03)
Alfonzo, Edgardo	5 ('95)
LAGARES, JUAN	5 ('13)
Six tied with	4

WALKS

Mazzilli, Lee72 ('77)
Davis, Ike72 ('10)
Lewis, Johnny 59 ('65)
Milner, John51 ('72)
Hickman, Jim47 ('62)
Strawberry, Darryl47 ('83)
Wigginton, Ty 46 ('03)
Henderson, Steve 43 ('77)
Hunt, Ron40 ('63)
Garrett, Wayne 40 ('69)
Matsui, Kazuo 40 ('04)

SLUGGING PCT.*

320001140	
Strawberry, Darryl	.512 ('83)
Henderson, Steve.	.480 ('77)
Mitchell, Kevin	466 ('86)
Payton, Jay	447 ('00)
Phillips, Jason	442 ('03)
Davis, Ike	.440 ('10)
Swoboda, Ron	.424 ('65)
Milner, John	.423 ('72)
d'ARNAUD, TRAVIS	416 (414)
Brooks, Hubie	411 ('81)

ON-BASE PERCENTAGE*

Phillips, Jason373 ('03)
Henderson, Steve372 ('77)
Davis, Ike
Brooks, Hubie345 ('81)
Mitchell, Kevin344 ('86)
Milner, John 340 ('72)
Mazzilli, Lee340 ('77)
Strawberry, Darryl336 ('83)
Hunt, Ron334 ('63)
Turner, Justin334 ('11)

OPS*

Henderson, Steve852 ('77)
Strawberry, Darryl848 ('83)
Phillips, Jason815 ('03)
Mitchell, Kevin811 ('86)
Davis, Ike
Payton, Jay778 ('00)
Milner, John762 ('72)
Brooks, Hubie756 ('81)
Hunt, Ron
Hickman, Jim729 ('62)

^{*} Min. 350 plate appearances

HISTORY

ROOKIE PITCHING LEADERS

GAMES

FAMILIA, JEURYS.	.76 ('14)
Rice, Scott	73 ('13)
Parnell, Bobby	.68 ('09)
Sisk, Doug	. 67 ('83)
Wakefield, Bill	.62 ('64)
McDowell, Roger	.62 ('85)
Reardon, Jeff	61 ('80)
Beato, Pedro	60 ('11)
Bearnarth, Larry	.58 ('63)
ROBLES, HANSEL.	.57 ('15)
SEWALD, PAUL	. 57 ('17)

STARTS

Gentry , Gary	35 ('69)
Seaver, Tom	34 ('67)
Koosman, Jerry	34 ('68)
Jackson, Al	33 ('62)
Darling, Ron	33 ('84)
Matlack, Jon	.32 ('72
Gooden, Dwight	. 31 ('84)
Seo, Jae-Weong	. 31 ('03)
Niese, Jonathon	.30 ('10
Yoshii, Masato	29 ('98)

COMPLETE GAMES

Seaver, Tom	18 ('67)
Koosman, Jerry	17 ('68)
Jackson, Al	12 ('62)
Matlack, Jon	8 ('72)
Gooden, Dwight	7 ('84)
Gentry, Gary	6 ('69)
Terrell, Walt	4 ('83)
Gardner, Rob	3 ('66)
Ryan, Nolan	3 ('68)
Webb, Hank	3 ('75)

WINS

Koosman, Jerry19 ('68)
Gooden, Dwight17 ('84)
Seaver, Tom16 ('67)
Matlack, Jon 15 ('72)
Gentry, Gary13 ('69)
Gee, Dillon13 ('11)
Darling, Ron12 ('84)
Bomback, Mark10 ('80)
Aguilera, Rick10 ('85)
Takahashi, Hisanori10 ('10)

LOSSES

200020
Jackson, Al20 ('62)
Anderson, Craig17 ('62)
Young, Anthony 14 ('92)
Seaver, Tom 13 ('67)
Tate, Randy13 ('75)
Koosman, Jerry 12 ('68)
Gentry, Gary12 ('69)
Wilson, Paul12 ('96)
Seo, Jae-Weong 12 ('03)
Bruhert, Mike11 ('78)

INNINGS PITCHED

INININGS FITCHED
Koosman, Jerry263.2 ('68
Seaver, Tom251.0 ('67
Matlack, Jon 244.0 ('72
Gentry, Gary233.2 ('69
Jackson, Al 231.1 ('62
Gooden, Dwight 218.0 ('84
Darling, Ron205.2 ('84
Seo, Jae-Weong 188.1 ('03
Niese, Jonathon 173.2 ('10
Yoshii, Masato 171.2 ('98

EARNED RUNS ALLOWED

Jackson, Al	113 ('62)
Gentry, Gary	89 ('69)
Wilson, Paul	89 ('96)
Darling, Ron	87 ('84)
Puleo, Charlie	. 85 ('82)
Niese, Jonathon	81 ('10)
Seo, Jae-Weong	.80 ('03)
Gee, Dillon	79 ('11)
Anderson, Craig	78 ('62)
Seaver Tom	77 ('67)

WALKS

Darling, Ron	104 ('84)
Puleo, Charlie	90 ('82)
Tate, Randy	86 ('75)
Gentry, Gary	81 ('69)
Jackson, Al	78 ('62)
Seaver, Tom	78 ('67)
Ryan, Nolan	75 ('68)
Gooden, Dwight	73 ('84)
Matlack, Jon	71 ('72)
Wilson, Paul	71 ('96)
Gee Dillon	71 ('11)

SHUTOUTS

Koosman, Jerry	
Jackson, Al	
Matlack, Jon	4 ('72
Gentry, Gary	3 ('69
Gooden, Dwight	3 ('84
Seaver, Tom	2 ('67
Terrell, Walt	2 ('83
Darling, Ron	2 ('84
Many tied with	

STRIKEOUTS

Gooden, Dwight	.276	('84
Koosman, Jerry	178	('68
Seaver, Tom	170	('67
Matlack, Jon	169	('72
SYNDERGAARD, N	.166	('15
Gentry, Gary	154	('69
Niese, Jonathon	148	('10
deGROM, JACOB	144	('14
Darling, Ron	136	('84
Ryan, Nolan	133	('68

ERA (100 IP)

SAVES

McDowell, Roger 17 ('85)
Young, Anthony 15 ('92)
Sisk, Doug11 ('83)
Allen, Neil8 ('79)
Takahashi, Hisanori8 ('10)
Baldwin, Rick6 ('75)
Reardon, Jeff6 ('80)
Myers, Randy6 ('87)
Parker, Harry5 ('73)
FAMILIA, JEURYS 5 (14)

HOLDS

FAMILIA, JEURYS.	.23 ('14)
Rice, Scott	17 ('13)
Parnell, Bobby	.16 ('09)
SEWALD, PAUL	13 ('17)
Black, Vic	12 ('14)
ROBLES, HANSEL.	. 12 ('15)
ROBLES, HANSEL. Beato, Pedro	
•	11 ('11)
Beato, PedroSmith, JoeLidle, Cory	11 ('11) . 10 ('07) 9 ('97)
Beato, Pedro Smith, Joe	11 ('11) . 10 ('07) 9 ('97)

HOME RUNS ALLOWED
Gentry, Gary 24 ('69)
Mlicki, Dave23 ('95)
Yoshii, Masato 22 ('98)
Seaver, Tom19 ('67)
SYNDERGAARD, N 19 ('15)
Anderson, Craig 18 ('62)
Seo, Jae-Weong 18 ('03)
Gee, Dillon18 ('11)
Parsons, Tom 17 ('65)
Bomback, Mark 17 ('80)
Darling, Ron17 ('84)
CCELLMAN DODEDT 47/47\

HOWE RUNS ALLOWED
Gentry, Gary 24 ('69)
Mlicki, Dave23 ('95)
Yoshii, Masato 22 ('98)
Seaver, Tom 19 ('67)
SYNDERGAARD, N 19 ('15)
Anderson, Craig 18 ('62)
Seo, Jae-Weong 18 ('03)
Gee, Dillon18 ('11)
Parsons, Tom 17 ('65)
Bomback, Mark 17 ('80)
Darling, Ron17 ('84)
GSELLMAN, ROBERT 17 (17)

ALL-TIME LEADERS

AS A DESIGNATED HITTER

HOME RUNS

	: KUNS			AS A DESIG	NATED HITTER		
110111	- 110110			Mike Piazza		9	
AT 110 AF /	25.40011)			Carlos Delgad	O	3	
AT HOME (S				Gary Sheffield.		3	
Darryl Strawbe	rry	24	1990				
Darryl Strawbe	rry	21	1988				
	on				IOME RUNS		
Cliff Floyd		21	2005		T		
	o			Lee Mazzilli		1979	
	Т			INTEDLEAG	UE (SEASON)		
					OL (SLASON)	2014	7
	AD (SEASON)						
Carlos Beltrán.		26	2006				
Howard Johnson	on	23	1987		IFORTO		
Dave Kingman		22	1975				
Mike Piazza		22	1999				
Carlos Beltrán.		22	2007		0		
				,			
Todd Hundley.		21	1996	Carlos Beltrán.		2006	6
				DAVID WRIGH	T	2007	6
				Curtis Grander	son	2015	6
				INITEDLEAC	UE (CAREER)		
		∠۱	2012				
IN A MONT	H (INDIVIDUAL)						
April	Carlos Delgado	2006	9		T		
	Dave Kingman				son		
	John Buck	2013	9	Carlos Beltrán.		16	
	Neil Walker			Cliff Floyd		14	
May	Darryl Strawberry			Lucas Duda		12	
ividy	Carlos Beltrán			Carlos Delgad	O	11	
June	Tommie Agee			Edgardo Alfon	zo	11	
Julie	Howard Johnson						
lide	Dave Kingman						
July							
August	Mike Piazza			RBI			
September	Gary Carter						
	Oury Curter	1965	13	\Box			
	,	1965	13	KDI			
IN ANY MO	NTH				H-INDIVIDUAL		
IN ANY MO Dave Kingman	NTH July	1975	13	IN A MONT		1994	26
IN ANY MO Dave Kingman Gary Carter	NTH July Septembe	1975 r 1985	13	IN A MONT April	Jeff Kent		
IN ANY MO Dave Kingman Gary Carter Tommie Agee.	NTH July Septembe June	1975 1985 1970	13 13 11	IN A MONT April May	Jeff Kent Willie Montanez	1978	28
IN ANY MO Dave Kingman Gary Carter Tommie Agee.	NTH July Septembe	1975 1985 1970	13 13 11	IN A MONT April May June	Jeff Kent Willie Montanez Mike Piazza	1978 2000	28 32
IN ANY MO Dave Kingman Gary Carter Tommie Agee . Lee Mazzilli	NTH July Septembe June	1975 1985 1970 1980	13 13 11	IN A MONT April May June July	Jeff Kent Willie Montanez Mike Piazza Carlos Beltrán	1978 2000 2006	28 32 32
IN ANY MO Dave Kingman Gary Carter Tommie Agee . Lee Mazzilli Howard Johnso	NTHSeptembeJuly JuneJulyJuly	1975 1985 1970 1980 1989	13 13 11 11	IN A MONT April May June July August	Jeff Kent Willie Montanez Mike Piazza Carlos Beltrán Mike Piazza	1978 2000 2006 1999	28 32 32 33
IN ANY MO Dave Kingman Gary Carter Tommie Agee . Lee Mazzilli Howard Johnso Mike Piazza	NTH July Septembe June July June August	1975 1985 1970 1980 1989	13 13 11 11	IN A MONT April May June July	Jeff Kent Willie Montanez Mike Piazza Carlos Beltrán	1978 2000 2006 1999	28 32 32 33
IN ANY MO Dave Kingman Gary Carter Tommie Agee . Lee Mazzilli Howard Johnso Mike Piazza IN A MONT	NTH Septembe June July June August H (TEAM)		13 13 11 11 11	IN A MONT April May June July August September IN ANY MO	Jeff Kent	1978 2000 2006 1999 1985	28 32 32 33
IN ANY MO Dave Kingman Gary Carter Tommie Agee . Lee Mazzilli Howard Johnso Mike Piazza IN A MONTI April	NTH Septembe June July June August H (TEAM)		13 11 11 11 11	IN A MONT April May June July August September IN ANY MO	Jeff Kent	1978 2000 2006 1999 1985	28 32 32 33
IN ANY MO Dave Kingman Gary Carter Tommie Agee . Lee Mazzilli Howard Johnss Mike Piazza IN A MONT! April May	NTH Septembe June Juny on June August H (TEAM)		13 13 11 11 11 11	IN A MONT April May June July August September IN ANY MO Gary Carter	Jeff Kent		28 32 32 33 34
IN ANY MO Dave Kingman Gary Carter Tommie Agee. Lee Mazzilli Howard Johnso Mike Piazza IN A MONT April May June	NTH July		13 11 11 11 11 	IN A MONT April May June July August September IN ANY MO Gary Carter Mike Piazza	Jeff Kent		28 32 33 34 34
IN ANY MO Dave Kingman Gary Carter Tommie Agee Lee Mazzilli Howard Johnso Mike Piazza IN A MONTI April May June July	NTH July Septembe June July On June August H (TEAM)		1311111137405038	IN A MONT April May June July August September IN ANY MO Gary Carter Mike Piazza Mike Piazza	Jeff Kent		28 32 33 34 34 34 33
IN ANY MO Dave Kingman Gary Carter Tommie Agee Lee Mazzilli Howard Johnso Mike Piazza IN A MONTI April May June July	NTH July		1311111137405038	IN A MONT April May June July August September IN ANY MO Gary Carter Mike Piazza Mike Piazza Carlos Beltrán.	Jeff Kent		28 32 33 34 34 34 32
IN ANY MO Dave Kingman Gary Carter Tommie Agee . Lee Mazzilli Howard Johnso Mike Piazza IN A MONTI April May June July	NTH Septembe June July June August H (TEAM)		1311111111	IN A MONT April May June July August September IN ANY MO Gary Carter Mike Piazza Carlos Beltrán. Dave Kingman	Jeff Kent		28 32 33 34 34 34 32
IN ANY MO Dave Kingman Gary Carter Tommie Agee . Lee Mazzilli Howard Johnso Mike Piazza IN A MONTI April May June July	NTH July Septembe June July On June August H (TEAM)		1311111111	IN A MONT April May June July August September IN ANY MO Gary Carter Mike Piazza Mike Piazza Carlos Beltrán. Dave Kingman INTERLEAG	Jeff Kent		28 32 33 34 34 33 32 32
IN ANY MO Dave Kingman Gary Carter Tommie Agee. Lee Mazzilli Howard Johnso Mike Piazza IN A MONT April May June July August September	NTH July Septembe June July On August H (TEAM)		1311111111	IN A MONT April May June July August September IN ANY MO Gary Carter Mike Piazza Mike Piazza Carlos Beltrán. Dave Kingman INTERLEAG	Jeff Kent		28 32 33 34 34 33 32 32
IN ANY MO Dave Kingman Gary Carter Tommie Agee. Lee Mazzilli Howard Johnso Mike Piazza IN A MONT April May July August September IN EXTRA II	NTH Septembe June July MININGS		1311111111	IN A MONT April May June July August September IN ANY MO Gary Carter Mike Piazza Carlos Beltrán. Dave Kingman INTERLEAG DAVID WRIGH	Jeff Kent		28 32 33 34 34 32 32 31
IN ANY MO Dave Kingman Gary Carter Tommie Agee. Lee Mazzilli Howard Johnso Mike Piazza IN A MONTI April May July August September IN EXTRA II Howard Johnso	NTH Septembe June July MINGS NNINGS		1311111111	IN A MONT April May June July August September IN ANY MO Gary Carter Mike Piazza Mike Piazza Carlos Beltrán. Dave Kingman INTERLEAC DAVID WRIGH Mike Piazza	Jeff Kent		283233343432323124
IN ANY MO Dave Kingman Gary Carter Tommie Agee. Lee Mazzilli Howard Johnso Mike Piazza IN A MONTI April May June July September IN EXTRA II Howard Johnso Kevin McReyno	NTH Septembe June July August H (TEAM) NNINGS on		1311111111	IN A MONT April May June July August September IN ANY MO Gary Carter Mike Piazza Carlos Beltrán. Dave Kingman INTERLEAG DAVID WRIGH Mike Piazza Lucas Duda	Jeff Kent		28323334343232312419
IN ANY MO Dave Kingman Gary Carter Tommie Agee . Lee Mazzilli Howard Johnso Mike Piazza IN A MONTI April May June July September IN EXTRA II Howard Johnso Kevin McReyno Tommie Agee .	NTH Septembe June June August H (TEAM) NNINGS on June August		1311111111	IN A MONT April May June July August September IN ANY MO Gary Carter Mike Piazza Mike Piazza Dave Kingman INTERLEAG DAVID WRIGH Mike Piazza Lucas Duda Todd Zeile	Jeff Kent		283233343432313124312419
IN ANY MO Dave Kingman Gary Carter Tommie Agee . Lee Mazzilli Howard Johnso Mike Piazza IN A MONTI April May June July September IN EXTRA II Howard Johnso Kevin McReyno Tommie Agee .	NTH Septembe June July August H (TEAM) NNINGS on		1311111111	IN A MONT April May June July August September IN ANY MO Gary Carter Mike Piazza Mike Piazza Carlos Beltrán. Dave Kingman INTERLE AC DAVID WRIGH Mike Piazza Lucas Duda Todd Zeile Mike Piazza	Jeff Kent		2832333434333231243124191716
IN ANY MO Dave Kingman Gary Carter Tommie Agee . Lee Mazzilli Howard Johnso Mike Piazza IN A MONTI April May June July September IN EXTRA II Howard Johnso Kevin McReyno Tommie Agee . Bobby Bonilla .	NTH Septembe June June August H (TEAM) NNINGS on June August		1311111111	IN A MONT April May June July August September IN ANY MO Gary Carter Mike Piazza Carlos Beltrán. Dave Kingman INTERLEAG DAVID WRIGH Mike Piazza Lucas Duda Todd Zeile Mike Piazza Mike Piazza	Jeff Kent		28323334343232312419171616
IN ANY MO Dave Kingman Gary Carter Tommie Agee. Lee Mazzilli Howard Johnso Mike Piazza IN A MONT April May July September IN EXTRA II Howard Johnso Kevin McReyne. Bobby Bonilla . Todd Hundley.	NTH July Septembe June July August H (TEAM) NNINGS on On Olds		1311111111	IN A MONT April May June July August September IN ANY MO Gary Carter Mike Piazza Carlos Beltrán. Dave Kingman INTERLEAG DAVID WRIGH Mike Piazza Todd Zeile Mike Piazza Mike Piazza Mike Piazza	Jeff Kent		2832333434323231241919191616
IN ANY MO Dave Kingman Gary Carter Tommie Agee. Lee Mazzilli Howard Johnso Mike Piazza IN A MONTI April May June June September IN EXTRA IN Howard Johnso Kevin McReync Tommie Agee. Bobby Bonilla . Todd Hundley. Mike Piazza	NTH July Septembe June July on August H (TEAM) NNINGS on Olds		1311111111	IN A MONT April May June July August September IN ANY MO Gary Carter Mike Piazza Carlos Beltrán. Dave Kingman INTERLEAG DAVID WRIGH Mike Piazza Lucas Duda Todd Zeile Mike Piazza Mike Piazza Mike Piazza DAVID WRIGH	Jeff Kent		2832333434323231241919191616
IN ANY MO Dave Kingman Gary Carter Tommie Agee. Lee Mazzilli Howard Johnso Mike Piazza IN A MONTI April May July August September IN EXTRA II Howard Johnso Kevin McReyno Tommie Agee. Bobby Bonilla Todd Hundley. Mike Piazza Darryl Strawbe	NTH July Septembe June July August H (TEAM) NNINGS on Olds		13111111113740503845	IN A MONT April May June July August September IN ANY MO Gary Carter Mike Piazza Carlos Beltrán. Dave Kingman INTERLEAG DAVID WRIGH Mike Piazza Lucas Duda Todd Zeile Mike Piazza Mike Piazza Mike Piazza DAVID WRIGH	Jeff Kent		2832333434323231241919191616
IN ANY MO Dave Kingman Gary Carter Tommie Agee. Lee Mazzilli Howard Johnso Mike Piazza IN A MONTI April May July September IN EXTRA II Howard Johnso Kevin McReyno Tommie Agee. Bobby Bonilla . Todd Hundley Mike Piazza Darryl Strawbe Carlos Beltrán.	NTH Septembe June July MINGS DININGS		13111111113740503845	IN A MONT April May June July August September IN ANY MO Gary Carter Mike Piazza Carlos Beltrán. Dave Kingman INTERLEAG DAVID WRIGH Mike Piazza Todd Zeile Mike Piazza Mike Piazza Mike Piazza Lucas Duda Mike Piazza Mike Piazza INTERLEAG	Jeff Kent		2832333434323231241919161616
IN ANY MO Dave Kingman Gary Carter Tommie Agee. Lee Mazzilli Howard Johnso Mike Piazza IN A MONTI April May June July September IN EXTRA II Howard Johnso Kevin McReyno Tommie Agee. Bobby Bonilla. Todd Hundley. Mike Piazza Darryl Strawbe Carlos Beltrán.	NTH July Septembe June July August H (TEAM) NNINGS on on		13111111113740503845	IN A MONT April May June July August September IN ANY MO Gary Carter Mike Piazza Carlos Beltrán. Dave Kingman INTERLEAG DAVID WRIGH Mike Piazza Mike Piazza Ucas Duda Todd Zeile Mike Piazza Mike Piazza INTERLEAG DAVID WRIGH Ike Davis INTERLEAG DAVID WRIGH	Jeff Kent		28323334343232312419161616
IN ANY MO Dave Kingman Gary Carter Tommie Agee. Lee Mazzilli Howard Johnso Mike Piazza IN A MONT April May July September IN EXTRA II Howard Johnso Kevin McReyno Tommie Agee. Bobby Bonilla. Todd Hundley. Mike Piazza Darryl Strawbo Carlos Beltrán. Donn Clenden Chris Jones	NTH July Septembe June July on August H (TEAM) NNINGS on Dids		13111111113740503845	IN A MONT April May June July August September IN ANY MO Gary Carter Mike Piazza Dave Kingman INTERLEAG DAVID WRIGH Mike Piazza Lucas Duda Todd Zeile Mike Piazza Lucas Dudi Seile Mike Piazza INTERLEAG DAVID WRIGH Ike Davis INTERLEAG DAVID WRIGH Mike Piazza	Jeff Kent		28323334343332311917161616161616161618080
IN ANY MO Dave Kingman Gary Carter Tommie Agee. Lee Mazzilli Howard Johnso Mike Piazza IN A MONT April May June August IN EXTRA II Howard Johnso Kevin McReync Tommie Agee. Bobby Bonilla . Todd Hundley. Mike Piazza Darryl Strawbe Carlos Beltrán Donn Clendeno Chris Jones Dave Kingman	NTH July Septembe June July on August H (TEAM) NNINGS on Dids On		13111111113740503845	IN A MONT April May June July August September IN ANY MO Gary Carter Mike Piazza Mike Piazza Dave Kingman INTERLEAG DAVID WRIGH Ike Piazza DAVID WRIGH Ike Piazza INTERLEAG DAVID WRIGH Ike Davis INTERLEAG DAVID WRIGH Mike Piazza JOSÉ REYES JOSÉ REYES	Jeff Kent		2832333434333231171616161616161616608060
IN ANY MO Dave Kingman Gary Carter Tommie Agee. Lee Mazzilli Howard Johnso Mike Piazza IN A MONT April May June August IN EXTRA II Howard Johnso Kevin McReync Tommie Agee. Bobby Bonilla . Todd Hundley. Mike Piazza Darryl Strawbe Carlos Beltrán Donn Clendeno Chris Jones Dave Kingman	NTH July Septembe June July on August H (TEAM) NNINGS on Dids		13111111113740503845	IN A MONT April May June July August September IN ANY MO Gary Carter Mike Piazza Mike Piazza Dave Kingman INTERLEAG DAVID WRIGH Mike Piazza DAVID WRIGH Mike Piazza INTERLEAG DAVID WRIGH Mike Piazza JOSÉ REYES Carlos Beltrán.	Jeff Kent		2832333434333231191716161616161657
IN ANY MO Dave Kingman Gary Carter Tommie Agee. Lee Mazzilli Howard Johnso Mike Piazza IN A MONT April May June August IN EXTRA II Howard Johnso Kevin McReync Tommie Agee. Bobby Bonilla . Todd Hundley. Mike Piazza Darryl Strawbe Carlos Beltrán Donn Clendeno Chris Jones Dave Kingman	NTH July Septembe June July on August H (TEAM) NNINGS on Dids On		13111111113740503845	IN A MONT April May June July August September IN ANY MO Gary Carter Mike Piazza Mike Piazza Mike Piazza Mike Piazza Mike Piazza Mike Piazza INTERLEAG DAVID WRIGH Ike Piazza Mike Piazza DAVID WRIGH Ike Davis INTERLEAG DAVID WRIGH Mike Piazza JOSÉ REVES Carlos Beltrán. Daniel Murphy	Jeff Kent		2832333434333231241917161616161616
IN ANY MO Dave Kingman Gary Carter Tommie Agee. Lee Mazzilli Howard Johnso Mike Piazza IN A MONT April May June August IN EXTRA II Howard Johnso Kevin McReync Tommie Agee. Bobby Bonilla . Todd Hundley. Mike Piazza Darryl Strawbe Carlos Beltrán Donn Clendeno Chris Jones Dave Kingman	NTH July Septembe June July on August H (TEAM) NNINGS on Dids On		13111111113740503845	IN A MONT April May June July August September IN ANY MO Gary Carter Mike Piazza Carlos Beltrán. Dave Kingman INTERLEAG DAVID WRIGH Mike Piazza Mike Piazza Lucas Duda Todd Zeile Mike Piazza DAVID WRIGH Ike Davis INTERLEAG DAVID WRIGH Mike Piazza DAVID WRIGH Mike Piazza Carlos Beltrán. Daniel Murphy Lucas Duda Daniel Murphy Lucas Duda	Jeff Kent		

HISTORY

30-30 SEASONS

Player	Year	HR	SB
Howard Johnson	1987	36	32
Darryl Strawberry	1987	39	36
Howard Johnson	1989	36	41
Howard Johnson	1991	38	30
DAVID WRIGHT	2007	30	34

30 HOME RUN/100 RBI SEASONS

3, 02, 100, 10		
Year	HR	RBI
2006	41	116
1996	41	112
1999	40	124
1987	39	104
1988	39	101
2008	38	115
2006	38	114
2000	38	113
1991	38	117
1990	37	108
1989	36	101
2008	33	124
2007	33	112
1999	32	120
1985	32	100
1996	30	117
2007	30	107
	2006 1996 1999 1987 1988 2008 2006 2000 1991 1990 1989 2008 2007 1999 1985 1996	2006 41 1996 41 1999 40 1987 39 1988 39 2008 38 2000 38 1991 38 1990 37 1989 36 2008 33 2007 33 1999 32 1985 32 1996 30

NATIONAL LEAGUE LEADERS

HOME RUNS Howard Johnson Darryl Strawberry Dave Kingman	1988	39
RBI Howard Johnson	1991	117
BATTING AVERAGE JOSÉ REYES	2011	337
STOLEN BASES Eric Young, Jr. JOSÉ REYES JOSÉ REYES JOSÉ REYES	2007 2006	78 64

STRIKEOUTS

R.A. Dickey	2012	230
David Cone	1991	241
David Cone	1990	233
Dwight Gooden	1985	268
Dwight Gooden	1984	276
Tom Seaver	1976	235
Tom Seaver	1975	243
Tom Seaver	1973	251
Tom Seaver	1971	289
Tom Seaver	1970	283

WINS

Dwight Gooden	1985	24
Tom Seaver	1975	22
Tom Seaver	1969	25

ERA

Johan Santana	2008	2.53
Dwight Gooden	.1985	1.53
Craig Swan	.1982	2.43
Tom Seaver	. 1973	2.08
Tom Seaver	1971	1.76
Tom Seaver	. 1970	2.82

SAVES

JEURYS FAMILIA	2016	51
John Franco	1994	30
John Franco	1990	33

ALL-TIME TEAM STATISTICS

BATTING

Year	AVG	G	AB	R	н	2B	3B	HR	RBI	ВВ	so	SB
1962	.240	161	5492	617	1318	166	40	139	573	616	991	59
1963	.219	162	5336	501	1168	156	35	96	459	457	1078	41
1964	.246	163	5566	569	1372	195	31	103	527	353	932	36
1965	.221	164	5441	495	1202	203	27	103	460	392	1129	28
1966	.239	161	5371	587	1286	187	35	98	534	446	992	55
			5417	498	1288		23			362	981	
1967 1968	.238 .228	162 163	5503	498	1252	178 178	30	83 81	461 434	379	1203	58 72
				632			41			527	1089	
1969	.242	162	5427		1311	184		109	598			66
1970	.249 .249	162	5443	695	1358	211	42 29	120	640 546	684	1062	118
1971 1972		162 156	5477	588 528	1365 1154	203		98	490	547 589	958 990	89
	.225		5135			175	31	105		589 540		41
1973	.246	161	5457	608	1345	198	24	85	553		805	27
1974	.235	162	5468	572	1286	183	22	96	538	597	735	43
1975	.256	162	5587	646	1430	217	34	101	604	501	805	32
1976	.246	162	5415	615	1334	198	34	102	560	561	797	66
1977	.244	162	5410	587	1319	227	30	88	525	529	887	98
1978	.245	162	5433	607	1332	227	47	86	561	549	829	100
1979	.250	163	5591	593	1399	255	41	74	558	498	817	135
1980	.257	162	5478	611	1407	218	41	61	554	501	840	158
1981	.248	105	3493	348	868	136	35	57	325	304	603	103
1982	.247	162	5510	609	1361	227	26	97	568	456	1005	137
1983	.241	162	5444	575	1314	172	26	112	542	436	1031	141
1984	.257	162	5438	652	1400	235	25	107	607	500	1001	149
1985	.257	162	5549	695	1425	239	35	134	651	546	872	117
1986	.263	162	5558	783	1462	261	31	148	730	631	968	118
1987	.268	162	5601	823	1499	287	34	192	771	592	1012	159
1988	.256	160	5408	703	1387	251	24	152	659	544	842	140
1989	.246	162	5489	683	1351	280	21	147	633	504	934	158
1990	.256	162	5504	775	1410	278	21	172	734	536	851	110
1991	.244	161	5359	640	1305	250	24	117	605	578	789	153
1992	.235	162	5340	599	1254	259	17	93	564	572	956	129
1993	.248	162	5448	672	1350	228	37	158	632	448	879	79
1994	.250	113	3869	506	966	164	21	117	477	336	807	25
1995	.267	144	4958	657	1323	218	34	125	617	446	994	58
1996	.270	162	5618	746	1515	267	47	147	697	445	1069	97
1997	.262	162	5524	777	1448	274	28	153	741	550	1029	97
1998	.259	162	5510	706	1425	289	24	136	671	572	1049	62
1999	.279	163	5572	853	1553	297	14	181	814	717	994	150
2000	.263	162	5486	807	1445	281	20	198	761	675	1037	66
2001	.249	162	5459	642	1361	273	18	147	608	545	1062	66
2002	.256	161	5496	690	1409	238	22	160	650	486	1044	87
2003	.247	161	5341	642	1317	262	24	124	607	489	1035	70
2004	.249	162	5532	684	1376	289	20	185	658	512	1159	107
2005	.258	162	5505	722	1421	279	32	175	683	486	1075	153
2006	.264	162	5558	834	1469	323	41	200	800	547	1071	146
2007	.275	162	5605	804	1543	294	27	177	761	549	981	200
2008	.266	162	5606	799	1491	274	38	172	751 631	619	1024	138
2009	.270	162	5453	671	1472	295	49	95	631	526	928	122
2010	.249	162	5465	656	1361	266	40	128	625	502	1095	130
2011	.264	162	5600	718	1477	309	39	108	676	571	1085	130
2012	.249	162	5450	650	1357	286	21	139	625	503	1250	79
2013	.237	162	5559	619	1318	263	32	130	593	512	1384	114
2014	.239	162	5472	629	1306	275	19	125	602	516	1264	101
2015	.244	162	5527	683	1351	295	17	177	654	488	1290	51
2016	.246	162	5459	671	1342	240	19	218	649	517	1302	42
2017	.250	162	5510	735	1379	286	28	224	713	529	1291	58

ALL-TIME TEAM STATISTICS

PITCHING

Year	ERA	G	CG	SHO	SV	IP	Н	R	ER	BB	SO	HR
1962	5.04	161	43	4	10	1430.0	1577	948	801	571	772	192
1963	4.12	162	42	5	12	1427.1	1452	774	654	529	806	162
1964	4.25	163	40	10	15	1438.2	1511	776	680	466	717	130
1965	4.06	164	29	11	14	1454.2	1462	752	656	498	776	147
1966	4.17	161	37	9	22	1427.0	1497	761	661	521	773	166
1967	3.73	162	36	10	19	1433.2	1369	672	594	536	893	124
1968	2.72	163	45	25	32	1483.1	1250	499	449	430	1014	87
1969	2.99	162	51	28	35	1468.1	1217	541	487	517	1012	119
1970	3.45	162	47	10	32	1459.2	1260	630	559	575		135
											1064	
1971	2.99	162	42	13	22	1466.1	1227	550	487	529	1157	100
1972	3.26	156	32	12	41	1414.2	1263	578	513	486	1059	118
1973	3.26	161	47	15	40	1465.0	1345	588	531	490	1027	127
1974	3.42	162	46	15	14	1470.1	1433	646	558	504	908	99
1975	3.39	162	40	14	31	1466.0	1344	625	552	580	989	99
1976	2.94	162	53	18	25	1449.0	1248	538	473	419	1025	97
1977	3.77	162	27	12	28	1433.2	1378	663	601	490	911	118
1978	3.87	162	21	7	26	1455.1	1447	690	626	531	775	114
1979	3.84	163	16	10	36	1482.2	1486	706	633	607	819	120
1980	3.85	162	17	9	33	1451.1	1473	702	621	510	886	140
1981	3.55	105	7	3	24	926.0	906	432	365	336	490	74
1982	3.88	162	15	5	37	1447.1	1508	723	624	582	759	119
1983	3.68	162	18	7	33	1451.0	1384	680	593	615	717	97
1984	3.60	162	12	15	50	1442.2	1371	676	577	573	1028	104
1985	3.11	162	32	19	37	1488.0	1306	568	514	515	1028	111
			32 27	11								
1986	3.11	162			46	1484.0	1304	578	513	509	1083	103
1987	3.84	162	16	7	51	1454.0	1407	698	621	510	1032	135
1988	2.91	160	31	22	46	1439.0	1253	532	465	404	1100	78
1989	3.29	162	24	12	38	1454.1	1260	595	531	532	1108	115
1990	3.43	162	18	14	41	1440.0	1339	613	548	444	1217	119
1991	3.56	161	12	11	39	1437.1	1403	646	568	410	1028	108
1992	3.66	162	17	13	34	1446.2	1404	653	588	482	1025	98
1993	4.05	162	16	8	22	1438.0	1483	744	647	434	867	139
1994	4.13	113	7	3	35	1023.0	1069	526	470	332	640	117
1995	3.88	144	9	9	36	1291.0	1296	618	556	401	901	133
1996	4.22	162	10	10	41	1440.0	1517	779	675	532	999	159
1997	3.95	162	7	8	49	1459.1	1452	709	640	504	982	160
1998	3.76	162	9	16	46	1458.0	1381	645	609	532	1129	152
1999	4.27	163	5	7	49	1456.2	1372	711	691	617	1172	167
2000	4.16	162	8	10	49	1450.0	1398	738	670	574	1164	164
2001	4.07	162	6	14	48	1445.2	1418	713	654	438	1191	186
2002	3.89	161	9	10	36	1442.2	1408	703	624	543	1107	163
2002	4.48	161	3	10	38	1413.1	1497	754	704	576	907	168
2003	4.09	162	2	6	31	1449.0	1452	734	658	592	977	156
2005	3.76	162	8	11	38	1435.2	1390	648	599	491	1012	135
2006	4.14	162	5	12	43	1461.2	1402	731	673	527	1161	180
2007	4.26	162	2	10	39	1452.1	1415	750	687	570	1134	165
2008	4.07	162	5	12	43	1464.1	1415	715	662	590	1181	163
2009	4.45	162	3	12	39	1426.0	1452	757	705	616	1031	158
2010	3.70	162	8	19	36	1453.0	1438	652	597	545	1106	135
2011	4.19	162	6	9	43	1448.0	1482	742	674	514	1126	147
2012	4.09	162	7	5	36	1434.0	1368	709	651	488	1240	161
2013	3.77	162	4	10	40	1476.2	1442	684	618	458	1209	152
2014	3.49	162	1	10	42	1463.2	1370	618	568	509	1303	141
2015	3.43	162	1	14	50	1462.2	1341	613	557	383	1337	152
2016	3.57	162	1	13	55	1447.0	1397	617	574	439	1396	152
2017	5.01	162	2	5	34	1434.2	1538	863	799	593	1374	220
	0.0.		-	-	٠.		.000					

YEAR-BY-YEAR RECORD

1962	Year	W-L	Pct.	Pos	Gb-A	Manager
1963						
1964						•
1965 50-112 3.09 10 4-7 Stengel-Westrum 1966 66-95 4.10 9 -28.5 Westrum 1967 61-101 377 10 40.5 Westrum 1968 73-89 451 9 -24 Hodges 1968 73-89 451 9 -24 Hodges 1970 83-79 5.12 3-East -6 Hodges 1971 83-79 5.12 3-East -14 Hodges 1971 83-79 5.12 3-East 1.14 Hodges 1972 83-73 5.52 3-East 11.5 Berra 1973 82-79 5.99 1-East 11.5 Berra 1974 71-91 4.38 5-East 17 Berra 1975 82-80 5.06 3-East 17 Berra 1975 82-80 5.06 3-East 1.15 Frazier 1976 86-76 5.31 3-East -15 Frazier 1977 64-98 395 6-East -24 Torre 1978 66-96 407 6-East -24 Torre 1979 63-99 389 6-East -35 Torre 1980 67-95 4.14 5-East -24 Torre 1981 41-62 3.398 5-East 4.85 Torre 1981 41-62 3.398 5-East 4.85 Torre 1982 65-97 4.01 6-East -22 Bamberger 1983 68-94 4.20 6-East -22 Bamberger 1984 90-72 5.56 2-East -3 Johnson 1986 108-54 667 1-East +15 Johnson 1986 108-54 667 1-East +15 Johnson 1988 100-60 6.25 1-East -15 Johnson 1989 87-75 5.37 2-East -4 Johnson 2-East -4 Jo						•
1966						•
1967						•
1968						
1969						
1970						•
1971 83-79 .512 3-East (T)						_
1972 83-73 .532 3-East .13.5 Berra 1973 82-79 .509 1-East .1.5 Berra 1974 .71-91 .438 5-East .1.7 Berra 1975 82-80 .506 3-East (T) .10.5 Berra-McMillar 1976 86-76 .531 3-East .15 Frazier .7076						•
1973 1974 71-91 1438 5-East 1-17 1967 1974 71-91 1438 5-East 1-17 1967 1975 1928 1976 1976 1976 1976 1976 1977 1988 1999 1989 1988 1988 1992 1992 1992 1994 1995 1995 1996 1997 1998 1998 1998 1998 1998 1998 1998 1999 1						~
1974 71-91 A38 5-East (T) Horself (Free Present) 1975 82-80 506 3-East (T) -10.5 Berra-McMillar 1976 86-76 .531 3-East (T) -15 Frazier 1977 64-98 .395 6-East (T) -37 Frazier-Torre 1978 66-96 .407 6-East (T) -27 Frazier-Torre 1979 63-99 .389 6-East (T) -35 Torre 1980 67-95 .414 5-East (L) -24 Torre 1981 .41-62 .398 5-East (L) -24 Torre 1981 .41-62 .398 5-East (L) -24 Torre 1981 .41-62 .398 5-East (L) -22 Bamberger 1981 .41-62 .398 5-East (L) -22 Bamberger 1981 .41-62 .398 5-East (L) -3 Johnson 1982 .40-72 .556 .2-East (L)						
1975 82-80 .506 3-East (T) -10.5 Berra-McMillar 1976 86-76 .531 3-East -15 Frazier - Torre 1977 64-98 .395 6-East -37 Frazier-Torre 1978 66-96 .407 6-East -24 Torre 1979 63-99 .389 6-East -24 Torre 1981 41-62 .398 5-East -18.5 Torre 1982 65-97 .401 6-East -22 Bamberger 1983 68-94 .420 6-East -22 Bamberger Ho 1984 90-72 .556 .2-East -6.5 Johnson 1985 .98-64 .605 .2-East -3 Johnson 1987 .92-70 .568 .2-East -3 Johnson 1987 .92-70 .568 .2-East -3 Johnson 1987 .92-70 .568 .2-East +15 Johnson						
1976 86-76 .531 3-East -15 Frazier 1977 64-98 .395 6-East -37 Frazier-Torre 1978 66-96 .407 6-East -24 Torre 1979 63-99 .389 6-East -35 Torre 1980 67-95 .414 5-East -24 Torre 1981 41-62 .398 5-East -18.5 Torre 1982 65-97 .401 6-East -27 Bamberger 1984 90-72 .556 2-East -6.5 Johnson 1984 90-72 .556 2-East -3 Johnson 1986 108-54 .667 1-East +21.5 Johnson 1987 92-70 .568 2-East +3 Johnson 1988 100-60 .625 1-East +15 Johnson 1989 87-75 .537 2-East -6 Johnson				5-East		
1977 64-98 .395 6-East -37 Frazier-Torre 1978 66-96 .407 6-East -24 Torre 7079 1979 63-99 .389 6-East -35 Torre 7079 1980 67-95 .414 5-East -24 Torre 7079 1981 .41-62 .398 5-East -24 Torre 7079 1981 .41-62 .398 5-East -24 Torre 7079 1981 .41-62 .398 5-East -24 Torre 7079 1984 .90-72 .556 .2-East -22 Bamberger 1984 .90-72 .556 .2-East -3 .Johnson 1985 .98-64 .605 .2-East -3 .Johnson 1986 .98-64 .605 .2-East -3 .Johnson 1987 .92-70 .568 .2-East -3 .Johnson 1988 .90-60 .625 .1-East +15 .Johnson 1988 .97-75 .537 .2-East -4 .Johnson 1989 .97-75 .537 .2-East -4 .Johnson 1980 .91-71 .562 .2-East	1975	82-80	.506	3-East (T)	-10.5	Berra-McMillan
1978 66-96 .407 6-East -24 Torre 1979 63-99 .389 6-East -35 Torre 1980 67-95 .414 5-East -24 Torre 1981 .41-62 .398 5-East -18.5 Torre 1982 .65-97 .401 6-East -27 Bamberger-House 1983 .68-94 .420 6-East -22 Bamberger-House 1984 .90-72 .556 .2-East -6.5 Johnson 1985 .98-64 .605 .2-East -3 Johnson 1986 .108-54 .667 .1-East +21.5 Johnson 1987 .92-70 .568 .2-East -3 Johnson 1988 .100-60 .625 .1-East +115 Johnson 1988 .17-5 .537 .2-East -4 Johnson-Horre 1990 .91-71 .562 .2-East -4 Johns	1976	86-76	.531	3-East	-15	Frazier
1979 63-99 .389 6-East .35 Torre 1980 67-95 .414 5-East .24 Torre 1981 41-62 .398 5-East .18.5 Torre 1982 65-97 .401 6-East .27 Bamberger 1983 68-94 .420 6-East .22 Bamberger 1984 .90-72 .556 .2-East .3 Johnson 1985 .98-64 .605 .2-East .3 Johnson 1986 .108-54 .667 .1-East +21.5 Johnson 1987 .92-70 .568 .2-East .3 Johnson 1988 .100-60 .625 .1-East .415 Johnson 1988 .100-60 .625 .1-East .415 Johnson 1989 .87-75 .537 .2-East .4 Johnson 1991 .77-84 .478 .5-East .20. Harrelson-Cub	1977	64-98	.395	6-East	-37	Frazier-Torre
1980 67-95 .414 5-East -24 Torre 1981 41-62 .398 5-East -18.5 Torre 1982 65-97 .401 6-East -27 Bamberger-He 1983 68-94 .420 6-East -22 Bamberger-He 1984 90-72 .556 2-East -3 Johnson 1985 98-64 .605 2-East -3 Johnson 1986 108-54 .667 1-East +21.5 Johnson 1987 92-70 .568 2-East -3 Johnson 1988 100-60 .625 1-East +15 Johnson 1989 87-75 .537 2-East -4 Johnson-Hare 1990 91-71 .562 2-East -4 Johnson-Hare 1991 77-84 .478 5-East -20.5 Harrelson-Cub 1992 72-90 .444 5-East -24.0 Torborg	1978	66-96	.407	6-East	-24	Torre
1981 41-62 .398 5-East -18.5 Torre 1982 .65-97 .401 .6-East -27 Bamberger 1983 .68-94 .420 .6-East -22 Bamberger-Ho 1984 .90-72 .556 .2-East -6.5 Johnson 1985 .98-64 .605 .2-East -3 Johnson 1986 .108-54 .667 .1-East +21.5 Johnson 1987 .92-70 .568 .2-East -3 Johnson 1988 .100-60 .625 .1-East +15 Johnson 1988 .100-60 .625 .1-East +15 Johnson 1989 .87-75 .537 .2-East -6 Johnson 1990 .91-71 .562 .2-East -4 Johnson-Harre 1991 .77-84 .478 .5-East -20.5 Harrelson-Cub 1992 .72-90 .444 .5-East -20.0	1979	63-99	.389	6-East	-35	Torre
1981 41-62 .398 5-East -18.5 Torre 1982 .65-97 .401 .6-East -27 Bamberger 1983 .68-94 .420 .6-East -22 Bamberger-Ho 1984 .90-72 .556 .2-East -6.5 Johnson 1985 .98-64 .605 .2-East -3 Johnson 1986 .108-54 .667 .1-East +21.5 Johnson 1987 .92-70 .568 .2-East -3 Johnson 1988 .100-60 .625 .1-East +15 Johnson 1988 .100-60 .625 .1-East +15 Johnson 1989 .87-75 .537 .2-East -6 Johnson 1990 .91-71 .562 .2-East -4 Johnson-Harre 1991 .77-84 .478 .5-East -20.5 Harrelson-Cub 1992 .72-90 .444 .5-East -20.0	1980	67-95	.414	5-East	-24	Torre
1982 65-97 .401 6-East -27 Bamberger 1983 68-94 .420 6-East -22 Bamberger 1984 1984 90-72 .556 2-East -6.5 Johnson 1985 98-64 .605 2-East -3 Johnson 1986 108-54 .667 1-East +21.5 Johnson 1987 92-70 .568 2-East -3 Johnson 1988 100-60 .625 1-East +3 Johnson 1988 100-60 .625 1-East +15 Johnson 1988 190-60 .625 1-East +15 Johnson 1989 87-75 .537 2-East -6 Johnson 1999 94-71 .562 2-East -4 Johnson 1990 91-71 .562 2-East -4 Johnson 1990 91-71 .562 2-East -20.0 Torborg 70-70 .904 .44 5-East -20.0 Torborg 70-70 70-70 .904 .44 5-East	1981			5-East	-18.5	Torre
1983 68-94 .420 6-East -22 Bamberger-Ho 1984 90-72 .556 2-East -6.5 Johnson 1985 98-64 .605 2-East -3 Johnson 1986 108-54 .667 1-East +21.5 Johnson 1987 92-70 .568 2-East -3 Johnson 1988 100-60 .625 1-East +15 Johnson 1989 87-75 .537 2-East -6 Johnson 1990 91-71 .562 2-East -4 Johnson-Harre 1990 91-71 .562 2-East -4 Johnson-Harre 1991 77-84 .478 5-East -20.5 Harrelson-Cub 1992 72-90 .444 5-East -24.0 Torborg 1993 59-103 .364 7-East -38.0 Torborg-Green 1994 55-58 .487 3-East -10.0 G						
1984 90-72 .556 2-East -6.5 Johnson 1985 98-64 .605 2-East -3 Johnson 1986 108-54 .667 1-East +21.5 Johnson 1987 92-70 .568 2-East -3 Johnson 1988 100-60 .625 1-East +15 Johnson 1989 87-75 .537 2-East -6 Johnson 1990 91-71 .562 2-East -4 Johnson-Harre 1991 77-84 .478 5-East -20.5 Harrelson-Cub 1992 72-90 .444 5-East -24.0 Torborg 1993 59-103 .364 7-East -38.0 Torborg-Green 1994 .55-58 .487 .3-East -18.5 Green 1995 .69-75 .479 2-East (T) -21.0 Green 1996 .71-91 .438 .4-East -18.0 Va						Bamberger-Howard
1985 98-64 .605 2-East -3 Johnson 1986 108-54 .667 1-East +21.5 Johnson 1987 92-70 .568 2-East -3 Johnson 1988 100-60 .625 1-East +15 Johnson 1989 87-75 .537 2-East -6 Johnson 1990 91-71 .562 2-East -4 Johnson-Harre 1991 77-84 .478 5-East -20.5 Harrelson-Cub 1992 72-90 .444 5-East -20.5 Green 1993 59-103 .364 7-East -38.0 Torborg-Green 1994 .55-58 .487 3-East (T) -21.0 <td></td> <td></td> <td></td> <td></td> <td></td> <td>•</td>						•
1986 108-54 .6667 1-East +21.5 Johnson 1987 92-70 .568 2-East -3 Johnson 1988 100-60 .625 1-East +15 Johnson 1989 87-75 .537 2-East -6 Johnson 1990 91-71 .562 2-East -4 Johnson-Harre 1991 77-84 .478 5-East -20.5 Harrelson-Cub 1992 72-90 .444 5-East -24.0 Torborg 1993 59-103 .364 7-East -38.0 Torborg-Green 1994 55-58 .487 3-East -18.5 Green 1995 69-75 .479 2-East (T) -21.0 Green 1995 69-75 .479 2-East (T) -21.0 Green 1997 88-74 .543 3-East -13.0 Valentine 1999 97-66 .595 2-East -6.5 <td< td=""><td></td><td></td><td></td><td></td><td></td><td></td></td<>						
1987 92-70 .568 2-East -3 Johnson 1988 100-60 .625 1-East +15 Johnson 1989 87-75 .537 2-East -6 Johnson 1990 91-71 .562 2-East -4 Johnson-Harre 1991 77-84 .478 5-East -20.5 Harrelson-Cub 1992 72-90 .444 5-East -20.5 Harrelson-Cub 1993 59-103 .364 7-East -38.0 Torborg-Green 1994 55-58 .487 .3-East -18.5 Green 1995 69-75 .479 2-East (T) -21.0 Green 1996 71-91 .438 .4-East -25.0 Green-Valentin 1997 88-74 .543 .3-East -13.0 Valentine 1998 88-74 .543 .2-East -18.0 Valentine 1999 .97-66 .595 .2-East -6.5						
1988 100-60 .625 1-East +15 Johnson 1989 87-75 .537 2-East -6 Johnson 1990 91-71 .562 2-East -4 Johnson-Harre 1991 77-84 .478 5-East -20.5 Harrelson-Cub 1992 72-90 .444 5-East -24.0 Torborg 1993 59-103 .364 7-East -38.0 Torborg-Green 1994 55-58 .487 3-East -18.5 Green 1995 69-75 .479 2-East (T) -21.0 Green 1996 71-91 .438 -4-East -25.0 Green-Valentine 1997 88-74 .543 3-East -13.0 Valentine 1998 88-74 .543 2-East -18.0 Valentine 1999 97-66 .595 2-East -6.5 Valentine 2001 82-80 .506 3-East -6.0						
1989 87-75 .537 2-East -6 Johnson 1990 91-71 .562 2-East -4 Johnson-Harre 1991 77-84 .478 5-East -20.5 Harrelson-Cub 1992 72-90 .444 5-East -24.0 Torborg 1993 59-103 .364 7-East -38.0 Torborg-Green 1994 55-58 .487 3-East -18.5 Green 1995 69-75 .479 2-East (T) -21.0 Green 1996 71-91 .438 4-East -25.0 Green-Valentire 1997 88-74 .543 3-East -13.0 Valentine 1999 97-66 .595 2-East -6.5 Valentine 1999 97-66 .595 2-East -6.5 Valentine 2001 82-80 .506 3-East -6.0 Valentine 2002 75-86 .466 5-East -26.5						
1990 91-71 .562 2-East -4 Johnson-Harre 1991 77-84 .478 5-East -20.5 Harrelson-Cub 1992 72-90 .444 5-East -24.0 Torborg 1993 59-103 .364 7-East -38.0 Torborg-Green 1994 55-58 .487 3-East -18.5 Green 1995 69-75 .479 2-East (T) -21.0 Green 1996 71-91 .438 4-East -25.0 Green-Valentine 1997 88-74 .543 3-East -13.0 Valentine 1998 88-74 .543 2-East -18.0 Valentine 1999 97-66 .595 2-East -6.5 Valentine 2000 94-68 .580 2-East -1.0 Valentine 2001 82-80 .506 3-East -6.0 Valentine 2002 75-86 .466 5-East -26.5						
1991 77-84 .478 5-East -20.5 Harrelson-Cub 1992 72-90 .444 5-East -24.0 Torborg 1993 59-103 .364 7-East -38.0 Torborg-Green 1994 55-58 .487 3-East -18.5 Green 1995 69-75 .479 2-East (T) -21.0 Green 1996 71-91 .438 4-East -25.0 Green-Valentine 1997 88-74 .543 3-East -13.0 Valentine 1998 88-74 .543 2-East -18.0 Valentine 1999 97-66 .595 2-East -6.5 Valentine 2000 94-68 .580 2-East -1.0 Valentine 2001 82-80 .506 3-East -6.0 Valentine 2002 75-86 .466 5-East -26.5 Valentine 2003 66-95 .410 5-East -34.5<						
1992 72-90 .444 5-East -24.0 Torborg 1993 59-103 .364 7-East -38.0 Torborg-Green 1994 55-58 .487 3-East -18.5 Green 1995 69-75 .479 2-East (T) -21.0 Green 1996 71-91 .438 4-East -25.0 Green-Valentine 1997 88-74 .543 3-East -13.0 Valentine 1998 88-74 .543 2-East -18.0 Valentine 1999 97-66 .595 2-East -6.5 Valentine 2000 94-68 .580 2-East -1.0 Valentine 2001 82-80 .506 3-East -6.0 Valentine 2001 82-80 .506 3-East -6.0 Valentine 2002 75-86 .466 5-East -26.5 Valentine 2003 66-95 .410 5-East -25.0						
1993 59-103 .364 7-East -38.0 Torborg-Green 1994 55-58 .487 3-East -18.5 Green 1995 69-75 .479 2-East (T) -21.0 Green 1996 71-91 .438 4-East -25.0 Green-Valentine 1997 88-74 .543 3-East -13.0 Valentine 1998 88-74 .543 2-East -18.0 Valentine 1999 97-66 .595 2-East -6.5 Valentine 2000 94-68 .580 2-East -1.0 Valentine 2001 82-80 .506 3-East -6.0 Valentine 2001 82-80 .506 3-East -6.0 Valentine 2002 75-86 .466 5-East -26.5 Valentine 2003 66-95 .410 5-East -34.5 Howe 2004 71-91 .438 4-East -25.0						Harrelson-Cubbage
1994 55-58 .487 3-East (T) -21.0 Green 1995 69-75 .479 2-East (T) -21.0 Green 1996 71-91 .438 4-East -25.0 Green-Valentine 1997 88-74 .543 3-East -13.0 Valentine 1998 88-74 .543 2-East -18.0 Valentine 1999 97-66 .595 2-East -6.5 Valentine 2000 94-68 .580 2-East -1.0 Valentine 2001 82-80 .506 3-East -6.0 Valentine 2001 82-80 .506 3-East -6.0 Valentine 2001 82-80 .506 3-East -6.0 Valentine 2002 75-86 .466 5-East -26.5 Valentine 2003 66-95 .410 5-East -34.5 Howe 2004 71-91 .438 4-East -25.0						•
1995 69-75 .479 2-East (T) -21.0 Green 1996 71-91 .438 4-East -25.0 Green-Valentin 1997 88-74 .543 3-East -13.0 Valentine 1998 88-74 .543 2-East -18.0 Valentine 1999 97-66 .595 2-East -6.5 Valentine 2000 94-68 .580 2-East -1.0 Valentine 2001 82-80 .506 3-East -6.0 Valentine 2002 75-86 .466 5-East -26.5 Valentine 2003 66-95 .410 5-East -34.5 Howe 2004 71-91 .438 4-East -25.0 Howe 2005 83-79 .512 3-East (T) -7.0 Randolph 2006 97-65 .599 1-East +12.0 Randolph 2007 88-74 .543 2-East -3.0 <						•
1996 71-91 .438 4-East -25.0 Green-Valentin 1997 88-74 .543 3-East -13.0 Valentine 1998 88-74 .543 2-East -18.0 Valentine 1999 97-66 .595 2-East -6.5 Valentine 2000 94-68 .580 2-East -1.0 Valentine 2001 82-80 .506 3-East -6.0 Valentine 2002 75-86 .466 5-East -26.5 Valentine 2003 66-95 .410 5-East -34.5 Howe 2004 71-91 .438 4-East -25.0 Howe 2005 83-79 .512 3-East (T) -7.0 Randolph 2006 97-65 .599 1-East +12.0 Randolph 2007 88-74 .543 2-East -3.0 Randolph 2008 89-73 .549 2-East -3.0 <td< td=""><td></td><td></td><td></td><td></td><td></td><td></td></td<>						
1997 88-74 .543 3-East -13.0 Valentine 1998 88-74 .543 2-East -18.0 Valentine 1999 97-66 .595 2-East -6.5 Valentine 2000 94-68 .580 2-East -1.0 Valentine 2001 82-80 .506 3-East -6.0 Valentine 2002 75-86 .466 5-East -26.5 Valentine 2003 66-95 .410 5-East -34.5 Howe 2004 71-91 .438 4-East -25.0 Howe 2005 83-79 .512 3-East (T) -7.0 Randolph 2006 97-65 .599 1-East +12.0 Randolph 2007 88-74 .543 2-East -1.0 Randolph 2008 89-73 .549 2-East -3.0 Randolph-Man 2009 70-92 .432 4-East -23.0 M	1995			2-East (T)		Green
1998 88-74 .543 2-East -18.0 Valentine 1999 97-66 .595 2-East -6.5 Valentine 2000 94-68 .580 2-East -1.0 Valentine 2001 82-80 .506 3-East -6.0 Valentine 2002 75-86 .466 5-East -26.5 Valentine 2003 66-95 .410 5-East -34.5 Howe 2004 71-91 .438 4-East -25.0 Howe 2005 83-79 .512 3-East (T) -7.0 Randolph 2006 97-65 .599 1-East +12.0 Randolph 2007 88-74 .543 2-East -1.0 Randolph 2008 89-73 .549 2-East -3.0 Randolph-Man 2009 70-92 .432 4-East -23.0 Manuel 2010 79-83 .488 4-East -18.0 Monl	1996			4-East		Green-Valentine
1999 97-66 .595 2-East -6.5 Valentine 2000 94-68 .580 2-East -1.0 Valentine 2001 82-80 .506 3-East -6.0 Valentine 2002 75-86 .466 5-East -26.5 Valentine 2003 66-95 .410 5-East -34.5 Howe 2004 71-91 .438 4-East -25.0 Howe 2005 83-79 .512 3-East (T) -7.0 Randolph 2006 97-65 .599 1-East +12.0 Randolph 2007 88-74 .543 2-East -1.0 Randolph 2008 89-73 .549 2-East -3.0 Randolph-Man 2009 70-92 .432 4-East -23.0 Manuel 2010 79-83 .488 4-East -18.0 Manuel 2011 77-85 .475 4-East -25.0 Collins	1997	88-74	.543	3-East	-13.0	Valentine
2000 94-68 .580 2-East -1.0 Valentine 2001 82-80 .506 3-East -6.0 Valentine 2002 75-86 .466 5-East -26.5 Valentine 2003 66-95 .410 5-East -34.5 Howe 2004 71-91 .438 4-East -25.0 Howe 2005 83-79 .512 3-East (T) -7.0 Randolph 2006 97-65 .599 1-East +12.0 Randolph 2007 88-74 .543 2-East -1.0 Randolph 2008 89-73 .549 2-East -3.0 Randolph 2009 70-92 .432 4-East -23.0 Manuel 2010 79-83 .488 4-East -18.0 Manuel 2011 77-85 .475 4-East -25.0 Collins 2012 74-88 .457 3-East -24.0 Collins	1998	88-74	.543	2-East	-18.0	Valentine
2001 82-80 .506 3-East -6.0 Valentine 2002 75-86 .466 5-East -26.5 Valentine 2003 66-95 .410 5-East -34.5 Howe 2004 71-91 .438 4-East -25.0 Howe 2005 83-79 .512 3-East (T) -7.0 Randolph 2006 97-65 .599 1-East +12.0 Randolph 2007 88-74 .543 2-East -1.0 Randolph 2008 89-73 .549 2-East -3.0 Randolph-Man 2009 70-92 .432 4-East -23.0 Manuel 2010 79-83 .488 4-East -18.0 Manuel 2011 77-85 .475 4-East -25.0 Collins 2012 74-88 .457 3-East -24.0 Collins 2013 74-88 .457 3-East -22.0 Collins </td <td>1999</td> <td>97-66</td> <td>.595</td> <td>2-East</td> <td>-6.5</td> <td>Valentine</td>	1999	97-66	.595	2-East	-6.5	Valentine
2002 75-86 .466 5-East -26.5 Valentine 2003 66-95 .410 5-East -34.5 Howe 2004 71-91 .438 4-East -25.0 Howe 2005 83-79 .512 3-East (T) -7.0 Randolph 2006 97-65 .599 1-East +12.0 Randolph 2007 88-74 .543 2-East -1.0 Randolph 2008 89-73 .549 2-East -3.0 Randolph-Man 2009 70-92 .432 4-East -23.0 Manuel 2010 79-83 .488 4-East -18.0 Manuel 2011 77-85 .475 4-East -25.0 Collins 2012 74-88 .457 3-East -24.0 Collins 2013 74-88 .457 3-East -22.0 Collins 2014 79-83 .488 2-East (T) -17.0 Collin	2000	94-68	.580	2-East	-1.0	Valentine
2003 66-95 .410 5-East -34.5 Howe 2004 71-91 .438 4-East -25.0 Howe 2005 83-79 .512 3-East (T) -7.0 Randolph 2006 97-65 .599 1-East +12.0 Randolph 2007 88-74 .543 2-East -1.0 Randolph 2008 89-73 .549 2-East -3.0 Randolph-Man 2009 70-92 .432 4-East -23.0 Manuel 2010 79-83 .488 4-East -18.0 Manuel 2011 77-85 .475 4-East -25.0 Collins 2012 74-88 .457 3-East -22.0 Collins 2013 74-88 .457 3-East -22.0 Collins 2014 79-83 .488 2-East (T) -17.0 Collins 2015 90-72 .556 1-East +7.0 Collins </td <td>2001</td> <td>82-80</td> <td>.506</td> <td>3-East</td> <td>-6.0</td> <td>Valentine</td>	2001	82-80	.506	3-East	-6.0	Valentine
2003 66-95 .410 5-East -34.5 Howe 2004 71-91 .438 4-East -25.0 Howe 2005 83-79 .512 3-East (T) -7.0 Randolph 2006 97-65 .599 1-East +12.0 Randolph 2007 88-74 .543 2-East -1.0 Randolph 2008 89-73 .549 2-East -3.0 Randolph-Man 2009 70-92 .432 4-East -23.0 Manuel 2010 79-83 .488 4-East -18.0 Manuel 2011 77-85 .475 4-East -25.0 Collins 2012 74-88 .457 3-East -22.0 Collins 2013 74-88 .457 3-East -22.0 Collins 2014 79-83 .488 2-East (T) -17.0 Collins 2015 90-72 .556 1-East +7.0 Collins </td <td>2002</td> <td>75-86</td> <td>.466</td> <td>5-East</td> <td>-26.5</td> <td>Valentine</td>	2002	75-86	.466	5-East	-26.5	Valentine
2004 71-91 .438 4-East -25.0 Howe 2005 83-79 .512 3-East (T) -7.0 Randolph 2006 97-65 .599 1-East +12.0 Randolph 2007 88-74 .543 2-East -1.0 Randolph 2008 89-73 .549 2-East -3.0 Randolph-Man 2009 70-92 .432 4-East -23.0 Manuel 2010 79-83 .488 4-East -18.0 Manuel 2011 77-85 .475 4-East -25.0 Collins 2012 74-88 .457 4-East -24.0 Collins 2013 74-88 .457 3-East -22.0 Collins 2014 79-83 .488 2-East (T) -17.0 Collins 2015 90-72 .556 1-East +7.0 Collins 2016 87-75 2.537 2-East -8.0 Collin						
2005 83-79 .512 3-East (T) -7.0 Randolph 2006 97-65 .599 1-East +12.0 Randolph 2007 88-74 .543 2-East -1.0 Randolph 2008 89-73 .549 2-East -3.0 Randolph-Man 2009 70-92 .432 4-East -23.0 Manuel 2010 79-83 .488 4-East -18.0 Manuel 2011 77-85 .475 4-East -25.0 Collins 2012 74-88 .457 4-East -24.0 Collins 2013 74-88 .457 3-East -22.0 Collins 2014 79-83 .488 2-East (T) -17.0 Collins 2014 79-83 .488 2-East (T) -17.0 Collins 2015 90-72 .556 1-East +7.0 Collins 2016 87-75 2.537 2-East -8.0 <td< td=""><td></td><td></td><td></td><td></td><td></td><td></td></td<>						
2006 97-65 .599 1-East +12.0 Randolph 2007 88-74 .543 2-East -1.0 Randolph 2008 89-73 .549 2-East -3.0 Randolph-Man 2009 70-92 .432 4-East -23.0 Manuel 2010 79-83 .488 4-East -18.0 Manuel 2011 77-85 .475 4-East -25.0 Collins 2012 74-88 .457 4-East -24.0 Collins 2013 74-88 .457 3-East -22.0 Collins 2014 79-83 .488 2-East (T) -17.0 Collins 2014 79-83 .488 2-East (T) -17.0 Collins 2015 90-72 .556 1-East +7.0 Collins 2016 87-75 2.537 2-East -8.0 Collins 2017 70-92 .432 4-East -27.0 Col						
2007 88-74 .543 2-East -1.0 Randolph 2008 89-73 .549 2-East -3.0 Randolph-Man 2009 70-92 .432 4-East -23.0 Manuel 2010 79-83 .488 4-East -18.0 Manuel 2011 77-85 .475 4-East -25.0 Collins 2012 74-88 .457 4-East -24.0 Collins 2013 74-88 .457 3-East -22.0 Collins 2014 79-83 .488 2-East (T) -17.0 Collins 2015 90-72 .556 1-East +7.0 Collins 2016 87-75 2.537 2-East -8.0 Collins 2017 70-92 .432 4-East -27.0 Collins						•
2008 89-73 .549 2-East -3.0 Randolph-Man 2009 70-92 .432 4-East -23.0 Manuel 2010 79-83 .488 4-East -18.0 Manuel 2011 77-85 .475 4-East -25.0 Collins 2012 74-88 .457 4-East -24.0 Collins 2013 74-88 .457 3-East -22.0 Collins 2014 79-83 .488 2-East (T) -17.0 Collins 2015 90-72 .556 1-East +7.0 Collins 2016 87-75 2.537 2-East -8.0 Collins 2017 70-92 .432 4-East -27.0 Collins						<u>'</u>
2009 70-92 .432 4-East -23.0 Manuel 2010 79-83 .488 4-East -18.0 Manuel 2011 77-85 .475 4-East -25.0 Collins 2012 74-88 .457 4-East -24.0 Collins 2013 74-88 .457 3-East -22.0 Collins 2014 79-83 .488 2-East (T) -17.0 Collins 2015 90-72 .556 1-East +7.0 Collins 2016 87-75 2.537 2-East -8.0 Collins 2017 70-92 .432 4-East -27.0 Collins						•
2010 79-83 .488 4-East -18.0 Manuel 2011 77-85 .475 4-East -25.0 Collins 2012 74-88 .457 4-East -24.0 Collins 2013 74-88 .457 3-East -22.0 Collins 2014 79-83 .488 2-East (T) -17.0 Collins 2015 90-72 .556 1-East +7.0 Collins 2016 87-75 2.537 2-East -8.0 Collins 2017 70-92 .432 4-East -27.0 Collins						· ·
2011 77-85 .475 4-East -25.0 Collins 2012 74-88 .457 4-East -24.0 Collins 2013 74-88 .457 3-East -22.0 Collins 2014 79-83 .488 2-East (T) -17.0 Collins 2015 90-72 .556 1-East +7.0 Collins 2016 87-75 2.537 2-East -8.0 Collins 2017 70-92 .432 4-East -27.0 Collins						
2012 74-88 .457 4-East -24.0 Collins 2013 74-88 .457 3-East -22.0 Collins 2014 79-83 .488 2-East (T) -17.0 Collins 2015 90-72 .556 1-East +7.0 Collins 2016 87-75 2.537 2-East -8.0 Collins 2017 70-92 .432 4-East -27.0 Collins						
2013 74-88 .457 3-East -22.0 Collins 2014 79-83 .488 2-East (T) -17.0 Collins 2015 90-72 .556 1-East +7.0 Collins 2016 87-75 2.537 2-East -8.0 Collins 2017 70-92 .432 4-East -27.0 Collins						
2014 79-83 .488 2-East (T) -17.0 Collins 2015 90-72 .556 1-East +7.0 Collins 2016 87-75 2.537 2-East -8.0 Collins 2017 70-92 .432 4-East -27.0 Collins						
2015 90-72 .556 1-East +7.0 Collins 2016 87-75 2.537 2-East -8.0 Collins 2017 70-92 .432 4-East -27.0 Collins						
2016 87-75 2.537 2-East -8.0 Collins 2017 70-92 .432 4-East -27.0 Collins						
2017 70-92 .432 4-East -27.0 Collins						
				4-East	-27.0	Collins
TOTALS 4,285-4,647 .480	TOTALS	4,285-4,647	.480			

ALL-TIME WIN-LOSS BREAKDOWN

					vs. NL	vs. NL	vs. NL	vs. AL	vs. AL	vs. AL		Extra	DHs
Year	Home	Road	Day	Night	East	Cent	West	East	Cent	West	1-Run	Inn.	W-L-S Overall
1962	22-58	18-62	24-62	16-58	_	_	_	_	_	_	19-39	4-13	3-17-10 40-120
1963	34-47	17-64	32-60	19-51	_	_	_	_	_	_	18-32	8-4	3-6-10 51-111
1964	33-48	20-61	28-58	25-51	_	_	_	_	_	_	17-30	3-6	4-12-6 53-109
1965	29-52	21-60	29-57	25-51	_	_	_	_	_	_	20-32	8-6	5-11-8 50-112
1966	32-49	34-46	34-47	32-48							25-24	5-7	5-6-12 66-95
1967	36-42	25-59	28-42	33-59	_	_	_	_	_	_	24-30	9-9	4-8-13 61-101
1968	32-49	41-40	30-43	43-47	_	_	_	_	_	_	26-37	2-13	2-9-11 73-89
1969	52-30	48-32	45-30	55-32	57-33	_	43-29	_	_	_	41-23	10-6	11-3-8 100-62
1970	44-38	39-41	41-30	42-49	50-40	_	33-39	_	_	_	24-27	9-11	3-2-8 83-79
1971	44-37	39-42	32-38	51-41	49-41	_	34-38	_	_	_	31-27	13-9	4-2-5 83-79
1972	41-37	42-36	33-32	50-41	48-36	_	35-37	_	_	_	33-15	7-6	3-1-6 83-73
1973	43-38	39-41	28-34	54-45	48-41	_	34-38	_	_	_	31-32	7-12	2-3-8 82-79
1974	36-45	35-46	37-32	34-59	39-51	_	32-40	_	_	_	17-36	4-16	2-11-5 71-91
1975	42-39	40-41	30-33	52-47	40-50	_	42-30	_	_	_	23-29	8-10	1-7-6 82-80
1976	45-37	41-39	40-31	46-45	47-43	_	39-33	_	_	_	30-30	3-8	1-2-6 86-76
1977	35-44	29-54	29-36	35-62	34-56	_	30-42	_	_	_	18-28	7-5	1-6-9 64-98
1978	33-47	33-49	24-39	42-57	37-53	_	29-43	_	_	_	27-35	8-17	1-3-8 66-96
1979	28-53	35-46	28-38	35-61	33-57	_	30-42	_	_	_	24-35	7-12	2-8-9 63-99
1980	38-44	29-51	31-41	36-54	41-49	_	26-46	_	_	_	26-34	8-13	2-4-6 67-95
1981	24-27	17-35	22-20	19-42	27-32	_	14-30	_	_	_	14-12	6-1	0-2-3 41-62
1982	33-48	32-49	25-27	40-70	37-53	_	28-44	_	_	_	23-31	7-9	0-5-6 65-97
1983	41-41	27-53	23-28	45-66	40-50	_	28-44	_	_	_	28-29	12-4	4-2-5 68-94
1984	48-33	42-39	25-32	65-40	46-44	_	44-28	_	_	_	29-20	11-1	4-3-2 90-72
1985	51-30	47-34	36-25	62-39	52-38	_	46-26	_	_	_	33-31	12-10	2-1-2 98-64
1986	55-26	53-28	42-19	66-35	59-31	_	49-23	_	_	_	29-20	13-10	4-1-4 108-54
1987	49-32	43-38	27-29		53-37	_	39-33	_	_		29-23	5-11	2-0-1 92-70
1988	56-24	44-36		66-40		_	43-27	_	_	_	31-21	9-5	2-0-1 100-60
1989	51-30	36-45	24-32	63-43		_	39-33	_	_	_	22-30	8-10	2-1-0 87-75
1990	52-29	39-42	31-26	60-45		_	40-32	_	_	_	23-28	5-5	2-2-3 91-71
1991	40-42	37-42	24-29	53-55		_	33-39	_	_	_	20-29	8-8	0-0-3 77-84
1992	41-40	31-50	21-27		34-56	_	38-34				24-30	4-9	1-2-2 72-90
1993	28-53	31-50	21-38		30-48	_	29-55	_	_	_	19-35	8-7	0-1-2 59-103
1994	23-30	32-28	18-18		15-21	21-14	19-23	_	_	_	19-20	4-8	0-0-1 55-58
1995	40-32	29-43	17-23		27-25	21-24	21-26	_	_	_	21-24	9-7	1-0-0 69-75
1996	42-39	29-52	27-31		25-27	28-33	18-31	_	_	_	23-35	8-8	1-1-3 71-91
1997	50-31	38-43	37-26	51-48	29-19	34-21	18-26	7-8			21-27	11-7	0-1-3 88-74
1998	47-34	41-40	33-26	55-48		33-21	24-20	9-7	_	_	35-26	7-9	4-1-3 88-74
1999	49-32	48-34	32-23	65-43		33-18	25-19	12-6	_	_	27-19	6-5	1-0-1 97-66
	55-26	39-42	33-24	61-44	27-23	34-16	24-20	9-9	_	_	29-20	10-8	3-0-0 94-68
2001		38-43		60-46		15-21	14-18	10-8	_	_	30-20	10-10	0-0-0 82-80
	38-43	37-43	21-33	54-53	35-41	20-15	10-22	3-3	7-5		27-26	5-9	0-2-1 75-86
	34-46	32-49	21-33	45-65		17-22	17-14	0-6	/-S	5-4	15-28	1-6	0-3-0 66-95
	38-43	33-48	25-31	46-60		15-21	17-14	4-2	6-6	_	23-24	11-6	0-1-2 71-91
	48-33	35-46	26-26		38-36	20-21	20-12	3-3	_	2-7	21-24	8-6	0-0-1 83-79
	50-31	47-34	36-19		45-29	23-17	23-10	6-9	_	_	31-16	9-5	1-0-2 97-65
	41-40							3-3	2-4	3-0	22-15	7-8	0-0-0 88-74
	48-33							3-3 4-2	_	5-4	16-19	9-9	
	41-40							5-10	_	J-4	19-24	9-9 4-7	0-0-2 89-73
	47-34						14-21	6-3	— 7-2	_	25-30	7-9	1-1-0 79-83
2010				53-59				2-4	7-2 2-1	_ 5-4	21-28	7-9 7-7	1-3-0 77-85
	36-45							8-7	Z-I —		20-22	3-7	0-1-0 74-88
							17-19 17 16			_			
2013		41-40		43-54			17-16	4-0	7-9	_ 0.7	29-28	8-12	1-1-2 74-88
2014				48-61			14-18	2-2	_	9-7	26-29	7-8	0-0-2 79-83
	49-32			58-55			21-12	9-11	-	_	25-24	9-6	0-1-0 90-72
	44-37							2-2	10-6		25-22	8-5	0-1-1 87-75
	37-44												
Totals				670-288									3 4285-4647
2	276-218	3/ 1	615-176	31 19	932-192	4 1	302-135)/	41-33	1:	369-148	୪ 9	7-159-214

MONTHLY WIN-LOSS BREAKDOWN

Month	Most Wins	Fewest Wins	2017	Total
March	1-0 (2008)	0-1 (2003)	0-0	3-3
	1-1 (2000)	0-1 (2014)		
	1-0 (1998)			
April	16-8 (2006)	2-10 (1964)	10-14	576-559
	16-10 (2002)			
May	21-7 (1972)	8-21 (1977)	13-14	733-793-2
		8-18 (1979)		
June	21-7 (1990)	6-21 (1993)	14-14	727-807-1
July	21-7 (1985)	4-25 (1963)	11-13	732-777
	21-9 (1984)			
August	21-11 (1986)	5-24 (1982)	10-20	743-859
	21-10 (1969)			
September	23-7 (1969)	6-18 (1962)	12-16	712-801-2
October	5-0 (1986)	0-3 (2 Times)	0-1	59-48-2
	5-1 (1972)			

^{*1981, 1994} and 1995 low totals not reflected due to shortened season.

			1-0 LOSSES DECIDI	ED BY A HOME RUN
Date	Opponent	Inning	Opponent Batter	Mets Pitcher
7/10/63	vs. Los Angeles	8	Johnny Roseboro	Carl Willey
7/27/63	at Houston	8	Johnny Bateman	Roger Craig
9/2/63 (2)	vs. Cincinnati	1	Pete Rose	Jay Hook
5/5/65	vs. Philadelphia	6	Jim Bunning*	Warren Spahn
5/28/66	vs. Philadelphia	7	Bill White	Bob Friend
4/13/68	at Los Angeles	2	Ron Fairly	Don Cardwell
8/17/68	vs. Houston	6	Jimmy Wynn	Jim McAndrew
5/20/71	at Philadelphia	2	Deron Johnson	Gary Gentry
9/16/71	vs. Chicago	8	Juan Pizarro*	Tom Seaver
4/17/73	vs. Chicago	4	Rick Monday	Tom Seaver
6/7/74	at Houston	2	Lee May	Harry Parker
7/17/76	vs. Houston	1	Cesar Cedeño	Tom Seaver
7/28/76	vs. Pittsburgh	13	Richie Hebner	Ken Sanders
4/26/78	vs. Pittsburgh	11	Ed Ott	Bob Myrick
6/4/80	vs. St. Louis	10	Ken Reitz	Neil Allen
6/8/85	vs. St. Louis	9	Tommy Herr	Tom Gorman
9/11/85	vs. St. Louis	10	Cesar Cedeño	Jesse Orosco
7/28/90	vs. St. Louis	7	Willie McGee	David Cone
9/9/97	vs. Philadelphia	8	Rico Brogna	Dave Mlicki
6/16/03	at Florida	3	Ivan Rodriguez	Tom Glavine
9/18/03	vs. Montreal	3	Todd Zeile	Steve Trachsel
9/19/04	at Pittsburgh	3	Humberto Cota	Aaron Heilman
4/9/16	vs. Philadelphia	5	Ryan Howard	Bartolo Colon
9/14/16	at Washington	7	Wilson Ramos	Fernando Salas
* Pitcher				

HISTORY

HISTORICAL RECORDS

BATTING

GAMES PLAYED	HITS	SINGLES
Season	Individual, Game	Individual, Nine-Inning Game
162John Olerud, 1999	6Wilmer Flores	5 Dave Magadan
Felix Millan, 1975	vs. Chicago-NL, 7/3/16	vs. Houston, 7/24/87 (G2)
Career	Edgardo Alfonzo	Individual, Extra-Inning Game
1,853 Ed Kranepool	at Houston, 8/30/99	5 (two times)Jim Hickman
Consecutive	Individual, Season	at Atlanta, 9/30/64 (12 innings)
200José Reyes,	227Lance Johnson, 1996	Gary Carter
4/24/05-6/5/06	Individual, Season, Rookie	at Atlanta, 7/4/85 (19 innings)
AT-BATS	146Ty Wigginton, 2003	Team, Nine-Inning Game
Individual, Game	Individual, Career	18 at Atlanta, 8/7/71
11 Dave Schneck at St. Louis	1,777David Wright	Team, Extra-Inning Game 23at Atlanta, 7/4/85
9/11/74 (25 innings)	Team, Most in an Inning 10 vs. Atlanta, 8/18/09	(19 innings)
Individual, Season	(fourth inning)	Team, Most, Season
696José Reyes, 2005	Team, Nine-Inning Game	1.0871980
Individual, Season, Rookie	23 (twice)at Chicago, 5/26/64	,
573Ty Wigginton, 2003	at Colorado, 5/29/00	DOUBLES
Individual, Career	Team, Extra-Inning Game	Individual, Game
5,996David Wright	28at Atlanta, 7/4/85	3 (28 times)last, Yoenis Céspedes
Team, Nine-Inning Game	(19 innings)	at Miami, 8/3/15
49at Chicago-NL, 5/26/64	Team, Most, Season	Individual, Season
Team, Extra-Inning Game	1,5531999	44Bernard Gilkey, 1996
89vs. St. Louis,	Team, Fewest, Season*	Individual, Season, Rookie 36Ty Wigginton, 2003
9/11/74 (25 innings)	1,1681963	Individual, Career
Team, Season	HITTING STREAKS	390David Wright
5,6181996	Individual, Consecutive Games	Team, Most, Game
RUNS	30Moises Alou,	10at Montreal, 9/27/01
Individual, Game	8/23-9/26/07	Team, Most, Season
6Edgardo Alfonzo	Consecutive Games, Lefthander	3232006
at Houston, 8/30/99	23John Olerud,	
Individual, Season	7/19-8/9/98	TRIPLES
127 Carlos Beltrán, 2006	Consecutive Games, Rookie	Individual, Game
Individual, Season, Rookie	23 Mike Vail,	3
74Cleon Jones, 1966	8/22-9/15/75	at Montreal, 8/5/80
Individual, Career	Consecutive At-bats With a Hit	Individual, Season
949David Wright	9José Vizcaino, 4/23-4/25/96	21Lance Johnson, 1996
Team, Most in an Inning	Individual, Consecutive Games on	Individual, Season, Rookie 8Mookie Wilson, 1981
124/29/16 vs. San Francisco (third inning)	Road	Individual, Career
(for entire list see chart on page 189)	24José Reyes, 6/28-9/24/10	110José Reyes
Team, Game	Individual, Consecutive Games at	Team, Most, Nine-Inning Game
23 at Chicago, 8/16/87	Home	4vs. Chicago, 5/23/70
Team, Two Consecutive Games	22 Edgardo Alfonzo,	Team, Most, Extra-Inning Game
34at Chicago, 6/12-6/13/90	5/16-7/6/97	4vs. San Diego, 7/6/79
(Won 19-8 & 15-10)		(12 innings)
Team, Doubleheader		Team, Most, Season
24at Chicago, 6/13/90		492009
(Won 15-10 & 9-6)		
Team Markin A Cassas		

Team, Most In A Season

3 (13 times)	HOME RUNS	Individual, One Month (Total) 13 (twice) Dave Kingman, July, 1975	Individual, Leadoff, Season 7 (twice) Curtis Granderson, 2015
at Philadelphia, 4/117			
Ayenis Céspedes at Colorado, 8/21/15 Lucas Duda vs. San Diego, 7/29/15 Kirk Nieuwentus vs. Arizona, 7/29/15 Kirk Nieuwentus vs. Arizona, 7/29/15 Kirk Nieuwentus vs. Arizona, 7/29/12 Carlos Beltrán at Colorado, 5/12/11 José Reyes at Philadelphia, 8/15/06 Edgardo Alfonzo at Houston, 8/30/99 Gary Carter at San Diego, 9/3/85 Gary Carter at San Diego, 9/3/85 Calculeil Washington at Los Angeles, 6/22/80 Dave Kingman at Los Angeles, 6/22/80 Dave Kingman at Los Angeles, 6/22/80 Jim Hichman at Los Angeles, 6/22/80 Dave Kingman at Los Angeles, 6/22/80 Individual, Games Each Side of the Plate 21 times. Jast by Ascrubal Cabrera, vs. Philadelphia, 8/26/16 for entire list see chart on page 87) Individual, Three Consecutive Games with a home run (regular season) Sal, 8/2 & 8/3/62 Individual, Consecutive Games with a home run (regular season) Sal, 8/2 & 8/3/62 Individual, Consecutive Games with a home run (regular season) 6. Daniel Murphs 10/17/15/04 Individual, Consecutive Games with a home run (regular season) 6. Daniel Murphs 10/17/15/04 Individual, Consecutive Games with a home run (regular season) 6. Daniel Murphs 10/17/15/04 Individual, Consecutive Games with a home run (regular season) 6. Daniel Murphs 10/17/15/04 Individual, Consecutive Games with a home run (regular season) 6. Daniel Murphs 10/17/15/04 Individual, Consecutive Games with a home run (regular season) 6. Daniel Murphs 10/17/15/04 Individual, Consecutive Games with a home run (regular season) 6. Daniel Murphs 10/17/15/04 10/17/15/04 10/17/15/04 10/17/15/05/04 10/17/15/05/05/05/05/05/05/05/05/05/05/05/05/05			
at Colorado, 8/21/15 Lucaso Duda vs. San Diego, 7/29/15 Kirk Nieuwenhuis vs. Arizona, 7/28/12 Laby Davis at Arizona, 7/28/12 Carios Beltrán at Colorado, 6/12/11 José Reyes at Philadelphia, 8/15/06 Edgardo Alfonzo at Houston, 8/10/99 Gary Carter at San Diego, 9/28/5 Darryl Strawberry, 199 at Chicago, 8/8/85 Claudell Washington at Lo Sangeles, 6/4/76 Jim Hickman at Lo Sangeles, 6/4/76 Jim Kase e chart on page 87) Individual, Three Consecutive Games (Total) 6. — Frank Thomas, B/I, 8/2 & 8/3/62 Individual, Consecutive Games (Total) 6. — Frank Thomas, B/I, 8/2 & 8/3/62 Individual, Consecutive Games with a home run (postseason) 6. — Brank Hidalgo, 7/1-7/5/04 Individual, Consecutive Games with a home run (postseason) 6. — Brank Hidalgo, 7/1-7/5/04 Individual, Consecutive Games with a home run (postseason) 6. — Brank Thomas, B/I, 8/2 & 8/3/62 Individual, Consecutive Games with a home run (postseason) 6. — Brank Thomas, B/I, 8/2 & 8/3/62 Individual, Consecutive Games with a home run (postseason) 6. — Brank Thomas, B/I, 8/2 & 8/3/62 Individual, Consecutive Games with a home run (postseason) 6. — Brank Thomas, B/I, 8/2 & 8/3/62 Individual, Consecutive Games with a home run (postseason) 6. — Brank Thomas, B/I, 8/2 & 8/3/62 Individual, Consecutive Games with a home run (postseason) 6. — Brank Thomas, B/I, 8/2 & 8/3/62 Individual, Consecutive Games with a home run (postseason) 6. — Brank Thomas, B/I, 8/2 & 8/3/62 Individual, Consecutive Games with a home run (postseason) 6. — Brank Thomas, B/I, 8/2 & 8/3/62 Individual, Consecutive Games with a home run (postseason) 6. — Brank Thomas, B/I, 8/2 & 8/3/62 Individual, Consecutive Games with a home run (postseason) 6. — Brank Thomas, B/I, 8/2 & 8/3/62 Individual, Consecutive Games with a home run (postseason) 6. — Brank Thomas, B/I, 8/2 & 8/3/62 Individual, Fared Slams, Gam			•
Lucas Duda vs. San Diego, 7/29/15 Kirk Nieuwenhuis vs. Arizona, 7/12/15 Re Davis at Arizona, 7/28/12 Carlos Beltrán at Colorado, 5/12/11 José Reyes at Philadelphia, 8/15/06 Edigardo Alfonzo at Houston, 8/30/99 Gary Carter at San Diego, 9/3/85 Darryl Strawberry at Chicago, 8/5/85 Claudell Washington at Los Angeles, 6/2/80 Dave Kingman at Los Angeles, 6/2/80 Dave Kingman at Los Angeles, 6/2/80 Dave Kingman at St. Louis, 9/3/65 Individual, Career, 14 Home 21 Jim Hickman at St. Louis, 9/3/65 Individual, Career, 14 Home 22 Jimes Last by Asdrubal Cabrera, vs. Philadelphia, 8/26/16 (for entire list see chart on page 87) Individual, Three Consecutive Games (Total) 6Frank Thomas, Sindividual, Three Consecutive Games with a home run (regular season) 6Richard Hidalgo, 7/1-7/5/04 Individual, Consecutive Games with a home run (postseason) 6Angeles-NL, 5/11/6 Individual, Consecutive Games with a home run (postseason) 6Angeles-NL, 5/11/6 Individual, Consecutive Games with a home run (postseason) 6Angeles-NL, 5/11/6 Individual, Consecutive Games with a home run (postseason) 6Angeles-NL, 5/11/6 Individual, Consecutive Games with a home run (postseason) 6Angeles-NL, 5/11/6 Individual, Consecutive Games with a home run (postseason) 6Angeles-NL, 5/11/6 Individual, Consecutive Games with a home run (postseason) 6Angeles-NL, 5/11/6 Individual, Consecutive Games with a home run (postseason) 6Angeles-NL, 5/11/6 Individual, Consecutive Games with a home run (postseason) 6Angeles-NL, 5/11/6 Individual, Consecutive Games with a home run (postseason) 6Angeles-NL, 6/1/6 Individual, Game, 5/18/70, 6/18/18 Individual, Game, 5/18/70, 6/18/18 Individual, Consecutive Games with a home run (postseason) 6Angeles-NL, 6/17/6 Individual, First Major League At-Bat at (Licas, Bason, Rome 2 (Licas) _Angeles-NL, 5/11/6 Individual, Game, 5/18/70, 6/18/70 Individual, Game, 5/18/70 Indiv	·		-
vs. San Diego, 7/29/15 Kirk Nieuwenhuis vs. Arizona, 7/12/15 lke Davis at Arizona, 7/12/15 lke Davis at Arizona, 7/12/15 at Ar		Individual, Season, Righthander	
Kirk Nieuwenhuis vs. Arizona, 7/12/15 Ike Davis at Arizona, 7/12/1			
vs. Arizona, 7/12/15 Re Davis at Arizona, 7/28/12 Carlos Beltrán at Colorado, 5/12/11 José Reyes at Philadelphia, 8/15/06 Edgardo Alfonzo at Houston, 9/3/15 Darryl Strawberry at Chicago, 8/15/15 Claudell Washington at Los Angeles, 6/2/26 Dave Kingman at Los Angeles, 6/2/26 Dave Kingman at Los Angeles, 6/2/26 Individual, Game, Each Side of the Plate 21 times last by Asdrubal Cabrera, vs. Philadelphia, 8/26/16 (For entire list see chart on page 87) Individual, Two Consecutive Games (Total) Edmividual, Trace Consecutive Games (Total) Edmividual, Trace Consecutive Games (Total) Edmividual, Consecutive Games with a home run (regular season) 5 Frank Thomas, 8/18/28 8/3/62 Individual, Consecutive Games with a home run (regular season) 5 Philadelphia, 8/12/6/6 Individual, Consecutive Games with a home run (postseason) 5 Philadelphia (Flores-2, William) 6 Daniel Murphy, 10/13/15-10/21/15 Individual, Consecutive Games with a home run (postseason) 6 Daniel Murphy, 10/13/15-10/21/15 Individual, Consecutive Games with a home run (postseason) 6 Daniel Murphy, 10/13/15-10/21/15 Individual, Consecutive Games with a home run (postseason) 6 Daniel Murphy, 10/13/15-10/21/15 Individual, Consecutive Games with a home run (postseason) 6 Daniel Murphy, 10/13/15-10/21/15 Individual, Consecutive Games with a home run (postseason) 6 Daniel Murphy, 10/13/15-10/21/15 Individual, Consecutive Games with a home run (postseas		Individual Season Lefthander	
Individual, Season, at Home 26			
at Airzona, 7/28/12 Carlos Beltrán at Colorado, 5/12/11 José Reyes at Philadelphia, 8/15/06 Edgardo Alfonzo at Houston, 8/30/99 Gary Carter at San Diego, 9/3/85 Darryl Strawberry at Chicago, 8/8/85 Claudell Washington at Los Angeles, 6/2/80 Dave Kingman at 1.0s Angeles, 6/2/80 Dave Kingman at St. Louis, 9/3/65 Zlaudell Washington at Los Angeles, 6/4/76 Jim Hickman at St. Louis, 9/3/65 Limidividual, Gareer, Alfonzo Darryl Strawberry Individual, Gareer, Righthander 192 ————————————————————————————————————			
Carlos Beltrán at Colorado, 5/12/11 José Reyss at Philadelphia, 8/15/06 Edyardo Alfonzo at Houston, 8/30/09 Gary Carter at San Diego, 9/3/85 Claudell Washington at Los Angeles, 6/22/80 Dave Kingman at Los Angeles, 6/22/80 Jim Hickman at St. Louis, 9/3/65 Individual, Game, Each Side of the Plate 21 times	at Arizona, 7/28/12	Individual, Season, Rookie	
at Colorado, 5/12/11 José Reyes at Philadelphia, 8/15/06 Edgardo Alfonzo at Houston, 8/30/99 Gary Carter, 9/3-9/3/65 Individual, Gareer, at Home at Los Angeles, 6/2/80 Dave Kingman at St. Louis, 9/3/65 Jim Hickman at St. Louis, 9/3/65 Individual, Gareer, Switch Hitter 192. — Howard Johnson Individual, Gareer, at Home 123. — Darryl Strawberry Individual, Career, on the Road 129. — Darryl Strawberry Individual, Gareer, at Home 129. — Darryl Strawberry Individual, Gareer, and the me 129. — Darryl Strawberry Individual, Gareer, and the me 129. — Darryl Strawberry Individual, Gareer, and the me 129. — Darryl Strawberry Individual, Gareer, and the me 129. — Darryl Strawberry Individual, Gareer, and the me 129. — Darryl Strawberry Individual, Gareer, and the me 129. — Darryl Strawberry Individual, Gareer, and the me 129. — Darryl Strawberry Individual, Career, me 129. — Darryl Strawberry Individual, Career, on the Road 129. — Darryl Strawberry Individual, Career, and the me 129. — Darryl Strawberry Individual, Career, on the Road 129. — Darryl Strawberry Individual, Career, on the Road 129. — Darryl Strawberry Individual, Career, on the Road 129. — Darryl Strawberry Individual, Career 180. — Mike Piazza Individual, Gareer 181. — Mark Terrell 190. — Mike Piazza Individual, Career 191. — Mike Piazza Individual, Career 192. — Mike Piazza Individual, Gareer 193. — Mary Strawberry Individual, Gareer 194. — Mike Piazza Individual, Gareer 195. — Mike Piazza Individual, Gareer 196. — Mike Piazza 197. — Mike Piazza 198. — Mike Piazza 199.			
at Philadelphia, 8/15/06 Edgardo Alfonzo at Houston, 8/30/99 Gary Carter at San Diego, 9/3/85 Darryl Strawberry at Chicago, 8/5/85 Claudeil Washington at Los Angeles, 6/22/80 Daw Kingman at Los Angeles, 6/2/80 Jim Hickman at St. Louis, 9/3/65 Individual, Gamee, Jim Hickman at S	at Colorado, 5/12/11		
at Philadelphia, 8/15/06 Edgardo Alfonzo at Houston, 8/30/95 Gary Carter at San Diego, 9/3/85 Darryl Strawberry at Chicago, 8/5/85 Claudell Washington at Los Angeles, 6/22/80 Dave Kingman at Los Angeles, 6/2/80 Dave Kingman at Los Angeles, 6/4/76 Jim Hickman at St. Louis, 9/3/65 Individual, Gareer, Switch Hitter 123. Darryl Strawberry Individual, Gareer, at Home 123. Darryl Strawberry Individual, Gareer, on the Road 129. Darryl Strawberry Individual, Gareer, on the Road 129. Darryl Strawberry Individual, Gareer, on the Road 129. Darryl Strawberry Individual, Walkoff, Career 4. Mike Piazza Kevin McReynolds, Hernar at Cincinanti, 5/1/88, fifth ir (Teufel-Hernandez-Strawb at Altanta, 7/27/86, third ir (Carter-Strawbarry-Mitz School) 6. Salve Kingman 1. San Diego, 7/1-7/504 1. Mike Piazza 1. Mi	José Reyes		
at Houston, 8/30/99 Gary Carter at San Diego, 9/3/85 Darryl Strawberry at Chicago, 8/5/85 Claudell Washington at Los Angeles, 6/2/80 Dave kingman at St. Louis, 9/3/65 Individual, Garee, on the Road 123 Darryl Strawberry Individual, Career, at Home 123 Darryl Strawberry Individual, Career, at Home 123 Darryl Strawberry Individual, Career, on the Road 129 Darryl Strawberry Individual, Career, Darryl Strawberry Individual, Career, On the Road 129 Darryl Strawberry Individual, Career, On the Road	•		
at Houston, 8/30/195 Gary Carter at San Diego, 9/3/85 Darryl Strawberry at Chicago, 8/5/85 Claudell Washington at Los Angeles, 6/22/80 Dave Kingman at Los Angeles, 6/2/78 Jim Hickman at Los Angeles, 6/4/76 Jim Hickman at St. Louis, 9/3/65 Individual, Game, Each Side of the Plate 21 times	•		-
at San Diego, 9/3/85 Darryl Strawberry at Chicago, 8/5/85 Claudell Washington at Los Angeles, 6/2/80 Dave Kingman at Los Angeles, 6/4/76 Jim Hickman at St. Louis, 9/3/65 Individual, Garee, Sumitch Hitter at Los Angeles, 6/4/76 Jim Hickman at St. Louis, 9/3/65 Individual, Game, Each Side of the Plate 21 times last by Asdrubal Cabrera, v. Philadelphia, 8/7/6/16 (for entire list see chart on page 87) Individual, Troe Consecutive Games (Total) Sindividual, Three Consecutive Games (Total) Sindividual, Consecutive Games with a home run (regular season) Sindividual, Consecutive Games with a home run (postseason) Sindividual, Consecutive at-bats and the state of the post of			
Darryl Strawberry at Chicago, 8/5/85 Claudell Washington at Los Angeles, 6/22/80 Dave Kingman at Los Angeles, 6/22/80 Dave Kingman at Los Angeles, 6/42/80 Jim Hickman at St. Louis, 9/3/65 Jim Hickman at St. Louis, 9/3/67 Jim Hickma	•		
at Chicago, 8/5/85 Claudell Washington at Los Angeles, 6/22/80 Dave Kingman at Los Angeles, 6/27/80 Jim Hickman at Los Angeles, 6/4/76 Jim Hickman at Los Angeles, 6/8/76 Jim Hickman at Los Angeles, 6/8/76 Jim Hickman at Los Angeles, 6/8/83 Individual, Game, Each Side of the Plate 21 times. last by Asdrubal Cabrera, vs. Philadelphia, 8/26/16 (for entire list see chart on page 87) Individual, Two Consecutive Games (Total) 6. Gary Carter, 9/3-9/4/85 Individual, Three Consecutive Games (Total) 6. Frank Thomas, 8/1, 8/2 & 8/3/62 Individual, Consecutive Games with a home run (regular season) 5. Richard Hidalgo, 7/1-7/5/04 Individual, Consecutive Games with a home run (postseason) 6. Daniel Murphy, 10/13/15-10/21/15 Individual, Consecutive at-bats 3, Many times last by Yoenis Cespedes, 8/21/15 Individual, First Major League At-Bat 4 times Mike Jacobs vs. Washington, 8/31/05 Kazuo Matsui at Atlanta, 7/6/63 (Ken Johnson) Atlanta, 6/6/04 242 Darvy Strawberry Individual, Career, at Home 123 Darryl Strawberry Individual, Gareer, at Home 124 Mike Piazza 160 Darryl Strawberry Individual, Walkoff, Career 162 Mike Piazza 160 Mike Piazza 170 Mik			
Claudell Washington at Los Angeles, 6/22/80 Dave Kingman at Los Angeles, 6/27/80 Jim Hickman at Los Angeles, 6/47/6 Jim Hickman at St. Louis, 9/3/65 Individual, Game, Each Side of the Plate 21 timeslast by Asdrubal Cabrera, vs. Philadelphia, 8/26/16 (for entire list see chart on page 87) Individual, Two Consecutive Games (Total) 6			
at Los Angeles, 6/27/80 Dave Kingman at Los Angeles, 6/47/6 Jim Hickman at Los Angeles, 6/47/6 Jim Hickman at St. Louis, 9/3/65 Jim	9 1		•
Individual, Career, at Home at Los Angeles, 6/4/76 Jim Hickman at St. Louis, 9/3/65 Individual, Game, Each Side of the Plate 21 times last by Asdrubal Cabrera, vs. Philadelphia, 8/26/16 (for entire list see chart on page 87) Individual, Two Consecutive Games (Total) 5			
at Los Angeles, 6/4/76 Jim Hickman at St. Louis, 9/3/65 Individual, Game, Each Side of the Plate 21 times. Last by Ascrubal Cabrera, vs. Philadelphia, 8/26/16 (for entire list see chart on page 87) Individual, Two Consecutive Games (Total) 5. — Gary Carter, 9/3-9/4/85 Individual, Three Consecutive Games (Total) 6. — Frank Thomas, 8/1, 8/2 & 8/3/62 Individual, Consecutive Games with a home run (regular season) 7/1-7/5/04 Individual, Consecutive Games with a home run (postseason) 6. — Daniel Murphy, 10/1/3/15-10/21/15 Individual, Consecutive Games with a home run (postseason) 6. — Daniel Murphy, 10/1/3/15-10/21/15 Individual, Pitcher, Game 2 (twice) — Noah Syndergaard at Los Angeles-NL, 5/11/16 Walt Terrell at Chicago, 8/6/83 Individual, First Major League At-Bat 4 times — Mike Jacobs vs. Washington, 8/33/05 Kazuo Matsui at Atlanta, 6/6/04 Team, Grand Slams, Pitcher (Twice) — Jack Hamilton vs. St. Louis, 5/2/067 (Al Jackson) Carl Willey vs. Houston, 7/15/6/3 (Ken Johnson) Team, Grand Slams, Pitcher (Twice) — Jack Hamilton vs. St. Louis, 5/2/067 (Al Jackson) Carl Willey vs. Houston, 7/15/6/3 (Ken Johnson) Team, Grand Slams, Pitcher (Twice) — Jack Hamilton vs. St. Louis, 5/2/067 (Al Jackson) Carl Willey vs. Houston, 7/15/63 (Ken Johnson) Team, Grand Slams, Season 10dividual, First Major League At-Bat 4 times — Mike Jacobs vs. Washington, 8/33/05 Kazuo Matsui at Atlanta, 6/6/04	3 .		,
Jim Hickman at St. Louis, 9/3/65 Individual, Game, Each Side of the Plate 21 times last by Asdrubal Cabrera, vs. Philadelphia, 8/26/16 (for entire list see chart on page 87) Individual, Two Consecutive Games (Total) 5 Gary Carter, 9/3-9/4/85 (Individual, Three Consecutive Games (Total) 6 Frank Thomas, 8/1, 8/2 & 8/3/62 Individual, Consecutive Games with a home run (regular season) 5 Richard Hidalgo, 7/1-7/5/04 (Individual, Consecutive Games with a home run (postseason) 6 Daniel Murphy, 10/13/15-10/21/15 (Individual, Consecutive at-bats 3, Many times Daniel Murphy, 10/13/15-10/21/15 (Individual, Pitcher, Game 2 (twice) Noah Syndergaard at Los Angeles-NL, 5/11/16 Walt Terrell at Chicago, 8/6/83 (Individual, First Major League At-Bat 4 times Mike Jacobs vs. Washington, 8/3/105	•		
at St. Louis, 9/3/65 Individual, Game, Each Side of the Plate 21 times last by Asdrubal Cabrera, vs. Philadelphia, 8/26/16 Iffor entire list see chart on page 87) Individual, Two Consecutive Games (Total) 5 Gary Carter, 9/3-9/4/85 Individual, Three Consecutive Games (Total) 6 Frank Thomas, 8/1, 8/2 & 8/3/62, Individual, Consecutive Games (Total) 6 Richard Hidalgo, 7/1-7/5/04 Individual, Consecutive Games with a home run (regular season) 6 Daniel Murphy, 10/13/15-10/21/15 Individual, Consecutive Games with a home run (postseason) 6 Daniel Murphy, 10/13/15-10/21/15 Individual, Consecutive Games with a home run (postseason) 6 Daniel Murphy, 10/13/15-10/21/15 Individual, Pitcher, Game 2 (twice) Noah Syndergaard at Los Angeles-NL, 5/1/16 Individual, Pitcher, Game 2 (twice) Noah Syndergaard at Los Angeles-NL, 5/1/16 Individual, First Major League At-Bat 4 times Mike Jacobs vs. Washington, 8/3/105 Kazuo Matsui at Atlanta, 6/6/04 Individual, First Major League At-Bat 4 times Mike Jacobs vs. Washington, 8/3/105 Kazuo Matsui at Atlanta, 6/6/04 Individual, Career, Designated Hitter 9 Mike Piazza Individual, 1-0 Games Decided by a Home Run (Morteal, 5/18/70, eighth ir (Carter-Strawberry-Mita at Atlanta, 7/27/86, third ir (Carter-Strawberry-Mita at San Diego, 7/20/74, ffth in (Carter-Strawberry-Mita at Atlanta, 7/21/86, fith in (Carter-Strawberry-Mita at Atlanta, 7/27/86, birn in (Carter-Strawberry-Mita at Atlanta, 7/21/86, page	•		third inning (Strawberry
Individual, Game, Each Side of the Plate Individual, Walkoff, Career Mike Piazza Kevin McReynolds, Cleon Jones, Chris Jones Individual, Two Consecutive Games Individual, Career, Designated Hitter Simple of Mike Piazza Individual, Three Consecutive Games (Total) Individual, Three Consecutive Games S/1, 8/2 & 8/3/62 Individual, Consecutive Games with a home run (regular season) Simple of Mike Piazza Individual, Consecutive Games with a home run (postseason) Individual, Consecutive Games with a home run (postseason) Individual, Consecutive Games with a home run (postseason) Individual, Game Slams, Game Individual, Grand Slams, Season Individual, Grand Slams, Season Individual, Grand Slams, Game Individual, Grand Slams, Career Individual, Grand Slams, Career Individual, Grand Slams, Game Individual, Grand S			McReynolds-Hernandez
Each Side of the Plate 21 times last by Asdrubal Cabrera, vs. Philadelphia, 8/26/16 (for entire list see chart on page 87) Individual, Two Consecutive Games (Total) 5 Gary Carter, 9/3-9/4/85 Individual, Three Consecutive Games (Total) 6 Frank Thomas, 8/1, 8/2 & 8/3/62 Individual, Consecutive Games with a home run (regular season) 7/1-7/5/04 Individual, Consecutive Games with a home run (postseason) 6 Daniel Murphy, 10/13/15-10/21/15 Individual, Consecutive Games with a home run (postseason) 6 Daniel Murphy, 10/13/15-10/21/15 Individual, Consecutive Games with a home run (postseason) 6 Daniel Murphy, 10/13/15-10/21/15 Individual, Pitcher, Game 2 (twice) Noah Syndergaard at Los Angeles-NL, 5/11/16	·		at Cincinnati, 5/1/88, fifth inning
4 Milke Plazza vs. Philadelphia, 8/26/16 (for entire list see chart on page 87) Individual, Two Consecutive Games (Total) 5. Gary Carter, 9/3-9/4/85 Individual, Three Consecutive Games (Total) 6. Frank Thomas, 8/1, 8/2 & 8/3/62 Individual, Consecutive Games with a home run (regular season) 7/1-7/5/04 Individual, Consecutive Games with a home run (postseason) 6. Daniel Murphy, 10/13/15-10/21/15 Individual, Consecutive at bots 3, Many times last by Yoenis Céspedes, 8/21/15 Individual, Pitcher, Game 2 (twice) Noah Syndergaard at Los Angeles-NL, 5/11/16 Individual, First Major League At-Bat 4 times Mike Jacobs vs. Washington, 8/31/05 Kazuo Matsui at Atlanta, 6/6/04 4 Mike Piazza (Legon Jones, Chris Jones Ch		· · · · · · · · · · · · · · · · · · ·	(Teufel-Hernandez-Strawberry)
vs. Philadelphia, 8/26/16 (for entire list see chart on page 87) Individual, Two Consecutive Games (Total) 5			at Atlanta, 7/27/86, third inning
Individual, Two Consecutive Games (Total) 5. Gary Carter, 9/3-9/4/85 Individual, Three Consecutive Games (Total) 6. Frank Thomas, 8/1, 8/2 & 8/3/62 Individual, Consecutive Games with a home run (regular season) 7/1-7/5/04 Individual, Consecutive Games with a home run (postseason) 6. Daniel Murphy, 10/13/15-10/21/15 Individual, Consecutive Games with a home run (postseason) 6. Mary Three Consecutive Games with a home run (postseason) 6. Mary Three Consecutive Games with a home run (postseason) 6. Mary Three Consecutive Games with a home run (postseason) 6. Mary Three Consecutive Games with a home run (postseason) 6. Mary Three Consecutive Games with a home run (postseason) 6. Mary Three Consecutive Games with a home run (postseason) 6. Mary Three Consecutive Games with a home run (postseason) 6. Mary Three Consecutive Games with a home run (postseason) 6. Mary Three Consecutive Games with a home run (postseason) 6. Mary Three Consecutive Games with a home run (postseason) 6. Mary Three Consecutive Games with a home run (postseason) 6. Mary Three Consecutive Games with a home run (postseason) 6. Mary Three Consecutive Games with a home run (postseason) 6. Mary Three Consecutive Games with a home run (postseason) 6. Mary Three Consecutive Games with a home run (postseason) 7/15/10/15/10/21/15 Individual, Consecutive Games with a Home Run 1			(Carter-Strawberry-Mitchell)
Individual, Two Consecutive Games (Total) 5		·	at San Diego, 7/20/74, fifth inning
Individual, Three Consecutive Games (Total) 6. Frank Thomas, 8/1, 8/2 & 8/3/62 Individual, Consecutive Games with a home run (regular season) 6. Richard Hidalgo, 7/1-7/5/04 Individual, Consecutive Games with a home run (postseason) 6. Daniel Murphy, 10/13/15-10/21/15 Individual, Consecutive at-bats 3, Many times			(Theodore-Staub-Jones)
Individual, Three Consecutive Games (Total) 6. Frank Thomas, 8/1, 8/2 & 8/3/62 Individual, Consecutive Games with a home run (regular season) 6. Maindividual, Consecutive Games with a home run (postseason) 6. Daniel Murphy, 10/13/15-10/21/15 Individual, Consecutive at-bats 3, Many times. Say 101/3/15-10/21/15 Individual, Pitcher, Game 2 (twice) Noah Syndergaard at Los Angeles-NL, 5/11/16 Individual, First Major League At-Bat 4 times Miske Jacobs vs. Washington, 8/31/05 Kazuo Matsui at Atlanta, 6/6/04 Individual, First Major League Matsui at Atlanta, 6/6/04 Individual, Garand Slams, Poteche (for 1-0 wins by a HR, see page 174) (for 1-0 w			at Montreal, 5/18/70, eighth inning
Individual, Three Consecutive Games (Total) 6	•		(Marshall-Foy-Grote)
Individual, Three Consecutive Games (Total) 6		-	• • • • • • • • • • • • • • • • • • • •
Games (Total) 6. Frank Thomas, 8/1, 8/2 & 8/3/62 Individual, Consecutive Games with a home run (regular season) 6. Richard Hidalgo, 7/1-7/5/04 Individual, Consecutive Games with a home run (postseason) 6. Daniel Murphy, 10/13/15-10/21/15 Individual, Consecutive Games with a home run (postseason) 6. Daniel Murphy, 10/13/15-10/21/15 Individual, Consecutive at-bats 3, Many times	Individual. Three Consecutive		
Individual, Consecutive Games with a home run (regular season) 5			
Individual, Consecutive Games with a home run (regular season) 9/2/17 1.5/04 1.5/06/06 1.5/06/04 1.5/06/06 1.5/06/04 1.5/06/06 1.5/06/04 1.5/06/06 1.5/06/04 1.5/06/04 1.5/06/06 1.5/06/04 1.5/06/06 1.5/06/04 1.5/06/06/06/06/06/06/06/06/06/06/06/06/06/	* *		
Murphy, Céspes a home run (regular season) 5			
A home run (regular season) 5	Individual. Consecutive Games with		
for list see chart on page 416 Individual, Consecutive Games with a home run (postseason) S. Daniel Murphy, 10/13/15-10/21/15 Individual, Consecutive at-bats S. Many times last by Yoenis Céspedes, 8/21/15 Individual, Pitcher, Game 2 (twice) Noah Syndergaard at Los Angeles-NL, 5/11/16 Individual, First Major League At-Bat 4 times Mike Jacobs vs. Washington, 8/31/05 Kazuo Matsui at Atlanta, 6/6/04 Individual, Grand Slams, Season 3 (four times) Carlos Beltrán, 2006 Mike Piazza, 2000 Robin Ventura, 1999 John Milner, 1976 Individual, Grand Slams, Career 6 Mike Piazza Team, Grand Slams, Game 2 Mike Piazza Team, Grand Slams, Pitcher 1 (twice) Jacob Robin Ventura, 1999 John Milner, 1976 Mike Piazza 7/16-8/ Team, Consecutive Games with a Home Run 17 Most, Month 50 Most, Most		. ,	
Individual, Consecutive Games with a home run (postseason) 6			•
Individual, Consecutive Games with a home run (postseason) 6			
A home run (postseason) 6	Individual. Consecutive Games with		
And individual, Consecutive at-bats And individual, Consecutive at-bats And individual, Pitcher, Game Individual, First Major League At-Bat 4 times Walt Terrell at Chicago, 8/6/83 Individual, First Major League At-Bat 4 times Vs. Washington, 8/31/05 Kazuo Matsui at Atlanta, 6/6/04 Kazuo Matsui at Atlanta, 6/6/04 Individual, Grand Slams, Pitcher Itwice) Jack Hamilton vs. St. Louis, 5/20/67 (Al Jackson) Carl Willey vs. Houston, 7/15/63 (Ken Johnson) Team, Consecutive Games with a Home Run 21		·	
Individual, Consecutive at-bats 3, Many times. last by Yoenis Céspedes, 8/21/15 Individual, Pitcher, Game 2 (twice). Noah Syndergaard at Los Angeles-NL, 5/11/16			
Individual, Consecutive at-bats 3, Many times			The state of the s
As Many times	ndividual. Consecutive at-bats	•	
Yoenis Céspedes, 8/21/15 Individual, Pitcher, Game 2 (twice)Noah Syndergaard at Los Angeles-NL, 5/11/16			
Individual, Pitcher, Game 2 (twice)			
2 (twice)Noah Syndergaard at Los Angeles-NL, 5/11/16		· · · · · · · · · · · · · · · · · · ·	
at Los Angeles-NL, 5/11/16 Walt Terrell at Chicago, 8/6/83 Individual, First Major League At-Bat 4 times Vs. Washington, 8/31/05 Kazuo Matsui at Atlanta, 6/6/04 At Los Angeles-NL, 5/11/16 7/16/06 at Chicago (NL) Cliff Floyd and Carlos Beltrán Individual, Grand Slams, Pitcher 1 (twice) June, Team, Most, Month 50 Team, Most, Wonth 50 Team, Most, Wonth 50 Team, Fewest, Season 61			
Walt Terrell at Chicago, 8/6/83 Individual, First Major League At-Bat 4 times			
at Chicago, 8/6/83 Individual, First Major League At-Bat 4 timesMike Jacobs vs. Washington, 8/31/05 Kazuo Matsui at Atlanta, 6/6/04 Team Grand Slams, Pitcher 1 (twice)Jack Hamilton vs. St. Louis, 5/20/67 (Al Jackson) Carl Willey vs. Houston, 7/15/63 (Ken Johnson) Team Grand Slams, Season Team, Most, Season 224 Team, Fewest, Season* 61.			•
Individual, Grand Slams, Pitcher 4 timesMike Jacobs vs. Washington, 8/31/05 Kazuo Matsui at Atlanta, 6/6/04 Individual, Grand Slams, Pitcher 1 (twice)Jack Hamilton vs. St. Louis, 5/20/67 (Al Jackson) Carl Willey vs. Houston, 7/15/63 (Ken Johnson) Team Grand Slams, Pitcher 224 Team, Fewest, Season* 61		-	
4 timesMike Jacobs vs. Washington, 8/31/05 Kazuo Matsui at Atlanta, 6/6/04 A timesMike Jacobs vs. Louis, 5/20/67 (Al Jackson) Carl Willey vs. Houston, 7/15/63 (Ken Johnson) Team Grand Slars Season			2242017
vs. Washington, 8/31/05 Kazuo Matsui at Atlanta, 6/6/04 Team Grand Slave Season		• •	
Kazuo Matsui 7/15/63 (Ken Johnson) at Atlanta, 6/6/04 Team Grand Slave Season			611980
at Atlanta, 6/6/04			
= ieam. Grang Siams, Season	at Atlanta, 6/6/04		
Mike Fitzgerald 10 2006	Mike Fitzgerald		

at Philadelphia, 9/13/83 Benny Ayala vs. Houston, 8/27/74

102006

	HISTORICAL RECORDS	
RBI	STOLEN BASES	SACRIFICE HITS
Individual, Game	Individual, Game	Individual, Game
9Carlos Delgado	4 (four times)David Wright	3Livan Hernandez
at NY Yankees, 6/27/08 (G1)	at San Francisco, 5/14/09	at Florida, 4/11/09
Individual Rookie, Game	Roger Cedeño at Philadelphia, 5/14/99	vs. Houston, 7/24/87 (Game 1)
7Jermony Burnitz at Montreal, 8/5/93	Vince Coleman	Individual, Season
Individual, Consecutive Games	vs. Montreal, 6/23/93	24Felix Millan, 1974
15 Mike Piazza, 6/14-7/2/00	and at St. Louis, 6/26/92	Individual, Career
Individual, One Month	Individual, Consecutive Games With	85 (twice)Dwight Gooden
34Gary Carter, September, 1985	a Stolen Base	Jerry Koosman
Individual, Season	6 (three times)José Reyes, 8/21-8/26/07	Team, Most, Nine-Inning Game
124 (twice) Mike Piazza, 1999	José Reyes,	5at Atlanta, 7/18/09
David Wright, 2008	7/17-7/23/05	Team, Most, Extra-Inning Game 5 (two times)at Colorado,
Individual, Season, Lefthander	Vince Coleman,	4/26/95 (14 innings)
120Robin Ventura, 1999 Individual. Season. Rookie	5/1-5/8/91	vs. Pittsburgh,
74Darryl Strawberry, 1983	Individual, Season	8/10/92 (16 innings)
Individual, Career	78José Reyes, 2007	Team, Most, Season
956David Wright	Individual, Season, Rookie 24Mookie Wilson, 1981	1081973
Team, Most, Game	Individual, Consecutive	SLUGGING PERCENTAGE
22 at Chicago, 8/16/87	Without Being Caught	Season [†]
Team, Most, Season	33 Kevin McReynolds	.614Mike Piazza, 2000
8141999	6/7/87-4/9/89	Rookie [†]
TOTAL BASES	Individual, Career	.512Darryl Strawberry, 1983
Individual, Game	403José Reyes	Career!
16Edgardo Alfonzo at Houston,	Team, Most, Game	.542Mike Piazza
8/30/99 (3-HR, 2B, 2-1B)	7at San Francisco, 5/14/09 (Wright-4, Cora, Beltrán, Sheffield)	Team, High .4452006
Individual, Season	Team, Most Over Two	.4452006
334David Wright, 2008	Consecutive Games	SACRIFICE FLIES
Individual, Season, Switch Hitter	11 (three times)8/7-8/18/87	Individual, Game
319Howard Johnson, 1989	8/15-8/26/07	2 (27 times)last, Brandon Nimmo,
Individual, Season, Lefthander	5/14-5/15/09	9/6/17 vs. Philadelphia
327Lance Johnson, 1996	Team, Most, Season	Individual, Season
Individual, Career 2,945David Wright	2002007	15 (twice) Howard Johnson, 1991
Team, Most, Game	Team, Fewest, Season* 271973	Gary Carter, 1986 Individual, Career
51 at Philadelphia, 8/24/15	271973	65David Wright
Team, Most, Season	CAUGHT STEALING	Team, Most, Inning
2,4742006	Individual, Nine-Inning Game	3at Yankees (second), 6/24/05
EXTRA-BASE HITS	2 (34 times) last, José Reyes,	Team, Most, Game
	vs. Philadelphia, 9/15/07	4 (three times)at Yankees, 6/24/05
Individual, Game 4 (11 times)	Individual, Extra-Inning Game	vs. Philadelphia, 9/23/72
last by Yoenis Céspedes	3Lenny Randle at Montreal, 4/15/78 (11 innings)	at San Francisco, 7/26/67
at Philadelphia, 4/11/17	Team, Nine-Inning Game	Team, Most, Season
Individual, consecutive Games	4at Montreal, 8/3/79	591997
9Yoenis Céspedes, 4/15-4/29/16	Team, Extra-Inning Inning Game	
Individual, Season	4twice, last, at Pittsburgh,	
80 (twice) Carlos Beltrán, 2006	9/20/80	
Howard Johnson, 1989	Individual, Season	
Individual, Rookie, Season	21 (twice) José Reyes, 2007	
53Ty Wigginton, 2003	Lenny Randle, 1977	

100.....José Reyes

99......1980

Individual, Career

Team, Season

Ike Davis, 2010

Individual Career

Team, Most, Game

Team, Most, Season

658.....David Wright

15 at Philadelphia, 8/24/15

564.....2006

CTDIVEOUTC

STRIKEOUTS
Individual, Most, Game
5 (five times)Ryan Thompson vs. St. Louis, 9/29/93 (17 innings) Dave Kingman
vs. Houston, 5/28/82 Frank Taveras
vs. San Diego, 5/1/79 Ron Swoboda
vs. St. Louis (Game 1), 6/22/69
Ron Swoboda
at Houston, 4/15/68 (24 innings)
Individual, Most, Season
161David Wright, 2010
Individual, Most, Season, Lefthanded
151Curtis Granderson, 2015
Individual, Most, Career
1,292David Wright
Individual, Fewest, Season*
14Felix Millan, 1974
(585 plate appearances)
Most, Nine-Inning Game
19at St. Louis, 9/15/69
Team, Most, Extra-Inning Game
22vs. San Francisco, 5/31/64-G2 (23 innings)
Team, Most, Doubleheader
30vs. Washington, 10/3/15
Team, Most, Season
1,3842013
Team, Fewest, Season*
735 1974
7551574
WALKS
Individual, Nine-Inning Game
5Mike Baxter,
at San Diego, 8/4/12
Individual, Extra-Inning Game
5Vince Coleman vs. Pittsburgh,
8/10/92 (16 innings)
[†] Based on minimum 502 plate appearances !Based on minimum 1,500 plate appearances

WALKS (CONT.) Individual, Game, Intentional
3 (five times) last, David Wright, at Atlanta, 7/18/09
Individual, Season, Intentional
25Howard Johnson, 1988
Individual, Season
125John Olerud, 1999
Individual, Career
761David Wright
Team, Most, Game
16at Los Angeles, 6/29/62
Team, Most, Season
7171999
HIT BY PITCH
Individual, Game
2 (28 times)last, Lucas Duda
at Chicago-NL, 5/13/15
Individual, Season
14Lucas Duda, 2015
Individual, Career
45David Wright
Team, Most, Game

LEFT ON BASE

Team, Nine-Inning Game

Team, Most, Season

Team, Extra-Inning Game
25two times,
at St. Louis, 7/19/15 (17 innings)
vs. St. Louis, 9/11/74 (25 innings)

16 at Florida, 7/25/01

4.....vs. Philadelphia

682015

9/25/16

GIDP

GIDE
Individual, Most, Game
4Joe Torre vs. Houston, 7/21/75
Individual, Most, Season
27 Mike Piazza, 1999
Individual, Fewest, Season*
1Curtis Granderson, 2014
Team, Most, Nine Inning Game
5 (six times)last, vs. Arizona G1, 5/25/14
Team, most, extra-inning Game
6at San Francisco, 8/21/04
(12 innings)
Team, Most, Season
1491999
BATTING AVERAGE
Individual, Season†
.354John Olerud, 1998
Individual, Season† Righthander
.340Cleon Jones, 1969
Individual, Season [†] , Switch Hitter
.337José Reyes, 2011
Individual, Season†, Rookie
.307Hubie Brooks, 1981
Individual, Career!
.315John Olerud
Individual, Career!, Righthander
.296David Wright & Mike Piazza
Individual, Career!, Switch-Hitter
.286José Reyes
Team, Highest, Season
.2791999
Team, Lowest, Season*
.2191963
SHUTOUTS
Team, Most, Season
301963
Team, Most, Consecutive Games
Without Being Shutout
110 0/12/05 7/17/06

PINCH-HITTING

AT-BATS

ndividual, Most A	At-Bats, Season . Lenny Harris, 2001
•	Plate Appearances,
Season 94	Rusty Staub, 1983
ndividual, Most A	At-Bats, Career Ed Kranepool
Feam, Most At-Ba	ats, Season 1965
HITS	Consecutive Hits

8.....Rusty Staub, 6/11-6/26/83

Individual, Most Hits, Season 24.....Rusty Staub, 1983

HITS (CONT.)

(see chart on page 415) Team, Home Runs, Season

Individual, Most Hits, Career 90 Ed Kranepool
Team, Most Hits, Season
751993
HOME RUNS
Individual, Home Runs, Season
5Jordany Valdespin
Individual, Home Runs, Career

.....Mark Carreon

HOME RUNS (CONT.)

Team, Back-To-Back Home Runs
2 (twice)vs. San Francisco, 5/4/91
ninth inning (Sasser-Carreon)
at St. Louis, 5/11/97
ninth inning (Everett-Huskey)
Individual, RBI, Season
25Rusty Staub, 1983
Individual, RBI, Career
72Rusty Staub
Team, RBI
501983
DINIOUS SUITE AND A SE
PINCH-HITTING AVERAGE
Highest Detting Average Cooses

Highest Batting Average, Seaso	n
295	1976
owest Batting Average, Season	n*
152	2003

13......2016

HISTORY

PITCHING

GAMES	COMPLETE GAMES (CONT.)	SCORELESS STREAKS
Individual, Season	Team, Most, Season	Individual, Starter
92Pedro Feliciano, 2010	531976	32.2 inningsR.A. Dickey,
Individual, Season, Righthander	Team, Fewest, Season*	5/22-6/13/12
82Joe Smith, 2008	12014, 2015 & 2016	Individual, Reliever
Individual, Season, Rookie	INNUNICE DITCHED	27.2 inningsJesse Orosco,
76 Jeurys Familia, 2014	INNINGS PITCHED	7/22-8/24/83
Individual, Consecutive Games	Individual, Game	Individual, Rookie
Pitched	15 (twice)Rob Gardner (G2)	26.0 innings John Maine,
8Turk Wendell,	vs. Philadelphia, October, 2, 1965 Al Jackson	7/15-8/12/06
9/14-9/23/98	vs. Philadelphia, August 14, 1962	Team
Individual, Career	Individual, Season	42.0 innings9/23-9/28/69
695John Franco	290.2Tom Seaver, 1970	WINS
Individual, Career, Righthander 401Tom Seaver	Individual, Season, Lefthander	Individual, Season
40110111 Seaver	265.1Jon Matlack, 1974	25 Tom Seaver, 1969
PITCHERS USED	Individual, Season, Rookie	Individual, Season, Lefthanded
Team, Nine-Inning Game	263.2 Jerry Koosman, 1967	21 Jerry Koosman, 1976
10 9/20/12	Individual, Career	Individual, Season, Rookie
vs. Philadelphia	3,045.2Tom Seaver	19Jerry Koosman, 1968
Team, Extra-Inning Game	Individual, Career, Lefthander	Individual, Season,
109/22/16	2,544.2Jerry Koosman	Righthanded Rookie
vs. Philadelphia	2,544.2Jeffy Roosillan	17 Dwight Gooden, 1984
Team, Most Used In A Season	SHUTOUTS	Individual, Season, Reliever
29 (twice)	Individual, Season	14Roger McDowell, 1986
Team, Fewest Used In A Season*	8 Dwight Gooden, 1985	Individual, Season, Lefthanded Reliever
131963, 1976 & 1971	Individual, Season, Lefthanded	13Jesse Orosco, 1983
CTARTO	7 (twice) Jon Matlack, 1974	Individual, Consecutive Single
STARTS	Jerry Koosman, 1968	Season
Individual, Season	Individual, Season, Rookie	14Dwight Gooden,
36 (four times) Jack Fisher, 1965	7Jerry Koosman, 1968	5/30/85-8/25/85
Tom Seaver, 1970, 1973 and 1975	Individual, Consecutive	Individual, Consecutive Over
Individual, Season, Lefthander 35 (five times)	2 (15 times)last, Johan Santana vs. San Diego, 5/26/12 (9-0) &	Multiple Seasons
Frank Viola, 1990 & 1991	vs. St. Louis, 6/1/12 (8-0)	16Tom Seaver,
Jon Matlack, 1976	(for entire list see chart on page 102)	8/9/69-5/6/70
Jerry Koosman, 1973 & 1974	Individual. Career	Individual, Single Season
Individual, Season, Rookie	44Tom Seaver	Consecutive Starts
35Gary Gentry, 1969	Individual, Career, Lefthanded	8 (four times)Jacob deGrom 6/12/17-7/24/17
Individual, Career	26 (twice)Jerry Koosman	Bobby Jones
395Tom Seaver	Jon Matlack	4/30/97-6/9/97
Individual, Career, Lefthander	Team, Most, Season	David Cone, 8/23/88-9/30/88
346Jerry Koosman	281969	Tom Seaver, 8/26/69-9/27/69
COMPLETE GAMES	Team, Fewest, Season*	Individual, Consecutive to Start the
Individual, Season	41962	Season
21Tom Seaver, 1971	Both Games of Doubleheader	10 Terry Leach, 5/22/87-8/11/87
Individual, Season, Lefthander	1at Pittsburgh,	Individual, Career
17 (twice)Jerry Koosman,	9/12/69 (1-0 & 1-0)	198Tom Seaver
1976 & 1968	Team, Consecutive	Individual, Career, Lefthanded
Individual, Season, Rookie	49/24-9/28/69 Team. 1-0 Shutouts Won	140Jerry Koosman
18Tom Seaver, 1967	91969	Individual, Highest Winning Percentage
Individual, Career	J1969	.870David Cone, 1988 (20-3)
171Tom Seaver		Team, Pitchers With 10+ Wins
Individual, Career, Lefthander		61986
108Jerry Koosman		
Individual, Consecutive		
8 (twice) Jerry Koosman		

8 (twice).....Jerry Koosman

7/15/76-8/21/76 Tom Seaver 8/26/69-9/27/69

LOSSES	HITS ALLOWED	RUNS ALLOWED (CONT.)
Individual, Season	Individual, Fewest, Game	Team, Most, Season
24 (twice)Roger Craig, 1962	0Johan Santana	9481962
Jack Fisher, 1965	vs. St. Louis. 6/1/12	Team. Most Earned. Season
Individual, Season, Lefthanded	Individual, Most, Game	8011962
20 (3x)Jerry Koosman, 1977	15Tom Seaver	Team, Fewest, Season*
Al Jackson, 1962 and 1965	at Philadelphia, 5/25/76	4991968
Individual, Season, Reliever	Individual, Most, Season	Team. Fewest Earned. Season*
13Skip Lockwood, 1978	261Roger Craig, 1962	4491968
Individual, Season, Rookie	Individual, Most, Season, Rookie	
20Al Jackson, 1962	244Al Jackson, 1962	HOME RUNS ALLOWED
Individual, Consecutive,	Individual, Most, Career	Individual, Back-To-Back-To-Back,
Single Season	2,431Tom Seaver	Inning
18Roger Craig,	Team, Most, Game	3last,
5/4/63-8/4/63	27at Philadelphia, 6/11/85	Bartolo Colón, April 13, 2014 at Los Angeles-AL (Trout, Pujols, Ibanez)
Individual, Consecutive Multiple Seasons	Team, Most, Season*	Team, Back-To-Back-To-Back, Inning
27Anthony Young,	1,5771962	(More Than One Pitcher)
5/6/92-7/24/93	Team, Fewest Season* 1,2171969	3vs. St. Louis, 7/18/64
Individual, Career	1,2171969	(Boyer and White off Bill Wakefield
137Jerry Koosman	RUNS ALLOWED	and McCarver off Carl Willey)
Individual, Career, Righthanded	Individual, Earned, Game	Individual, Most, Inning
124Tom Seaver	11 (three times)Craig Anderson	4 Steve Trachsel, vs. San Diego,
Team, Most, Season	vs. Los Angeles, 8/26/62	5/17/01, third inning (Arias/
1201962	Jack Fisher	Henderson/Klesko/Trammell)
Team, Fewest Season*	at San Francisco (G1), 6/3/67 . Orlando Hernandez	Individual, Game
541986	at Philadelphia, 8/15/06	5 Roger Craig vs. San Francisco, May 4, 1963
SAVES	Individual, Earned Game	Individual, Season
	11Orlando Hernandez	35Roger Craig, 1962
Individual, Consecutive Appearances	at Philadelphia, 8/15/06	Individual, Rookie, Season
14Jeurys Familia, 6/21/16-7/26/16	Individual, Season	24Gary Gentry, 1969
Individual, Consecutive To Begin	137Jay Hook, 1962	Individual, Career
Mets Career	Individual, Earned, Season	212Tom Seaver
16Francisco Rodriguez, 2009	117Roger Craig, 1962	Team, Most, Game
Individual, Consecutive,	Individual, Rookie, Season	7 (three times)at Washington,
One Season	132Al Jackson, 1962	4/30/17
36Jeurys Familia,	Individual, Rookie, Earned, Season	at Chicago, 6/11/67 (G2)
4/5/16-7/26/16	113Al Jackson, 1962	at Philadelphia, 9/8/98
Individual, Consecutive, Career	Individual, Career	Team, Most, Season
52Jeurys Familia,	994Jerry Koosman	2202017
8/1/15-7/26/16	Team, Most, Inning	Team, Fewest, Season* 781988
Individual, Season	11 (five times)at Colorado	761380
51Jeurys Familia, 2016 Individual, Season, Lefthanded	4/27/12 (fifth inning) at Atlanta,	
40Billy Wagner, 2006	4/7/04 (fourth inning)	
Individual, Rookie	at San Diego,	
17Roger McDowell, 1985	4/1/97 (sixth inning)	
Individual, Career	vs. Houston,	
276	7/30/69, (ninth inning, Game 1)	

276.....John Franco

160.....Armando Benitez

55 2016

14......1974

Individual, Career, Righthanded

Team, Most, Season

Team, Fewest Season*

(for list of runs allowed by inning,

26at Philadelphia, 6/11/85

see chart on page 90)

Team, Most Earned, Game 24.....at Philadelphia, 6/11/85

Team, Most, Game

7/18/64 (eighth inning)

at St. Louis,

STRIKEOUTS	STRIKEOUTS (CONT.)	WALKS (CONT.)
Individual, Inning	Individual, Consecutive at the Start	Team, Most, Nine-Inning Game
4 (twice) Mike Stanton	of a Game	15 9/16/72
at Milwaukee, 8/3/04 (8th)	8Jacob deGrom	at Chicago-NL
Derek Wallace	vs. Miami, 9/15/14	Team, Most, Extra-Inning Game
vs. Atlanta, 9/23/96 (9th)	Reliever, Game	14at Philadelphia,
Individual, Game	9Tug McGraw	4/12/86 (13 innings)
19 (twice)David Cone	at San Diego, 8/10/71	Team, Most, Season
at Philadelphia, 10/6/91	Individual, Two Consecutive Games	6171999
vs. San Diego, 4/22/70	32Dwight Gooden, 9/12 & 9/17/84	Team, Fewest, Season* 4041988
Individual, Game, Lefthander	Team, Most, Nine-Inning Game	
16Sid Fernandez	19 (two times)	HIT BY PITCH
at Atlanta, 7/14/89	at Philadelphia, 10/6/91	Individual, Game
Individual, Game, Rookie	vs. San Diego, 4/22/70	3 (eight times)last, Oliver Perez
16 (two times)Dwight Gooden	Team, Most, Extra-Inning Game	vs. Florida, 9/28/07
at Philadelphia, 9/17/84 &	20 at Chicago-NL, 8/1/99	Individual, Season
vs. Pittsburgh, 9/12/84	Team, Most, Season	16Pedro Astacio, 2002
Individual, Game,	1,3962016	Individual, Career
Lefthanded Rookie	Team, Fewest*, Season	63Al Leiter
12Jerry Koosman	717 (two times)1964 & 1983	Team, Most, Game
vs. St. Louis, 7/21/68 G2	WALKS	4vs. Washington, 4/6/06
Individual, Season		WILD DITCH
289Tom Seaver, 1971	Individual, Game 10Mike Torrez	WILD PITCH
Individual, Season, Lefthanded	at Cincinnati, 7/21/83	Individual, Game
206Johan Santana, 2008		3 (21 times)last by Jeurys Familia
Individual, Season, Rookie	Individual, Consecutive Innings Without Issuing a Walk	vs. Arizona, 6/4/15
276	48.2Bartolo Colón,	Team, Most, Game
Individual, Season, Lefthanded Rookie	4/12/15-5/20/15	4 (7 times) last9/30/15 at Philadelphia
178Jerry Koosman, 1968	Individual, Season	Individual, Season
Individual, Games, 10+, Season	116Nolan Ryan, 1971 Individual, Season, Lefthanded	18 Jack Hamilton, 1966
15 Dwight Gooden, 1984 Individual, Games, 10+, Season,	105Oliver Perez, 2008	CONSECUTIVE BATTERS
Lefthanded	Individual, Season, Rookie	RETIRED
6Sid Fernandez, 1988	104 Ron Darling, 1984	Individual, to Start a Game
Individual, Games, 10+, Career	Individual, Career	25Tom Seaver
60Tom Seaver	847Tom Seaver	vs. Chicago, 7/9/69
Individual, Games, 10+, Career, Lefthanded		ERA
31Sid Fernandez		Lowest, Season
Individual. Consecutive In A Game		2.721968
10Tom Seaver		Highest, Season
vs. San Diego, 4/22/70		5.041962
	EIEI NIMP	
	FIELDING	

ERRORS
Individual, Most,
in One Inning
3Hubie Brooks
vs. Los Angeles, 5/10/81 (4th)
Individual, Most, Game
3 (many times)last by
Danny Muno vs. Atlanta, 6/13/15

Team, Most, Inning 4 (four times).......at Colorado, 4/27/12 (5th) vs. St. Louis, 4/4/96 (8th) vs. San Diego, 5/1/91 (7th) at Chicago, 6/9/87 (4th)

ERRORS (CONT.)

Team, Most, Game		
7vs. Pittsburgh, 8/1/96		
Team, Most, Season		
210 (twice)1962 & 1963		
Team, Fewest, Season*		
681999		
Team, Consecutive		
Errorless Games		
12 (three times)6/15-6/27/99		
8/17-8/30/06		
5/20-6/2/07		

MOST STEALS AGAINST

Individual, Game	
8	Mackey Sasser
	at Atlanta, 7/16/88
Team, Game	
8	at Atlanta, 7/16/88

MISCELLANEOUS TEAM RECORDS

LONGEST GAME	LARGEST MARGIN	LOSSES (CONT.)
Innings	Game, Team, Victory	Team Consecutive on the Road
25vs. St. Louis, 9/11/74	18 runsat Chicago,	226/16/63-7/28/63
Time, Nine-Inning Game	5/26/64 (19-1)	Team, Homestand
4:09 (twice) vs. Milwaukee, 8/4/05	Game, Team, Defeat	12 (twice) 5/30/66-6/14/66, (7-12)
at Los Angeles, 5/30/00	19 runsat Philadelphia,	8/14/62-8/26/62, (3-12)
Time, Extra-Inning Game	6/11/85 (7-26)	Team, Roadtrip
7:23 vs. San Francisco, 5/31/64 G2	Team, Victory, Shutout	147/19/63-8/4/63, (2-14)
(23 innings)	17-0vs. Philadelphia, 9/25/16	LOWEST WINNING PERCENTAGE
SHORTEST GAME	Team, Defeat, Shutout	
Time, Nine-Inning Game	0-16vs. Atlanta, 7/2/99	Homestand (7+ games) .0009/18-9/23/79 (0-9)
1:36 at Atlanta, 4/27/73	Team, Comeback Win 8at Houston, 9/2/72	(for entire list see chart on page 417)
,	(for entire list see chart on page 393)	Roadtrip (7+ games)
MOST GAMES PLAYED	Team, Blown Lead (Loss)	.0008/9-8/18/81 (0-10)
Team, Season	8at Chicago, 4/19/80	(for entire list see chart on page 417)
1641965	(for entire list see chart on page 206)	vs. NL East
WINS		.3552003 (27-49)
Team, Season	HIGHEST WINNING PERCENTAGE	vs. NL Central
1081986	Homestand (7+ games)	.3642013 (12-21)
Team. Home. Season	1.00010-0 (4/13/15-4/23/15)	vs. NL West
561988	(for entire list see chart on page 417)	.3131981 (10-22)
Team. Road. Season	Roadtrip (7+ games)	vs. AL East
531986	1.0007-0, 7/1/91-7/7/91	.0002003 (0-6)
Team, Month	(for entire list see chart on page 417) vs. NL East	2017 (0-4)
23 September, 1969 (7 losses)	.656	vs. AL Central
Team, One Run Games, Season	vs. NL Central	.4382013 (7-9)
411969 (23 losses)	.7002006 (28-12)	vs. AL West
Team, Extra-Inning, Season	vs. NL West	.2222005 (2-7)
13 (twice)1971 (9 losses)	.6972006 (23-10)	HIGHEST PAID ATTENDANCE
1986 (10 losses)	vs. AL East	Home, Season
Team, Consecutive 11 (five times)4/12/15-4/23/15	.6671999 (12-6)**	4,042,0432008
6/17/90-6/29/90	vs. AL Central	Road, Season
4/18/86-4/30/86	.7772010 (7-2)**	2,911,4712008
5/12/72-5/21/72	vs. AL West	PLAYERS USED
5/28/69-6/10/69	.563 (two times)2014 (9-7)**	Team, Nine-Inning Game
Team, Consecutive at Home	LOSSES	25 (twice)at Atlanta, 9/19/00
12 (four times) 9/27/14-4/23/15 9/13/95-4/1/96	Team. Season	vs. Philadelphia, 9/22/16
9/14/88-4/3/89	1201962	Team, Extra-Inning Game
9/21/84-4/26/85	Team, Home, Season	26vs. Chicago (NL),
Team, Consecutive on the Road	581962	9/13/11 (11 innings)
119/7/15-9/27/15	Team, Road, Season	Team, Most, Season 541967
Team, on a Homestand	641963	Team, Fewest, Season*
10 (three times)	Team, Month	321988
4/13/15-4/23/15 (0 losses)	26 August, 1962	321300
4/26/76-5/9/76 (3 losses)	Team, One Run, Season	
5/5/72-5/18/72 (3 losses)	391962	
Team, on a Roadtrip 107/4-7/14/85 (1 loss)	Team, Extra-Inning, Season	
Team, Most, Consecutive	171978	
Series Won	Team, Consecutive 175/21-6/6/62	
10 (twice)6/4/90-7/8/90	Team, Consecutive at Home	
8/17/01-9/14/01	158/1/02-9/3/02 (Game 1)	
	.5	

^{*}Records for "fewest" do not include abbreviated seasons of 1972, 1981, 1994 and 1995.

^{**}minimum six games

NATIONAL LEAGUE

Arizona - 8/30/15

Received Addison Reed (RHP) for Miller Diaz (RHP) and Matt Koch (RHP).

Atlanta - 6/8/16

Received Kelly Johnson (IF) and cash for Akeel Morris (RHP).

Chicago - 1/5/11

Received Angel Pagan (OF) for minor leaguers Corey Coles (OF) and Ryan Myers (RHP).

Cincinnati - 8/1/16

Received Jay Bruce (OF) for Dilson Herrera (IF) and Max Wotell (LHP).

Colorado - 6/9/06

Received Eli Marrero (UTIL) for Kazuo Matsui (IF).

Houston - 8/27/04

Received minor leaguer Adam Seuss (OF) for Dan Wheeler (RHP).

Los Angeles - 8/19/17

Received Jacob Rhame (RHP) for Curtis Granderson (OF).

Miami -7/28/17

Received AJ Ramos (RHP) for minor leaguers Ricardo Cespedes (OF) and Merandy Gonzalez (RHP).

Milwaukee - 8/12/17

Received a player to be named later (RHP Eric Hanhold) for Neil Walker (IF).

Philadelphia - 7/27/01

Received Bruce Chen (LHP) and minor leaguer Adam Walker (LHP) for Turk Wendell (RHP) and Dennis Cook (LHP).

Pittsburgh - 8/1/16

Received Jonathon Niese (LHP) for Antonio Bastardo (LHP).

St. Louis - 4/3/04

Received Chris Widger (C) and Wilson Delgado (IF) for Roger Cedeño (OF) and cash considerations.

San Diego - 5/28/16

Received James Loney (IF) for cash.

San Francisco - 12/7/11

Received Andres Torres (OF) and Ramon Ramirez (LHP) for Angel Pagan (OF).

Washington - 3/30/15

Received Jerry Blevins (LHP) for Matt den Dekker (OF).

AMERICAN LEAGUE

Baltimore - 7/5/17

Received International

Signing Bonus Pool space for minor leaguer Milton Ramos (IF).

Boston - 7/31/17

Received minor leaguers Stephen Nogosek (RHP), Jamie Callahan (RHP) & Gerson Bautista (RHP) for Addison Reed (RHP).

Cleveland - 8/9/17

Received minor leaguer Ryder Ryan (RHP) for Jay Bruce (OF).

Chicago - 5/30/09

Received Lance Broadway (RHP) for Ramon Castro (C).

Detroit - 7/31/15

Received Yoenis Céspedes (OF) for Michael Fulmer (RHP) and Luis Cessa (RHP).

Kansas City - 12/14/17

Received cash for Burch Smith (RHP).

Los Angeles - 8/31/16

Received Fernando Salas (RHP) for Erik Manoah (RHP).

Minnesota - 2/2/08

Received Johan Santana (LHP) for Carlos Gomez (OF), Philip Humber (RHP) and minor leaguers Kevin Mulvey (RHP) and Deolis Guerra (RHP).

New York - 12/19/14

Received cash for Gonzalez Germen (RHP).

Oakland - 8/4/15

Received Eric O'Flaherty (LHP) and cash for Dawrin Frias (RHP).

Seattle - 12/11/08

Received J.J. Putz (RHP), Jeremy Reed (OF) and Sean Green (RHP) for Aaron Heilman (RHP), Endy Chavez (OF), Jason Vargas (LHP), and minor leaguers Mike Carp (IF), Maikel Cleto (RHP) and Ezequiel Carrera (RHP). In addition, Cleveland sent Franklin Gutierrez (OF) to Seattle, New York sent Joe Smith (RHP) to Cleveland and Seattle sent minor leaguer Luis Valbuena (IF) to Cleveland.

Tampa Bay - 7/27/17

Received minor leaguer Drew Smith (RHP) for Lucas Duda (IF)

Texas - 8/15/17

Received Travis Snider (OF) for cash.

Toronto - 8/19/16

Received cash for Richard Reina (RHP).

NO-HITTERS & ONE-HITTERS

Johan Santana made Mets history on June 1, 2012 vs. St. Louis when, after 8,019 games, he recorded the first no-hitter in team history. Santana struck out David Freese for the final out. The Mets also have tossed 39 one-hitters (30 complete games, nine combined) in franchise history, including one in the postseason and three each during the 1970, 1991, 2003 and 2007 seasons.

Date	Pitcher	Opponent	Score	Base Hit
6/22/1962	Al Jackson	Houston	Won, 2-0	Amalfitano, 1st-inning single
5/4/1966	Jack Hamilton	@St. Louis	Won, 8-0	Sadecki, 3rd-inning single
7/9/1969	Tom Seaver	Chicago-NL	Won, 4-0	Qualls, 9th-inning single
4/18/1970	Nolan Ryan	Philadelphia	Won, 7-0	Doyle, 1st-inning single
5/13/1970	Gary Gentry	@Chicago-NL	Won, 4-0	Banks, 8th-inning single
5/15/1970	Tom Seaver	@Philadelphia	Won, 4-0	Compton, 3rd-inning single
4/18/1971	Gary Gentry	Pittsburgh	Won, 5-2	Clemente, 6th-inning triple
9/26/1971	Tom Seaver	Pittsburgh	Won, 3-1	Davalillo, 7th-inning single
7/4/1972	Tom Seaver	San Diego	Won, 2-0	Lee, 9th-inning single
7/10/1973	Jon Matlack	Houston	Won, 1-0	Helms, 6th-inning double
6/29/1974	Jon Matlack	St. Louis	Won, 4-0	Curtis, 3rd-inning single
4/17/1977	Tom Seaver	Chicago-NL	Won, 6-0	Ontiveros, 5th-inning single
10/1/1982	Terry Leach	@Philadelphia	Won, 1-0 (10)	Aguayo, 5th-inning triple
9/7/1984	Dwight Gooden	Chicago-NL	Won, 10-0	Moreland, 5th-inning single
4/16/1985	Ron Darling (7.0)	@Pittsburgh	Won, 2-1	Ray, 1st-inning single
	Jesse Orosco (2.0)			
5/11/1985	Sid Fernandez (6.0) &	Philadelphia	Won, 4-0	Hayes, 4th-inning single
	Roger McDowell (3.0)			
8/29/1988	David Cone	San Diego	Won, 6-0	Gwynn, 4th-inning double
9/10/1991	Pete Schourek	Montreal	Won, 9-0	Williams, 5th-inning single
9/14/1991	David Cone (7.0)	@St. Louis	Lost, 2-1	Lankford, 5th-inning single
	& Jeff Innis (1.0)			
9/20/1991	David Cone	St. Louis	Won, 1-0	Jose, 8th-inning double
10/8/2000	Bobby J. Jones	San Francisco	Won, 4-0	Kent, 5th-inning double
7/14/2001	Glendon Rusch (8.0) &	Boston	Won, 2-0	Nixon, 1st-inning bunt single
4/00/0000	Armando Benitez (1.0)			·
4/26/2002	Shawn Estes	Milwaukee	Won, 1-0	Young, 7th-inning single
6/15/2003	Steve Trachsel	@Anaheim	Won, 8-0	Eckstein, 6th-inning double
6/17/2003	Jae Seo (7.0),	@Florida	Won, 5-0	Encarnacion, 5th-inning single
	David Weathers (1.0) & Armando Benitez (1.0)			
8/18/2003	Steve Trachsel	Colorado	Won, 8-0	Tsao, 6th-inning double
5/23/2004	Tom Glavine	Colorado	Won, 4-0	Pellow, 8th-inning double
4/15/2005	Aaron Heilman	Florida	Won, 4-0	Castillo, 4th-inning single
9/3/2006	Orlando Hernandez (5.1),	@Houston	Lost, 1-2	Huff, 2nd-inning single
3/3/2000	Roberto Hernandez (1.0),	@110d3t011	2031, 1-2	riun, zna mining single
	Darren Oliver (0.2)			
	& Guillermo Mota (1.0)			
6/27/2007	Tom Glavine (6.0)**	St. Louis	Won, 2-0	Rolen, 2nd-inning single
7/29/2007	John Maine (5.0)**	Washington	Won, 5-0	Belliard, 1st-inning single
9/29/2007	John Maine (7.2),	Florida	Won, 13-0	Hoover, 8th-inning single
	Willie Collazo (0.1) &		,	, 3
	Carlos Muniz (1.0)			
7/12/2008	Pedro Martinez (4.0),	Colorado	Won, 3-0	Hawpe, 4th-inning single
	Carlos Muniz (1.0),			
	Aaron Heilman (1.0),			
	Scott Schoeneweis (1.0) &			
	Billy Wagner (1.0)			
6/10/2010	Jonathon Niese	San Diego	Won, 3-0	Denorfia, 3rd-inning double
8/13/2010	R.A. Dickey	Philadelphia	Won, 1-0	Hamels, 6th-inning single
6/13/2012	R.A. Dickey	@Tampa Bay	Won, 9-1	Upton, 1st-inning single
6/18/2012	R.A. Dickey	Baltimore	Won, 5-0	Betemit, 5th-inning single
5/7/2013	Matt Harvey (9.0) &	Chicago-AL	Won, 1-0 (10)	Rios, 7th-inning single
	Bobby Parnell (1.0)			
7/17/16	Jacob deGrom	@Philadelphia	Won, 5-0	Zach Eflin, 3rd-inning single

The Mets have been one-hit 39 times. The last time was August 6, 2017 vs. Los Angeles-NL at Citi Field when Travis d'Arnaud's third-inning single off Hyun-Jin Ryu was the lone hit collected by the Mets. The Mets have been no-hit eight times - for the entire list see page 203.

^{*} Italics are for postseason games

^{**} Called due to rain

OPENING DAY RESULTS

WON 36 · LOST 20

Date	Site	Opponent	W-L	Score	Winner	Loser
4/11/62	St. Louis	Cardinals	L	4-11	L. Jackson	Craig
4/9/63	Polo Grounds	Cardinals	L	0-7	BROGLIO	Craig
4/14/64	Philadelphia	Phillies	L	3-5	Klippstein	A. Jackson
4/12/65	Shea	Dodgers	L	1-6	DRYSDALE	A. Jackson
4/15/66	Shea	Braves	L	2-3	Lemaster	FISHER
4/11/67	Shea	Pirates	L	3-6	Veale	Cardwell
4/10/68	San Francisco	Giants	L	4-5	Linzy	Frisella
4/8/69	Shea	Expos	L	10-11	Shaw	Koonce
4/7/70	Pittsburgh	Pirates	W	5-3 (11)	R. Taylor	Hartenstein
4/6/71	Shea	Expos	W	4-2 (5)	SEAVER	MORTON
4/15/72	Shea	Pirates	W	4-0	Seaver	Ellis
4/6/73	Shea	Phillies	W	3-0	Seaver	Carlton
4/6/74	Philadelphia	Phillies	L	4-5	Scarce	McGraw
4/8/75	Shea	Phillies	W	2-1	SEAVER	CARLTON
4/9/76	Shea	Expos	W	3-2	Seaver	Rogers
4/7/77	Chicago	Cubs	W	5-3	Seaver	Burris
4/7/78	Shea	Expos	W	3-1	KOOSMAN	Rogers
4/5/79	Chicago	Cubs	W	10-6	Swan	R. Reuschel
4/10/80	Shea	Cubs	W	5-2	Swan	R. Reuschel
4/9/81	Chicago	Cubs	W	2-0	Zachry	R. Reuschel
4/8/82	Philadelphia	Phillies	W	7-2	Jones	Carlton
4/5/83	Shea	Phillies	W	2-0	Sisk	Carlton
4/2/84	Cincinnati	Reds	L	1-8	Soto	Torrez
4/9/85	Shea	Cardinals	W	6-5 (10)	Gorman	Allen
4/8/86	Pittsburgh	Pirates	W	4-2	GOODEN	R. Reuschel
4/7/87	Shea	Pirates	W	3-2	Ojeda	Patterson
4/1/87	Montreal		W	3-2 10-6	Gooden	Martinez
4/4/88	Shea	Expos Cardinals	W	8-4	Gooden	
4/9/90	Shea	Pirates	L VV	3-12	Drabek	Magrane Gooden
4/9/90	Shea	Phillies	W	3-12 2-1	Gooden	Mulholland
	St. Louis	Cardinals	W			Lee Smith
4/6/92	St. Louis Shea	Rockies	W	4-2 (10) 3-0	Innis GOODEN	Nied
4/5/93		Cubs	W	3-0 12-8	GOODEN	
4/4/94	Chicago					Morgan
4/26/95	Denver	Rockies	L W	9-11 (14) 7-6	M. Thompson DiPoto	Remlinger
4/1/96	Shea	Cardinals				Fossas
4/1/97	San Diego	Padres	L	5-12	Hamilton	Perez
3/31/98	Shea	Phillies	W	1-0 (14)	Wendell	Bottalico
4/5/99	Florida	Marlins	L	2-6	Fernandez	Leiter
3/29/00	Tokyo, Japan	Cubs	L	3-5	Lieber	Hampton
4/3/01	Atlanta	Braves	W	6-4 (10)	Cook	Ligtenberg
4/1/02	Shea	Pirates	W	6-2	Leiter	Villone
3/31/03	Shea	Cubs	L	2-15	Wood	Glavine
4/6/04	Atlanta	Braves	W	7-2	Glavine	Ortiz
4/4/05	Cincinnati	Reds	L	6-7	Graves	Looper
4/3/06	Shea	Nationals	W	3-2	Glavine	L. Hernandez
4/1/07	St. Louis	Cardinals	W	4-1	Glavine	Carpenter
3/31/08	Florida	Marlins	W	7-2	Santana	Hendrickson
4/6/09	Cincinnati	Reds	W	2-1	Santana	Harang
4/5/10	Citi Field	Marlins	W	7-1	Santana	Johnson
4/1/11	Florida	Marlins	L	2-6	Johnson	Pelfrey
4/5/12	Citi Field	Braves	W	1-0	Ramirez	Hanson
4/1/13	Citi Field	Padres	W	11-2	Niese	Volquez
3/31/14	Citi Field	Nationals	L	7-9 (10)	Barrett	Familia
4/6/15	Washington	Nationals	W	3-1	Colón	Scherzer
4/3/16	Kansas City	Royals	L	3-4	Volquez	Harvey
4/3/17	Citi Field	Braves	W	6-0	Robles	Krol

CAPS signifies complete game

OPENING DAY LINEUPS

1962

Ashburn, CF Mantilla, SS Neal, 2B Thomas, LF Bell, RF Hodges, 1B Zimmer, 3B Landrith, C

1963

Burright, 2B Coleman, C Kranepool, RF Snider, CF Thomas, LF Harkness, 1B Neal, 3B Moran, SS Craig, P

1964

D. Smith, 1B Samuel, 2B Hunt, 3B Thomas, LF Hickman, CF B. Taylor, C Christopher, RF Moran, SS Jackson, P

1965

Cowan, CF McMillan, SS Lewis, RF Kranepool, 1B Christopher, LF C. Smith, 3B Klaus, 2B Cannizzaro, C Jackson, P

1966

Jones, RF Hunt, 2B Boyer, 3B Stuart, 1B Hickman, CF Swoboda, LF Grote, C McMillan, SS Fisher, P

1967

Bosch, CF Jones, RF Boyer, 3B Davis, LF Swoboda, 1B Buchek, 2B Grote, C Harrelson, SS Cardwell, P

1968

Craig, P

Harrelson, SS Boswell, 2B Agee, CF Swoboda, RF Kranepool, 1B Shamsky, LF Martin, C Charles, 3B Seaver, P

1969

Agee, CF Gaspar, RF Boswell, 2B Jones, LF Charles, 3B Kranepool, 1B Grote, C Harrelson, SS Seaver, P

1970

Agee, CF Harrelson, SS Foy, 3B Jones, LF Shamsky, 1B Swoboda, RF Garrett, 2B Grote, C Seaver, P

1971

Agee, CF Harrelson, SS Jones, LF Shamsky, RF Clendenon, 1B Boswell, 2B Aspromonte, 3B Grote, C Seaver. P

1972

Harrelson, SS Boswell, 2B Agee, CF Staub, RF Jones, LF Fregosi, 3B Kranepool, 1B Grote, C Seaver, P

1973

Harrelson, SS Millan, 2B Mays, CF Staub, RF Jones, LF Milner, 1B Fregosi, 3B Dyer, C Seaver, P

1974

Garrett, 3B Millan, 2B Staub, RF Jones, LF Milner, 1B Grote, C Hahn, CF Harrelson, SS Seaver, P

1975

Clines, LF Millan, 2B Milner, 1B Torre, 3B Kingman, RF Grote, C Unser, CF Harrelson, SS Seaver, P

1976

Garrett, 3B Millan, 2B Kranepool, 1B Kingman, RF Milner, LF Unser, CF Grote, C Harrelson, SS Seaver, P

1977

Mazzilli, CF Millan, 2B Milner, LF Kingman, RF Kranepool, 1B Stearns, C Staiger, 3B Harrelson, SS Seaver, P

1978

Randle, 3B Foli, SS S. Henderson, LF Montanez, 1B K. Henderson, RF Mazzilli, CF Stearns, C Flynn, 2B Koosman, P

1979

Mazzilli, CF Chapman, 2B Hebner, 3B Stearns, C Montanez, 1B S. Henderson, LF Maddox, RF Flynn, SS Swan, P

1980

Taveras, SS Maddox, 3B Mazzilli, 1B S. Henderson, LF Jorgensen, RF Stearns, C Morales, CF Flynn, 2B Swan, P

1981

Wilson, RF Taveras, SS Mazzilli, CF Kingman, LF Staub, 1B Trevino, C Brooks, 3B Flynn, 2B Zachry, P

1982

Wilson, CF Bailor, 2B Foster, LF Kingman, 1B Youngblood, RF Stearns, C Brooks, 3B Gardenhire, SS Jones, P

1983

Wilson, CF Bailor, SS Kingman, 1B Foster, LF Brooks, 3B Howard, RF Giles, 2B Hodges, C Seaver, P

1984

Backman, 2B Oquendo, SS Hernandez, 1B Foster, LF Strawberry, RF Wilson, CF Brooks, 3B Hodges, C Torrez, P

1985

Backman, 2B Wilson, CF Hernandez, 1B Carter, C Strawberry, RF Foster, LF Johnson, 3B Santana, SS Gooden, P

1986

Dykstra, CF Backman, 2B Hernandez, 1B Carter, C Strawberry, RF Foster, LF Johnson, 3B Santana, SS Gooden, P

1987

Wilson, CF Teufel, 2B Hernandez, 1B Carter, C Strawberry, RF McReynolds, LF Johnson, 3B Santana, SS Ojeda, P

1988

Dykstra, CF Teufel, 2B Hernandez, 1B Strawberry, RF McReynolds, LF Carter, C Johnson, 3B Elster, SS Gooden, P

1989

Wilson, CF Jefferies, 2B Hernandez, 1B Strawberry, RF McReynolds, LF Carter, C Johnson, 3B Elster, SS Gooden, P

1990

Jefferies, 2B Miller, CF Johnson, 3B Strawberry, RF McReynolds, LF Marshall, 1B Lyons, C Elster, SS Gooden, P

1991

Coleman, CF Jefferies, 3B Magadan, 1B Brooks, RF Johnson, SS McReynolds, LF Herr, 2B O'Brien, C Gooden, P

1992

Coleman, LF Randolph, 2B Bonilla, RF Johnson, CF Murray, 1B Pecota, 3B Elster, SS Hundley, C Cone. P

1993

Coleman, LF T. Fernandez, SS Murray, 1B Bonilla, RF Johnson, 3B Orsulak, CF Kent, 2B Hundley, C Gooden, P

1994

Vizcaino, SS Hundley, C McReynolds, LF Bonilla, 3B Kent, 2B Segui, 1B Burnitz, RF Thompson, CF Gooden, P

1995

Butler, CF Vizcaino, SS Brogna, 1B Bonilla, 3B Kent, 2B Segui, LF Everett, RF Hundley, C B. Jones, P

1996

L. Johnson, CF Gilkey, LF Brogna, 1B Huskey, RF Kent, 3B Hundley, C Vizcaino, 2B Ordoñez, SS B. Jones, P

1997

L. Johnson, CF Olerud, 1B Gilkey, LF Hundley, C Huskey, 3B Baerga, 2B Everett, RF Ordoñez, SS Harnisch, P

1998

McRae, CF Alfonzo, 3B Gilkey, LF Olerud, 1B Baerga, 2B Huskey, RF Spehr, C Ordoñez, SS B. Jones, P

1999

Henderson, LF Alfonzo, 2B Olerud, 1B Piazza, C Bonilla, RF Ventura, 3B McRae, CF Ordoñez, SS Leiter, P

2000

Henderson, LF Hamilton, CF Alfonzo, 2B Piazza, C Ventura, 3B Bell, RF Zeile, 1B Ordoñez, SS Hampton, P

2001

Agbayani, LF Alfonzo, 2B Ventura, 3B Piazza, C Zeile, 1B Payton, CF Hamilton, RF Ordoñez, SS Leiter. P

2002

Cedeño, LF Alomar, 2B Vaughn, 1B Piazza, C Alfonzo, 3B Burnitz, RF Payton, CF Ordoñez, SS Leiter, P

2003

Cedeño, CF Alomar, 2B Floyd, LF Piazza, C Vaughn, 1B Wigginton, 3B Burnitz, RF Sanchez, SS Glavine. P

2004

Matsui, SS Gutierrez, 2B Floyd, LF Piazza, C Cameron, CF Phillips, 1B K. Garcia, RF Wigginton, 3B Glavine, P

2005

Reyes, SS Matsui, 2B Beltrán, CF Piazza, C Floyd, LF Mientkiewicz, 1B Wright, 3B Valent, RF Martinez, P

2006

Reyes, SS Lo Duca, C Beltrán, CF Delgado, 1B Wright, 3B Floyd, LF Nady, RF Hernandez, 2B Glavine, P

2007

Reyes, SS Lo Duca, C Beltrán, CF Delgado, 1B Wright, 3B Alou, LF Green, RF Valentin, 2B Glavine, P

2008

Reyes, SS Castillo, 2B Wright, 3B Beltrán, CF Delgado, 1B Pagan, LF Church, RF Schneider, C Santana, P

2009

Reyes, SS Murphy, LF Wright, 3B Delgado, 1B Beltrán, CF Church, RF Schneider, C Castillo, 2B Santana, P

2010

Cora, SS Castillo, 2B Wright, 3B Jacobs, 1B Bay, LF Matthews, Jr,CF Francoeur, RF Barajas, C Santana, P

2011

Reyes, SS Harris, LF Wright, 3B Beltrán, RF Pagan, CF Davis, 1B Emaus, 2B Thole, C Pelfrey, P

2012

Torres, CF Murphy, 2B Wright, 3B Davis, 1B Bay, LF Duda, RF Thole, C Tejada, SS Santana, P

2013

Cowgill, CF Murphy, 2B Wright, 3B Davis, 1B Byrd, RF Duda, LF Buck, C Tejada, SS Niese, P

2014

E. Young, 2B Lagares, CF Wright, 3B Granderson, RF Brown, LF Davis, 1B d'Arnaud, C Tejada, SS Gee, P

2015

Granderson, RF Wright, 3B Duda, 1B Cuddyer, LF Murphy, 2B Lagares, CF d'Arnaud, C Flores, SS Colón, P

2016

Granderson, RF Wright, 3B Céspedes, LF Duda, 1B Walker, 2B Conforto, DH Cabrera, SS d'Arnaud, C Lagares, CF Harvey, P

2017

Reyes, 3B Cabrera, SS Céspedes, LF Granderson, CF Walker, 2B Bruce, RF Duda, 1B Rivera, C Syndergaard, P

OPENING DAY ATTENDANCE

1962	12,447	1974	17,154	1986	47,752	1998	48,142*	2010	41,245*
1963	25,849	1975	18,527*	1987	46,102*	1999	52,052	2011	41,075
1964	48,736	1976	15,963*	1988	48,719	2000	52,308	2012	42,080*
1965	37,999*	1977	23,907	1989	38,539*	2001	53,640	2013	41,053*
1966	52,812*	1978	11,736*	1990	47,919*	2002	53,734*	2014	42,442*
1967	31,510*	1979	10,406	1991	49,276*	2003	53,586*	2015	43,947
1968	52,079	1980	12,219*	1992	47,218	2004	53,666	2016	44,099
1969	44,541*	1981	15,205	1993	53,134*	2005	53,663	2017	44,384*
1970	41,679	1982	40,845	1994	42,467	2006	54,371*	* seasa	on opener
1971	26,062*	1983	48,682*	1995	26,604	2007	56,227	30030	эт орстст
1972	15,893*	1984	46,637	1996	42,060*	2008	56,350		
1973	27,326*	1985	46,781*	1997	21,981	2009	41,007		

YEAR-BY-YEAR ATTENDANCE

Year	Home	Road	Total	Year	Home	Road	Total
1962	922,530	876,780	1,799,310	1990	2,732,745	2,355,140	5,087,885
1963	1,080,108	829,093	1,909,201	1991	2,284,484	2,143,423	4,427,907
1964	1,732,597	814,952	2,547,549	1992	1,779,534	2,120,154	3,899,688
1965	1,768,389	1,075,431	2,843,820	1993	1,873,183	2,660,514	4,533,697
1966	1,932,693	1,177,525	3,110,218	1994*	1,151,471	1,821,608	2,973,079
1967	1,565,492	936,045	2,501,537	1995*	1,273,183	1,827,204	3,100,387
1968	1,781,657	883,566	2,665,223	1996	1,588,323	2,057,456	3,645,779
1969	2,175,373	1,197,206	3,372,579	1997	1,766,174	2,382,838	4,149,012
1970	2,697,479	1,668,911	4,366,390	1998	2,287,942	2,169,244	4,457,186
1971	2,266,680	1,525,182	3,791,862	1999	2,725,920	2,600,156	5,326,076
1972	2,134,185	1,502,815	3,637,000	2000	2,800,221	2,575,263	5,375,484
1973	1,912,390	1,322,594	3,234,984	2001	2,658,279	2,426,433	5,084,712
1974	1,722,209	1,350,613	3,072,822	2002	2,804,838	2,156,037	4,960,875
1975	1,730,566	1,290,026	3,020,592	2003	2,187,291	2,291,237	4,478,528
1976	1,468,754	1,391,917	2,860,671	2004	2,318,321	2,406,142	4,724,463
1977	1,066,825	1,471,030	2,537,855	2005	2,829,931	2,836,304	5,666,235
1978	1,007,328	1,440,082	2,447,410	2006	3,379,535	2,725,074	6,104,609
1979	788,905	1,558,135	2,347,040	2007	3,853,949	2,906,939	67,608,889
1980	1,178,659	1,546,529	2,725,188	2008	4,042,043	2,911,471	6,953,514
1981*	701,910	1,014,139	1,716,049	2009	3,154,262	2,576,606	5,730,868
1982	1,320,055	1,624,181	2,944,236	2010	2,559,738	2,374,853	4,934,591
1983	1,103,808	1,635,971	2,739,779	2011	2,352,596	2,646,396	4,998,992
1984	1,829,482	1,769,850	3,599,332	2012	2,242,803	2,751,369	4,974,172
1985	2,751,437	2,002,430	4,753,867	2013	2,135,657	2,480,896	4,616,553
1986	2,762,417	2,180,166	4,942,583	2014	2,148,808	2,609,590	4,758,398
1987	3,027,121	2,323,808	5,350,929	2015	2,569,753	2,486,157	5,055,910
1988	3,047,724	2,553,582	5,601,306	2016	2,789,602	2,463,347	5,252,949
1989	2,918,710	2,498,323	5,417,033	2017	2,460,622	2,460,154	4,920,776
				TOTALS	119,146,691	109,662,987	228,809,678

ATTENDANCE RECORDS

Regular Season	Paid	Opponent	Date
Weekday Game	56,350	Philadelphia	April 8, 2008
Weeknight Game	56,658	San Francisco	May 13, 1966
Saturday Afternoon	56,227	Yankees	May 19, 2007
Saturday Night	55,085	Colorado	August 19,2006
Sunday Afternoon	56,738	Los Angeles (NL)	June 23,1968
Sunday Night	56,438	Yankees	May 20, 2007
Doubleheader	57,175	Los Angeles (NL)	June 13, 1965
Twi-Night	52,320	St. Louis	August 21, 1998
Holiday Doubleheader*	54,360	Los Angeles (NL)	May 30, 1962
Holiday Single	55,437	Yankees	July 4, 2004
3-Date Series	168,912	Yankees	May 18-20, 2007
4-Date Series	208,853	Los Angeles (NL)	May 29-June 1, 2008
1 Week (Mon-Sun)	306,865		June 17-23, 1985
Most Paid Crowds over 50,000	47		2008
Opening Day	56,350	Philadelphia	April 8, 2008
Season	4,042,043		2008

^{*} Polo Grounds Record

Division Series	Paid 57,029	Opponent	Date
Game 2		Los Angeles (NL)	October 5, 2006
Championship Series	Paid 56,357	Opponent	Date
Game 7		St. Louis	October 19, 2006
World Series	Paid 57,397	Opponent	Date
Game 5		Baltimore	October 16, 1969

ATTENDANCE HIGHS VS. OPPONENTS

Opponent	Attendance	Date	Type Game
Arizona	53,012	June 3, 2007	Sunday Day
Atlanta	56,039	September 14, 2008	Sunday Day
Baltimore	52,320	June 17, 2006	Saturday Day
Boston	52,006	July 14, 2001	Saturday Day
Chicago (NL)	54,416	September 24, 2008	Wednesday Night
Chicago (AL)	34,160	June 1, 2016	Wednesday Day
Cincinnati	55,391	July 27, 1969	Sunday Day
Cleveland	29,512	June 16, 2004	Wednesday Day
Colorado	55,085	August 19, 2006	Saturday Night
Detroit	39,446	June 20, 2004	Sunday Day
Houston	54,424	May 30, 1970	Saturday Day
Kansas City	44,815	June 22, 2002	Saturday Night
Los Angeles (NL)	57,175	June 13, 1965	Sunday DH
Los Angeles (AL)	43,582	June 12, 2005	Sunday Day
New York Yankees	56,438	May 20, 2007	Sunday Night
Miami	56,059	September 28, 2008	Final Game at Shea
Milwaukee	55,830	April 15, 2006	Saturday Day
Minnesota	44,517	June 20, 2007	Wednesday Night
Montreal	53,968	July 11, 1970	Saturday Night
Oakland	52,920	June 23, 2007	Saturday Night
Philadelphia	57,011	July 14, 1968	Sunday DH
Pittsburgh	55,901	Sept. 21, 1969	Sunday DH
St. Louis	55,862	June 22, 1969	Sunday DH
San Diego	52,308	April 3, 2000	Opening Day
San Francisco	57,037	May 31, 1964	Sunday DH
Seattle	52,154	June 25, 2008	Wednesday Night
Tampa Bay	46,610	June 4, 2000	Sunday Night
Texas	55,438	June 15, 2008	Sunday DH
Toronto	34,203	July 16, 2001	Monday Night
Washington	54,371	April 3, 2006	Opening Day

ATTENDANCE RECORDS

TOP 10 REGULAR SEASON CROWDS AT THE POLO GROUNDS

Attendance	Opponent	Date
55,704	Los Angeles (NL)	May 30, 1962
53,880	San Francisco	May 5, 1963
49,431	San Francisco	May 3, 1963
46,184	Los Angeles (NL)	August 18, 1963
43,742	San Francisco	June 1, 1962
41,001	San Francisco	June 2, 1962
39,741	Los Angeles (NL)	August 24, 1962
37,253	Los Angeles (NL)	July 14, 1962
37,170	Chicago (NL)	May 30, 1963
35,463	San Francisco	July 15, 1962

TOP 10 REGULAR SEASON CROWDS AT SHEA STADIUM

Attendance	Opponent	Date	Game Type
57,175	Los Angeles (NL)	June 13, 1965	Sunday DH
57,037	San Francisco	May 31, 1964	Sunday DH
57,011	Philadelphia	July 14, 1968	Sunday DH
56,738	Los Angeles (NL)	June 23, 1968	Sunday Day
56,658	San Francisco	May 13, 1966	Friday Night
56,438	Yankees	May 20, 2007	Sunday Night
56,350	Philadelphia	April 8, 2008	Opening Day
56,337	Yankees	May 18, 2007	Friday Night
56,332	Los Angeles (NL)	June 5, 1966	Sunday DH
56,308	Yankees	June 27, 2008	Friday Night

TOP 10 REGULAR SEASON CROWDS AT CITI FIELD

Attendance	Opponent	Date	Game Type
44,466	Giants	April 30, 2016	Saturday Day
44,384	Braves	April 3, 2017	Opening Day
44,099	Phillies	April 8, 2016	Opening Day
43,947	Phillies	April 13, 2015	Opening Day
43,630	Yankees	September 19, 2015	Saturday Day
43,602	Yankees	September 18, 2015	Friday Night
43,571	Yankees	September 20, 2015	Sunday Night
43,462	Dodgers	May 27, 2016	Friday Night
43,255	Red Sox	August 29, 2015	Saturday Day
42,996	Nationals	August 1, 2015	Saturday Night

TOP 3 POSTSEASON CROWDS AT CITI FIELD

Attendance	Opponent	Date	Game Type
44,859	Kansas City	November 1, 2015	Game 5 World Series
44,815	Kansas City	October 31, 2015	Game 4 World Series
44,781	Kansas City	October 30, 2015	Game 3 World Series

ALL-STAR GAME ATTENDANCE

Attendance	Opponent	Date
50,850	July 7, 1964	Shea Stadium
45.186	July 16, 2013	Citi Field

IMPORTANT DATES IN METS HISTORY

OCTOBER 16, 1960 Owners for the eight National League teams meet in Chicago and unanimously pass a resolution to expand the NL to 10 teams, with the newest franchises being placed in Houston and New York.

MARCH 14, 1961 George Weiss becomes the New York Mets first club president.

SEPTEMBER 29, 1961 Casey Stengel is hired to be the team's first manager.



The Mets being welcomed by New York City at City Hall in Manhattan.

OCTOBER 10, 1961 The National League expansion draft is held in Cincinnati, with the Mets selecting catcher Hobie Landrith with their first pick. By the end of the draft, New York has 22 players.

APRIL 10, 1962 The Mets' first regular-season game is rained out in St. Louis.

APRIL 11, 1962 The Mets lose the franchise's inaugural regular-season game, an 11-4 defeat at St. Louis. Roger Craig takes the loss, while Gil Hodges hits the first home run in team history.

APRIL 13, 1962 With snow flurries falling, the Mets play their first-ever home game at the Polo Grounds, losing, 4-3, to Pittsburgh. Attendance for the game is listed as 12.447.

APRIL 23, 1962 After starting the season 0-9, the Mets win their first game with a 9-1 victory at Pittsburgh. Jay Hook throws a complete game five-hitter.

APRIL 28, 1962 The Mets score six times in the sixth inning and Roger Craig pitches 3.0 innings of scoreless relief as New York beats Philadelphia, 8-6, to win for the first time at the Polo Grounds.

MAY 9, 1962 Marv Throneberry is acquired from Baltimore in exchange for Hobie Landrith and cash.

MAY 30, 1962 The Dodgers return to New York for the first time and sweep a doubleheader from the Mets in front of 54,360 fans, the NL's largest crowd of the year. The Mets turn their first-ever triple play in the sixth inning of Game Two.

JUNE 8, 1962 Jay Hook and the Mets stop a franchiserecord 17-game losing streak with a, 4-3, win over the Cubs in the first game of a doubleheader. Hook limits the Cubs to three runs over 8.0 innings to end the skid that started on May 21st at Houston. JUNE 30, 1962 Sandy Koufax no-hits the Mets in a 5-0 win at Los Angeles. Koufax strikes out 13 and walks five.

SEPTEMBER 30, 1962 Frank Thomas hits his 34th home run of the season to set a club record that stands until 1975.

JUNE 20, 1963 Using a five-run third inning, the Mets cruise to a 6-2 victory over the Yankees in the first Met-Yankee Mayor's Trophy Game at Yankee Stadium.

JULY 30, 1963 The Mets end a modern-day major league record 22-game road losing streak with a 5-1 win at Los Angeles.

AUGUST 7, 1963 With a single in the first, a double in the second, a triple in the fourth and a home run in the sixth, Jim Hickman becomes the first Mets player to hit for the cycle, victimizing St. Louis at Sportsman Park. Hickman's natural cycle is still the only one in franchise history and one of 14 in the major league record books.

AUGUST 9, 1963 Jim Hickman hits a two-out, gamewinning grand slam off Lindy McDaniel to give the Mets a 7-3 victory over the Cubs at the Polo Grounds and also end Roger Craig's then-franchise record 18-game losing streak.

APRIL 17, 1964 William A. Shea Municipal Stadium opens to a near-capacity crowd of 48,736 and a Mets loss, 4-3 to the Pirates. Future Hall of Famer Willie Stargell hits a solo shot in the second inning to plate the first run in the stadium's history, while Ron Hunt becomes the first Mets player to score in the fourth.

APRIL 19, 1964 The Mets win their first of 1,859 victories at Shea Stadium, beating the Pirates, 6-0, behind Al Jackson's six-hitter.

MAY 26, 1964 The Mets rout the Cubs, 19-1 at Wrigley Field. The 18-run win is still the largest margin of victory in team history.

MAY 31, 1964 The Mets and Giants play the longest doubleheader in history, combining for a total of 32 innings. The Giants complete the sweep with an 8-6 win in the 23-inning nightcap, despite a triple play by the Mets in the top of 14th.

JUNE 21, 1964 Jim Bunning pitches a perfect game against the Mets, striking out 10 in the 6-0 victory.

JULY 7, 1964 Shea plays host to its only All-Star Game and Ron Hunt becomes the first Mets player to make the All-Star team as the National League uses a four-run ninth inning to beat the American League, 7-4. Hunt starts at second base and finishes with one hit in three at-bats.

OCTOBER 4, 1964 With the NL pennant on the line for the Cardinals, the Mets drop the season finale, 11-5, at St. Louis. A Mets victory would have created a three-way tie between the Cardinals, the Reds and the Phillies.

NOVEMBER 17, 1964 The Mets sign catcher and future Hall of Famer Yogi Berra to a two-year contract.

NOVEMBER 23, 1964 The Mets get their second future Hall of Famer in less than a week when the team acquires lefthander Warren Spahn from Milwaukee.

APRIL 14, 1965 Ron Swoboda hits a pinch-hit home run in his second major league at-bat. The rookie would go on to finish the season with a team-high 19 home runs.

JUNE 14, 1965 Cincinnati's Jim Maloney no-hits the Mets for 10 innings, but loses, 1-0, when Johnny Lewis hits a home run in the 11th inning.

JULY 24, 1965 In what turns out to be Casey Stengel's last game as a major league manager, the Mets lose, 5-1, to the Phillies. That night, Stengel breaks his hip in a fall after the annual Old Timers Dinner and finishes his career with 1.905 victories.

JULY 26, 1965 Wes Westrum is named interim manager. The Mets had actually won Westrum's first game as manager the previous day, when the club beat Philadelphia, 8-1, in the opener of a doubleheader.

AUGUST 26, 1965 Tug McGraw allows two runs in 7.2 innings and the Mets beat the Dodgers and Sandy Koufax, 5-2. It is the first time in 14 career games that the Mets beat the future Hall of Famer. Koufax had been 13-0 against the Mets prior to the loss.

SEPTEMBER 3, 1965 Jim Hickman hits three home runs in a game, becoming the first player to do so in club history. His record has been matched 11 other times.

OCTOBER 19, 1965 The Mets acquire catcher Jerry Grote from Houston for a player to be named later.

FEBRUARY 24, 1966 USC righthander Tom Seaver and Atlanta agree to a \$50,000 contract, violating a major league rule prohibiting college players from signing with a pro team after the start of the collegiate season.

MARCH 2, 1966 Major League Baseball Commissioner William Eckert voids Tom Seaver's contract with Atlanta.

APRIL 2, 1966 The Mets are awarded negotiating rights with Tom Seaver after they, along with Philadelphia and Cleveland, match Atlanta's original offer of \$50,000. But it's the Mets' slip of paper that MLB Commissioner William Eckert picks out of a hat, thus giving the Mets a chance to sign the former number one pick.

APRIL 3, 1966 Tom Seaver and the Mets agree to a contract and the righthander is assigned to Jacksonville of the International League.

APRIL 17, 1966 The Mets score three times in the last two innings to beat the Braves, 5-4, at Shea. The Mets are 2-1 on the year, marking the first time in franchise history the team is above .500.

OCTOBER 2, 1966 The Mets drop a doubleheader at home against Houston, but finish out of last place in the National League for the first time in their history.

NOVEMBER 14, 1966 Bing Devine takes over for George Weiss as team president and General Manager.

NOVEMBER 29, 1966 The Mets acquire Tommy Davis for Jim Hickman and Ron Hunt. Hickman was the last member of the original 22-player expansion draft class.

APRIL 13, 1967 Tom Seaver makes his major league debut, recording a no-decision in a 3-2 win over the Pittsburgh Pirates.

SEPTEMBER 21, 1967 Wes Westrum resigns as manager and is replaced by coach Salty Parker.

OCTOBER 11, 1967 Gil Hodges is hired as the fourth manager in club history.

NOVEMBER 20, 1967 Tom Seaver wins the NL Rookie of the Year award, the first Mets player to win a major postseason award. Seaver finished his initial season 16-13 with a 2.76 ERA.

DECEMBER 15, 1967 Tommy Davis and Jack Fisher headline a package sent to Chicago (AL) in exchange for Tommie Agee and Al Weis.

DECEMBER 27, 1967 Johnny Murphy becomes the third General Manager in franchise history when he replaces Bing Devine.

APRIL 14, 1968 Rookie Nolan Ryan shuts out Houston over 6.2 innings to earn his first big league win, 4-0.

APRIL 15, 1968 The Mets play what is now the second longest game in club history, losing a 24-inning marathon in Houston. 1-0.

APRIL 17, 1968 Jerry Koosman throws his second consecutive shutout and strikes out 10 as the Mets win their first-ever home opener, 3-0 over San Francisco.

MAY 14, 1968 Nolan Ryan breaks the franchise mark with 14 strikeouts at home against Cincinnati.



Nolan Ryan struck out 14 Reds on May 14, 1968 vs. Cincinnati to set a then franchise mark.

JUNE 10, 1969 The Mets win their 11th straight to set a club record. The streak began on May 28th at home against San Diego.

JUNE 15, 1969 The Mets send a package of four players to Montreal for Donn Clendenon.

JULY 9, 1969 Tom Seaver retires the first 25 Cubs he faces before Jimmy Qualls lines a clean single to left-centerfield. Seaver gets two more outs to finish with a one-hitter and a 4-0 victory.

AUGUST 13, 1969 After an 8-2 loss at Houston, the Mets are 10 games back of the front running Cubs for first place in the NL East.

SEPTEMBER 9, 1969 A black cat emerges in front of the visiting Cubs dugout at Shea. The good luck feline stares directly into the Cubs dugout and helps lift the Mets to a 7-1 win.

SEPTEMBER 10, 1969 After a doubleheader sweep of the Cubs, the Mets move into sole possession of first place for the first time in their history.

SEPTEMBER 15, 1969 Ron Swoboda hits two home runs off Steve Carlton to help the Mets beat the Cardinals, 4-3, in a game that Carlton sets a modern major league record with 19 strikeouts.



The infamous black cat that brought the Mets good luck during the 1969 pennant chase.

SEPTEMBER 24, 1969 Donn Clendenon hits two home runs to back Gary Gentry's four-hitter and the Mets clinch the NL East with a 6-0 win over St. Louis.

SEPTEMBER 30, 1969 The Mets finish the season 100-62, winners of 38 of their final 49 games.

OCTOBER 6, 1969 Home runs from Tommie Agee, Ken Boswell and Wayne Garrett help the Mets finish a sweep of Atlanta in the National League Championship Series.

OCTOBER 14, 1969 The Mets host their first-ever World Series game at Shea. The Mets beat the Baltimore Orioles, 5-0, in Game Three to take a two games to one series lead. Tommie Agee hits a leadoff home run and makes two spectacular catches in the field.

OCTOBER 16, 1969 Jerry Koosman throws a five-hitter and the Mets beat Baltimore, 5-3, at Shea to finish off the Orioles four-games-to-one and win their first-ever World Series.

OCTOBER 29, 1969 Tom Seaver is named the NL Cy Young winner for the first time in his career. He finished the season 25-7 with a 2.21 ERA.

JANUARY 14, 1970 General Manager Johnny Murphy passes away after suffering a heart attack. Five days later, Bob Scheffing is named General Manager.

APRIL 22, 1970 Tom Seaver ties the modern major league record with 19 strikeouts, including 10 in a row to finish the game, in a 2-1 win over San Diego at Shea.

DECEMBER 10, 1971 The Mets trade Nolan Ryan and three others to California for Jim Fregosi.

APRIL 2, 1972 Gil Hodges suffers a fatal heart attack.

APRIL 6, 1972 The Mets announce two moves: Yogi Berra has been named the manager and the club has acquired Rusty Staub from Montreal.

MAY 11, 1972 The Mets acquire Willie Mays from San Francisco.

AUGUST 5, 1973 After a doubleheader sweep by St. Louis, the Mets are 11.5 games out of first place with 54 games left to play.

AUGUST 17, 1973 Willie Mays hits the 660th and last home run of his illustrious career off Cincinnati's Don Gullett at Shea Stadium.

SEPTEMBER 20, 1973 Using the memorable "Ballon-the-Wall" play in which a shot to leftfield caromed

directly into Cleon Jones' hand and helped the Mets cut down the potential game-winning run at home plate, the Mets pull within a half game of first place after a 4-3 victory against Pittsburgh.

OCTOBER 1, 1973 With a 6-4 win at Wrigley Field, their 29th in their last 43 games, the Mets clinch their second NL East title.

OCTOBER 8, 1973 Bud Harrelson and Pete Rose spark a bench-clearing brawl in Game Three of the NLCS at Shea. The spirited Mets beat the Reds 9-2.

OCTOBER 10, 1973 The Mets clinch their second National League pennant with a 7-2 win over Cincinnati in a decisive Game Five

OCTOBER 21, 1973 Oakland wins Game Seven to deny the Mets their second World Series title.

OCTOBER 1, 1974 Joe McDonald replaces Bob Scheffing as the General Manager.

AUGUST 6, 1975 Yogi Berra is dismissed as manager and coach Roy McMillan is named interim skipper.

OCTOBER 3, 1975 Joe Frazier takes over as the team's manager.

NOVEMBER 12, 1975 Tom Seaver wins his third NL Cy Young Award after finishing the season 22-9 with a 2.38 ERA and 243 strikeouts.

MAY 31, 1977 Joe Torre is named player-manager and the team beats Montreal, 6-2, at Shea in his debut. He removes himself from the active roster on June 18th.

JUNE 15, 1977 Tom Seaver is traded to Cincinnati in exchange for four players.

JANUARY 24, 1980 The Mets are sold to a group headed by Doubleday & Co.

FEBRUARY 21, 1980 Frank Cashen is named the club's new General Manager.

OCTOBER 20, 1980 Sixteen days after an announcement that Joe Torre would not return as manager, George Bamberger is introduced as the new skipper.

MAY 6, 1983 Rookie Darryl Strawberry makes his major league debut, batting third and playing rightfield at home against Cincinnati. He is named the Rookie of the Year in the off-season, becoming the third Mets player to win the award.

JUNE 3, 1983 Manager George Bamberger resigns and is replaced by Frank Howard.

JUNE 15, 1983 The Mets acquire Keith Hernandez from St. Louis for Neil Allen and Rick Ownbey.

OCTOBER 13, 1983 Davey Johnson takes over as the club's manager.

APRIL 7, 1984 Nineteen-year-old Dwight Gooden goes 5.0 innings and strikes out five Astros to win his major league debut in Houston, 3-2. Gooden finishes the season with a major league rookie record 276 strikeouts. The righthander also becomes the second straight Mets player to win the NL Rookie of the Year award when he is given the honor in the off-season.

DECEMBER 12, 1984 The Mets acquire Gary Carter in exchange for infielder Hubie Brooks, catcher Mike Fitzgerald, outfielder Herm Winningham and pitcher Floyd Youmans.

OCTOBER 2, 1985 Dwight Gooden beats St. Louis, 5-2, on the road for his 24th win of the season. The 10-strikeout complete game caps a spectacular season for "Dr. K" in which the 20-year-old finishes with a league best in ERA (1.53), wins, innings (276.2), strikeouts (268) and complete games (16). In the off-season, he becomes the youngest player to win the NL Cy Young award.

SEPTEMBER 17, 1986 A 4-2 win over Chicago (NL) at Shea clinches the NL East for the Mets. It is the earliest calendar clinching date in NL East history.

OCTOBER 5, 1986 In the season finale, the Mets beat Pittsburgh, 9-0, at Shea for their 108th victory of the year. The team sets franchise records for wins, home wins (55), road wins (53), home runs (148), batting average (.263) and attendance (2,762,417).

OCTOBER 11, 1986 Lenny Dykstra's two-run walkoff home run in the ninth inning lifts the Mets to a 6-5 win in Game Three of the NLCS vs. Houston.

OCTOBER 15, 1986 The Mets clinch the third NL pennant in club history when they score three times in the 16th inning of Game Six and beat Houston, 7-6.

OCTOBER 25, 1986 Bill Buckner's error allows Ray Knight to score Game Six's game-winning run in the bottom of the 10th inning and tie the World Series at three games apiece.



Perhaps the most famous play in Mets history; Mookie Wilson's roller up the first base line plates Ray Knight with the game-winning run in the bottom of the 10th inning in Game Six of the 1986 World Series. The win evened the series and forced Game Seven.

OCTOBER 27, 1986 Jesse Orosco strikes out Marty Barrett swinging to save an 8-5 win in Game Seven over Boston and give the Mets their second World Series title.

JULY 7, 1987 The Mets sweep a doubleheader in Atlanta to make Davey Johnson the winningest manager in club history, surpassing Gil Hodges' 339 victories.

SEPTEMBER 22, 1988 Ron Darling throws a six-hitter and the Mets beat the Phillies, 3-1, to clinch the NL East for the fourth time in franchise history.

OCTOBER 9, 1988 Mike Scioscia hits a two-run home run in the top of the ninth inning to send Game Four of the NLCS into extra innings, where the Dodgers win and deny the Mets a three-to-one series lead. The Dodgers go on to win the pennant in seven games.

MAY 26, 1990 The Mets beat San Diego, 11-0 in what turns out to be Davey Johnson's last win as a Mets manager. His 595 victories are a club record.

MAY 29, 1990 Bud Harrelson replaces Davey Johnson to become the 12th manager in club history.

SEPTEMBER 27, 1991 AI Harazin takes over for Frank Cashen as the team's General Manager.

SEPTEMBER 30, 1991 Mike Cubbage is named the interim manager after Bud Harrelson is dismissed.

OCTOBER 6, 1991 Howard Johnson drives in his 117th run of the season in a 7-0 win at Philadelphia to finish with the league lead and set a franchise record.

OCTOBER 11, 1991 Jeff Torborg signs a four-year contract to manage the team.

DECEMBER 2, 1991 Bobby Bonilla and the Mets agree to terms on a five-year contract.

MAY 19, 1993 Dallas Green becomes the 15th manager in club history after Jeff Torborg resigns.

JUNE 22, 1993 AI Harazin resigns his position of General Manager and Joe McIlvaine becomes Executive VP of Baseball Operations on July 8th.

AUGUST 26, 1996 Bobby Valentine succeeds Dallas Green as manager.

SEPTEMBER 14, 1996 Todd Hundley hits his 41st home run of the season in a 6-5 win at home against Atlanta to set a major league record for home runs in a season by a catcher.

JUNE 16, 1997 Dave Mlicki throws his first career complete game to help the Mets to a 6-0 win over the Yankees at Yankee Stadium in the first ever regular-season game between the clubs.

JULY 16, 1997 Steve Phillips is named the club's new General Manager.

MAY 22, 1998 The Mets acquire Mike Piazza from Florida in exchange for Preston Wilson, Ed Yarnell and Geoff Goetz.

OCTOBER 4, 1999 In a one-game playoff at Cincinnati with the National League Wild Card on the line, Al Leiter throws a two-hitter and the Mets beat the Reds, 5-0. The win sends the Mets to their fifth postseason appearance in team history.

OCTOBER 9, 1999 Todd Pratt hits a 10th-inning solo home run just over the leaping try of centerfielder Steve Finley and the Mets beat Arizona, 4-3, in Game Four to close out the NLDS.

OCTOBER 17, 1999 Robin Ventura hits a game-ending, bases-loaded home run in the 15th inning that is officially scored a single to help the Mets to a 4-3 win over Atlanta and a three-to-two series deficit in the NLCS.

OCTOBER 19, 1999 New York climbs back from a 5-0 first inning deficit in Game Six of the NLCS to take leads of 8-7 and 9-8, but loses 10-9 in 11 innings to fall four games-to-two to the Braves.

DECEMBER 23, 1999 The Mets acquire lefthanded pitcher Mike Hampton and Derek Bell from Houston for a package of three players.

MARCH 30, 2000 The Mets finish a historic two-game, season-opening set in Japan against Chicago with a 5-1 victory after Benny Agbayani hits a pinch-hit grand slam in the 11th inning.

JUNE 30, 2000 The Mets score a then franchiserecord 10 runs in the eighth inning, highlighted by Mike Piazza's three-run home run as they top the Braves, 11-8.

JULY 8, 2000 The Yankees sweep the Mets in a spiltstadium doubleheader. It is the first time that two teams play two games in two different ballparks in one day in 97 years.

OCTOBER 8, 2000 Bobby J. Jones throws a one-hitter to help the Mets beat the Giants, 4-0, and clinch the National League Divisional Series three games-to-one.

OCTOBER 16, 2000 Mike Hampton earns his second win of the National League Championship Series, beating the Cardinals, 7-0 to clinch the NLCS MVP and send the Mets to their fourth World Series.

OCTOBER 26, 2000 The Yankees beat the Mets, 4-2, in Game Five of the World Series to clinch the title, fourgames-to-one.

SEPTEMBER 21, 2001 In New York City's first sporting event after the tragic events of September 11th, Mike Piazza hits a two-run home run in the eighth inning to lift the Mets past the Braves, 3-2.

AUGUST 24, 2002 Fred Wilpon becomes the sole owner of the Mets, completing his purchase of Nelson Doubleday's half of the team.

OCTOBER 28, 2002 Art Howe is named the 17th manager in team history.

JUNE 10, 2003 José Reyes makes his major league debut, going 2-4 with a double in a 9-7 loss at Texas.

SEPTEMBER 25, 2003 Hall of Fame radio announcer Bob Murphy calls his last game after 42 years, a 3-1 Mets loss at home to Pittsburgh.

MAY 5, 2004 Mike Piazza becomes the all-time home run leader as catcher with his 352nd at home against San Francisco.

JULY 21, 2004 David Wright makes his major league debut, hitting seventh and starting at third base in a 5-4 win over Montreal.

SEPTEMBER 30, 2004 Omar Minaya is named Executive Vice President and General Manager.

NOVEMBER 4, 2004 Willie Randolph is hired as the 18th manager in team history.

DECEMBER 16, 2004 The Mets and Pedro Martinez agree to terms on a four-year contract.

JULY 11, 2006 The Mets send a team-record six players to the All-Star Game in Pittsburgh. David Wright hits a home run to get the National League on the board in the second, but the AL pulls out a 3-2 win.

SEPTEMBER 18, 2006 José Valentin hits two home runs and the Mets blank the Marlins, 4-0, to clinch their first NL East title since 1988.

SEPTEMBER 28, 2006 Carlos Beltrán hits his 41st home run of the season to tie the franchise record, originally set by Todd Hundley in 1996.

OCTOBER 7, 2006 Using a three-run first inning to set the tone, the Mets complete a three-game, NLDS sweep of Los Angeles with a 9-5 victory in Game Three.

OCTOBER 19, 2006 Despite a spectacular leaping grab by Endy Chavez in leftfield to rob Scott Rolen of a sixth-inning home run, the Mets fall to the Cardinals, 3-1, in Game Seven of the NLCS.

SEPTEMBER 30, 2007 The Marlins score seven firstinning runs to beat the Mets, 8-1, in the season finale and deny the Mets a second straight postseason berth.

FEBRUARY 2, 2008 The Mets acquire Johan Santana from the Twins in exchange for a package of four players.

JUNE 17, 2008 Willie Randolph is replaced by Jerry Manuel, who becomes the 19th manager in franchise history.

SEPTEMBER 28, 2008 The Marlins beat the Mets, 4-2, in Shea Stadium's final game and again deny the Mets a postseason berth.

APRIL 13, 2009 Citi Field opens its doors for the Mets' first game in their new home, but the Padres spoil the historic night with a 6-5 win.

APRIL 17, 2009 Gary Sheffield becomes the first player to hit his 500th home run in a Mets uniform when he goes deep off Milwaukee's Mitch Stetter in a 5-4 win at Citi

AUGUST 23, 2009 Eric Bruntlett turns an unassisted triple play on Jeff Francoeur's line drive to end the Phillies' 9-7 win over the Mets at Citi Field. It was the second unassisted triple play to end a game in MLB history.

APRIL 17, 2010 The Mets beat the Cardinals, 2-1, in 20 innings at Busch Stadium in St. Louis. It marks the team's fourth longest contest by innings and the first time the team won a game lasting 20 innings or longer.

MAY 7, 2010 Rod Barajas hits the first walk-off home run in Citi Field history in the bottom of the ninth inning, lifting the Mets to a 6-5 win over the Giants.

JUNE 10, 2010 Jonathon Niese tosses a one-hitter, retiring the final 21 straight batters, to beat the Padres, 3-0. Niese joins Tom Seaver as the only Mets pitcher to finish a game one batter from perfection. Chris Denorfia doubled in the third inning for the lone San Diego hit.

OCTOBER 4, 2010 The Mets relieve Omar Minaya of his duties as Executive Vice President of Baseball Operations and General Manager. The club also announces that they decline to pick up manager Jerry Manuel's 2011 option.

OCTOBER 29, 2010 The Mets hire Sandy Alderson as the 12th General Manager in team history.

NOVEMBER 23, 2010 The club introduces Terry Collins as the 20th manager in franchise history.

JUNE 28, 2011 The Mets hit two grand slams (Jason Bay, Carlos Beltrán) in the same game for the second time in team history in a 14-3 win.

AUGUST 15, 2011 Jason Isringhausen notches his 300th save in a 5-4, 10-inning win at San Diego.

SEPTEMBER 28, 2011 José Reyes goes 1-1 with a bunt single to finish with a .337 batting average. Reyes becomes the first Met to ever win the batting title.

APRIL 26, 2012 David Wright hits a two-run home run off Mark Buehrle at Citi Field to record his 734th and 735th career RBI, passing Darryl Strawberry on the club's all-time list.



Johan Santana celebrates after the first no-hitter in Mets history

JUNE 1, 2012 Johan Santana throws the first no-hitter in team history beating St. Louis, 8-0, at Citi Field. Santana strikes out David Freese for the final out.

SEPTEMBER 26, 2012 David Wright singles off Pittsburgh's Jeff Locke for his 1,419th career hit, breaking Ed Kranepool's team record of 1,418 hits.

SEPTEMBER 27, 2012 R.A. Dickey beats the Pirates, 6-5, for his 20th win of the season. Dickey works 7.2 innings and allows three earned runs to become the sixth Mets pitcher to reach the 20-win plateau.

MARCH 21, 2013 David Wright is named the fourth team captain in franchise history.

MAY 28, 2013 Lucas Duda delivers a Subway Series walk-off RBI single off Mariano Rivera (his final appearance vs. the Mets) in a 2-1 win.

JUNE 16, 2013 The Mets host the All-Star Game at Citi Field. David Wright and Matt Harvey both start. The National League loses, 3-0.

SEPTEMBER 29, 2013 Mike Piazza is inducted into the Mets Hall of Fame, becoming the 27th member.

MAY 14-15, 2014: Rafael Montero and Jacob deGrom make their major league debuts in consecutive games vs. the Yankees. It was the first time in team history the Mets had starters make their debuts in consecutive games.

JULY 8, 2014 The Mets beat the Braves, 5-3, for the club's 4,000th win in franchise history.

SEPTEMBER 15, 2014 Jacob deGrom ties a modernera major league record with eight strikeouts to begin the game vs. Miami at Citi Field. He tied Houston's Jim Deshaies.

NOVEMBER 10, 2014 Jacob deGrom is named the National League Rookie of the Year. He becomes the fifth player in Mets history to capture Rookie of the Year honors.

APRIL 23, 2015 The Mets beat the Braves 6-3 at Citi Field to complete a 10-0 homestand. The club tied the franchise-record with its 11th straight victory.

JULY 31, 2015 The Mets acquire Yoenis Céspedes from the Detroit Tigers. Later that night, Wilmer Flores hits a walk-off home run in the 12th inning to beat Washington, 2-1, two days after a rumored trade to Milwaukee fell through.

AUGUST 2, 2015 Curtis Granderson, Daniel Murphy and Lucas Duda all homer in the third inning as the Mets complete the sweep vs. the Nationals with a 5-2 win. The Mets move into a first place tie in the NL East.

AUGUST 24, 2015 David Wright returned after missing 115 games and homers in his first at-bat in Philadelphia. The Mets hit a team record eight home runs in a 16-7 win.

SEPTEMBER 8, 2015 The Mets rally from a 7-1 deficit to beat Washington, 8-7. Kirk Nieuwenhuis hits a solo homer in the eighth off Jonathan Papelbon. The Mets lead the Nationals by six games in the NL East.

SEPTEMBER 26, 2015 The Mets pound the Reds 10-2 at Cincinnati to clinch the NL East.

OCTOBER 9, 2015 Jacob deGrom ties a postseason franchise-record with 13 strikeouts at Los Angeles. He outduels Clayton Kershaw as the Mets won Game 1 of the NLDS, 3-1.

OCTOBER 15, 2015 The Mets edge the Dodgers, 3-2 in Los Angeles in the deciding Game 5 of the NLDS. Jacob deGrom won his second game of the series. Daniel Murphy's sixth inning solo home run snaps a 2-2 tie. Jeurys Familia pitched the final 2.0 innings for the save.

OCTOBER 21, 2015 The Mets complete a four-game sweep of the Chicago Cubs with a 8-3 win in the NLCS to advance to their fifth World Series. Daniel Murphy sets a postseason record with a home run in six straight games. Lucas Duda hit a three-run home run in the first inning.

OCTOBER 30, 2015 Citi Field hosts its first World Series game. The Mets beat Kansas City, 9-3. David Wright hits a home run in his first at-bat and had four RBI. The Mets trail the Series, two games to one.

NOVEMBER 1, 2015 The Royals score two runs in the ninth inning to force extra innings and plate five runs in the 12th to win the World Series.

SEPTEMBER 17, 2016 Curtis Granderson becomes the first player in team history to hit two extra inning homers — ties the game in the 11th and hits a walkoff homer in the 12th to beat the Twins, 3-2.

SEPTEMBER 22, 2016 José Reyes hits a two-run homer in the ninth to tie the game and then trailing by two, Asdrubal Cabrera hits a three-run walk-off home run in the 11th to top the Phillies, 9-8.

OCTOBER 1, 2016 The Mets clinch the first Wild Card with a 5-3 win at Philadelphia...Bartolo Colón wins his 15th game and Jeurys Familia finishes with a franchise record 51 saves.

OCTOBER 5, 2016 The Mets fall 3-0 to the Giants in the one-game Wild Card Game...Noah Syndergaard tosses 7.0 shutout innings and strikes out 10...Conor Gillaspie hits a three-run homer off Jeurys Familia in the ninth inning.

APRIL 11, 2017 Yoenis Céspedes hits three homers in Philadelphia...He becomes the first player in team history to hit three homers two times (also: August 21, 2015 at Colorado).

MAY 20, 2017 Terry Collins manages his 1,013th game with the Mets, passing Davey Johnson for the most in team history. Collins finished with 1,134 games managed as New York's skipper.

OCTOBER 23, 2017 The Mets name Mickey Callaway the 21st manager in team history.

JANUARY 1, 2018 The New York Rangers defeated the Buffalo Sabres, 3-2, in front of a sellout crowd at the 2018 Bridgestone Winter Classic held at Citi Field. The Rangers won in overtime on a power play goal by J.T. Miller.



HIT FOR THE CYCLE

NEW YORK METS

Player	Opponent	Date	At-Bats
Jim Hickman	vs. St. Louis	8/7/63	1B, 2B, 3B, HR, FO
Tommie Agee	vs. St. Louis	7/6/70	FO, 1B, HR, 2B, 3B
Mike Phillips	at Chicago	6/25/76	K, 2B, 3B, HR, 1B
Keith Hernandez	at Atlanta (19)	7/4/85	2B, LO, 3B, FO, HR, FO, 1B, BB,
			GO, FO, GO
Kevin McReynolds	at St. Louis	8/1/89	2B, GO, HR, 1B, 3B
Alex Ochoa	at Philadelphia	7/3/96	1B, 3B, 2B, HR, 2B
John Olerud	vs. Montreal	9/11/97	2B, 1B, FO, HR, 3B
Eric Valent	at Montreal	7/29/04	1B, 2B, HR, 3B, BB
Jose Reyes	vs. Cincinnati	7/21/06	HR, 2B, 3B, K, 1B
Scott Hairston	at Colorado	4/27/12	1B, HR, 3B, 2B, K

OPPONENTS

Player	Opponent	Date	At-Bats
Wes Parker	vs. Los Angeles	5/7/70	2B, GO, HR, 1B, 3B
Ray Lankford	at St. Louis	9/15/91	2B, 1B, 3B, HR
Vladimir Guerrero	at Montreal	9/14/03	2B, 1B, 3B, HR

ARIZONA DIAMONDBACKS (NL WEST)

2017 RECORD: 93-69 (2nd Place, NL West) | 1st Wild Card

2018 MANAGER: Torey Lovullo



2017 RESULTS

OVERALL	1-6
AT ARIZONA	0-3
AT NEW YORK	1-3

OVERALL

OVERALL	.69-70
AT ARIZONA	.36-33
AT NEW YORK	. 33-37

POSTSEASON

OVERALL3-1



STADIUM:

Chase Field (48,635)

YEAR OPENED: 1998

ADDRESS:

401 East Jefferson St. Phoenix, AZ 85004

PHONE:

(602) 462-6500

ALL-TIME SERIES RESULTS VS. ARIZONA

Year	Home	Road	Total	Year	Home	Road	Total	Year	Home	Road	Total
1998	3-3	2-1	5-4	2005	2-1	4-0	6-1	2012	2-1	2-2	4-3
1999	0-3	2-4	2-7	2006	2-1	4-0	6-1	2013	2-2	2-1	4-3
2000	5-1	2-1	7-2	2007	1-2	3-1	4-3	2014	1-2	3-0	4-2
2001	2-1	1-2	3-3	2008	1-2	2-1	3-3	2015	3-0	2-2	5-2
2002	0-4	2-1	2-5	2009	1-3	1-2	2-5	2016	0-3	1-2	1-5
2003	1-2	1-2	2-4	2010	1-2	0-3	1-5	2017	1-3	0-3	1-6
2004	2-1	2-2	4-3	2011	3-0	0-3	3-3				

SERIES RECORDS

Longest Winning Streak, Mets	8, 5/31/06-5/5/07
Longest Winning Streak, Diamondbacks	6, 8/17/16-8/22/17
Largest Margin of Victory, Mets	14, 8/24/05 (Mets-18, D-Backs-4 at Arizona)
Largest Margin of Victory, Diamondbacks	13, 8/1/10 (D-Backs-14, Mets-1 at New York)
Most Runs Scored, Mets	18, 8/24/05 (Mets-18, D-Backs-4 at Arizona)
Most Runs Scored, Diamondbacks	14, two times, last, 8/1/10 (D-Backs-14, Mets-1 at New York)
Most Runs Scored, Both Teams	22, 8/24/05 (Mets-18, D-Backs-4 at Arizona)
Longest Game, Innings	15 innings, 7/4/13 (D-Backs-5, Mets-4 at New York)
Shutouts By	Mets: 4, Diamondbacks: 5

SERIES SWEEPS

Last Three-Game Sweep, Mets	At Arizona: 4/14/14-4/16/14. At New York: 7/10/15-7/12/15
Last Three-Game Sweep, Diamondbacks	At Arizona: 5/15/17-5/17/17. At New York: 8/9/16-8/11/16
Last Four-Game Sweep, Mets	At Arizona: 6/8/06-6/11/06
Last Four-Game Sweep, Diamondbacks	

MOST HOME RUNS SURRENDERED

	CAREER	
Pito	her	HR
1.	Tom Seaver	212
2.	Jerry Koosman	187
3.	Ron Darling	155
4.	Sid Fernandez	138
5.	Bobby J. Jones	137

	SEASUN	
Pitc	her	HR
1.	Roger Craig (1962)	35
2.	Pedro Astacio (2002)	32
3.	Jay Hook (1962)	31
T4.	Pete Harnisch (1996)	30
	Rick Reed (1998)	30
T6.	Roger Craig (1963)	28
	Rick Reed (2000)	28
	Steve Trachsel (2001)	28
	Jacob deGrom (2017)	28
10.	Chris Capuano (2011)	27

ATLANTA BRAVES INLEAST

2017 RECORD: 72-90 (3rd Place, NL East)

2018 MANAGER: Brian Snitker



2017 RESULTS

OVERALL12-7
AT ATLANTA
AT NEW YORK 5-4

OVERALL

OVERALL	3/6-444-1
AT ATLANTA	164-209
AT NEW YORK	207-204-1
AT MII WALIKEE	5-31

POSTSEASON

OVERALL5-4



STADIUM:

SunTrust Park (41,500)

YEAR OPENED:

2017

ADDRESS:

755 Battery Ave. Atlanta, GA 30339

PHONE:

(404) 522-7630

ALL-TIME SERIES RESULTS VS. ATLANTA

Year	Home	Road	Total	Year	Home	Road	Total	Year	Home	Road	Total
1962	3-6	3-6	6-12	1981	2-1	1-2	3-3	2000	4-3	2-4	6-7
1963	5-4	1-8	6-12	1982	1-5	2-4	3-9	2001	4-5	5-5	9-10
1964	3-6	1-8	4-14	1983	3-3	1-5	4-8	2002	4-6	3-6	7-12
1965	5-4	0-9	5-13	1984	3-3	5-1	8-4	2003	5-4	3-7	8-11
1966	2-7	2-7	4-14	1985	5-1	5-1	10-2	2004	5-5	2-7	7-12
1967	7-2	3-6	10-8	1986	5-1	3-3	8-4	2005	5-5	1-8	6-13
1968	2-7-1	4-5	6-12-1	1987	3-3	2-4	5-7	2006	5-4	6-3	11-7
1969	4-2	4-2	8-4	1988	3-3	5-1	8-4	2007	4-5	5-4	9-9
1970	4-2	2-4	6-6	1989	6-0	4-2	10-2	2008	6-3	1-8	7-11
1971	3-3	2-4	5-7	1990	5-1	3-3	8-4	2009	2-7	3-6	5-13
1972	3-3	2-4	5-7	1991	1-5	2-4	3-9	2010	4-5	3-6	7-11
1973	2-4	4-2	6-6	1992	1-5	4-2	5-7	2011	4-5	5-4	9-9
1974	3-3	1-5	4-8	1993	1-5	2-4	3-9	2012	4-5	2-7	6-12
1975	3-3	5-1	8-4	1994	3-3	1-2	4-5	2013	4-5	5-5	9-10
1976	5-1	3-3	8-4	1995	5-1	3-4	8-5	2014	5-5	5-4	10-9
1977	3-3	2-4	5-7	1996	4-3	2-4	6-7	2015	6-3	5-5	11-8
1978	4-2	2-4	6-6	1997	4-2	3-3	7-5	2016	2-7	7-3	9-10
1979	3-3	5-1	8-4	1998	3-3	0-6	3-9	2017	5-4	7-3	12-7
1980	5-1	4-2	9-3	1999	2-4	1-5	3-9				

SERIES RECORDS

Longest Winning Streak, Mets	7, 6/3/79-8/16/79
Longest Winning Streak, Braves	12, 6/20/62-4/15/63
Largest Margin of Victory, Mets	14, 8/7/71 (Mets-20, Braves-6 at Atlanta)
Largest Margin of Victory, Braves	16, two times, last, 7/2/99 (Braves-16, Mets-0 at New York)
Most Runs Scored, Mets	20, 8/7/71 (Mets-20, Braves-6 at Atlanta)
Most Runs Scored, Braves	18, 4/7/04 (Braves-18, Mets-10 at Atlanta)
Most Runs Scored, Both Teams	29, (19 innings), 7/4/85 (Mets-16, Braves-13 at Atlanta)
Longest Game, Innings	
Shutouts By	Mets: 53. Braves: 52

Last Two-Game Sweep, Mets	At New York: 4/24/90-4/25/90. At Atlanta: 5/4/09-5/5/09
Last Two-Game Sweep, Braves	At New York: 9/8/11 (DH). At Atlanta: 4/5/08-4/6/08
Last Three-Game Sweep, Mets	At New York: 4/21/15-4/23/15. At Atlanta: 4/22/16-4/24/16
Last Three-Game Sweep, Braves	At New York: 9/19/16-9/21/16. At Atlanta: 9/19/15-9/21/15
Last Four-Game Sweep, Mets	At New York: 7/20/89-7/23/89. At Atlanta: 9/10/15-9/13/15
Last Four-Game Sweep, Braves	At New York: None. At Atlanta: 5/20/08-5/22/08

CHICAGO CUBS (NI CENTRAL)

2017 RECORD: 92-70 (1st Place, NL Central) 2018 MANAGER: Joe Maddon



2017

OVERALL

POSTSEASON

OVERALL 4-0



STADIUM:

Wrigley Field (41,019)

YEAR OPENED: 1914

ADDRESS:

1060 West Addison St. Chicago, IL 60613

PHONE:

(773) 404-2827

ALL-TIME SERIES RESULTS VS. CHICAGO

Year	Home	Road	Total	Year	Home	Road	Total		Year	Home	Road	Total
1962	4-5	5-4	9-9	1981	3-1-1	5-4	8-5-1	_	2000	4-0	1-2	5-2
1963	4-5	3-6	7-11	1982	4-5	5-4	9-9		2001	1-2	1-2	2-4
1964	5-4	2-7	7-11	1983	4-5	5-4	9-9		2002	3-0	2-1	5-1
1965	3-6	4-5-1	7-11-1	1984	5-4	1-8	6-12		2003	1-2	0-3	1-5
1966	5-4	5-4	10-8	1985	9-0	5-4	14-4		2004	2-1	0-3	2-4
1967	2-4	3-9	5-13	1986	6-3	6-3	12-6		2005	3-0	1-2	4-2
1968	4-5	6-3	10-8	1987	6-3	3-6	9-9		2006	1-2	2-1	3-3
1969	5-4	5-4	10-8	1988	6-3	3-6	9-9		2007	3-1	2-1	5-2
1970	4-6	7-1	11-7	1989	6-3	2-7	8-10		2008	2-2	0-2	2-4
1971	4-5	3-6	7-11	1990	3-6	6-3	9-9		2009	2-1	1-2	3-3
1972	6-3	2-7	8-10	1991	1-7	5-4	6-11		2010	3-1	1-2	4-3
1973	3-6	4-4	7-10	1992	6-3	3-6	9-9		2011	1-2	1-2	2-4
1974	2-7	8-1	10-8	1993	2-4	3-4	5-8		2012	1-2	1-2	2-4
1975	6-3	5-4	11-7	1994	1-1	3-0	4-1		2013	1-2	2-1	3-3
1976	6-3	7-2	13-5	1995	1-3	2-1	3-4		2014	2-2	0-3	2-5
1977	5-4	4-5	9-9	1996	3-3	2-4	5-7		2015	0-3	0-4	0-7
1978	3-5	4-6	7-11	1997	3-3	2-3	5-6		2016	4-0	1-2	5-2
1979	4-5	6-3	10-8	1998	2-1	3-3	5-4		2017	2-1	0-3	2-4
1980	5-4	3-6	8-10	1999	3-0	3-3	6-3					

SERIES RECORDS

Longest Winning Streak, Mets	
Longest Winning Streak, Cubs	
Largest Margin of Victory, Mets	18, 5/26/64 (Mets-19, Cubs-1 at Chicago)
Largest Margin of Victory, Cubs	13, two times, last, 3/31/03 (Cubs-15, Mets-2 at New York)
Most Runs Scored, Mets	23, 8/16/87 (Mets-23, Cubs-10 at Chicago)
Most Runs Scored, Cubs	
Most Runs Scored, Both Teams	
Longest Game, Innings	14 innings, four times, last, 8/11/91 (Cubs-3, Mets-2 at Chicago)
Shutouts By	

Last Two-Game Sweep, Mets	At New York: 9/14/88-9/15/88. At Chicago: 7/17/95-7/18/95
Last Two-Game Sweep, Cubs	At New York: 9/29/82-9/30/82. At Chicago: 4/21/08-4/22/08
Last Three-Game Sweep, Mets	At New York: 8/5/05-8/7/05. At Chicago: 4/4/94-4/6/94
Last Three-Game Sweep, Cubs	At New York: 6/30/15-7/2/15. At Chicago: 9/12/17-9/14/17
Last Four-Game Sweep, Mets	At New York: 6/30/16-7/3/16. At Chicago: None
Last Four-Game Sweep, Cubs	At New York: 8/2/91-8/5/91. At Chicago: 5/11/15-5/14/15
Last Five-Game Sweep, Mets	At New York: None. At Chicago: 6/22/70-6/25/70
Last Five-Game Sweep, Cubs	At New York: None. At Chicago: None

HISTORY

CINCINNATI REDS (NL CENTRAL)

2017 RECORD: 68-94 (5th Place, NL Central)

2018 MANAGER: Bryan Price



2017

OVERALL 4	-3
AT CINCINNATI1	-2
AT NEW YORK	3-1

OVERALL

OVERALL	.284-31/
AT CINCINNATI	.128-168
AT NEW YORK	.156-149

POSTSEASON

OVERALL3-2



STADIUM:

Great American Ball Park (42,271)

YEAR OPENED: 2003

ADDRESS:

100 Joe Nuxhall Way Cincinnati, OH 45202

PHONE:

(513) 765-7000

ALL-TIME SERIES RESULTS VS. CINCINNATI

Year	Home	Road	Total	Year	Home	Road	Total	Year	Home	Road	Total
1962	5-4	0-9	5-13	1981	1-5	2-2	3-7	2000	3-3	1-2	4-5
1963	4-5	4-5	8-10	1982	4-2	1-5	5-7	2001	0-3	2-1	2-4
1964	3-6	4-5	7-11	1983	3-3	2-4	5-7	2002	2-1	2-1	4-2
1965	6-3	1-8	7-11	1984	5-1	4-2	9-3	2003	1-2	3-0	4-2
1966	4-5	3-5	7-10	1985	3-3	5-1	8-4	2004	1-2	2-1	3-3
1967	4-5	2-7	6-12	1986	2-4	6-0	8-4	2005	3-0	0-3	3-3
1968	5-4	3-6	8-10	1987	3-3	2-4	5-7	2006	2-2	2-1	4-3
1969	3-3	3-3	6-6	1988	4-2	3-2	7-4	2007	3-1	2-1	5-2
1970	3-3	1-5	4-8	1989	4-2	4-2	8-4	2008	2-1	2-2	4-3
1971	3-3	1-5	4-8	1990	4-2	2-4	6-6	2009	2-1	2-1	4-2
1972	1-5	3-3	4-8	1991	3-3	4-2	7-5	2010	1-2	1-2	2-4
1973	2-4	2-4	4-8	1992	4-2	1-5	5-7	2011	1-2	4-0	5-2
1974	2-4	1-5	3-9	1993	2-4	4-2	6-6	2012	1-4	1-2	2-6
1975	3-3	1-5	4-8	1994	3-0	1-2	4-2	2013	0-3	2-1	2-4
1976	4-2	2-4	6-6	1995	4-2	1-5	5-7	2014	2-1	2-1	4-2
1977	1-5	1-5	2-10	1996	4-2	2-4	6-6	2015	3-0	4-0	7-0
1978	3-3	2-4	5-7	1997	6-0	3-2	9-2	2016	3-0	3-0	6-0
1979	2-4	2-4	4-8	1998	4-2	2-1	6-3	2017	3-1	1-2	4-3
1980	2-4	2-4	4-8	1999	0-3	5-2	5-5				

SERIES RECORDS

Longest Winning Streak, Mets	14, 9/7/14 - 9/7/16
Longest Winning Streak, Reds	9, two times, last, 6/8/77-4/29/78
Largest Margin of Victory, Mets	14, 4/19/98 (Mets-14, Reds-0 at Cincinnati)
Largest Margin of Victory, Reds	12, 5/4/85 (Reds-14, Mets-2 at Cincinnati)
Most Runs Scored, Mets	15, 4/28/97 (Mets-15, Reds-2 at Cincinnati)
Most Runs Scored, Reds	15, 5/13/80 (Reds-15, Mets-4 at Cincinnati)
Most Runs Scored, Both Teams	25, 5/12/63 (Mets-13, Reds-12 at New York)
Longest Game, Innings	
Shutouts By	Mets: 32, Reds: 47

Last Two-Game Sweep, Mets	At New York: 4/22/97-4/23/97. At Cincinnati: 4/28/97-4/29/97
Last Two-Game Sweep, Reds	
Last Three-Game Sweep, Mets	
Last Three-Game Sweep, Reds	
Last Four-Game Sweep, Mets	At New York: 7/18/97-7/21/97. At Cincinnati: 9/24/15-9/27/15
Last Four-Game Sweep, Reds	
Last Five-Game Sweep, Mets	At New York: 7/5/84-7/8/84. At Cincinnati: None
Last Five-Game Sweep, Reds	

COLORADO ROCKIES (NI WEST)

2017 RECORD: 87-75 (3rd Place, NL West) | 2nd Wild Card

2018 MANAGER: Bud Black



2017

OVERALL

OVERALL	.101-91
AT COLORADO	.37-57
AT NEW YORK	64-34



STADIUM:

Coors Field (50,398)

YEAR OPENED:

1995

ADDRESS:

2001 Blake Street Denver, CO 80205

PHONE:

(303) 292-0200

ALL-TIME SERIES RESULTS VS. COLORADO

Year	Home	Road	Total	Year	Home	Road	Total	Ye	ar	Home	Road	Total
1993	4-2	2-4	6-6	2002	1-2	2-1	3-3	20		2-1	0-4	2-5
1994	0-3	1-2	1-5	2003	4-0	1-2	5-2	20	12	0-4	2-1	2-5
1995	3-1	1-4	4-5	2004	3-0	2-1	5-1	20	13	3-0	1-3	4-3
1996	4-2	1-5	5-7	2005	3-1	1-2	4-3	20	14	3-0	1-3	4-3
1997	4-2	1-4	5-6	2006	3-0	2-1	5-1	20	15	4-0	3-0	7-0
1998	4-2	2-1	6-3	2007	2-1	0-3	2-4	20	16	1-3	0-3	1-6
1999	2-1	3-3	5-4	2008	3-0	3-3	6-3	20	17	2-1	1-2	3-3
2000	4-2	2-1	6-3	2009	3-1	1-2	4-3					
2001	2-1	1-3	3-4	2010	2-1	1-2	3-3					

SERIES RECORDS

Longest Winning Streak, Mets	11, 5/4/14 - 8/23/15
Longest Winning Streak, Rockies	
Largest Margin of Victory, Mets	12, 7/14/17 (Mets-14, Rockies-2 at New York)
Largest Margin of Victory, Rockies	
Most Runs Scored, Mets	14, four times, last, 7/14/17, (Mets-14, Rockies-2 at New York)
Most Runs Scored, Rockies	18, 4/27/14 (Rockies-18, Mets-9 at Colorado)
Most Runs Scored, Both Teams	
Longest Game, Innings	14 innings, 4/26/95 (Rockies-11, Mets-9 at Colorado)
Shutouts By	

SERIES SWEEPS

Last Three-Game Sweep, Mets	At New York: 9/8/14-9/10/14. At Colorado: 8/21/15-8/23/15
Last Three-Game Sweep, Rockies	
Last Four-Game Sweep, Mets	
Last Four-Game Sweep, Rockies	

WINNING & LOSING STREAKS

LOSING STREAKS (11 OR MORE)

WINNING STREAKS (8 OR MORE)

Games	Year	Dates	Games	Year	Dates
11	1969	May 28-June 10	17	1962	May 21-June 6
11	1972	May 12-May 21	15	1963	June 28-July 14
11	1986	April 18-April 30	15	1982	August 15-August 31
11	1990	June 17-June 29	13	1962	August 9-August 21
11	2015	April 12-23	13	1980	August 31-September 12
10	1969	September 6-September 13	12	2002	August 10-August 23
10	1976	June 23-July 4	11	1962	July 15-July 26
10	1991	July 1-July 13	11	1963	July 18-July 28
10	2008	July 5-July 17	11	1965	August 1-August 13
9	1969	September 21-October 1		1991	August 9-August 21, Game #1
9	1985	July 2-July 10		2004	August 28-September 8
9	1985	August 3-August 13			
9	1998	May 21-May 31			
9	2000	April 16-April 25			
8	10 times	last, September 7-September 14			

HISTORY

LOS ANGELES DODGERS INL WEST

2017 RECORD: 104-58 (1st Place, NL West) | NL Champions

2018 MANAGER: Dave Roberts



2017

OVERALL

POSTSEASON

OVERALL 9-6



STADIUM:

Dodger Stadium (56,000)

YEAR OPENED: 1962

ADDRESS:

1000 Elysian Park Ave. Los Angeles, CA 90012

PHONE:

(323) 224-1500

ALL-TIME SERIES RESULTS VS. LOS ANGELES

Year	Home	Road	Total	Year	Home	Road	Total		Year	Home	Road	Total
1962	1-8	1-8	2-16	1981	1-2	0-3	1-5	_	2000	2-1	3-3	5-4
1963	1-8	1-8	2-16	1982	3-3	3-3	6-6		2001	2-1	2-1	4-2
1964	2-7-1	1-8	3-15-1	1983	3-4	2-3	5-7		2002	0-3	2-1	2-4
1965	3-6	3-6	6-12	1984	5-1	4-2	9-3		2003	1-2	2-1	3-3
1966	4-5	2-7	6-12	1985	2-4	3-3	5-7		2004	1-2	2-1	3-3
1967	4-5	2-7	6-12	1986	5-1	4-2	9-3		2005	2-1	1-2	3-3
1968	5-4	6-3	11-7	1987	3-3	3-3	6-6		2006	2-2	2-1	4-3
1969	6-0	2-4	8-4	1988	4-1	6-0	10-1		2007	2-1	3-4	5-5
1970	3-3	2-4	5-7	1989	3-3	4-2	7-5		2008	3-1	1-2	4-3
1971	4-2	3-3	7-5	1990	4-2	3-3	7-5		2009	1-2	0-3	1-5
1972	3-3	2-4	5-7	1991	3-3	2-4	5-7		2010	3-0	1-3	4-3
1973	3-3	2-4	5-7	1992	5-1	2-4	7-5		2011	2-1	3-1	5-2
1974	4-2	3-3	7-5	1993	2-4	2-4	4-8		2012	0-3	3-1	3-4
1975	2-4	4-2	6-6	1994	4-2	2-4	6-6		2013	1-2	0-3	1-5
1976	3-3	2-4	5-7	1995	3-3	3-3	6-6		2014	1-2	1-2	2-4
1977	3-3	1-5	4-8	1996	2-4	2-4	4-8		2015	2-2	2-1	4-3
1978	3-3	2-4	5-7	1997	2-3	3-3	5-6		2016	1-2	2-2	3-4
1979	3-3	0-6	3-9	1998	2-2	3-1	5-3		2017	0-3	0-4	0-7
1980	4-2	1-5	5-7	1999	1-3	3-1	4-4					

SERIES RECORDS

Longest Winning Streak, Mets	9, 5/18/86-8/30/86
Longest Winning Streak, Dodgers	11, 7/31/63-5/21/64
Largest Margin of Victory, Mets	13, 7/25/15 (Mets-15, Dodgers-2 at New York)
Largest Margin of Victory, Dodgers	14, 7/14/62 (Dodgers-17, Mets-3 at New York)
Most Runs Scored, Mets	15, 7/25/15 (Mets-15, Dodgers-2 at New York)
Most Runs Scored, Dodgers	17, two times, last, 7/14/62 (Dodgers-17, Mets-3 at New York)
Most Runs Scored, Both Teams	25, 5/25/62 (Dodgers-17, Mets-8 at Los Angeles)
Longest Game, Innings	
Shutouts By	Mets: 42. Dodgers: 59

Last Two-Game Sweep, Mets	At New York: 5/11/90-5/12/90. At Los Angeles: 5/21/90-5/22/90
Last Two-Game Sweep, Dodgers	At New York: 8/26/85-8/27/85. At Los Angeles: 4/20/94-4/21/94
Last Three-Game Sweep, Mets	At New York: 4/27/10-4/28/10. At Los Angeles: 8/28/89-8/30/89
Last Three-Game Sweep, Dodgers	At New York: 8/4/17-8/6/17. At Los Angeles: 8/12/13-8/14/13
Last Four-Game Sweep, Dodgers	

2018 MANAGER: Don Mattingly



2017OVERALL7-12 AT MIAMI 3-7

AT MIAMI3-7
AT NEW YORK4-5

OVERALL

OVERALL	215-199
AT MIAMI	101-102
AT NEW YORK	113-95
AT PUERTO RICO	1-2



STADIUM:

Marlins Park (37,422)

YEAR OPENED: 2012

ADDRESS:

501 Marlins Way Miami, FL 33125

PHONE:

(305) 480-1300

ALL-TIME SERIES RESULTS VS. MIAMI

Year	Home	Road	Total	Year	Home	Road	Total		Year	Home	Road	Total
1993	4-3	5-1	9-4	2002	7-3	4-5	11-8	-	2010	5-4	1-8	6-12
1994	2-4	2-2	4-6	2003	3-6	4-6	7-12		2011	5-4	4-5	9-9
1995	4-3	2-4	6-7	2004	2-8	2-7	4-15		2012	7-2	5-4	12-6
1996	4-2	2-5	6-7	2005	5-4	5-4	10-8		2013	5-4	3-7	8-11
1997	4-2	4-2	8-4	2006	6-4	5-4	11-8		2014	6-3	5-5	11-8
1998	3-3	4-2	7-5	2007	3-6	8-1	11-7		2015	6-4	5-4	11-8
1999	5-1	5-2	10-3	2008	5-4	5-4	10-8		2016	6-4	6-3	12-7
2000	4-2	2-4	6-6	2009	3-6	4-5	7-11		2017	4-5	3-7	7-12
2001	6-3	6-4	12-7	2010	5-4	1-8	6-12					

SERIES RECORDS

Longest Winning Streak, Mets	
Longest Winning Streak, Marlins	10, 7/10/04-9/8/04
Largest Margin of Victory, Mets	13, two times, last, 4/2/08 (Mets-13, Marlins-0 at Miami)
Largest Margin of Victory, Marlins	13, 8//8/12 (Marlins-13, Mets-0 at New York)
Most Runs Scored, Mets	
Most Runs Scored, Marlins	16, 9/11/06 (Marlins-16, Mets-5 at Miami)
Most Runs Scored, Both Teams	21, 9/11/06 (Marlins-16, Mets-5 at Miami)
Longest Game, Innings	20 innings, 6/8/13 (Marlins-2, Mets-1 at New York)
Shutouts By	Mets: 28, Marlins: 21

SERIES SWEEPS

Last Two-Game Sweep, Mets	At New York: 4/7/06-4/9/06. At Miami: 4/18/07-4/19/07
Last Two-Game Sweep, Marlins	At New York: 6/8/13-6/9/13. At Miami: 9/21/10-9/22/10
Last Three-Game Sweep, Mets	At New York: 7/11/14-7/13/14. At Miami: 8/3/15-8/5/15
Last Three-Game Sweep, Marlins	At New York: 9/8/09-9/10/09. At Miami: 9/18/17-9/20/17
Last Four-Game Sweep, Mets	At New York: 4/16/15-4/19/15. At Miami: None
Last Four-Game Sweep, Marlins	At New York: 8/30/04-9/2/04. At Miami: 5/13/10-5/16/10

METS BEST RECORD AFTER...

986)
986)
986)
986)
986)
986)
986)
986)

HISTORY

.WAUKEE BREWERS (NL CENTRAL)

2017 RECORD: 86-76 (2nd Place, NL Central)

2018 MANAGER: Craig Counsell



2017 OVERALL.....2-5 AT MILWAUKEE......0-3 AT NEW YORK2-2

OVERALL

OVERALL	74-60
AT MILWAUKEE	37-28
AT NEW YORK	37-32



STADIUM:

Miller Park (41,900)

YEAR OPENED: 2001

ADDRESS:

One Brewers Way Milwaukee, WI 53214

PHONE: (414) 902-4400

Year	Home	Road	Total	Year	Home	Road	Total	Yea	r Home	Road	Total
1998	3-0	5-1	8-1	2005	1-2	2-1	3-3	201	2 1-1	1-2	2-3
1999	2-2	3-0	5-2	2006	2-1	1-2	3-3	201	3 1-3	2-1	3-4
2000	5-1	2-1	7-2	2007	2-1	2-1	4-2	201	4 1-2	2-2	3-4
2001	3-0	0-3	3-3	2008	1-2	3-0	4-2	201	5 2-1	1-2	3-3
2002	3-0	2-1	5-1	2009	2-1	1-2	3-3	201	6 3-0	2-2	5-2
2003	1-5	2-1	3-6	2010	1-3	1-2	2-5	201	7 2-2	0-3	2-5
2004	1-2	3-0	4-2	2011	0-3	2-1	2-4				

ALL-TIME SERIES RESULTS VS. MILWAUKEE

SERIES RECORDS

Longest Winning Streak, Mets	
Longest Winning Streak, Brewers	
Largest Margin of Victory, Mets	13, 5/16/15 (Mets-14, Brewers-1 at New York)
Largest Margin of Victory, Brewers	9, 5/12/07 (Brewers-12, Mets-3 at New York)
Most Runs Scored, Mets	14, 5/16/15 (Mets-14, Brewers-1 at New York)
Most Runs Scored, Brewers	12, three times, last, 5/12/07 (Brewers-12, Mets-3 at New York)
Most Runs Scored, Both Teams	21, two times, last, 8/4/05 (Mets-9, Brewers-12 at New York)
Longest Game, Innings	13 innings, two times, last, 6/12/14 (Brewers-5, Mets-1 at New York)
Shutouts By	

Last Two-Game Sweep, Brewers	At New York: 6/5/03 (Doubleheader)
Last Three-Game Sweep, Mets	At New York: 5/20/16-5/22/16. At Milwaukee: 9/1/08-9/3/08
Last Three-Game Sweep, Brewers	At New York: 8/19/11-8/21/11. At Milwaukee: 5/12/17-5/14/17

						BIGGEST COMEBAC	KS
Deficit	Date	Opponent	Score	Deficit	Date	Opponent	Score
8 runs	9/2/72	at Houston	11-8	6 runs	4/1/96	vs. St. Louis	7-6
7 runs	6/30/00	vs. Atlanta	11-8	6 runs	6/14/80	vs. San Francisco	7-6
7 runs	6/2/11	vs. Pittsburgh	9-8	6 runs	6/5/78	vs. Los Angeles	9-8
6 runs	5/5/17	vs. Miami	8-7	6 runs	9/14/78	vs. Montreal	7-6
6 runs	7/4/16	vs. Miami	8-6	6 runs	7/20/75	vs. Houston	10-9
6 runs	9/8/15	at Washington	8-7	6 runs	9/23/75	at Chicago	8-6
6 runs	8/22/06	vs. St. Louis	8-7	6 runs	7/17/73	at Atlanta	8-7
6 runs	6/13/01	at Baltimore	7-6 (10)	6 runs	5/7/72	vs. San Diego	8-6
6 runs	5/15/99	at Philadelphia	9-7	6 runs	8/17/66	vs. Pittsburgh	8-7
6 runs	9/13/97	vs. Montreal	9-6 (11)	6 runs	4/23/65	at San Francisco	9-8
6 runs	7/13/97	at Atlanta	7-6 (10)				

PHILADELPHIA PHILLIES (NL EAST)

2017 RECORD: 66-96 (5th Place, NL East)

2018 MANAGER: Gabe Kapler



2017

OVERALL

OVERALL......468-500 AT PHILADELPHIA...232-252 AT NEW YORK236-248



STADIUM:

Citizens Bank Park (43,651)

YEAR OPENED: 2004

ADDRESS:

1 Citizens Bank Way Philadelphia, PA 19148

PHONE:

(215) 463-6000

ALL-TIME SERIES RESULTS VS. PHILADELPHIA

Year	Home	Road	Total	Year	Home	Road	Total	Year	Home	Road	Total
1962	2-7	2-7	4-14	1981	5-4	2-3	7-7	2000	2-4	4-3	6-7
1963	6-3	2-7	8-10	1982	5-4	2-7	7-11	2001	5-5	6-3	11-8
1964	2-7	1-8	3-15	1983	4-5	2-7	6-12	2002	3-6	6-4	9-10
1965	3-6	4-5	7-11	1984	7-2	3-6	10-8	2003	3-7	4-5	7-12
1966	1-8	6-3	7-11	1985	7-2	4-5	11-7	2004	3-6	5-5	8-11
1967	1-8	3-6	4-14	1986	6-3	2-7	8-10	2005	6-4	5-3	11-7
1968	3-6	5-4	8-10	1987	8-1	5-4	13-5	2006	6-3	5-5	11-8
1969	5-4	7-2	12-6	1988	6-3	4-5	10-8	2007	2-7	4-5	6-12
1970	6-3	7-2	13-5	1989	6-3	6-3	12-6	2008	5-4	6-3	11-7
1971	7-2	6-3	13-5	1990	6-3	4-5	10-8	2009	4-5	2-7	6-12
1972	5-4	8-1	13-5	1991	5-4	6-3	11-7	2010	5-4	4-5	9-9
1973	6-3	3-6	9-9	1992	3-6	3-6	6-12	2011	4-5	3-6	7-11
1974	4-5	3-6	7-11	1993	1-6	2-4	3-10	2012	3-6	7-2	10-8
1975	4-5	3-6	7-11	1994	2-1	2-5	4-6	2013	4-6	6-3	10-9
1976	3-6	2-7	5-13	1995	3-4	4-2	7-6	2014	5-4	8-2	13-6
1977	4-5	1-8	5-13	1996	4-2	3-4	7-6	2015	8-1	6-4	14-5
1978	3-6	3-6	6-12	1997	4-2	3-3	7-5	2016	6-4	6-3	12-7
1979	2-7	3-6	5-13	1998	3-3	5-1	8-4	2017	5-4	7-3	12-7
1980	1-8	5-4	6-12	1999	4-2	2-4	6-6				

SERIES RECORDS

Longest Winning Streak, Mets	10, two times, last, 5/9/15-8/31/15
	10, 6/29/80-9/25-80
	17, 9/25/16 (Mets-17, Phillies-0 at New York)
Largest Margin of Victory, Phillies	19, 6/11/85 (Phillies-26, Mets-7 at Philadelphia)
Most Runs Scored, Mets	17, 9/25/16 (Mets-17, Phillies-0 at New York)
Most Runs Scored, Phillies	
Most Runs Scored, Both Teams	
Longest Game, Innings18 innings, two ti	imes, last, 8/1/72 (Game One) (Mets-3, Phillies-2 at New York)
Shutouts By	Mets: 77 Phillies: 65

Last Two-Game Sweep, Mets	At New York: 5/6/09-5/7/09. At Philadelphia: 7/21/03-7/22/03
Last Two-Game, Phillies	At New York: 8/14/92-8/15/92. At Philadelphia: 4/12/83-4/13/83
Last Three-Game Sweep, Mets	At New York: 5/25/15-5/27/15. At Philadelphia: 4/10/17-4/12/17
Last Three-Game Sweep, Phillies	At New York: 4/26/13-4/28/13. At Philadelphia: 9/29/15-10/1/15
Last Four-Game Sweep, Mets	At New York: None. At Philadelphia: 8/24/15-8/27/15
Last Four-Game Sweep, Phillies	At New York: 6/19/95-6/22/95. At Philadelphia: 8/27/07-8/30/07
Last Five-Game Sweep, Phillies	At New York: 8/14/80-8/17/80. At Philadelphia: 6/25/82-6/27/82

HISTORY

401

PITTSBURGH PIRATES (NL CENTRAL

2017 RECORD: 75-87 (4th Place, NL Central)

2018 MANAGER: Clint Hurdle



2017

OVERALL

OVERALL......352-385-2 AT PITTSBURGH163-201-1 AT NEW YORK189-184-1



STADIUM:

PNC Park (38,362)

YEAR OPENED: 2001

ADDRESS:

115 Federal Street Pittsburgh, PA 15212

PHONE:

(412) 323-5000

ALL-TIME SERIES RESULTS VS. PITTSBURGH

Year	Home	Road	Total	Year	Home	Road	Total		Year	Home	Road	Total
1962	1-8	1-8	2-16	1981	1-4	2-2-1	3-6-1	_	2000	3-0	4-2	7-2
1963	3-6	1-8	4-14	1982	4-5	4-5	8-10		2001	1-2	3-0	4-2
1964	4-5	2-7	6-12	1983	5-4	4-5	9-9		2002	1-2	0-2	1-4
1965	1-8	3-6	4-14	1984	5-4	7-2	12-6		2003	2-1	2-1	4-2
1966	4-5	1-8	5-13	1985	5-4	5-4	10-8		2004	0-3	1-2	1-5
1967	7-2	4-5	11-7	1986	9-0	8-1	17-1		2003	2-1	2-1	4-2
1968	4-5	5-4	9-9	1987	7-2	5-4	12-6		2005	2-1	1-2	3-3
1969	4-5	6-3	10-8	1988	6-3	6-3	12-6		2006	5-1	0-3	5-4
1970	3-6	3-6	6-12	1989	4-5	5-4	9-9		2008	1-2	3-1	4-3
1971	5-4	5-4	10-8	1990	6-3	4-5	10-8		2009	3-0	1-3	4-3
1972	5-3	3-3	8-6	1991	4-5	2-7	6-12		2010	4-0	2-1	6-1
1973	7-2	6-3	13-5	1992	3-6	1-8	4-14		2011	2-2	2-2	4-4
1974	3-6	4-5	7-11	1993	2-4	2-5	4-9		2012	3-1	2-1	5-2
1975	1-8	4-5	5-13	1994	0-3	4-2	4-5		2013	1-3	1-2	2-5
1976	4-5	6-3	10-8	1995	3-1	1-2	4-3		2014	2-1	1-3	3-4
1977	3-6	1-8	4-14	1996	4-3	4-2	8-5		2015	0-3	0-3	0-6
1978	4-5	3-6	7-11	1997	5-1	2-3	7-4		2016	2-1	1-2	3-3
1979	3-6-1	5-4	8-10-1	1998	4-2	0-3	4-5		2017	1-2	2-1	3-3
1980	6-3	4-5	10-8	1999	5-1	2-1	7-2					

SERIES RECORDS

Longest Winning Streak, Mets	15, 6/6/86-4/9/87
Largest Margin of Victory, Mets	16, 4/17/76 (Mets-17, Pirates-1 at Pittsburgh)
Largest Margin of Victory, Pirates	17, 9/26/92 (Pirates-19, Mets-2 at Pittsburgh)
Most Runs Scored, Mets	
Most Runs Scored, Pirates	19, 9/26/92 (Pirates-19, Mets-2 at Pittsburgh)
Most Runs Scored, Both Teams	22, 8/1/96 (Pirates-13, Mets-9 at New York)
Longest Game, Innings	
Shutouts By	Mets: 61. Pirates: 62

Last Two-Game Sweep, Mets	At New York: 5/3/06-5/4/06. At Pittsburgh: 6/27/79-6/28/79
Last Two-Game Sweep, Pirates	
Last Three-Game Sweep, Mets	At New York: 5/8/09-5/10/09. At Pittsburgh: 9/17/01-9/19/01
Last Three-Game Sweep, Pirates	At New York: 8/14/15-8/16/15. At Pittsburgh: 5/22/15-5/24/15
Last Four-Game Sweep, Mets	
Last Four-Game Sweep, Pirates	At New York: 5/28/65-5/30/65. At Pittsburgh: 6/17/93-6/20/93

ST. LOUIS CARDINALS (NL CENTRAL)

2017 RECORD: 83-79 (3rd Place, NL Central)

2018 MANAGER: Mike Matheny



2017

OVERALL

POSTSEASON

OVERALL**7-5**



STADIUM:

Busch Stadium (43,975)

YEAR OPENED: 2006

ADDRESS:

700 Clark St. St. Louis, MO 63102

PHONE:

(314) 345-9600

ALL-TIME SERIES RESULTS VS. ST. LOUIS

Year	Home	Road	Total	Year	Home	Road	Total	Year	Home	Road	Total
1962	2-7	3-6	5-13	1981	4-1	2-4	6-5	2000	3-0	3-3	6-3
1963	4-5	1-8	5-13	1982	1-8	5-4	6-12	2001	0-3	1-2	1-5
1964	4-5	3-6	7-11	1983	5-4	1-8	6-12	2002	2-1	1-2	3-3
1965	4-5	1-8	5-13	1984	4-5	3-6	7-11	2003	1-2	0-3	1-5
1966	2-7	5-4	7-11	1985	5-4	3-6	8-10	2004	1-2	0-3	1-5
1967	2-7	5-4	7-11	1986	4-5	8-1	12-6	2005	1-2	1-3	2-5
1968	1-8	5-4	6-12	1987	4-5	5-4	9-9	2006	3-0	1-2	4-2
1969	6-4	6-2	12-6	1988	9-0	5-4	14-4	2007	2-2	3-0	5-2
1970	6-3	6-3	12-6	1989	6-3	4-5	10-8	2008	2-2	2-1	4-3
1971	4-5	6-3	10-8	1990	7-2	5-4	12-6	2009	4-2	0-3	4-5
1972	3-4	4-5	7-9	1991	5-4	2-7	7-11	2010	2-1	1-2	3-3
1973	5-4	5-4	10-8	1992	5-4	4-5	9-9	2011	2-1	1-2	3-3
1974	2-7	4-5	6-12	1993	3-4	2-4	5-8	2012	3-1	1-2	4-3
1975	5-4	4-5	9-9	1994	0-2	6-1	6-3	2013	1-2	1-3	2-5
1976	4-5	5-4	9-9	1995	2-1	1-3	3-4	2014	3-1	1-2	4-3
1977	2-5	6-5	8-10	1996	3-3	2-4	5-7	2015	2-2	1-2	3-4
1978	2-7	5-4	7-11	1997	4-1	5-1	9-2	2016	1-2	2-1	3-3
1979	1-8	6-3	7-11	1998	4-2	2-1	6-3	2017	2-2	1-2	3-4
1980	4-5	5-4	9-9	1999	2-1	3-1	5-2				

SERIES RECORDS

Longest Winning Streak, Mets	
Largest Margin of Victory, Cardinals	14, 7/8/62 (Cardinals-15, Mets-1 at New York)
Most Runs Scored, Mets	15, 10/3/64 (Mets-15, Cardinals-5 at St. Louis)
Most Runs Scored, Cardinals	15, four times, last, 4/8/92 (Cardinals-15, Mets-7 at St. Louis)
Most Runs Scored, Both Teams	22, two times, last, 4/8/92 (Cardinals-15, Mets-7 at St. Louis
Longest Game, Innings	25 innings, 9/11/74 (Cardinals-4, Mets-3 at New York)
Shutouts By	Mets: 52. Cardinals: 55

SERIES RECORDS

Last Two-Game Sweep, Mets	At New York: 5/7/98-5/8/98. At St. Louis: 4/11/73-4/12/73
Last Two-Game Sweep, Cardinals	At New York: 6/27/94-6/28/94. At St. Louis: 7/25/95-7/26/95
Last Three-Game Sweep, Mets	At New York: 8/22/06-8/24/06. At St. Louis: 4/1/07-4/4/07
Last Three-Game Sweep, Cardinals	At New York: 8/10/01-8/12/01. At St. Louis: 4/21/09-4/23/09
Last Four-Game Sweep, Mets	At New York: None. At St. Louis: 4/24/86-4/27/86
Last Four-Game Sweep, Cardinals	At New York: 8/7/79-8/9/79. At St. Louis: None
Last Five-Game Sweep, Cardinals	At New York: 9/17/82-9/19/82. At St. Louis: None

SAN DIEGO PADRES (NL WEST)

2017 RECORD: 71-91 (4th Place, NL West)





OVERALL	3-4
AT SAN DIEGO	2-2
AT NEW YORK	1-2
OVERA	LL
OVERALL	220-245

AT SAN DIEGO......110-132

AT NEW YORK 127-111

AT MEXICO.....1-2

2017



STADIUM:

Petco Park (42,524)

YEAR OPENED: 2004

ADDRESS:

100 Park Boulevard San Diego, CA 92101

PHONE:

(619) 795-5000

ALL-TIME SERIES RESULTS VS. SAN DIEGO

Year	Home	Road	Total	Year	Home	Road	Total	Year	Home	Road	Total
1969	5-1	6-0	11-1	1986	5-1	5-1	10-2	2003	2-1	1-2	3-3
1970	3-3	3-3	6-6	1987	3-3	5-1	8-4	2004	0-4	1-2	1-6
1971	4-2	3-3	7-5	1988	3-3	4-2	7-5	2005	3-0	1-2	4-2
1972	2-4	5-1	7-5	1989	4-2	1-5	5-7	2006	3-0	2-2	5-2
1973	6-0	2-4	8-4	1990	3-3	2-4	5-7	2007	1-2	1-2	2-4
1974	3-3	3-3	6-6	1991	4-2	3-3	7-5	2008	2-1	0-4	2-5
1975	3-3	5-1	8-4	1992	2-4	2-4	4-8	2009	1-2	1-3	2-5
1976	4-2	3-3	7-5	1993	2-4	3-3	5-7	2010	2-1	1-3	3-4
1977	2-4	4-2	6-6	1994	3-3	3-3	6-6	2011	2-2	2-1	4-3
1978	2-4	3-3	5-7	1995	5-2	1-5	6-7	2012	3-1	1-2	4-3
1979	2-4	2-4	4-8	1996	1-5	2-5	3-10	2013	2-1	2-2	4-3
1980	1-5	0-6	1-11	1997	3-2	2-4	5-6	2014	2-1	1-2	3-3
1981	2-2	0-3	2-5	1998	2-1	2-4	4-5	2015	1-2	1-2	2-4
1982	4-2	2-4	6-6	1999	5-1	2-1	7-2	2016	2-1	2-2	4-3
1983	4-2	2-4	6-6	2000	1-2	2-4	3-6	2017	1-2	2-2	3-4
1984	4-2	2-4	6-6	2001	1-2	0-3	1-5				
1985	2-4	5-1	7-5	2002	0-3	3-1	3-4				

SERIES RECORDS

	44 5/00/00 0/07/00
Longest Winning Streak, Mets	11, 5/28/69-8/27/69
Longest Winning Streak, Padres	
	12, 7/21/05 (Mets-12, Padres-0 at New York)
Largest Margin of Victory, Padres	15, 8/26/00 (Padres-16, Mets-1 at San Diego)
Most Runs Scored, Mets	13, 5/17/02 (Mets-13, Padres-4 at San Diego)
Most Runs Scored, Padres	
Most Runs Scored, Both Teams	25, 8/1/96 (Padres-15, Mets-10 at San Diego)
Longest Game, Innings	18 innings, 8/26/80 (Padres-8, Mets-6 at New York)
Shutouts By	

Last Two-Game Sweep, Mets	At New York: 8/28/90-8/29/90. At San Diego: 8/21/76-8/22/76
Last Two-Game Sweep, Padres	At New York: 5/20/85-5/22/85. At San Diego: 8/22/92-8/23/92
Last Three-Game Sweep, Mets	At New York: 8/8/06-8/10/06. At San Diego: 8/31/87-9/2/87
Last Three-Game Sweep, Padres	At New York: 8/13/02-8/15/02. At San Diego: 8/14/01-8/16/01
Last Four-Game Sweep, Mets	At New York: 8/16/69-8/17/69. At San Diego: 5/16/88-5/19/88
Last Four-Game Sweep, Padres	At New York: 8/23/04-8/26/04. At San Diego: 6/5/08-6/8/08

SAN FRANCISCO GIANTS (NL WEST)

2017 RECORD: 64-98 (5th Place, NL West)

2018 MANAGER: Bruce Bochy



2017

OVERALL

POSTSEASON

OVERALL3-2



STADIUM:

AT&T Park (41,915)

YEAR OPENED: 2000

ADDRESS:

24 Willie Mays Plaza San Francisco, CA 94107

PHONE:

(415) 972-2000

ALL-TIME SERIES RESULTS VS. SAN FRANCISCO

Year	Home	Road	Total	Year	Home	Road	Total	Year	Home	Road	Total
1962	2-7	2-7	4-14	1981	1-2	1-2	2-4	2000	3-1	0-4	3-5
1963	4-5	2-7	6-12	1982	2-4	2-4	4-8	2001	3-1	0-3	3-4
1964	3-6	4-5	7-11	1983	2-4	3-3	5-7	2002	0-3	0-3	0-6
1965	2-7	3-6	5-13	1984	1-5	3-3	4-8	2003	2-0	2-2	4-2
1966	4-5	5-4	9-9	1985	4-2	4-2	8-4	2004	3-0	1-2	4-2
1967	3-6	2-7	5-13	1986	3-3	4-2	7-5	2005	2-1	1-2	3-3
1968	4-5	3-6	7-11	1987	4-2	5-1	9-3	2006	1-2	2-1	3-3
1969	5-1	3-3	8-4	1988	3-3	1-5	4-8	2007	2-1	2-1	4-2
1970	3-3	3-3	6-6	1989	2-4	1-5	3-9	2008	3-0	2-1	5-1
1971	2-4	2-4	4-8	1990	5-1	2-4	7-5	2009	2-2	3-1	5-3
1972	4-2	4-2	8-4	1991	4-2	2-4	6-6	2010	2-1	1-3	3-4
1973	3-3	2-4	5-7	1992	5-1	5-1	10-2	2011	1-2	1-2	2-4
1974	3-3	3-3	6-6	1993	2-4	2-4	4-8	2012	1-3	3-1	4-4
1975	5-1	3-3	8-4	1994	2-4	4-2	6-6	2013	1-2	3-0	4-2
1976	3-3	4-2	7-5	1995	2-4	3-4	5-8	2014	1-3	0-3	1-6
1977	4-2	3-3	7-5	1996	4-2	2-4	6-6	2015	1-2	2-1	3-3
1978	1-5	2-4	3-9	1997	1-5	2-3	3-8	2016	2-1	2-2	4-3
1979	5-1	3-3	8-4	1998	2-1	2-4	4-5	2017	2-1	3-0	5-1
1980	2-4	1-5	3-9	1999	5-1	2-1	7-2				

SERIES RECORDS

Longest Winning Streak, Mets	
Longest Winning Streak, Giants	
Largest Margin of Victory, Mets	13, 6/1/92 (Mets-14, Giants-1 at New York)
Largest Margin of Victory, Giants	13, 5/4/63 (Giants-17, Mets-4 at New York)
Most Runs Scored, Mets	15, 8/27/97 (Mets-15, Giants-6 at New York)
Most Runs Scored, Giants	17, 5/4/63 (Giants-17, Mets-4 at New York)
Most Runs Scored, Both Teams	23, 8/21/96 (Giants-12, Mets-11 at San Francisco)
Longest Game, Innings	23 innings, 5/31/64 (Game Two) (Giants-8, Mets-6 at New York)
Shutouts By	

Last Two-Game Sweep, Mets	At New York: 8/12/03-8/13/03. At San Francisco: 5/29/85-5/30/85
Last Two-Game Sweep, Giants	At New York: 5/22/84-5/24/84. At San Francisco: 4/28/93-4/29/93
Last Three-Game Sweep, Mets	At New York: 7/8/08-7/10/08. At San Francisco: 6/23/17-6/25/17
Last Three-Game Sweep, Giants	
Last Four-Game Sweep, Mets	At New York: 8/30/90-9/2/90
Last Four-Game Sweep, Giants	

HISTORY

WASHINGTON NATIONALS INLEAST

2017 RECORD: 97-65 (1st Place, NL East)

2018 MANAGER: Dave Martinez



2017

OVERALL	.6-13
AT WASHINGTON	4-5
AT NEW YORK	2-8

OVERALL

OVERALL	409-428
AT WASHINGTON	63-55
AT NEW YORK	209-216
AT MONTREAL	135-152
AT PLIERTO RICO	2-5



STADIUM:

Nationals Park (41,408)

YEAR OPENED: 2008

ADDRESS:

1500 South Capital St, SE Washington, DC 20003

PHONE:

(202) 640-7000

ALL-TIME SERIES RESULTS VS. WASHINGTON

Year	Home	Road	Total									
1969	7-2	6-3	13-5	Year	Home	Road	Total		Year	Home	Road	Total
1970	5-4	3-6	8-10	1986	5-4	5-4	10-8	-	2002	5-4	3-7	8-11
1971	4-5	5-4	9-9	1987	5-4	5-4	10-8		2003	4-6	1-8	5-14
1972	6-3	6-3	12-6	1988	7-2	5-4	12-6		2004	4-5	6-4	10-9
1973	4-5	5-4	9-9	1989	7-2	2-7	9-9		2005	4-5	7-3	11-8
1974	6-3	3-6	9-9	1990	4-5	6-3	10-8		2006	4-5	8-1	12-6
1975	5-4	3-6	8-10	1991	8-3	6-1	14-4		2007	3-6	6-3	9-9
1976	6-4	4-4	10-8	1992	3-6	3-6	6-12		2008	6-3	6-3	12-6
1977	4-5	4-5	8-10	1993	2-4	2-5	4-9		2009	7-2	3-6	10-8
1978	5-4	5-4	10-8	1994	1-3	2-1	3-4		2010	4-5	5-4	9-9
1979	1-8	2-7	3-15	1995	2-4	4-3	6-7		2011	3-6	5-4	8-10
1980	5-5	3-5	8-10	1996	3-4	3-3	6-7		2012	1-8	3-6	4-14
1981	2-4	1-5	3-9	1997	4-2	3-3	7-5		2013	3-7	4-5	7-12
1982	3-6	4-5	7-11	1998	2-4	2-4	4-8		2014	1-9	3-6	4-15
1983	7-2	3-6	10-8	1999	3-4	5-1	8-5		2015	5-5	6-3	11-8
1984	6-3	5-4	11-7	2000	6-0	3-3	9-3		2016	4-6	3-6	7-12
1985	5-4	4-5	9-9	2001	6-4	5-4	11-8		2017	2-8	4-5	6-13

SERIES RECORDS

Longest Winning Streak, Mets	
Longest Winning Streak, Expos/Nationals	
Largest Margin of Victory, Mets	13, 9/20/06 (Mets-13, Nationals-0 at Washington)
Largest Margin of Victory, Expos/Nationals	11, two times, last, 7/3/73 (Expos-19, Mets-8 at Montreal)
Most Runs Scored, Mets	14, 8/8/85 (Mets-14, Expos-7 at Montreal)
Most Runs Scored, Expos/Nationals	23, 4/30/17 (Nationals-23, Mets-5 at Washington)
Most Runs Scored, Both Teams	29, 7/26/04 (Expos-19, Mets-10 at Montreal)
Longest Game, Innings	18 innings, 9/16/75 (Mets-4, Expos-3 at New York)
Shutouts By	Mets: 67, Expos/Nationals: 55

Last Two-Game Sweep, Mets	At New York: 5/18/11-5/19/11. At Montreal: 7/21/99-7/22/99
Last Two-Game Sweep, Expos/Nationals	At New York: 9/22/98-9/23/98. At Washington: 7/3/17-7/4/17
Last Three-Game Sweep, Mets	At New York: 7/31/15-8/2/15. At Washington: 9/7/15-9/9/15
Last Three-Game Sweep, Expos/NationalsAt	: New York: 4/21/17-4/23/17. At Washington: 6/27/16-6/29/16
Last Four-Game Sweep, Mets	At New York: 5/15/72-5/18/72. At Montreal: 7/1/91-7/4/91
Last Four Game Sweep, Expos/Nationals At N	New York: 9/9/13-9/12/13. At Montreal: 4/11/03-4/14/03 (at San Juan)

2017 RECORD: 75-87 (5th Place, AL East)

2018 MANAGER: Buck Showalter



2017 RESULTS

OVERALL	0
AT BALTIMORE	0
AT NEW YORK	0

OVERALL

OVERALL22-10
AT BALTIMORE12-7
AT NEW YORK 10-3

POSTSEASON

OVERALL 4-1



STADIUM:

Oriole Park at Camden Yards (45,971)

> YEAR OPENED: 1992

ADDRESS:

333 West Camden St. Baltimore, MD 21201 PHONE: (410) 685-9800

ALL-TIME SERIES RESULTS VS. BALTIMORE

Year	Home	Road	Total	Year	Home	Road	Total	Year	Home	Road	Total
1997	0-0	2-1	2-1	2001	0-0	2-1	2-1	2012	3-0	0-0	3-0
1998	2-0	1-1	3-1	2006	1-2	0-0	1-2	2015	2-0	1-1	3-1
1999	0-0	2-1	2-1	2009	0-0	1-2	1-2				
2000	2-1	0-0	2-1	2010	0-0	3-0	3-0				

SERIES RECORDS

Longest Winning Streak, Mets 9 games, 6/11/10-8/18/15 Longest Winning Streak, Orioles 3 games, 6/14/01-6/17/06 Longest Game, Innings 12 inn., 8/29/97 (3-4 at Baltimore)

Most Runs Scored, Mets

13, 8/30/97 (13-6 at Baltimore) **Most Runs Scored, Orioles** 7, 2x, last - 6/8/00 (8-7 at New York) **Most Runs Scored, Both Teams** 19, 8/30/97 (13-6 at Baltimore)

LAST SERIES SWEEP

2-Game Sweep, Mets

at New York:	5/5/15-5/6/15
at Baltimore:	None
3-Game Sv	veep, Mets
at New York:	6/18/12-6/20/12

at Baltimore:6/11/10-6/13/10

BOSTON RED SOX (AL EAST)

2017 RECORD: 93-69 (1st Place, AL East)

2018 MANAGER: Alex Cora



2017 RESULTS

OVERALL	0-0
AT BOSTON	0-0
AT NEW YORK	0-0

OVERALL

OVERALL11-	13
AT BOSTON5	-7
AT NEW YORK6	-6

POSTSEASON

OVERALL4-3



STADIUM:

Fenway Park (37,499)
YEAR OPENED:

1912

ADDRESS:

4 Yawkey Way Boston, MA 02215

PHONE:

(617) 226-6000

ALL-TIME SERIES RESULTS VS. BOSTON

Year	Home	Road	Total	Year	Home	Road	Total		Year	Home	Road	Total
1997	1-2	0-0	1-2	2000	0-0	1-2	1-2	_	2009	0-0	2-1	2-1
1998	0-0	2-1	2-1	2001	2-1	0-0	2-1		2015	1-2	0-0	1-2
1999	2-1	0-0	2-1	2006	0-0	0-3	0-3					

SERIES RECORDS

Longest Winning Streak, Mets 2 games, 3x, last, 5/22/09-5/23/09 Longest Winning Streak, Red Sox 3 games, 2x, last, 5/24/09-8/29/15

Longest Game, Innings 12 inn, 6/11/99 (2-3 at New York) Most Runs Scored, Mets 9, 6/5/98 (9-2 at Boston) Most Runs Scored, Red Sox 12, 5/24/09 (5-12 at Boston)

Most Runs Scored, Both Teams 17. 6/24//09 (5-12 at Boston)

LAST SERIES SWEEP

3-Game Sweep, Red Sox	
at New York:	None
at Boston:6/27/06-6	/29/06

CHICAGO WHITE SOX (AL CENTRAL)

2017 RECORD: 67-95 (4th Place, AL Central)

2018 MANAGER: Rick Renteria



2017	
OVERALL	0-0
AT CHICAGO	0-0
AT NEW YORK	0-0
OVERALL	
OVERALL OVERALL	4-6
• • • • • • • • • • • • • • • • • • • •	



STADIUM:

Guaranteed Rate Field (40,615)YEAR OPENED:

1991

ADDRESS:

333 W. 35th St. Chicago, IL 60616 PHONE: (312) 674-1000

ALL-TIME SERIES RESULTS VS. CHICAGO

Year	Home	Road	Total	Year	Home	Road	Total	Year	Home	Road	Total
2002	0-0	1-2	1-2	2013	1-1	1-1	2-2	2016	1-2	0-0	1-2

SERIES RECORDS

Longest Winning Streak, Mets 2 games, 6/26/13-5/30/16 Longest Winning Streak, White Sox 2 games, 3x, last - 5/31/16-present **Longest Game, Innings** 13 inn, 6/1/16 (1-2 at New York)

Most Runs Scored, Mets 8, 6/11/02 (8-10 at Chicago) Most Runs Scored, White Sox 10, 6/11/02 (8-10 at Chicago) Most Runs Scored, Both Teams 18, 6/11/02 (8-10 at Chicago)

LAST SERIES SWEEP

None

2017 RECORD: 102-60 (1st Place, AL Central)

2018 MANAGER: Terry Francona



2017	
OVERALL	0-0
AT CLEVELAND	0-0
AT NEW YORK	0-0
OVERAL	L
OVERAL OVERALL	_
0.12.0.12	_ 10-5
OVERALL	10-5 8-4



STADIUM: Progressive Field (42,404) YEAR OPENED: 1994

ADDRESS:

2401 Ontario St. Cleveland, OH 44115 PHONE:

(216) 420-4380

ALL-TIME SERIES RESULTS VS. CLEVELAND

Year	Home	Road	Total	Yea	r Home	Road	Total	Year	Home	Road	Total	
2002	0-0	2-1	2-1	201	0-0	3-0	3-0	2016	0-0	2-1	2-1	
2004	2-1	0-0	2-1	201	3 0-0	1-2	1-2					

SERIES RECORDS

Longest Winning Streak, Mets 4 games, 6/17/04-6/17/10 Longest Winning Streak, Indians 2 games, 9/6/13-9/7/13 Longest Game, Innings

9 inn. 15x. last. 4/17/16 (6-0 at Cleveland)

Most Runs Scored, Mets 8, 2x, last, 6/16/10 (8-4 at Cleveland) Most Runs Scored, Indians 9, 2x, last, 9/7/13 (4-9 at Cleveland)

Most Runs Scored, Both Teams 14, 6/8/02 (8-6 at Cleveland)

LAST SERIES SWEEP

3-Game Sweep, Mets

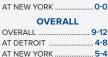
at New York:..... None at Cleveland:6/15/10-6/17/10

DETROIT TIGERS (AL CENTRAL)

2017 RECORD: 64-98 (5th Place, AL Central)

2018 MANAGER: Ron Gardenhire







STADIUM:

Comerica Park (41,681)

YEAR OPENED: 2000

ADDRESS:

2100 Woodward Ave. Detroit, MI 48201

PHONE:

(313) 471-2000

ALL-TIME SERIES RESULTS VS. DETROIT

Year	Home	Road	Total	Year	Home	Road	Total	Year	Home	Road	Total
1997	0-0	0-3	0-3	2010	2-1	0-0	2-1	2016	0-0	1-2	1-2
2004	3-0	0-0	3-0	2011	0-0	2-1	2-1				
2007	0-0	1-2	1-2	2013	0-3	0-0	0-3				

SERIES RECORDS

Longest Winning Streak, Mets	4, 6/18/04-6/8/07
Longest Winning Streak, Tigers	
Largest Margin of Victory, Mets	11, 6/28/11 (Mets-14, Tigers-3 at Detroit)
Largest Margin of Victory, Tigers	14, 6/20/97 (Tigers-14, Mets-0 at Detroit)
Most Runs Scored, Mets	
Most Runs Scored, Tigers	15, 6/10/07 (Tigers-15, Mets-7 at Detroit)
Most Runs Scored, Both Teams	25, 6/29/11 (Mets-16, Tigers-9 at Detroit)
Longest Game, Innings	10 innings, 6/19/04 (Mets-4, Tigers-3 at New York)
Shutouts By	Mets: 2, Tigers: 2

SERIES SWEEPS

Last Three-Game Sweep, Mets	At New York: 6/18/04-6/20/04
Last Three-Game Sweep, Tigers	At New York: 8/23/13-8/25/13 At Detroit: 6/20/97-6/23/97

THREE HOME RUNS VS. METS

The following players have hit three home runs in a game against New York.

Stan Musial (St. Louis) — July 8, 1962 at Polo Grounds

Willie McCovey (San Francisco) —September 22, 1963, at San Francisco

Willie McCovey (San Francisco) — September 17, 1966, at San Francisco (10 Innings)

Adolfo Phillips (Chicago-NL) — June 11, 1967, at Chicago (Game Two)

Billy Williams (Chicago-NL) — September 10, 1968, at Chicago

Richie Allen (Philadelphia) — September 29, 1968 at Shea

Pete Rose (Cincinnati) — April 29, 1978 at Shea

Dave Kingman (Chicago-NL) — July 28, 1979 at Shea

Karl "Tuffy" Rhodes (Chicago-NL) — April 4, 1994 at Chicago

Bobby Higginson (Detroit) — June 30, 1997 at Detroit

Luis Gonzalez (Arizona) — May 10, 2004 at Arizona

Cody Ross (Florida) — September 11, 2006 at Florida

Anthony Rendon (Washington) — April 30, 2017 at Washington

Corey Seager (Los Angeles-NL) — June 20, 2017 at Los Angeles

HISTORY

HOUSTON ASTROS (AL WEST)

2017 RECORD: 101-61 (1st Place, AL West) | World Champions

2018 MANAGER: A.J. Hinch



OVERALL

OVERALL	260-312
AT HOUSTON	108-179
AT NEW YORK	152-133

POSTSEASON

OVERALL4-2



STADIUM:

Minute Maid Park (40,981)

YEAR OPENED: 2000

ADDRESS:

PO Box 288 Houston, TX 77001

PHONE:

(713) 259-8000

ALL-TIME SERIES RESULTS VS. HOUSTON

Year	Home	Road	Total	Year	Home	Road	Total		Year	Home	Road	Total
1962	2-6	1-7	3-13	1980	3-3	1-5	4-8	_	1998	1-2	3-3	4-5
1963	3-6	2-7	5-13	1981	2-1	1-5	3-6		1999	3-3	2-1	5-4
1964	7-2	2-7	9-9	1982	2-4	2-4	4-8		2000	2-1	3-1	5-2
1965	2-7	2-7	4-14	1983	1-5	2-4	3-9		2001	2-1	1-2	3-3
1966	6-3	5-4	11-7	1984	3-3	5-1	8-4		2002	1-2	1-2	2-4
1967	6-3	1-8	7-11	1985	4-2	4-2	8-4		2003	2-1	2-1	4-2
1968	4-5	4-5	8-10	1986	5-1	2-4	7-5		2004	2-1	2-1	4-2
1969	2-4	0-6	2-10	1987	3-3	3-3	6-6		2005	4-2	1-3	5-5
1970	4-2	2-4	6-6	1988	5-1	2-4	7-5		2006	2-1	2-1	4-2
1971	4-2	3-3	7-5	1989	3-3	3-3	6-6		2007	3-0	2-2	5-2
1972	3-3	3-3	6-6	1990	5-1	2-4	7-5		2008	2-2	0-3	2-5
1973	2-4	4-2	6-6	1991	2-4	3-3	5-7		2009	3-0	2-1	5-1
1974	4-2	2-4	6-6	1992	4-2	3-3	7-5		2010	2-1	2-2	4-3
1975	5-1	3-3	8-4	1993	1-5	0-6	1-11		2011	1-2	2-1	3-3
1976	3-3	3-3	6-6	1994	2-1	1-2	3-3		2012	2-1	0-3	2-4
1977	4-2	2-4	6-6	1995	3-3	3-3	6-6		2014	2-1	0-0	2-1
1978	3-3	2-4	5-7	1996	2-4	2-4	4-8		2017	0-0	0-3	0-3
1979	2-4	1-5	3-9	1997	2-4	2-3	4-7					

SERIES RECORDS

Longest Winning Streak, Astros	
Largest Margin of Victory, Mets	16, 8/30/99 (Mets-17, Astros-1 at Houston)
Largest Margin of Victory, Astros	
Most Runs Scored, Mets	17, 8/30/99 (Mets-17, Astros-1 at Houston)
Most Runs Scored, Astros	16, three times, last, 7/30/02 (Astros-16, Mets-3 at New York)
Most Runs Scored, Both Teams	
Longest Game, Innings	24 innings, 4/15/68 (Astros-1, Mets-0 at Houston)
Shutouts By	Mets: 39. Astros: 47

SERIES SWEEPS

Last Iwo-Game Sweep, Mets	At New York: //3/90-//4/90. At Houston: None
Last Two-Game Sweep, Astros	At New York: 4/16/96-4/17/96. At Houston: 4/28/98-4/29/98
Last Three-Game Sweep, Mets	At New York: 10/2/09-10/4/09. At Houston: 4/6/84-4/8/84
Last Three-Game Sweep, Astros	At New York: 4/9/93-4/11/93. At Houston: 9/2/17-9/3/17
Last Four-Game Sweep, Mets	At New York: 6/2/75-6/5/75. At Houston: None
Last Four-Game Sweep, Astros	

FOUR STRIKEOUTS IN AN INNING

Derek Wallace became the first Met pitcher ever to strike out four batters in an inning when he did it on September 13, 1996 vs. Atlanta...Mike Stanton joined Wallace on the list when he fanned four batters on August 23, 2004 at Milwaukee.

KANSAS CITY ROYALS (AL CENTRAL)

2017 RECORD: 80-82 (3rd Place, AL Central)

2018 MANAGER: Ned Yost



2017	
OVERALL	.0-0
AT KANSAS CITY	.0-0
AT NEW YORK	.0-0
OVERALL	
OVERALL	7-6
AT KANSAS CITY	. 2-3
AT NEW YORK	. 5-3
POSTSEASON	
OVERALL	. 1-4



STADIUM: Kauffman Stadium (37,903) YEAR OPENED: 1973 ADDRESS: One Royal Way Kansas City, MO 64129 PHONE:

(816) 921-8000

ALL-TIME SERIES RESULTS VS. KANSAS CITY

Year	Home	Road	Total	Year	Home	Road	Total
2002	2-1	0-0	2-1	2013	1-2	0-0	1-2
2004	0-0	1-2	1-2	2016	2-0	1-1	3-1

SERIES RECORDS

Longest Winning Streak, Mets 3 games, 4/5/16-present Longest Winning Streak, Royals 3 games, 8/3/13-4/3/16 Longest Game, Innings 12 inn, 8/3/13 (3-4 at New York) Most Runs Scored, Mets 5, 3x, last, 6/3/04 (5-2 at KC) Most Runs Scored, Royals 7, 6/11/04 (5-7 at Kansas City) Most Runs Scored, Both Teams 12, 6/11/04 (5-7 at Kansas City)

LAST SERIES SWEEP

LOS ANGELES ANGELS OF ANAHEIM (AL WEST)

2017 RECORD: 80-82 (2nd Place, AL West)

2018 MANAGER: Mike Scioscia



2017	
OVERALL	2-1
AT LOS ANGELES	0-0
AT NEW YORK	2-1
OVERALL	
OVERALL OVERALL	9-9
OVERALL	5-4



STADIUM:

Angel Stadium of Anaheim (45,389)

YEAR OPENED:

ADDRESS:

2000 Gene Autry Way Anaheim, CA 92806

PHONE: (714) 940-2000

ALL-TIME SERIES RESULTS VS. LOS ANGELES

Year	Home	Road	Total	Year	Home	Road	Total	Year	Home	Road	Total	
2003	0-0	2-1	2-1	2008	0-0	2-1	2-1	2014	0-0	1-2	1-2	Ī
2005	1-2	0-0	1-2	2011	1-2	0-0	1-2	2017	2-1	0-0	2-1	

SERIES RECORDS

Longest Winning Streak, Mets 2 games, 5/19/17-5/20/17 Longest Winning Streak, Angels 2 games, 6/19/11-4/11/14 Longest Game, Innings 13 inn, 4/12/14 (7-6 at Los Angeles) Most Runs Scored, Mets 9, 6/16/08 (9-6 at Los Angeles) Most Runs Scored, Angels 14, 4/13/14 (2-14 at Los Angeles) Most Runs Scored, Both Teams 16, 2x, last, 4/13/14 (2-14 at Los Angeles)

LAST SERIES SWEEP

None

HISTORY

411

MINNESOTA TWINS (AL CENTRAL)

2017 RECORD: 85-77 (2nd Place, AL Central) | 2nd Wild Card

2018 MANAGER: Paul Molitor



AT NEW YORK8-4



STADIUM:

Target Field (39,021)

YEAR OPENED:

2010

ADDRESS: 1 Twins Way Minneapolis, MN 55403

PHONE: (612) 659-3400

ALL-TIME SERIES RESULTS VS. MINNESOTA

Year	Home	Road	Total	Year	Home	Road	Total	Year	Home	Road	Total
2002	2-1	0-0	2-1	2007	1-2	0-0	1-2	2013	0-0	3-0	3-0
2004	0-0	0-3	0-3	2010	2-1	0-0	2-1	2016	3-0	0-0	3-0

SERIES RECORDS

Longest Winning Streek, Mets	
Longest Winning Streak, Twins	
Largest Margin of Victory, Mets	11, 4/12/13 (Mets-16, Twins-5 at Minnesota)
Largest Margin of Victory, Twins	
Most Runs Scored, Mets	16, 4/12/13 (Mets-16, Twins-5 at Minnesota)
Most Runs Scored, Twins	
Most Runs Scored, Both Teams	21, 4/12/13 (Mets-16, Twins-5 at Minnesota)
Longest Game, Innings	15 innings, 6/10/04 (Twins-3, Mets-2 at Minnesota)
Shutouts By	

SERIES SWEEPS

Last Two-Game Sweep, Mets	At Minnesota: 4/12/13-4/13/13
Last Three-Game Sweep, Mets	At New York: 9/16/16-9/18/16
Last Three-Game Sween, Twins	At Minnesota: 6/8/04-6/10/04

DOUBLEHEADERS

Listed below are the Mets last doubleheader, last doubleheader sweep and last time being swept in a twinbill against each opponent:

Opponent	Last DH	Last Mets Sweep	Last Opp. Sweep
Arizona	5/25/14 at NY (L, W)	None	4/27/03 at NY
Atlanta	9/25/17 at NY (L, W)	6/10/17 at ATL	9/8/11 at NY
Chicago	4/22/00 at NY (W, W)	4/22/00 at NY	8/7/84 at CHI
Cincinnati	5/19/98 at NY (W, W)	5/19/98 at NY	7/18/80 at CIN
Colorado	4/16/13 at COL (L, L)	8/19/04 at COL	4/16/13 at COL
Houston	9/2/17 at HOU (L,L)	5/6/90 at NY	9/2/17 at HOU
Los Angeles	4/27/10 at NY (W,W)	4/27/10 at NY	8/29/83 at NY
New York Yankees	6/27/08 at NYY (W,L)	None	6/27/04 at NYY
Miami	9/14/13 at NY (L, W)	8/29/11 at NY	None
Milwaukee	9/29/10 at NY (L, L)	5/20/99 at NY	9/29/10 at NY
Philadelphia	9/24/11 at NY (W, W)	9/24/11 at NY	9/13/09 at PHI
Pittsburgh	6/7/16 at PIT (L, L)	7/30/96 at NY	6/7/16 at PIT
St. Louis	7/26/16 at NY (L, W)	8/10/89 at NY	9/18/82 at NY
San Diego	6/10/10 at NY (L, W)	9/7/86 at NY	5/14/98 at SD
San Francisco	4/23/12 at NY (L, L)	7/13/79 at NY	4/23/12 at NY
Seattle	6/8/03 at NY (L, L)	None	6/8/03 at NY
Texas	6/15/08 at NY (L,W)	None	None
Washington	8/27/17 at WAS (W, L)	7/27/00 at NY	10/3/15 at NY

NEW YORK YANKEES (AL FAST)

2017 RECORD: 91-71 (2nd Place, AL East) | 1st Wild Card

2018 MANAGER: Aaron Boone



2017					
OVERALL					
AT YANKEE STADIUM 0-2					
AT CITI FIELD0-2					
OVERALL					

OVERALL......46-66
AT NEW YANKEE STADIUM.9-14

AT OLD YANKEE STADIUM...13-20
AT SHEA STADIUM.......16-17
AT CITI FIELD8-15
POSTSEASON

OVERALL......1-4

STADIUM:

Yankee Stadium (49,642)

YEAR OPENED: 2009

ADDRESS:

1 East 161st St. Bronx, NY 10451

PHONE:

(718) 293-4300

ALL-TIME SERIES RESULTS VS. NEW YORK

Year	Home	Road	Total	Ye	ar	Home	Road	Total		Year	Home	Road	Total
1997	0-0	1-2	1-2	20	04	3-0	1-2	4-2	_	2011	1-2	1-2	2-4
1998	1-2	0-0	1-2	20	05	1-2	2-1	3-3		2012	1-2	0-3	1-5
1999	2-1	1-2	3-3	20	006	2-1	1-2	3-3		2013	2-0	2-0	4-0
2000	1-2	1-2	2-4	20	07	2-1	1-2	3-3		2014	0-2	2-0	2-2
2001	1-2	1-2	2-4	20	800	1-2	3-0	4-2		2015	1-2	1-2	2-4
2002	2-1	1-2	3-3	20	009	0-3	1-2	1-5		2016	1-1	1-1	2-2
2003	0-3	0-3	0-6	20	10	2-1	1-2	3-3		2017	0-2	0-2	0-4

SERIES RECORDS

Longest Winning Streak, Mets	6, 5/27/13-5/13/14
Largest Margin of Victory, Mets	10, 6/9/00 (Mets-12, Yankees-2 at Yankee Stadium)
Largest Margin of Victory, Yankees	15, 6/14/09 (Yankees-15, Mets-0 at Yankee Stadium)
Most Runs Scored, Mets	
Most Runs Scored, Yankees	
Most Runs Scored, Both Teams	
Longest Game, Innings	11, two times, last, 5/20/06 (Yankees-5, Mets-4 at Shea Stadium)
Shutouts By	Mets: 6. Yankees: 10

SERIES SWEEPS

Last Two-Game Sweep, Mets	At Mets: 5/27/13-5/28/13 At Yankees: 5/12/14-5/13/14
Last Two-Game Sweep, Yankees	
Last Three-Game Sweep, Mets	At Mets: 7/2/04-7/4/04
Last Three-Game Sweep, Yankees	At Mets: 6/26/09-6/28/09 At Yankees: 6/8/12-6/10/12
Last Four Game Sween, Yankees	At Yankees: 6/27/03-6/29/03

(Home and Away Doubleheader Included)

THE 108 CLUB

The 1986 Mets are one of only 11 teams in modern (post-1900) baseball history to win as many as 108 games in a season. Here's a listing of the 108 club:

116-36	Cubs, 1906	109-53	Yankees, 196
116-46	Mariners, 2001	109-53	Orioles, 1969
114-48	Yankees, 1998	108-54	METS, 1986
111-43	Indians, 1954	108-54	Orioles, 1970
110-42	Pirates, 1909	108-54	Reds, 1975
110-44	Vankees 1927		

METS WHO PLAYED FOR THE YANKEES (129)

Player	Mets	Yankees	Player	Mets	Yankees
David Aardsma	2013	2012	Phil Linz	1967-1968	1962-1965
Bobby Abreu	2014	2007-2008	Graeme Lloyd	2003	1996-1998
Juan Acevedo	1997	2003	Phil Lombardi	1989	1986-1987
Jack Aker	1974	1969-1972	Terrance Long	1999	2006
Neil Allen	1979-1983	1985, 87-88	Bob MacDonald	1996	1995
Sandy Alomar Sr.	1967	1974-1976	Elliott Maddox	1978-1980	1974-1976
Jason Anderson	2003	2003, 2005	Josias Manzanillo	1993-1995, 1999	
Tucker Ashford	1983	1981	Lee Mazzilli	1976-1981,	1982
Luis Ayala	2008	2011	5 44 55	1986-1989	1070 1075
Carlos Beltrán	2005-2011	2014-2016	Doc Medich	1977	1972-1975
Armando Benitez	1999-2003	2003	Doug Mientkiewicz	2005	2007
Yogi Berra	1965 2009	1946-1963 2009	Gustavo Molina	2008	2011
Angel Berroa Daryl Boston	1990-1992	1994	Dale Murray	1978-1979	1983-1985
Darren Bragg	2001	2001	Xavier Nady C.J. Nitkowski	2006 2001	2008 2004
Tim Burke	1991-1992	1992	Bob Ojeda	1986-1990	1994
Ray Burris	1979-1980	1979	John Olerud	1997-1999	2004
Miguel Cairo	2005	2004, 2007	Jesse Orosco	1979, 1981-1987	2004
John Candelaria	1987	1988-1989	John Pacella	1977-1980	1982
Chris Capuano	2011	2014-2015	Juan Padilla	2005-2008	2004
Buddy Carlyle	2014-2015	2011	Chan Ho Park	2003-2000	2010
Duke Carmel	1963	1965	Andy Phillips	2008	2004-2007
Alberto Castillo	1995-1998	2002	Lenny Randle	1977-1978	1979
Rick Cerone		0-1984,1987, 1990	Willie Randolph	1992	1976-1988
Tony Clark	2003	2004	Jeff Reardon	1979-1981	1994
Tyler Clippard	2015	2007	Tim Redding	2009	2005
Bartolo Colón	2014-2016	2011	Hal Reniff	1967	1961-1967
David Cone	1987-1992, 200	3 1995-2000	Royce Ring	2005-2006	2010
Billy Cowan	1965	1969	Kenny Rogers	1999	1996-1997
Ike Davis	2010-2014	2016	Rey Sanchez	2003	1997, 2005
Wilson Delgado	2004	2000	Rafael Santana	1984-1987	1988-1989
Octavio Dotel	1999	2006	Don Schulze	1987	1989
Dock Ellis	1979	1976-77	Gary Sheffield	2009	2004-2005
Kevin Elster	1986-1992	1994-95	Bill Short	1968	1960
Scott Erickson	2004	2006	Charley Smith	1964-1965	1967-1968
Alvaro Espinoza	1996	1988-91	Shane Spencer	2004	1998-2002
Kyle Farnsworth	2014	2006-2007	Roy Staiger	1975-1977	1979
Tony Fernandez	1993	1995	Mike Stanton		1997-2002, 2005
Tim Foli	1970-1971, 1978-		Kelly Stinnett	1994-1995, 2006	
Bob Friend	1966	1966	Darryl Strawberry	1983-1990	1995-1999
Karim Garcia	2004	2002-2003	Tom Sturdivant	1964	1955-1959
Rob Gardner	1965-1966	1970-1972	Bill Sudakis	1972	1974
Paul Gibson	1992-1993	1993-1994, 1996	Ron Swoboda	1965-1970	1971-1973
Jesse Gonder	1963-1965	1960-1961	Frank Tanana	1993	1993
Dwight Gooden Curtis Granderson	1984-1994 2014-2017	1996-1997, 2000	Tony Tarasco Walt Terrell	2002	1999
Lee Guetterman	1992	2010-2013 1989-1992		1982-84	1989
Greg A. Harris	1981	1989-1992	Ralph Terry	1966-1967	1956-1957 1959-1964
LaTroy Hawkins	2013	2008	Duan Thompson	1992-1995	2000
Rickey Henderson	1999-2000	1985-1989	Ryan Thompson Marv Throneberry	1962-1963	1955-1959
Sean Henn	2013	2005-2007	Dick Tidrow	1984	1974-1979
Felix Heredia	2005	2003-2007	Mike Torrez	1983-1984	1977
Orlando Hernandez	2006-2008	1998-2004	Bubba Trammell	2000	2003
Keith Hughes	1990	1987	Raul Valdes	2010	2011
Ryota Igarashi	2010-2011	2012	Robin Ventura	1999-2001	2002-2003
Stan Jefferson	1986	1989	José Vizcaino	1994-1996	2000
Kelly Johnson	2015	2014	Claudell Washington	1980	1986-1988,1990
Lance Johnson	1996-1997	2000	Allen Watson	1999	1999-2000
Dave Kingman	1975-1977	1977, 1981-1983	David Weathers	2002-2004	1996-1997
Brandon Knight	2008	2001-2002	Wally Whitehurst	1989-1992	1996
Aaron Laffey	2013	2011	Gerald Williams	2004-2005	1992-1996,
Matt Lawton	2001	2005			2001-2002
Tim Leary	1981, 1983-1984		Gene Woodling	1962	1949-1954
Ricky Ledee	2006-2007	1998-2000	Chris Young	2014	2014
Al Leiter	1998-2004	1987-1989, 2005	Eric Young Jr.	2013-2015	2016
Cory Lidle	1997	2006	Todd Zeile	2000-2001, 200	4 2003

METS & YANKEES

METS & YANKEES TRADES

July 10, 1989

June 9, 1992

November, 1964 Duke Carmel (OF) drafted by Yankees off Buffalo (AAA) roster.

June 15, 1966 Mets purchase Bob Friend (P) from the Yankees.

June 29, 1967 Mets purchase Hal Reniff (P) from the Yankees.

December 9, 1977 Mets trade Roy Staiger (IF) to Tacoma (AAA) for Sergio Ferrer (IF).

August 20, 1979 Mets purchase Ray Burris (P) from Yankees.

April 1, 1980 Mets trade Marshall Brandt (IF) for cash considerations.

April 18, 1983 Mets trade Steve Ray (P) and a player-to-be-named later (Felix Perdomo, [IF])

to Columbus (AAA) for Tucker Ashford (IF).

December 11, 1987 Mets trade Rafael Santana (IF) and Victor Garcia (P) in exchange for Phil

Lombardi (C), Darren Reed (OF) and Steve Frey (P).

Mets trade Marcus Lawton (OF) for Scott Nielson (RHP).

Mets trade Tim Burke (P) and cash for Lee Guetterman (P).

December 7, 1992 Mets select Mike Draper (P) from Columbus (AAA) in the Rule V Draft.

September 17, 1993 Mets trade Frank Tanana (P) for Kenny Greer (P).

December 7, 2001 Mets trade Robin Ventura (IF) for David Justice (OF).

July 16, 2003 Mets trade Armando Benitez (P) for Jason Anderson (P), Anderson Garcia (P)

and Ryan Bicondoa (P).

December 3, 2004 Mets trade Mike Stanton (LHP) for Felix Heredia (LHP).

December 19, 2014 Mets trade Gonzalez Germen (RHP) for cash considerations.

METS VS. YANKEES

In 2000, the Mets and Yankees faced off in the first Subway World Series since the Yankees defeated the Brooklyn Dodgers in 1956. The Yankees went on to win the series in five games. The two teams also met in a historic doubleheader on July 8, 2000, marking the first time that the same two teams played two games in one day at different ballparks in 97 years. In 2017, the Mets went 0-4 vs. the Yankees during the regular season. Here's a look at the Mets record in the series:

Overall	94-132-2
World Series	1-4
Regular Season	46-66
Spring Training	36-48-1
Mayor's Trophy	8-10-1
Mayor's Challenge	2-2
Rig Apple Series	1_2

TWO-STADIUM DOUBLEHEADERS

The Mets and Yankees have previously met in a day-night, home-road doubleheader three times. The first historic doubleheader took place on July 8, 2000. Both New York teams played a regularly scheduled day game at Shea Stadium and then a played a night game at Yankee Stadium which was a rescheduled contest from a rainout on June 11. The Yankees won both games by the same 4-2 score. According to Elias, it was the first day-night doubleheader taking place in different venues since September 7, 1903. On that day, the New York Giants played two games against the Brooklyn Superbas (later known as the Dodgers). The first game was played in the morning at Brooklyn's Washington Park with John McGraw's Giants winning, 6-4. Brooklyn won the second game at the Polo Grounds, 3-0. The other day-night, Shea-Yankee Stadium doubleheaders were on June 28, 2003 and June 27, 2008. In 2003, the day game took place at Yankee Stadium with the Yankees winning, 7-1. The night cap was at Shea and the Yankees prevailed, 9-8. In 2008, the final year of both Shea Stadium and Yankee Stadium, the Mets and Yankees played a day-night, cross-borough doubleheader. The Mets won the day game at Yankee Stadium, 15-6, and the Yankees took the night cap, 9-0, at Shea.

OAKLAND ATHLETICS (AL WEST)

2017 RECORD: 75-87 (5th Place, AL West)

2018 MANAGER: Bob Melvin



2017	
OVERALL	2-1
AT OAKLAND	0-0
AT NEW YORK	2-1
OVERALL	
OVERALL	10-6
AT OAKLAND	2-3
AT NEW YORK	8-3
POSTSEASO	NC
O) (EDALL	2.4



STADIUM:

Oakland Coliseum (35,067)
YEAR OPENED:

1968

ADDRESS:

7000 Coliseum Way Oakland, CA 94621

PHONE: (510) 638-4900

ALL-TIME SERIES RESULTS VS. OAKLAND

Year	Home	Road	Total	Year	Home	Road	Total	Year	Home	Road	Total
2005	0-0	1-2	1-2	2011	2-1	0-0	2-1	2017	2-1	0-0	2-1
2007	3-0	0-0	3-0	2014	1-1	1-1	2-2				

SERIES RECORDS

Longest Winning Streak, Mets 4 games, 6/16/05-6/24/07 Longest Winning Streak, A's 2 games, 2x, last - 6/25/14-8/19/14 Longest Game, Innings 13 inn, 6/22/11 (3-2 at New York)

LAST SERIES SWEEP

SEATTLE MARINERS (AL WEST)

2017 RECORD: 78-84 (Tied for 3rd Place, AL West)

2018 MANAGER: Scott Servais



2017	
OVERALL	1-2
AT SEATTLE	1-2
AT NEW YORK	0-0
OVERALL	
OVERALL OVERALL	5-10
0.1	
OVERALL	3-6



STADIUM: Safeco Field (47,476) YEAR OPENED: 1999

ADDRESS:

1250 First Ave. South Seattle, WA 98134

PHONE:

(206) 346-4000

ALL-TIME SERIES RESULTS VS. SEATTLE

Year	Home	Road	Total	Year	Home	Road	Total	Year	Home	Road	Total	
2003	1-2	0-0	1-2	2008	1-2	0-0	1-2	2017	0-0	1-2	1-2	
2005	0-0	0-3	0-3	2014	0-0	2-1	2-1					

SERIES RECORDS

Longest Winning Streak, Mets 3 games, 7/22/14-7/28/17 Longest Winning Streak, Mariners 7 games, 6/8/03-6/24/08 Longest Game, Innings 9 inn. 15x. last. 7/30/17

(1-9 at Seattle)

Most Runs Scored, Mets 8, 6/25/08 (8-2 at New York) Most Runs Scored, Mariners 13, 6/8/03, G2, (1-13 at New York) Most Runs Scored, Both Teams 16, 6/19/05 (5-11 at Seattle)

LAST SERIES SWEEP

3-Game Sweep, Mariners	5
at New York:	None
at Seattle:6/17/05-	6/19/05

2018 New York Mets Media Guide Mets.com f /Mets ♥ @ @Mets 415

TAMPA BAY RAYS (AL EAST)

2017 RECORD: 80-82 (3rd Place, AL East)

2018 MANAGER: Kevin Cash



2017	
OVERALL	0-0
AT TAMPA BAY	0-0
AT NEW YORK	0-0
OVERALL	
OVERALL OVERALL	12-9
0.12.10.122	



STADIUM:

Tropicana Field (31,042)
YEAR OPENED:
1998

ADDRESS:

1 Tropicana Dr. St. Petersburg, FL 33705 PHONE:

(727) 825-3137

ALL-TIME SERIES RESULTS VS. TAMPA BAY

Year	Home	Road	Total	Year	Home	Road	Total	Year	Home	Road	Total
1998	2-1	0-0	2-1	200	0-0	1-2	1-2	2015	0-0	1-2	1-2
1999	0-0	2-1	2-1	200	9 1-2	0-0	1-2				
2000	2-1	0-0	2-1	2012	0-0	3-0	3-0				

SERIES RECORDS

Longest Winning Streak, Mets 4 games, 6/12/12-8/7/15 Longest Winning Streak, Rays 3 games, 6/4/00-6/9/01 Longest Game, Innings 11 inn, 6/9/98 (4-5 at New York)

Most Runs Scored, Mets 11, 6/12/12 (11-2 at Tampa Bay) Most Runs Scored, Rays 15, 6/4/00 (5-15 at New York) Most Runs Scored, Both Teams 20, 6/4/00 (5-15 at New York)

LAST SERIES SWEEP

3-Game Sweep, Mets

TEXAS RANGERS (AL WEST)

2017 RECORD: 78-84 (Tied 3rd Place, AL West)

2018 MANAGER: Jeff Banister



2017	
OVERALL	2-2
AT TEXAS	1-1
AT NEW YORK	1-1
OVERAL	.L
OVERALL	_
0.12.10.12	10-6
OVERALL	10-6 5-3



STADIUM:

Globe Life Park in Arlington (48,114)

YEAR OPENED: 1994

ADDRESS:

1000 Ballpark Way Arlington, TX 76011

PHONE: (817) 273-5222

ALL-TIME SERIES RESULTS VS. TEXAS

Ye	ar	Home	Road	Total	Ye	ar	Home	Road	Total		Year	Home	Road	Total
20	03	0-0	2-1	2-1	20	011	0-0	2-1	2-1	_	2017	1-1	1-1	2-2
20	80	2-1	0-0	2-1	20	014	2-1	0-0	2-1					

SERIES RECORDS

Longest Winning Streak, Mets 3 games, 2x, last - 6/25/11-7/4/14 Longest Winning Streak, Rangers 1 game, 6x, last - 8/9/17 Longest Game, Innings 9 inn, 16x, last - 8/9/17 (1-5 vs. Texas)

14, 6/25/11 (14-5 at Texas)

Most Runs Scored, Rangers
10, 6/6/17 (8-10 at Texas)

Most Runs Scored, Both Teams
19, 6/25/11 (14-5 at Texas)

Most Runs Scored, Mets

LAST SERIES SWEEP

None

HISTORY

TORONTO BLUE JAYS (AL EAST)

2017 RECORD: 76-86 (4th Place, AL East)

2018 MANAGER: John Gibbons



AT TORONTO......6-8 AT NEW YORK11-0



STADIUM:

Rogers Centre (49,282)

YEAR OPENED: 1989

ADDRESS:

1 Blue Jays Way Toronto, ON M5V 1J1

PHONE: (416) 341-1000

ALL-TIME SERIES RESULTS VS. TORONTO

Y	'ear	Home	Road	Total		Year	Home	Road	Total	Year	Home	Road	Total
1	997	3-0	0-0	3-0	_	2000	0-0	2-1	2-1	2012	0-0	1-2	1-2
1	998	0-0	1-2	1-2		2001	3-0	0-0	3-0	2015	2-0	0-2	2-2
1	999	3-0	0-0	3-0		2006	0-0	2-1	2-1				

SERIES RECORDS

Longest Winning Streak, Mets	6, 7/17/00-6/23/06
Longest Winning Streak, Blue Jays	
Largest Margin of Victory, Mets	8, two times, last, 6/8/99 (Mets-11, Blue Jays-3 at Toronto)
Largest Margin of Victory, Blue Jays	
Most Runs Scored, Mets	11, two times, last, 7/18/00 (Mets-11, Blue Jays-7 at Toronto)
Most Runs Scored, Blue Jays	15, 7/1/98 (Blue Jays-15, Mets-10 at Toronto)
Most Runs Scored, Both Teams	25, 7/1/98 (Blue Jays-15, Mets-10 at Toronto)
Longest Game, Innings	14 innings, 6/9/99 (Mets-4, Blue Jays-3 at New York)
Shutouts By	

SERIES SWEEPS

Last Two-Game Sweep, Mets	At New York: 6/15/15-6/16/15. At Toronto: None
Last Two-Game Sweep, Blue Jays	At New York: None. At Toronto: 6/17/15-6/18/15
Last Three-Game Sweep, Mets	

40TH ANNIVERSARY TEAM

In 2002, the Mets celebrated their 40th Anniversary by naming the All-Amazin' Team. This legendary group of Mets was voted on by the fans. The team was introduced on August 17, 2002. Below is the roster for the All-Amazin' Team:

Keith Hernandez	1B
Edgardo Alfonzo	2B
Buddy Harrelson	SS
Howard Johnson	3B
Mike Piazza	C
Lenny Dykstra	OF
Darryl Strawberry	OF
Mookie Wilson	OF
Tom Seaver	RHP

Roger McDowellF	₹HF
John Francol	-HF
Ed Kranepool	.PF
Rusty Staub	.Pŀ
Gil Hodges Mana	ge

WHEN WAS THE LAST TIME?

No-Hitter

Johan Santana, June 1, 2012 vs. St. Louis (Won, 8-0)

One-Hitter (Complete Game)

Jacob deGrom, July 17, 2016 at Philadelphia (Won, 5-0)

One-Hitter (Combined)

Matt Harvey (9.0), Bobby Parnell (1.0) May 7, 2013 vs. Chicago-AL (Won, 1-0 in 10)

Two-Hitter (Complete Game)

Miguel Batista, September 28, 2011 vs. Cincinnati (Won, 3-0)

Two-Hitter (Combined)

Zack Wheeler (6.0), Hansel Robles (1.0), Jerry Blevins (0.2), Addison Reed (0.1), Jeurys Familia (1.0) vs. San Francisco May 9, 2017 (Won, 6-1)

Opponent No-Hitter

Max Scherzer, October 3, 2015 vs. Washington (2nd game) Lost, 2-0

Opponent One-Hitter (Complete Game)

Julio Teheran, June 19, 2016 vs. Atlanta (Lost, 6-0)

Opponent One-Hitter (Combined)

Hyun-Jin Ryu (7.0), Tony Cingrani (1.0), Kenley Jansen (1.0), August 6, 2017 vs. Los Angeles-NL (Lost, 0-8)

Opponent Two-Hitter (Combined)

Nick Pivetta (5.0), Victor Arano (1.0), Hoby Milner (1.0), Yacksel Rios (1.0) October 1, 2017 at Philadelphia (Lost, 0-11)

Opponent Two-Hitter (Complete Game)

Madison Bumgarner, August 3, 2014 vs. San Francisco, (Lost, 9-0)

Back-to-Back Shutouts (Individual)

Johan Santana, May 26, 2012 vs. San Diego (9-0) & June 1, 2012 vs. St. Louis (8-0)

Back-To-Back Shutouts (Team)

August 11, 2015 vs. Colorado (Won, 4-0) August 12, 2015 vs. Colorado (Won, 3-0)

Mets Were Shut out in Back-to-Back Games

June 30, 2015 vs. Chicago-NL (Lost, 1-0) July 1, 2015 vs. Chicago-NL (Lost, 2-0)

Inside-The-Park Home Run

Ruben Tejada, September 2, 2015 vs. Philadelphia off Aaron Nola

Opponent Inside-The-Park Home Run

Charlie Blackmon, July 16, 2017 vs. Colorado off Chasen Bradford

Met Pitcher to Give Up Back-to-Back Home Runs

Erik Goeddel, September 20, 2017 at Miami (A.J. Ellis & Miguel Rojas)

Met Pitcher To Give Up Three Consecutive Home Runs

Bartolo Colón, April 13, 2014 at Los Angeles-AL (Mike Trout, Albert Pujols, Raul Ibanez)

Three Home Runs In A Game

Yoenis Céspedes, April 11, 2017 at Philadelphia

Opponent Three Home Runs In A Game

Corey Seager, Los Angeles-NL, June 20, 2017 at Los Angeles

Four Home Runs - Team

August 10, 2017 at Philadelphia, Won, 10-0 (Wilmer Flores, Neil Walker, Michael Conforto, Curtis Granderson)

Five Home Runs - Team

June 6, 2017 at Texas, Lost, 10-8 (Juan Lagares, Asdrúbal Cabrera, Neil Walker, Curtis Granderson, Travis d'Arnaud)

Six Home Runs - Team

April 19, 2016 at Philadelphia, Won 11-1 (Neil Walker-2, Michael Conforto, Yoenis Céspedes, Lucas Duda, Curtis Granderson)

Seven Home Runs - Team

April 11, 2017 at Philadelphia , Won 14-4 (Yoenis Céspedes-3, Asdrúbal Cabrera, Lucas Duda-2, Travis d'Arnaud)

Eight Home Runs - Team

August 24, 2015 at Philadelphia, Won, 16-7 (Wilmer Flores-2, David Wright, Juan Lagares, Travis d'Arnaud, Michael Cuddyer, Daniel Murphy, Yoenis Céspedes)

Back-to-Back Home Runs

Dominic Smith & Travis d'Arnaud, September 14, 2017 at Chicago-NL, 3rd inning off Jen-Ho Tseng (Lost, 14-6)

Back-to-Back Home Runs

Carlos Delgado, David Wright, Paul Lo Duca, June 7, 2007 vs. Philadelphia (6th inning) off Cole Hamels

Three Home Runs In An Inning

Michael Conforto, Wilmer Flores, Curtis Granderson, first inning, August 5, 2017 off Rich HIII (Lost, 7-4)

Grand Slam

Wilmer Flores, September 2, 2017 at Houston (Game 1) off Will Harris (Lost, 12-8)

Opponent Grand Slam

Scott Schebler, August 29, 2017 at Cincinnati off Chris Flexen

Pinch-Hit Home Run

Dominic Smith, September 27, 2017 at Atlanta, off Jim Johnson

Pinch-Hit Grand Slam

Kelly Johnson, August 27, 2016 vs. Philadelphia, off Michael Mariot

Home Run Each Side Of The Plate

Asdrúbal Cabrera, August 26, 2016 at Philadelphia

Walk-Off Home Run

Wilmer Flores, July 22, 2017 vs. Oakland (off Simon Castro), Won, 6-5

Walk-Off Home Run (Opponent)

J.T. Realmuto, September 19, 2017 at Miami off Paul Sewald (Lost, 5-4)

Walk-Off Grand Slam

Ike Davis, April 5, 2014 vs. Cincinnati off JJ Hoover, Won, 6-3

Walk-Off Grand Slam (Opponent)

Giancarlo Santon at Miami, May 13, 2012 off Manny Acosta

Home Run to Lead Off a Game

José Reyes, September 13, 2017 at Chicago-NL off Jon Lester

Two Hits in the Same Inning

Brandon Nimmo, September 4, 2017 vs. Philadelphia-4th inning

Hit For Cycle

Scott Hairston, April 27, 2012 at Colorado

Three Hits - Mets Pitcher

Steven Matz, June 28, 2015 vs. Cincinnati

Four RBI - Mets Pitcher

Noah Syndergaard, May 11, 2016 at Los Angeles-NL

Home Run - Mets Pitcher

Seth Lugo, July 15, 2017 vs. Colorado off Chris Rusin

Grand Slam - Mets Pitcher

Jack Hamilton vs. St. Louis, May 20, 1967 off Al Jackson

Grand Slam - Opponents Pitcher

Jason Marquis, vs. Chicago-NL, September 22, 2008 off Jonathon Niese

Two Home Runs in a Game- Mets Pitcher

Noah Syndergaard, May 11, 2016, at Los Angeles-NL

Home Run by a Mets Pitcher

Back-To-Back Games

Ron Darling, June 25, 1989 vs. Philadelphia & June 30, 1989 at Cincinnati

Stolen Base by a Mets Pitcher

Jacob deGrom, August 4, 2017 vs. Los Angeles-NL

Mets Pitcher, Pinch-Hit

Jacob deGrom, September 9, 2017 vs. Cincinnati (walked)

Steal of Home by a Mets Player

Eric Campbell, August 29, 2014 vs. Philadelphia

Opponent Steal of Home

Paul Goldschmidt, May 16, 2017 at Arizona

Mets Turn Triple Play

August 24, 2014 at Los Angeles-NL, sixth inning (Eric Campbell, Daniel Murphy, Lucas Duda, Travis d'Arnaud), Batter: Matt Kemp

Opponent Turns a Triple Play

June 10, 2010 vs. San Diego (Game Two) (Chase Headley, Lance Zawadski, Adrian Gonzalez) Batter: Ruben Tejada

Six-Run Inning

September 4, 2017 vs. Philadelphia- 4th inning (Won, 11-7)

Seven-Run Inning

August 19, 2017 vs. Miami-6th inning (Won, 8-1)

Eight-Run Inning

August 22, 2015 at Colorado-3rd inning (Won, 14-9)

Nine-Run Inning

April 6, 2002 at Atlanta-9th inning (Won, 11-2)

10-Run Inning

May 16, 2015 vs. Milwaukee, 4th inning (Won, 14-1)

11-Run Inning

July 16, 2006 at Chicago (NL)-6th inning (Won, 13-7)

12-Run Inning

April 29, 2016 vs. San Francisco-3rd inning (Won, 13-1)

Opponent Six-Run Inning

October 1, 2017 at Philadelphia-4th inning (Lost, 11-0)

Opponent Seven-Run Inning

September 18, 2017 at Miami-5th inning (Lost, 13-1)

Opponent Eight-Run Inning

May 13, 2017 at Milwaukee-5th inning (Lost, 11-4)

Opponent Nine-Run Inning

May 2, 2010 at Philadelphia-4th inning (Lost, 11-5)

Opponent 10-Run Inning

July 19, 1988 at Cincinnati-1st inning (Lost, 11-2)

Opponent 11-Run Inning

April 27, 2012 at Colorado-5th inning (Lost, 18-9)

PERFECT INNINGS

Nolan Ryan and David Cone are the only pitchers in Mets history to strike out the side on nine pitches... Ryan did it in the third inning on April 19, 1968 vs. Los Angeles (Claude Osteen, Wes Parker and Zoilo Versalles)...Cone did it in the fifth inning, August 30, 1991 at Cincinnati (Herm Winningham, Randy Myers and Mariano Duncan).

LAST TIME A METS PITCHER...

HOME RUNS

Allowed Four Home Runs

Jacob deGrom, 7/7/17 Mets 6. Cardinals 5 at New York

Allowed Five Home Runs

5/4/63, Roger Craig Giants 17. Mets 4 vs. San Francisco

Allowed Eight Runs

9/14/17, Seth Lugo Cubs 14, Mets 6 at Chicago

Allowed Nine Runs

9/5/17. Jacob deGrom Phillies 9, Mets 1 at New York

Allowed 10 Runs

5/2/10. Johan Santana Phillies 11, Mets 5 at Philadelphia

Allowed 11 Runs (Franchise Record)

8/26/62, Craig Anderson Dodgers 16, Mets 5 at New York, 6/3/67 (G1), Jack Fisher Giants 11. Mets 2 at San Francisco 8/15/06. Orlando Hernandez Phillies 11, Mets 4 at Philadelphia

HITS

Allowed 12 Hits

9/18/17. Matt Harvey Marlins 13, Mets 1 at Miami

Allowed 13 Hits

8/18/16. Jacob deGrom Giants 10. Mets 7 at San Francisco

Allowed 14 Hits

7/24/96. Jason Isringhausen. Rockies 7. Mets 6 at Colorado

Allowed 15 Hits

5/25/76, Tom Seaver, Phillies 8. Mets 4 at Philadelphia

SHORTEST START FOR CURRENT METS PITCHERS

Jacob deGrom, 2.2 IP, 8/24/15 at Philadelphia Chris Flexen, 3.0 IP, 8/2/17 at Colorado Robert Gsellman, 3.0 IP, 6/27/17 at Miami Matt Harvey, 2.0 IP, 9/2/17-G1 at Houston Seth Lugo, 3.0 IP, 9/14/17 at Chicago-NL Steven Matz. 1.0 IP. 7/16/17 vs. Colorado Rafael Montero, 1.2 IP, 9/12/16 at Washington Noah Syndergaard, 1.0 IP, 9/23/17 vs. Washington Zack Wheeler, 1.2 IP, 6/13/17 vs. Chicago-NL

LONG RELIFE

5+ Inning Relief Appearances by Mets Since 1990

5/19/12, Jeremy Hefner, 5.0 Blue Jays 2, Mets 0 at Toronto 5/20/10, Raul Valdes, 5.0 Mets 10. Nationals 7 at Washington 7/7/06, Darren Oliver, 5.0 Marins 7, Mets 3 at Shea 6/28/03 (G1), Pedro Feliciano, 5.0 Yankees 7, Mets 1 at Yankees 6/14/03, Jeremy Griffiths, 5.0 Angels 13. Mets 3 at Anaheim 6/8/03, Jeremy Griffiths, 5.0 Mariners 13, Mets 1 at Shea 4/22/03, Jae Weong Seo, 5.0 Astros 6, Mets 2 at Shea 4/9/97, Rick Reed, 5.0 Dodgers 3, Mets 2 at Los Angeles (14) 6/18/94, Doug Linton, 5.1 Mets 11, Marlins 3 at Florida 8/1/92 (G2), Tom Filer, 5.2 Cubs 6, Mets 1 at Chicago 8/1/92 (G1), Pete Schourek, 5.0 Mets 3, Cubs 0 at Chicago 6/25/92, Paul Gibson, 5.0 Cubs 9, Mets 2 at Chicago 6/28/91. Pete Schourek. 5.0 Phillies 6, Mets 2 at Philadelphia Last 6+ Inning Relief Appearance

9/19/01, Dicky Gonzalez, 6.0 Mets 9. Pirates 2 at Shea

Last 7+ Inning Relief Appearance

6/8/13. Shaun Marcum. 8.0 Marlins 2, Mets 1 at New York (20)

HISTORY

ALL-TIME PINCH-HIT HOME RUNS

1962 (9)	Bouchee-2, Coleman-2, Throneberry-2	1992 (4)	Boston-3, Pecota
	Hickman, Mantilla, Woodling	1993 (2)	Walker, McKnight
1963 (2)	Hicks, Thomas	1994 (3)	Hundley, Orsulak, McReynolds
1964 (2)	Elliot, Thomas	1995 (5)	C.Jones-3, Hundley, Orsulak
1965 (5)	Swoboda-2, Hickman, Lewis, C.Smith	1996 (3)	Roberson, Petagine, Baerga
1966 (9)	Hiller-2, Swoboda-2, Hickman, Kranepool, Murphy, Stephenson, Taylor	1997 (11)	M. Franco-3, Huskey-2, Ochoa-2, Gilbert, Everett, McRae, Gilkey
1967 (1)	Buchek	1998 (4)	M. Franco, Hundley, Piazza, Tatum
1968 (4)	Charles-3, Shamsky	1999 (2)	M. Franco, Allensworth
1969 (1)	Dyer	2000 (7)	Agbayani, Piazza, Pratt, Ventura,
1970 (4)	Marshall-2, Clendenon, Swoboda		Johnson, Hamilton, Trammell
1971 (1)	Marshall	2001 (1)	Perez
1972 (0)	None	2002 (6)	Piazza, Wigginton, Valentin, Johnson,
1973 (2)	Boswell-2		Tarasco, Payton
1974 (2)	Boswell, Kranepool	2003 (3)	Clark-2, Cedeno
1975 (3)	Garrett-2, Grote	2004 (6)	Valent-3, Williams, V. Wilson, Zeile
1976 (4)	Ayala, Baldwin, Boisclair, Mazzilli	2005 (5)	Anderson, Daubach, Offerman,
1977 (4)	Boisclair, Hodges, Kranepool, Torre		Woodward, Jacobs
1978 (6)	Henderson-3, Kranepool-3	2006 (3)	Franco, Marrero, Ledee
1979 (1)	Norman	2007 (3)	Anderson, Newhan, Easley
1980 (4)	Norman-2, Henderson, Moreno	2008 (4)	Anderson, Chavez, Easley, Murphy
1981 (2)	Cubbage, Jorgensen	2009 (5)	Tatis-2, Sheffield, Santos, Murphy
1982 (3)	Jorgensen, Rajsich, Staub	2010 (3)	Tatis, Hessman, Carter
1983 (12)	Heep-4, Staub-3, Bradley-2, Foster, Jorgensen, Kingman	2011 (8)	Hairston-3, Evans, Duda, Martinez, Murphy, Pascucci
1984 (2)	Hodges, Staub	2012 (10)	Valdespin-5, Hairston-3, Cedeno-2
1985 (4)	Christensen, Hernandez, Johnson,	2013 (4)	Brown-2, Valdespin, Satin
	Staub	2014 (3)	Davis, Duda, C. Young
1986 (2)	Teufel-2	2015 (4)	Lagares, Nieuwenhuis, Johnson, Uribe
1987 (7)	Magadan-2, Mazzilli-2, Lyons, Teufel, Strawberry	2016 (13)	Johnson (4), De Aza (2), Céspedes, Lagares, Rene Rivera, Granderson,
1988 (1)	Johnson		Cabrera, Flores, Bruce
1989 (5)	Carreon-4, Mazzilli	2017 (6)	Flores-2, T. Rivera, Granderson,
1990 (4)	Teufel-2, Carreon, O'Malley		Cabrera, Smith
1991 (8)	Carreon-3, Sasser-2, Hundley,		
	16: MB		

ALL-TIME PINCH-HIT HOME RUN LEADERS

Mark Carreon	8	Ron Swoboda	5
Ed Kranepool		Tim Teufel	
Rusty Staub	6	Danny Heep	4
Scott Hairston	6	Steve Henderson	4
Jordany Valdespin	6	Todd Hundley	4
Kelly Johnson	5	Lee Mazzilli	4
Matt Franco	5		

Jeferies, McReynolds

ALL-TIME GRAND SLAMS

1962 (2)	Kanehl, Thomas	1993 (4)	Gallagher, Hundley, Burnitz, Kent
1963 (4)	Hickman-2, Harkness, Willey	1994 (3)	Thompson, Orsulak*, Kent
1964 (2)	Christopher, Hickman	1995 (4)	Hundley-2 (1)*, Everett, Brogna
1965 (0)	None	1996 (0)	None
1966 (2)	Bressoud, B. Taylor*	1997 (6)	Everett-2, Hundley, Alfonzo, McRae, Olerud
1967 (2)	T. Davis, Hamilton	1998 (1)	Piazza
1968 (1)	Shamsky	1999 (8)	Ventura-3, Olerud-2, Ordonez, McRae,
1969 (2)	C. Jones, Swoboda	1999 (6)	Hamilton
1970 (2)	D. Marshall, Swoboda	2000 (8)	Piazza-3, Agbayani*, Payton*, Pratt,
1971 (3)	Agee, Boswell, D. Marshall	2000 (0)	Ventura, Zeile
1972 (2)	Agee, Staub	2001 (1)	Ventura
1973 (5)	Milner-2, Staub-2, Grote	2002 (2)	Piazza-2
1974 (0)	None	2003 (3)	Floyd, Reyes, Burnitz
1975 (2)	Kingman, Staub	2004 (1)	Floyd
1976 (3)	Milner-3	2005 (4)	Wright-2, Mientkiewicz, Floyd
1977 (2)	Henderson, Stearns	2006 (10)	Beltrán-3, Valentin-2, Wright-2, Floyd,
1978 (2)	Henderson*, Mazzilli		Reyes, Delgado
1979 (0)	None	2007 (0)	None
1980 (1)	Jorgensen	2008 (4)	Delgado-2, Beltrán, Church
1981 (2)	Kingman-2	2009 (4)	Tatis-2, Santos, Pagan
1982 (1)	Hodges	2010 (0)	None
1983 (2)	Foster-2	2011 (3)	Bay-2, Beltrán
1984 (1)	Chapman	2012 (4)	Bay, Hairston, Davis, Nickeas
1985 (6)	Carter-2, Strawberry-2, Foster, Johnson	2013 (4)	Cowgill, Buck, Valdespin, Byrd
1986 (4)	Foster, Teufel*, Carter, Strawberry	2014 (3)	Davis*, Flores, Teagarden
1987 (7)	Johnson-2, Teufel, Dykstra, Lyons, Hernandez, Carter	2015 (3)	Flores, Céspedes, Duda
1988 (3)	McReynolds-2, Hernandez	2016 (7)	Céspedes (2), Granderson, Ruggiano, Flores, Johnson, Cabrera
1989 (1)	McReynolds	2017 (4)	Bruce, Céspedes, Granderson, Flores
1990 (5)	McReynolds, Marshall, Johnson Sasser, Strawberry	*pinch-hit	brace, Cespedes, Oranderson, Plotes
1991 (4)	Boston, Brooks, Johnson, McReynolds		
1992 (3)	Murray-2, Bonilla		

1.	Mike Piazza	6
2.	Howard Johnson	5
	Kevin McReynolds	5
	John Milner	
	Robin Ventura	5
	Carlos Beltran	5

ALL-TIME GRAND SLAM LEADERS

7.	YOENIS CÉSPEDES4	
	DAVID WRIGHT4	ŀ
	WILMER FLORES4	ŀ
	Darryl Strawberry4	ŀ
	Todd Hundley4	ŀ
	Gary Carter4	ŀ
	Cliff Floyd4	ŀ
	George Foster4	

BEST/WORST HOMESTAND/ROAD TRIPS

BEST HOMESTANDS (minimum 7 games)

Dates	Opponents	W-L	Pct.
4/13/15-4/23/15	Philadelphia, Atlanta, Miami	10-0	1.000
4/19/10-4/28/10	Chicago - NL, Atlanta, Los Angeles - NL	9-1	.900
9/12/88-9/22/88	Pittsburgh, Chicago - NL, Montreal, Philadelphia	9-1	.900
8/16/69-8/24/69	San Diego, San Francisco, Los Angeles - NL	9-1	.900
8/18/06-8/28/06	Colorado, St. Louis, Philadelphia	8-1	.889
7/25/00-8/2/00	Montreal, St. Louis, Cincinnati	8-1	.889
9/5/69-9/11/69	Philadelphia, Chicago - NL, Montreal	8-1	.889
5/27/69-6/4/69	San Diego, San Francisco, Los Angeles - NL	7-1	.875
5/19/98-5/24/98	Cincinnati, Milwaukee	6-1	.857
6/19/97-6/25/97	Pittsburgh, Atlanta	6-1	.857
6/9/86-6/15/86	Philadelphia, Pittsburgh	6-1	.857
8/9/85-8/15/85	Chicago - NL, Philadelphia	6-1	.857
6/28/76-7/4/76	St. Louis, Chicago - NL	6-1	.857
8/26/74-9/1/74	Houston, Atlanta	6-1	.857
9/19/73-9/26/73	Pittsburgh, Montreal	6-1	.857

WORST HOMESTANDS (minimum 7 games)

Dates	Opponents	W-L	Pct.
9/18/79-9/23/79	Chicago - NL, Montreal, St. Louis	0-9	.000
5/30/62-6/6/62	Los Angeles - NL, San Francisco	0-7	.000
8/3/65-8/8/65	Pittsburgh, Chicago - NL	0-7	.000
6/8/65-6/13/65	San Francisco, Los Angeles - NL	0-7	.000
8/23/04-9/2/04	San Diego, Los Angeles - NL, Florida	1-10	.091
9/8/11-9/15/11	Atlanta, Chicago (NL), Washington	1-8	.111
8/20/79-8/29/79	Houston, Cincinnati, Atlanta	1-8	.111
6/19/64-6/25/64	Philadelphia, Pittsburgh	1-7	.125
5/28/76-6/3/76	St. Louis, Pittsburgh, Chicago - NL	1-7	.125
4/18/17-4/27/17	Philadelphia, Washington, Atlanta	1-7	.125

BEST ROAD TRIPS (minimum 7 games)

Dates	Opponents	W-L	Pct.
7/1/91-7/7/91	Montreal, Philadelphia	7-0	1.000
7/4/85-7/14/85	Atlanta, Cincinnati, Houston	10-1	.909
6/5/06-6/15/06	Los Angeles - NL, Arizona, Philadelphia	9-1	.900
9/3/01-9/19/01	Philadelphia, Florida, Pittsburgh	9-1	.900
4/24/86-5/4/86	St. Louis, Atlanta, Cincinnati	9-1	.900
8/18/15-8/27/15	Baltimore, Colorado, Philadelphia	8-1	.889
8/18/86-8/27/86	Los Angeles - NL, San Francisco, San Diego	8-1	.889
4/22/88-5/1/88	St. Louis, Atlanta, Cincinnati	7-1	.875
9/24/79-9/30/79	Chicago - NL, St. Louis	7-1	.875
9/6/76-9/14/76	Chicago - NL, St. Louis, Pittsburgh	7-1	.875
8/12/08-8/18/08	Washington, Pittsburgh	6-1	.857
6/4/84-6/10/84	Pittsburgh, Montreal	6-1	.857
9/12/69-9/18/69	Pittsburgh, Chicago, Atlanta	6-1	.857

WORST ROAD TRIPS (minimum 7 games)

Dates	Opponents	W-L	Pct.
8/9/91-8/18/91	Chicago - NL, St. Louis, Pittsburgh	0-10	.000
8/7/82-8/24/82	Cincinnati, Atlanta, Houston	0-9	.000
8/24/77-8/31/77	Cincinnati, Atlanta, Houston	0-7	.000
6/28/63-7/4/63	Pittsburgh, Chicago-NL	0-7	.000
8/29/80-9/9/80	San Francisco, Los Angeles-NL, San Diego, Montreal	1-11	.083
6/30/77-7/7/77	Montreal, Philadelphia	1-8	.111
7/19/63-8/4/63	Philadelphia, San Francisco, Houston, LA, Milwaukee	2-14	.125
6/17/15-6/25/15	Toronto, Atlanta, Milwaukee	1-7	.125
5/20/77-5/29/77	Cincinnati, Pittsburgh, Philadelphia	1-7	.125
7/15/65-7/21/65	St. Louis, Milwaukee, Pittsburgh	1-7	.125

METS FIELDING RECORDS

TRIPLE PLAYS

The Mets have turned 11 triple plays (all listed below) in team history. New York has hit into 10 triple plays in its history. The most recent occurred on June 10, 2010 vs. San Diego (Game Two) when Ruben Tejada grounded out to third baseman Chase Headley who stepped on third and threw to second baseman Lance Zawadski, who stepped on second and threw to first baseman Adrian Gonzalez).

May 30, 1962 vs. Los Angeles (NL) (G2)

Chacon (ss)-Mantilla (2b)-Hodges (1b)

Batter: Willie Davis

May 31, 1964 vs. San Francisco (G2)

McMillan (ss)-Kranepool (1b) Batter: Orlando Cepeda

April 15, 1965 vs. Houston Lewis (rf)-Cannizzaro (c)-McMillan (ss)

Batter: Jimmy Wynn

September 28, 1966 vs. Chicago (NL)

Bressoud (3b)-Hiller (2b)-Hickman (1b)

Batter: Joe Amalfitano

August 3, 1982 at Chicago (NL)

Bailor (ss)-Backman (2b)-Kingman (1b)

Batter: Larry Bowa

September 29, 1982 vs. Chicago (NL)

Giles (2b)-Staub (1b)
Batter: Keith Moreland

June 6, 1989 at Chicago (NL)

Magadan (1b)-Elster (ss) Batter: Vance Law

August 5, 1998 vs. San Francisco

Olerud (1b)-Ordoñez (ss)-Olerud (1b)-Pratt (c)

Batter: J.T. Snow

May 17, 2002 at San Diego

Alfonzo (3b)-Alomar (2b)-Vaughn (1b).

Batter: Wiki Gonzalez

May 19, 2010 at Washington

Pagan (cf)-Blanco (c)-Reyes (ss)-Davis (1b).

Batter: Cristian Guzman

August 24, 2014 at Los Angeles-NL

Campbell (3b)-Murphy (2b)-Duda (1b)-d'Arnaud (c)

Batter: Matt Kemp

					FIEL	DING BEST	5
E	Below is the highest fie	elding perce	ntage by p	osition for a	season, mi	nimum 100	games.
Pos	Player	Year	G	РО	Α	E	Pct.
1B	Dave Magadan	1990	113	830	71	2	.998
	Ed Kranepool	1971	108	786	61	2	.998
	Rico Brogna	1995	131	1112	93	3	.998
2B	Ken Boswell	1970	101	204	244	2	.996
SS	Rey Ordoñez	1999	154	220	416	4	.994
3B	Robin Ventura	1999	160	123	320	9	.980
OF	Lenny Dykstra	1988	112	270	3	1	.996
С	Mike Piazza	2000	124	862	38	3	.997
	Mike Piazza	2005	101	617	40	2	.997
Р	Tom Glavine	2005	33	12	43	0	1.000
(Pitcher	s based on most chan	ces accepte	ed)				



POSTSEASON

1969 LEAGUE CHAMPIONSHIP SERIES



ATLANTA BRAVES vs. NEW YORK METS METS WON SERIES, 3-0




In the club's first ever trip to the postseason, the Mets swept the best-of-five series vs. Atlanta, three games to none.

In Game 1, trailing, 5-4, in the top of the eighth, New York rallied for five runs and a 9-5 win. Tom Seaver struggled, allowing five runs in 7.0 innings, but earned the victory.


In Game 2, two-run home runs by Tommie Agee, Ken Boswell and Cleon Jones lifted the Mets to an 11-6 win.

In front of 54,195 fans at Shea, New York advanced to the World Series with a 7-4 victory in Game 3. The lead changed hands three times before Wayne Garrett's two-run home run in the bottom of the fifth put the Mets ahead, 5-4. Nolan Ryan hurled 7.0 innings to pick up the win and complete the sweep.

Boswell hit .333 with two home runs and five RBI, while Agee batted .357 with two home runs and four RBI. Hank Aaron cracked a home run in each game and drove in seven runs for the Braves.



A jubilant Mets clubhouse celebrates after the World Series victory.



Nolan Ryan tossed 7.0 innings in Game 3 to help the Mets finish off the sweep.

M 9	ERIES	S ST	ATIS	6TII	CS			A
PLAYER	AVG	G	АВ	н	2B	3B	HR	RBI
Agee, of	.357	3	14	5	1	0	2	4
Boswell, 2b	.333	3	12	4	0	0	2	5
Garrett, 3b	.385	3	13	5	2	0	1	3
Gaspar, of	.000	3	0	0	0	0	0	0
Gentry, p	.000	1	0	0	0	0	0	0
Grote, c	.167	3	12	2	1	0	0	1
Harrelson, ss	.182	3	11	2	1	1	0	3
Jones, of	.429	3	14	6	2	0	1	4
Koosman, p	.000	1	2	0	0	0	0	0
Kranepool, 1b	.250	3	12	3	1	0	0	1
Martin, ph	.500	2	2	1	0	0	0	2
Ryan, p	.500	1	4	2	0	0	0	0
Seaver, p	.000	1	3	0	0	0	0	0
Shamsky, of	.538	3	13	7	0	0	0	1
Weis, 2b	.000	3	1	0	0	0	0	0
TOTALS	.327		113	37	8	1	6	24
PITCHER	W-L	ERA	G	S۷	,	IP	ER	so
Gentry	0-0	9.00	1	0	2	2.0	2	1
Koosman	0-0	11.57	1	0	4	1.2	6	5
McGraw	0-0	0.00	1	1	3	3.0	0	1
Ryan	1-0	2.57	1	0	7	7.0	2	7
Seaver	1-0	6.43	1	0	7	7.0	5	2
Taylor	1-0	0.00	2	1	3	3.1	0	4
TOTALS	3-0	5.00		2	2	7.0	15	20

GAME 1 SATURDAY, OCTOBER 4

METS 020 200 050 - 9 10 1 BRAVES 012 010 100 - 5 10 2

WP: Seaver (1-0), LP: Niekro (0-1). SV: Taylor (1)

E-Boswell, Cepeda, Gonzalez. DP-New York-0; Atlanta-2. 2B-Carty, Millan, Gonzalez, H. Aaron, Garrett, Lum. 3B-Harrelson. HR-Gonzalez (1), H. Aaron (1). SB-Cepeda (1), Jones (1). SF-Boyer. Time-2:37. Attendance-50,122.

GAME 2 SUNDAY, OCTOBER 5

METS 1 3 2 2 1 0 2 0 0 - 11 13 1 BRAVES 0 0 0 1 5 0 0 0 0 - 6 9 3

WP: Taylor (1-0), LP: Reed (0-1). SV: McGraw (1)

E-Harrelson, Cepeda, Boyer, Gonzalez. DP-New York-2; Atlanta-0. 2B-Harrelson, Garrett, Jones, Cepeda, Carty. HR-Agee (1), H. Aaron (1), Jones (1), Boswell (1). SB-Garrett (1), Agee 2(2), Jones (2).

Time-3:10. Attendance-50,270.

GAME 3 MONDAY, OCTOBER 6

BRAVES 200 020 000 - 4 8 1 METS 001 231 00X - 7 14 0

WP: Ryan (1-0), LP: Jarvis (0-1). SV: None

E-Millan. DP-Atlanta-1; New York-0. 2B-Cepeda, Agee, H. Aaron, Kranepool, Jones, Grote. HR-H. Aaron (3), Agee (2), Boswell (2), Cepeda (1), Garrett (1). S-Harrelson.

Time-2:24. Attendance-54,195.



The Mets line up for the national anthem prior to their first World Series home game in franchise history.

1969 WORLD SERIES



BALTIMORE ORIOLES vs. NEW YORK METS METS WON SERIES, 4-1



The New York Mets entered the 1969 World Series as heavy underdogs against Baltimore. After falling in Game 1, the Amazins' rattled off four straight wins to earn their first championship, just eight years after the franchise was born.

In Game 1, Baltimore's leadoff batter Don Buford smacked a home run off Tom Seaver. Mike Cuellar and the Orioles went on to a 4-1 triumph.

In Game 2, Jerry Koosman tossed 6.0 no-hit innings before Paul Blair singled to lead off the seventh. With the game tied, 1-1, in the ninth, Ed Charles, Jerry Grote and Al Weis strung together consecutive two-out singles to give New York a 2-1 lead. Koosman retired the first two batters in the ninth, before walking the next two. Ron Taylor got the final out, retiring Brooks Robinson to even the series at one game.

A raucous Shea crowd of 56,335 watched the Mets shut out Baltimore, 5-0 in Game 3. Tommie Agee hit a leadoff home run off Jim Palmer, the only leadoff home run the Hall of Famer would ever allow, to put the Mets on the board early. In the fourth, the Orioles threatened, with runners at the corners and two outs, when Agee made a running, backhanded catch at the warning track in left-center to rob Elrod Hendricks. In the seventh, Baltimore loaded the bases with two outs and Blair laced a high drive to right-center. Agee, running full tilt, caught the ball sprawling on the warning track. Agee had made two of the greatest World Series catches ever, just three innings apart.

In Game 4, Seaver out-dueled Cuellar in a thrilling 10-inning, 2-1, victory. Donn Clendenon belted a solo home run in the second to give the Mets a 1-0 lead, which would hold up until the ninth. The Orioles put runners at first and third with one out, Brooks Robinson laced a sinking line drive to right-center. Ron Swoboda made a full length, diving catch. The tying run scored, but the brilliant catch prevented further damage. In the bottom of the 10th, with runners at first and second and nobody out, J.C. Martin pinch-hit for Seaver. Martin dropped a bunt down and Orioles' pitcher Pete Richert fielded the ball, but his throw hit Martin and the ball caromed into rightfield allowing Rod Gaspar to score from second. The Mets were one win away from their first title, while Baltimore argued that Martin was outside the basepath.

The unthinkable occurred on October 16, 1969 at Shea. Behind a 5-3 victory, New York's lovable losers were champions. The Orioles led 3-0 early, but home runs by Clendenon and Weis tied the game. In the eighth, Swoboda gave the Mets the lead with an RBI double. Koosman induced future Mets Manager Davey Johnson to fly out to Cleon Jones in leftfield for the final out. Jones (Sport Magazine) and Weis (BBWAA) were the Series MVPs.



M S	ERIES	S ST	ATIS	STIC	35			3
PLAYER	AVG	G	ΑВ	н	2B	3B	HR	RBI
Agee, of	.167	5	18	3	0	0	1	1
Boswell, 2b	.333	1	3	1	0	0	0	0
Charles, 3b	.133	4	15	2	1	0	0	0
Clendenon, 1b	.357	4	14	5	1	0	3	4
Dyer, ph	.000	1	1	0	0	0	0	0
Garrett, 3b	.000	2	1	0	0	0	0	0
Gaspar, of	.000	3	2	0	0	0	0	0
Gentry, p	.333	1	3	1	1	0	0	2
Grote, c	.211	5	19	4	2	0	0	1
Harrelson, ss	.176	5	17	3	0	0	0	0
Jones, of	.158	5	19	3	1	0	0	0
Koosman, p	.143	2	7	1	0	0	0	0
Kranepool, 1b	.250	1	4	1	0	0	1	1
Martin, ph	.000	1	0	0	0	0	0	0
Seaver, p	.000	2	4	0	0	0	0	0
Shamsky, of	.000	3	6	0	0	0	0	0
Swoboda, of	.400	4	15	6	1	0	0	1
Weis, 2b	.455	5	11	5	0	0	1	3
TOTALS	.220)	159	35	8	0	6	13
PITCHER	W-L	ERA	G	SV	, ,	Р	ER	so
Cardwell	0-0	0.00	1	0	1	.0	0	0
Gentry	1-0	0.00	1	0	6	.2	0	4
Koosman	2-0	2.04	2	0	17	7.2	4	9
Ryan	0-0	0.00	1	1	2	2.1	0	3
Seaver	1-1	3.00	2	0	15	5.0	5	9
Taylor	0-0	0.00	2	1	2	2.1	0	3
TOTALS	4-1	1.80		2	4!	5.0	9	28

GAME 1 SATURDAY, OCTOBER 11

METS 000 000 100 - 1 6 1 ORIOLES 100 300 00X - 4 6 0

WP: Cuekkar (1-0), LP: Seaver (0-1). SV: None

E-Weis. DP-New York-0; Baltimore-1. 2B-Clendenon, Buford. HR-Buford (1). SF-Weis.

Time-2:13. Attendance-50,429.

GAME 2 SUNDAY, OCTOBER 12

METS 000 100 001 - 2 6 0 ORIOLES 000 000 100 - 1 2 0

WP: Koosman (1-0), LP: McNally (0-1). SV: Taylor (1)

2B-Charles. HR-Clendenon (1). SB-Blair (1).

Time-2:20. Attendance-50,850.

GAME 3 TUESDAY, OCTOBER 14

ORIOLES 000 000 000 - 0 4 1 METS 120 001 01X - 5 6 0

WP: Gentry (1-0), LP: Palmer (0-1). SV: Ryan (1)

E-Palmer. 2B-Gentry, Grote. HR-Agee (1), Kranepool (1). S-Garrett. Time-2:33. Attendance-56,335.

GAME 4 WEDNESDAY, OCTOBER 15

ORIOLES 0 0 0 0 0 0 0 1 0 - 1 6 1 METS 0 1 0 0 0 0 0 0 1 - 2 10 1

WP: Seaver (1-1), LP: Hall (0-1). SV: None

E-Richert, Garrett. DP-Baltimore-3; New York-0. 2B-Grote. HR-Clendenon (2). S-Martin. SF-BRobinson.

Time-2:33. Attendance-57.367.



A jubilant Jerry Koosman leaps into the arms of catcher Jerry Grote after the final out of the 1969 World Series in Game 5 vs. Baltimore.

GAME 5 THURSDAY, OCTOBER 16

ORIOLES 003 000 000 - 3 5 2 METS 000 002 12X - 5 7 0

WP: Koosman (2-0), LP: Watt (0-1). SV: None

E-Powell, Watt. 2B-Koosman, Jones, Swoboda. HR-McNally (1), F. Robinson (1), Clendenon (3), Weis (1). SB-Agee (1).

Time-2:14. Attendance-57,397.



Mets fans celebrate on the field at Shea Stadium after the final out of the 1969 World Series.

1973 LEAGUE CHAMPIONSHIP SERIES



PLAYER

Boswell, ph

CINCINNATI REDS vs. NEW YORK METS METS WON SERIES, 3-2





Bud Harrelson and Pete Rose start a bench-clearing brawl in Game 3 of the 1973 NLCS.

.000

H 2B 3B HR RBI

0 0

New York captured its second pennant in five years
with a thrilling five-game series win over Cincinnati.

In Game 1, Pete Rose and Johnny Bench each belted home runs to upend Tom Seaver and the Mets, 2-1. Seaver allowed six hits and fanned a NLCS record 13 batters in the losing effort.

Jon Matlack was brilliant in Game 2, tossing a two-hitter to win, 5-0. Rusty Staub's home run in the fourth was the only run of the game until New York plated four in the ninth, two scoring on Jerry Grote's single.

The Mets scored nine runs in the first four innings en route to a 9-2 victory at Shea in Game 3. Staub cracked a solo home run in the first and a three-run shot in the second. The game featured an infamous fight between Pete Rose and Buddy Harrelson after Rose slid hard into second base attempting to break up a double play. After the bench-clearing brawl, Jerry Koosman continued to dominate the Reds.

Rose got his revenge with a 12th inning home run in Game 4 to give the Reds a 2-1 victory and send the series to a fifth and deciding game.

Ed Kranepool gave New York a 2-0 lead in the first with a two-run single in Game 5 in front of 50,323 fans at Shea. After Cincinnati tied the game 2-2 in the top of the fifth, the Mets exploded for four runs in the bottom of that frame. Cleon Jones, Willie Mays, Don Hahn and Harrelson each collected an RBI. Seaver and Tug McGraw held the Reds at bay as New York advanced to face Oakland in the World Series.

Garrett, 3b								
Ou., Ott, 00	.087	5	23	2	1	0	0	1
Grote, c	.211	5	19	4	0	0	0	2
Hahn, of	.235	5	17	4	0	0	0	1
Harrelson, ss	.167	5	18	3	0	0	0	2
Jones, of	.300	5	20	6	2	0	0	3
Koosman, p	.500	1	4	2	0	0	0	1
Kranepool, of	.500	1	2	1	0	0	0	2
Matlack, p	.000	1	2	0	0	0	0	0
Mays, of	.333	1	3	1	0	0	0	1
McGraw, p	.000	2	1	0	0	0	0	0
Millan, 2b	.316	5	19	6	0	0	0	2
Milner, 1b	.176	5	17	3	0	0	0	1
Seaver, p	.333	2	6	2	2	0	0	1
Staub, of	.200	4	15	3	0	0	3	5
Staub, OI	.200	-					_	
Stone, p	.000		1	0	0	0	0	0
		1	1 168	0 37	0 5	0 0		_
Stone, p	.000	1			5		0	_
Stone, p TOTALS	.220) 1	168	37	5	0	3	22
Stone, p TOTALS PITCHER	.000 .220 W-L	1 ERA	168 G 1	37 SV	5	0 IP	0 3 ER	so
Stone, p TOTALS PITCHER Koosman	.000 .220 W-L	ERA 2.00	168 G 1	37 SV 0	5	0 IP 9.0	0 3 ER 2	22 SO 9
Stone, p TOTALS PITCHER Koosman Matlack	.000 .220 W-L 1-0 1-0	ERA 2.00 0.00	168 G 1	SV 0 0	5	0 IP 9.0 9.0	0 3 ER 2 0	SO 9 9
Stone, p TOTALS PITCHER Koosman Matlack McGraw	.000 .220 W-L 1-0 1-0 0-0	ERA 2.00 0.00 0.00	168 G 1 1 2	37 SV 0 0	5	0 IP 9.0 9.0	0 3 ER 2 0 0	SO 9 9 3



Rusty Staub hit three of his four postseason home runs in the NLCS to help the Mets advance to the World Series.

TOTALS

OSTSEASON

GAME 1 SATURDAY, OCTOBER 6

METS 010 000 000 - 1 3 0 REDS 000 000 011 - 2 6 0

WP: Borbon (1-0), LP: Seaver (0-1). SV: None

DP-New York-0; Cincinnati-1. 2B-Seaver, Bench, Driessen. HR-Rose (1), Bench (1). S-Millan, Billingham.

Time-2:00. Attendance-53,431.

GAME 2 SUNDAY, OCTOBER 7

METS 000 100 004 - 5 7 0 REDS 000 000 000 - 0 2 0

WP: Matlack (1-0), LP: Gullett (0-1). SV: None

 $\label{eq:DP-New York-0} \mbox{ Cincinnati-1. HR-Staub (1). S-Gullett, Matlack.}$

Time-2:19. Attendance-54,041.

GAME 3 MONDAY, OCTOBER 8

REDS 002 000 000 - 2 8 1 METS 151 200 00X - 9 11 1

WP: Koosman (1-0), LP: Grimsley (0-1). SV: None

E-Kosco, Garrett. DP-Cincinnati-0; New York-1. 2B-Jones, Bench. HR-Staub-2 (3), Menke (1). SF-Garrett.

Time-2:48. Attendance-53,967.

GAME 4 TUESDAY, OCTOBER 9

REDS 000 000 100 001 - 2 8 0 METS 001 000 000 000 - 1 3 1

WP: Carroll (1-0), LP: Parker (0-1). SV: Borbon (1)

E-McGraw. DP-Cincinnati-1; New York-2. HR-Perez (1), Rose (2). S-Morgan.

Time-3:07. Attendance-50,786.


GAME 5 WEDNESDAY, OCTOBER 10

REDS 001 010 000 - 2 7 1 METS 200 041 00X - 7 13 1

WP: Seaver (1-1), LP: Billingham (0-1). SV: McGraw (1)

E-Jones, Driessen. 2B-Morgan, Griffey, Rose, Garrett, Jones, Seaver. S-Millan. SF-Driessen.

Time-2:40. Attendance-50,323.



Tom Seaver struck out an NLCS record 13 batters in Game 1 and came back in Game 5 to earn the win in the clincher.

1973 WORLD SERIES



OAKLAND A's vs. NEW YORK METS METS LOST SERIES, 4-3




New York lost its first ever postseason series, falling in a seven-game set to the Oakland Athletics.

In Game 1, the A's nipped the Mets, 2-1, despite managing just four hits off Jon Matlack and Tug McGraw. Second baseman Felix Millan's error in the third inning proved costly as Oakland's only two runs of the game would score in that inning.

New York evened the series with a 10-7, 12-inning victory in Game 2. Oakland scored two runs in the ninth to tie the game, 6-6, to force extra innings. Willie Mays singled home Bud Harrelson with the go-ahead run in the 12th, which would prove to be Mays' last hit in the majors.

The World Series returned to Shea and Wayne Garrett cracked a solo home run as the Mets jumped on top, 2-0 in the first inning of Game 3. Once again, Oakland rallied to tie the game in the eighth and scored in the 11th for a 3-2 victory.

The Mets tied the series at two games apiece with a 6-1 triumph in Game 4. Rusty Staub drove in five runs, with a three-run home run in the first and a two-run single in the fourth. Matlack allowed three hits in 8.0 innings to pick up the win.



Tug McGraw reacts after saving the Mets 2-0 Game 5 win.

17t 5	ERIES	51	AH	5111	5			A
PLAYER	AVG	G	АВ	н	2B	3B	HR	RB
Beauchamp, ph	.000	4	4	0	0	0	0	0
Boswell, ph	1.000	3	3	3	0	0	0	0
Garrett, 3b	.167	7	30	5	0	0	2	2
Grote, c	.267	7	30	8	0	0	0	0
Hahn, of	.241	7	29	7	1	1	0	2
Harrelson, ss	.250	7	24	6	1	0	0	1
Hodges, ph	.000	1	0	0	0	0	0	0
Jones, of	.286	7	28	8	2	0	1	1
Koosman, p	.000	2	4	0	0	0	0	0
Kranepool, ph	.000	4	3	0	0	0	0	0
Martinez, pr	.000	2	0	0	0	0	0	0
Matlack, p	.250	3	4	1	0	0	0	0
Mays, of	.286	3	7	2	0	0	0	1
McGraw, p	.333	5	3	1	0	0	0	0
Millan, 2b	.188	7	32	6	1	1	0	1
Milner, 1b	.296	7	27	8	0	0	0	2
Seaver, p	.000	2	5	0	0	0	0	0
Staub, p	.423	7	26	11	2	0	1	6
Theodore, of	.000	2	2	0	0	0	0	0
TOTALS	.253		261	66	7	2	4	16

FITCHER	44 L	ERA	G	34	III.	ER	30
Koosman	1-0	3.12	2	0	8.2	3	8
Matlack	1-2	2.16	3	0	16.2	4	11
McGraw	1-0	2.63	5	1	13.2	4	14
Parker	0-1	0.00	3	0	3.1	0	2
Sadecki	0-0	1.93	4	1	4.2	1	6
Seaver	0-1	2.40	2	0	15.0	4	18
Stone	0-0	0.00	2	1	3.0	0	3
TOTALS	3-4	2.22		3	65.0	16	62

New York took a 3-2 series lead with a 2-0 win at Shea in front of 54,817 fans in Game 5. Jerry Koosman and McGraw shut out the A's on three hits.

Needing just one win in Oakland to capture their second championship, the Mets lost Game 6, 3-1 and Game Seven, 5-2. In Game 6, Reggie Jackson had two RBI doubles off Tom Seaver.

Four Oakland runs in the third inning on home runs by Bert Campaneris and Jackson in Game 7 broke the game open. Garrett, the tying run in the ninth, popped out to end the series and New York's dream.

OSTSEASON

GAME 1 SATURDAY, OCTOBER 13

METS 000 100 000 - 1 7 2 ATHLETICS 002 000 00X - 2 4 0

WP: Holtzman (1-0), LP: Matlack (0-1). SV: Knowles (1)

E-Millan, Mays. DP-New York-0; Oakland-2. 2B-Holtzman, Jones. 3B-Millan. SB-Campaneris (1). S-Matlack, Rudi.

Time-2:26. Attendance-46,021.

GAME 2 SUNDAY, OCTOBER 14

METS 011 004 000 004 - 1015 1 ATHLETICS 210 000 102 001 - 713 5

WP: McGraw (1-0), LP: Fingers (0-1). SV: Stone (1)

E-Koosman, Bando, Tenace, Andrews-2, Knowles. DP-New York-1; Oakland-1. 2B-Rudi, Alou, Jackson, Johnson, Harrleson. 3B-Bando, Campaneris, Jackson. HR-Jones (1), Garrett (1), SB-Campaneris (2). S-McGraw.

Time-4:13. Attendance-49,151.

GAME 3 TUESDAY, OCTOBER 16

ATHLETICS 0 0 0 0 0 1 0 1 0 1 - 3 10 1 METS 2 0 0 0 0 0 0 0 0 0 0 - 2 10 2

WP: Lindblad (1-0), LP: Parker (0-1). SV: Fingers (1)

E-Hunter, Millan-2. 2B-Rudi, Hahn, Bando, Tenace, Staub. HR-Garrett (2). SB-Campaneris (3). S-Bando, Millan.

Time-3:15. Attendance-54,817.

GAME 4 WEDNESDAY, OCTOBER 17

ATHLETICS 000 100 000 - 1 5 1 METS 300 300 00X - 6 13 1

WP: Matlack (1-1), LP: Holtzman (1-1). SV: Sadecki (1) E-Green, Garrett. DP-Oakland-4; New York-0. HR-Staub (1).

Time-2:41. Attendance-54,817.

GAME 5 THURSDAY, OCTOBER 18

ATHLETICS 000 000 000 - 0 3 1 METS 010 001 00X - 2 7 1

WP: Koosman (1-0), LP: Blue (0-1). SV: McGraw (1)

E-Campaneris, Garrett. DP-Oakland-0; New York-1. 2B-Jones, Fosse. 3B-Hahn. S-Grote.

Time-2:39. Attendance-54,817.

GAME 6 SATURDAY, OCTOBER 20

METS 000 000 010 - 1 6 2 ATHLETICS 101 000 01X - 3 7 0

WP: Hunter (1-0), LP: Seaver (0-1). SV: Fingers (2)

E-Garrett, Hahn. DP-New York-1; Oakland-0. 2B-Jackson-2. SF-Alou.

Time-2:07. Attendance-49,333.

GAME 7 SUNDAY, OCTOBER 21

METS 000 001 001 — 2 8 1 ATHLETICS 004 010 00X — 5 9 1

WP: Holtzman (2-1), LP: Matlack (1-2). SV: Knowles (2)

E-Jones. DP-New York-0; Oakland-1. 2B-Holtzman, Millan, Staub. HR-Campaneris (1), Jackson (1).

Time-2:37. Attendance-49,333.



Willie Mays recorded his last hit in the major leagues when he singled home Bud Harrelson in the 12th inning of Game 2

1986 LEAGUE CHAMPIONSHIP SERIES



HOUSTON ASTROS vs. NEW YORK METS METS WON SERIES, 4-2



New York improved to 3-0 in the NLCS with a dramatic six-game victory, avoiding Houston ace Mike Scott in Game Seven.


The Mets returned to the postseason after a 13-year absence and lost Game 1, 1-0. Scott hurled a complete-game, five-hit shutout with 14 strikeouts. Glenn Davis swatted a home run in the second inning for the lone run of the game.

Bobby Ojeda matched Scott in Game 2, with a complete-game, 5-1 victory to tie the series. Gary Carter had an RBI double in the fourth and Keith Hernandez added a two-run triple in the fifth.

In Game 3, back at Shea, the Mets fell behind 4-0, but Darryl Strawberry's three-run home run in the sixth helped tie the game. Trailing 5-4, with one on and one out, Lenny Dykstra cracked a two-run home run into the Mets bullpen to give New York a 6-5 victory.

Scott again was brilliant in Game 4, tossing a complete-game three-hitter as the Astros won 3-1.

Nolan Ryan and Dwight Gooden locked horns in a tremendous pitching duel in Game 5. Ryan allowed two hits (Strawberry home run) with 14 strikeouts in 9.0 innings, while Doc scattered nine hits in 10.0 innings. Carter's RBI single in the 12th gave New York the win and left them one win away from their third trip to the World Series.



Lenny Dykstra rounds the bases after hitting the game-winning home run in Game 3 of the NLCS to give the Mets a 6-5 victory.

Game 6 at the Astrodome was simply a classic, the longest postseason game in time (4:42) and innings (16) at that point. Houston led 3-0 until the Mets tied it in the ninth on RBI's from Mookie Wilson, Hernandez and Ray Knight. With the Mets leading, 4-3, in the bottom of the 14th, Billy Hatcher hit a home run off the leftfield screen off Jesse Orosco. In the 16th, New York scored three times, as Strawberry's double and Knight's single put the Mets ahead. Houston rallied for two runs, but Orosco struck out Kevin Bass with the winning run on base, to become the first pitcher to earn three wins in one LCS.

M :	ERIE	s st	ATIS	STII	CS			頂
PLAYER	AVG	G	АВ	н	2B	3B	HR	RBI
Backman, 2b	.238	6	21	5	0	0	0	2
Carter, c	.148	6	27	4	1	0	0	2
Darling, p	.000) 1	1	0	0	0	0	0
Dykstra, of	.304	6	23	7	1	1	1	3
Elster, ss	.000) 4	3	0	0	0	0	0
Fernandez, p	.000) 1	1	0	0	0	0	0
Gooden, p	.000	2	5	0	0	0	0	0
Heep, of	.250	5	4	1	0	0	0	1
Hernandez, 1b	.269	6	26	7	1	1	0	3
Johnson, ph	.000	2	2	0	0	0	0	0
Knight, 3b	.167	6	24	4	0	0	0	2
Mazzilli, ph	.200	5	5	1	0	0	0	0
McDowell, p	.000	2	1	0	0	0	0	0
Mitchell, of	.250	2	8	2	0	0	0	0
Ojeda, p	.000	2	5	0	0	0	0	0
Santana, ss	.176	6	17	3	0	0	0	0
Strawberry, of	.227	6	22	5	1	0	2	5
Teufel, 2b	.167	2	6	1	0	0	0	0
Wilson, of	.115	6	26	3	0	0	0	1
TOTALS	.189)	227	43	4	2	3	19
PITCHER	W-L	ERA	G	SV	, ,	P	ER	so
Aguilera	0-0	0.00	2	0	5	5.0	0	2
Darling	0-0	7.20	1	0	5	5.0	4	5
Fernandez	0-1	4.50	1	0	6	6.0	3	5
Gooden	0-1	1.06	2	0	1	7.0	2	9
McDowell	0-0	0.00	2	0	7	'.O	0	3
Ojeda	1-0	2.57	2	0	14	1.0	4	6
Orosco	3-0	3.38	4	0	8	3.0	3	10
Sisk	0-0	0.00	1	0	1	.0	0	0
TOTALS	4-2	2.29		0	6	3.0	16	40

GAME 1 WEDNESDAY, OCTOBER 8

METS 000 000 000 - 0 5 0 ASTROS 010 000 00X - 1 7 1

WP- Scott (1-0), LP - Gooden (0-1), SV - None

E-Reynolds. DP-New York-1; Houston-0. 2B-Bass. HR-Davis (1). SB-Hatcher (1), Dykstra (1), Bass (1), Strawberry (1).

Time-2:56. Attendance-44,131.

GAME 2 THURSDAY, OCTOBER 9

METS 000 230 000 - 5 10 0 ASTROS 000 000 100 - 1 10 2

WP - Ojeda (1-0), LP - Ryan (0-1), SV - None

E-Hatcher, Davis. DP-New York-2; Houston-1. 2B-Bass, Carter, Dykstra. 3B-Hernandez. SB-Wilson (1). SF-Strawberry.

Time-2:40. Attendance-44,391.

GAME 3 SATURDAY, OCTOBER 11

ASTROS 220 000 100 - 5 8 1 METS 000 004 002 - 6 10 1

WP - Orosco (1-0), LP - Smith (0-1), SV - None

E-Reynolds, Knight. DP-Houston-0; New York-1. HR-Doran (1), Strawberry (1), Dykstra (1). SB-Hatcher-2 (3), Bass (2). S-Hatcher. Time-2:55. Attendance-55,052.

GAME 4 SUNDAY, OCTOBER 12

ASTROS 020 010 000 - 3 4 1 METS 000 000 010 - 1 3 0

WP - Scott (2-0), LP - Fernandez (0-1), SV - None

E-Scott. 2B-Walling. HR-Ashby (1), Thon (1). SB-Backman (1). SF-Heep.

Time-2:23. Attendance-55,038.

GAME 5 TUESDAY, OCTOBER 14

ASTROS 000 010 000 000 - 1 9 1 METS 000 010 000 001 - 2 4 0

WP - Orosco (2-0), LP - Kerfeld (0-1), SV - None

E-Kerfeld. DP-Houston-0; New York-2. 2B-Ashby. HR-Strawberry (2). SB-Doran (1), Puhl (1). S-Hatcher.

Time-3:45. Attendance-54,986.

GAME 6 WEDNESDAY, OCTOBER 15

METS 000 000 003 000 01 03-7110 ASTROS 300 000 000 000 01 02-6111

WP - Orosco (3-0), LP - Lopez (0-1), SV - None

E-Bass. DP-New York-0; Houston-2. 2B-Garner, Davis, Hernandez, Strawberry. 3B-Dykstra. HR-Hatcher (1). SB-Doran (2). S-Orosco. SF-Knight.

Time-4:42. Attendance-45,718.



Gary Carter, Darryl Strawberry and Keith Hernandez celebrate during the 1986 NLCS.

1986 WORLD SERIES



BOSTON RED SOX vs. NEW YORK METS METS WON SERIES, 4-3



For only the second time in World Series history, a team lost the first two games at home, but emerged as the World Champion, as New York won its second title in amazing fashion against the Boston Red Sox.

In Game 1, Bruce Hurst and Calvin Schiraldi combined to shut out the Mets, 1-0. Jim Rice scored the lone run on an error by second baseman Tim Teufel.

Boston scored nine times on 18 hits in a 9-3 win in Game 2.

In Boston, Lenny Dykstra led off Game 3 with a solo home run to ignite a four-run first inning. Bobby Ojeda stymied the Sox through 7.0 innings as New York won, 7-1.

In Game 4, Gary Carter cracked two home runs and Ron Darling's 7.0 shutout innings helped the Mets even the series with a 6-2 triumph.

In the pivotal fifth game, Hurst tossed a complete game for the Red Sox as Boston won, 4-2.

The Mets returned to Shea for Game 6 in a contest that would become part of World Series lore. New York, facing elimination, trailed 2-0 in the bottom of the fifth, 3-2 entering the bottom of the eighth and 5-3 going to the bottom of the 10th. Ray Knight's RBI single helped tie the contest in the fifth and Carter's sacrifice fly tied the game in the eighth. After Dave Henderson's home run had put the Sox ahead in the 10th, both Backman and Hernandez were retired. But Carter, Kevin Mitchell and Knight followed with singles to cut the deficit to 5-4.

Boston reliever Bob Stanley was summoned and on a 2-2 count, Mookie Wilson fouled back two pitches before dodging a wild pitch that allowed Mitchell to score to tie the game. Wilson then hit a dribbler up the first base line that bounced under Bill Buckner's legs, enabling Knight to score the winning run.

After a day of rain, the Mets won their second World Championship with an 8-5 triumph. Boston built a 3-0 lead, but New York scored three runs in the sixth, two runs coming home on a single by Hernandez. Knight's seventh inning home run gave the Mets the lead for good. Santana and Hernandez would drive in runs later in the inning and Darryl Strawberry cracked a solo home run in the eighth. Orosco struck out Marty Barrett for the final out as Shea erupted in euphoria. Knight was named the Series MVP.

M	SERIES	s st	ATI	STI	CS			B
PLAYER	AVG	G	АВ	н	2B	3B	HR	RBI
Backman, 2b	.333	6	18	6	0	0	0	1
Carter, c	.276	7	29	8	2	0	2	9
Darling, p	.000	3	0	0	0	0	0	0
Dykstra, of	.296	7	27	8	0	0	2	3
Elster, ss	.000	1	1	0	0	0	0	0
Gooden, p	.500	2	2	1	0	0	0	0
Heep, dh	.091	5	11	1	0	0	0	2
Hernandez, 1b	.231	7	26	6	0	0	0	4
Johnson, ss	.000	2	5	0	0	0	0	0
Knight, 3b	.391	6	23	9	1	0	1	5
Mazzilli, of	.400	4	5	2	0	0	0	0
Mitchell, of	.250	5	8	2	0	0	0	0
Ojeda, p	.000	2	2	0	0	0	0	0
Orosco, p	1.000) 4	1	1	0	0	0	1
Santana, ss	.250	7	20	5	0	0	0	2
Strawberry, of	.208	7	24	5	1	0	1	1
Teufel, 2b	.444	3	9	3	1	0	1	1
Wilson, of	.269	7	26	7	1	0	0	0
TOTALS	.271		240	65	6	0	7	29
PITCHER	W-L	ERA	G	S۱	/	IP	ER	SO
Aguilera	1-0	12.00) 1	0	3	3.0	4	4
Darling	1.1	152	2	0	11	7 2	2	12

PITCHER	W-L	ERA	G	sv	IP	ER	so
Aguilera	1-0	12.00	1	0	3.0	4	4
Darling	1-1	1.53	3	0	17.2	3	12
Fernandez	0-0	1.35	3	0	6.2	1	10
Gooden	0-2	8.00	2	0	9.0	8	9
McDowell	1-0	4.91	5	0	7.1	4	2
Ojeda	1-0	2.08	2	0	13.0	3	9
Orosco	0-0	0.00	4	2	5.2	0	6
Sisk	0-0	0.00	1	0	0.2	0	1
TOTALS	4-3	3.29		2	63.0	23	53



Ray Knight races home with the winning run in New York's dramatic, 7-6, 10th inning comeback in Game 6 of the 1986 World Series vs. Boston.

POSTSEASON

GAME 1 SATURDAY, OCTOBER 18

RED SOX 000 000 100 - 1 5 0 METS 000 000 000 - 0 4 1

WP - Hurst (1-0), LP - Darling (0-1), SV - Schiraldi (1)

E-Teufel. DP-Boston-1; New York-1. SB-Wilson (1), Strawberry (1). S-Santana.

Time-2:59. Attendance-55,076.

GAME 2 SUNDAY, OCTOBER 19

RED SOX 003 120 201 - 9 18 0 METS 002 010 000 - 3 8 1

WP - Crawford (1-0), LP - Gooden (0-1), SV - Stanley (1) E-Hernandez. DP-Boston-0; New York-1. 2B-Boggs-2. HR-Henderson (1), Evans (1). S-Dykstra, Clemens.

Time-3:36. Attendance-55,063.

GAME 3 TUESDAY, OCTOBER 21

METS 400 000 210 - 7 13 0 RED SOX 001 000 000 - 1 5 0

WP - Ojeda (1-0), LP - Boyd (0-1)

DP-New York-1; Boston-1. 2B-Carter, Baylor, Knight. HR-Dykstra (1).

Time-2:58. Attendance-33,595.

GAME 4 WEDNESDAY, OCTOBER 22

METS 000 300 210 - 6 12 0 RED SOX 000 000 020 - 2 7 1

WP - Darling (1-1), LP - Nipper (0-1), SV - Orosco (1)

E-Gedman. DP-New York-0; Boston-3. 2B-Barrett, Gedman, Strawberry, Carter, Rice. HR-Carter-2 (2), Dykstra (2). SB-Backman (1), Wilson-2 (3). SF-Henderson.

Time-3:22. Attendance-33.920.



Gary Carter aboard a float as the Mets ride through the Canyon of Heroes during the parade.



Jesse Orosco saved the Game 7 clincher in the '86 series.

GAME 5 THURSDAY, OCTOBER 23

METS 000 000 011 - 2 10 1 RED SOX 011 020 00X - 4 12 0

WP - Hurst (2-0), LP - Gooden (0-2), SV - None

E-Santana. DP-New York-0; Boston-1. 2B-Teufel, Henderson, Barrett, Wilson. 3B-Henderson, Rice. HR-Teufel (1). S-Santana. SF-Owen.

Time-3:09. Attendance-34,010.

GAME 6 SATURDAY, OCTOBER 25

RED SOX 1 1 0 0 0 0 1 0 0 2 - 5 13 3 METS 0 0 0 0 2 0 0 1 0 3 - 6 8 2

WP - Aguilera (1-0), LP - Schiraldi (0-1), SV - None

E-Buckner, Evans, Gedman, Knight, Elster. DP-Boston-1; New York-1. 2B-Evans, Boggs. HR-Henderson (2). SB-Strawberry-2 (3). S-Owen, Dykstra, Backman. SF-Carter.

Time-4:02. Attendance-55,078.

GAME 7 MONDAY, OCTOBER 27

RED SOX 030 000 020 - 5 9 0 METS 000 003 32X - 8 10 0

WP - McDowell (1-0), LP - Schiraldi (0-2), SV - Orosco (2)

2B-Evans. HR-Evans (2), Gedman (1), Knight (1), Strawberry (1). S-Hurst-2, McDowell. SF-Hernandez.

Time-3:11. Attendance-55,032.



1988 LEAGUE CHAMPIONSHIP SERIES



LOS ANGELES DODGERS vs. NEW YORK METS METS LOST SERIES, 4-3



Despite beating the Dodgers in 10 of 11 match-ups during the regular season, Los Angeles knocked off New York in seven games. It was the first time in four NLCS appearances that the Mets failed to reach the World Series.


New York rallied for three runs in the ninth inning to take Game 1, 3-2. Darryl Strawberry had an RBI double in the inning and a two-out, two-run double by Gary Carter proved to be the difference.

The Dodgers scored five runs off David Cone in the first two innings of Game 2 and went on to win, 6-3.

In a steady cold rain, the Mets won Game 3, 8-4. Down 4-3, the Mets scored five times in the bottom of the eighth. A two-out RBI double by Wally Backman tied the game and Mookie Wilson's RBI single gave New York the lead for good.

The turning point of the series occurred in the ninth inning of Game 4 when Mike Scioscia's two-run home run off Dwight Gooden tied the game, 4-4. Kirk Gibson cracked a home run off Roger McDowell to win the game in the 12th as Los Angeles tied the series.

Gibson remained hot and belted a three-run home run in the fifth inning to lift the Dodgers to a 7-4



Darryl Strawberry led the National League with 39 home runs and drove in 101 runs in 1988.

victory in Game 5. Orel Hershiser entered with two outs in the bottom of the 12th and got Kevin McReynolds to pop out with the bases loaded to end the game.

On the brink of elimination, McReynolds went 4-4 with three RBI and Cone hurled a complete game in a 5-1 Game 6 win to force a seventh and deciding game.

Hershiser tossed a complete-game, five-hit, 6-0 shutout to beat the Mets in Game 7. Los Angeles scored five times in the second inning to break open the contest.

5	ERIES	S ST.	ATIS	STI	CS			ĮĄ.
PLAYER	AVG	G	ΑВ	н	2B	3B	HR	RBI
Aguilera, p	.000	3	1	0	0	0	0	0
Backman, 2b	.273	7	22	6	1	0	0	2
Carter, c	.222	7	27	6	1	1	0	4
Cone, p	.000	3	4	0	0	0	0	0
Darling, p	.000	3	3	0	0	0	0	0
Dykstra, p	.429	7	14	6	3	0	1	3
Elster, p	.250	5	8	2	1	0	0	1
Fernandez, p	.000	1	1	0	0	0	0	0
Gooden, p	.200	3	5	1	0	0	0	0
Hernandez, 1b	.269	7	26	7	0	0	1	5
Jefferies, 3b	.333	7	27	9	2	0	0	1
Johnson, ss	.056	6	18	1	0	0	0	0
Magadan, ph	.000	3	3	0	0	0	0	0
Mazzilli, ph	.500	3	2	1	0	0	0	0
McReynolds, of	f .250	7	28	7	2	0	2	4
Sasser, c	.200	4	5	1	0	0	0	0
Strawberry, of	.300	7	30	9	2	0	1	6
Teufel, 2b	.000	1	3	0	0	0	0	0
Wilson, of	.154	4	13	2	0	0	0	1_
TOTALS	.242		240	58	12	1	5	27
PITCHER	W-L	ERA	G	S۷	,	IP	ER	so
Aguilera	0-0	1.29	3	0	7	7.0	1	4
Cone	1-1	4.50	3	0	13	2.0	6	9
Darling	0-1	7.71	2	0	7	7.0	6	7
Fernandez	0-1	13.50	1	0	4	1.0	6	5
Gooden	0-0	2.95	3	0	1	8.1	6	20
Leach	0-0	0.00	3	0	5	5.0	0	4
McDowell	0-1	4.50	4	0	6	6.0	3	5
Myers	2-0	0.00	3	0	4	1.2	0	0
TOTALS	3-4	3.94		0	6	4.0	28	54

GAME 1 TUESDAY, OCTOBER 4

METS 000 000 003 - 3 8 1 DODGERS 100 000 100 - 2 4 0

WP - Myers (1-0), LP - Howell (0-1), SV - None

E-Backman. DP-New York-0; Los Angeles-2. 2B-Scioscia, Strawberry, Carter. SB-Sax (1). S-Backman.

Time-2:45. Attendance-55,582.

GAME 2 WEDNESDAY, OCTOBER 5

METS 000 200 001 - 3 6 0 DODGERS 140 010 00X - 6 7 0

WP - Belcher (1-0), Cone (0-1), SV - Pena (1)

DP-New York-0; Los Angeles-2. 2B-Jefferies, Hatcher, Dykstra. HR-Hernandez (1). SB-Gibson (1).

Time-3:10. Attendance-55,780.

GAME 3 SATURDAY, OCTOBER 8

DODGERS 021 000 010 - 4 7 2 METS 001 002 05X - 8 9 2

WP - Myers (2-0), LP - Pena (0-1), SV - None

E-Hernandez, Gibson, Hamilton, McDowell. DP-Los Angeles-1, New York-0. 2B-Strawberry, Backman. SB-Sax (2), Shelby (1), Johnson (1).

Time-3:44. Attendance-44,672.

GAME 4 SUNDAY, OCTOBER 9

DODGERS 200 000 002 001 - 5 7 1 METS 000 301 000 000 - 4 10 2

WP - Pena (1-1), LP - McDowell (0-1), SV - Hershiser (1)

E-Hatcher, Elster-2. DP-Los Angeles-1; New York-1.

2B-McReynolds. 3B-Carter. HR-Strawberry (1), McReynolds (1), Scioscia (1), Gibson (1). SB-Sax-3 (5), Shelby (2), McReynolds (1). S-Griffin.

Time-4:29. Attendance-54,014.

GAME 5 MONDAY, OCTOBER 10

DODGERS 000 330 001 - 7 12 0 METS 000 030 010 - 4 9 1

WP - Belcher (2-0), LP - Fernandez (0-1), SV - Holton (1) E-Johnson. 2B-Dempsey-2, Griffin, Marshall, Dykstra. 3B-Marshall. HR-Gibson (1), Dykstra (1). SB-Gibson (1). Time-3:07. Attendance-52,069.

GAME 6 TUESDAY, OCTOBER 11

METS 101 021 000 - 5 11 0 DODGERS 000 010 000 - 1 5 2

WP - Cone (1-1), LP - Leary (0-1), SV - None

E-Hatcher, Hamilton. DP-New York-0; Los Angeles-2. 2B-Elster, Dykstra, McReynolds. HR-McReynolds (1). SB-Backman (1), Hernandez (1), McReynolds (2). S-Cone, Backman. SF-McReynolds.

Time-3:16. Attendance-55,885.

GAME 7 WEDNESDAY, OCTOBER 12

METS 000 000 000 - 0 5 2 DODGERS 150 000 00X - 6 10 0

WP - Hershiser (1-0), Darling (0-1), SV - None

E-Jefferies, Backman. DP-New York-1; Los Angeles-1. 2B-Hatcher, Jefferies. SB-Mazzilli (1). SF-Gibson, Shelby.

Time-2:51. Attendance-55.693.

			POSTSEAS	ON RECORDS	
TEAM	PCT	GAMES	RECORD	YEARS	
Florida Marlins	.667	33	22-11	2	
New York Yankees	.588	391	230-161	50	
NEW YORK METS	.573	89	51-38	9	
Baltimore Orioles	.551	98	54-44	13	
Kansas City Royals	.541	74	40-34	9	

1999 DIVISION SERIES



ARIZONA DIAMONDBACKS vs. NEW YORK METS METS WON SERIES, 3-1




The Mets returned to the postseason for the first time since 1988 and defeated Arizona in the NLDS in four games.

John Olerud and Edgardo Alfonzo each touched up Randy Johnson for home runs as the Mets built a 4-1 lead in Game 1. The Diamondbacks tied the contest in the sixth, but Alfonzo walloped his second home run of the night, a grand slam, in the ninth to lift New York to an 8-4 win.

Arizona captured Game 2, 7-1, behind Steve Finley's five RBI to even the series.

Back in New York and with Mike Piazza on the bench for Game 3 with a bad thumb, the Mets scored six times in the sixth to beat the D-Backs, 9-2. Olerud and Darryl Hamilton each collected two RBI.

In the fourth game, in front of 56,177 fans at Shea, the Mets trailed, 3-2, but Roger Cedeño tied the game in the eighth with a sacrifice fly. In the 10th, back-up catcher Todd Pratt ended the series and sent the Mets to the NLCS with a solo walk-off home run off Matt Mantei that landed just out of the reach of Finley. Longtime Met John Franco earned his first postseason victory.



Al Leiter spun a two-hit shutout in the Wild Card tie-breaker game at Cincinnati that sent the Mets to the NLDS



Todd Pratt hit a 10th inning, walk-off, series-ending home run in Game 4 vs. Arizona in the 1999 National League Division Series in a 4-3 win.

M S	ERIE:	s st	ATIS	6TI	CS			A
PLAYER	AVG	G	АВ	н	2B	3B	HR	RBI
Agbayani, of	.300) 4	10	3	1	0	0	1
Alfonzo, 2b	.250) 4	16	4	1	0	3	6
Bonilla, ph	.000	2	1	0	0	0	0	0
Cedeño, of	.286	5 4	7	2	0	0	0	2
Dunston, ph	.167	4	6	1	0	0	0	0
Franco, M, ph	.000) 1	0	0	0	0	0	0
Hamilton, of	.125	4	8	1	0	0	0	2
Henderson, of	.400) 4	15	6	0	0	0	1
Leiter, p	.000) 1	3	0	0	0	0	0
Mora, ph	.000) 3	1	0	0	0	0	0
Olerud, 1b	.438	3 4	16	7	0	0	1	6
Ordonez, ss	.286	6 4	14	4	1	0	0	2
Piazza, c	.222	2 2	9	2	0	0	0	0
Pratt, c	.125	_	8	1	0	0	1	1
Reed, p	.000) 1	1	0	0	0	0	0
Rogers, p	.000		2	0	0	0	0	0
Ventura, 3b	.214		14	3	2	0	0	1
Wendell, p	.000		1	0	0	0	0	0
Yoshii, p	.000		2	0	0	0	0	0
TOTALS	.254	Į.	134	34	5	0	5	22
PITCHER	W-L	ERA	G	S۱	/	IP	ER	SO
Benitez	0-0	0.00	_	0		2.1	0	2
Cook	0-0	0.00	1	0		.2	0	1
Dotel	0-0	54.00) 1	0		0.1	2	0
Franco, J	1-0	0.00	3	0	3	3.2	0	2
Hershiser	0-0	0.00	1	0		.0	0	1
Leiter	0-0	3.52	1	0	7	7.2	3	4

0-0

1-0

0-1 8.31

1-0

0-0

3-1

Mahomes

Wendell

TOTALS

Yoshii

Reed Rogers 5.40

3.00

0.00

6.75

4.00

6.0

5.1

36.0

3

22

0 1.2

POSTSEASON

GAME 1 TUESDAY, OCTOBER 5

METS 102 100 004 - 8 10 0 D-BACKS 001 102 000 - 4 7 0

WP - Wendell (1-0), LP - Johnson (0-1), SV - None

DP-New York-2; Arizona-0. 2B-Ventura, Gonzalez, Johnson. 3B-Womack. HR-Alfonzo-2 (2), Olerud (1), Durazo (1), Gonzalez (1). SB-Henderson-2 (2). S-Ordonez. SF-Bell.

Time-2:53. Attendance-49,584.

GAME 2 WEDNESDAY, OCTOBER 6

METS 001 000 000 - 1 5 0 D-BACKS 003 020 20X - 7 9 1

WP - Stottlemyre (1-0), LP - Rogers (0-1), SV - None

E-Bell. DP-New York-1; Arizona-1. 2B-Ordonez, Colbrunn, Finley, Williams. SB-Henderson-3 (5), Ordonez (1).

Time-3:13. Attendance-49,328.

GAME 3 FRIDAY, OCTOBER 8

D-BACKS 000 020 000 - 2 5 3 METS 012 006 00X - 9 11 0

WP - Reed (1-0), LP - Daal (0-1), SV - None

E-Fox, Daal, Womack. DP-Arizona-1; New York-1. 2B-Stinnett, Alfonzo. HR-Ward (1). SB-Henderson (6), Cedeño (1). S-Reed, Ordonez.

Time-3:05. Attendance-56,180.

GAME 4 SATURDAY, OCTOBER 9

D-BACKS 0 0 0 0 1 0 0 2 0 0 - 3 5 1 METS 0 0 0 1 0 1 0 1 0 1 - 4 8 0

WP - Franco (1-0), LP - Mantei (0-1), SV - None

E-Womack. DP-Arizona-1; New York-0. 2B-Bell, Ventura, Agbayani. HR-Colbrunn (1); Alfonzo (3); Pratt (1). S-Mora. SF-Cedeño.

Time-3:23. Attendance-56,177.



Mike Piazza celebrates advancing to the NLCS after the Mets toppled the Diamondbacks, 4-3, in the NLDS at Shea.

1999 LEAGUE CHAMPIONSHIP SERIES



ATLANTA BRAVES vs. NEW YORK METS METS LOST SERIES, 4-2



Atlanta outlasted New York in a dramatic six-game series.

Gerald Williams had an RBI single to break a 1-1 tie in the bottom of the fifth inning as the Braves went on to a 4-2 victory in Game 1.

The Mets returned to Shea in a 0-2 hole after losing, 4-3, in Game 2. Brian Jordan and Eddie Perez each hit a two-run home run off Kenny Rogers in the sixth inning to erase a 2-0 Mets lead.

In Game 3, two Mets errors in the first inning allowed Atlanta to score the only run of the game in a 1-0 loss.

SERIES STATISTICS **PLAYER** AVG G н 2B 3B HR RBI 143 4 0 0 Agbayani, of 6 6 4 0 0 Alfonzo, 2b .222 27 .333 3 3 0 0 0 Bonilla, ph Cedeno, of .500 5 .143 5 0 0 0 Dunston, ph Franco, M, ph .500 5 2 0 0 0 .353 5 17 6 0 0 2 Hamilton, of 0 Henderson, of .174 6 23 4 Hershiser, p. .000 2 0 0 0 0 0 2 Leiter, p .000 .000 3 Mahomes, p. .429 6 14 6 0 0 2 Mora, ph .296 6 27 8 0 0 6 Olerud, 1b 2 Ordonez, ss .042 6 24 1 0 .167 6 24 4 0 4 Piazza, c Pratt, ph .500 3 Reed, p .000 0 0 Rogers, p .000 3 0 0 0 0 Ventura, 3b .120 6 25 3 0 0 3 0 0 0 0 0 Yoshii, p .000 **TOTALS** .218 225 49 0 21 **PITCHER** W-L **ERA** G sv IP ER so 0-0 1.35 5 6.2 1 9 Benitez 1 0-0 0.00 3 n Cook 1.1 1 Dotel 1-0 3.00 1 3.0 1 5 0-0 3.38 2.2 3 Franco, J. 3 Hershiser 0-0 0.00 2 4.1 5 0-1 6.43 2 0 7.0 5 5 Leiter 3 0-0 1.42 3 0 6.1 Mahomes Reed 0-0 2.57 1 0 7.0 2 5 Rogers 0-2 5.87 3 7.2 2 4.76 5 5.2 3 5 Wendell 1-0 Yoshii 0-1 4.70 0 7.2 **TOTALS** 2-4 3.49 59.1 23

Trailing 2-1 in the eighth, four outs from having their season end, New York responded in Game 4. John Olerud, who had hit a solo home run in the sixth, singled to centerfield in the eighth which plated two runs to give the Mets a 3-2 victory.

Game 5 was a classic. A 15-inning, five-hour and 46-minute marathon was played in driving rain. The Mets led 2-0 in the first inning on a two-run home run by Olerud, but the Braves tied the game in the fourth. Seven New York relievers combined to hold Atlanta scoreless entering the 15th. The Braves took a 3-2 lead in the 15th when Keith Lockhart's triple off Octavio Dotel scored Walt Weiss. Shawon Dunston singled to center after a 12-pitch at-bat to lead off the 15th for the Mets. Matt Franco walked and Alfonzo sacrificed the runners over. Olerud was walked intentionally to load the bases. Todd Pratt walked to force home Dunston with the tying run. Robin Ventura then cracked a "grand slam single" as the Shea crowd exploded. As Robin rounded first base his teammates mobbed him, never allowing him to finish his trot around the bases, and thus officially settling for a single.

Trailing 5-0 after the first inning, the Mets battled back in Game 6. Darryl Hamilton would add a tworun single in the sixth and Mike Piazza crushed a two-run home run in the seventh inning to tie the game, 7-7. New York led 8-7 in the eighth and 9-8 in the 10th, but could not hold on. Rogers walked Andruw Jones with the bases loaded in the 11th to end the series.

BEST POSTS	EASON	ERA
TEAM	AMES	ERA
Orioles/Browns	98	2.69
Athletics (Oakland & Philadelhia)	158	2.95
Expos/Nationals	29	3.14
METS	89	3.15
White Sox	55	3.20





Robin Ventura waves to the Shea faithful after his "grand slam single" won Game 5 of the 1999 NLCS.

GAME 5 SUNDAY, OCTOBER 17

BRAVES 000 200 000 000 001 -3 13 2 METS 200 000 000 000 002 -4 11 1

WP - Dotel (1-0), LP - McGlinchy (0-1), SV - None

E-Klesko-2, Olerud. DP-Atlanta-2; New York-2. 2B-Perez, Boone, C. Jones-2, Williams, Weiss, Hamilton. 3B-Lockhart. HR-Olerud (2). SB-Agbayani (1), Dunston (1), Nixon (1), Battle (1), Weiss (2). S-A. Jones, Alfonzo.

Time-5:46. Attendance-55,723.

GAME 6 TUESDAY, OCTOBER 19

METS 0 0 0 0 0 3 4 1 0 1 0 - 9 15 2 BRAVES 5 0 0 0 0 2 0 1 0 1 1 - 10 10 1

WP - Springer (1-0), LP - Rogers (0-2), SV - None

E-Piazza-2, Hunter. DP-New York-2; Atlanta-1. 2B-Alfonzo, Ventura, M. Franco, Henderson, Williams. HR-Piazza (1). SB-Henderson (1), Mora (2), Williams (3), Boone (2), CJones-2 (3), Hunter (1), Nixon (2). S-Ordoñez, E. Perez, Weiss, Boone. SF-Pratt, Piazza, Hunter.

Time-4:25. Attendance-52,335.

GAME 1 TUESDAY, OCTOBER 12

METS 000 100 001 - 2 6 2 BRAVES 100 011 01X - 4 8 2

WP - Maddux (1-0), LP - Yoshii (0-1), SV - Rocker (1)

E-Henderson, Olerud, Williams, C. Jones. DP-New York-1; Atlanta-0. 2B-Cedeño, Alfonzo-2, Perez, Weiss. HR-Perez (1). SB-Williams (1), CJones (1), Weiss (1). S-Maddux, Perez.

Time-3:09. Attendance-44.172.

GAME 2 WEDNESDAY, OCTOBER 13

METS 010 010 010 — 3 5 1 BRAVES 000 004 00X — 4 9 1

WP - Millwood (1-0), Rogers (0-1), SV - Smoltz (1)

E-Alfonzo, C. Jones DP-New York-2; Atlanta-0. 2B-Alfonzo. HR-Mora (1), Jordan (1), Perez (2). S-Rogers.

Time: 2:42. Attendance-44,624.

GAME 3 FRIDAY, OCTOBER 15

BRAVES 100 000 000 - 1 3 1 METS 000 000 - 0 7 2

WP - Glavine (1-0), LP - Leiter (0-1), SV - Rocker (2)

E-Weiss, Leiter, Piazza. DP-Atlanta-1; New York-2. SB-Williams (2), Boone (1). S-Glavine.

Time-3:04. Attendance-55,911.

GAME 4 SATURDAY, OCTOBER 16

BRAVES 000 000 020 - 2 3 0 METS 000 001 02X - 3 5 0

WP - Wendell (1-0), LP - Remlinger (0-1), SV - Benitez (1)

DP-Atlanta-0; New York-0. HR-Jordan (2), Klesko (1), Olerud (1). SB-Cedeño-2 (2), Mora (1).

Time-2:20. Attendance-55,872.



Edgardo Alfonzo had four of his six hits in the series go for extra bases.

2000 DIVISION SERIES



SAN FRANCISCO GIANTS vs. NEW YORK METS METS WON SERIES, 3-1




For the first time in franchise history, the Mets qualified for the postseason in consecutive years. New York met the team that abandoned the city in 1958, the San Francisco Giants.

In Game 1, the Giants scored four times in the third inning to break a 1-1 tie and won, 5-1.

Timo Perez, subbing for an injured Derek Bell, collected three hits and two RBI in Game 2. The Mets took a three-run lead into the ninth, but J.T. Snow hit a three-run home run to tie the contest. Jay Payton's RBI single in the 10th gave New York a 5-4 lead and John Franco struck out Barry Bonds to end the game.

SERIES STATISTICS



Bobby Jones pitches a one-hitter in Game 4 of the Division Series to send the Mets to the NLCS.

PLAYER AVG. .000 0 0 0 0 0 Abbott, ss .333 5 0 Agbayani, of 4 15 Alfonzo, 2b .278 5 5 4 18 0 Bell, of .000 1 0 0 0 0 0 Bordick, ss .167 4 0 0 Hamilton, of .500 3 0 Hampton, p .500 0 0 0 .000 2 Ω 0 0 0 Harris, ph McEwing, ph 1.000 4 1 0 0 0 Payton, of .176 4 17 3 0 0 2 .294 Perez, of Piazza, c .214 3 1 Pratt. c .000 1 0 0 0 0 Trammell, of .000 0 0 0 0 0 0 n Ventura, 3b 4 14 2 0 0 2 .143 Zeile, 1b .071 0 0 0 **TOTALS** .210 143 30 13

PITCHER	W-L	ERA	G	sv	IP	ER	so
Benitez	1-0	6.00	2	0	3.0	2	3
Cook	0-0	0.00	2	0	1.1	0	1
Franco	0-0	0.00	2	1	2.0	0	2
Hampton	0-1	8.44	1	0	5.1	5	2
Jones	1-0	0.00	1	0	9.0	0	5
Leiter	0-0	2.25	1	0	8.0	2	6
Reed	0-0	3.00	1	0	6.0	2	6
Rusch	0-0	0.00	1	0	0.2	0	2
Wendell	0-0	0.00	2	0	2.0	0	5
White	1-0	0.00	2	0	2.2	0	4
TOTALS	3-1	2.48		1	40.0	11	36

Back at Shea for Game 3, the Mets trailed 2-1 until Edgardo Alfonzo's two-out, RBI double in the eighth. Benny Agbayani crushed a solo walkoff home run in the 13th to lift New York to a 3-2 triumph.

Bobby J. Jones hurled baseball's first postseason complete-game, one-hit shutout in 33 years as the Mets advanced to the NLCS with a 4-0 win in Game 4. Jeff Kent collected the Giants' only hit, a double in the fifth inning. Robin Ventura got the Mets on the board with a two-run home run in the first.



Robin Ventura celebrates with Jay Payton and Timo Perez during the 2000 run to the World Series.

GAME 1 WEDNESDAY, OCTOBER 4

METS 001 000 000 - 1 5 0 GIANTS 104 000 000 - 5 10 0

WP - Hernandez (1-0), LP - Hampton (0-1), SV - None

2B-Zeile, Mueller, Aurilia. 3B-Bonds. HR-Burks (1). SB-Bonds (1). SF-Payton.

Time-3:06. Attendance-40,430.

GAME 2 THURSDAY, OCTOBER 5

METS 0 2 0 0 0 0 0 2 1 - 5 10 0 GIANTS 0 1 0 0 0 0 0 3 0 - 4 8 0

WP - Benitez (1-0), LP - Rodriguez (0-1), SV - Franco (1)

DP-New York-1; San Francisco-2. 2B-Piazza, Hamilton, Bonds, Burks. HR-Snow (1), Alfonzo (1). SB-Kent (1). S-Benard.

Time-3:41. Attendance-40,430.

GAME 3 SATURDAY, OCTOBER 7

WP - White (1-0), LP - Fultz (0-1), SV - None

DP-New York-0; San Francisco-2. 2B-Mueller, Alfonzo. HR-Agbayani (1). SB-Payton (1), Harris (1). S-Mueller. Time-5:22. Attendance-56,270.

GAME 4 SUNDAY, OCTOBER 8

GIANTS 000 000 000 - 0 1 1 METS 200 020 00X - 4 6 0

WP - Jones (1-0), LP - Gardner (0-1), SV - None

E-Aurilia. 2B-Kent, Perez, Alfonzo, Agbayani. HR-Ventura (1). SB-Perez (1).

Time-2:48. Attendance-56,245.



Benny Agbayani celebrates after crushing a walk-off home run in the 13th inning in Game 3 of the NLDS at Shea.

2000 LEAGUE CHAMPIONSHIP SERIES



ST. LOUIS CARDINALS vs. NEW YORK METS METS WON SERIES, 4-1



New York defeated its longtime nemesis, the St. Louis Cardinals, in five games to advance to its first World Series since 1986.

In Game 1, Mike Piazza had an RBI single as the Mets jumped on top 2-0 in the first inning. Jay Payton and Todd Zeile cracked home runs in the top of the ninth to give New York some breathing room in a 6-2 victory.

In Game 2, the Mets never trailed, but let leads of 2-0, 3-1, and 5-3 vanish before Payton's ninthinning RBI single gave New York a 6-5 win.

The Cardinals ruined the Mets return to Shea scoring five runs in the first four innings en route to an 8-2 win in Game 3.

New York set a postseason record with five doubles in one inning (first) and scored seven runs in the first two innings in a 10-6 victory. Robin Ventura had three RBI, while Piazza, Todd Zeile and Benny Agbayani each chipped in with two RBI.

Mike Hampton closed out the NLCS and picked up his second win of the series with a complete-game, three-hit, 7-0 shutout in Game 5. Edgardo Alfonzo singled home Timo Perez in the first inning to set a new club record with 16 career postseason RBI. Ventura and Payton would add RBI singles later in the inning. Zeile's bases-loaded, bases-clearing double in the fourth put the game away. Rick Wilkins flew out to Perez in centerfield for the final out.

Hampton was named the NLCS MVP for his efforts. He finished with 16.0 scoreless innings, surrendering nine hits with 12 strikeouts. Zeile finished the NLCS hitting .368 (7-19) with eight RBI and Perez tied an NLCS record by scoring eight runs.

M !	SERIES	S ST	ATIS	STI	CS			₽
PLAYER	AVG	. G	АВ	н	2B	3B	HR	RBI
Abbott, ss	.000	2	3	0	0	0	0	0
Agbayani, of	.353	5	17	6	2	0	0	3
Alfonzo, 2b	.444	5	18	8	1	1	0	4
Bordick, ss	.077	5	13	1	0	0	0	0
Franco, M, ph	.000	2	3	0	0	0	0	0
Hamilton, of	.000	3	2	0	0	0	0	0
Hampton, p	.167	2	6	1	0	0	0	0
Harris, ph	.000	2	1	0	0	0	0	0
Jones, p	.000	1	2	0	0	0	0	0
Leiter, p	.000	1	3	0	0	0	0	0
McEwing, ph	.000	4	0	0	0	0	0	0
Payton, of	.158	5	19	3	0	0	1	3
Perez, of	.304	5	23	7	2	0	0	0
Piazza, c	.412	5	17	7	3	0	2	4
Pratt, c	.000	0	0	0	0	0	0	0
Reed, p	.000	1	1	0	0	0	0	0
Trammell, of	.000	3	3	0	0	0	0	0
Ventura, 3b	.214	5	14	3	1	0	0	5
Zeile, 1b	.368	5	19	7	3	0	1	8
TOTALS	.262		164	43	12	1	4	27
PITCHER	W-L	ERA	G	S۱	/	IP	ER	SO
Benitez	0-0	0.00	3	1	3	3.0	0	2
Cook	0-0	0.00	1	0	1	1.0	0	2
Toronto 1	0 0	C 7E	_	_	-		_	2

PITCHER	W-L	ERA	G	sv	IP	ER	so
Benitez	0-0	0.00	3	1	3.0	0	2
Cook	0-0	0.00	1	0	1.0	0	2
Franco, J.	0-0	6.75	3	0	2.2	2	2
Hampton	2-0	0.00	2	0	16.0	0	12
Jones	0-0	13.50	1	0	4.0	6	2
Leiter	0-0	3.86	1	0	7.0	3	9
Reed	0-1	10.80	1	0	3.1	4	4
Rusch	1-0	0.00	2	0	3.2	0	3
Wendell	1-0	0.00	2	0	1.1	0	2
White	0-0	9.00	1	0	3.0	3	1
TOTALS	4-1	3.60		1	45.0	18	39



Mike Hampton celebrates after hurling a three-hitter to beat St. Louis, 7-0 in Game 5 of the 2000 NLCS to send the Mets to their first World Series since 1986.



Long-time Met John Franco takes part in the festivities after the Mets clinched a berth to their fourth World Series.

GAME 1 WEDNESDAY, OCTOBER 11

METS 200 010 003 - 6 8 3 CARDINALS 000 000 002 - 2 9 0

WP - Hampton (1-0), Kile (0-1), SV - None

E-Perez, Agbayani, Abbott. DP-New York-0; St. Louis-1; 2B-Perez, Piazza, Clark, Lankford. HR-Payton (1), Zeile (1). SF-Ventura. Time-3:08. Attendance-52.255.

GAME 2 THURSDAY, OCTOBER 12

METS 201 000 021 - 6 9 0 CARDINALS 010 020 020 - 5 10 3

WP - Wendell (1-0), LP - Timlin (0-1), SV - Benitez (1)

E-Vina, Edmonds, Clark. 2B-Zeile, Agbayani, Renteria, Tatis, Clark, Dunston, Drew. 3B-Alfonzo. HR-Piazza (1). SB-Renteria-3 (3). S-Agbayani, Dunston. SF-Zeile.

Time-3:59. Attendance-52,250.

GAME 3 SATURDAY, OCTOBER 14

CARDINALS 202 130 000 - 8 14 0 METS 100 100 000 - 2 7 1

WP - An. Benes (1-0), LP - Reed (0-1), SV - None

 $\hbox{E-Ventura. DP-St. Louis-2; New York-0. 2B-Edmonds, Tatis.} \\ \hbox{SF-Tatis.}$

Time-3:23. Attendance-55,693.

GAME 4 SUNDAY, OCTOBER 15

CARDINALS 200 130 000 - 6 11 2 METS 430 102 00X - 10 9 0

WP - Rusch (1-0), LP - Kile (0-2), SV - None

E-Tatis-2. DP-St. Louis-0; New York-1. 2B-Vina, Davis, Perez, Alfonzo, Piazza, Ventura, Zeile, Agbayani. HR-Piazza (2), Clark (1), Edmonds (1). SB-Perez (1). S-Renteria, Rusch. SF-Renteria, Ventura.

Time-3:14. Attendance-55,665.

GAME 5 MONDAY, OCTOBER 16

CARDINALS 000 000 000 - 0 3 2 METS 300 300 10X - 7 10 0

WP - Hampton (2-0), LP - Hentgen (0-1), SV - None

E-Clark, Hernandez. 2B-Piazza, Zeile. SB-Perez (2). S-Hampton. Time-3:17. Attendance-55.695.



Mike Piazza, Al Leiter and Armando Benitez celebrate advancing to the World Series

2000 WORLD SERIES



NEW YORK YANKEES vs. NEW YORK METS METS LOST SERIES, 4-1



The Fall Classic was billed as the City's first Subway Series since 1956, as the Mets faced the New York Yankees.

In Game 1, the Yankees jumped out to a 2-0 lead, but the Mets scored three times in the sixth on a two-run single by Bubba Trammell and an RBI single by Edgardo Alfonzo. The Yankees tied the game in the bottom of the ninth on a sacrifice fly by Chuck Knoblauch and won the game in the 12th on a two-out, bases loaded single by Jose Vizcaino.

Roger Clemens fired 8.0 shutout innings as the Mets fell, 6-5 in Game 2. The Mets scored five times in the ninth on a two-run home run by Piazza and a three-run shot by Jay Payton.

nd a three-run shot by Jay Payton.									
M S	ERIES	ST	ATI	STI	CS			水	
PLAYER	AVG.	G	ΑВ	н	2B	3B	HR	RBI	
Abbott, ss	.250	5	8	2	1	0	0	0	
Agbayani, of	.278	5	18	5	2	0	0	2	
Alfonzo, 2b	.143	5	21	3	0	0	0	1	
Bordick, ss	.125	4	8	1	0	0	0	0	
Franco, M.	.000	1	1	0	0	0	0	0	
Hamilton, of	.000	4	3	0	0	0	0	0	
Harris, ph	.000	3	4	0	0	0	0	0	
Jones, p	.000	1	2	0	0	0	0	0	
Leiter, p	.000	2	2	0	0	0	0	0	
McEwing, ph	.000	3	1	0	0	0	0	0	
Payton, of	.333	5	21	7	0	0	1	3	
Perez, of	.125	5	16	2	0	0	0	0	
Piazza, c	.273	5	22	6	2	0	2	4	
Pratt, c	.000	1	2	0	0	0	0	0	
Reed, p	1.000	1	1	1	0	0	0	0	
Trammell, of	.400	4	5	2	0	0	0	3	
Ventura, 3b	.150	5	20	3	1	0	1	1	
Zeile, 1b	.400	5	20	8	2	0	0	1_	
TOTAL	.229		175	40	8	0	4	15	

PITCHER	W-L	ERA	G	sv	IP	ER	so
Benitez	0-0	3.00	3	1	3.0	1	2
Cook	0-0	0.00	3	0	0.2	0	1
Franco, J	1-0	0.00	4	0	3.1	0	1
Hampton	0-1	6.00	1	0	6.0	4	4
Jones	0-1	5.40	1	0	5.0	3	3
Leiter	0-1	2.87	2	0	15.2	5	16
Reed	0-0	3.00	1	0	6.0	2	8
Rusch	0-0	2.25	3	0	4.0	1	2
Wendell	0-1	5.39	2	0	1.2	1	2
White	0-0	6.77	1	0	1.1	1	1
TOTAL	1-4	3.47		1	46.2	18	40



Mike Piazza celebrates after the Mets' 4-2 Game 3 victory at Shea Stadium.

The World Series returned to Shea for the first time since 1986 and the Mets responded with a 4-2 victory in Game 3. Benny Agbayani laced an RBI double in the eighth to snap a 2-2 tie. John Franco earned the win after starter Rick Reed hurled 6.0 innings.

The Bronx Bombers scored single runs in the first three innings and hung on to beat the Mets, 3-2, in Game 4. Piazza's two-run home run put the Mets on the board in the third.

The Yankees topped the Mets, 4-2, in Game 5 to win their third straight World Series. Al Leiter fired 8.2 brilliant innings, before Luis Sojo's ninth inning, two-out, RBI single to centerfield broke a 2-2 tie. Derek Jeter was named the Series MVP.



The Mets and Yankees met in the first Subway Series since 1956. Here the two teams line-up for the national anthem before Game 3 of the 2000 World Series.

GAME 1 SATURDAY, OCTOBER 21

METS 000 000 300 000 - 3 10 0 YANKEES 000 002 001 001 - 4 12 0

WP - Stanton (1-0), LP - Wendell (0-1), SV - None

DP-Mets-1, Yankees-0. 2B-Zeile, Agbayani, Abbott, Justice, Posada. S-Bordick. SF-Knoblauch.

Time-4:51. Attendance-55,913

GAME 2 SUNDAY, OCTOBER 22

METS 000 000 005 - 5 7 3 YANKEES 210 010 11X - 6 12 1

WP - Clemens (1-0), LP - Hampton (0-1), SV - None

E-Perez, Payton, Bordick, Clemens. 2B-Jeter-2, Martinez, O'Neill. HR-Payton (1), Piazza (1), Brosius (1). SF-Brosius.

Time-3:30. Attendance-56,059.

GAME 3 TUESDAY, OCTOBER 24

YANKEES 001 100 000 - 2 8 0 METS 010 001 02X - 4 9 0

WP - Franco (1-0), LP - Hernandez (0-1), SV - Benitez (1)

DP-Yankees-0; Mets-1. 2B-Justice, O'Neill, Piazza, Ventura, Zeile, Agbayani. 3B-O'Neill.HR-Ventura (1). S-Hernandez, Reed. SF-Trammell.

Time-3:39. Attendance-55,299.

GAME 4 WEDNESDAY, OCTOBER 25

YANKEES 111 000 000 - 3 8 0 METS 002 000 000 - 2 6 1

WP - Nelson (1-0), LP - Jones (0-1), SV - Rivera (1)

E-Trammell. DP-Yankees-1, Mets-1. 3B-Jeter, O'Neill. HR-Piazza (2), Jeter (1). SB-Sojo (1). SF-Brosius.

Time-3:20. Attendance-55,290.

GAME 5 THURSDAY, OCTOBER 26

YANKEES 010 001 002 - 4 7 1 METS 020 000 000 - 2 8 1

WP - Stanton (2-0), LP - Leiter (0-1), SV - Rivera (2)

E-Pettitte, Payton. 2B-Piazza. HR-Williams (1), Jeter (2). S-Leiter. Time-3:32. Attendance-55.292.



2006 DIVISION SERIES



LOS ANGELES DODGERS vs. NEW YORK METS METS WON SERIES, 3-0



New York swept the Dodgers, three games to none, to advance to the NLCS.

The Mets won Game 1, 6-5, as Carlos Delgado went 4-5 with two RBI and David Wright chipped in three RBI. Delgado became the fifth player in major league history to have four or more hits with at least one home run in his first career postseason game. Delgado also tied the team record with four hits in a playoff game.

In the second inning, Russell Martin singled to right, Shawn Green retrieved the ball and threw it to Jose Valentin, whose relay throw to Paul Lo Duca nailed Jeff Kent at the plate. Lo Duca then turned around and tagged out J.D. Drew trying to score.

ana taggoa oa		2.011	, .					
M 9	ERIE	S ST	ATI:	STI	CS			₩.
PLAYER	AVO	s. G	АВ	н	2B	3B	HR	RBI
Beltran, of	.22	2 3	9	2	0	0	0	1
Chavez, of	.37!	5 3	8	3	0	0	0	0
Delgado, 1b	.429	9 3	14	6	0	0	1	2
Floyd, of	.44	4 3	9	4	0	0	1	2
Franco, ph	.00	0 2	2	0	0	0	0	1
Glavine, p	.00	0 1	1	0	0	0	0	0
Green, of	.33	3 2	9	3	2	0	0	2
Lo Duca, c	.45	5 3	11	5	1	0	0	3
Maine, p	.00	0 1	1	0	0	0	0	0
Mota, p	.00	0 2	1	0	0	0	0	0
Reyes, ss	.167	7 3	12	2	0	0	0	3
Trachsel, p	.00	0 1	2	0	0	0	0	0
Tucker, ph	.00	0 2	1	0	0	0	0	0
Valentin, 2b	.00	0 3	9	0	0	0	0	0
Woodward, ph	1.00	0 1	1	1	1	0	0	0
Wright, 3b	.33	3 3	12	4	2	0	0	4
TOTAL	.29	4	102	30	6	0	2	18
PITCHER	W-L	ERA	G	S۱	,	IP	ER	so
Bradford	0-0	0.00	2	0	(0.1	0	0
Feliciano	1-0	0.00	3	0	1	.2	0	2
Glavine	1-0	0.00	1	0	6	6.0	0	2
Heilman	0-0	3.00	3	0	3	3.0	1	1
Maine	0-0	2.08	1	0	4	4.1	1	5
Mota	1-0	6.75	2	0	4	1.0	3	5
Oliver	0-0	20.25	5 1	0		1.1	3	0
Trachsel	0-0	5.40	1	0	3	3.1	2	2



Carlos Delgado batted .429 (6-14) with a home run and two RBI in the Mets' sweep of the Dodgers in the NLDS.

Tom Glavine posted his 13th career postseason victory in New York's 4-1 win over the Dodgers in Game 2. Glavine fired 6.0 shutout innings. Billy Wagner notched his second save of the series with a 1-2-3 ninth inning.

The Mets completed the sweep with a 9-5 triumph at Los Angeles. The Mets grabbed a 3-0 first inning lead, but the Dodgers regained a 5-4 lead after five innings. New York regained the lead with consecutive RBI singles by Reyes, Lo Duca and Carlos Beltran in the sixth inning. Green had three hits and two RBI. He also caught the final out (Ramon Martinez) of the series.

Delgado finished the series with a .429 (6-14) batting average, while Lo Duca hit .455 (5-11) with a double and three RBI.

Wagner

TOTAL

3.0

27.0

GAME 1 WEDNESDAY, OCTOBER 4

DODGERS 010 000 301 - 5 11 1 METS 000 202 20X - 6 9 1

WP - Mota (1-0), LP - Penny (0-1), SV - Wagner (1)

E-Kent, Valentin. 2B-Anderson, Garciaparra, Betemit, Martinez, Wright-2. HR-Delgado (1), Floyd (1). SB-Furcal (1), Reyes (1). S-Lowe.

Time-3:05. Attendance- 56,979.

GAME 2 THURSDAY, OCTOBER 5

DODGERS 000 000 010 - 1 5 1 METS 001 012 00X - 4 7 0

WP - Glavine (1-0), LP - Kuo (0-1), SV - Wagner (2)

E-Tomko. 2B-Lugo, Lo Duca. HR-Betemit (1). S-Glavine, Valentin. SF-Lo Duca.

Time-2:57. Attendance-57,029.

GAME 3 SATURDAY, OCTOBER 7

METS 301 003 020 - 9 14 2 DODGERS 000 230 000 - 5 16 2

WP - Feliciano (1-0), LP - Broxton (0-1), SV - None

E-Wright, Beltran, Loney, Betemit. 2B-Green-2, Woodward, Kent. HR-Kent (1).

Time-3:51. Attendance-56,293.



Paul Lo Duca prepares to tag out J.D. Drew trying to score after already tagging out Jeff Kent on the same play in the second inning of Game 1 of the 2006 NLDS.

2006 LEAGUE CHAMPIONSHIP SERIES



ST. LOUIS CARDINALS vs. NEW YORK METS METS LOST SERIES, 4-3



The Cardinals defeated the Mets in a seven-game series. Tom Glavine, Guillermo Mota and Billy Wagner combined on a 2-0 shutout in Game 1. Carlos Beltran cracked a two-run home run in the sixth inning.

Carlos Delgado hit two home runs and drove in four runs in Game 2, but So Taguchi hit a solo home run off Wagner in the ninth inning that snapped a 6-6 tie to lift St. Louis to 9-6 victory.

St. Louis scored five runs off Steve Trachsel in the first two innings and Jeff Suppan hurled 8.0 shutout innings as the Cardinals defeated the Mets, 5-0 in Game 3.

Delgado delivered five RBI and Beltran crushed two home runs as New York evened the series at two games apiece with a 12-5 triumph in Game 4. Jose Valentin laced a bases-loaded, basesclearing double in a six-run sixth inning. New York established club LCS records with four home runs and 12 runs scored. The 12 runs were also the most by the Mets in any playoff game. St. Louis won Game 5, 4-2, behind home runs from Albert Pujols and Chris Duncan.

The Mets returned to Shea and captured Game 6, 4-2. José Reyes led off the game with a home run and Paul Lo Duca had a two-out, two-run single in the eighth inning. John Maine fired 5.1 scoreless innings to pick up the win.

New York fell, 3-1, in Game 7. Yadier Molina hit a two-run home run in the ninth inning off Aaron Heilman that snapped a 1-1 tie. David Wright had an RBI single in the first inning. Endy Chavez made one of the greatest postseason catches ever when he robbed Scott Rolen of a two-run home run in the sixth inning. Jeff Suppan was named the NLCS Most Valuable Player.

M .	ERIE	s st	ATIS	STI	CS			₽
PLAYER	AVG	. G	АВ	н	2B	3B	HR	RBI
Beltran, of	.296	5 7	27	8	1	0	3	4
Chavez, of	.185	7	27	5	2	0	0	0
Delgado, 1b	.304	1 7	23	7	3	0	3	9
Floyd, ph	.000	3	3	0	0	0	0	0
Franco, ph	.000	2	2	0	0	0	0	0
Glavine, p	.000	2	4	0	0	0	0	0
Green, of	.304	1 7	23	7	1	0	0	2
Hernandez, ph	.000	2	1	0	0	0	0	0
Lo Duca, c	.207	7 7	29	6	1	0	0	3
Maine, p	.000	2	2	0	0	0	0	0
Oliver, p	.000) 1	2	0	0	0	0	0
Perez, p	.000	2	5	0	0	0	0	0
Reyes, ss	.28	1 7	32	9	1	1	1	2
Tucker, ph	.400	6 (5	2	0	0	0	0
Valentin, 2b	.250	7	24	6	2	0	0	5
Wright, 3b	.160	7	25	4	1	0	1	2
TOTAL	.23	1	234	54	12	1	8	27
PITCHER	W-L	ERA		S۱		Р	ER	SO
Bradford	0-0	0.00		0		5.1	0	2
Feliciano	0-0	3.00		0		3.0	1	1
Glavine	1-1	2.45		0		1.0	3	4
Heilman	0-1	4.15	3	0		1.1	2	5
Hernandez	0-0	0.00		0		2.1	0	0
Maine	1-0	2.89		0		9.1	3	8
Mota	0-0	4.15	5	0		1.1	2	2
Oliver	0-0	0.00		0		5.0	0	3
Perez	1-0	4.63	2	0		1.2	6	7
Trachsel	0-1	45.00		0		.0	5	1
Wagner	0-1	16.88	3	1	2	.2	5	0



Billy Wagner closes out Game 1 of the NLCS vs. St. Louis.

TOTAL

61.0

GAME 1 THURSDAY, OCTOBER 12

CARDINALS 000 000 000 - 0 4 0 METS 000 002 00X - 2 6 0

WP - Glavine (1-0), LP - Weaver (0-1), SV - Wagner (1)

2B-Delgado-2. HR-Beltran (1). SB-Green.

Time-2:52. Attendance-56,311.

GAME 2 FRIDAY, OCTOBER 13

CARDINALS 022 000 203 - 9 10 1 METS 310 011 000 - 6 9 2

WP - Kinney (1-0), LP - Wagner (0-1), SV - None

E-Belliard, Delgado, Lo Duca. 2B-Molina, Pujols, Spiezio, Reyes, Chavez, Lo Duca. HR-Edmonds (1), Taguchi (1), Delgado-2 (2). SB-Eckstein. S-Lo Duca, Maine.

Time-3:58. Attendance-56,349.

GAME 3 SATURDAY, OCTOBER 14

METS 000 000 000 - 0 3 0 CARDINALS 230 000 00X - 5 8 0

WP - Suppan (1-0), LP - Trachsel (0-1), SV - None

3B-Reyes, Spiezio. HR-Suppan (1). SB-Beltran. S-Suppan-2.

Time-2:53. Attendance-47.053.

GAME 4 SUNDAY, OCTOBER 15

METS 002 036 100 - 12 14 1 CARDINALS 011 012 000 - 5 11 1

WP - Perez (1-0), LP - Thompson (0-1), SV - None

E-Delgado, Belliard. 2B-Delgado, Valentin. 3B-Encarnacion. HR-Beltran-2 (3), Delgado (3), Wright (1), Eckstein (1), Edmonds (2), Molina (1). SB-Belliard.

Time-3:31. Attendance- 46,600.

GAME 5 TUESDAY, OCTOBER 17

METS 000 200 000 - 2 8 0 CARDINALS 000 211 00X - 4 10 0

WP - Weaver (1-1), LP - Glavine (1-1), SV - Wainwright (1)

2B-Chavez, Valentin, Wright, Wilson, Green. 3B-Miles. HR-Pujols (1), Duncan (1). SB-Eckstein.

Time-3:26. Attendance-46,496.

GAME 6 WEDNESDAY, OCTOBER 18

CARDINALS 000 000 002 - 2 7 1 METS 100 100 20X - 4 10 0

WP - Maine (1-0), LP - Carpenter (0-1), SV - None

E-Rolen. 2B-Rolen, Taguchi. HR-Reyes (1). SB-Eckstein, Reyes, Tucker.

Time-2:56. Attendance-56.334.

GAME 7 THURSDAY, OCTOBER 19

CARDINALS 0 1 0 0 0 0 0 0 2 - 3 6 1 METS 1 0 0 0 0 0 0 0 0 - 1 4 1

WP - Flores (1-0), LP - Heilman (0-1), SV - Wainwright (2) E-Rolen, Delgado. 2B-Eckstein, Beltran. HR-Molina (2). S-Belliard, Suppan.

Time-3:23. Attendance-56,357.



Endy Chavez leaps high above the leftfield wall to rob Scott Rolen of a two-run home run in the sixth inning of Game 7 of the NLCS vs. St. Louis.

2015 DIVISION SERIES



LOS ANGELES DODGERS vs. NEW YORK METS METS WON SERIES, 3-2



The Mets improved to 4-0 all-time in the Division Series, winning the best-of-five series in five games.

In Game 1, Jacob deGrom outdueled Clayton Kershaw in Los Angeles as the Mets won 3-1. DeGrom tossed 7.0 shutout innings and had 13 strikeouts, tying the club-record for a postseason game. Daniel Murphy hit a solo home run in the fourth and David Wright added a two-out, two-run single in the seventh.



David Wright and Jacob deGrom share a moment after the Mets' win in Game 5 of the NLDS at Dodger Stadium.

The Dodgers evened the series with a 5-2 win in Game 2. Trailing 2-1, Los Angeles scored four times in the seventh. Chase Utley's slide into second broke Ruben Tejada's leg and extended the inning. Adrian Gonzalez added a two-run double.

In Game 3, Curtis Granderson had five RBI and Yoenis Céspedes had three RBI in a 13-7 win. Granderson had a bases-loaded, bases-clearing double in the second to give the Mets a 4-3 lead. Travis d'Arnaud added a two-run homer. Matt Harvey won, allowing two earned runs over 5.0 innings.

In Game 4, Kershaw allowed one run over 7.0 innings with eight strikeouts as the Dodgers evened the series with a 3-1 win.

S S	ERIE	s st	ATI:	STII	CS			ΙΛ
PLAYER	AVG	i. G	АВ	н	2B	3B	HR	RB
Céspedes, of	.250	5	20	5	0	0	2	4
Conforto, of	.143	3 4	7	1	0	0	1	2
Cuddyer, of	.000	3	4	0	0	0	0	0
d'Arnaud, c	.158	3 5	19	3	0	0	1	4
deGrom, p	.000	2	4	0	0	0	0	0
Duda, 1b	.111	5	18	2	0	0	0	0
Familia, p	.000) 4	1	0	0	0	0	0
Flores, ss	.300) 4	10	3	1	0	0	0
Granderson, o	f .389	9 5	18	7	2	0	0	5
Harvey, p	.000) 1	2	0	0	0	0	0
Johnson, ph	.250) 4	4	1	0	0	0	0
Lagares, of	.429	9 4	7	3	2	0	0	0
Matz, p	.000) 1	0	0	0	0	0	0
Murphy, 2b	.333	3 5	21	7	1	0	3	5
Syndergaard, p	000.	2	2	0	0	0	0	0
Tejada, ss	.000	2	5	0	0	0	0	0
Wright, 3b	.063	3 5	16	1	0	0	0	2
TOTAL	.20	В	159	33	6	0	7	22
PITCHER	W-L	ERA	G	S۷	,	IP	ER	so
Clippard	0-0	5.40		0		.2	1	0
Colón	0-0	4.50		0		1.0	2	5
deGrom	2-0	1.38	2	0		3.0	2	20
Familia	0-0	0.00	4	2		5.1	0	3
Goeddel	0-0		1	0	C	0.0	3	0
Harvey	1-0	3.60	1	0	5	5.0	2	7
Matz	0-1	5.40	1	0	5	5.0	3	4
Niese	0-0	0.00	1	0	(0.1	0	1
Reed	0-0	6.75	2	0		1.1	1	1
Robles	0-0	0.00	1	0	1	.0	0	2
Syndergaard	0-1	3.68	2	0		7.1	3	11
TOTAL	3-2	3.48		2	4	4.0	17	54

The Mets won Game 5, 3-2, at Los Angeles as deGrom outdueled Zack Greinke. Murphy delivered an RBI double in the first inning, but the Dodgers scored twice in the bottom of the first. D'Arnaud's fourth-inning sacrifice fly tied the game at 2-2 and Murphy hit a solo home run off Greinke in the sixth. Jeurys Familia worked the final 2.0 innings for the save.

GAME 1 FRIDAY, OCTOBER 9

METS 000 100 200 - 3 5 0 DODGERS 000 000 010 - 1 7 0

WP - deGrom (1-0), LP - Kershaw (0-1), SV - Familia (1) 2B-Turner, Seager, Kendrick. HR-Murphy (1). S-deGrom.

Time-3:14. Attendance-54,428.

GAME 2 SATURDAY, OCTOBER 10

METS 020 000 000 - 2 5 0 DODGERS 000 100 40X - 5 7 0

WP - Greinke (1-0), LP - Syndergaard (0-1), SV - Jansen (1)

2B-Turner-2, Ethier, Gonzalez. HR-Céspedes (1), Conforto (1). SB-Crawford, Hernandez. CS-Murphy.

Time-3:24. Attendance-54.455.

GAME 3 MONDAY, OCTOBER 12

DODGERS 030 000 103 - 713 0 METS 042 400 30X - 1313 1

WP - Harvey (1-0), LP - Anderson (0-1), SV - None

E- Granderson. 2B - Granderson -2, Lagares, Flores. HR-d'Arnaud (1), Céspedes (2), Gonzalez (1), Kendrick (1). SF - Conforto.

Time-3:42. Attendance-44,276.

GAME 4 TUESDAY, OCTOBER 13

DODGERS 003 000 000 - 3 7 0 METS 000 100 000 - 1 3 0

WP - Kershaw (1-1), LP - Matz (0-1), SV - Jansen (2)

2B-Turner. HR-Murphy (2). SB-Granderson.

Time-2:50. Attendance- 44,183.

GAME 5 THURSDAY, OCTOBER 15

METS 100 101 000 - 3 7 1 DODGERS 200 000 000 - 2 6 1

WP - deGrom (2-0), LP - Greinke (1-1), SV - Familia (2)

E- Flores, Hernandez. 2B-Murphy, Lagares, Turner-2. HR-Murphy (3). S- Greinke-2. SF-d'Arnaud. SB-Murphy, Turner.

Time-3:13. Attendance-54,602.



Jeurys Familia takes flight after the Mets defeated the Dodgers, 3-2 to clinch a berth in the NLCS.

2015 LEAGUE CHAMPIONSHIP SERIES



CHICAGO CUBS vs. NEW YORK METS METS WON SERIES, 4-0



The Mets swept the Cubs, four games to none, in their first-ever playoff match-up against each other. The Mets won the first two games at home before closing out the series in Chicago, advancing to the club's fifth World Series.

In Game 1, Matt Harvey allowed two runs over 7.2 innings to pick up the win and Jeurys Familia worked the final 1.1 innings to earn the save. Daniel Murphy hit a solo home run in the first inning and Curtis Granderson snapped a 1-1 tie with a two-out RBI single in the fifth off Jon Lester. Travis d'Arnaud hit a solo home run in the sixth and Granderson added a sacrifice fly in the seventh in a 4-2 triumph.

Murphy hit a two-run home run in a three-run first inning off Jake Arrieta in Game 2 as the Mets won, 4-1. Noah Syndergaard allowed one run and racked up nine strikeouts over 5.2 innings. It was Arrieta's first loss since July 25.

OFFICE OTATIOTION

	EKIE	551	AH	5111	L 5			
PLAYER	AVO	6. G	АВ	н	2B	3B	HR	RB
Céspedes, of	.28	6 4	14	4	1	0	0	3
Conforto, of	.00	0 3	8	0	0	0	0	0
Cuddyer, of	.25	0 2	4	1	0	0	0	0
d'Arnaud, c	.26	7 4	15	4	0	0	2	2
deGrom, p	.00	0 1	3	0	0	0	0	0
Duda, 1b	.40	0 4	10	4	2	0	1	6
Flores, ss	.28	6 4	14	4	1	1	0	0
Granderson, o	f .20	0 4	15	3	0	0	0	2
Harvey, p	.00	0 1	2	0	0	0	0	0
Johnson, ph	.00	0 2	2	0	0	0	0	0
Lagares, of	.33	3 4	6	2	0	0	0	0
Matz, p	.00	0 1	2	0	0	0	0	0
Murphy, 2b	.52	9 4	17	9	1	0	4	6
Nieuwenhuis,	of .00	0 1	2	0	0	0	0	0
Syndergaard, p	00. с	0 1	2	0	0	0	0	0
Wright, 3b	.28	6 4	14	4	2	0	0	1
TOTAL	.26	9	130	35	7	1	7	20
PITCHER	W-L	ERA	G	S۱	,	IP	ER	so
Clippard	0-0	6.00	3	0	3	3.0	2	2
Colón	1-0	0.00	1	0		1.1	0	1
deGrom	1-0	2.57	1	0	7	7.0	2	7
Familia	0-0	0.00	4	3	4	4.1	0	3
Harvey	1-0	2.35	1	0	7	7.2	2	9
Matz	0-0	1.93	1	0	4	1.2	1	4
Niese	0-0	0.00	1	0	(0.1	0	1
Reed	0-0	0.00	2	0	2	2.0	0	1
Syndergaard	1-0	1.59	1	0	5	5.2	1	9
TOTAL	4-0	2.00		3	3	6.0	8	37



Daniel Murphy was named the NLCS MVP after hitting .529 (9-17) with four home runs and six RBI.

In Game 3, Michael Conforto struck out, but reached on a wild pitch in the sixth inning. On the play, Yoenis Céspedes scored from third to give the Mets a 3-2 lead. The Mets would go on to win, 5-2. Murphy hit a solo home run, his fifth straight postseason game with a long ball. Céspedes finished with three hits and two RBI. Jacob deGrom earned the win. He allowed two runs over 7.0 innings. Familia collected his third save of the series.

Lucas Duda hit a three-run home run in the first inning and d'Arnaud followed with a solo clout as the Mets closed out the series with an 8-3 win at Wrigley Field. Duda added a two-run double in the second. Murphy set a MLB postseason record with a home run in six straight games. Bartolo Colón earned the win in relief with 1.1 scoreless innings.

Murphy was named the NLCS MVP, hitting .529 (9-17) with four home runs and six RBI.



Lucas Duda drove in five runs in the Game 4 clinching win at Wrigley Field.

GAME 1 SATURDAY, OCTOBER 17

CUBS 000 010 010 - 2 5 0 METS 100 011 10X - 4 8 1

WP - Harvey (1-0), LP - Lester (0-1), SV - Familia (1)

E- d'Arnaud. 2B-Castro. HR-Murphy (1), d'Arnaud (1), Schwarber (1). S-Harvey. SF-Granderson. SB - Baez, Wright, Lagares. Time-2:55. Attendance-44,287.

GAME 2 SUNDAY, OCTOBER 18

CUBS 000 001 000 - 1 5 0 METS 301 000 00X - 4 5 0

WP - Syndergaard (1-0), LP - Arrieta (0-1), SV - Familia (2) 2B-Bryant, Wright. HR-Murphy (2). SB-Granderson-2 (2). Time-3:07. Attendance-44,502.

GAME 3 TUESDAY, OCTOBER 20

METS 101 001 200 - 5 11 0 CUBS 100 100 000 - 2 5 1

WP - deGrom (1-0), LP - Cahill (0-1), SV - Familia (3)

E- Baez. 2B - Céspedes, Flores, Wright, Fowler. HR- Murphy (3), Schwarber (2), Soler (1), . S- Duda. SB-Céspedes. CS - Granderson.


Time-3:01. Attendance-42,231.

GAME 4 WEDNESDAY, OCTOBER 21

METS 420 000 020 - 8 11 0 CUBS 000 100 020 - 3 6 0

WP - Colón (1-0), LP - Hammel (0-1), SV - None

2B-Duda-2, Murphy, Soler-2. 3B - Flores. HR-Duda (1), d'Arnaud (2), Murphy (4), Bryant (1). S-Lagares. SB-Granderson, Flores. Time-3:32. Attendance- 42,227.



Travis d'Arnaud takes a trot around the bases after slugging a home run that hit the Home Run Apple.

2015 WORLD SERIES



KANSAS CITY ROYALS vs. NEW YORK METS METS LOST SERIES, 4-1



The Mets lost the World Series in five games, despite holding a lead in every contest, including ninth inning leads in Game 1 and Game 5. New York fell to 2-3 all-time in the World Series.

In Game 1, Alcides Escobar hit a leadoff inside-the-park home run off Matt Harvey in the first inning, but the Mets grabbed a 3-1 lead on a solo homer by Curtis Granderson and RBIs from Travis d'Arnaud and Michael Conforto. The Royals tied the game with two runs in the sixth. In the eighth, Juan Lagares singled, stole second and scored when Wilmer Flores reached on an error. In the bottom of the ninth, Alex Gordon hit a one-out solo home run off Jeurys Familia to tie the game. Eric Hosmer hit a sacrifice fly in the bottom of the 14th inning, lifting Kansas City to a 5-4 win.

The Mets were held to two hits by Johnny Cueto as they fell 7-1 in Game 2.

David Wright hit a two-run home run and had four RBI in Citi Field's first World Series game as the Mets rolled to a 9-3 win. Noah Syndergaard allowed three runs over 6.0 innings. Granderson hit his second homer of the series and had two RBI.

The Mets led Game 4, 3-2 heading to the eighth inning on two solo home runs by Conforto and a sac fly by Granderson, but the Royals scored three times in the eighth off Tyler Clippard and Familia and went on to win, 5-3.



Matt Harvey struck out nine in his Game 5 start at Citi.

SE SE	RIES	ST	ATI	5111	CS			<u> </u>
PLAYER	AVG.	G	ΑВ	н	2B	3B	HR	RBI
Céspedes, of	.150	5	20	3	0	0	0	1
Conforto, of	.333	5	15	5	0	0	2	4
Cuddyer, of	.000	1	3	0	0	0	0	0
d'Arnaud, c	.143	5	21	3	0	0	0	1
Duda, 1b	.263	5	19	5	0	0	0	2
Flores, ss	.059	5	17	1	0	0	0	0
Granderson, of	.250	5	20	5	0	0	3	5
Harvey, p	.000	1	3	0	0	0	0	0
Johnson, ph	.000	3	3	0	0	0	0	0
Lagares, of	.300	5	10	3	0	0	0	0
Matz, p	.000	1	1	0	0	0	0	0
Murphy, 2b	.150	5	20	3	0	0	0	0
Nieuwenhuis, of	.000	3	2	0	0	0	0	0
Syndergaard, p	.500	1	2	1	0	0	0	0
Uribe, ph	1.000	1	1	1	0	0	0	1
Wright, 3b	.208	5	24	5	0	0	1	4
TOTAL	.193		181	35	1	0	6	18

PITCHER	W-L	ERA	G	sv	IP	ER	so
Clippard	0-1	9.00	3	0	2.0	2	2
Colón	0-1	0.00	3	0	3.1	0	1
deGrom	0-1	7.20	1	0	5.0	4	2
Familia	0-0	1.80	4	0	5.0	1	3
Gilmartin	0-0	0.00	1	0	0.2	0	0
Harvey	0-0	3.21	2	0	14.0	5	11
Matz	0-0	3.60	1	0	5.0	2	5
Niese	0-0	5.79	4	0	4.2	3	4
Reed	0-1	9.82	5	0	3.2	4	1
Robles	0-0	0.00	2	0	2.0	0	2
Syndergaard	1-0	4.50	1	0	6.0	3	6
TOTAL	1-4	4.21		0	51.1	24	37

Matt Harvey tossed 8.0 shutout innings, Granderson hit a leadoff home run and Lucas Duda had a bases-loaded sacrifice fly in Game 5. The Mets led 2-0 heading to the ninth inning. Harvey allowed a leadoff walk in the ninth followed by an RBI double by Hosmer. One out later, Hosmer scored on an infield ground out to tie the game. Kansas City would score five times in the 12th inning to win the World Series.

GAME 1 TUESDAY, OCTOBER 27

METS 000 111 010 000 00 - 4 11 1 ROYALS 100 002 001 000 01 - 5 11 1

WP - Young (1-0), LP - Colón (0-1), SV - None

E- Wright, Hosmer. 2B-Zobrist-2. HR-Granderson (1), Escobar (1), Gordon (1), S- Flores, Escobar. SF-Conforto, Hosmer-2. SB-Lagares, Cain. CS - Wright.

Time-5:09. Attendance-40,320.

GAME 2 WEDNESDAY, OCTOBER 28

METS 000 100 000 - 1 2 1 ROYALS 000 040 03X - 7 10 0

WP -Cueto (1-0), LP - deGrom (0-1), SV - None

E-Duda. 2B-Perez, Gordon. 3B - Escobar. SF-Orlando.

Time-2:54. Attendance-40,410.

GAME 3 FRIDAY, OCTOBER 30

ROYALS 120 000 000 - 3 7 0 METS 202 104 00X - 9 12 0

WP - Syndergaard (1-0), LP - Ventura (0-1), SV - None

2B - Zobrist, d'Arnaud. HR- Wright (1), Granderson (2) . S- Ventura. SF-Céspedes. SB-Escobar.

Time-3:22. Attendance-44,781.

GAME 4 SATURDAY, OCTOBER 31

ROYALS 000 011 030 - 5 9 0 METS 002 010 000 - 3 6 2

WP - Madson (1-0), LP - Clippard (0-1), SV - Davis (1)

E-Colón, Murphy. 2B-Perez, Zobrist, HR-Conforto 2 (2). SF-Granderson. S-Matz. SB-Cain-2. CS-Granderson.

Time-3:29. Attendance- 44,815.

GAME 5 SUNDAY, NOVEMBER 1

ROYALS 000 000 002 005 - 7 10 1 METS 100 001 000 000 - 2 4 2

WP -Hochevar (1-0), LP - Reed (0-1), SV - None

E- Hosmer, Murphy, Wright. 2B-Hosmer, Escobar, Cain. HR-Granderson (3). SF-Duda. SB-Cain-2, Hosmer, Dyson.

Time-4:15. Attendance- 44,859.





Michael Conforto slugged a pair of solo home runs in Game 4.

2016 WILD CARD GAME



SAN FRANCISCO GIANTS vs. NEW YORK METS METS LOST SERIES, 1-0




The Mets were shutout, 3-0, in a one-game Wild Card Game against the San Francisco Giants at Citi Field.

Noah Syndergaard fired 7.0 shutout innings, allowed just two hits and struck out 10. He did not allow a baserunner until the fourth inning and did not surrender a hit until Denard Span's two-out single in the sixth inning. It was the 10th double-digit strikeout performance by a Mets pitcher in postseason play.

Addison Reed escaped a bases loaded jam in the eighth inning when he struck out Hunter Pence.

Conor Gillaspie hit a one out, three-run homer off Jeurys Familia in the ninth inning for the game's lone runs.

Madison Bumgarner tossed a four-hit shutout and racked up six strikeouts.



Noah Syndergaard struck out 10 over 7.0 shutout innings in the 2016 NL Wild Card Game vs. San Francisco.

M	SERIE	S ST	ATI	STI	CS			F
PLAYER	AV	G. G	АВ	н	2B	3B	HR	RBI
Bruce, of	.00	0 1	3	0	0	0	0	0
Cabrera, ss	.33	3 1	3	1	0	0	0	0
Campbell, ph	.00	0 1	1	0	0	0	0	0
Céspedes, of	.00	0 1	4	0	0	0	0	0
Granderson, o	of .00	0 1	4	0	0	0	0	0
Kelly, ph	1.00	00 1	1	1	0	0	0	0
Loney, 1b	.00	0 1	1	0	0	0	0	0
Reyes, 3b,	.00	0 1	4	0	0	0	0	0
Rivera, TJ, 2b	.25	0 1	4	1	1	0	0	0
Rivera, R., c	,33	3 1	3	1	0	0	0	0
Syndergaard,	p .00	0 1	2	0	0	0	0	0
TOTAL	.13	3	30	4	1	0	0	0
PITCHER	W-L	ERA	G	S۱	,	IP	ER	so
Familia	0-1	27.00) 1	0	1	.0	3	1
Reed	0-0	0.00	1	0	1	.0	0	1
Syndergaard	0-0	0.00	1	0	7	7.0	0	10
TOTAL	0-1	3.00)	0	9	0.0	3	12



WILD CARD GAME WEDNESDAY, OCTOBER 5

GIANTS	000	000	003	_	3	5	0
METS	000	000	000	_	0	4	0

WP - Bumgarner (1-0), LP - Familia (0-1), SV - None

E-None. 2B-Crawford, Rivera, T. HR-Gillaspie (1). S-Bumgarner. SB-Span. CS-Span.

Time-3:11. Attendance- 44,747.

POSTSEASON

POSTSEASON RECORDS

ALL-TIME POSTSEASON LEADERS

GAMES

David Wright	24
Edgardo Alfonzo	.24
Robin Ventura	.24
Mike Piazza	.22
Benny Agbayani	.22
Seven tied at	20

BATTING AVERAGE

(minimum of 25 at-bats)

Carlos Delgado.	351 (13-37)
John Olerud	.349 (15-43)
Rusty Staub	341 (14-41)
Gregg Jefferies .	333 (9-27)
Lenny Dykstra	.328 (21-64)
Daniel Murphy	328 (19-58)

HITS

Edgardo Alfonzo	26
Cleon Jones	23
Mike Piazza	22
Lenny Dykstra	21
Keith Hernandez	. 20
Benny Agbayani	. 20

DOUBLES

Edgardo Alfonzo8	3
Cleon Jones	7
Benny Agbayani6	ŝ
Mike Piazza6	ŝ
Todd Zeile6	ŝ
David Wright	5
Robin Ventura5	5

TRIPLES

Wilmer Flores1
José Reyes1
Edgardo Alfonzo1
Gary Carter1
Keith Hernandez1
Lenny Dykstra1
Felix Millan1
Don Hahn1
Buddy Harrelson1

HOME RUNS

Daniel Murphy	7
Mike Piazza	5
Darryl Strawberry4	1
Lenny Dykstra4	1
Edgardo Alfonzo4	1
Rusty Staub	1
Carlos Delgado	1

RUNS

Edgardo Alfonzo	15
Cleon Jones	14
Lenny Dykstra	13
Darryl Strawberry	13
Daniel Murphy	13
Mike Piazza	12

STOLEN BASES

José Reyes	3
Roger Cedeño	
Timo Perez	3
Wally Backman	3
Tommie Agee	3
Darryl Strawberry	4
Mookie Wilson	4
Curtis Granderson	4
Rickey Henderson	7

RBI

Edgardo Alfonzo	17
Gary Carter	15
David Wright	13
Curtis Granderson	12
Keith Hernandez	12
John Olerud	12
Mike Piazza	12
Darryl Strawberry	12

WINS

Jerry Koosman	4
Jacob deGrom	
Tom Seaver	3
Turk Wendell	3
Jesse Orosco	3
Eight tied with	2

ERA

(minimum of 15.0 innings) Jon Matlack.....1.40 ERA (4 ER/25.2 IP) Tom Glavine1.59 ERA (3 ER/17.0 IP) Tug McGraw.....1.66 ERA (4 ER/21.2 IP) Armando Benitez., 2.00 ERA (4 ER/18.0 IP) Bobby Ojeda.....2.33 ERA

LOSSES

Tom Seaver	3
Kenny Rogers	3
Dwight Gooden	3
Harry Parker	2
Jon Matlack	2
Sid Fernandez	2
Ron Darling	2
Al Leiter	2
Mike Hampton	2

SAVES

Jeurys Familia	5
Armando Benitez	3
Billy Wagner	3
Tug McGraw	2
Jesse Orosco	2
Five tied at	1

STRIKEOUTS

Γom Seaver	46
Al Leiter	40
Owight Gooden	38
Noah Syndergaard	36
Jerry Koosman	31
Jacob deGrom	29
Matt Harvey	27
	/

INNINGS PITCHED

(7 ER/27.0 IP)

	0
Tom Seaver	53.2
Al Leiter	45.1
Dwight Gooden	44.1
Jerry Koosman	40.0
Ron Darling	29.2

COMPLETE GAMES

Tom Seaver	2
Jerry Koosman	2
Jon Matlack	. 1
Bobby Ojeda	. 1
David Cone	. 1
Bobby Jones	. 1
Mike Hampton	. 1

GAMES

John Franco	15
Armando Benitez	15
Jeurys Familia	13
Turk Wendell	13
Roger McDowell	11
Dennis Cook	10

GAMES STARTED

Tom Seaver	. 7
Al Leiter	7
Durialist Canadan	-
Dwight Gooden	·
Ron Darling	6
Jerry Koosman	6

Jerry Koosman	. 2
Jon Matlack	
Bobby Ojeda	
David Cone	
Bobby Jones	
Mike Hampton	

SINGLE-SEASON POSTSEASON LEADERS

BATTING AVERAGE

(minimum of 25 at-bats)

Carlos Delgado (2006).	35
John Olerud (1999)	.349
Rusty Staub (1973)	.34
Gregg Jefferies (1988)	.333
Daniel Murphy (2015)	.328
Benny Agbayani (2000)	320

HOME RUNS

Daniel Murphy (2015)	7
Mike Piazza (2000)	4
Rusty Staub (1973)	4
Carlos Delgado (2006)	4
10 tied at	3

WINS

Jacob deGrom (2015)	3
Jesse Orosco (1986)	
11 tied at	2

STRIKEOUTS

Tom Seaver (1973)	.35
Al Leiter (2000)	31
Jacob deGrom (2015)	.29
Matt Harvey (2015)	. 27
Noah Syndergaard (2015)	26

HITS

Daniel Murphy (2015)	19
Edgardo Alfonzo (2000)16
Benny Agbayani (2000)	16
Mike Piazza (2000)	16
Todd Zeile (2000)	16
Three tied at	15

DOUBLES

Todd Zeile (2000)	. 6
Mike Piazza (2000)	. 6
Benny Agbayani (2000)	. 5
Edgardo Alfonzo (1999)	. 5
Cleon Jones (1973)	. 4

TRIPLES

Nine tied with	. 1
----------------	-----

RUNS

Daniel Murphy (2015)	13
Mike Piazza (2000)	1
Timo Perez (2000)	1
Curtis Granderson (2015)	10
Carlos Beltran (2006)	10
Wally Backman (1986)	ç

STOLEN BASES

Rickey Henderson (1999)	7
Curtis Granderson (2015)	
Mookie Wilson (1986)	
Darryl Strawberry (1986)	
4 tied at	
	_

RBI

Curtis Granderson (2015).	.12
John Olerud (1999)	.12
Daniel Murphy (2015)	11
Gary Carter (1986)	11
Rusty Staub (1973)	11
Carlos Delgado (2006)	11

ERA

(minimum of 15.0 innings)

Jon Matlack (1973)	1.40
Tom Glavine (2006)	1.40
Tug McGraw (1973)	1.93
Tom Seaver	1.99
Bobby Ojeda	2.33

LOSSES

Kenny Rogers (1999)	3
Dwight Gooden (1986)	3
Tom Seaver (1973)	2
Harry Parker (1973)	2
Jon Matlack (1973)	2
Mike Hampton (2000)	2

SAVES

5
. 3
. 2
. 2
.2

INNINGS PITCHED

Tom Seaver (1973)	31.2
Al Leiter (2000)	.30.2
Mike Hampton (2000)	27.1
Bobby Ojeda (1986)	. 27.0
Matt Harvey (2015)	.26.2

GAMES

Jeurys Familia (2015)	12
Addison Reed (2015)	9
John Franco (2000)	9
Jesse Orosco (1986)	8
Tyler Clippard (2015)	8
Armando Benitez (2000)	8

WALKS

Tug McGraw (1973)	12
Mike Hampton (2000)	12
Ron Darling (1986)	12
John Maine (2006)	11
Four tied with	9

POSTSEASON HIGHS & LOWS

INDIVIDUAL BATTING HIGHS

	4 (5x, last, Daniel Murphy, at Chicago, 2015 NLCS Game 4)
	13 games (2x, Benny Agbayani and Edgardo Alfonzo, 1999-2000)
Most RBI, Game	5 (5x, last, Lucas Duda, at Chicago, 2015 NLCS Game 4)
Most Doubles, Game	2 (6x, last, Lucas Duda, at Chicago, 2015 NLCS Game 4)
Most Triples, Game	1 (9x, last, Wilmer Flores, at Chicago, 2015 NLCS Game 4)
Most Home Runs, Game	
Home Runs, Consecutive Games	
Grand Slams	
Pinch-Hit Home Runs	None
Leadoff Home Runs	5 (last, Curtis Granderson, vs. Kansas City, 2015 World Series Game 5 off Edinson Volquez)
Extra-Inning Home Runs	
Walk-off Home Runs	
	5 (last, Benny Agbayani, vs. San Francisco, 2000 NLDS Game 3, off Aaron Fultz)
Most Walks, Game	
Most Strikeouts, Game	
Most Extra-Base Hits, Game	3 (2x, last, Lucas Duda, at Chicago, 2015 NLCS Game 4)
Most Stolen Bases, Game	
Most Hits by Pitcher, Game	2 (2x, last, Jerry Koosman, vs. Cincinnati, 1973 NLCS Game 3)
Most RBI by Pitcher, Game	2 (Gary Gentry, vs. Baltimore, 1969 World Series Game 3)
Last RBI by a Pitcher	(Jesse Orosco, vs. Boston, 1986 World Series Game 7)
Runs Scored by Pitcher, Game	1 (10x, last, Noah Syndergaard, vs. Kansas City, 2015 World Series, Game 3)

POSTSEASON

POSTSEASON HIGHS & LOWS

TEAM BATTING HIGHS

Fewest Runs, Game	
Most Doubles, Game	
Most Triples, Game	
Most Home Runs, Game	4 (at St. Louis, 2006 NLCS Game 4)
Most Home Runs, Inning2 (7x, last, at	Chicago, 2015 NLCS Game 4, 1st inning, Lucas Duda, Travis d'Arnaud)
Back-to-Back Home Runs(2x, last, Lu	cas Duda, Travis d'Arnaud, at Chicago, 2015 NLCS Game 4, 1st inning)
Most Extra-Base Hits, Game	7 (3x, last, at Chicago, 2015 NLCS Game 4)
Most Strikeouts, Nine-Inning Game	14 (2x, last, at Los Angeles, 2015 NLDS Game 1)
Most Strikeouts, Extra Innings	15 (2x, last, at Kansas City, 2015 World Series, Game 1 - 14 innings)
Most Stolen Bases, Game	
INDU/ID	LIAL DITOLINIC LUCUS

INDIVIDUAL PITCHING HIGHS

Most Home Runs Allowed, Game	
Most Strikeouts, Game, Starter	
Most Strikeouts, Game, Reliever	8 (Tug McGraw, at Oakland, 1973 World Series Game 2)
Most Walks, Game	
Longest Winning Streak	4 (Jerry Koosman, 10/12/69-10/18/73)
Longest Losing Streak	
Most Innings Pitched, Game	10.0 (2x, last, by Dwight Gooden, vs. Houston, 1986 NLCS Game 5)
Most Innings Pitched, Reliever	7.0 (Nolan Ryan, vs. Atlanta, 1969 NLCS Game 3)
Complete-Game Shutouts	
10+ Strikeouts, Game	5 (last, Noah Syndergaard, 10 strikeouts, vs. San Francisco, 2016 Wild Card Game)

TEAM PITCHING HIGHS

Most Runs Allowed	10 (10-9 loss at Atlanta, 1999 NLCS Game 6)
Most Runs Allowed, Inning	
Most Hits Allowed, Game	18 (vs. Boston, 1986 World Series Game 2)
Fewest Runs Allowed, Game	0 (6x, last, vs. St. Louis, 2006 NLCS Game 1)
Fewest Hits Allowed, Game	1 (vs. San Francisco, 2000 NLDS Game 4)
Most Consecutive Scoreless Innings	
Most Home Runs Allowed, Game	
Most Home Runs Allowed, Inning	
Back-to-Back HRs, Allowed2x (last, Brian Jor	dan/Ryan Klesko off Rick Reed, vs. Atlanta, 1999 NLCS Game, 8th inning)
Leadoff Home Runs, Allowed3 (last, Al	cides Escobar, at Kansas City, 2015 World Series Game 1 off Matt Harvey)
Walk-off Home Runs, Allowed	
Extra-Inning Home Runs, Allowed4 (las	st, Kirk Gibson, vs. Los Angeles, 1988 NLCS Game 4, off Roger McDowell)
Grand Slams, Allowed	None
Pinch-Hit Home Runs, Allowed3	(last, Chris Duncan, at St. Louis, 2006 NLCS Game 5, off Pedro Feliciano)
Most Strikeouts, Nine Innings	
Most Strikeouts, Extra Innings	
Most Walks Allowed, Nine Innings	7 (3x, last, at Boston, 1986 World Series Game 4)
Most Walks Allowed, Extra Innings	

MISCELLANEOUS STATS

Longest Game, Time, Nine-Inning Game	3:59 (vs. St. Louis, 2000 NLCS Game 2, 6-5 win)
Longest Game, Time, Extra-Inning Game	5:46 (vs. Atlanta, 1999 NLCS Game 5, 4-3 win, 15 innings)
Longest Game, Innings	16 (at Houston, 1986 NLCS Game 6, 7-6 win)
Longest Winning Streak	5 (2x, last, 2015 NLDS Game 5 - 2015 NLCS Game 4)
Longest Losing Streak	
Most Errors, Team, Game	3 (2x, last, at Yankees, 2000 World Series Game 2)

ALL SERIES RECORDS

INDIVIDUAL BATTING SERIES RECORDS

MOST GAMES

MOST GAMES	ппэ	HOME KONS
Series	Series	Series
7 Many Times	11Rusty Staub vs. Oakland	4 Daniel Murphy
47.0470	(1973 World Series)	vs. Chicago (2015 NLCS)
AT-BATS	Game	Game
Series	4 five times, last, Daniel Murphy	2six times, last,
32Jose Reyes	at Chicago (2015 NLCS-Game 4)	Michael Conforto vs. Kansas City
vs. St. Louis (2006 NLCS)		(2015 World Series-Game 4)
Felix Millan vs. Oakland	DOUBLES	
(1973 World Series)	Series	RBI
Nine Inning Game	4 Edgardo Alfonzo	Series
6Jose Reyes & Paul Lo Duca	vs. Atlanta (1999 NLCS)	9two times, last, Carlos Delgado
vs. St. Louis (2006 NLCS-Game 4)	Game	vs. St. Louis (2006 NLCS)
Extra Inning Game	2 six times, last, Lucas Duda	Game
7six times, last, David Wright	at Chicago (2015 NLCS-Game 4)	5five times, last, Lucas Duda
& Daniel Murphy at Kansas City		at Chicago (2015 NLCS-Game 4)
(2015 World Series-Game 1)	TRIPLES	EXTRA-BASE HITS
RUNS	Series	Series
	1 nine times, last, Wilmer Flores	6Carlos Delgado
Series Code Ballon	at Chicago (2015 NLCS-Game 4)	vs. St. Louis (2006 NLCS)
8two times, last, Carlos Beltran	Game	Game
vs. St. Louis (2006 NLCS)	1 nine times, last, Wilmer Flores	3twice, last, Lucas Duda
Game	at Chicago (2015 NLCS-Game 4)	at Chicago (2015 NLCS-Game 4)
4 Colles Bellines - Cille in		
4Carlos Beltran vs. St. Louis		
4Carlos Beltran vs. St. Louis (2006 NLCS-Game 4)		
(2006 NLCS-Game 4)	CAMA DATTINO OFDIFO DECODE	10
(2006 NLCS-Game 4)	EAM BATTING SERIES RECORD	15
(2006 NLCS-Game 4)		
(2006 NLCS-Game 4)	DOUBLES	RBI
(2006 NLCS-Game 4) RUNS Series		RBI Series
(2006 NLCS-Game 4)	DOUBLES Series 12 three times, last, vs. St. Louis	RBI Series 29vs. Boston
(2006 NLCS-Game 4) RUNS Series	DOUBLES Series	RBI Series
(2006 NLCS-Game 4) RUNS Series 32vs. Boston (1986 World Series)	DOUBLES Series 12 three times, last, vs. St. Louis	RBI Series 29vs. Boston
(2006 NLCS-Game 4) RUNS Series 32vs. Boston (1986 World Series) Game	DOUBLES Series 12 three times, last, vs. St. Louis (2006 NLCS)	RBI Series 29vs. Boston (1986 World Series)
RUNS Series 32vs. Boston (1986 World Series) Game 13vs. Los Angeles (2015 NLDS-Game 3)	DOUBLES Series 12 three times, last, vs. St. Louis (2006 NLCS) Game	RBI Series 29vs. Boston (1986 World Series) Game
RUNS Series 32vs. Boston (1986 World Series) Game 13vs. Los Angeles (2015 NLDS-Game 3) HITS	DOUBLES Series 12 three times, last, vs. St. Louis (2006 NLCS) Game 6vs. St. Louis (2000 NLCS-Game 4)	RBI Series 29
RUNS Series 32vs. Boston (1986 World Series) Game 13vs. Los Angeles (2015 NLDS-Game 3) HITS Series	DOUBLES Series 12 three times, last, vs. St. Louis (2006 NLCS) Game 6vs. St. Louis (2000 NLCS-Game 4) TRIPLES	RBI Series 29vs. Boston (1986 World Series) Game 13vs. Los Angeles (2015 NLDS-Game 3) STOLEN BASES
RUNS Series 32vs. Boston (1986 World Series) Game 13vs. Los Angeles (2015 NLDS-Game 3) HITS Series 66vs. Oakland	DOUBLES	RBI Series 29vs. Boston (1986 World Series) Game 13vs. Los Angeles (2015 NLDS-Game 3) STOLEN BASES Series
RUNS Series 32vs. Boston (1986 World Series) Game 13vs. Los Angeles (2015 NLDS-Game 3) HITS Series 66vs. Oakland (1973 World Series)	DOUBLES	RBI Series 29vs. Boston (1986 World Series) Game 13vs. Los Angeles (2015 NLDS-Game 3) STOLEN BASES Series 8vs. Arizona
RUNS Series 32vs. Boston (1986 World Series) Game 13vs. Los Angeles (2015 NLDS-Game 3) HITS Series 66vs. Oakland (1973 World Series) Nine Inning Game	DOUBLES	RBI Series 29
RUNS Series 32vs. Boston (1986 World Series) Game 13vs. Los Angeles (2015 NLDS-Game 3) HITS Series 66vs. Oakland (1973 World Series) Nine Inning Game 14three times, last, at St. Louis	DOUBLES	RBI Series 29
RUNS Series 32vs. Boston (1986 World Series) Game 13vs. Los Angeles (2015 NLDS-Game 3) HITS Series 66vs. Oakland (1973 World Series) Nine Inning Game 14three times, last, at St. Louis (2006 NLCS-Game 4)	DOUBLES	RBI Series 29
RUNS Series 32vs. Boston (1986 World Series) Game 13vs. Los Angeles (2015 NLDS-Game 3) HITS Series 66vs. Oakland (1973 World Series) Nine Inning Game 14three times, last, at St. Louis (2006 NLCS-Game 4) Extra Inning Game	DOUBLES	RBI Series 29
RUNS Series 32vs. Boston (1986 World Series) Game 13vs. Los Angeles (2015 NLDS-Game 3) HITS Series 66vs. Oakland (1973 World Series) Nine Inning Game 14three times, last, at St. Louis (2006 NLCS-Game 4) Extra Inning Game 15two times, last, at Atlanta	DOUBLES	RBI Series 29
RUNS Series 32vs. Boston (1986 World Series) Game 13vs. Los Angeles (2015 NLDS-Game 3) HITS Series 66vs. Oakland (1973 World Series) Nine Inning Game 14three times, last, at St. Louis (2006 NLCS-Game 4) Extra Inning Game	DOUBLES	RBI Series 29
RUNS Series 32vs. Boston (1986 World Series) Game 13vs. Los Angeles (2015 NLDS-Game 3) HITS Series 66vs. Oakland (1973 World Series) Nine Inning Game 14three times, last, at St. Louis (2006 NLCS-Game 4) Extra Inning Game 15two times, last, at Atlanta	DOUBLES	RBI Series 29

Game4.....vs. St. Louis

(2006 NLCS-Game 4)

HOME RUNS

POSTSEASON

INDIVIDUAL PITCHING SERIES RECORDS

GAMES WON

Series

3......Jesse Orosco vs. Houston (1986 NLCS)

GAMES LOST

Series

2...... three times, last, Kenny Rogers vs. Atlanta (1999 NLCS)

SAVES

Series

3.....Jeurys Familia vs. Chicago (2015 NLCS)

GAMES

Series

5seven times, last, Addison Reed vs. Kansas City (2015 World Series)

GAMES STARTED

Series

.....two times, last, Ron Darling vs. Boston (1986 World Series)

COMPLETE GAMES

Series

 1......nine times, last, Mike Hampton vs. St. Louis (2000 NLCS-Game 5)

INNINGS PITCHED

Game

10.0.....twice, last, Dwight Gooden vs. Houston (1986 NLCS-Game 5)

Series

18.1.....Dwight Gooden vs. Los Angeles (1988 NLCS)

STRIKEOUTS

Game

13.....twice, last, Jacob deGrom at Los Angeles (2015 NLDS-Game 1)

Series

20twice, last, Jacob deGrom vs. Los Angeles (2015 NLDS)

TEAM PITCHING SERIES RECORDS

FEWEST HITS ALLOWED

Game

1.....vs. San Francisco (2000 NLDS-Game 4) Series

21.....vs. Chicago (2015 NLCS)

MOST HITS ALLOWED

Game

18vs. Boston (1986 World Series-Game 2) Series

Series 69vs. Boston (1986 World Series)

MOST RUNS ALLOWED

Inning

5.....four times, last, vs. Kansas City, 12th inning (2015 World Series-Game 5)

Nine Inning Game

9.....two times, last, vs. St. Louis (2006 NLCS-Game 2)

Extra Inning Game

10 at Atlanta (1999 NLCS-Game 6) Series

31.....vs. Los Angeles (1988 NLCS)

FEWEST RUNS ALLOWED

Game

0.....six times, last, vs. St. Louis (2006 NLCS-Game 1)

Series

8.....two times, last, vs. Chicago (2015 NLCS)

HOME RUNS ALLOWED

Game

3...vs. St. Louis (2006 NLCS-Game 4)
Series
9.....vs. St. Louis (2006 NLCS)

MOST STRIKEOUTS

Nine Inning Game

13.....twice, last, at Los Angeles (2015 NLDS-Game 1)

Extra Inning Game

19 ... vs. Atlanta (1999 NLCS-Game 5) Series 62 ... vs. Oakland (1973 World Series)

e 1)

NL EAST CLINCHING DATES YEAR DATE **GAME# GAME RESULTS** 1969 157 Mets 6, Cardinals 0 at Shea September 24 1973 October 1 161 Mets 6, Cubs 4 at Chicago 1986 September 17 145 Mets 4, Cubs 2 at Shea 1988 September 22 151 Mets 3, Phillies 1 at Shea 149 Mets 4, Marlins 0 at Shea 2006 September 18 2015 September 26 155 Mets 10. Reds 2 at Cincinnati

DIVISION SERIES RECORDS

INDIVIDUAL BATTING SERIES RECORDS

MOST GAMES PLAYED	MOST HITS	MOST RBI
Career	Career	Career
8 gamesDavid Wright,	9 Edgardo Alfonzo	11 Edgardo Alfonzo
Benny Agbayani, Edgardo Alfonzo	Series	Series
& Robin Ventura	7three times, last,	6Edgardo Alfonzo & John Olerud
Series	Curtis Granderson & Daniel Murphy	vs. Arizona (1999)
56 times, all in 2015 NLDS	vs. Los Angeles (2015)	Game
MOST AT-BATS	Game	5 two times, last, Curtis Granderson
	4 Carlos Delgado	vs. Los Angeles (2015-Game 3)
Career	vs. Los Angeles (2006-Game 1)	MOST EXTRA-BASE HITS
34 Edgardo Alfonzo Series	MOST DOUBLES	
21 Daniel Murphy	Career	Career 7 Edgardo Alfonzo
vs. Los Angeles (2015)	3 Edgardo Alfonzo	Series
Nine Inning Game	Series	4two times, last, Daniel Murphy
5many times	2six times, last,	vs. Los Angeles (2015)
Extra Inning Game	Curtis Granderson & Juan Lagares	Game
6Timo Perez & Benny Agbayani	vs. Los Angeles (2015)	2 five times, last, Daniel Murphy
vs. San Francisco (2000-Game 3)	Game	at Los Angeles (2015-Game 5)
·	2three times, last,	
MOST RUNS	Curtis Granderson at Los Angeles	MOST STOLEN BASES
Career	(2015-Game 3)	Career
7Edgardo Alfonzo	MOST TRIPLES	6Rickey Henderson
Series	MOST TRIPLES	Series
6Edgardo Alfonzo	Career	6Rickey Henderson
vs. Arizona (1999)	None	vs. Arizona (1999)
Game	MOST HOME RUNS	Game
3three times, last,	Career	3Rickey Henderson
Yoenis Céspedes, Travis d'Arnaud	4Edgardo Alfonzo	at Arizona (1999-Game 2)
& Juan Lagares vs. Los Angeles (2015-Game 3)	Series	
(2015-Gaille 3)	3two times, last, Daniel Murphy	
	vs. Los Angeles (2015)	
	Game	
	2 Edgardo Alfonzo at Arizona	

TEAM BATTING SERIES RECORDS

(1999-Game 1)

RUNS Game 13vs. Los Angeles (2015-Game 3) Inning 6sixth inning vs. Arizona (1999-Game 3)	DOUBLES Game 4vs. Los Angeles (2015-Game 3) Series 7vs. San Francisco (2000)	RBI Game 13 vs. Los Angeles (2015-Game 3) Series 22two times, last, vs. Los Angeles (2015)
Series 22two times, last, vs. Los Angeles (2015)	TRIPLES Game None	STOLEN BASES Game 4at Arizona (1999-Game 2) Series
HITS Game 14at Los Angeles (2006-Game 3) Series 34vs. Arizona (1999)	## HOME RUNS Game	8vs. Arizona (1999)

POSTSEASON

INDIVIDIAL PITCHING SFRIFS RECORDS

MOST GAMES WON

Career		
2	Jacob deGrom	
Series		
2	Jacob deGrom	

MOST GAMES LOST

vs. Los Angeles (2015)

Carper 1.....four times, last, Steven Matz vs. Los Angeles (2015-Game 4) Series

1.....four times, last, Steven Matz vs. Angeles (2015-Game 4)

MOST SAVES

Carpor

2...... Jeurys Familia & Billy Wagner

2...... two times, last, Jeurys Familia vs. Los Angeles (2015)

MOST GAMES

Carpor 5.....John Franco Series

4.....Jeurys Familia vs. Los Angeles (2015)

MOST GAMES STARTED

Carpor

2.....three times, last, Jacob deGrom Series

2.....Jacob deGrom vs. Los Angeles (2015)

MOST COMPLETE GAMES

Career

1..... Bobby Jones **Series** 1..... Bobby Jones vs. San Francisco (2000-Game 4)

MOST INNINGS PITCHED

Career		
15.2Al Leiter		
Series		
13.0Jacob deGrom		
vs. Los Angeles (2015)		
Game		
9.0 Bobby Jones		
vs. San Francisco (2000-Game 4)		

MOST STRIKEOUTS

	Career	
20	Jacob deGrom	
Series		
20	Jacob deGrom	
	vs. Los Angeles (2015)	
	Game	
13	lacob deGrom	

at Los Angeles (2015-Game 1)

TFAM PITCHING SFRIFS RFCORDS

FEWEST HITS ALLOWED

Game

1...vs. San Francisco (2000-Game 4) Series

26vs. Arizona (1999)

MOST HITS ALLOWED

Game (Nine Innings) 16 at Los Angeles (2006-Game 3)

Game (Extra Innings) 11...vs. San Francisco (2000-Game 3)

Series 40vs. Los Angeles (2015)

FEWEST RUNS ALLOWED

Game

0...vs. San Francisco (2000-Game 4) **Series**

16vs. Arizona (1999)

MOST RUNS ALLOWED

Inning 4..... two times, last, 7th at Los Angeles (2015-Game 2) Game

7two times, last, vs. Los Angeles (2015-Game 3)

Series 18vs. Los Angeles (2015)

MOST HOME RUNS ALLOWED

Most Home Runs Allowed Game

2...... vs. Los Angeles (2015-Game 3) Most Home Runs Allowed Series 4.....vs. Arizona (1999)

MOST STRIKEOUTS

Strikeouts Game (Nine Innings) 13...... at Los Angeles (2015-Game 1) Strikeouts Extra Inning Game 17... vs. San Francisco (2000-Game 3) Series 54vs. Los Angeles (2015)

MISCELLANEOUS RECORDS

Consecutive Wins

72000 Game 2-2015 Game 1 **Consecutive Losses**

1.....four times, last, 2015 (Game 4) Shutouts 1......2000-Game 4

vs. San Francisco (Won, 4-0)

Extra Inning Games

1999 Game 4 vs. Arizona (Won, 4-3 in 10 innings) 2000...... Game 2 at San Francisco (Won, 5-4 in 10 innings) 2000..... Game 3 vs. San Francisco (Won, 3-2 in 13 innings)

ERRORS

Game

2.....vs. Los Angeles (2006-Game 3) Series 3vs. Los Angeles (2006)

LEAGUE CHAMPIONSHIP RECORDS

INDIVIDUAL RATTING SERIES RECORDS

MOST GAMES PLAYED MOST HITS MOST RBI Career Career Career 14..... Edgardo Alfonzo, Keith 13...... Wally Backman, Gary Carter, 11......Darryl Strawberry Lenny Dykstra, Keith Hernandez & Hernandez & Darryl Strawberry Series Darryl Strawberry Series 9...... Carlos Delgado Series 9......four times, last, Daniel Murphy vs. St. Louis (2006) 7two times, by seven players vs. Chicago (2015) Game vs. Los Angeles (1988) Game 5.....two times, last, Lucas Duda by eight players vs. St. Louis (2006) 4.....two times, last, Daniel Murphy at Chicago (2015-Game 4) at Chicago (2015-Game 4) **MOST AT-BATS MOST EXTRA-BASE HITS** Career **MOST DOUBLES** Career 54Gary Carter Career 7.....Lenny Dykstra Series 5..... Edgardo Alfonzo Series 32......Jose Reyes vs. St. Louis (2006) Series 6...... Carlos Delgado Nine-Inning Game 4...Edgardo Alfonzo vs. Atlanta (1999) vs. St. Louis (2006) 6..... Jose Reyes & Paul Lo Duca Game Game at St. Louis (2006-Game 4) 2.....three times, last, Lucas Duda 3.....Lucas Duda Extra-Inning Game at Chicago (2015-Game 4) at Chicago (2015-Game 4) 7 three times, last, Robin Ventura, **MOST TRIPLES MOST STOLEN BASES** vs. Atlanta (1999-Game 5) Career Career **MOST RUNS** 1..... seven players tied 3.....Curtis Granderson Career vs. Chicago (2015) Series 9.....Lenny Dykstra & 1..... seven players tied **Series** Darryl Strawberry 3.....Curtis Granderson Game vs. Chicago (2015) Series 1...... seven times, last, Wilmer Flores 8.....two times, last, Carlos Beltran at Chicago (2015-Game 4) Game vs. St. Louis (2006) 2.....four times, last, MOST HOME RUNS Game Curtis Granderson vs. Chicago Career 4.....Carlos Beltran (2015-Game 2) 4...... Daniel Murphy at St. Louis (2006-Game 4) Series 4...Daniel Murphy vs. Chicago (2015) Game 2......three times, last, Carlos Beltran at St. Louis (2006-Game 4) TEAM RATTING SERIES RECORDS

RUNS	DOUBLES	RBI
Game	Game	Game
12at St. Louis (2006-Game 4)	6vs. St. Louis (2000-Game 4)	12 at St. Louis (2006-Game 4)
Inning	Series	Series
6at St. Louis-sixth inning (2006-Game 4)	12three times, last, vs. St. Louis (2006)	27three times, last vs. St. Louis (2006)
Series 31vs. St. Louis (2000)	TRIPLES Game	STOLEN BASES Game
HITS	1seven times, last, at Chicago	4 at Atlanta (1969-Game 2)
Nine Inning Game	(2015-Game 4)	Series
14two times, last, at St. Louis (2006-Game 4)	Series 2vs. Houston (1986)	7two times, last, vs. Chicago (2015)
Extra Inning Game 15vs. Atlanta (1999-Game 5) Series 58vs. Los Angeles (1988)	HOME RUNS Game 4at St. Louis (2006-Game 4) Series 8vs. St. Louis (2006)	

POSTSEASON

INDIVIDUAL PITCHING SERIES RECORDS

MOST GAM	ES WON
Care	er

3..... Jesse Orosco Series 3.....Jesse Orosco vs. Houston (1986)

MOST GAMES LOST

Career

2...... Sid Fernandez & Kenny Rogers Series

2..... Kenny Rogers vs. Atlanta (1999)

MOST SAVES

Career

3.....Jeurys Familia Series

3.....Jeurys Familia vs. Chicago (2015)

MOST GAMES

Career

8.....Armando Benitez Series

5...... four times, last, Guillermo Mota & Chad Bradford vs. St. Louis (2006)

MOST GAMES STARTED

Career

4......Dwight Gooden

Series

2.....12 times, last, Tom Glavine. John Maine & Oliver Perez vs. St. Louis (2006)

MOST COMPLETE GAMES

1.....six times, last, Mike Hampton vs. St. Louis (2000-Game 5)

Series

1.....six times, last, Mike Hampton vs. St. Louis (2000-Game 5)

MOST INNINGS PITCHED

Career

35.1.....Dwight Gooden Series 18.1..... Dwight Gooden vs. Los Angeles (1988)

Game 10.0.....Dwight Gooden vs. Houston (1986-Game 5)

MOST STRIKEOUTS

Career

29Dwight Gooden **Series** 20 Dwight Gooden vs. LA (1988) Game

13......Tom Seaver at Cincinnati (1973-Game 1)

TFAM PITCHING SFRIFS RFCORDS

FEWEST HITS ALLOWED

Game

2..... at Cincinnati (1973-Game 2) Series

21vs. Chicago (2015)

MOST HITS ALLOWED

Game

14.....vs. St. Louis (2000-Game 3) Series 56vs. St. Louis (2006)

MOST RUNS ALLOWED

Innina 5.....three times, last, at Atlanta first inning (1999-Game 6)

Nine Inning Game

9.....vs. St. Louis (2006-Game 2) Extra Inning Game 10 at Atlanta (1999-Game 6) **Series**

31.....vs. Los Angeles (1988) **FEWEST RUNS ALLOWED**

Series

8...... two times, last, Chicago (2015)

MOST HOME RUNS ALLOWED

Game

3..... at St. Louis (2006-Game 4) **Series**

9.....vs. St. Louis (2006) **MOST STRIKEOUTS**

Game

13 at Cincinnati (1973-Game 1) Extra Inning Game

19vs. Atlanta (1999-Game 5) **Series** 54vs. Los Angeles (1988)

MISCELLANEOUS RECORDS

Consecutive Wins

..........Game 1, 2015 - present Consecutive Losses

(Won, 2-0)

4 Game Seven, 1988 Game Three, 1999

Shutouts

3.....1973-Game Two at Cincinnati (Won, 5-0) 2000-Game Five vs. St. Louis (Won, 7-0) 2006-Game One vs. St. Louis

Extra Inning Games

1973-Game 4 vs. Cincinnati (Lost, 1-2 in 12 innings)

1986-Game 5 at Houston (Won, 2-1 in 12 innings)

1986-Game 6 at Houston (Won, 7-6 in 16 innings)

1988-Game 4 vs. Los Angeles (Lost, 4-5 in 12 innings)

1999-Game 5 vs. Atlanta (Won, 4-3 in 15 innings)

1999-Game 6 at Atlanta (Lost, 9-10 in 11 innings)

ERRORS

Game

3 at St. Louis (2000-Game 1) **Series**

8.....two times, last, vs. Atlanta (1999)

WORLD SERIES RECORDS

INDIVIDUAL BATTING SERIES RECORDS

IIIDI	TIDONE DITTING SERIES RESC	,,,,,,,,,,,,,,,,,,,,,,,,,,,,,,,,,,,,,,,
MOST GAMES PLAYED	MOST HITS	MOST RBI
Career	Career	Career
12Jerry Grote, Cleon Jones & Buddy Harrelson	12Jerry Grote Series	9Gary Carter vs. Boston (1986) Series
Series 7many times, 1973 & 1986	11Rusty Staub vs. Oakland (1973) Game	9Gary Carter vs. Boston (1986) Game
MOST AT-BATS	4 two times, last, Lenny Dykstra, at Boston (1986-Game 3)	5Rusty Staub vs. Oakland (1973-Game 4)
Career 49Jerry Grote	MOST DOUBLES	MOST EXTRA-BASE HITS
Series	Career	Career
32 Felix Millan vs. Oakland (1973) Nine Inning Game	3Cleon Jones Series	4Mike Piazza, Gary Carter, Donn Clendenon & Cleon Jones
5many times	2seven times	Series
Extra Inning Game	Game	4three times, last, Mike Piazza
7three times,	1many times	vs. Yankees (2000)
last, David Wright & Daniel Murphy at Kansas City (2015-Game 1)	MOST TRIPLES Career	Game 3Gary Carter
MOST RUNS	1Don Hahn & Felix Millan	at Boston (1986-Game 4)
Career	Series	MOST STOLEN BASES
7 Cleon Jones	1Don Hahn & Felix Millan	Career
Series	vs. Oakland (1973)	3Darryl Strawberry
6Curtis Granderson	Game	& Mookie Wilson
vs. Kansas City (2015)	1two times, last, Don Hahn	Series
Nine Inning Game	vs. Oakland (1973-Game 5)	3Darryl Strawberry
3Curtis Granderson vs. Kansas City (2015-Game 3)	MOST HOME RUNS	& Mookie Wilson vs. Boston (1986) Game
Extra Inning Gam-e	Career 3Curtis Granderson &	2two times, last, Darryl Strawberry
3Cleon Jones at Oakland (1973-Game 2)	Donn Clendenon	vs. Boston (1986-Game 6)
	Series 3. two times, last, Curtis Granderson	
	vs. Kansas City (2015)	
	Game	
	2 Michael Confoto vs. Kansas City (2015-Game 4) &	
	Gary Carter	
	at Boston (1986-Game 4)	
TEAM BATTING SERIES RECORDS		
RUNS	DOUBLES	HOME RUNS
Game	Game	Game
10at Oakland-12 innings (1973-Game 2)	4vs. Yankees (2000-Game 3) Series	3 at Boston (1986-Game 4) Series
Nine-Inning Game	8three times,	7vs. Boston (1986)

9.....vs. Kansas City (2015-Game 3) vs. Baltimore (1969), vs. Boston (1986), vs. Yankees (2000)

Inning
5.....at Yankees-ninth inning

(2000-Game 2) Series

32.....vs. Boston (1986)

Game
15at Oakland-12 innings
(1973-Game 2)
Nine Inning Game

13.....two times, last, at Boston (1986-Game 3)

Series

66vs. Oakland (1973)

Game		
3 at Boston (1986-Game 4)		
Series		
7vs. Boston (1986)		
RBI		
Game		
9vs. Kansas City (2015-Game 3)		
Series		
29vs. Boston (1986)		

STOLEN BASES

Game 3 at Boston (1986-Game 4	F)	
Series		
7vs. Boston (1986	,)	

TRIPLES

Game

1.....two times, last, vs. Oakland

Series 2.....vs. Oakland (1973)

(1973-Game 5)

POSTSEASON

INDIVIDITAL PITCHING SERIES RECORDS

MOST GAMES WON

Career		
3Jerry Koosman		
Series		
2Jerry Koosman		
vs. Baltimore (1969)		

MOST GAMES LOST

Career

2......Tom Seaver, Jon Matlack & Dwight Gooden Series

2......two times, last, Dwight Gooden vs. Boston (1986)

MOST SAVES

Career	
	Jesse Orosco

2.....

Series 2......Jesse Orosco vs. Boston (1986)

MOST GAMES

Career

5.....three times, last, Addison Reed **Series**

5......three times, last, Addison Reed (Kansas City-2015)

MOST GAMES STARTED

Career

4 Jerry Koosman, Tom Seaver				
Series				
3two times, last, Ron Darling				

(1986 vs. Boston) **MOST COMPLETE GAMES**

Carpor

1...... Tom Seaver & Jerry Koosman

1...... two times, last, Jerry Koosman (1969, Game 5 vs. Baltimore)

MOST INNINGS PITCHED

Career

30.0.....Tom Seaver Series

17.2two times, last, Ron Darling (1986 vs. Boston)

Game

.....Tom Seaver 10.0..... (1969, Game 4 vs. Baltimore)

MOST STRIKEOUTS

Career

27.....Tom Seaver Series 18Tom Seaver (1973 vs. Oakland)

Game 12Tom Seaver

(1973, Game 3 vs. Oakland)

TEAM PITCHING SERIES RECORDS

FEWEST HITS ALLOWED

Game

2..... at Baltimore (1969-Game 2) Sorios 23.....vs. Baltimore (1969)

MOST HITS ALLOWED

Game

18vs. Boston (1986-Game 2) Series 69vs. Boston (1986)

MOST RUNS ALLOWED

Innina 5.....vs. Kansas City-12th inning

(2015-Game 5) Game 9.....vs. Boston (1986-Game 2) **Series**

27.....two times, last, **FEWEST RUNS ALLOWED**

Kansas City (2015)

Series

9.....vs. Baltimore (1969)

MOST HOME RUNS ALLOWED

Game

2.....six times, last, at Kansas City (2015-Game 1) Series 5.....vs. Boston (1986)

MOST STRIKEOUTS

Game

12two times, last, vs. Yankees (2000-Game 3)

Extra Inning Game 15 at Oakland (1973-Game 2)

Series 62vs. Oakland (1973)

MISCELLANEOUS RECORDS

Consecutive Wins 4............ Game 2, 1969-Game 5, 1969

Consecutive Losses 4twice, last, Game 4, 2000-Game 2, 2015

Shutouts

.....two times. 1969-Game 3 vs. Baltimore (Won, 5-0) 1973-Game 5 vs. Oakland (Won, 2-0)

Extra Inning Games

1969-Game 4 vs. Baltimore (Won, 2-1 in 10 innings)

1973-Game 2 at Oakland (Won, 10-7 in 12 innings)

1973-Game 3 vs. Oakland (Lost, 2-3 in 11 innings)

1986-Game 6 vs. Boston (Won, 6-5 in 10 innings)

2000-Game 1 at Yankees (Lost, 3-4 in 12 innings)

2015-Game 1 at Kansas City (Lost, 4-5 in 14 innings)

2015-Game 5 vs. Kansas City (Lost, 2-7 in 12 innings)

ERRORS

Game

3......2000, Game 2 at Yankees Series 101973 vs. Oakland



METS RADIO & TELEVISION



SNY is an Emmy Award winning, multiplatform regional sports network serving approximately eight million homes in

the New York Metropolitan area and 12 million homes accross the country through unparalleled coverage of the New York Mets, Jets and all things New York sports. SNY is the official television home of the New York Mets, televising more than 125 live games each season with exclusive preand post-game programs, plus additional Mets entertainment programming airing throughout the calander year. As the official TV home of the New York Jets, SNY delivers more than 300 hours of exclusive year-round content devoted to Gang Green. SNY is also the official television home of the UConn Huskies men's and women's basketball programs, broadcaasting appromixately 350 hours of UConn programming annually, including more than 20 live games. As New York's leader in local sports television coverage, SNY delivers the most comprehensive access to all of the Tri-State area's professional and collegiate sports teams through five nightly sports and entertainment programs from SNY's state-of-the-art studio located high above the city at 4 World Trade Center in downtown Manhattan. SNY's programming roster also includes classic sports programming, critically acclaimed original entertainment shows, and exclusive interview and magazine programs. Online, SNY.tv is the "go-to" digital communal home for New York sports fans to get succinct, easy-to-read updates, video highlights and features, recaps, news, opinion, rumors, insight and fan reaction on their favorite New York sports teams. Owned by Sterling Entertainment Enterprises, Charter Communications and Comcast, SNY is available to viewers throughout New York, Connecticut, New Jersey, and northeastern Pennsylvania, and nationally on DIRECTV, Verizon FiOS, Comcast Cable, and AT&T U-Verse



New York's PIX11 (Channel 11) is the flagship station of the CW Television Network and home to PIX11's award

winning news. Founded in 1948 and owned by Tribune Broadcasting, a division of Tribune Media, PIX11 enters its 17th season as the over-the air television home of the New York Mets and will broadcast 25 games.



New York's 710, WOR is proud to be the radio flagship for the New York Mets. Home of Len Berman in the Morning (Weekdays 6-10am), WOR features a diverse lineup of

programming including "Mr. New York" Mark Simone (10am-12pm), financial guru Dave Ramsey (9pm-Midnight), and the country's highest-rated talk show hosts, Rush Limbaugh (12-3pm) and Sean Hannity (3-6pm). Pete McCarthy hosts "The WOR Sports Zone,"a year-round sports show that airs before and after every Mets game as well as weeknights from 6-9pm during the Mets' offseason. Led by News Director and morning news anchor Joe Bartlett, WOR's award-winning news team brings you local news updates around the clock. Special features hosted by legendary news Ernie Anastos, home improvement expert Bob Villa, and film critic Joe Neumaier air throughout the week. The station can also be heard at 104.3 FM HD-2 and on iHeart Radio.



In September 2012, ESPN's 1050 AM switched to ESPN Deportes Radio, the first and only Spanish language radio station in New York dedicated to providing sports

content around-the-clock...The Mets agreement adds to the unmatched lineup of play-by-play coverage that includes the Jets, Knicks, Rangers, Dominican baseball, Caribbean World Series, CONMEBOL South American World Cup qualifiers, CONCACAF World Cup qualifiers, Mexican First Division soccer, U.S. National Team friendlies, MLB and MLS...The station offers a variety of local programming dedicated to New York sports fan and is the flagship for the top Rated Morning show; Firma ESPN heard Monday through Friday from 6:00 am – 9:00 am as well as the Nationally Syndicated Jorge Ramos Y Su Banda program.

SNY & PIX 11


GARY COHENSNY & PIX 11

- Gary Cohen, a Queens, NY native enters his 30th season with the New York Mets organization and 13th season as the television voice of the Mets on SNY...He will serve as the play-by-play-announcer for all regular-season SNY produced Mets telecasts in 2018.
- Cohen also participates on SNY's sports and entertainment programs...In addition, he is a contributor to the network's website, www.sny.tv.
- Was one of eight finalists for the 2017 Ford C. Frick Award, presented annually for excellence in baseball broadcasting by the National Baseball Hall of Fame and Museum.
- · Prior to joining SNY, Cohen was a member of the Mets WFAN Radio team for 17 years.
- · Has done play-by-play on national baseball broadcasts for CBS Radio and ESPN Radio.
- Has broadcast play-by-play of the NCAA Basketball Tournament for CBS Radio and Westwood One since 2010...Also served in the same role from 1991-2003.
- Has been the radio voice for Seton Hall University since 2003.
- Was the radio voice of St. John's University basketball from 1995-2002.
- · Did men's and women's hockey play-by-play at the 1992, 1994 and 1998 Winter Olympics for CBS Radio.
- Has also done play-by-play for the New York Rangers.
- Before coming to the Mets, Cohen broadcast minor league baseball for Boston's Pawtucket (AAA) club of the International League (1987-1988), the Durham Bulls (A) of the Carolina League (1986) and Spartanburg Spinners (A) of the South Atlantic League (1983-1984).
- Was the basketball and hockey voice for Providence College in 1988-1989, and broadcast football for Brown University in 1987.
- In addition, he has done play-by-play for various sports at Columbia University, the University of Pennsylvania, University of South Carolina-Spartanburg and Old Dominion University.
- · Was a Dean's List student at Columbia University, where he graduated with a degree in Political Science.
- · Lives in Connecticut with his wife, Lynn.

RON DARLING SNY & PIX 11

Ron Darling enters his 13th season as a game analyst for SNY, where he will work more than 100 spring training and regular season games throughout the 2018 season.

- Is a regular contributor on MLB Network and also serves as an analyst for the TBS Sunday national broadcast.
- Since joining SNY, Darling has won two Emmy Awards for "Best Sports Analyst" in New York (2006 & 2011).
- · Contributes to SNY's sports and entertainment shows and network website, www.sny.tv.
- Prior to joining SNY, served as the color commentator for the Washington Nationals on Mid-Atlantic Sports Network (MASN) for the 2005 season, where he called 150 games.
- Before working at MASN, served as an on-air analyst for Fox Sports Net, and appeared on The Best Damn Sports Show Period, the National Sports Report and Baseball Today...Has also provided analysis for CSTV.
- Spent nine seasons as a starting pitcher for the Mets and was a key member of the 1986 World Championship and 1988 Division Champion teams...He also has the distinction of being the first Mets pitcher to be awarded the Gold Glove Award (1989)...After a short stint with the Montreal Expos, the All-Star pitcher finished his career spending five seasons with the Oakland Athletics.
- During his 13-year career, he amassed a 136-116 win-loss record, including 1,590 strikeouts and a 3.87 ERA.
- Darling was born in Honolulu, HI and attended Yale University where he was a two-time All-American, leading the Bulldogs to two Ivy League titles...He currently resides with his family in Manhattan.



KFITH HFRNANNF7

SNY & PIX 11

- Keith Hernandez begins his 13th season as a game analyst on SNY's Mets telecasts...He will call more than 100 spring training and regular season games throughout 2018...Has been with the organization's broadcast team since 1999.
- Participates on SNY's sports and entertainment programs and is a contributor to SNY's website, www.sny.tv.
- Hernandez is a three-time Emmy Award winner for "Best Sports Analyst" in New York for his work on SNY (2009, 2012, 2015).
- Returned to the Mets organization in 1999, assisting the club in spring training and broadcasting games on television.
- Worked for FOX during the 2017 postseason.
- Was a member of the 1986 World Champions...Hit .310 with 34 doubles, 13 home runs and 83 RBI that season...Had a key two-run single in Game 7 of the World Series vs. Boston...Also a member of the 1988 National League Eastern Division champions.
- On May 6, 1987, his teammates elected him the first captain in Mets history.
- Named to five National League All-Star teams (1979, 1980, 1984, 1986, 1987).
- · Earned 11-consecutive Gold Gloves from 1978-1988...Led the NL in fielding twice (1985 and 1986).
- Ranks second on the Mets all-time list in batting average (.297), ninth in RBI (468), and third with a .387 on-base percentage.
- · Inducted into the Mets Hall of Fame in 1997.
- · Acquired by the Mets on June 15, 1983 from St. Louis in exchange for pitchers Neil Allen and Rick Ownbey.
- Named 1979 co-MVP of the National League along with Pittsburgh's Willie Stargell in the closest vote in league history...Led the NL in batting average (.344), runs scored (116) and doubles (48).
- Played with the Cardinals from 1974 until he was traded to the Mets...Batted .299 with 33 doubles, six triples, seven home runs, and 94 RBI in 1982 to help St. Louis win the World Series.
- Spent 17 years in the majors with the Mets, Cardinals and Indians from 1974-1990...Compiled a .296 batting average, with 2,182 hits, 426 doubles, 60 triples, 162 home runs and 1,071 RBI.
- · Hernandez splits time between homes in Sag Harbor and Florida.

RALPH KINER





The Mets honored legendary original Met Ralph Kiner throughout the 2014 season after he passed away on February 6, 2014 at age 91. He was one of the most beloved figures in franchise history, announcing games on television and radio for 52 years. He educated and entertained generations of Mets fans, and his post-game show "Kiner's Korner" was an integral part of Mets lore. Kiner joined the Mets broadcast booth in 1962 after a 10-year Hall of Fame playing career with the Pirates. He was inducted into the Mets



Hall of Fame in 1984. The Ralph Kiner Television Booth was dedicated on August 16, 2002 during the Mets 40th Anniversary celebration at Shea Stadium. The Mets television booth at Citi Field bears Kiner's name. A plaque on the leftfield wall at Citi Field reads "Ralph Kiner 1922-2014"

STEVE GELBS

SNY & PIX 11

- Steve Gelbs enters his fourth full season as the Mets field reporter for all SNY produced Mets telecasts...Gelbs joined SNY in 2013 as an anchor and sports reporter contributing to the network's sports and entertainment news shows.
- Prior to joining SNY, spent a year and a half at MSG Network where he served as a host of the "MSG 150" during Knicks and Rangers telecasts.
- Prior to MSG Network, he spent four years at MSG Varsity where he was
 utilized in a number of different capacities including anchor, host, feature &
 sideline reporter, play-by-play announcer and color commentator.
- · Nominated for four New York Emmys, including "Sports Anchor of the Year" in 2012.
- In 2009 he won the Syracuse Press Club Award for "Best Radio Sports Feature."
- Graduated with a B.A. in Broadcast Journalism from Syracuse University's Newhouse School of Public Communications.
- · Steve currently resides in Brooklyn with his wife, Julie.

NFI SON FIGUEROA

SNY

- Nelson Figueroa begins his fourth season as a studio analyst for Mets Preand Post-Game on SNY.
- Worked as an analyst for MLB Network's studio coverage in 2014.
- Pitched in Taiwain for the Uni-President 7-Eleven Lions in 2013 and 2014.
- Drafted by the Mets in the 30th round of the 1995 Major League Draft out of Brandeis University.
- Pitched for six teams over a nine-year major league career...Made his debut in 2000 with Arizona before also playing for Philadelphia, Milwaukee, Pittsburgh, Houston and the Mets... Went 20-35 with a career 4.55 ERA (252 earned runs/499.0 innings) in 145 games, 65 starts...Was 6-11 with a 4.28 ERA (55 earned runs/115.2 innings) in 32 games, 16 starts for the Mets in 2008 and 2009.
- Finished his MLB career in 2011 with Houston.
- · Was inducted into the Brandeis Athletics Hall of Fame in 2015.
- Held his inaugural Nelson Figueroa Charity Bowling event on January 16, 2017 to raise money for Chai Lifeline, an international support network for families of children battling childhood illness.
- Walked 13.1 miles on January 29, 2017 in the Miami Marathon alongside Team Peri in support of Peri Finkelstein and her 1MileStrong initiative.
- · Nelson currently resides in New Jersey with his wife and daughter.



PUBLIC ADDRESS ANNOUNCERS



	4000 4 . 4000
Jack E. Lee	(1962-August, 1966)
Dan Reilly	(two homestands in 1966)
Jack Lightcap	(1966-1970)
Loren Matthews	(1970-1976)
Jack Franchetti	(1977-1987)
Pete Larkin	(1988-1993)
Don & Doug Gould	(1994)
Del DeMontreaux	(1995-1999)
Roger Luce	
ALEX ANTHONY	(2003-present)

WOR RADIO

HOWIE ROSE

- Howie Rose took over for legendary announcer Bob Murphy, calling play-byplay full time on Mets' radio broadcasts in 2004...Became the lead play-by-play voice in 2006.
- Received the Queens College Athletics Hall of Fame's Madden Award on October 14, 2016...The award is given annually and recognizes an outstanding former student who excelled in athletics or contributed to the professional field of sports.
- Was awarded the Esurance MLB Award for Best Radio Call in 2015.
- Worked eight years as a Mets play-by-play announcer for Fox Sports New York/MSG from 1996 through 2003.
- Was the play-by-play announcer for the New York Islanders on Fox Sports New York from 1995-2016.
- · His first book, "Put It in the Book" was released on March 1, 2013.
- Inducted into the National Jewish Sports Hall of Fame and Museum on April 22, 2012 alongside longtime Mets employee, the late Arthur Richman.
- Received the Broadcast Media Award from the Nassau County Sports Commission in 2002.
- Broadcast numerous Mets games on WFAN Radio during the 2001, 2002 and 2003 seasons.
- Was nominated for an Emmy Award in 1997 and 2008 for his work as a play-by-play broadcaster and along with the entire FSNY crew, won a New York Emmy Award for their coverage of the Islanders 1998-1999 season...Won his second Emmy Award with the FSNY Islanders crew in March, 2004.
- In 1994 and 1995, he was the pre- and post-game host for Mets games on WFAN Radio...Also that year, did play-by-play for select games with Bob Murphy, Gary Cohen and Gary Thorne.
- Was with WFAN Radio from July 1, 1987 (the date of the conversion to an all-sports format) until October. 1995.
- Started his career in 1977 with WHN Radio (which became WFAN)...Returned in 1987 to host "Mets Extra" and the pre-game show until 1991.
- Worked as a play-by-play broadcaster for New York Rangers games on WFAN from 1989-1995, including their Stanley Cup Championship season of 1993-1994.
- Won the 1995 Dick Young Award from the New York Baseball Scouts for service to baseball within the media
- Won the New York State Sports Broadcasters Award for play-by-play work during the 1994 Stanley Cup Playoffs.
- In January, 1994, he announced his second straight National Hockey League All-Star Game for the NHL Radio Network.
- Called the 1993 Stanley Cup Finals for the NHL Radio Network.
- Before joining WFAN, the Queens, NY native was a sportscaster for WCBS Radio and the NBC Radio Network...Broadcaster for LIU basketball and soccer on WNYE TV in 1986.
- Broke into broadcasting as one of the original voices of SportsPhone in 1975.
- · Graduated from Cardozo High School in Bayside, Queens and Queens College.
- Rose lives with his wife, Barbara, on Long Island with their daughters, Alyssa and Chelsea...Alyssa has performed on the ABC Soap Opera "One Life To Live."



JOSH LEWIN

- Josh Lewin, a versatile announcer who has broadcast baseball, football and hockey on the club and national level since 1995, enters his seventh season as an announcer on Mets radio broadcasts.
- From 2005 to 2016 was the radio play-by-play voice for the San Diego Chargers.
- Just completed his second year as the radio play-by-play voice of UCLA football and basketball.
- Between 2002-2010 was the television play-by-play broadcaster for the Texas Rangers.
- Performed television play-by-play on Fox's national Game of the Week package between 1996-2011...Has broadcast American League Division Series and National League Division Series games for Fox and also has performed as a "dugout reporter" in the American League Championship Series and National League Championship Series.
- Called Detroit Tigers games on Fox Sports Net Detroit from 1998-2001.
- Previously a member of the Chicago Cubs WGN-TV broadcast team and did radio games for the Baltimore Orioles in 1995 and 1996.
- Has worked other events for Fox and Fox Sports Net, including National Football League and National Hockey League telecasts, Conference USA football games, CCHA hockey contests and college basketball telecasts.
- Has done Dallas Stars broadcasts and has announced games for the Southern Methodist University men's basketball team and Michigan State University basketball.
- Also worked college football and basketball for both Big10 Network and Pac12 Network during current off-seasons
- He began his career at the age of 16 with the Rochester Red Wings, the Baltimore Orioles Triple-A
 affiliate in the International League...In 1994, Lewin was the sports director at the Orioles flagship
 station, WBAL.
- A 1990 graduate of Northwestern, Josh has written three baseball books, "Getting in the Game,"
 "You Never Forget Your First" and "Ballgame!"
- · Has a wife, Stacy, and two children, Kelsey and Coby.
- As a musician, has performed in popular Dallas-based cover band, Independent George, and as a solo pianist/lounge singer in both Dallas and New York.

BOB MURPHY

The Bob Murphy Radio Booth was dedicated on August 17, 2002 during the Mets 40th Anniversary celebration at Shea Stadium. The Mets radio booth at Citi Field bears Murphy's name, honoring the legend. The Hall of Fame Mets announcer passed away on August 3, 2004, after a battle with lung cancer. He capped off a brilliant 50-year major league career when he announced his retirement at the end of the 2003 season. Murphy had been with the Mets since the team's inception in 1962 after broadcasting for the Boston Red Sox (1954-1959) and Baltimore Orioles (1960-1961). From 1962-1978, Ralph Kiner, Lindsey Nelson and Murphy



handled the broadcast duties

in the radio and television booths. Bob moved strictly into his home away from home, the radio booth in 1981. Murphy was elected into the Mets Hall of Fame in 1984 and his prestigious career was crowned when he was honored with the National Baseball Hall of Fame. Fame's Ford C. Frick Award in 1994.



WOR RADIO

WAYNE RANDAZZO

- Wayne Randazzo is in his fourth season as the pre-game and post-game show host on 710 WOR, while also serving as the team's fill-in announcer when Howie or Josh are on assignment.
- Came to New York from Chicago where he worked at CBS Radio with WSCR-AM and WBBM-AM as an anchor and talk show host while also hosting pre and post-game shows for the Chicago White Sox.
- Has also worked as a play-by-play announcer, including national television work with ESPN, FS1, Big Ten Network and MLB Network.
- Also broadcasts college football and the NFL on Sports USA Radio.
- Spent seven seasons calling minor league games for the Mobile BayBears (AA) of the Southern League and Kane County Cougars (A) of the Midwest League.
- · Has a wife, Meghan, and one daughter, Jasmine.

CHRIS MAIKNWSKI

- Chris Majkowski enters his 26th season as the producer-engineer for the Mets...Will enter the 2018 season having engineered 3,921 consecutive games dating to August 8, 1993.
- Also works with the New York Giants, New York Knicks, New York Rangers and St. John's University.
- Worked the 2000 and 2015 World Series as well as the 1999 NBA Finals, 2014 Stanley Cup Final and three Super Bowls.
- Graduated from Fordham University in 1989 where he worked for Fordham's radio station, WFUV.
- · Continues to do the public address for football and basketball games at Rose Hill.
- Raised on Long Island in Albertson, NY.





NINE FOR NINE

The Mets' club record for the most hits in consecutive official at-bats is nine, first set by Jose Vizcaino in 1996 and then tied by John Olerud in 1999. Vizcaino's streak began on April 23 with a double against the Reds at Shea. In Jose's next plate appearance, he sacrificed. After that, he hit two singles, a double, two more singles, another double, a single, a triple and then struck out in the ninth inning against Jeff Parrett to end the streak on April 25 at St. Louis.

In 1999, Olerud tied the club record with nine consecutive hits, from his final at-bat on September 16 at Houston to September 20 vs. Florida. The streak came to an end when he grounded to second in the third inning of the Mets' September 22 contest vs. Montreal.

Olerud tied a National League record with his first-inning walk on September 22 vs. Montreal, reaching base 15 straight times dating back to a single in his final at-bat on September 16th at Houston. Barry Bonds reached base 15 straight times from August 31-September 4, 2004 (9-9 with six walks).

JUAN ALICEA

- Juan Alicea has been with the Mets since 1969 in a variety of scouting, community relations, and broadcasting positions.
- · Scouted Lee Mazzilli and Nino Espinosa, who signed and played for the Mets.
- As Hispanic Broadcast Coordinator, has been involved with many of the Mets' successful marketing and public relations initiatives in the community... Continues to provide assistance and advice in his area of expertise as needed.
- Has been a broadcaster for the Mets Spanish Network since 1982 and also serves as the Director and Production Coordinator for radio and SAP broadcasts.
- Was a member of the broadcasting team for the International Spanish Network, which carried the Mets 1986 and 1988 postseason play throughout the United States and Latin America.

MAX PEREZ JIMENEZ

- Max Perez Jimenez joined the Mets Spanish Broadcast team in 2005.
- In 2016, was recognized in Santiago de los Caballeros with the Ciudad Corazon voice and talent award given out by the announcers of Santiago, DR...Was also awarded the 2016 Acroarte Award in New York, a recognition from the association of music and art critics for his work as a sports announcer and voice of the New York Mets.
- He is the New York Mets play-by-play voice en Español...Has also served as the play-by-play voice of the Brooklyn Nets in Spanish.
 Has broadcast MLB postseason action for ESPN Spanish radio since 2009.
- Began his career in the Dominican Republic in 1974 as program manager and news/sports announcer.
- From 1983-1986, he participated in the Mets Spanish Broadcast as assistant producer, analyst and play-by-play broadcaster.
- Since 1992, he has been the production manager and sports and news announcer at WADO 1280 AM.

NESTOR ROSARIO

- Nestor Rosario begins his eighth season as a backup broadcaster on the Mets' Spanish radio team...Joined the broadcasts in 2011, announcing 16 games...Has increased his appearances and began filling in regularly in 2012.
- In addition to his backup role for the Mets, he announces the Dominican Winter League on ESPN 1050 AM.
- Began his broadcast career on sports radio in the Dominican Republic in 1992 and continued through 1997.
- In 1998, he joined the television broadcast for the Gigantes del Cibao baseball club of the Dominican Professional Baseball League and remained with them until 2005 before coming to the U.S. to pursue his professional baseball broadcasting career.



	METS ON HOLIDAYS
Easter	
Memorial Day	26-30
Mother's Day	29-30
Father's Day	29-34
Independence Day	30-36
Labor Day	26-35
,	

ON THE AIR

ANNOUNCERS VFARS **ANNOUNCERS** VFARS 1962-73 **RADIO & TV:** 1987 RADIO: Ralph Kiner, Bob Murphy, Lindsey Nelson Bob Murphy, Gary Thorne **SPANISH RADIO:** SPANISH RADIO: Miguel Angel Torres, Salomon Volpe Billy Berroa, Armando Talavera, Juan Alicea TV: 1974-78 **RADIO & TV:** Ralph Kiner, Tim McCarver, Steve Zabriskie, Ralph Kiner, Bob Murphy, Lindsey Nelson Rusty Staub SPANISH RADIO: CABLE TV: Juan Vene, Jose Valdivielso, Buck Canel Kiner, McCarver, Staub, Fran Healy 1979 **RADIO & TV:** 1922 RADIO: Ralph Kiner, Bob Murphy, Steve Albert Bob Murphy, Gary Thorne **SPANISH RADIO:** SPANISH RADIO: Juan Vene, Jose Valdivielso, Buck Canel Billy Berroa, Armando Talavera, Juan Alicea TV: 1980 RADIO & TV: Ralph Kiner, Tim McCarver, Steve Zabriskie, Ralph Kiner, Bob Murphy, Steve Albert Rusty Staub **SPANISH RADIO:** CABLE TV: Juan Vene, Jose Valdivielso, Buck Canel Kiner, McCarver, Fran Healy CABLE TV: Art Shamsky, Bob Goldsholl 1989 Bob Murphy, Gary Cohen 1981 SPANISH RADIO: Ralph Kiner, Bob Murphy, Steve Albert, Art Billy Berroa, Armando Talavera, Juan Alicea Shamsky TV: SPANISH RADIO: Ralph Kiner, Tim McCarver, Steve Zabriskie Juan Vene, Jose Valdivielso, Buck Canel CABLE TV: TV: Kiner, Fran Healy, Rusty Staub Kiner, Murphy, Albert CABLE TV: 1990-91 RADIO: Kiner, Murphy, Albert, Shamsky Bob Murphy, Gary Cohen SPANISH RADIO: 1982 RADIO: Billy Berroa, Renato Morffi, Armando Bob Murphy, Steve LaMar Talavera, Juan Alicea **SPANISH RADIO:** TV: Juan Vene, Juan Alicea Ralph Kiner, Tim McCarver TV & CABLE TV: CABLE TV: Ralph Kiner, Lorn Brown Kiner, Fran Healy, Rusty Staub 1983 RADIO: 1992-93 Bob Murphy, Steve LaMar Bob Murphy, Gary Cohen, Todd Kalas SPANISH RADIO: SPANISH RADIO: Oscar Polo, Juan Alicea, Max Perez Jimenez Billy Berroa, Renato Morffi, Armando TV: Talavera, Juan Alicea Ralph Kiner, Tim McCarver, Steve Zabriskie TV: CABLE TV: Ralph Kiner, Tim McCarver Kiner, McCarver, Bud Harrelson CABLE TV: 1984 RADIO: Kiner, Fran Healy, Rusty Staub Bob Murphy, Steve LaMar **SPANISH RADIO:** 1994-95 Bob Murphy, Gary Cohen, Howie Rose Oscar Polo, Juan Alicea, Max Perez Jimenez **SPANISH RADIO:** TV: Juan Alicea, Renato Morffi Ralph Kiner, Tim McCarver, Steve Zabriskie TV: CABLE TV: Ralph Kiner, Tim McCarver, Gary Thorne Kiner, McCarver, Fran Healy CABLE TV: 1985 RADIO: Kiner, Fran Healy, Rusty Staub Bob Murphy, Gary Thorne 1996 RADIO: SPANISH RADIO: Bob Murphy, Gary Cohen, Ed Coleman Oscar Polo, Juan Alicea, Max Perez Jimenez **SPANISH RADIO:** TV: Juan Alicea, Billy Berroa Ralph Kiner, Tim McCarver, Steve Zabriskie CABLE TV: Ralph Kiner, Tim McCarver, Gary Thorne Kiner, McCarver, Fran Healy CABLE TV: 1986 RADIO: Kiner, Howie Rose, Fran Healy, Matt Loughlin Bob Murphy, Gary Thorne 1997-98 SPANISH RADIO: Bob Murphy, Gary Cohen, Ed Coleman **SPANISH RADIO:** Oscar Polo, Juan Alicea, Max Perez Jimenez TV: Juan Alicea, Billy Berroa Ralph Kiner, Tim McCarver, Steve Zabriskie, TV. Rusty Staub

CABLE TV:

Kiner, McCarver, Staub, Fran Healy

Ralph Kiner, Tim McCarver, Gary Thorne

Kiner, Howie Rose, Fran Healy, Matt Loughlin

CABLE TV:

ON THE AIR YFARS ANNOUNCERS ANNOUNCERS YFARS 1999-01 BADIO: 2007 BADIO: Bob Murphy, Gary Cohen, Ed Coleman Howie Rose, Tom McCarthy, Ed Coleman SPANISH RADIO: SPANISH RADIO: Juan Alicea, Billy Berroa Juan Alicea, Billy Berroa, Max Perez Jimenez TV: TV: Tom Seaver, Gary Thorne, Keith Hernandez Gary Cohen, Ron Darling, Keith Hernandez, Ralph Kiner, Kevin Burkhardt CABLE TV: Ralph Kiner, Howie Rose, Fran Healy, Matt Loughlin Cohen, Darling, Hernandez, Kiner, Burkhardt 2002 RADIO: 2008-09 RADIO: Bob Murphy, Gary Cohen, Ed Coleman, Howie Rose, Wayne Hagin, Ed Coleman Ted Robinson SPANISH RADIO: SPANISH RADIO: Juan Alicea, Max Perez Jimenez Juan Alicea, Billy Berroa Gary Cohen, Ron Darling, Keith Hernandez, TV: Tom Seaver, Gary Thorne Ralph Kiner, Kevin Burkhardt CABLE TV: CABLE TV: Ralph Kiner, Howie Rose, Fran Healy, Cohen, Darling, Hernandez, Kiner, Burkhardt Matt Loughlin, Robinson, Keith Hernandez 2010-11 RADIO: 2003 Howie Rose, Wayne Hagin, Ed Coleman SPANISH BROADCAST: Bob Murphy, Gary Cohen, Ted Robinson, Howie Rose, Ed Coleman Juan Alicea, Max Perez Jimenez **SPANISH RADIO:** Juan Alicea, Billy Berroa Gary Cohen, Ron Darling, Keith Hernandez, Ralph Kiner, Kevin Burkhardt Tom Seaver, Dave O'Brien, Ralph Kiner, CABLE TV: Keith Hernandez Cohen, Darling, Hernandez, Kiner, Burkhardt CABLE TV: 2012-13 RADIO: Fran Healy, Robinson, Hernandez, Kiner, Howie Rose, Josh Lewin, Ed Coleman Rose, Matt Loughlin SPANISH BROADCAST: 2004 RADIO: Juan Alicea, Max Perez Jimenez, Nestor Gary Cohen, Howie Rose, Ed Coleman Rosario **SPANISH RADIO:** TV: Juan Alicea, Billy Berroa Gary Cohen, Ron Darling, Keith Hernandez, TV: Ralph Kiner, Kevin Burkhardt Tom Seaver, Dave O'Brien, Ralph Kiner, Keith CABLE TV: Hernandez Cohen, Darling, Hernandez, Kiner, Burkhardt CABLE TV: 2014 Fran Healy, Ted Robinson, Hernandez, Kiner, Howie Rose, Josh Lewin Matt Loughlin SPANISH BROADCAST: 2005 RADIO: Juan Alicea, Max Perez Jimenez, Nestor Gary Cohen, Howie Rose, Ed Coleman Rosario **SPANISH RADIO:** TV: Juan Alicea, Billy Berroa, Max Perez Jimenez Gary Cohen, Ron Darling, Keith Hernandez. Kevin Burkhardt

Tom Seaver, Dave O'Brien, Ralph Kiner, Keith Hernandez

CABLE TV:

Fran Healy, Ted Robinson, Hernandez, Kiner,

Matt Loughlin

2006 RADIO:

Howie Rose, Tom McCarthy, Ed Coleman **SPANISH RADIO:**

Juan Alicea, Billy Berroa

Gary Cohen, Ron Darling, Keith Hernandez,

Ralph Kiner, Chris Cotter

CABLE TV:

Cohen, Darling, Hernandez, Kiner, Cotter

CABLE TV:

Cohen, Darling, Hernandez, Burkhardt

2015-18

Howie Rose, Josh Lewin, Wayne Randazzo

SPANISH BROADCAST:

Juan Alicea, Max Perez Jimenez, Nestor

Rosario TV:

Gary Cohen, Ron Darling, Keith Hernandez,

Steve Gelbs

CABLE TV:

Cohen, Darling, Hernandez, Gelbs

FLAGSHIP RADIO STATION: WABC 770 (1962-1963); WJRZ 970 (1967-1971); WNEW 1130 (1975-1977); WHN 1050 (1964-1966, 1972-1974, 1983-1987); WMCA 570 (1978-1982); WFAN 1050 (1987-1988); WFAN 101.9/660 (1989-2013): WOR (2014-present)

FLAGSHIP SPANISH RADIO STATION: WHOM 1480 (1962-1974); VENE INTERNATIONAL NETWORK (1975-1981); WBNX 1380 (1982); WKDM 1380 (1983-1986); WJIT 1480 (1987-1989); WSKQ 620 (1990-1996); WADO 1280 (1997-2009); WQBU 92.7 (2010-2012); 1050 ESPN Deportes (2013-present)

FLAGSHIP TV STATION: WWOR-TV 9 (1962-1998); WPIX-TV (1999-2006); CW-11 (2006-2008); PIX-11 (2009-present)

FLAGSHIP CABLE TV STATION: SportsChannel (1982-1997); Fox Sports New York (1998-2005); SportsNet New York (2006-present)

FIRST DATA FIELD

525 Northwest Peacock Boulevard • Port St. Lucie, FL 34986 (772) 871-2100 • Tickets (772) 871-2115

EST. 1988 • CAPACITY 7,000



Constructed in 1988, First Data Field is the spring training home of the New York Mets, as well as the home to the St. Lucie Mets (A) of the Florida State League and the Gulf Coast Mets rookie league team. Originally named Thomas J. White Stadium in honor of the man whose development company built and secured financing for the stadium project, which was the anchor of White's 4,614-acre masterplanned St. Lucie West community. Thomas J. White Stadium opened on March 5, 1988.

The Mets moved their spring training home to Port St. Lucie in 1988 after being located in St. Petersburg from 1962-1987.

The ballpark underwent its biggest "improvement program" following spring training in 2003. The \$10 million that was spent modified, enhanced and expanded the stadium, which was renamed First Data Field upon the completion of the renovations

First Data Field received several new features in 2012. The rightfield bleacher was replaced with 500 field-level seats, highlighted by an outdoor bar and grill similar to the third-base side Tiki Bar.

The rightfield section was also connected to the outfield grass berm area for easy access throughout the facility. The scoreboard was upgraded to include a larger screen and now replays highlights in HD. Beyond the stadium gates stands an eight-foot tall sculpture that features a piece of steel that was originally part of the World Trade Center. The sculpture also displays the date 9-11-01 on the piece of steel which rests between two twin towers.

The stadium's newest addition is the Barwis Methods gym, added in 2014 underneath the rightfield stands. The world-class facility features Barwis Methods trainers, programs, equipment and more and is quickly becoming recognized as the most desired training facility in the south for professional and elite athletes of all sports. It is open to the public. For more information please call 772-871-2123.

The stadium has a seating capacity of 7,000 and is available for baseball tournaments, concerts, festivals and much more.



Barwis Methods gym at First Data Field

2018 SPRING TRAINING SCHEDULE

Date	Day	Opponent	Location	Time	TV	Radio
2/23	Friday	Atlanta Braves	Port St. Lucie	1:10 P.M.	SNY	WOR
2/24	Saturday	St. Louis Cardinals	Port St. Lucie	1:10 P.M.	WPIX	
2/25	Sunday	Miami Marlins	Port St. Lucie	1:10 P.M.	SNY	WOR
2/26	Monday	Houston Astros	West Palm Beach	1:05 P.M		WOR
2/27	Tuesday	Houston Astros	Port St. Lucie	1:10 P.M.	SNY	
2/28	Wednesday	Atlanta Braves	Disney	1:05 P.M.		
3/1	Thursday	Miami Marlins	Port St. Lucie	1:10 P.M.	SNY	
3/2	Friday	Washington Nationals (SS)	Port St. Lucie	1:10 P.M.		
	Friday	Houston Astros (SS)	West Palm Beach	6:05 P.M.		WOR
3/3	Saturday	Miami Marlins	Jupiter	1:05 P.M.		WOR
3/4	Sunday	Washington Nationals	Port St. Lucie	1:10 P.M.	WPIX	WOR
3/5	Monday	Detroit Tigers	Port St. Lucie	1:10 P.M.	SNY	
3/6	Tuesday	Houston Astros	Port St. Lucie	1:10 P.M.	SNY	
3/7	Wednesday	New York Yankees	Port St. Lucie	1:10 P.M.	SNY	WOR
3/8	Thursday	Washington Nationals	West Palm Beach	1:05 P.M.		
3/9	Friday	Detroit Tigers	Lakeland	1:05 P.M.		
3/10	Saturday	New York Yankees	Tampa	1:05 P.M.		ESPND
3/11	Sunday	Houston Astros	Port St. Lucie	1:10 P.M.	WPIX	WOR
3/12	Monday	Off Day				
3/13	Tuesday	Houston Astros (SS)	Port St. Lucie	1:10 P.M.		
	Tuesday	Washington Nationals (SS)	West Palm Beach	7:05 P.M.		WOR
3/14	Wednesday	Miami Marlins	Jupiter	1:05 P.M.		WOR
3/15	Thursday	Miami Marlins	Port St. Lucie	1:10 P.M.	SNY	
3/16	Friday	Baltimore Orioles	Port St. Lucie	1:10 P.M.	SNY	
3/17	Saturday	Washington Nationals	West Palm Beach	1:05 P.M.		WOR
3/18	Sunday	Baltimore Orioles	Sarasota	1:05 P.M.		
3/19	Monday	Houston Astros	West Palm Beach	1:05 P.M.		WOR
3/20	Tuesday	St. Louis Cardinals	Jupiter	1:05 P.M.		WOR
3/21	Wednesday	Off Day				
3/22	Thursday	Washington Nationals	Port St. Lucie	6:10 P.M.	SNY	WOR
3/23	Friday	St. Louis Cardinals	Port St. Lucie	1:10 P.M.	SNY	WOR
3/24	Saturday	St. Louis Cardinals	Jupiter	1:05 P.M.		
3/25	Sunday	Miami Marlins	Port St. Lucie	1:10 P.M.	WPIX	ESPND

WOR - Games can be heard on WOR (710 AM)

SNY - Games can be seen on SportsNet New York

PIX11 - Games can be seen on PIX11 (Channel 11)

ESPN - Game can be seen on ESPN

ESPND - Games can be heard on ESPN Deportes (1050 AM)

All times are Eastern Standard Time.

ALL-TIME SPRING TRAINING RECORDS

Year	W-L-T	Pct.	Year	W-L-T	Pct.	Year	W-L-T	Pct.
1962	12-15	444	1981	13-11	542	2000	14-12	538
1963	15-12	556	1982	10-14	417	2001	18-10	643
1964	10-17	370	1983	11-12	478	2002	12-19-1	387
1965	11-15	423	1984	13-11	542	2003	16-14-2	533
1966	14-10	583	1985	13-12	520	2004	13-20-1	394
1967	13-13	500	1986	13-13	500	2005	17-11-2	607
1968	9-18	333	1987	12-14	462	2006	16-14-1	533
1969	14-10	583	1988	19-10	655	2007	12-21-1	353
1970	13-12	520	1989	12-18	400	2008	20-11-1	645
1971	15-12	556	1990	8-5	615	2009	18-15-1	529
1972	15-8	652	1991	15-14	517	2010	14-16	467
1973	11-13	458	1992	15-15	500	2011	17-15-2	531
1974	11-13	458	1993	15-14	517	2012	9-20-2	310
1975	8-18	308	1994	21-13	618	2013	15-15	500
1976	4-11	267	1995	17-20	459	2014	14-16-2	467
1977	11-14	440	1996	16-12	571	2015	19-12-2	613
1978	10-15	400	1997	10-15	400	2016	8-17-5	320
1979	10-13	435	1998	19-11	633	2017	15-17-3	429
1980	5-11	313	1999	15-16	484	TOTALS	745-775-26	.482

METS BEAT WRITERS

In addition to SNY's Steve Gelbs and WOR's Wayne Randazzo, the Mets have seven reporters who will travel with the team during the 2018 season...There are five writers representing daily New York and New Jersey area papers, in addition to writers from MLB.com, ESPNNewYork.com and WFAN radio's beat reporter.



KRISTIE ACKERT New York Daily News



ED COLEMAN WFAN



TONY DICOMO MLB.com



MATT EHALT Bergen Record



ABBEY MASTRACCO

NJ Advance Media



MIKE PUMA New York Post



JAMES WAGNER
New York Times

CITI FIELD DIAGRAM



- Netting at Front of Section 8 ft
- Netting at Front of Section 30 ft

STERLING LEVEL

- Delta Platinum (Rows 1-2)
- Delta Gold (Rows 3-8)
- Delta Silver (Rows 9 & higher)
- Delta Sky Deck
- Sterling Suites

FIELD LEVEL

- Metropolitan Platinum (Rows 1-2)
- Metropolitan Gold (Rows 3-6)
- Metropolitan Silver (Rows 7-12)
- Metropolitan Bronze (Rows 13-22)
- Metropolitan Box (Rows 23-31)
- Hyundai Club

FIELD LEVEL

- Field Gold (Rows A & B)
- Field Silver (Rows C-E, 1-6)
- Field Box (Rows 7-34) / Metropolitan Wheelchair
- Baseline Gold (Rows A-E)
- Baseline Silver
- Baseline Box
- Field Reserved
- Big Apple Reserved
- Citi Pavilion
 - Honda Clubhouse
- M&M'S Seats

PORSCHE SUITES

- Porsche Suites
 - Porsche Party Suites

EXCELSIOR LEVEL

- Excelsior Gold
- Excelsior Box
- **Bud Light Landing**
 - Coca-Cola Corner

PROMENADE LEVEL

- Promenade Gold
- Promenade Box
- Promenade Infield
- Promenade Reserved
- Promenade Outfield

FILLER INDEX

FIELDING

Fielding Bests	418
Love That Glove	
Most Games Played by Position	192
Outfield Assist Leaders	
Triple Plays	418
HIETODY	
HISTORY	
108 Club	.406
1-0 Games	
2017 Mets Draft Picks	
40th Anniversary Team	
All-Time Mets Coaches	67
Best Homestands	
Best Postseason Records	
Best Record After	
Best Road Trips	
Biggest Blown Leads	
Biggest Comebacks	
Bob Murphy	
Clinching Dates	
Expansion Mets	
Family	
First-Round Picks	
General Managers	
Last Trade With	
Logo	
Managers	
Marathons in Mets History	
Mets Hall-of-Fame	
Mets Who Played for the Yankees	
Milestone Wins	
Murphy Award Winners	
Never Too Young	
Ownership	18
Presidents	
Ralph Kiner	
Record on Holidays	475
The Name is Mets	
Tie Games	
Two Stadium Doubleheaders	
Vs. Yankees	
Webster Award Winners	
Winning/Losing Streaks	
Worst Homestands	
Worst Road Trips	
Yankee-Met Deals	.408

HITTING

30-30 Club	194
00 or more RBI in a season	
All-Time Home Run/RBI Leaders by Position	
Big Innings	
Five-Hit Games	
Hit for the Cycle	
Hitting Streaks	
ast Time Mets Scored	
line for Nine	
Most Hits by a Mets Pitcher	
Most Runs Scored by Inning	
Pitchers' Batting Records	
Reyes in the Record Books	
Six-Hit Games	
When Was the Last Time	412-413
IOME RUNS	
-0 Wins by a Home Run	
-0 Losses by a Home Run	362
All-Time Inside-the-Park Home Runs	
All-Time Grand Slam Leaders	416
From Both Sides	
Home Run in First At-Bat as a Met	
Milestone Home Runs in Mets History	
Most Home Runs by Mets Opponent	
ast Six Home Runs by Mets pitchers	
Pitcher Grand Slams	
hree Home Runs vs. Mets	402
<i>N</i> ISCELLANEOUS	
Dominican Baseball Academy	232
Ooubleheaders vs. Opponents	
Meet the Mets Song	
Mets Connection to Japan	
Pre-Game Timetable	
Public Address Announcers	
PINCH-HITTING	
Career Pinch-Hit Home Run Leaders	415
n a Pinch	148
PITCHING	
Almost Perfect	
Best Postseason ERA	
First Batter Faced	
Four Strikeouts in an Inning	
ndividual Scoreless Streaks	
ast Time Mets Allowed	
ast Time A Mets Pitcher	
eam Longest Scoreless Streaks	
Most Home Runs Surrendered by a Mets Pitch	
Nost Runs Allowed by Inning	
No-Hitters vs. the Mets	
Perfect Innings Shutouts/Back-to-Back Starts	
wo Wins in One Day	

2018 PROMOTIONS

PROMOTIONS ARE SUBJECT TO CHANGE

MARCH

- 29 2018 Magnetic Schedule ALL FANS presented by Hyundai
- **31** Build-A-Bear Teddy FIRST 15,000 FANS presented by Northwell Health

APRIL

- 1 Mets Tote Bag ALL FANS presented by MLB Network
- 13 Free Shirt Friday ALL FANS
- 14 Fireworks Night
- **15 Youth Baseball Glove** FIRST 15,000 FANS presented by Coca-Cola

MAY

- 4 Free Shirt Friday ALL FANS presented by Delta Air Lines
- 5 Yoenis Céspedes Gnome FIRST 25,000 FANS presented by New Balance
- 6 Jerry Blevins Baseball Socks FIRST 15,000 FANS presented by Gulf Oil
- **18** Free Shirt Friday ALL FANS presented by Premio Real Italian Sausage
- 19 Star Wars Night Mr. Met as Han Solo Bobblehead FIRST 25,000 FANS presented by Citi
- 20 Mets Plastic Bat FIRST 15,000 FANS presented by MLB Play Ball Weekend

IIINF

- 1 Free Shirt Friday Replica Jersey ALL FANS presented by GEICO
- 3 Fanny Pack FIRST 15,000 FANS presented by Empire City Casino
- 8 Free Shirt Friday ALL FANS presented by Dunkin' Donuts
- 9 Fireworks Night presented by Verizon
- 10 Fat Head FIRST 15,000 FANS presented by McDonald's
- 22 Free Shirt Friday ALL FANS presented by Goya
- **23 HR Apple Figurine** FIRST 25,000 FANS presented by Delta Air Lines
- 24 Mets Cap FIRST 15,000 FANS presented by Nathan's Famous

IIII Y

- 6 Free Shirt Friday ALL FANS
- 7 Jacob deGrom Bobblehead FIRST 25,000 FANS presented by Your Local Ford Dealers
- 8 Yoenis Céspedes Shin Guard FIRST 15,000 FANS presented by Foxwoods Casino
- **13** Free Shirt Friday ALL FANS presented by H.L. Gross & Bro. Jewelers
- 15 W.B. Mason Toy Truck FIRST 15,000 FANS

AUGUST

- 3 Free Shirt Friday ALL FANS
- 4 Marvel Presents Noah Syndergard as Thor Bobblehead FIRST 25,000 FANS presented by Citi
- 5 Topps National Baseball Card Day Pack ALL FANS
- 24 Free Shirt Friday ALL FANS
- **26** Lunch Bag FIRST 15,000 FANS presented by Wise Snacks

SEPTEMBER

- 7 Free Shirt Friday ALL FANS
- 8 Cold Weather Winter Hat FIRST 15,000 FANS
- 9 Cereal Bowl FIRST 15,000 FANS
- 28 Free Shirt Friday ALL FANS
- 29 Fireworks Night presented by Verizon
- 30 2019 Magnetic Schedule ALL FANS

2018 SCHEDULE

MARCH / APRIL





AUGUST



MAY



JULY



SEPTEMBER



mets.com/tickets



ENJOY RESPONSIBLY © 2018 Ambeuser-Busch, Budwelser® Lager Beer, St. Louis, M0 Major League Baseball trademarks and copyrights are used with permission of Major League Baseball Properties, Inc. Visit MLB.com





LEGENDARY LAGER FOR LEGENDARY MOMENTS.





AROUND HERE, THE KIDS HAVE HOME FIELD ADVANTAGE.



COMMUNITY HOME RUNS





For every Mets home run hit at Citi Field®, Citi will donate enough for No Kid Hungry to provide 20,000 meals to help fight childhood hunger. With **213 home runs** over the past two seasons, that's **more than 4 million meals** and a whole lot of good for kids in need.

Total amount Citi donated for the Citi Community Home Runs program for 2016 and 2017 seasons was \$426,000.

© 2018 Citibank, N.A. Citi, Citi and Arc Design and other marks used herein are service marks of Citigroup Inc. or its affiliates, used and registered throughout the world.