2019 MINNESOTA TWINS MEDIA GUIDE





3 29 6 14 34 28 10

All-Star Game	400 405	Home Run Data, cont.
Boxscores, '65, '85, '14		Longest, Statcast Three, Game
Future's Game, Twins	402	Two, Game
Home Run Derby, Twins	406	Two, Inning
American League Leaders Twins	235	Logos Twins
Anniversary Teams		Logos, Twins Interleague History, Twins
25th Season	426	Major League Baseball Direct
40th Season		Media Policies
All-Metrodome Team	427	Regular Season
50 Greatest Twins	428	Spring Training
Attendance Data		Metrodome
Annual, Home/Road		Metropolitan Stadium
Consecutive Streaks	185	Minor Leagues
Crowds of 50,000-plus	186	Affiliate History
Hammond Stadium, All-Time	440	Affiliates and Statistics
Home Highs	186	Awards, Twins, 2018
Opponents' Highs in Minnesota	245	Bios, Minor League Coord
Target Field Top Attendance Figures Misc. Attendance Facts & Figures	100	Bios, Players Dominican Academy
Awards	100	Organization Information
Robert O. Fishel Award	135	Recap, 2018
John Gordon Award	430	Records, Annual
John Gordon Award Killebrew Community Service Award	388	Scouting & Minor League
Twins Annual	230-232	Schedules, 2019
Twins Individual and Organization	233-234	Stadiums and Attendance
Twins Tradition	5	Trainers
Twins Tradition	435	Opening Day
Batting Data		Information
Annual Team Figures	182	Lineups
Average, .300	196	Starters, Opening Day
Career, Twins	202	Starts, Opening Day
Cycle Performances	118	Pinch-Hitting Data
4+, 5+ & 6-Hit Games, Twins Hits, 200 in Season	205	All-Time, Twins
Hits, 200 in Season	190	Twins, 2018
Hitless Streaks		Yearly Leaders, Twins
Hitting Streaks	204	Pitching Data
Pitchers	2/2	Annual Team Figures Career, Twins
Top Top Seesan & Carror	102 104	Low-Hit Games
Yearly Leaders, Twins	204	Position Players
Bios	204	Rookies, Top Ten
Communications, Twins	436	Scoreless Innings Streak,
Operations/Clubhouse/Performance Staff		Shutout Information
Coaches, 2019 Twins	13-23	Top Ten, Season & Career
Front Office	5-12	20-Game Winners, Twins
Baldelli, Rocco	14-15	200 Innings Pitched, Twir
Players, 2019 Twins	31-145	Yearly Leaders
Pohlad, Jim	5	Postseason
St. Peter, Dave	6	Boxscores
Falvey, Derek	8	Clinching Dates
Levine, Thad	10	Records
Broadcast	401 400	Leaders, Batting/Pitching
Broadcasters, 2019	431-433	Records Date, Record By, 1961-18
Radio Affiliates	430 //21	Franchise, 1901-2018
Spanish Language Radio Broadcast	432	Home & Road, Annual
Television Production Crew	432	Monthly, All-Time
Treasure Island Baseball Network	430	Twins Individual, Game
Teams Year-by-Year	429	Twins Individual, Season
Teams, Year-by-Year	408-409	Twins Team, Game
Draft Picks, Twins First Round	334	Twins Team, Season
Draft, Twins 2018	335	Retired Numbers, Twins
Fielding Data		Roster
Annual Team Figures	184	All-Time, Twins
Outfield Assists	89	Built, 2019 Roster 40-Man Spring, 2019
Triple Plays	184	40-Man Spring, 2019
Front Office Directory	2-4	Invites, 2019
Hall of Fame	-3 5	Rules
National Baseball Info	442	Earned Runs
Twins	413-420	Player Limits
Home Run Data	100	Qualifying Numbers
By Position, 2018	200 202	Rookie Qualifications
Grand Slams, TwinsGrand Slam Records, Twins	200	Saves
Home & Pead Approx	200	Trading Regulations Schedule
Home & Road, Annual In First Game as Twin	ZUb	2019 Regular Season
Individual Breakdown, 2018	156	Target Field Workout
Inning 3-or-more	210	Scouting Staff
Inning, 3-or-more Inside-the-Park	207	Scouting StaffSpring Training Information
Last By Twins Pitcher	250	CenturyLink Sports Comp
Leadoff Homers, Twins Career		Standings
Longest, Twins	162	Major League, 2018
Longest, Twins Longest Estimated, Target Field	283	Yearly, Twins
		Statistics, Twins, 1961-18

ABLE OF CONTE	NTS
e Run Data, cont.	
e Run Data, cont. Longest, Statcast	58
Three, Game	62
Two, Game	210
iwo, illining	422
league History, Twins	180
rleague History, Twinsor League Baseball Directory	164
ia Policies	
Regular Season	434
Spring Trainingodome	430 125
opolitan Stadium	424
or Leagues	
Affiliate History	325
Affiliates and Statistics	16-328
Awards, Iwins, 2018	31-332
Rine Playere	37_388
Dominican Academy	329
Organization Information	312
Recap, 2018	313
Records, Annual	327
Scouting & Minor League Directors Schedules, 2019	323
Stadiums and Attendance	312
Trainers	315
ning Day	
Information	45-248
Lineups2	46-248
Starters, Opening DayStarts, Opening Day	248
h-Hitting Data	240
All-Time, Twins	161
All-Time, Twins Twins, 2018	161
Yearly Leaders, Twins	182
ning Data	100
Annual Team Figures	203
low-Hit Games	212
Position Players	38
Position Players Rookies, Top Ten	198
Scoreless Innings Streak, Twins Starters	188
Shutout Information	13-214
20-Game Winners, Twins	211
200 Innings Pitched, Twins	213
Yearly Leaders	211
season	
Boxscores	86-304
Clinching Dates	293
Leaders, Batting/Pitching	309
ords	
Date, Record By, 1961-18	200
Franchise, 1901-20182	36-241
Franchise, 1901-2018 2 Home & Road, Annual	201
Monthly, All-Time	197
Twins Individual, GameTwins Individual, Season	190
Twins Team, Game1	88-189
Twins Team. Season	191
red Numbers, Twins4	10-412
er All Tone Turing	15 210
Ruilt 2010 Poster	10-219
All-Time, Twins	43-444
Invites, 2019	445
s and a second as	
Earned Runs	113
Player Limits	140
Qualifying Numbers	140
Saves	
Trading Regulations	54
edule	
2019 Regular Season Bar	k Cover

arget Field	
Accolades	395-396
Concerts	392
Information	390-391
Firsts	393
Non-Baseball Events	392
Non-Baseball Events Renovations	399-400
Seating Diagram	394
Statues	397
Target Field Station	398
rades, Twins 1961-2019	
Last Trade With, Twins	
Iniforms	
History of Uniforms	421-422
Sleeve Patches	423
Uniform Numbers, All-Time Twins	220-224
. D . 0010	
Extra-Inning Games	150
Day-By-Day	152-154
Designated Hitters, Twins	
Final Stats	
At a Glance, Twins	162
Highs & Lows	
Pacesetters, Twins	162
Transactions, Twins	157-159
Vs. Left-handers	
Vs. Right-handers	

AREAS OF INTEREST

20 HR/20 SB, Twins..... 122 30 2B/30 HR, Twins... 23 Air Miles Traveled, 2019..... AL Central History Arizona Fall League, Twins 85 Baseball America Top 10 Prospects 13882 Biggest Innings, Twins..... Birthdates, Twins..... 99 Clinching Dates, Twins......293 Coaches, 1961-19..... 16 Losing Streaks, Twins..... Magic Number.... Managers, 1961-19, Twins......14 Milestone Wins, Twins 22 Miscellaneous Baseball Terminology......102106 Most Games By Position, Twins..... Most Years By Position, Twins 232 Opposition, Top Hitters/Pitchers..... 179 79 RRI, 100-Plus Seasons..... 275 Record by Decade, Franchise 89 277 Rookie of the Year. Twins...... Runs, Most Scored in a Game, Twins.....91 Spanish, Baseball Terminology ...97 Straight Steal of Home, Twins..... ...132 Ten-or-More Years with Twins..... ...268

MEDIA GUIDE SECTI	ONS
Front Office Directory/Bios	2-12
Coaches and Staff	13-29
Player Bios	31-145
2018 Year In Review	147-162
Opponents	163-180
History and Records	181-241
Year to Year	243-283
Twins In Postseason	285-309
Minor Leagues and Scouting	311-388
Target Field	389-400
All-Star Game	401-406
Miscellaneous	407-445

Twins Leadership History..... Twins on Instagram.....

Wins, Consecutive vs. Opponent

Winning Streaks.....

.333 ..439-441437

.249-283

The 2019 Minnesota Twins Media Guide was researched, written and edited by Dustin Morse, Mitch Hestad, Matt Hodson, Brace Hemmelgarn, Cori Frankenberg, Elvis Martinez, Jeff Gillis, Ian Kraft, Ben Ludeman, Alex Kryah, Jen Rogers, Erik Bremer and Dukes Knutson and is based on information available through February 14, 2019. All statistics were provided by Major League Baseball and are considered unofficial. Images courtesy of Brace Hemmelgarn, Wayne Kryduba, Andrew Mascharka, Mike Janes, Getty Images, MLB Photos, Mortenson Construction and Populous. The information contained is copyrighted and prepared for the use of members of the media. Those wishing to use any of the enclosed material for commercial purposes should contact the Minnesota Twins Communications department.

....35

.....276

MINNESOTA TWINS BASEBALL CLUB TARGET O FIELD

1 Twins Way Minneapolis, MN 55403 Telephone (612) 659-3400

Ticket Information: (612) 33-TWINS or 1-800-33-TWINS @Twins • facebook.com/twins • www.twinsbaseball.com

EXECUTIVE BOARD

BILL POHLAD

JIM POHLAD

BOB POHLAD

DAVE ST. PETER

ADMINISTRATION	
Executive Chair	
President and Chief Executive Officer	Dave St. Peter
Executive Vice President, Chief Business Officer	Laura Day
Executive Vice President, Chief Administrative Officer/Chief Financial Officer	Kip Elliott
EXECUTIVE VICE President. Unlet Basedall Utticer	Derek Falvev
Executive Vice President, Brand Strategy and Growth	Joe Pohlad
Senior Vice President, Ticket Sales and Brand Partnerships	Mike Clough
Senior Vice President, General Counsel	Mary Giesler
Senior Vice President, Operations	Matt Hoy
Senior Vice President, General Manager	Thad Levine
Vice President, Assistant General Manager	Rob Antony
Vice President Jechnology	Inhn Avenson
Vice President, Technology Vice President, Technology and Inclusion	Raenell Dorn
vice President, licket Operations	Paul Froenie
Vice President, Business Strategy and Analytics	Jason Lee
Vice President, Community Engagement	Nancy O'Brien
Vice President, Player Personnel	Mike Radcliff
Senior Director, Ballpark Development and Planning	Dan Starkey
Specialist, Legal Operations	Dana Henderson
Senior Executive Assistant	Danielle Berg
Executive Assistant	
Special AssistantsBert Blyleven, Rod Carew, Eddie Guardado, Kent Hrbek, Jim Kaat, To	m Kelly, Jack Morris, Tony Uliva
BASEBALL OPERATIONS	
Special Assistants to Baseball Operations. Michael Cuddyer, LaTroy Hawkins Director, Professional Scouting	, Torii Hunter, Justin Morneau Brad Steil
Senior Advisor, Scouting	Deron Johnson
Director, Amateur Scouting	Sean Johnson
Director, Latin America Scouting and U.S. Integration	Fred Guerrero

BASEBALL OPERATION	
Special Assistants to Baseball Operations Michael Cudo Director, Professional Scouting	yer, LaTroy Hawkins, Torii Hunter, Justin Morneau
Director, Professional Scouting	Brad Steil
Senior Ádvisor, Scouting Director, Amateur Scouting	Deron Johnson
Director, Amateur Scouting	Sean Johnson
Director, Latin America Scouting and U.S. Integration	Fred Guerrero
Director, Baseball Technology and Video Director, Team Travel	Sean Harlin
Director, Team Travel	Mike Herman
Minor League Field Coordinator	Edgar Varela
Senior Advisor, Player Development	Bob McClure
Director, Baseball Operations	Daniel Adler
Director, Minor League Operations	Jeremy Zoll
Director Rasehall Administration	Kate Townley
Assistant Director, Minor League Operations	Alex Hassan
Assistant Director, Minor League Operations Assistant Director, Amateur Scouting	Tim O'Neil
Assistant Director, Baseball Operations Pro Scouting Coordinator Senior Manager, International Administration and Education	Nick Beauchamp
Pro Scouting Coordinator	Vern Followell
Senior Manager, International Administration and Education	Amanda Daley
Senior Manager, Minor League Operations	Brian Maloney
Coordinator, Amateur Scouting	Brit Minder
Senior Analyst, Baseball Research and Development	Josh Kalk
Analyst, Player Development	
Coordinator, Major League Video	David Jettrey
Manager, Florida Uperations	Victor Gonzalez
ASSISTANT FIORIOR UNIVERSITY OF THE PROPERTY O	Bran McKenney
Coordinator, Professional Scouting Research and Development	Zane MacPhee
Coordinator, Amateur Scouting Research and Development	Ezra Wise
Coordinator, Amateur Scouting Research and Development Analysts, Baseball Research	Andrew Ettel, Heather Hunt, Kevin Wright
Analyst, Advance Scouting	Josh Ruffin
Advance Scouts	Frankie Padulo, Colby Suggs

Senior Director, Communications . Dustin Morse Senior Manager, Communications . Mitch Hestad Manager, Communications . Matt Hodson Coordinator, Communications . Cori Frankenberg Coordinator, Publications and Photography . Brace Hemmelgarn Assistant, Communications/Translator . Elvis Martinez Team Curator . Clyde Doepner

COMMUNITY R	ELATIONS
Director, Diversity and Inclusion Strategy	
Executive Director, Twins Community Fund	Stephanie Johnson
Senior Manager, Community Engagement/Events	Josh Ortiz
Mascot Supervisor	Greg Wilfahrt
Senior Coordinator, Community Relations	Sondra Ciesielski
BROADC	AST
Manager, Broadcast	Andrew Halverson
Radio Network Executive Producer	
Radio Network Play-by-Play	Dan Gladden
Radio Network Play-by-Play/Analyst Radio Network Studio Host/Play-by-Play	Kris Atteberry
Radio Network/Television Analyst	Jack Morris
Radio EngineerTelevision Play-by-Play	
Television Analysts Bert Blyleven, LaTroy Haw	kins lim Kaat Tim Laudner Justin Morneau Roy Smalley
Spanish Radio Play-by-Play	
Spanish Radio Analyst	Tony Oliva
BRAND PARTI	(ERSHIPS
Director, Partnership Strategy and Development	Jordan Woodcroft
Managers, Partnership Sales	
Director Partilership Activation	Alliella joinison
Manager, Partnership Activation and Special Projects Manager, Broadcast Traffic and Partnership Administration	Amy Johnson
Coordinators, Partnership Activation Specialist, Partnership Activation and Research	
Senior Director, Brand Experience and Innovation	KETING
Senior Director, Brand Experience and Innovation	Chris lles
Director, Game Day Experience	
Senior Manager, Advertising Manager, Marketing Communications	Reth Vail Palm
Manager, Video	Jim Diehl
Manager, Digital Content	Brea Hinegardner
Senior Manager, Special Events and Promotions Senior Motion Graphics Producer	Mitch Ketelny Matt Samka
Graphic Designer	
Senior Video Producer	Peter Nelson
Multimedia Producer	Michael Richmond
BUSINESS STRATEGY	
Senior Director, Business Strategy and Analytics	Brandon Johnson
Senior Manager, Business Strategy and Analytics Coordinators, Business Strategy and Analytics	Hannah Karl Teffrey Yang
Senior Director, Ticket Service and Retention	ND SERVICE
Senior Director, Ticket Strategy and New Business	Rob Malec
Director, Suites and Premium Seating	P.J. Williams
Senior Manager, Season Retention and Service Senior Manager, Group Sales and Service Executive	
Senior Season Ticket Sales and Service Executive	Cory Johnson, Andrea Kray
Senior Group Sales and Service Executives	Andrew Reichert
Senior Suite and Premium Sales Executives	Todd Krulewich, Dan Strong
Senior Premium Sales and Service Executive Season Ticket Sales and Service Executives	Katelyn Munson, Nick Sarnicki, Bryan Sowieja
Group licket Sales and Service Executives	Brian Bessler, Luis Breazeale, Peter Farley, Jake Langer
Manager, New Business Development New Business Development Representatives	Bryan Van Den Bosch
New Business Development Representatives	Ben Gorman, Jett Hackenmueller, Alec Herbst,
Inside Sales and Service ExecutivesNate Anderson, P	eter Baak, Jordan Krafka, Mitchell Nelson, Ryan Thomson
Ticket Sales Coordinators	Emily Goerdt, Victoria Quast, Nicole Urzendowski
HUMAN RES	OURCES
Senior Director, Human Resources	Leticia Silva
Director, Payroll Human Resources Generalist	Lori Beasley
Coordinator, Human Resources	
Administrator, Payroll/HRIS	
Human Resources Specialist/Recruiter	

	FINANCE & PROCUREMENT
Senior Director, Finance	Andy Weinstein
Senior Manager, Accounting	Lori Windschitl alysis Mike Kramer Jerry McLaughlin
Senior Manager, Tillaticial Flatilling and Alla	lerry McLaughlin
Manager, Accounting	Matt Fernholz Amy Fong-Christianson
Senior Coordinator, Accounts Payable	
Senior Director Procurement	Lyndsey Taylor Bud Hanley
Manager, Procurement	Mike Sather
Coordinator, Procurement	Mike Sathér Danielle Wilder
	TECHNOLOGY
Senior Director, Business Systems	
Director, Technology Infrastructure and Infor	mation Security
Senior Manager, Technology Infrastructure	None Hildebrandt
Broadcast Technology Services Engineer	Brent Hildebrandt
Manager Rusiness Systems	Shelley Andrew
Manager, Baseball Systems	Jeremy Raadt Jerad Parish
Douglanar Dacaball Cuctoms	Nick Dogare Hone Van Claaton
Senior Data Engineer, Business Systems	Jason Neubauer
Technology Operations Specialist	
	Jason Neubauer Bilal Ghandour BALLPARK OPERATIONS Dave Horsman
Senior Director, Ballpark Operations	Dave Horsman
Senior Director, Facilities	Gary Glawe Patrick Forsland
Director, Security	Jeff Beahen
Head Groundskeeper	Larry DiVito
	Jared Alley
Supervisor Crounds Crow	Al Kuehner Tyler Carter
Senior Manager, Ballpark Maintenance	Dan Deephouse, Aaron Goldenstein, Sean Grady, Taylor McCabe, Ryan Rikkola Jason Bifulk
Maintenance Mechanics	Dan Deephouse, Aaron Goldenstein, Sean Grady, Taylor McCabe, Ryan Rikkola
Maintenance Mechanic/Master Electrician	Jason Bitulk Matthew Saros
Senior Manager, Guest Services	Matthew Salos Katie Rock
Manager Authentics and Retail Sales	Venika Streeter
Manager, Building Security	Jeff Reardon
Manager, Event Security	Scott Larson Jase Miller
Manager Premium Services	Rryan Johnson
Senior Coordinator, Office Services	Josh Fallin Chelsey Falzone
Senior Coordinator, Ballpark Operations	
Senior Director Target Field Events and Tour	Tina Flowers s
Manager, Target Field Events	Quinn Handahl Forrest Brandt Hannah Dye
Coordinator, Ballpark and Educational Tours	Forrest Brandt
Coordinator, larget Field Events	Hannan Dye
	TICKET OPERATIONS
Senior Director, Box Office	Mike Stiles
Manager, BOX UTICE	Ashley Geldert Mark Engstrom
Supervisor, Box Office	Colleen Seeker
Coordinator Call Center Operations	Chris Fragge
Coordinator, Ticket Operations/Special Even	ts Kelton Splett Mark Weber
Manager, Florida Business Operations	wark weder
	CLUBHOUSE
Equipment Manager	Rod McCormick Tim Burke
Assistant Home Clubhouse	Frank Hanzlik
Visiting Clubhouse Manager	Marcus McKenzie
Head Performance Chef	
	MEDICAL STAFF
Director, Medical Services	
Urtnopedic Physicians	Dr. Amy Boscom, Dr. Pahul Kapur, Dr. David Olean
Peak Performance Director	Dr. Amy Beacom, Dr. Rahul Kapur, Dr. David Ölson Dr. Rick Aberman
Head Athletic Trainer	Tony Leo
Assistant Athletic Trainers	
Physical Therapist	
Maior League Head Distition	Martijn Verhoeven Rasa Troup
major Loaguo ricau Dictitiali	nasa Iluup



JIM POHLAD EXECUTIVE CHAIR

2019 marks Jim Pohlad's 36th season with the Minnesota Twins. Jim provides leadership to the Twins on behalf of the Pohlad family. The Pohlad family has owned the Minnesota Twins since 1984.

In addition to his position with the Twins, Jim currently holds various leadership roles throughout the Pohlad Companies, including Twins Sports Inc., Go: A Modern Creation Company, United Properties and the Pohlad Family Investment Group. He also serves on several committees for Major League Baseball.

Jim's civic engagements include work on behalf of organizations and programs that support the well-being and interests of children and families in the Twin Cities and surrounding communities. He currently serves on the board of the Pohlad Family

Foundation. In past years, he has supported and provided leadership to the Greater Twin Cities United Way, Minneapolis Institute of Arts, the Greater Minneapolis Chamber of Commerce, The Minneapolis Foundation and Park Nicollet Health Services and Melrose Center.

Jim resides with his family in Minneapolis. He holds a degree in Business Administration from the University of Southern California



* THE TWINS TRADITION

PASSION

From our team to our front office to everyone in our organization, we are an accountable, hardworking group that is dedicated to success, attention to detail and getting better every day. We take great pride in being part of the Twins family and all that it represents.

HUSTLE

Every day, on and off the field, we bring it – effort, pure and simple. It's the Twins trademark. It's part of our character. We thrive on respect for the game and each other while focusing on an organization-wide commitment to innovation, collaboration and responsiveness to our partners and the millions of fans who come through our turnstiles every season.

HEART

We are loyal, invested in our community and NEVER give up. That's why we play all nine innings and are committed to going above and beyond to be responsible, philanthropic and steadfast in our efforts to enhance the lives of everybody in Twins Territory.

FIIN

We love the game, we love our fans, we love our ballpark and we love to entertain. From families to corporations and everyone in between, we strive to offer world-class service, unmatched amenities, and fun and excitement for everyone.



TWINS TRADITION AWARD

Given annually to a Twins employee who best exemplifies the four pillars of the Twins Tradition.

- 2012 Jim Rantz, Senior Director of Minor League Operations
- 2013 Lori Beasley, Director of Payroll
- 2014 Patrick Forsland, Director of Guest Services
- 2015 Mike Stiles, Director of Box Office
- 2016 Beth Vail Palm, Manager of Marketing Communications
- 2017 Larry DiVito, Head Groundskeeper
- 2018 Bilal Ghandour, Technology Operations Specialist



DAVE ST. PETER PRESIDENT AND CHIEF EXECUTIVE OFFICER

Dave St. Peter was named the fourth president in Minnesota Twins history on November 26, 2002. St. Peter also assumed the Chief Executive Officer title on December 21, 2016 and continues to oversee the team's day-to-day operations, strategic planning and interaction with Major League Baseball.

St. Peter played a central role in the approval, design, construction and opening of Target Field, which was named 2011 Sports Facility of the Year by the Sports Business Journal/Sports Business Daily. He has also recently played leadership roles in construction of a new player-development Academy in the Dominican Republic; hosting the 2014 Major League Baseball All-Star Game; expansion of the CenturyLink Sports Complex in Fort Myers, FL, named Ballpark Digest's 2015 Major Ballpark Renovation of the Year; as well

as the team's partnership with Hennepin County on the design and programming of Minnesota's award-winning intermodal transit hub - Target Field Station.

St. Peter begins his 30th year with the Twins in 2019. He joined the organization as an intern in 1990 and over his first decade with the franchise held a variety of positions, including Pro Shop Manager, Communications Manager, Vice President of Corporate Communications and Senior Vice President of Business Affairs. With St. Peter as club president, the Twins established a new single-season franchise attendance record in 2010 by attracting more than 3.2 million fans to Target Field, while the team was recognized by ESPN as having the best stadium experience in all of professional sports. St. Peter's leadership has been integral in the team's growing corporate partnership base; development of the "Magic Moments" customer service initiative; the "Go Twins, Go Green" environmental stewardship platform; expansion of the Treasure Island Baseball Network; aggressive community outreach; and, enhanced alumni involvement -- including creation of the Twins Hall of Fame.

St. Peter has been part of a Twins leadership team helping the franchise advance to postseason play seven times since 2002. During St. Peter's leadership tenure, the Twins have twice been named "Organization of the Year" by Baseball America (2002 and '04). In 2006, the entire Twins organization was recognized as the Minneapolis Star Tribune's "Sports Person of the Year." The franchise received the Atlanta Sports Council's Horizon Award (2002) as the Professional Sports Organization of the Year, while the Twins Community Fund was a 2000 recipient of the Greater Minneapolis Chamber of Commerce's Quality of Life Award and a 2006 recipient of a Project Evergreen Award. The State of Minnesota named the Twins organization a Yellow Ribbon Company in 2014. Since 2010, the Twins have been honored seven times by the Minneapolis Star Tribune as one of the "Top 100" workplaces in Minnesota. In 2011, the Twins were the recipient of the Minneapolis Park and Recreation Board's "Living the Dream" Award. In 2016, the Minneapolis Regional Chamber of Commerce presented the Twins with an "Honored Company" Award in recognition of outstanding community service. Individually, St. Peter has been named to the Street & Smith's SportsBusiness Journal and Minneapolis/St. Paul Business Journal's "Forty Under 40" lists. In 2018, St. Peter was recognized by the Positive Coaching Alliance as Minnesota's Triple-Impact Competitor Business Executive of the Year.

At the league level, St. Peter sits on MLB's Scheduling Committee, while also serving as a Trustee on the MLB-MLBPA Player Pension Committee. In the community, St. Peter serves on the boards of the YMCA of the Twin Cities and NuLoop Partners. He also serves on the National Advisory Council for Pitch In for Baseball.

St. Peter was born in Bismarck, North Dakota, and graduated from the University of North Dakota in 1989. Dave, son Jack, and twin sons Eric and Ben make their home in Chanhassen, MN.





LAURA DAY EXECUTIVE VICE PRESIDENT, CHIEF BUSINESS OFFICER

Laura Day is in her 24th season with the Twins. She was named Executive Vice President, Chief Business Officer, in December 2016 and oversees the Twins' revenue-generating efforts, including ticket sales and service, premium seating, corporate partnerships and non-baseball Target Field events. She is also responsible for the club's business strategy and analytics, broadcast, community engagement and emerging markets efforts. She plays a key role in shaping the team's strategic business plan, and has oversight of the Twins customer retention and loyalty programs.

Day got her start in sports working for the Twins from 1991-99 and 2003-04, holding a variety of posts including Director of Corporate Marketing and Vice President of Sales and Marketing. She also served as Vice President of Sales for Victory Sports One (the

Twins former Regional Sports Network). She rejoined the Twins in August 2006 as SVP, Business Development, and played a central role in the planning, development, sales and marketing of Target Field's launch in 2010. That year, the Twins established a franchise attendance record by attracting more than 3.2 million fans and the club was recognized by ESPN as having the best stadium experience in all of professional sports. She was named EVP, Business Development for the Twins in January 2012.

Prior to rejoining the Twins, Day was one of the first Minnesota Wild employees, helping launch the Xcel Energy Center as Vice President of Corporate Partnerships from 1999-2002. During her tenure with the Wild, she led the sales strategy and development teams, launched the Twin Cities' first premium seating program, and spearheaded the acquisition of naming rights and building founding partners.

In 2007, Day was named to the *Minneapolis/St. Paul Business Journal's* "Women to Watch" list. She was a recipient of the *Sports Business Journal's* 2015 "Game Changer" award, which recognizes women who have a major impact on the sports business. In the community, Day currently serves as Board Chair for the Minneapolis Downtown Council and is a board member of the Minnesota Women's Economic Roundtable. She also serves on the Minnesota Twins Community Fund board. Previously, she served as a board member for the Greater Twin Cities United Way, the Minnesota State University Sports Management Program and Cornerstone, and was an active member of the Executive Leadership Team for the Start! Heart Walk benefiting the American Heart Association.

The Stillwater, MN native attended Lakewood Community College and splits her time between residences in Minneapolis and Hudson. WI, with her husband. Mike.



KIP ELLIOTT

EXECUTIVE VICE PRESIDENT, CHIEF ADMINISTRATIVE OFFICER / CHIEF FINANCIAL OFFICER

Kip Elliott enters his 28th year with the Twins in 2019 and was named to his current title on December 21, 2016. He previously served as Executive Vice President, Business Administration and Chief Financial Officer since January 2012, after serving as Chief Financial Officer since January 1999.

Elliott joined the Twins in May 1992 as Accounting Manager and held the position of Controller from 1995-98. He was named Senior Vice President on August 28, 2006. He was employed by the public accounting firm of Coopers and Lybrand from 1989-92.

Elliott, who was named the 2010 "CFO of the Year" by the Minneapolis/St. Paul Business Journal, is responsible for overseeing the accounting, human resources, procurement,

technology, ticket operations and ballpark operations departments, including management of the organization's annual financial reporting and its financial relationship with Major League Baseball. As part of the senior management team, he also plays a key role in the structuring and implementation of the club's strategic plan, as well as the ongoing facility planning for Target Field, CenturyLink Sports Complex and the Dominican Republic.

Elliott serves on the Board of Directors for Sports Minneapolis. He also is a member of MLB's Insurance Task force. Additionally, he is a member of the University of Northern Iowa Accounting Advisory Council and serves on the Finance Committee of the Hudson Hockey Association.

Elliott, a certified public accountant, was raised in rural Fredericksburg, IA, and graduated summa cum laude from the University of Northern Iowa in 1989.

Kip, wife, Jodi, and children, Carter, Maxwell and Maree, make their home in Hudson, WI.

DID YOU Know?

...that the Twins will travel 31,963 total air miles on 39 flights in 2019. Their longest flight will take place on June 30, when they fly 1,578 air miles from MDW (Chicago Midway) to SFO (San Francisco International).



DEREK FALVEY EXECUTIVE VICE PRESIDENT, CHIEF BASEBALL OFFICER

Derek Falvey was hired by the Twins as Executive Vice President, Chief Baseball Officer in October 2016 after spending nine seasons as a member of the Cleveland Indians organization. He was appointed as Indians Assistant General Manager on October 6, 2015 after spending the previous four seasons as Director of Baseball Operations, a position he had held since December 2011.

As the EVP/Chief Baseball Officer, Falvey is responsible for establishing the vision and related strategies for the club's baseball operation. Specifically, he oversees all aspects of the department, including: the major league team, coaches and support staff; contract negotiations; player development; scouting; research and development; medical; and,

communications. Falvey is the sixth head of the Twins baseball operations department, joining Calvin Griffith (1961-84), Howard Fox (1985-86), Andy MacPhail (1986-94), Bill Smith (2007-11) and Terry Ryan (1994-2007, 2011-16). He was named to *Twin Cities Business'* list of "100 People to Know" in 2018.

During his time as Assistant General Manager for the Indians, Derek assisted President of Baseball Operations Chris Antonetti and General Manager Mike Chernoff in all areas of baseball operations, including financial, statistical, and contractual dealings, and contributed to all aspects of professional and amateur player procurement and development. He also oversaw the advance scouting process and worked closely with Manager Terry Francona and the major league coaching staff to assist in the day-to-day management of major league operations.

Falvey's career in baseball started with the Indians in November 2007 when he began an internship in Baseball Operations. In his first three years in Cleveland, Derek assisted both the Amateur and International Scouting Departments, before spending the 2011 season as Assistant Director of Baseball Operations.

Derek played baseball at Trinity College in Hartford, CT, where he earned a degree in Economics in June 2005. After graduating, Falvey returned home to the Boston, MA area, where he worked until joining the Indians in the fall of 2007. Derek resides in Edina, MN, with his wife, Meghan, their son, Jack, and daughter, Brynn.



JOE POHLAD EXECUTIVE VICE PRESIDENT, BRAND STRATEGY & GROWTH

Joe began his career at the Pohlad Companies with the Twins in 2007. Upon graduating from Stonehill College in Easton, MA with a B.A. in Communications, he has held various positions within the Twins organization, including in the areas of marketing, baseball and operations.

In his current role, Pohlad leads the club's brand strategy group, which includes marketing, content production, game day experience and innovation.

In 2015, Joe became CEO of Go Media, home to radio station Go 96.3. Under Joe's leadership, Go Media diversified its format and reach in the Twin Cities region. He led the transition of 96.3 from a classic rock and Twins Baseball format to modern alternative

and, with the purchase of 95.3, launched a modern hip hop station in 2016.

Joe resides in Edina, MN, with his wife, Sara, and their sons Sam, Noah and Isaac.

TWINS LEADERSHIP HISTORY

OWNERSHIP

Carl R. Pohlad Family, 1984-present Calvin R. Griffith Family, 1961-84

PRESIDENTS

Dave St. Peter, 2002-present Jerry Bell, 1987-2002 Howard Fox, 1984-87 Calvin Griffith, 1961-84

CHIEF BASEBALL OFFICERS

Derek Falvey, 2016-present

GENERAL MANAGERS

Thad Levine, 2016-present Terry Ryan, 1994-2007, 2011-16 Bill Smith, 2007-11 Andy MacPhail, 1986-94 Howard Fox, 1985-86 Calvin Griffith, 1961-84



MIKE CLOUGH SENIOR VICE PRESIDENT, TICKET SALES & BRAND PARTNERSHIPS

Mike Clough, who enters his 11th season with the Twins, was named Senior Vice President, Ticket Sales and Brand Strategy in February 2019. Clough joined the organization in 2009 and has served in the roles of Senior Director, Ticket Sales & Service from 2009 to 2013, Vice President, Ticket Sales & Service from 2014 to 2016 and Senior Vice President, Ticket Sales & Service from 2016-19.

In his current role, Clough is responsible for the team's ticket sales and service efforts, which includes management of the Twins season, premium, group and single-game ticket holder relationships. In addition, he oversees the club's brand partnership group, which is rooted in building strategic sponsorship with local, regional and national partners.

Clough played a critical role in developing and launching the Twins' season ticket

holder Sweet Spot benefit program. Prior to joining the Twins, Clough served in a leadership role with the NHL's Tampa Bay Lightning from 2003-09, and a five-year, sales-focused stint with the New York Islanders from 1998-2003. He is on the Board of Directors for the Positive Coaching Alliance and is a youth soccer coach with the Maplebrook Soccer Association. Clough is also a 2015 Twin Cities Finest honoree as recognized by the Cystic Fibrosis Foundation.

A native of Long Island, NY, Clough graduated with a degree in Sports Management from Robert Morris University, where he was also a member of the men's soccer team.

Mike and his family reside in Maple Grove, MN.



MARY GIESLER SENIOR VICE PRESIDENT, GENERAL COUNSEL

Mary Giesler joined the Twins organization as its first General Counsel on March 24, 2014. She was promoted to Senior Vice President, General Counsel in December 2016. In her role as the organization's chief legal officer, Giesler provides legal counsel and oversight on all business-related matters, serves as the team's liaison with Major League Baseball's legal department, and manages outside-counsel relationships.

Since joining the Twins, Giesler led the club's legal effort in the public-private development of Target Field Station, a unique transit hub with public gathering spaces immediately adjacent to Target Field, and in the construction of a new player-development Academy in the Dominican Republic, which opened in January 2017.

Prior to joining the Twins organization, Giesler was a long-time partner at the Minneapolis-based law firm of Kaplan, Strangis and Kaplan (KSK), where she served a variety of clients in the areas of public-private partnerships, corporate governance, mergers and acquisitions, and securities law matters. Through her work at KSK, Giesler played a key role in the negotiation and preparation of many agreements that were integral to the approval, design, construction and opening of Target Field. Prior to joining KSK, Giesler spent eight years at the Minneapolis firm of Lindquist & Vennum. In 2014, she was named an Attorney of the Year by Minnesota Lawyer.

Giesler received her law degree from William Mitchell College of Law and her B.A. from Gustavus Adolphus. She currently serves on the Board of Directors for the Minneapolis Regional Chamber.

A native of Aitkin, MN, she and her fiancé, Loren, make their home in Woodbury, MN.



MATT HOY SENIOR VICE PRESIDENT, OPERATIONS

Matt Hoy, who begins his 34th year with the Twins in 2019, was named Senior Vice President of Operations on January 18, 2012.

Hoy joined the Twins in January 1986 as a member of the sales staff, and has held positions as Director of Novelty Operations and Director of Sales. He was the Director of Operations before his promotion to Vice President in April 1992.

His responsibilities include overseeing ballpark operations, guest and premium services, security, office services, grounds, maintenance, concessions and merchandise sales. Hoy is the Twins liaison to the Minnesota Ballpark Authority and has spent time highly involved in the JDRF Walk to Cure Diabetes, which is one of the largest fundraising events in the Twin Cities area. He also serves on the Board of Directors for the Warehouse

District Business Association.

Hoy was born in St. Paul and attended Blake School in Hopkins, MN. He resides in Mound, MN.



THAD LEVINE SENIOR VICE PRESIDENT, GENERAL MANAGER

Thad Levine was hired by the Twins as Senior Vice President, General Manager in November 2016. Thad partners with Chief Baseball Officer, Derek Falvey, to lead all facets of the Twins' baseball operations, including major league operations, scouting, player development and player procurement. He was named to *Twin Cities Business'* list of "100 People to Know" in 2018.

Levine spent 11 seasons as Assistant General Manager for the Texas Rangers, a position he held since October 2005. While working as Assistant General Manager for the Rangers, he assisted President of Baseball Operations/General Manager Jon Daniels with all responsibilities of major league operations, including player acquisitions, roster composition, contract negotiations, and statistical and financial analyses, and he also

oversaw Texas' international scouting department. Prior to his time with the Rangers, Levine spent six seasons as Senior Director, Baseball Operations for the Colorado Rockies and, prior to that, was Colorado's Director of Baseball Administration (2002-04) and the team's Assistant Director of Baseball Administration (1999-2002).

Thad went to the Rockies from Los Angeles, where he worked one season for the Dodgers (business development) and earned an MBA from UCLA in 1999. He has marketing experience with Coca-Cola, the Rockport Company and Reebok, Ltd. Thad has served on the Board of Directors for several nonprofit entities.

Born in Alexandria, VA, Thad earned a bachelor's degree in 1994 from Haverford (PA) College, where he played baseball. Thad fulfilled some of his graduate work for his MBA from UCLA while abroad in Cape Town, South Africa.

Thad and his wife, Claudette, reside in Edina, MN, with their three children, Greta, Tess, and Quinn.



ROB ANTONY VICE PRESIDENT, ASSISTANT GENERAL MANAGER

Rob Antony begins his 32nd season in the Twins organization and his 12th as Assistant General Manager, after being named to that role on September 13, 2007. He assumed the role of interim General Manager from July 18-October 3, 2016, before transferring back to his current position. He was promoted to Vice President in December 2013. He is responsible for major league contracts, including arbitration, and evaluating major and minor league players.

Prior to his current position, he was Director of Baseball Operations for 12 seasons and was responsible for various duties in the minor league and scouting departments, including the spring training operation and free agent draft preparations. He was also responsible for establishing and overseeing the budget for the minor league, major league

and scouting departments. He worked closely with the scouting department and scouted players eligible for the free agent draft, as well as amateurs in Australia and Latin America.

Antony was hired as Assistant Director of Media Relations in 1988 after graduating from the University of Minnesota. In June 1991, he was promoted to Director of Media Relations and held that post until December 1995, when he was promoted to Director of Baseball Operations.

Rob and his wife, Lynn, have two children, Tyler and Emily, and reside in Plymouth, MN.

PLAYER LIMITS

Major League rosters are limited to 25 active players from Opening Day through August 31, with the exception of any split or regular doubleheaders that aren't contained in the original schedule or created to reschedule games, in which case, teams can temporarily add a 26th player. Teams may expand their active rosters to as many as 40 players on September 1. During the course of the season, a team may place as many players as it wants on the 10-day disabled list, during which they must remain inactive for a minimum of 10 days (no maximum). Teams may also place as many players as they need to on the 60-day emergency disabled list, where they must remain for a minimum of 60 days, but only when the club is at the maximum of 40 players. Players carried on this list are not counted in 40-man roster limit. If placed or transferred there after 60 days prior to the final game of the season, the player must remain there through the postseason.



JOHN AVENSON VICE PRESIDENT, TECHNOLOGY

John Avenson, who begins his 26th season with the Twins in 2019, was named Vice President of Technology on December 22, 2006. Prior to being elevated to his current position, Avenson served as Director of Baseball IS/Network.

Avenson oversees and manages the purpose of technology for all disciplines of the organization. Maintaining a close relationship with the Baseball Department, he wrote the application the team uses for Scouting and Player Development. Avenson also wrote the fanbased "Twingo" application that has been widely adopted by many other major and minor league teams. He continues to play an integral part in the planning and implementation of innovative technology at Target Field, CenturyLink Sports Complex and the Twins' Dominican

Academy. Avenson was named 2013 Chief Information Officer (CIO) of the Year by the *Minneapolis/St. Paul Business Journal*. In February of 2018, he was named a finalist for the 2018 Twin Cities CIO of the Year ORBIE Award.

Prior to joining the Twins, Avenson served with the United States Marine Corps, where he maintained aircraft information for RF-4B and F/A-18 squadrons.

A graduate of the University of Minnesota with a degree in Computer Science, Avenson and his wife, Katie, reside in Minnetonka, MN, along with their children, Perry, Simon, Lucy and Sidney.



RAENELL DORN VICE PRESIDENT, WORKPLACE DIVERSITY AND INCLUSION

Raenell Dorn, who begins her 46th season with the Twins in 2019, was named to her current role in January 2019 after 20 seasons as Vice President of Human Resources and Diversity. Raenell helps drive the vision and direction of the club's workforce diversity strategy, collaborating with the senior leadership team, club employees and members of the community to advance diversity and inclusion.

Dorn helps lead the development of a comprehensive strategic workforce diversity plan for the organization, identifying accountability and ensuring plan initiatives are prioritized, operationalized and continuously assessed. In addition, Raenell partners with Major League Baseball's broader diversity and inclusion outreach efforts. She also serves on Major League Baseball's Quality Control Council, and is on the board of Crescent Cove.

She established a Sports Career Fair held toward the end of each season, which offers participants access to many sports teams and sports divisions of the Twins' media partners. Dorn is the liaison to the Twins Wives Organization and leads the group's efforts in both fundraising and in-kind giving.

Dorn was named Industry Leader and received the Women in Business award in 2008 by the Minneapolis/St. Paul Business Journal

She was born in New Prague, MN, and graduated from Metropolitan State (MN) University with a degree in Business Administration. Raenell resides in Eden Prairie, MN, with her husband, Harvey. They have two grown children, Bryan and Christopher, and one grandson, Brandon.



PAUL FROEHLE VICE PRESIDENT, TICKET OPERATIONS

Paul Froehle, who is in his 34th season with the Twins, was promoted to Vice President of Ticket Operations on December 18, 2013. Froehle joined the Twins in November 1985 as Ticket Manager for the club. He was promoted to Director of Ticket Operations in 1999. Prior to being named to his current position, he served as Senior Director of Ticket Operations since 2010.

Froehle oversees all ticket-related events hosted at Target Field, and at Hammond Stadium during Spring Training. His responsibilities include distribution, processing, design layout and reporting of all tickets associated with Twins Baseball and Target Field. He has been an active member of INTIX — International Ticketing Association, a nonprofit membership organization committed to leading the forum for the entertainment ticketing

industry. He is also a local member of TSG Ticket Services Group Upper Midwest, which promotes the common interests of ticket service professionals through the sharing of ideas, information, knowledge and experiences. Prior to joining the Twins, he was the Assistant Ticket Manager with the NHL's Minnesota North Stars. In 2003, Froehle was voted Ticketing Professional of the Year by the INTIX Association.

The Hibbing, MN, native graduated from Fridley High School, attended North Hennepin Community College and graduated from Metropolitan State (MN) University. Froehle resides in Minneapolis.



JASON LEE VICE PRESIDENT, BUSINESS STRATEGY AND ANALYTICS

Jason Lee joined the Twins as Vice President, Business Strategy and Analytics on December 17, 2018. In his current role, Lee leads the development of consumer insights, advanced business analytics and data-driven strategies aimed at driving growth and innovation for the Twins' business operations. His key responsibilities include overseeing business intelligence, revenue forecasting, consumer lifecycle modeling and predictive analytics, in order to accelerate the club's revenue growth and business performance.

Prior to joining the Twins, Lee served as Senior Business Development Manager at Amazon in New York, where he drove strategic growth partnerships and distribution for Amazon Prime Video. He also spent three years at Google, where he led data analytics and consumer insights in support of the company's advertising sales division. He has

also held prior roles at Uber, Paperless Post and Cartesian.

Lee is a native of Lenexa, KS. He attended Brown University, receiving a bachelor's degree in International Relations. He earned his MBA from Harvard Business School in 2016.

Jason and his wife, Nicole, reside in Minneapolis.



NANCY O'BRIEN VICE PRESIDENT, COMMUNITY ENGAGEMENT

Nancy O'Brien, who is in her 19th season with the Twins, was named Vice President, Community Engagement in February 2019. In her current role, O'Brien leads the team's community outreach efforts, highlighted by the work of the Twins Community Fund and the club's community relations department.

Prior to shifting to her current role, Nancy had served as the club's Vice President, Brand Marketing and Senior Director, Brand Marketing. She held a similar position with the Oakland Athletics as their Director of Advertising and Premium Seating, until she returned home to the Twin Cities and joined the Twins.

During her brand marketing leadership tenure, O'Brien helped launch the popular "Get to Know 'Em" and "Twins Territory" marketing campaigns, which have been recognized

with many creative honors.

O'Brien received her bachelor's degree in Economics from St. Olaf College and her MBA in marketing from the University of Minnesota, Carlson School of Management.

Nancy, along with husband, John, and children, Danny, Shea and Joey, reside in Plymouth, MN.



MIKE RADCLIFF VICE PRESIDENT, PLAYER PERSONNEL

Mike Radcliff, a member of the Twins organization since 1987, was named Vice President, Player Personnel in September 2007. He was named 2011 Scout of the Year in the Midwest by his peers in Major League Baseball and inducted into the Professional Scouts Hall of Fame in July 2014. In addition, Radcliff was the 2016 recipient of the George Genovese Lifetime Achievement Award in Scouting, given by the Professional Baseball Scouts Foundation. In his current role, he is involved in all evaluation processes—major league, minor league and amateur—and helps to oversee all of the scouting staffs, including pro, amateur and international.

Radcliff, who was named the Director of Scouting in 1993, was the longest-tenured scouting director in Major League Baseball. As Scouting Director, Radcliff managed 27

full-time and 34 part-time scouts, and coordinated the annual amateur draft as well as the international scouting staff.

Radcliff is a 1979 graduate of the University of Missouri and began his scouting career as an area scout with the Major League Scouting Bureau in 1983. He was hired as an area scout by the Twins in 1987 and promoted to Midwest Supervisor in 1988.

Mike and his wife, Sherry, have two grown children and reside in Overland Park, KS.



COACHES





ROCCO BALDELLI



MANAGER

NAMED MANAGER ON OCTOBER 25, 2018

B/T: R/R

Born: 9/25/1981 in Woonsocket, RI

Resides: Providence, RI School: Bishop Hendricken High School (Warwick, RI)

PERSONAL: Rocco Dan Baldelli...twitter: @roccodbaldelli...2008 winner of the Tony Conigliaro Award, given by the Boston Chapter of the BBWAA to the major league player who has overcome adversity through the attributes of spirit, determination and courage—trademarks of the former Red Sox star outfielder. 2004 inductee into the Rhode Island Italian-American Hall of Fame...named all-state in baseball, track, basketball and volleyball at Bishop Hendricken High School in Warwick, Rl...remains one of five Rhode Island natives to be selected in the first round of the regular phase of the June Draft, along with pitcher John LaRose (Boston, 1970), infielder Bill Almon (San Diego, 1974), pitcher Pat Combs (Philadelphia, 1988) and infielder Paul Konerko (Los Angeles-NL, 1994)...between 1965-86 the June Draft consisted of two phases.

MANAGERIAL CAREER: 2019 marks Baldelli's first career season as a major league manager.

COACHING CAREER HIGHLIGHTS: 2018 marked Baldelli's fourth season as a major league coach and first as Tampa Bay's Major League Field Coordinator, a newly

created position that was finalized Nov 17, 2017...in that role, he assisted Manager Kevin Cash and Bench Coach Charlie Montoyo during the game, worked with outfielders and focused on continued development of major league players...he spent the previous three seasons as Tampa Bay's first base coach from 2015-17, and at 33 years old when named to the post on December 19, 2014, he still remains the youngest coach in Rays history, supplanting Billy Hatcher, who was 37 as the first base coach for the inaugural Devil Rays in 1998...prior to joining the coaching staff, he spent four seasons (2011-14) in the Rays organization as a special assistant, baseball operations, a position he accepted in January of 2011 upon retiring from an 11-year career as an outfielder.

PLAYING CAREER: Played seven seasons in the major leagues, six with Tampa Bay (2003-04, 2006-08 & 2010) and one in Boston (2009)...selected by Tampa Bay in the first round (6th overall) of the 2000 First-Year Player Draft.

- Finished third in the 2003 AL Rookie of the Year balloting behind Kansas City's Angel Berroa and New York-AL's Hideki Matsui...received five first-place votes...led AL rookies in batting average (.289), runs (89) and triples (8).
- # His 27 stolen bases and 184 hits, were each one shy of Ted Williams' rookie season...his .289 average remains the club record for a rookie.
- * Recorded 39 hits in his first month in the major leagues (April 2003), still a club record for any player in April...is the last rookie to lead the AL in outfield assists (15) and one of only nine to do it since 1931.
- * In his first two seasons, hit .285 (329-for-1155) with 27 home runs and 44 stolen bases.
- Missed the entire 2005 season due to knee and elbow surgeries, and was limited by injuries for the rest of career...was ultimately forced to retire at the age of 29 in 2010.
- * Played final game in Game 1 of the 2010 ALDS vs. Texas.
- Drove in the go-ahead run in the Rays 3-1 win in Game 7 of the 2008 ALCS vs. Boston a fifth inning single off Jon Lester.
- e Is one of three players in Rays history to hit a home run in the World Series, coming in Game 5 at Philadelphia in 2008 off Ryan Madson.
- His only year outside the organization was 2009 when he signed as a free agent with the Red Sox.

		TWINS MANAGERS			
MANAGERS	SEASONS	FINISHES	WON	LOST	PCT.
Cookie Lavagetto*	1961	9th	25	41	379
Sam Mele*	1961-67	7th-2nd-3rd-6th-1st-2nd-6th	522	431	548
Cal Ermer*	1967-68	2nd-7th	145	129	529
Billy Martin*	1969	1st	97	65	599
Bill Rigney*	1970-72	1st	208	184	531
Frank Quilici*	1972-75	3rd-3rd-3rd-4th	280	287	494
Gene Mauch*	1976-80	3rd-4th-4th-4th-4th	378	394	490
Johnny Goryl	1980-81	3rd-6th	34	38	472
Billy Gardner	1981-85	(7th-4th)-7th-5th-2nd-6th	268	353	432
Ray Miller	1985-86	4th-7th	109	130	456
Tom Kelly	1986-2001	6th-1st-2nd-5th-7th-1st-2nd-5th-4th-5th-4th-4th-4th-5th-5th-2nd	1140	1244	478
		1st-1st-1st-3rd-1st-3rd-2nd-1st-1st-5th-5th-4th-5th			
Paul Molitor	2015-18	2nd-5th-2nd-2nd	305	343	471
				* - Decea	sed

						BALD	ELLI'	BAT	TING	RECO	IRD								
YEAR	CLUB	AVG	G	AB	R	Н	2B	3B	HR	RBI	SH	SF	HBP	BB	SO	SB	CS	OBP	OPS
2000	Princeton	.216	60	232	33	50	9	2	3	25	2	0	5	12	56	11	3	.269	.579
2001	Charleston SC	.249	113	406	58	101	23	6	8	55	5	6	11	23	89	25	9	.303	.697
2002	Durham	.292	23	96	13	28	6	1	3	7	2	0	0	0	23	2	5	.292	.760
	Orlando	.371	17	70	10	26	3	1	2	13	0	3	2	5	11	3	2	.413	.941
	Bakersfield	.333	77	312	63	104	19	1	14	51	4	1	7	18	63	21	6	.382	.917
2003	TAMPA BAY	.289	156	637	89	184	32	8	11	78	3	6	8	30	128	27	10	.326	.742
2004	TAMPA BAY	.280	136	518	79	145	27	3	16	74	3	6	8	30	88	17	4	.326	.762
2006	Durham	.404	12	47	7	19	5	0	0	4	0	0	0	4	10	0	1	.451	.962
	TAMPA BAY	.302	92	364	59	110	24	6	16	57	0	2	7	14	70	10	1	.339	.871
2007	Durham	.125	2	8	2	1	0	0	1	1	0	0	0	1	2	0	0	.222	.722
	Vero Beach	.000	2	5	1	0	0	0	0	0	0	0	0	1	1	0	0	.167	.167
	TAMPA BAY	.204	35	137	16	28	6	0	5	12	1	0	3	9	35	4	1	.268	.626
2008	Montgomery	.297	13	37	6	11	1	0	3	8	0	0	1	6	7	0	1	.409	.977
	Vero Beach	.216	11	37	3	8	1	0	2	8	0	0	1	4	10	2	0	.310	.715
	TAMPA BAY	.263	28	80	12	21	5	0	4	13	0	0	3	7	25	0	0	.344	.819
2009	Pawtucket	.077	4	13	1	1	0	0	0	1	0	1	1	0	5	0	0	.133	.210
	BOSTON	.253	62	150	23	38	4	1	7	23	0	1	2	- 11	37	1	0	.311	.744
2010	Durham	.273	11	44	7	12	3	0	2	8	0	2	1	1	11	0	0	.292	.769
	Charlotte	.283	12	46	6	13	4	0	0	6	0	- 0	0	1	11	0	0	.298	.667
	TAMPA BAY	.208	10	24	3	5	1	0	1	5	0	0	0	1	5	1	0	.240	.615
Minor	League Totals	.276	357	1353	210	374	74	11	38	187	13	13	29	76	299	64	27	.326	.757
Major	League Totals	.278	519	1910	281	531	99	18	60	262	7	15	31	102	388	60	16	.323	.766

BALDELLI'S DIVISION SERIES RECORD																			
YEAR	OPPONENT	AVG	G	AB	R	H	2B	3B	HR	RBI	SH	SF	HBP	BB	SO	SB	CS	OBP	OPS
2008	Chicago-AL	.200	8	20	4	4	0	0	2	6	0	0	0	3	5	0	0	.304	.804
2010	Texas	.000	1	3	0	0	0	0	0	0	0	0	0	0	2	0	0	.000	.000
Divisio	on Series Record	.091	9	23	4	4	0	0	2	6	0	0	0	3	7	0	0	.167	.258

BALDELLI'S LEAGUE CHAMPIONSHIP SERIES RECORD																			
YEAR	OPPONENT	AVG	G	AB	R	Н	2B	3B	HR	RBI	SH	SF	HBP	BB	SO	SB	CS	OBP	OPS
2008	Boston	333	2	6	1	2	0	0	10	4	0	0	0	1	3	0	0	.429	1 262

					BAL	DELL	I'S W	ORLD	I SER	IES R	ECOR	0							
YEAR	OPPONENT	AVG	G	AB	R	Н	2B	3B	HR	RBI	SH	SF	HBP	BB	SO	SB	CS	OBP	OPS
2008	Philadelphia	.167	3	6	1	1	0	0	1	100	0	0	0	1	2	0	0	.286	952





46 TONY DIAZ



THIRD BASE COACH

NAMED THIRD BASE COACH ON NOVEMBER IG. 2018

B/T: R/R Born: I/23/1977 in Santo Domingo, DR Resides: Scottsdale, AZ School: Florida International University

PERSONAL: Antonio Manuel Diaz...has two children: daughter, Gabriela (5/7/02) and son, Anthony (1/11/05)...Athlete of the Year at Gulf Coast Community College in 1995, hitting .349 with six home runs with 26 stolen bases, and was named the Athlete of the Year and Defensive Player of the Year...graduated from Florida International University in 1999 with a bachelor's degree in marketing...was awarded the Excellence Award in 1998 while at Florida International...authored the manual Practical English for Latin Players to help Latin baseball players diminish their language barrier... enjoys reading leadership books, watching motivational videos, and doing baseball clinics for young children...was recruited to play professional baseball by the late Don Odermann, who was the founder of the Latin Athletes Education Fund...played at the Gulf Coast Community College for Darren Mazeroski, son of Pirates Hall of Famer Bill Mazeroski.

COACHING CAREER HIGHLIGHTS: 2019 marks his first season as a coach for the Twins...enters his 20th season as a coach at some capacity at the professional level... also assists Baldelli in infield instruction...spent two seasons as Colorado's first base coach (2017-18)...managed the Salt River Rafters in the Arizona Fall League in 2016 (15-15)...managed seven seasons in Colorado's organization, five seasons for Rookie-Level Casper (2007-11) and one with Rookie-Level Grand Junction (2012)...compiled a record of 193-257, including a record of 43-33 (.566) in 2012...guided the Grand Junction Rockies to a 43-33 record in his first season in Grand Junction in 2012, and was inducted into the Pioneer League Hall of Fame the following year...prior to becoming

PROFE!	SSIONAL COACHING/MANAGING TIMELINE
2019	MINNESOTA THIRD BASE COACH
2017-18	COLORADO FIRST BASE COACH
	Rookie-Level Grand Junction Supervisor of Development
	Rookie-Level Grand Junction Manager
	Rookie-Level Casper Manager
	Rookie-Level Casper Hitting Coach
2000	AZ Rookie League-Tucson Hitting Coach

a manager, spent six seasons as the hitting coach for Casper (2001-06)...named Colorado's Player Development "Man of the Year" in 2002...began his minor league coaching career as the hitting coach for the Tucson Rockies in the Arizona Rockie League in 2000...prior to coaching in the minor leagues, was the assistant coach at both Columbus (1999) and Braddock (1998) High Schools in South Florida...assisted in the Rockies Dominican Instructional League every season with Colorado's organization...served as the third base coach and bench coach for Gigantes del Cibao in the Dominican Winter League during the 2015-16 season and as the third base coach for the Toros del Este of the Dominican Winter League during the 2012-13 season.

PLAYING CAREER: Played shortstop for one season before suffering a career-ending shoulder injury in 1996...selected by California in the 46th round of the 1995 First-Year Player Draft; signed by scout Tom Kotchman.

	DIAZ'S RECORD AS MANAGER												
YEAR	CLUB	LEAGUE	POSITION	WON	LOST	PCT.							
2007	Casper	Pioneer	4th in division/4th in division	22	53	.293							
2008	Casper	Pioneer	2nd in division/4th in division	36	37	.493							
2009	Casper	Pioneer	4th in division/4th in division	28	46	.378							
2010	Casper	Pioneer	3rd in division/3rd in division	37	39	.487							
2011	Casper	Pioneer	4th in division/3rd in division	27	49	.355							
2012	Grand Junction	Pioneer	4th in division	43	33	.566							
Minor L	eague Totals			193	257	.429							

TWINS COACHES

2015-17
2018
2002-14
1961-64
2013-16
1968
1968 1970-71
1991-98 2013-14
2013-14
2015-16
2019
2019
1962-64
1969
1991-2001
1981 2015-18
2015-18
1968-69, 79-80
1970-71
2015-18
2019
2015-19
2019
1983-86

*Kuehl, Karl	1977-82
*Lemon, Jim	.1965-67, 81-84
Liddle, Steve	2002-12
*Lopat, Ed*Lyons, Eddie	1961
*Lyons, Eddie	1976
*Maltzberger, Gordon	1962-64
*Martin Rilly	1965-68
*McCullough, Clyde	1961
*McMahon Don	1976-77
*Mele, Sam	1961
Montor, Paul	2000-01, 14
*Morgan, Vern	
Naragon, Hal	1963-66
Newman, Al	2002-05
Nossek, Joe Oldis, Bob	1976
Oldis, Bob	1968
Uliva, lony	. 19/6-/8, 85-91
Pascual, Camilo	1978-80
Pickler, Jeff	2017-18
*Podres, Johnny	1981-85
*Quilici, Frank	
Randall, Bobby	1980
Renick, Rick	1987-90
*Robertson, Sherry	19/0



BILL EVERS



MAJOR LEAGUE COACH

NAMED MAJOR LEAGUE COACH ON NOVEMBER 21, 2018

B/T: R/R Born: I/29/54 in New York, NY Resides: New Port Richey, FL School: Eckerd College

PERSONAL: William Joseph Evers...wife, Patricia...daughter, Kelly...son, William...1976 graduate of Eckerd College in St. Petersburg, receiving a management and recreation degree.

COACHING CAREER HIGHLIGHTS: 2019 will mark 44th season coaching at some capacity in professional baseball and third at the major league level...among additional duties, also assists Baldelli in catching instruction...he was the bench coach under Joe Maddon from 2006-07, the same time that Baldelli was an outfielder for the Devil Rays...spent 23 seasons in Tampa Bay's organization; was manager at Triple-A Durham as part of the Devil Rays' inaugural season in 1998...led Durham to the Governor's Cup Championship in 2002 and 2003...won five minor league championships: International League (2002 and '03), Florida State League (1997), and Texas League (1990 and '91)...other than Tampa Bay, also worked in the minor league systems of Chicago-NL (1980), New York-AL (1981-85, 93-95) and San Francisco (1986-92).

PLAYING CAREER: Former catcher in the Chicago-NL organization from 1976-79, hitting .251 (200-for-798) with 35 doubles, four triples, 11 home runs and 147 RBI; walked 161 times and struck out just 113 times in 274 minor league games...originally drafted by Chicago-NL in the sixth round of the 1976 First-Year Player Draft...also drafted by Montreal in 1975 and Cleveland in 1976.

PROFESSION.	AL COACHING/MANAGING TIMELINE
2019	MINNESOTA TWINS MAJOR LEAGUE COACH
2010-18	Tampa Bay Minor League Field Coordinator
2008-09	Tampa Bay Scout
2006-07	TAMPA BAY BENCH COACH
1998-2005	Triple-A Durham Manager
1997	Single-A St. Petersburg Manager
1996	GCL Rays Manager
1995	Triple-A Columbus Manager
1994	Double-A Albany-Colonie Manager
	reensboro/Double-A Albany-Colonie Manager
1992	Triple-A Phoenix Manager
1989-91	Double-A Shreveport Manager
1987-88	Single-A Clinton Manager
1986	Single-A Clinton Coach
	w York-AL Minor League Catching Instructor
1980C	hicago-NL Minor League Catching Instructor

	EVERS' BATTING RECORD																		
YEAR	CLUB	AVG	G	AB	R	Н	2B	3B	HR	RBI	SH	SF	HBP	BB	SO	SB	CS	OBP	OPS
1976	GCL Cubs	.261	43	142	21	37	9	1	2	31	0	2	0	32	14	1	0	.392	.772
1977	Pompano Beach	.245	116	359	54	88	16	1	5	55	5	4	3	59	53	9	2	.353	.690
1978	Wichita	.250	3	4	0	1	0	. 0	0	1	0	0	1	0	0	0	0	.400	.650
	Midland	.273	26	77	14	21	3	1	0	10	0	2	0	9	15	0	0	.341	.679
	Pompano Beach	.226	56	159	20	36	5	1	2	34	2	3	0	41	20	5	0	.379	.687
1979	Wichita	.300	27	50	8	15	2	0	2	14	0	1	0	17	10	2	3	.471	.931
	Midland	.286	3	7	0	2	0	0	. 0	2	0	0	1	3	1	0	0	.545	.831
Minor	League Totals	.251	274	798	117	200	35	4	-11	147	7	12	5	161	113	17	5	.375	.721

			EVERS' RECORD AS MANAGE	1		
YEAR	CLUB	LEAGUE	POSITION	WON	LOST	PCT.
1987	Clinton	Midwest	2nd in division	72	67	.518
1988	Clinton	Midwest	3rd in division	78	62	.557
1989	Shreveport	Texas	2nd in division	75	61	.551
1990	Shreveport	Texas	3rd in division	65	68	.489
1991	Shreveport	Texas	1st in division	86	50	.632
1992	Phoenix	Pacific Coast	7th in division	66	78	.458
1993	Greensboro	South Atlantic		45	25	.643
=11	Albany-Colonie	Eastern	4th in division	34	33	.507
1994	Albany-Colonie	Eastern	3rd in division	71	70	.505
1995	Columbus	International	2rd in division	71	68	.511
1996	GCL Devil Rays	Gulf Coast	4th in division	24	35	.407
1997	St. Petersburg	Florida State	3rd in division	81	56	.591
1998	Durham	International	1st in division	80	64	.556
1999	Durham	International	1st in division	83	60	.580
2000	Durham	International	1st in division	81	62	.556
2001	Durham	International	2nd in division	74	70	.525
2002	Durham	International	1st in division	80	84	.488
2003	Durham	International	2nd in division	73	67	.521
2004	Durham	International	2nd in division	77	67	.535
2005	Durham	International	2nd in division	67	79	.451
Minor	League Totals	www.ale		1381	1226	.530



JEREMY HEFNER



ASST. PITCHING COACH

NAMED ASSISTANT PITCHING COACH ON NOVEMBER IG. 2018

B/T: R/R Born: 3/II/1986 in Perkins. OK Resides: Collinsville, OK School: Oral Roberts University

PERSONAL: Jeremy Scott Hefner...2004 graduate of Perkins-Tryon High School in Perkins, OK...attended Oral Roberts University in 2007 after two years at Seminole State College.

COACHING CAREER HIGHLIGHTS: 2019 marks his first career coaching experience at any professional level...spent 2017-18 as a Major League Advance Scout for Twins, a role in which he was responsible for overseeing the Advance process (game planning and shifts, etc.) and helping with the development of major league players.

PROFESSIONAL COACHING TIMELINE 2019......MINNESOTA ASSISTANT PITCHING COACH 2017-18......Minnesota Major League Advance Scout

PLAYING CAREER: Played 11 seasons professionally from 2007-17, spending five seasons in San Diego's organization (2007-11), three with New York-NL (2012-14), three with Gigantes del Cibao (2015-17) and one with St. Louis (2016)...pitched two seasons in the major leagues with the Mets from 2012-13, going 8-15, 4.65 ERA (224.1 IP, 116 ER) with 55 walks and 161 strikeouts in 50 games (36 starts)...drafted by New York-NL in the 46th round of the 2004 First-Year Player Draft and again in the 48th round of the 2005 First-Year Player Draft. selected by San Diego in the 10th round of the 2007 First-Year Player Draft.

- # Made his major league debut April 23, 2012 vs. San Francisco, allowing three hits and one walk with three strikeouts.
- # Earned his first major league win May 29, 2012 vs. Philadelphia, pitching 6.0 innings, allowing three runs with four strikeouts.
- Became the first pitcher in franchise history to earn his first major league win and hit his first major league home run (off Joe Blanton) in the same game on May 29 vs. Philadelphia...the last major leaguer to previously accomplish that feat was Dennis Tankersley for San Diego vs. Montreal, on May 15, 2002...Hefner was the first Mets pitcher to hit a home run since Johan Santana went deep off Cincinnati's Matt Maloney on July 6, 2010.
- Named to both the Texas League's Southern Division All-Star team and the postseason All-Star team in 2010...ranked third in the league in ERA (2.95)...also ranked among Texas League leaders in innings pitched (1st 167.2) and strikeouts (4th 115).
- * Named San Diego's minor league Pitcher of the Year in 2008.
- * Tied for third in Northwest League in strikeouts in 2007 (74).

						HEF	ER'S	PIT	CHING	RECO	IRD								
YEAR	CLUB	W-L	ERA	G	GS	CG	SH	SV	IP	Н	R	ER	HR	НВ	BB	SO	WP	K/9	BAA
2007	Eugene	2-5	3.90	17	11	0	0	0	62.1	51	33	27	3	2	20	74	8	10.7	.221
2008	Lake Elsinore	0-0	3.60	1	1	0	0	0	5.0	3	2	2	0	0	2	- 6	. 0	10.8	.167
	Fort Wayne	10-5	3.33	29	24	0	0	0	140.1	117	53	52	12	3	41	144	7	9.2	.228
2009	Portland	0-0	3.38	1	1	0	0	0	5.1	7	2	2	0	0	2	5	0	8.4	.318
	Lake Elsinore	14-9	4.12	27	27	0	0	0	150.2	165	81	69	13	11	38	142	9	8.5	.284
2010	San Antonio	11-8	2.95	28	28	2	0	0	167.2	156	63	55	11	5	51	115	7	6.2	.254
2011	Tucson	9-7	4.98	28	28	0	0	0	157.1	178	101	87	21	3	61	120	7	6.9	.283
2012	Buffalo	5-2	2.77	10	9	0	0	0	61.2	55	25	19	4	0	10	37	1	5.4	.329
	NEW YORK-NL	4-7	5.09	26	13	0	0	0	93.2	110	55	53	9	2	18	62	7	6.0	.287
2013	NEW YORK-NL	4-8	4.34	24	23	0	0	0	130.2	132	75	63	20	5	37	99	1	6.8	.260
2014	GCL Mets	0-0	3.00	3	3	0	0	0	6.0	4	2	2	0	0	0	2	0	3.0	.200
	St. Lucie	0-0	9.00	3	3	0	0	0	8.0	8	8	8	1	0	9	9	0	10.1	.267
2016	GCL Cardinals	0-0	3.00	2	2	0	0	0	6.0	4	2	2	2	0	0	9	0	13.5	.182
	Memphis	3-6	5.25	18	18	0	0	0	97.2	103	59	57	12	4	39	82	8	7.6	.269
Minor	League Totals	54-42	3.96	167	155	2	0	0	868.0	851	431	382	79	28	273	745	47	7.7	.258
Major	League Totals	8-15	4.65	50	36	0	0	0	224.1	242	130	116	29	7	55	161	8	6.46	.272



RUDY HERNANDEZ

ASST. HITTING COACH

NAMED ASSISTANT HITTING COACH ON NOVEMBER 12, 2014

B/T: R/R

Born: 4/9/1965 in Turmero, Aragua, VZ

Resides: Maracay, VZ

PERSONAL: Rodolfo Jesus Hernandez...wife, Andrea...son, Bryan...resides in Maracay, VZ.

COACHING CAREER HIGHLIGHTS: 2019 marks his 24th season in Twins organization and 19th in a coaching capacity...in 2017, as assistant hitting coach, the Twins scored 815 runs, the fourth most in club history; they hit 206 home runs, the third most in club history...in 2017, Twins hitters ranked third in the AL in walks (593) and fourth in runs scored (815) and on-base percentage (.334)...named Twins assistant hitting coach November 12, 2014...named Appalachian League Manager of the Year after 41-22, first place finish in 2001...managed San Joaquin in Venezuelan Summer League in 2000...managed Aragua in Venezuelan Winter League in 1999 and 2000...has career minor league managerial record of 139-102 (.577).

PLAYING CAREER: Played five seasons in New York Mets system (1987-91), hitting .250 (410-for-1637) with 55 doubles, 14 triples, three home runs and 156 RBI in 493 games...played second base and third base...played three

PROFESSIO	NAL COACHING/MANAGING TIMELINE
2015-19	MINNESOTA ASSISTANT HITTING COACH
2013-14	GCL Twins Coach
2012	Double-A New Britain Coach
2011	
2010	Double-A New Britain Coach
2009	GCL Twins Coach
2005-08	Single-A Beloit Coach
	Single-A Quad City Coach
2002-03	
2001	Rookie-Elizabethton Manager
1996-2000	Instructor at Twins Venezuelan Academy

years of summer ball in Venezuela, 1993-96...played in Mexican League in 1992..signed by New York-NL as an undrafted free agent in 1986.

						HERN.	ANDEZ	'S PL	AYINE	REC	DRD								
YEAR	CLUB	AVG	G	AB	R	H	2B	3B	HR	RBI	SH	SF	НВ	BB	SO	SB	CS	E	OBP
1987	Kingsport	.264	66	216	33	57	10	1	2	27	4	2	1	31	41	8	3	22	.356
1988	Kingsport	.296	72	284	52	84	14	3	1	54	3	0	2	44	38	15	7	18	.394
1989	St. Lucie	.250	115	348	49	87	8	5	0	23	11	2	2	22	50	14	10	16	.297
1990	Jackson	.242	123	443	63	107	14	5	0	30	7	4	3	41	61	32	16	13	.308
1991	Williamsport	.217	117	346	38	75	9	0	0	22	6	2	0	67	69	25	14	21	.342
Minor	League Totals	.250	493	1637	235	410	55	14	3	156	31	10	8	205	259	94	50	90	.335

			HERNANDEZ'S RECORD AS MANAGER			
YEAR	CLUB LI	EAGUE	POSITION	WON	LOST	PCT.
2000	San Joaquin Ve	enezuelan Summer	2nd in division	35	24	.593
2001	Elizabethton A	ppalachian	1st in division	41	22	.651
2002	GCL Twins G	ulf Coast	2nd in division	35	25	.583
2003	GCL Twins G	ulf Coast	3rd in division	28	31	.475
Minor	League Totals	# NO.5		139	102	.577

TWINS ALL-TIME INDIVIDUAL SINGLE-SEASON BATTING LEADERS BY POSITION

POS AVERAGE C Joe Mauer,

C Joe Mauer, .365 - 2009 1B Rod Carew, .388 - 1977 2B Rod Carew, .364 - 1974

3B Rich Rollins, .307 - 1963 **SS** Cristian Guzmán, .302 - 2001

OF Kirby Puckett, .356 - 1988 **DH** Paul Molitor, .341 - 1996

P Camilo Pascual, .268 - 1962

HOME RUNS

Joe Mauer, 28 - 2009 Harmon Killebrew, 49 - 1964, 69 Brian Dozier, 40 - 2016 Gary Gaetti, 34 - 1986 Roy Smalley, 24 - 1979

Bob Allison, 35 in 1963 Jason Kubel, 28 - 2009

J. Kaat ('64) and P. Ramos ('61), 3

RUNS BATTED IN

Joe Mauer, 96 - 2009 Harmon Killebrew, 140 - 1969 Brian Dozier, 93 - 2017 Gary Gaetti, 109 - 1987 Roy Smalley, 95 - 1979 Kirby Puckett, 121 - 1988 Paul Molitor, 113 - 1996 Camilo Pascual. 19 - 1962

RUNS SCORED

Joe Mauer, 98 - 2008 Rod Carew, 128 - 1977 Chuck Knoblauch, 140 - 1996 Corey Koskie, 100 - 2001 Zoilo Versalles, 126 - 1965 César Tovar, 120 - 1970 Paul Molitor, 99 - 1996 Jim Kaat, 17 - 1970



WES JOHNSON



PITCHING COACH

NAMED PITCHING COACH ON NOVEMBER 16, 2018

B/T: R/R Born: 9/9/1971 in Atlanta, GA Resides: Fayetteville, AR School: Bishop Sylvan Hills High School (Sherwood, AR)

PERSONAL: Sherwood, Arkansas native, graduated from University of Arkansas at Monticello in 1994, earning a degree in Marketing...attended Sylvan Hills High School in Atlanta, GA...while coaching at Dallas Baptist University, worked to earn his masters in Kinesiology...is married to wife, Angie; three kids, Ryan, Anna, and Ava.

COACHING CAREER HIGHLIGHTS: 2019 marks his first season in professional baseball/Major League Baseball after nine seasons at the college level..becomes the first pitching coach in major league history to make the jump directly to the major leagues from college..helped guide Arkansas to runner-up finish at the 2018 College World Series...helped lead Mississippi State to the 2016 SEC regular season title and reached the NCAA Super Regionals in his only season for the Bulldogs... in 2016, six Mississippi State pitchers were selected in the First-Year Player Draft, most notably Dakota Johnson 34th overall by St. Louis...in 2015, at Dallas Baptist, Johnson had five pitchers chosen in the first 12 rounds, more than any Southeastern

	COACHING TIMELINE
2019	MINNESOTA PITCHING COACH
2018	University of Arkansas Pitching Coach
2017	
	Mississippi State University Asst./Pitching Coach
	5Dallas Baptist University Asst./Pitching Coach
2010-1	1 University of Central Arkansas Asst./Pitching Coach

Conference school...during his collegiate tenure 30 pitchers were drafted by major league teams...prior to coaching collegiately, he spent four seasons as the head coach of Abundant Life High School in Sherwood, Arkansas, guiding the Owls to a 102-25 overall record...led ALHS to two straight state championships, winning in 2006 and 2007...coached American Legion from 1997-2007; 28 players signed an NCAA Letter of Intent.

TWINS ALL-TIME PITCHING AND HITTING COACHES

PITCHING COACHES	
Wes Johnson	2019
Garvin Alston	2018
Neil Allen	2015-17
Rick Anderson	2002-14
Dick Such	1985-2001
Johnny Podres	1981-85
Camilo Pascual	1978-80
Don McMahon	1976-77
Lee Stange	
Bob Rodgers	1974
Al Worthington	1972-73
Marvin Grissom	1970-71
Early Wynn	1967-69

NOTE: Coaches	pre-1966	were c	lassified	as	"coaches"	
---------------	----------	--------	-----------	----	-----------	--

HITTING COACHES	
James Rowson	2017-19
Tom Brunansky	2013-16
Joe Vavra	2005-12
Scott Ullger	1999-2004
Terry Crowley	1991-98
Tony Oliva	
Jim Lemon	1981-84
Tony Oliva	1977-78
Eddie Lyons	1976
Ralph Rowe	1972-75
Art Fowler	1969
Jim Lemon	1965-67

AL TEAM BATTING LEADERS SINCE 2017 RIINS DOUBLES WALKS AVERAGE ON-BASE % 1. Houston - .269 1. Houston - .337 1. Houston - 2.971 1. New York - 1.709 1. Boston - 657 1. New York - 1.241 2. Boston - 2,970 2. Houston - 1,693 2. Cleveland - 630 2. Cleveland - 1,158 2. Boston - .263 2. Cleveland - .335 3. Boston - .334 3. Cleveland - 2,896 3. Boston - 1,661 3. Oakland - 627 3. Boston - 1,140 3. Cleveland - .261 4 New York - 334 4. Seattle - 2.838 4 Cleveland - 1 636 4 Houston - 624 4. Minnesota - 1.127 4 Seattle - 257 5. New York - 2,837 5. Minnesota - 1.553 5. Minnesota - 603 5. Oakland - 1.115 5. New York - .255 5. Minnesota - .326 6. Minnesota - 2,823 6. Oakland - 1,552 6. Toronto - 589 6. Texas - 1.099 6. Minnesota - .255 6. Tampa Bay - .325



SON



HITTING COACH

NAMED HITTING COACH ON DECEMBER 2, 2016

B/T: R/R Born: 9/12/1976 in Mount Vernon, NY Resides: Spring Hill, FL School: Mount St. Michael High School (Bronx, NY)

PERSONAL: James Frank Rowson...wife, Maria...children, Katiria, Kiana and Gabriella...1994 graduate of Mount St. Michael High School (Bronx, NY).

COACHING CAREER HIGHLIGHTS: 2019 marks his 18th season coaching at the professional level...under his first year as Twins hitting coach in 2017, the club scored 815 runs, the fourth most in club history; and hit 206 home runs, the third most in club history...in 2017, Twins hitters ranked third in the AL in walks (593) and fourth in runs scored (815) and on-base percentage (.334)... hired as Twins hitting coach December 2, 2016...served as Chicago-NL hitting coach from 2012-13.

PLAYING CAREER: Spent three minor league seasons in the Seattle (1995-96) and New York-AL (1997) organizations before playing for Cook County in the Independent Heartland League in 1998...hit .204 (111-for-544) with 26 doubles,

seven triples, nine home runs, 60 RBI, 73 runs scored and 23 stolen bases in

2017-19	MINNESOTA HITTING COACH
2014-16	New York-AL Minor League Hitting Coordinator
2012-13	CHICAGO-NL HITTING COACH
2012	Chicago-NL Minor League Hitting Coordinator
2008-11	New York-AL Minor League Hitting Coordinator
2006-07	Single-A Tampa Hitting Coach
2004-05	Single-A Rancho Cucamonga Hitting Coach
2003	Single-A Cedar Rapids Hitting Coach
2002	Rookie-Provo Hitting Coach

PROFESSIONAL COACHING TIMELINE

178 career professional games...selected by Seattle in ninth round of 1994 First-Year Player Draft.

	ROWSON'S PLAYING RECORD																		
YEAR	CLUB	AVG	G	AB	R	Н	2B	3B	HR	RBI	SH	SF	НВ	BB	SO	SB	CS	OBP	OPS
1995	AZL Mariners	.189	30	106	9	20	6	1	0	9	1	1	3	6	38	9	2	.250	.514
1996	Everett	.221	53	181	30	40	9	2	4	24	0	1	3	26	68	4	2	.327	.686
1997	Oneonta	.195	12	41	8	8	2	2	0	4	0	0	0	4	17	1	0	.267	.608
	Greensboro	.286	8	21	- 1	6	1	- 0	0	2	1	0	0	5	8	0	0	.423	.756
	Tampa	.060	25	50	2	3	2	0	0	4	1	0	1	4	29	2	1	.145	.245
1998	Cook County (Ind.)	.234	50	145	23	34	6	2	5	17	0	2	0	11	41	7	2	.285	.692
Indep	endent League Totals	.234	50	145	23	34	6	2	5	17	0	2	0	11	41	7.	2	.285	.692
Minor	League Totals	.193	128	399	50	77	20	5	4	43	3	2	7	45	160	16	5	.285	.583





DEREK SHELTON



BENCH COACH

NAMED BENCH COACH ON NOVEMBER 6. 2017

B/T: R/R

Born: 7/30/1970 in Carbondale, IL

Resides: St. Pete Beach, FL School: Southern Illinois University

PERSONAL: Derek Lee Shelton...wife, Alison...three children, Jackson, Isabella and Gianna...father, Ron, was a left-handed pitcher for Bluefield (Baltimore) in Appalachian League from 1966-67...attended Warren Township High School; his number 8 is currently retired...graduated from Southern Illinois University with a degree in criminal justice...caught four seasons from 1989-92...as a junior, led the Missouri Valley Conference by throwing out 43% of opposing base stealers...named to All-Missouri Valley Conference Academic Team as junior in 1991...serves as a spokesman for Speed Hitter, a batting practice aid for players of all ages...along with wife Alison, ran a mystery ball event while with the Rays and raised over \$200,000 for Johns Hopkins All Children's Hospital in St. Petersburg, FL.

COACHING CAREER HIGHLIGHTS: 2019 marks 15th season as a coach in some capacity at the major league level, second as Twins bench coach, serving 2018 under Manager Paul Molitor...managed in Molitor's absence (attended HOF induction ceremonies) July 28-29, 2018 at Boston (0-2)...still remains longest tenured hitting coach in Tampa Bay's history, having spent seven seasons as hitting coach under Joe Maddon (2010-16)...in first full season with Indians in 2006, the club finished second in baseball in runs scored (860)...over his five-year tenure with Cleveland, they ranked fifth in baseball in runs scored, third in OBP and sixth in SLG...served as hitting coach for MLB All-Star team that played in five games against Chinese Taipei national team in Taiwan in November of 2011.

PROFESS	IONAL COACHING/MANAGING TIMELINE
2018-19	MINNESOTA BENCH COACH
	TORONTO QUALITY CONTROL COACH
2005-09	CLEVELAND HITTING COACH
2003-05	Cleveland Minor League Hitting Coordinator
	Single-A Staten Island Manager
2000-01	GCL Yankees Manager
1999	Double-A Norwich Coach
1998	Single-A Tampa Coach
1997	GCL Yankees Coach

PLAYING CAREER: Played two seasons as a catcher in New York-AL's

organization from 1992-93, combining to hit .341 in 46 games, including a .382 batting average for Rookie-Oneonta in 1992...underwent elbow surgery after 1993 season, ending playing career.

	SHELTON'S PLAYING RECORD																		
YEAR	CLUB	AVG	G	AB	R	Н	2B	3B	HR	RBI	SH	SF	НВ	BB	SO	SB	CS	E.	OBP
1992	Oneonta	.382	23	68	4	26	4	0	0	13	3	1	1	13	15	0	0	1	.482
1993	Greensboro	.291	23	55	7	16	4	0	1	6	1	1	0	6	4	0	0	2	.355
Minor	League Totals	.341	46	123	11	42	8	0	- 1	19	4	2	1	19	19	0	0	3	428

			SHELTON'S RECORD A	S MANAGER			
YEAR	CLUB	LEAGUE	POSITION	Mai Tallana	WON	LOST	PCT.
2000	GCL Yankees	Gulf Coast League	1st		38	22	.633
2001	GCL Yankees	Gulf Coast League	1st		35	25	.583
2002	Staten Island	New York-Penn League	1st		48	26	.649
Minor	League Totals	EV 18 18 1			121	73	.624

	TV	VINS MILESTONE WINS		
WIN	DATE	OPPONENT	SCORE	WINNING PITCHER
1	April 11, 1961	at New York-AL	6-0	Pedro Ramos
500	August 23, 1966	at Washington	7-0	Jim Kaat
1,000	July 12, 1972	vs. Milwaukee	7-1	Bert Blyleven
1,500	August 17, 1978	vs. Kansas City	6-5	Roger Érickson
2,000	September 25, 1985	at Texas	5-1	Bert Blyleven
2,500	September 28, 1991	at Toronto	5-0	Jack Morris
3,000	May 4, 1999	vs. New York-AL	8-4	Mike Lincoln
3,500	May 7, 2005	at Tampa Bay	8-1	Kyle Lohse
4,000	September 12, 2010	at Cleveland	6-2	Kevin Slowey
4,500	September 29, 2017	vs. Detroit	6-3	José Berríos



TOMMY WATKINS



FIRST BASE COACH

NAMED FIRST BASE COACH ON NOVEMBER IG. 2018

B/T: R/R Born: 6/18, 1980 in Ft. Myers, FL Resides: Ft. Myers, FL School: Riverdale High School (Ft. Myers, FL)

PERSONAL: Thomas Gray Watkins Jr... 1998 graduate of Riverdale (FL) High School.

COACHING CAREER HIGHLIGHTS: 2019 marks his 10th season coaching/ managing at some capacity in the Twins organization, first at the major league level...also assists Baldelli in outfield instruction...managed Single-A Cedar Rapids in 2017 to a record of 75-65 and a second place finish; lost in the semifinals to Quad Cities.

PLAYING CAREER: Had contract selected August 8, 2007 by Minnesota after spending 10 years in the Twins minor league system...made major league debut

IMELINE
BASE COACH
oga Manager
oids Manager
Hitting Coach
Hitting Coach

sperialing to years in the Wills inhibit reague system...made major league debut as pinch-hitter, August 10, 2007 at Los Angeles-AL...singled off Jarrod Washburn for first career hit, August 15, 2007 at Seattle...disabled for remainder of that season with lower abdominal muscle strain suffered August 23 and never returned to the major leagues...selected by Minnesota in the 38th round of the 1998 First-Year Player Draft; signed by scout Brad Weitzel.

	WATKINS' PLAYING RECORD																		
YEAR	CLUB	AVG	G	AB	R	Н	2B	3B	HR	RBI	SH	SF	НВ	BB	SO	SB	CS	OBP	OPS
1998	GCL Twins	.219	33	73	8	16	5	0	0	8	1	1	0	9	11	5	0	.301	.589
1999	GCL Twins	.263	49	152	30	40	10	0	1	12	7	1	2	28	21	4	4	.383	.731
2000	Elizabethton	.221	37	113	15	25	2	1	0	15	2	2	2	14	23	4	1	.313	.570
2001	Quad Cities	.230	73	191	31	44	9	0	2	16	6	1	2	28	36	4	2	.333	.642
2002	Ft. Myers	.234	94	269	38	63	10	0	2	24	7	2	3	29	46	10	5	.314	.607
2003	Ft. Myers	.259	104	347	53	90	9	2	1	35	8	3	5	34	44	11	5	.332	.637
2004	New Britain	.267	116	397	64	106	21	1	8	47	12	4	5	45	77	20	9	.346	.731
2005	New Britain	.229	116	319	50	73	19	0	4	24	13	0	5	31	65	12	7	.307	.633
2006	New Britain	.218	32	101	9	22	2	1	0	8	2	0	1	10	26	3	1	.295	.552
	Rochester	.276	60	174	25	48	10	0	4	23	5	1	1	18	25	7	2	.345	.748
2007	Rochester	.272	110	349	53	95	22	0	8	49	7	3	4	39	63	12	7	.349	.753
	MINNESOTA	.357	9	28	2	10	0	0	0	0	0	0	0	4	4	1	0	.438	.795
2008	Rochester	.219	76	233	32	51	9	3	1	18	5	0	2	25	31	5	4	.300	.596
2009	Rochester	.248	59	129	18	32	6	0	0	11	5	1	0	11	21	2	3	.305	.600
Minor	League Totals	.248	959	2847	426	705	134	8	31	290	80	19	32	321	489	99	50	.329	.662
Major	League Totals	.357	9	28	2	10	0	0	0	0	0	0	0	4	4	- 1	0	.438	.795

WATKINS' RECORD AS MANAGER									
YEAR	CLUB	LEAGUE	POSITION	WON	LOST	PCT.			
2017	Cedar Rapids	Midwest League	2nd in first half/2nd in 2nd half	75	65	.536			

TWINS WITH 30-DOUBLE/30-HOMER SEASONS									
Tony Oliva	1964	43 2B, 32 HR	Justin Morneau	2007	31 2B, 31 HR				
Kirby Puckett	1986	37 2B, 31 HR	Michael Cuddyer	2009	34 2B, 32 HR				
Gary Gaetti	1986	34 2B, 34 HR	Justin Morneau	2009	31 2B, 30 HR				
		36 2B, 31 HR	Josh Willingham						
		37 2B, 34 HR	Brian Dozier						



DANIEL ADLER
DIRECTOR, BASEBALL OPERATIONS

Daniel Adler begins his second season with the Twins as Director of Baseball Operations. He is responsible for heading up the Baseball Research and Development efforts, and is involved in all facets of Baseball Operations, including arbitration, roster construction, athletic performance, player acquisition and player development.

Adler began his career in baseball interning with the Labor Relations Department of Major League Baseball during the summers of 2009 and 2011. After his experiences with MLB, Daniel worked for Boston Consulting Group, focusing

on assessing the firm's internal analytic capabilities. In March 2012, he was hired by the Jacksonville Jaguars of the NFL to launch and direct a newly created football Research and Development department, one of the first of its kind in the NFL.

Adler, a native of Cleveland, OH, earned his Bachelor of Arts in Economics, J.D. and MBA from Harvard University. Daniel and his wife, Michele, live in Minneapolis.



FRED GUERRERO DIRECTOR, LATIN AMERICA SCOUTING AND U.S. INTEGRATION

Fred Guerrero began his career with the Twins in 2004 as Dominican Scout Supervisor, signing players like Danny Santana, Jorge Polanco, Miguel Sanó, Félix Jorge, Randy Rosario, Fernando Romero, Lewin Diaz and Wander Javier.

Guerrero's responsibilities include traveling around Latin America to scout and sign young talent to be developed in the Twins Dominican Republic Academy.

He was promoted to his current role in 2014 and has since signed Brusdar Graterol, Edwar Colina and Yunior Severino, while helping in the acquisition of Adalberto Mejía, Steven Moya, Jorge Alcala, Gilberto Celestino and Juan Duran.

Guerrero graduated from Cañada College in Redwood City, California.

Fred and his wife, Anny, have three sons, David, Samuel and Gabriel, and make their home in Ft. Myers, FL.



SEAN HARLIN DIRECTOR, BASEBALL TECHNOLOGIES AND VIDEO

Sean Harlin begins his 28th year with the Twins and second in his current role, a position he was named to in January 2018. Harlin attended St. John's University in Collegeville, MN, where he received his B.A. in English.

In his role as Director of Baseball Technologies and Video, Harlin is responsible for researching, selecting and implementing new baseball technologies for use in the major leagues, player development and scouting, as well as overseeing the Twins' major league and minor league video coaching programs.

Harlin began his career with the Twins in 1992 as an office services assistant until joining the Twins media relations department, where he served as Manager of Media Relations from 1994-2005. He was the Director of Major League Video from 2006-17.

Sean, his wife, Andrea, and their son, Tadhg, reside in Eagan, MN.



MIKE HERMAN DIRECTOR, TEAM TRAVEL

Mike Herman begins his 21st season with the Twins and eighth as Director of Team Travel. He is responsible for planning and implementing the club's travel needs, including charter aircraft, ground transportation and hotel accommodations for the entire traveling party during spring training, the regular season and postseason.

Herman began his career with the Twins as a Media Relations Intern in 1999 before being hired full-time as a Media Relations Assistant at the start of the 2000 season. He also held the positions of Assistant Manager of Media

Relations (2001-03) and Manager of Media and Player Relations (2004-06). He was named Director of Baseball Communications in 2007 and served in that role until being named to his current position in June 2012.

After graduating from Hopkins (MN) High School, Herman attended St. Olaf College, where he played baseball and graduated in 1998 with a degree in Communications.

Mike, his wife, Brittany, and their sons, Cole and Chase, reside in Plymouth, MN.



SEAN JOHNSON DIRECTOR, AMATEUR SCOUTING

Johnson begins his third season in his current role after being promoted in December 2016. He joined the Twins as an area scout in 2002, originally scouting Arizona, New Mexico, Utah, Wyoming and Colorado. In 2007, Sean was promoted to West Coast Supervisor, overseeing the amateur scouts on the West Coast for the June First-Year Player Draft.

In his role, Sean establishes the Minnesota Twins Amateur Scouting philosophies. Sean is responsible for the strategic preparation of the First-Year Player Draft and developing the 27-man amateur scouting staff.

Johnson was a catcher at Wichita State (KS) University from 1996-98 and received his B.A. in Exercise Science and Sport Administration in 1999. Following his playing career, he worked as the Director of Baseball Operations at Wichita State from 2000-01.



BRAD STEIL DIRECTOR, PROFESSIONAL SCOUTING

Brad Steil begins his 18th year in the Twins organization and second as Director of Pro Scouting. He spent five seasons as Twins Director of Minor League Operations, after spending the previous five seasons as Director of Baseball Operations. Steil's duties include management of professional scouting staff, coordination of scouting philosophies, and assistance to Derek Falvey and Thad Levine with personnel decisions.

Steil was hired as the Administrative Assistant for Scouting in 2001 and was promoted to Baseball Operations
Assistant in July 2003. He was named Assistant Director of Baseball Operations in January 2006 and was eventually promoted to Director of Baseball
Operations in September 2007.

Steil is a native of Litchfield, MN, and graduated magna cum laude from Concordia College (Moorhead) in 1999. He also attended the St. Thomas Graduate School of Business (1999-2000).

Brad and his wife, Megan, and daughter, Aubrey, reside in Ham Lake, MN.



KATE TOWNLEY DIRECTOR, BASEBALL ADMINISTRATION

Kate Townley was promoted to Director, Baseball Administration in January 2019. In her current role, Kate is responsible for negotiating six-year free agent, pre-arbitration and arbitration contracts. She also helps lead diversity initiatives on behalf of the Baseball Operations department through active recruitment. Townley collaborates with the Vice President of Diversity and Inclusion, and the Human Resources department, to develop meaningful connections to colleges and universities, thereby generating a pipeline of diverse candidates for all potential job openings.

She began her career with the Twins as an intern in March 2005 before being hired full time as Administrative Assistant, Scouting, in September of that year. Kate then transitioned over to Manager, Minor League Administration in 2007. Townley's additional responsibilities include administrating contracts for players, staff and team personnel, submitting waiver claims, coordinating all major league player transactions, and the maintenance of the club's 40-man roster. Additionally, she will continue to be responsible for preparing major league team budgets, including regular season and spring training.




JEREMY ZOLL DIRECTOR, MINOR LEAGUE OPERATIONS

Jeremy Zoll begins his second season with the Twins as Director of Minor League Operations. Zoll's professional experience began with a summer internship with the Reds in 2011, which was followed by a video internship in 2012 for Toronto's minor league affiliate in Vancouver. In 2013, he started working for the Los Angeles Angels of Anaheim, where he coordinated the organization's efforts in advance scouting.

After working for the Angels for three years, Zoll worked for the Los Angeles Dodgers, serving as their Assistant Director of Player Development for two seasons. While with the Dodgers, he worked on a variety of organizational initiatives ranging from developmental player plans to experimental programs with the Research and Development department.

Zoll grew up in Ridgewood, NJ, and earned his Bachelor of Arts in East Asian Studies with a minor in Economics from Haverford College, while also catching and serving as a captain in his senior season for the Fords baseball team.





MICHAEL CUDDYER
SPECIAL ASSISTANT, BASEBALL OPERATIONS

Michael Cuddyer joined the Twins front office on November 28, 2016. Cuddyer, 39, was drafted by Minnesota in the first round of the 1997 First-Year Player Draft and played 15 seasons in the major leagues, including 11 seasons with the Twins from 2001-11. He also played three seasons in Colorado and one with New York-NL, winning the NL batting title for the Rockies with a .331 batting average in 2013.

Cuddyer's responsibilities include, but are not limited to, helping position player development by focusing on transition programs and teaching an understanding of major league expectations, environment and culture. He also is involved in the amateur draft process and is a resource for player acquisitions.

The former outfielder played a key role on six different Twins AL Central Division championship teams. The two-time All-Star (2011 with the Twins and 2013 with the Rockies) played 1,139 career games in a Twins uniform, hitting 141 home runs with 580 RBI. He ranks ninth on the Twins all-time list in doubles (239), 11th in RBI (580) and 12th in hits (1.106).



LATROY HAWKINS SPECIAL ASSISTANT, BASEBALL OPERATIONS

LaTroy Hawkins joined the Twins front office on November 28, 2016. Hawkins, 46, was drafted by the Twins in the seventh round of the 1991 First-Year Player Draft and played 21 seasons in the major leagues, with 11 different teams.

Hawkins' responsibilities include, but are not limited to, contributing to the development of the organizational pitching philosophies used in the selection and development of all players. He contributes to the amateur scouting process and trade deadline preparation meetings. Additionally, Hawkins occasionally serves as analyst for Twins television broadcasts. He pitched nine seasons in Minnesota from 1995-2003, appearing in 366 games. The Gar, IN native ranks 10th on

baseball's all-time list in games, appearing in 1,042 over his 21-year career. Hawkins is one of 13 relievers in baseball history to record at least one save against all 30 teams and appeared in 60-plus games in 10 different seasons. He was a set-up man on two-straight Twins AL Central Division championship teams in 2002 and 2003, posting an ERA of 2.13 in 65 games in '02 and 1.86 in 74 games in '03. In January 2018, he was inducted into the Indiana High School Baseball Coaches Association Hall of Fame.



TORII HUNTER SPECIAL ASSISTANT, BASEBALL OPERATIONS

Torii Hunter joined the Twins front office on November 28, 2016. Hunter, 43, was drafted by the Twins in the first round of the 1993 First-Year Player Draft and played 19 seasons in the major leagues, including 12 for Minnesota from 1997-2007 and again in 2015. Additionally, he played five seasons for Los Angeles-AL and two for Detroit.

Hunter's responsibilities include, but are not limited to, emphasizing organizational culture and major league environment, and spending time with the major league team and baseball operations decision-making staff. He is also involved with the amateur draft process, scouting, minor leagues and trade deadline preparation.

He helped lead the Twins to three-consecutive AL Central Division titles in 2002, '03 and '04, then again in '06. In 2002, Hunter became the first Twin since Kirby Puckett (1995) to start an All-Star Game. He finished his Twins career playing in 1,373 games, with 1,343 hits, 281 doubles, 26 triples, 214 home runs, 792 RBI, 739 runs scored, 354 walks and 128 stolen bases.

A former outfielder and five-time AL All-Star with the Twins, Angels and Tigers, Hunter won nine Rawlings Gold Glove Awards and two Louisville Slugger Silver Slugger Awards over his 19-year career. He completed his Twins career ranking fifth on the club's all-time list in home runs, sixth in RBI and extra-base hits (521), and seventh in games, hits, doubles, runs and total bases (2,318). Additionally, he was named one of the "50 Greatest Twins" in 2010 and named to the "All-Metrodome" Team in 2009.



JUSTIN MORNEAU SPECIAL ASSISTANT, BASEBALL OPERATIONS

Justin Morneau joined the Twins front office on January 17, 2018. Morneau, 37, was drafted by the Twins in the third round of the 1999 First-Year Player Draft and played 14 seasons in the major leagues, including 11 seasons with the Twins from 2003-13. He also played for Pittsburgh, Colorado and Chicago-AL from 2013-16.

The former first baseman played a key role on three different Twins AL Central Division championship teams and won the American League Most Valuable Player Award in 2006. The four-time All-Star played 1,278 games in a Twins uniform. httling: 278 with 221 home runs and 860 RBI.

Morneau's responsibilities include, but are not limited to, helping position player development by focusing on transition programs and teaching an understanding of major league expectations, environment and culture. He is also involved in the amateur draft process and as a resource for player acquisitions. Additionally, Morneau occasionally serves as analyst for Twins television broadcasts.

He is responsible for serving as a resource for players and coaches in the mental and fundamental aspects of the game. In his role as Special Assistant, Morneau participates in instructional programs and visits all minor league affiliates throughout the season. He works alongside the Baseball Operations staff and uniformed personnel to ensure development in players' understanding of culture, talent evaluation and organizational vision. In addition, Morneau plays a part in supporting the Twins community efforts, being involved in charities and community work throughout Twins Territory.



DERON JOHNSON SENIOR ADVISOR, SCOUTING

Deron Johnson has been a member of the Twins organization since January 1994. While working as the Northern California Area Scout, Johnson was promoted to West Coast Supervisor in October 1998 and on September 13, 2007, he was promoted to Director of Scouting for the Twins. In December 2016, he was named to his current role of Senior Advisor of the Scouting Department. In this position, Johnson scouts the best talent in the domestic and international amateur markets. In addition, he assists the Professional Scouting Department by undertaking targeted minor and major league scouting assignments.

Johnson was born and raised in Vallejo, CA, and graduated from St. Mary's College in Moraga, CA, with a B.A. in Liberal

Arts in 1991. Prior to joining the Twins, Johnson played three minor league seasons as an outfielder in the Pittsburgh Pirates organization from 1988-90. He served as the assistant baseball coach and recruiting coordinator for the University of San Francisco from 1992-93. In addition, Johnson has provided coverage of minor league and major league teams and has been part of the Twins Advance Scouting team for the postseason over the past seven years. Deron and his wife, Alecia, have four children, Ashley, Alexis, Deron Jr. and Dominique, and reside in Sacramento, CA.



BOB MCCLURE SENIOR ADVISOR, PLAYER DEVELOPMENT

Bob McClure enters his second season with the Twins as Senior Advisor of Player Development after spending the previous five as pitching coach for the Philadelphia Phillies. The 2019 season marks his 21st working in professional baseball in some capacity. Prior to his time with Philadelphia, McClure was a special assignment scout/instructor in the Red Sox organization before assuming Boston's pitching coach duties in 2012. He also served as a minor league pitching coach in the Colorado Rockies system from 1999-2005.

An Oakland, CA native, McClure was drafted by Kansas City in the third round of the secondary phase of the 1973 First-Year Player Draft out of the College of San Mateo (CA). He pitched for parts of 19 seasons in the major leagues from 1975-93.

Bob and his wife, Shirley, reside in Stuart, FL, and have four sons: Jake, Adam, and twins Teddy and Brock.



SAM PERLOZZO SENIOR ADVISOR, PLAYER DEVELOPMENT

Sam Perlozzo begins his first season as Senior Advisor to Player Development after five seasons as the Twins Minor League Infield and Baserunning Coordinator. Prior to that, he was third base coach/infield instructor (2011-12) and first base coach/baserunning instructor (2009-10) for the Philadelphia Phillies. He coached the 2009 and 2010 NL All-Star teams, while serving as manager for the Baltimore Orioles from August 4, 2005 to June 18, 2007, with a record of 122-164. Perlozzo served as bench coach (2001-05) and third base coach (1996-00) with Baltimore, and as a third base coach for Seattle (1993-95, 2008), Cincinnati (1990-92) and the New York Mets (1987-89).

Perlozzo managed in the Mets organization from 1982-86, where he won three titles and never had a losing season. He was named Carolina League Manager of the Year with Lynchburg in 1983 and *Baseball America's* Manager of the Year in 1984, and has a career minor league managerial record of 364-263 (.581).

He graduated in 1973 from George Washington University with a B.S. in Physical Education, and was selected to GW's Sports Hall of Fame in 1986 and to GW's Sports Executive Hall of Fame in 2007. Originally signed by Minnesota on August 15, 1972 as a free agent, Perlozzo was called up by the Twins in September 1977 and hit .292 in 10 games. He was also a five-time fielding champion in nine minor league seasons.

Sam and his wife, Beth, daughter, Mia (12/13/78), and son, Eric (9/7/84), reside in Tampa, FL.



...that during the 1997 season Brad Radke won 12 decisions in 12 consecutive starts, becoming one of only five pitchers in the last 50 years to earn a win in 12 straight starts. The others were Bob Gibson in 1968, Pat Dobson in 1971, Johan Santana in 2004, and Justin Verlander in 2011.

TWINS SUPPORT STAFF



ROD MCCORMICK EQUIPMENT MANAGER

Rod McCormick begins his 26th season with the Twins and 13th as the club's Equipment Manager. McCormick joined the Twins as a ball boy in 1994 and became the Home Clubhouse Assistant in 1998. He was named home Clubhouse Manager in April 2007.

A graduate of Minnetonka (MN) High School, McCormick attended the University of Minnesota from 1993-96. He oversees the upkeep of all team and personal player equipment, and the movement of equipment during spring training and all regular season and postseason roadtrips.

Rod, wife, Kristen, and twin sons, Charlie and Parker, reside in Minnetonka, MN.



MARCUS MCKENZIE

Marcus McKenzie enters his ninth season with the Twins and second as Visiting Clubhouse Manager. McKenzie joined the Twins as a clubhouse attendant in 2011 and became the Visiting Clubhouse Assistant in 2012. He was named the Visiting Clubhouse Manager in January 2018.

A 2003 graduate of Minnetonka (MN) High School, McKenzie attended the University of New Orleans in 2004 to play baseball under former Twins outfielder Randy Bush. After one season, McKenzie transferred to the University of Minnesota to continue his baseball career and graduated in 2007 with a degree in Communications. After graduation,

he played four seasons of Independent Baseball before joining the Twins organization in 2011. In 2012, McKenzie received his master's degree in Organizational Management from Concordia University in St. Paul, where he had been helping his father run the baseball program. In 2017, McKenzie was named Associate Head Baseball Coach at Concordia St. Paul. He has also worked in the visiting locker room for the Minnesota Vikings since September 2000. McKenzie oversees all the upkeep of visiting team needs and the movement of equipment in and out of Target Field. Marcus and his wife, Katie, reside in Minnetonka, MN.

TWINS PERFORMANCE STAFF



TONY LEO
HEAD ATHLETIC TRAINER

Tony Leo begins his 23rd season with the Twins organization and second as Head Athletic Trainer. Leo attended Bowling Green State University, where he received his B.S. in Sports Management with an Athletic Training emphasis. A native of Salem, OH, he began his career in 1997 with the GCL Twins. Leo was hired full time in 1998 and served as the trainer for Rookie Elizabethton. He was promoted to Single-A Quad Cities, where he spent the 2000-01 seasons. Leo was the trainer for Double-A New Britain from 2002-04 and was named the 2003 Eastern League All-Star Trainer.

In 2005, Leo was promoted to Triple-A Rochester and was selected by MLB to work the Arizona Fall League. He served as the Triple-A trainer from 2005-10 and selected as the Triple-A All-Star Game Trainer in 2009. He served as the Twins major league Assistant Athletic Trainer from 2011-17. Leo is also a Fellow of Applied Functional Science (FAFS) through the Gray Institute.

Tony, his wife, Jennifer, and their daughter, Olivia, live in Schaumburg, IL.



MASAMICHI ABE

Masamichi Abe begins his second season in the Twins organization as Assistant Athletic Trainer. Abe attended the University of Arkansas, where he received his M.S. in Biomechanics and his B.S. in Exercise Science.

He spent his previous seven seasons as an athletic trainer at some capacity in the Arizona Diamondbacks organization, spending 2016-17 with Triple-A Reno, 2014-15 with Double-A Mobile, 2013 with High-A Visalia, 2012 with Rookie-Missoula and 2011 with the AZL Diamondbacks.

He also trained for the Japanese Team during the World Baseball Classic in 2017 and in the Arizona Fall League in 2013 and '14. He was named 2017 Pacific Coast League Athletic Trainer of the Year, a 2013 Professional Baseball Athletic Training Society Scholar and 2012 Athletic Trainer of the Year.

Masa is from Nagoya, Japan.

TWINS PERFORMANCE STAFF, CONT...



MATT BIANCUZZO ASSISTANT ATHLETIC TRAINER

Matt Biancuzzo begins his second season in the Twins organization as Assistant Athletic Trainer. Biancuzzo earned a master's degree in Sports Administration from Florida State University in 2008 and a B.S. in Health Sciences and Athletic Training from the University of Central Florida in 2006.

Biancuzzo came to the Twins with 12 years of experience in athletic training, including as a performance medicine therapist/athletic trainer for Cirque du Soleil from 2010-17. Prior to that, Biancuzzo served as an assistant athletic

trainer for Georgia Southern University from 2008-10 and as a graduate assistant athletic trainer for Florida State University from 2006-08. In addition to his training experience, he also served as a strength and conditioning intern in 2009 for Cressey Performance and Jungle MMA and Fitness. Matt resides in Las Vegas, NV.



IAN KADISH
DIRECTOR, STRENGTH AND CONDITIONING

lan Kadish enters his first season as the Twins Strength and Conditioning Director after spending 2018 as the Twins Minor League Strength and Conditioning Coordinator. Prior to joining the Twins, he was minor league strength coach for two seasons in the Miami Marlins organization.

Before working for the Marlins, Kadish served as an intern for The Ohio State Football Strength and Conditioning program.

The 2011 Marshall University graduate played four seasons of professional baseball, three of which were in the Toronto
Blue Jays organization. Ian and his wife, Emily, and their two children reside in Ft. Myers, FL.



RASA TROUP MAJOR LEAGUE HEAD DIETICIAN

Rasa Troup enters her first season as Major League Head Dietitian. She loves helping athletes to elevate their performance by creating practical, sustainable, and culturally sensitive nutrition changes. Rasa loves seeing transformation that athletes notice when they enhance their nutrition and how that helps them to perform at their highest level, recover faster from competitions and workouts, prevent and heal injuries, improve sleep, have better mood and concentration. Rasa's passion for performance-based nutrition developed from her personal struggles with nutrition while training and

competing in track and field.

She has worked with many fitness exercisers, high school, collegiate, and professional athletes, including All-American college athletes and Olympic/Paralympic Medalists. She also represented Lithuania at the 2008 Summer Olympics in Beijing, completing in the inaugural women's 3000 m steeplechase

Rasa completed her bachelor's degree in physiology and a master's degree in Nutrition from the University of Minnesota, as well as her dietetic internship at the University of Minnesota DIGS program (Dietetic Internship for Graduate Students).

Rasa, her husband, and their two children reside in Minneapolis.



JEFF LAHTI Major league physical therapist

Jeff Lahti enters his second season as the Twins Major League Physical therapist. Prior to joining the Twins, Lahti worked for 16 years in the outpatient/sports physical therapy world, where he specialized in post-op shoulder/elbow rehabilitation and baseball injury rehab/prevention. Jeff served as Partner/Director of Physical Therapy Services for Viverant from 2010-2018.

He is certified in Dry Needling and has significant experience utilizing various manual therapy techniques (Mulligan, MFR, TPR, etc.). Lahti played collegiate baseball and basketball at The College of St. Scholastica, where he earned a bachelor's degree in Health Science and Biology and a master's degree in Physical Therapy. He also enjoyed a brief professional baseball career with the Duluth-Superior Dukes.

Lahti is a native of Oulu, WI, and a graduate of South Shore High School. Jeff currently resides in Pine City, MN, with his wife, Rita, and daughters, Sophia and Vivian.



Class of 2019







PLAYER5





INFIELDER

H/W: 6-I/195 B/T: S/R Opening Day Age: 29 Born: 8/2I/1989 in Guarenas, Miranda, VZ Resides: Miami Fl Acquired: Claimed off waivers from MIL, 2/6/17 M.L. Service: 4 years, 131 days Options Used: 3 of 3 Contract Status: Signed thru 2019

CAREER HIGHS

RBI: 4, 2x, last 6/12/18 at DET

HR: 1, 11x, last 8/30/18 at CLE **GS:** 1, 6/12/18 at DET

Hits: 4, 6/27/18 at CWS

SB: 3, 6/21/17 vs. CWS

Hit-Streak: 8, 9/15-25/18

None

None

PERSONAL: Ehire Enrique Adrianza Palma (pronounced AY-ray ah-dree-AHN-zuh)...Instagram: @ehire21...
married his childhood sweetheart, Vielimar, in 2011...daughter, Ehimar...wore uniform number 16 for
Minnesota until changing to number 13 prior to the 2019 season after the Twins acquired Jonathan Schoop,
who took 16...participated in 2018-19 Twins Winter Caravan.

2018-

- * Made Twins Opening Day roster for second time in career.
- Tied single-game career-high with second four RBI June 12 at Detroit...also hit first career grand slam off Warwick Saupold.
- * Set single-game career-high with four hits June 27 at Chicago-AL.
- # Hit .300 (24-for-80) with six doubles, one triple, three home runs, 12 RBI, 11 runs scored, six walks and a .349 on-base percentage in 25 June games.
- Placed on 10-day disabled list July 2 with a left hamstring strain; reinstated July 12.
- * Hit safely in career-high eight straight games September 15-25, hitting .364 (12-for-33) in that span.
- Recorded 13 RBI in 21 September games, his personal most of any month in his career.
- # Hit .275 (53-for-193) in 60 road games, compared to .218 (31-for-142) in 54 home games.
- * Hit .264 (24-for-91) as a right-handed batter and .246 (60-for-244) as left-handed batter.
- Played a career-high 64 games (60 starts) at shortstop, 28 at third base (26 starts), 10 at first base (3 starts), five at second base (4 starts) and five in leftfield (2 starts).
- * Set career-highs in games (114), at-bats (335), runs (42), hits (84), doubles (23), home runs (6), RBI (39) and walks (24).
- * Had surgery on left shoulder October 9 to repair torn labrum.

2017: Designated for assignment by San Francisco and claimed off waivers by Milwaukee January 31; designated by Milwaukee February 2 and claimed by Minnesota February 6...began season on 10-day disabled list with a right oblique strain...returned from rehab assignment and recalled from Triple-A Rochester May 5...stole career-high three bases June 21 vs. Chicago-AL; most for Twins since Darin Mastroianni (3) July 5, 2012 at Detroit...placed on 10-day disabled list with abdominal issues June 22; reinstated July 3...tied career-high with three hits August 30 vs. Chicago-AL; including two triples and a career-high four RBI...tied career-high with seven-game hitting streak June 21-July 21, hitting .409 (9-for-22) with six RBI during the streak...hit .321 (18-for-56) as a right-handed hitter and .236 (25-for-106) as left-handed hitter...played 29 games (23 starts) at shortstop, 17 games (9 starts) in leftfield, nine games (6 starts) at third base, nine games (3 starts) at second base and four gam

TWINS LEADERS									
GAMES AMONG INFIELDERS IN 2018									
1. Ehire Adrianza	112								
2. Brian Dozier									
3. Eduardo Escobar	99								
4. Jorge Polanco	76								
5. Miguel Sanó									

in leftfield, nine games (6 starts) at third base, nine games (3 starts) at second base and four games (1 start) at first base...set single-season career-highs in games (70), hits (43), runs (30), doubles (9), triples (2), RBI (24) and walks (16).

2016: Placed on the 15-day disabled list April 15 with a fractured left foot...suffered the injury after fouling a ball off his back foot in the eighth inning on April 14 at Colorado...a second set of diagnostic tests revealed the fracture...transferred to the 60-day disabled list April 22, allowing the team to add Conor Gillaspie to the 40-man roster...reinstated from the 60-day disabled list August 2 after missing 95 games...went 5-for-18 (.278) with a double, four RBI and one walk as a pinch-hitter...made 10 starts for San Francisco (6 at shortstop, 3 at second base and 1 at third base).

2015: Split season between Triple-A Sacramento and San Francisco...hit .186 in 52 games (31 starts) with the Giants...designated for assignment by the Giants April 5...cleared waivers and was outrighted to Triple-A April 11...spent first three months at Triple-A before having contract purchased June 30...stuck with Giants the rest of the season from June 30-Oct. 4, starting 31 games (13 at second, 16 at short, 1 at first, 1 at third)...played first base for the first time in his career on September 22 at San Diego...hit in the face with a groundball and stayed in the game, but was dizzy afterward; was diagnosed with a concussion the next day and missed the final 12 games of the season.

2014: Made first career Opening Day roster...missed most of the season with a right hamstring strain, which placed him on the disabled list on two different occasions, first from June 23-July 10 and then again from July 25-through the end of the season...on July 22 at Philadelphia he had seven at-bats in a game in which he didn't even start, which matched an all-time Giants franchise record with Art Fletcher, who didn't start but had seven at-bats on July 26, 1909 (Elias)...Adrianza entered the game at second base in the bottom of the second inning in place of Joe Panik, who suffered a sprained right ankle in the first inning; the game lasted 14 innings.

2013: Spent majority of season at Double-A Richmond...made major league debut September 8 vs. Arizona, becoming the 300th Venezuelan to play in the big leagues...entered the game as a pinch runner in the 11th and scored the game-winning run.

2012: Spent seventh professional season with Double-A Richmond, hitting .220 (99-for-451) with three home runs and 32 RBI in 127 games... placed on disabled list June 16 with a left thumb injury; reinstated June 28...had a season-high 12-game hitting streak from August 3-16, hitting .313 (15-for-48)...drove in the game-winning run with a walk-off RBI-single August 30 vs. Harrisburg.

2011: Split season between Single-A Augusta and Single-A San Jose, hitting .273 (102-for-373) with 34 doubles, six home runs and 44 RBL...did not make his season debut until May 14 after suffering a left thumb sprain to begin the season.

2010: Spent season at Single-A San Jose, hitting .256 (114-for-445) with 22 doubles, five triples, three home runs and 35 RBI in 114 games... ranked third on team in games (124), fourth in runs (70) and triples (5)...named Defense Player of Year for San Jose and rated by Baseball America as best defensive infielder in San Francisco's farm system...named Single-A Defensive Player of the Year.

2009: Spent entire season at Single-A Augusta, hitting .258 (100-for-388) with 54 runs, 15 doubles, three triples, two home runs and 46 RBI in 117 games...hit safely in season-long 13-straight games from June 30-July 14, hitting .487 (19-for-39).

2008: Split the season between AZL Giants, Single-A Salem-Keizer and Triple-A Fresno, however, missed most of season with a broken foot...began the season in San Francisco's extended spring training...combined to hit .288 (19-for-66) with five doubles, one home run and six RBI in just 18 games.

2007: Hit .241 (60-for-249) with 17 doubles, two triples and 30 RBI in 66 games with DSL-Giants.

2006: Spent first professional season with DSL Giants, hitting .156 (19-for-122) in 44 games.

PROFESSIONAL: Signed by San Francisco as minor league free agent April 26, 2006.

						ADRIA	NZA	S PLA	VICE	REC	ORD						2011		
YEAR	CLUB	AVG	G	AB	R	Н	2B	3B	HR	RBI	SH	SF	HBP	BB	SO	SB	CS	OBP	OPS
2006	DSL Giants	.156	44	122	17	19	2	1	0	7	4	1	4	24	31	3	2	.311	.500
2007	DSL Giants	.241	66	249	44	60	17	2	0	30	3	5	4	41	31	23	6	.351	.676
2008	Fresno	.500	2	6	2	3	1	0	0	0	0	0	0	2	1	0	0	.625	1.292
	AZL Giants	.255	15	55	13	14	4	0	1	6	0	0	1	7	4	0	1	.349	.731
	Salem-Keizer	.400	1	5	3	2	0	0	0	0	0	0	0	0	1	0	0	.400	.800
2009	Augusta	.258	117	388	54	100	15	3	2	46	6	7	5	42	66	7	1	.333	.660
2010	San Jose	.256	124	445	70	114	22	5	3	35	10	1	5	47	87	33	15	.333	.681
2011	Augusta	.231	38	143	18	33	10	1	3	17	6	1	0	18	32	3	2	.315	.693
	San Jose	.300	56	230	34	69	24	3	3	27	1	2	6	23	46	5	1	.375	.845
2012	Richmond	.220	127	451	52	99	22	5	3	32	13	3	4	41	90	16	4	.289	.599
2013	Richmond	.240	73	250	31	60	12	0	2	23	4	2	4	31	45	11	6	.331	.643
	Fresno	.310	45	145	23	45	7	6	0	12	6	1	2	23	31	6	2	.409	.850
	SAN FRANCISCO	.222	9	18	3	4	1	0	1	3	1	0	0	1	5	0	0	.263	.707
2014	Fresno	.316	6	19	6	6	0	0	1	- 1	1	0	0	2	4	0	0	.381	.855
	SAN FRANCISCO	.237	53	97	10	23	6	0	0	5	2	1	1	5	22	1	1	.279	.578
2015	Sacramento	.316	44	171	16	54	6	1	3	15	5	0	2	17	37	6	1	.384	.799
	SAN FRANCISCO	.186	52	113	11	21	7	1	0	11	2	0	4	15	20	3	2	.303	.568
2016	San Jose	.333	9	33	8	- 11	3	0	5	_11	0	1	0	2	4	0	0	.361	1.240
	Sacramento	.257	8	35	6	9	2	0	1	3	0	0	0	2	4	1	3	.297	.697
	SAN FRANCISCO	.254	40	63	3	16	2	0	2	7	4	0	2	2	13	0	1	.299	.680
2017	Ft. Myers	.400	3	15	5	6	2	0	0	1	0	0	0	0	0	1	0	.400	.933
	Rochester	.216	10	37	1	8	0	0	0	3	1	0	0	6	11	0	1	.326	.542
	MINNESOTA	.265	70	162	30	43	9	2	2	24	1	6	1	16	25	8	1	.324	.707
2018	MINNESOTA	.251	114	335	42	84	23	1	6	39	4	2	1	24	82	5	1	.301	.680
Minor	League Totals	.254	788	2799	403	712	149	27	27	269	60	24	37	328	525	115	45	.338	.694
Nation	nal League Totals	.220	154	291	27	64	16	1	3	26	9	361	7	23	60	4	4	.292	.605
Ameri	can League Totals	.256	184	497	72	127	32	3	8	63	5	8	2	40	107	13	2	.309	.689
Major	League Totals	.242	338	788	99	191	48	4	- 11	89	14	9	9	63	167	17	6	.303	.658

TC 459	DP 64	PB
459	CA	
	04	-
195	24	
102	6	
32	0	71 × =
58	8	12 W -
846	102	0000
	102 32 58	102 6 32 0 58 8

	ADRIANZA'S WILD CARD GAME RECORD																		
YEAR	OPPONENT	AVG	G	AB	R	H.	2B	3B	HR	RBI	SH	SF	HBP	BB	SO	SB	CS	OBP	OPS
2017	New York-AL	.000	1	1	0	0	0	0	0	0	0	0	0	0	1	0	0	.000	.000



INFIELDER

H/W: 5-11/180 B/T: L/R Opening Day Age: 32 Born: 11/24/1986 in Glenwood, IL Resides: Mokena. IL Acquired: Signed as minor league free agent, 12/8/18 M.L. Service: 31 days Options Used: 3 of 3 Contract Status: Signed thru 2019

PERSONAL: Dean W. Anna...Twitter: @DinoBamBino1124...Instagram: @dean_anna86...graduated from Lincoln-Way East High School (III.)...attended Ball State University in Indiana...hit .319 in his final season, leading the team with 17 doubles and seven triples.

2018

- Played in four games in Chicago-AL spring training before being acquired by Philadelphia via trade late March...it marked his 10th season of major league spring training.
- * Spent entire season with Triple-A Lehigh Valley.
- Hit .385 (35-for-91) with seven doubles, two triples, nine RBI, 12 walks and a .467 on-base percentage in 23 July games.
- * Played 77 games at shortstop and 38 games at second base for the IronPigs.
- Ranked second on the IronPigs in hits (121) and walks (51), tied for second in doubles (20), and fourth
 in batting average (.271).
- Played 22 games with Leones del Escogido in the Dominican League hitting .226 (19-for-84) with four doubles, one triple, seven RBI and a .309 on-base percentage.

2017: Spent entire season with Triple-A Omaha (Kansas City) after signing a minor league contract on January 21...played 64 games at second base, 26 games at third base and four at shortstop...ranked second on Storm Chasers in hits (110) and games (112), first in runs (53), and fourth in walks (43).

2016: Spent entire season with Triple-A Memphis (St. Louis)...played 96 games at shortstop for the Redbirds...placed on disabled list and missed most of August with left knee strain...ranked second on the club in hits (89) and games (106), and third in walks (42).

2015: Played the majority of the season at Triple-A Memphis (St. Louis)...started most of his games at second base (99 starts/105 games) and also appeared at shortstop (17 starts/18 games)...recalled for five days to St. Louis April 19-23...went 0-1 in his one pinch-hit at-bat April 23 at Washington...led the Pacific Coast League with 77 walks and his 80 runs scored were T7th in the league...walked a Memphis record-tying four times on August 27 at Reno...his 80 runs scored led the Memphis team, 22 doubles were T2nd and his .272 average ranked 3rd among regulars.

2014: Began the season on New York-AL Opening Day roster, the first of his career...made his major league debut April 4 with a start at shortstop at Toronto; picked up his first career major league hit with a single to leftfield in the ninth inning off Jeremy Jeffress...hit first career home run on April 10 off Boston's Clay Buchholz...pitched 1.0 frame April 19 at Tampa Bay, when he came in to pitch the 8th inning in what would be a 16-1 Yankees loss...optioned to Triple-A Scranton April 24...on the Scranton disabled list May 30-June 24 with right elbow impingement...claimed off waivers by Pittsburgh on July 5 and optioned to Triple-A Indianapolis...finished the season at Indianapolis playing the majority of his 29 games at second base...played winter baseball for Yaquis de Obregon in the Mexican Pacific League during October.

2013: Played 132 games at Triple-A Tucson (San Diego)...saw time at second base, shortstop, third base and in left field...led the Pacific Coast League in batting average (.331), ranked second in doubles (38) and tied for fourth in runs scored (90) and total bases (240)...in June, hit .369 (41-for-111) with 26 runs and 16 RBI in 29 games...following the season, played in nine games for Estrellas de Oriente of the Dominican Winter League, hitting .235 (8-for-34)...was traded to the Yankees on November 20 for right-handed pitcher Ben Paullus.

2012: Spent entire season with Double-A San Antonio (San Diego)...in 129 games hit .271 (115-for-425) with 75 runs scored and 29 extra-base hits...played mainly second base, but also filled in at third base, shortstop and both left and right field.

2011: Combined to bat .277 (96-for-346) with 70 runs, 28 doubles, five homers and 41 RBI in 114 games with Single-A Lake Elsinore and Double-A San Antonio (San Diego)...began the year at Lake Elsinore and after a .350 May (28-for-80) was promoted to Double-A June 9...hit .311 for Lake Elsinore.

2010: Spent the season at Single-A Fort Wayne (San Diego)...finished the season at Single-A Eugene...combined to hit .280 (56-for-200) in 56 games combined.

2009: Split second professional season between Single-A Eugene and Single-A Ft. Wayne (San Diego), combining to hit .280 (56-for-200) with 15 doubles, five home runs, 31 RBI and a .380 on-base percentage in 56 games.

2008: Split his first professional season between AZL Padres and Single-A Eugene (San Diego), combining to hit .232 (35-for-151) with 11 stolen bases and a .341 on-base percentage in 43 games.

PROFESSIONAL: Originally selected by San Diego in the 26th round of the 2008 First-Year Player Draft...has played in six different organizations: San Diego (2008-13), Pittsburgh (2014), New York-AL (2014), St. Louis (2015-16), Kansas City (2017) and Philadelphia (2018).

Hits: 1, 2x, last 4/12/14 vs. BOS

RBI: 1, 3x, last 4/20/14 at TB

HR: 1, 4/10/14 vs. BOS

GS: -
SB: -
Hit-Streak: 2, 4/10-12/14

WALK-OFF HITS

None

MULTI-HR GAMES

None

CAREER HIGHS

						AN	NA'S I	LAYI	NG R	ECOR	0								
YEAR	CLUB	AVG	G	AB	R	Н.	2B	3B	HR	RBI	SH	SF	HBP	BB	SO	SB	CS	OBP	OPS
2008	Eugene	.224	30	107	21	24	2	0	4	15	1	2	5	20	23	10	1	.366	.721
	AZL Padres	.250	13	44	9	11	1	0	1	9	1	0	0	1	8	1	0	.267	.608
2009	Fort Wayne	.200	17	55	4	11	2	0	0	5	0	2	0	7	13	0	0	.281	.518
	Eugene	.310	39	145	27	45	13	1	5	26	2	1	4	23	28	7	6	.416	.933
2010	Fort Wayne	.271	80	225	42	61	14	2	6	32	2	3	3	39	40	5	1	.381	.813
2011	San Antonio	.253	70	198	45	50	18	1	2	23	2	2	3	41	19	3	0	.385	.769
	Lake Elsinore	.311	44	148	25	46	10	2	3	18	2	3	5	19	22	2	0	.400	.866
2012	San Antonio	.271	129	425	75	115	16	3	10	47	1	7	11	66	76	6	4	.377	.770
2013	Tucson	.331	132	498	90	165	38	5	9	73	4	8	11	61	65	3	7	.410	.892
2014	Scranton/Wilkes-Barre	.192	36	130	13	25	4	3	1	14	0	4	4	14	20	0	1	.283	.575
	Indianapolis	.235	29	68	13	16	4	0	1	7	1	1	0	19	5	1	0	.398	.736
	NEW YORK-AL	.136	12	22	3	3	- 1	0	1	3	0	- 1	0	2	6	0	0	.200	.518
2015	Memphis	.272	125	445	80	121	22	3	3	44	5	3	4	77	61	5	5	.382	.737
	ST. LOUIS	.000	1	1	0	0	0	0	0	0	0	0	0	0	0	0	0	.000	.000
2016	Memphis	.266	106	334	48	89	17	1	2	39	2	5	0	42	55	4	3	.344	.685
2017	Omaha	.285	112	386	53	110	14	3	5	33	5	0	5	43	51	6	4	.364	.740
2018	Lehigh Valley	.271	122	446	73	121	20	4	1	34	12	3	18	51	56	9	5	.367	.708
Minor	League Totals	.276	1084	3654	618	1010	195	28	53	419	40	44	73	523	542	62	37	.374	.763
Ameri	can League Totals	.136	12	22	3	3	1	0	1	3	0	1	0	2	6	0	0	.200	.518
Nation	nal League Totals	.000	1	1	0	0	0	0	0	0	0	0	0	0	0	0	0	.000	.000
Major	League Totals	.130	13	23	3	3	1	0	1	3	0	1	0	2	6	0	0	.192	.497

	ANNA'S CAREER FIELDING RECORD										
POSITION	PCT	G	P0	A	E	TC	DP	PB			
Shortstop	.947	9	4	14	1	19	1				
Second Base	1.000	3	1	5	0	6	0	_			
Pitcher		1	-		—			_			
Totals	.960	13	5	19	1	25	1	2000-700g			

TWINS ON INSTAGRAM

Ehire Adrianza	@ehire21
Dean Anna	@dean_anna86
Luis Arraez	@arraezluis
Willians Astudillo	@williansastudillo
Tyler Austin	@taustin2121
José Berríos	@JOLaMaKina
Byron Buxton	@OfficialBuck103
	@jakecave8
Randy Cesar	@randycesar00
	@ccron24
Nelson Cruz	@ncboomstick23
Chase De Jong	@chasedejong
Tyler Duffey	@TheDoof13
Ryan Eades	@TheDoof13
Mitch Garver	@mgarver
	@stephen gonsalves1
Zack Granite	@zack granite
Trevor Hildenberger	@t_hildy
	@kepleroni
	@akirilloff19
Rovce Lewis	@rovcelewis
Zack Littell	@roycelewis @z_littell

ethological and	
Matt Magill	@magillmlb
Trevor May	@trevmay65
Adalberto Mejía	@adalbertomj_49
Gabriel Moya	@gjmoya_58
Brian Navarreto	@brian_navarreto22
Justin Nicolino	@innicolinon49b4
Blake Parker	@blakepark20
Martín Pérez	martinperez33d
Michael Pineda	
Jorge Polanco	@jorge_polanco05
Luke Raley Taylor Rogers Fernando Romero	@Iraley20
Taylor Rogers	@roge34
Fernando Romero	@f_romero77
Brent Rooker	@brent_rooker19
Ben Rortvedt	
Eddie Rosario	@e_rosario20
Miguel Sano	@SanoMiguel
Jonathan Schoop	@mamba_869
Kohl Stewart	
Tomas Telis	@tomasjtelis
Ronald Torreyes	@ronald_torreyes
LaMonte Wade	@lamonte.wade

INFIELDER

H/W: 5-10/177 B/T: L/R Opening Day Age: 21 Born: 4/9/1997 in San Felipe, Yaracuy, VZ Resides: San Felipe, Yaracuy, V<u>Z</u> Acquired: Signed as undrafted free agent, II/5/I3 M.L. Service: None Options Used: 0 of 3 Contract Status: Signed thru 2019

PERSONAL: Luis Sangel Arraez Reveron...Instagram: @arraezluis...signed as a minor league free agent out of San Felipe, Venezuela as a 16-year-old.

- Began season with Single-A Ft. Myers.
- Placed on 7-day disabled list April 5 with a right knee injury; reinstated April 19.
- Named Twins minor league Player of the Week June 23, hitting .519 (15-for-29) with two doubles, one home run, four RBI and seven runs scored in six games for the Miracle.
- Named MiLB.com Florida State League Player of the Month for June, hitting .449 (48-for-107) with nine doubles, three triples, one home run, 13 RBI, 19 runs scored and a .487 on-base percentage in 26 games for the Miracle.
- * Promoted to Double-A Chattanooga July 4 where he finished the season.
- * At both stops combined, played 67 games at second base, 16 at third base and 14 at shortstop.
- Combined to hit .310 (126-for-406) with 20 doubles, three triples, three home runs, 36 RBI, 52 runs scored and a .361 on-base percentage in 108 games between Ft. Myers and Chattanooga...hit .324 (92-for-284) vs. right-handed pitching and .279 (34-for-122) vs. left-handed pitching.
- Played for Navegantes del Magallanes in the Venezuelan Winter League, hitting .321 (43-for-134) with a .357 on-base percentage in 32 games.

2017: Began season with Single-A Ft. Myers...placed on disabled list April 10 with a right knee sprain and missed remainder of season.

2016: Spent entire season with Single-A Cedar Rapids...youngest player on the Kernels roster...named to the Midwest League Mid-and Postseason All-Star teams...batting average reached .300 on May 4 and never dipped below...named Twins minor league Player of the Week August 6 after going 10-for-22 (.455) with a double, four RBI and six runs in six games...had 16-game hitting streak August 12-27...named Twins minor league Player of the Month for August after hitting .425 (48-for-113) with seven doubles, 18 RBI and 13 runs scored...earned Midwest League batting title, hitting .347 (165-for-475) ahead of Will Maddox (.339)...finished second in MWL in hits and fourth with .386 OBP...went 7-for-9 with two triples and three RBI in two-game sweep of Clinton in the MWL quarterfinals...hit .550 (11-for-20) in five Postseason games...led the MWL with a .347 batting average in the regular season...led the Kernels in hits and doubles...rated as the best hitter for average and best strike zone discipline in the Twins organization by Baseball America following the season.

2015: Spent first season with the GCL Twins...led the GCL in games (57) and at-bats (207), was second in doubles (15), third in hits (64), fourth in total bases (81) and sixth in batting average (.309)...his 23.30 PA/SO ratio was the best in the GCL and third highest in all of the minor league baseball...also led the GCL Twins in runs (23) and RBI (19)...played in 57 of the GCL Twins 59 games...named a GCL Postseason All-Star and Baseball America Rookie All-Star...named the second baseman on the Twins Organization All-Star team by MiLB.com...played for Navegantes del Magallanes in the Venezuelan Winter League.

2014: Spent first professional season with the DSL Twins, hitting .348 (40-for-115) with a .433 OBP in 31 games.

PROFESSIONAL: Signed as an undrafted free agent November 4, 2013; signed by scout Jose Leon.

						ARRA	EZ'S	PLAY	ING	RECO	RD								
YEAR	CLUB	AVG	G	AB	R	Н	2B	3B	HR	RBI	SH	SF	HBP	BB	SO	SB	CS	OBP	OPS
2014	DSL Twins	.348	31	115	23	40	6	0	0	15	1	- 1	2	16	9	10	5	.433	.833
2015	GCL Twins	.309	57	207	23	64	15	1	0	19	2	1	4	19	10	8	8	.377	.768
2016	Cedar Rapids	.347	114	475	67	165	31	3	3	66	4	3	1	31	51	3	3	.386	.830
2017	Ft. Myers	.385	3	13	1	5	0	1	0	1	0	0	0	0	0	0	0	.385	.923
2018	Ft. Myers	.320	60	228	27	73	14	3	1	20	6	3	- 2	19	28	2	3	.373	.794
	Chattanooga	.298	48	178	25	53	6	0	2	16	1	2	1	13	16	2	0	.345	.711
Minor	League Totals	.329	313	1216	116	400	72	8	6	137	14	10	10	98	114	25	19	.381	.797



CATCHER

H/W: 5-9/225 B/T: R/R Opening Day Age: 27 Born: IO/I4/1991 in Barcelona Anzoategui, VZ Resides: Barcelona Anzoategui, VZ Acquired: Signed as minor league free agent, II/25/17 M.L. Service: 61 days Options Used: 1 of 3 Contract Status: Signed thru 2019

PERSONAL: Willians Jose Astudillo (pronounced ah-stew-DEE-oh)...Instagram: @williansastudillo... originally signed by Philadelphia as minor league free agent December 15, 2008...nicknamed "La Tortuga" by teammates, translating in Spanish to "Turtle"...gained national attention March 12, 2018 for a no-look pickoff at first base (as catcher) of Shane Robinson in spring training in Tampa (New York-AL).

2018-

- Was in Twins spring training, the first of his career; reassigned to minor league camp March 27 and began season with Triple-A Rochester.
- # Hit .289 (52-for-180) with 12 doubles, one triple, eight home runs and 26 RBI in first 50 games for Red Wings.
- # Had contract selected by Minnesota June 29.
- Made major league debut June 30 at Chicago-NL, entering the game in leftfield...recorded first major league hit in same game, singling off Brian Duensing, and driving in first RBI.
- # Hit in each of first three career games, going 5-for-11 in that span with one triple and three RBI.
- Made first career pitching appearance July 14 vs. Tampa Bay, allowing five runs on five hits in 1.0 inning pitched...allowed two home runs, no walks and no strikeouts...became the 12th different position player in club history to pitch and one of four on the season (Ryan LaMarre, Mitch Garver and Chris Gimenez).
- Optioned to Rochester July 21.
- Played in 28 games for Rochester in August and was recalled for a final time August 24.
- * Hit first career home run August 29 at Cleveland, a solo shot off Adam Plutko.
- # Hit walk-off two-run homer September 9 vs. Kansas City off Jason Hammel, breaking a 1-1 tie with two outs in the bottom of the ninth.
- * Hit .388 (26-for-67) with four doubles, two home runs, 17 RBI and just one strikeout in 19 September games...led AL rookies in batting average, tied for second in RBI and sixth in hits, during the month.
- Appeared in 16 games (14 starts) at catcher, six at third base (5 starts), two at second base (1 start), one game in leftfield, one game in centerfield and one game at pitcher.
- Played for Caribes de Anzoategui in the Venezuelan Winter League, hitting .325 (76-for-234) with nine doubles, one triple, 10 home runs, 46 RBI, a .370 on-base percentage and just four strikeouts in 61 games...finished second in MVP voting with 166 points (22 first place votes, 15 second place votes and 11 third place votes)...finished second to former Twin Delmon Young who had 178 points (23 first place votes).

MLB RODKIE LEADERS BATTING AVERAGE POST-ASG IN 2018 1. Williams Astudillo, MIN 378 2. Jeff McNeil, NYM 329 3. Ronald Acuña, Jr., ATL 322 4. Joey Wendle, TB 321 5. Miguel Andújar, NYY 319

2017: Signed minor league contract with Arizona in offseason...played in just 36 games for Triple-A Reno...had two separate stints on disabled list: July 4-13 with a left hamstring strain and August 5-end of season with a left hamate fracture...hit .393 (11-for-28) in eight August games and .365 (17-for-47) in 12 July games...hit .364 (36-for-99) against right-handed pitching and .238 (5-for-21) against left-handed pitching...played for Caribes de Anzoategui in Venezuelan Winter League, hitting .319 (65-for-204) with 11 doubles, six home runs and 37 RBI in 55 games.

2015: Spent entire season with Single-A Clearwater (Philadelphia)...hit over .300 for the fifth consecutive season as he posted a .314 (121-for-385) batting average...won Florida State League batting title...struck out just 10 times in 418 plate appearances...recorded same number of walks (10) as strikeouts (10)...played in 39 games at first base, 33 games at catcher, two games at third base and one game each in leftfield and right field...committed just six errors in 583 total chances.

2014: Spent entire season with Single-A Lakewood (Philadelphia)...named both South Atlantic League Midseason and Postseason All-Star...his .333 batting average ranked as the second-best in team history (Mike Spidale batted .345 in 2006)...struck out just 20 times in 465 plate appearances for an average of once every 23.25 plate appearances.

CAREER HIGHS

Hits: 3, 3x, last 9/26/18 vs. DET **RBI:** 4, 9/27/18 vs. DET

HR: 1, 3x, last 9/9/18 vs. KC GS: - -

SB: - -

Hit-Streak: 6, 9/19-27/18

9/9/18 vs. KC (HR)

ULII-NK WA



- 2013: Missed entire season with a left knee injury.
- 2012: Spent the full season with GCL Phillies and finished second in GCL in doubles (15)...named Phillies Minor League Player of the Week July 30 after hitting .381 with 10 RBI in six games.
- 2011: Spent third consecutive season with VSL Phillies, playing in 52 games, hitting .361 (70-for-194) with 11 stolen bases and a .424 on-base percentage...played 41 games at third base, five at shortstop, four at second base, three at catcher and one in leftfield.
- 2010: Spent second consecutive season with VSL Phillies, playing in 56 games, hitting .312 (58-for-186) with a .380 on-base percentage...played 39 games at third base, 13 at catcher and seven at second base.
- 2009: Began professional career with VSL Phillies, playing in 58 games, hitting .250 (47-for-188) with a .306 on-base percentage.
- PROFESSIONAL: Originally signed by Philadelphia as minor league free agent December 15, 2008; signed by Norman Anciani.

						GIII	IILLO'	S PL/	VIII	REC	ORD								
YEAR	CLUB	AVG	G	AB	R	Н	2B	3B	HR	RBI	SH	SF	HBP	BB	SO	SB	CS	OBP	OPS
2009	VSL Phillies	.250	58	188	20	47	5	2	1	21	0	4	9	8	10	7	2	.306	.620
2010	VSL Phillies	.312	56	186	24	58	14	1	0	24	6	4	10	13	4	9	1	.380	.778
2011	VSL Phillies	.361	52	194	31	70	8	3	1	25	3	1	7	15	2	11	5	.424	.872
2012	GCL Phillies	.318	45	148	15	47	15	0	. 0	21	0	2	2	1	5	2	0	.327	.746
2013							DI	D NOT	PLAY -	INJUR	ED								
2014	Lakewood	.333	117	436	41	145	30	1	4	61	0	4	6	19	20	2	3	.366	.799
2015	Clearwater	.314	107	385	32	121	18	0	3	49	4	6	13	10	10	1	1	.348	.732
2016	Mississippi	.267	89	322	24	86	9	0	4	30	1	5	9	5	- 11	1	1	.293	.625
2017	Reno	.342	36	120	22	41	14	0	4	22	1	1	2	4	5	0	1	.370	.928
2018	Rochester	.276	78	78	30	79	17	1	12	38	1	3	7	10	14	7	4	.314	.782
	MINNESOTA	.355	30	93	9	33	4	- 1	3	21	0	1	1	2	3	0	0	.371	.887
Minor	League Totals	.306	638	2265	239	694	130	8	29	291	16	30	65	85	81	40	18	.345	.754
Major	League Totals	.355	30	93	9	33	4	1	3	21	0	- 1	1	2	3	0	0	.371	.887

		ASTU	DILLO'S CAR	EER FIELDIN	G RECORD			
POSITION	PCT	G	PO	A	E	TC	DP	PB
Catcher	.992	16	114	7	1	122	0	0
Second Base	1.000	2	0	2	0	2	0	
Third Base	.846	6	3	8	2	13	0	
Outfield	1.000	1	2	0	0	2	0	
Pitcher	1.000	1	1	0	0	1	0	_
Totals	.979	26	120	17	3	140	0	0

					A	STUD	ILLO	'S PI1	CHING	REC	ORD								
YEAR	CLUB	W-L	ERA	G	GS	CG	SH	SV	IP	H	R	ER	HR	HB	BB	SO	WP	K/9	BAA
2018	Minnesota	0-0	45.00	1	0	0	0	0	1.0	5	5	5	2	0	0	0	0	0.0	.625

					TWIN	IS PO	SITIO	IN PITCHE	RS WHO HAVE P	ITCHED							
PLAYER	DATE	OPP	IP	R	ER	ВВ	SO	P/K	PLAYER	DATE	OPP	IP	R	ER	ВВ	SO	P/K
Julio Becquer	9-10-61	at KC	1.1	3	3	1	0	N/A	Chris Gimenez	5-23-17	DET	0.1	0	0	0	0	4/3
César Tovar*	9-22-68	OAK	1.0	0	0	1	1	N/A	Chris Gimenez	5-6-17	BOS	0.2	0	0	0	0	4/3
Dan Gladden	6-27-88	at CAL	1.0	0	0	0	0	9/5	Chris Gimenez	5-31-17	HOU	1.0	2	2	0	0	15/9
Dan Gladden	5-07-89	at CLE	1.0	-1	1	1	0	18/11	Chris Gimenez	6-6-17	at SEA	1.0	0	0	0	0	9/5
John Moses	6-24-89	at BOS	1.0	0	0	1	0	13/7	Chris Gimenez	6-12-17	SEA	1.0	2	2	0	0	20/13
John Moses	5-19-90	at BOS	1.0	1	1	0	0	15/9	Chris Gimenez	6-22-17	CWS	1.0	0	0	0	0	12/9
John Moses	7-31-90	CAL	1.0	2	2	2	0	30/15	Ryan LaMarre	4-23-18	at NYY	0.2	1	1	0	0	5/4
Michael Cuddyer	7-25-11	at TEX	1.0	0	0	1	0	16/9	Willians Astudillo	7-14-18	TB	1.0	5	5	0	0	35/20
Drew Butera	5-20-12	at MIL	1.0	0	0	1	1	17/9	Mitch Garver	8-6-18	at CLE	1.0	1	0	0	0	14/8
Jamey Carroll	8-5-13	at KC	1.0	0	0	0	0	9/7	Chris Gimenez	9-2-18	at TEX	1.0	5	5	0	1	29/21
Shane Robinson	8-8-15	at CLE	1.0	0	0	1	1	14/7	* - started game	е							
Eduardo Escobar	8-11-16	HOU	1.0	0	0	0	0	16/10									



FIRST BASEMAN/OUTFIELDER

H/W: 6-2/220 B/T: R/R Opening Day Age: 27 Born: 9/6/1991 in Conyers, GA Resides: Conyers, GA Acquired: Trade with New York-AL, 7/30/18 M.L. Service: I year, 159 days Options Used: 3 of 3 Contract Status: Signed thru 20<u>19</u>

PERSONAL: Christopher Tyler Austin...Twitter: @T1721Austin...Instagram: @taustin2121...graduated from Heritage High School (GA)...supports and raises awareness for the Sean Kimerling Testicular Cancer Foundation...was diagnosed with testicular cancer at age 17...in September 2017, hosted a "Day of Joy" with then New York Rangers captain Ryan McDonagh, providing hospitalized children with brightly-colored "Superhero" gowns at New York's Hospital for Special Surgery in support of the Joy in Childhood Foundation... participated in 2018-19 Twins Winter Caravan.

2018:

- Made first career Opening Day roster for New York-AL...in 34 games for Yankees hit .223 (27-for-121) with 16 runs, six doubles, eight home runs, 23 RBI and one stolen base.
- Appeared in 26 games for Triple-A Scranton/Wilkes-Barre, hitting .253 (25-for-99) with 14 runs, nine doubles, six home runs, 14 RBI and a .525 slugging percentage.
- Traded to Minnesota from New York-AL on July 30 for RHP Lance Lynn...optioned to Triple-A Rochester.
- Played nine games for Rochester, hitting .263 (10-for-38) with two doubles, one triple, three home runs, and eight RBI.
- Recalled by Minnesota August 10 and spent rest of season with Twins.
- * Tied his career-high with three hits on August 18 vs. Detroit, (also September 27, 2016 vs. Boston).
- # Had three multi-homer games on the season: March 31 at Toronto, May 20 at Kansas City, August 26 vs. Oakland.
- Ranked tied for sixth among AL rookies in home runs Post-All-Star Break (9).
- Set career-highs in games (69), at-bats (244), runs (34), hits (56), doubles (10), home runs (17), RBI (47) and walks (19).

AL RODKIE LEADERS SLUGGING PERCENTAGE POST-ASG IN 2018 1. Ryan O'Hearn, KC. 597 2. Shohei Ohtani, LAA. 596 3. Miguel Andújar, NYY. 575 4. Daniel Palka, CWS. 503 5. Tyler Austin, MIN. 488

2017: In 20 games (5 starts at 1B, 5 at DH and 1 in RF) over three stints with the Yankees (June 24-29, August 17-25, and September 5-October 1), hit .225 (9-for40) with four runs, two doubles, two home runs, and eight RBI...began the season on the 60-day disabled list with a fractured left ankle (April 2 retroactive to March 30), suffered after fouling a ball off his foot in February...played for both Double-A Trenton and Triple-A Scranton/Wilkes-Barre as part of a rehab assignment... was returned from rehab, reinstated from the DL, and optioned to Scranton/Wilkes-Barre on June 5 (missed 54 games)...hit his first career three-run HR in August 19 win at Boston, the only HR with multiple runners on base that Chris Sale allowed in 2018; set a career high with three RBI; also hit a double, tying his career high with six total bases...was placed on the 10 day disabled list from June

29-August 11 with a right hamstring strain (missed 37 games)...returned from rehab, reinstated from the DL, and optioned to Triple A Scranton/Wilkes-Barre on August 11...including rehab assignments, combined with Trenton and Scranton/Wilkes-Barre to bat .286 (53-for-185) with 34 runs, 15 doubles, 10 home runs, and 33 RBI in 52 games...following the season, played for Leones del Escogido in the Dominican Winter League, batting .160 (4-for-25) with two runs, one home run, and three RBI in seven games.

2016: Saw his first Major League action, hitting .241 (20-for-83) with seven runs, three doubles, five home runs and 12 RBI in 31 games (20 starts at 1B, 2 in RF and 1 at DH) in his only sting with the Yankees (August 13-end of the season)...his team-leading four game-tying or goahead home runs in the seventh inning or later tied for fourth in the AL and ninth in the Major Leagues...hit his first home run in his first career Major League at-bat August 13 vs. Tampa Bay (back-to-back with Aaron Judge); his second HR on his 25th birthday September 6 vs. Toronto; and his third HR was a walk-off September 8 vs. Tampa Bay...according to Elias, he is the first player in the Modern Era (since 1900) to homer in his first at-bat, homer on his birthday, and hit a walk-off HR within his first three career home runs...made his Major League debut in August 13 win vs. Tampa Bay, hitting solo HR in the second inning off Matt Andriese and going 2-for-4 with one stolen base...was the first of back-to-back Hrs with Aaron Judge (who also homered in his first PA), with Judge also making his Major league debut in the game, becoming the first duo in Major League history to each homer in their Major League debuts in the same game...there had been just one other game in baseball history in which two players each hit Hrs in their first Major League at-bats, but they were on opposing teams (Philadelphia's Emmett "Heinie" Mueller and Brooklyn's Ernie Koy, April 19, 1938), both in the first inning...signed to a Major League contract and selected to the Yankees' 25-man roster from Triple-A Scranton/Wilkes-Barre prior to that August 13 game...according to Elias, his ninth-inning solo HR -- his first career walk-off hit -- September 8 vs. Tampa Bay, becoming the 10th rookie in Yankees history with a walk-off HR and first since Melky Cabrera July 18, 2006 vs. Seattle (11th inning)...was a defensive replacement at 1B for Mark Teixeira in October 2 loss vs. Baltimore, Teixeira's final career game...began the season with Double-A Trenton, batting ,260 (46-for-177) with 22 runs, 10 doubles, four home runs and 29 RBI in 50 games, ...hit ,323 (65-for-201) with 39 runs, 24 doubles, 13 home runs and 49 RBI at Triple-A Scranton/Wilkes-Barre.

CAREER HIGHS

Hits: 3, 2x, last 8/18/18 vs. DET RBI: 4, 2x, last 5/20/18 at KC HR: 2, 3x, last 8/26/18 vs. OAK GS: - -

SB: 1, 8/13/16 vs. TB

Hit-Streak: 5, 4/7-16/18

9/8/16 vs. TB (HR)
MULTIEHR GAMES
3/31/19 at TOR
5/20/18 at KC



- 2015: Combined with Triple A Scranton/Wilkes-Barre and Double-A Trenton to his .240 (82-for-341) with 41 runs, 13 doubles, two triples, six home runs and 35 RBI in 94 games... was designated for assignment September 1 and outrighted to Trenton September 9...following the season, played for Surprise in the Arizona Fall League, batting .272 (22-for-81) with 13 runs, five doubles, three home runs and seven RBI in 21 games... in eight games for the Aguilas de Zulia of the Venezuelan Winter League, hit .280 (7-for-25) with five runs, four doubles and four RBI.
- 2014: Spent the entire season with Double-A Trenton, hitting .275 (109-for-396) with 56 runs, 20 doubles, nine home runs and 47 RBI in 105 games...ranked third on team in runs and doubles, and fourth in doubles...following the season, played for Scottsdale in the Arizona Fall League, batting .304 (21-for-69) with two home runs and 13 RBI in 19 games...was added to the Yankees' 40-man roster on November 20, 2014.
- 2013: Played in 83 games for Eastern League champion Double-A Trenton, hitting .257 (82-for-319) with 43 runs, 17 doubles, six home runs and 40 RBI...was named a Mid-Season Eastern League All-Star...following the season, appeared in four games with Scottsdale in the Arizona Fall League, batting .333 (4-for-12)...was tabbed by MLB.com's 2013 Prospect Watch as the No. 3 prospect in the Yankees organization.
- 2012: Combined to hit .322 (133-for-413) with 35 doubles, 17 home runs and 80 RBI in 110 games with Double-A Trenton, Single-A Tampa, Single-A Charleston and the GCL Yankees...led all Yankees minor leaguers in batting average...named to Team USA for the 2012 MLB All-Star rutures Game...following the season, was named the Yankees Minor League Player of the Year, and tabbed by Baseball America as the fourth best prospect in the organization.
- 2011: Split the season between GCL Yankees and Single-A Staten Island, batting .354 (63-for-178) with 18 doubles, six home runs and 36 RBI in 47 games...also stole 18 bases without being caught.
- 2010: Made his profession debut, going 0-for-2 with two HB in two games with the GCL Yankees.

PROFESSIONAL: Selected by New York-AL in the 13th round of the 2010 First-Year Player Draft.

						AUS	TIN'S	PLAY	ING I	RECOR	1 0								
YEAR	CLUB	AVG	G	AB	R	Н	2B	3B	HR	RBI	SH	SF	HB	BB	SO	SB	CS	OBP	OPS
2010	GCL Yankees	.000	2	2	0	0	0	0	0	0	0	0	2	0	1	0	0	.500	.500
2011	GCL Yankees	.390	20	82	13	32	8	1	3	22	0	0	2	5	16	11	0	.438	1.060
	Staten Island	.323	27	96	16	31	10	1	3	14	0	2	4	10	23	7	0	.402	.943
2012	Tampa	.321	36	134	20	43	13	1	2	23	0	0	2	12	28	6	0	.385	.863
	Trenton	.286	2	7	2	2	0	0	0	1	0	0	0	1	1	0	0	.375	.661
	GCL Yankees	.500	2	6	1	3	0	0	1	2	0	0	0	1	1	0	0	.571	1.571
	Charleston	.320	70	266	69	85	22	5	14	54	0	3	3	37	68	17	2	.405	1.002
2013	GCL Yankees 2	.667	2	6	1	4	0	0	0	0	0	0	0	1	0	0	0	.714	1.381
	Trenton	.257	83	319	43	82	17	1	6	40	0	3	3	41	79	4	0	.344	.717
2014	Trenton	.275	105	396	56	109	20	5	9	47	0	3	2	36	80	3	2	.336	.756
2015	Trenton	.260	21	77	8	20	5	2	2	8	0	0	1	8	16	3	2	.337	.792
	Scranton/WB	.235	73	264	33	62	8	0	4	27	1	4	4	26	81	8	1	.309	.619
2016	Trenton	.260	50	177	22	46	10	1	4	29	0	2	1	30	46	1	1	.367	.762
	Scranton/WB	.323	57	201	39	65	24	0	13	49	0	1	0	32	59	5	0	.415	1.051
	NEW YORK-AL	.241	31	83	7	20	3	0	5	12	0	0	0	7	36	1.	0	.300	.758
2017	Trenton	.429	5	14	5	6	1	. 2	0	1	0	0	1	2	2	0	0	.529	1.315
	Scranton/WB	.275	47	171	29	47	14	1	10	32	0	1	0	18	52	0	0	.342	.886
	NEW YORK-AL	.225	20	40	4	9	2	0	2	8	0	2	0	4	17	0	0	.283	.708
2018	Scranton/WB	.253	26	99	14	25	9	0	6	14	0	0	1	8	32	0	0	.315	.840
	NEW YORK-AL	.223	34	121	16	27	6	0	8	23	0	1	2	8	53	- 1	1	.280	.751
	Rochester	.263	9	38	6	10	2	1	3	8	0	0	1	1	10	0	0	.300	.905
	MINNESOTA	.236	35	123	18	29	4	0	9	24	0	2	0	11	42	0	1	.294	.782
Minor	League Totals	.285	637	2355	377	672	163	21	80	371	. 1	19	27	269	595	65	8	.363	.837
Major	League Totals	.232	120	367	45	85	15	0	24	67	0	5	2	30	148	2	2	.290	.758

		AU:	STIN'S CARE	ER FIELDING	RECORD			
POSITION	PCT	G	P0	A	E	TC	DP	PB
Outfield	1.000	12	6	0	0	6	0	" - <u>~</u> ∵
First Base	.998	77	509	32	1	542	46	
Totals	.998	89	515	32	1	548	46	



RIGHT-HANDED PITCHER

H/W: 6-0/205 B/T: R/R Opening Day Age: 24 Born: 5/27/1994 in Bayamón, PR Resides: Bayamón, PF

Acquired: 1st RD (32nd overall), 2012 MLB Draft M.L. Service: 2 years, 44 days Options Used: 2 of 3 Contract Status: Signed thru 2019

PERSONAL: José Orlando Berríos (pronounced beh-REE-ohs)...Twitter: @JOLaMaKina...Instagram: @ jolamakina...wife, Jannieliz...daughter, Valentina (5/15/14)...sons, Sebastian (8/8/16) and Diego José (9/15/17)...2012 graduate of Papa Juan XXIII High School, one of four players from that high school to be drafted...named 2011 Underclass High Honorable Mention and 2012 Rawlings Second-Team All-American...he is the brother-in-law of Cubs infielder Javier Báez; their wives are sisters and he was in Báez's wedding party in the winter of 2019...visited San Jorge Children's Hospital in San Juan along with Twins teammates when the club visited Puerto Rico for a two-game series in April of 2018 vs. Cleveland...over the winter of 2018-19, he donated gym equipment and \$20,000 to Casa los Forjadores de Esperanza to improve their facilities; the facility is orphanage in his hometown of Bayamon, PR...participated in 2017-18 and '18-19 Twins Winter Caravan...if he wasn't a baseball player, he would be a teacher.

CAREER HIGHLIGHTS: Enters 2019 as the all-time wins leader among Puerto Rican players in Twins history (29), ahead of J.C. Romero (25)...named to AL All-Star team in 2018...became 21st pitcher in club history to reach the 200-strikeout mark (202 in 2018)...pitched in hometown in Puerto Rico Series vs. Cleveland in 2018, pitching 7.0 shutout innings (ND)...2018 Joseph W. Haynes Award for Twins Pitcher of the Year...

CAREER HIGHS IP: 9.0, 2x, last 6/7/18 vs. CWS Walks: 6, 8/9/18 at CHC SO: 12, 6/24/18 vs. TEX CG: 2x, last 6/7/18 vs. CWS Low-Hit CG: 3, 4/1/18 at BAL Win-Streak: 4, 6/4-21/17

made major league debut April 27, 2016 at 21 years, 336 days old, becoming the youngest Twin to debut as starter since Pat Mahomes (21 years, 247 days) in 1992...named International League All-Star in 2016...named Twins second-best prospect entering 2016, as well as best curveball, best changeup and best control in Twins system by Baseball America...started for the World Team in the SiriusXM Futures Game in consecutive seasons, 2014 at Target Field and 2015 at Great American Ball Park in Cincinnati, pitching 1.0 scoreless inning in each...given 2014 and 2015 Jim Rantz Award for Twins minor league Pitcher of the Year, the first-ever back-to-back winner of the award...led all of Minor League Baseball in strikeouts (175) in 2015...named third-best prospect and best control in Twins organization by Baseball America entering 2015...also best pitching prospect, best breaking pitch and best changeup in Florida State League by Baseball America...named 32nd-best prospect in baseball by MLB.com entering 2015...named Midseason All-Star each of last three minor league seasons: 2015 with Double-A Chattanooga, 2014 with Single-A Ft. Myers and 2013 with Single-A Cedar Rapids.

- * Made first career Opening Day roster and was club's number two starter.
- Made season debut April 1 at Baltimore, pitching his first career complete game shutout, allowing three hits with one walk and six strikeouts.
- * Pitched second career complete game June 7 vs. Chicago-AL, allowing two runs on six hits with 10 strikeouts.
- Made the start in Game 2 of the Puerto Rico series on April 18 vs. Cleveland, pitching 7.0 scoreless innings with three hits allowed, no walks and five strikeouts...Twins won 2-1 in 16 innings.
- Went 9-7, 3.68 ERA (127.1 IP, 52 ER) in 20 starts Pre-All-Star Break and was selected to his first All-Star Game...entered the game in the fifth for the AL, pitching 1.0 scoreless inning with one walk.
- Recorded double-digit strikeouts four times on season: 11 on April 12 vs. Chicago-AL, 10 on May 15 vs. St. Louis, 10 on June 7 vs. Chicago-AL and career-high of 12 on June 24 vs. Texas.
- Reached 200 strikeouts for the season, 21st time in club history for a pitcher to do so, eighth different Twin, and the first Twin to reach 200 strikeouts since Francisco Liriano in 2010 (201)... first right-handed Twin to do so since Bert Blyleven in 1986 (215)...finished with 202 strikeouts, the most for a Twin since Johan Santana had 235 in 2007.
- * Held left-handed hitters to a .213 average, compared to .231 vs. right-handed hitters.
- Went 9-4, 3.03 ERA (107.0 IP, 36 ER) in 17 home starts and 3-7, 4.85 ERA (85.1 IP, 46 ER) in 15 road starts.
- Went 8-4, 3.25 ERA (110.2 IP, 40 ER) in 18 night starts and 4-7, 4.63 ERA (81.2 IP, 42 ER) in 14 day starts.
- Finished with 32 starts; along with Kyle Gibson (32) and Jake Odorizzi (32), they became the first trio of Twins with 30-plus starts in the same season since 2007 (Johan Santana - 33, Carlos Silva - 33, and Boof Bonser - 30).
- Led Twins in wins (12), complete games (2) and strikeouts (202), tied for first in starts (32) and second in innings pitched (192.1).
- Finished tied for first in the AL in complete games, tied for sixth in starts, eighth in innings pitched, 11th in strikeouts, 13th in opponent batting average (.222), and tied for 15th in wins.
- © Given Joseph W. Havnes Award for Twins Pitcher of the Year, voted on by the Twin Cities Chapter of the BBWAA...also awarded with the Carl R. Pohlad Community Service Award.



TWINS LEADERS

SINGLE-SEASON STRIKEOUTS SINCE 2000

1. Johan Santana, 2004..

2. Johan Santana, 2006...

4. Johan Santana, 2007......

5. José Berríos, 2018......

3. Johan Santana, 2005.....

265

245

238

235

202

2017: Pitched for Puerto Rico in the World Baseball Classic, going 1-0, 8.10 ERA (6.2 IP, 6 ER) with two walks and 10 strikeouts in two games (1 start)...was in Twins spring training for third time in career; optioned to Triple-A Rochester March 25...went 3-0, 1.13 ERA (39.2 IP, 5 ER) with eight walks and 39 strikeouts in six starts for the Red Wings and was recalled by Minnesota May 12...pitched into the eighth inning in each of first two starts with the Twins, 7.2 innings May 13 at Cleveland and 7.2 innings May 18 vs. Colorado...according to Elias, became the third Twins pitcher in last 30 years to pitch into the eighth and win each of first two starts (Brad Radke in 2001 and Andrew Albers in 2013)...set major league career high with 11 strikeouts May 18 vs. Colorado (Game 2), pitching 7.2 scoreless innings...tied with 11 strikeouts again August 30 vs. Chicago-AL. (7.0 IP)...pitched back-to-back 8.0-inning outings on June 15 vs. Seattle and June 21 vs. Chicago-AL...won six of first seven decisions May 13-June 21; according to Elias, became the second Twins pitcher since 1980 to win at least six of his first seven appearances in one season (Brad Radke in 2001)...became the first pitcher in franchise history (1901-present) to win six games that early in the calendar year after not pitching in the majors in April...held opponents to a .192 batting average with 37 strikeouts in six August starts, fourth-lowest BAA in the AL...made first career relief appearance September 29 vs. Detroit, pitching 1.1 scoreless innings, in preparation for potential relief appearance in AL Wild Card Game...went 9-1, 2.41 ERA (67.1 IP, 18 ER) in 11 home games (10 starts) and 5-7, 5.17 ERA (78.1 IP, 45 ER) in 15 road starts...held right-handed hitters to a .222 batting average and left-handers to a .260 average...ranked second on Twins staff in wins (14) and strikeouts (139), and third in starts (25) and innings pitched (145.2)...pitched in relief in AL Wild Card Game October 3 at New York-AL, allowing three runs on five hits in 3.0 i

AL LEADERS	
WINS SINCE 201	7
1. Corey Kluber	38
2. Carlos Carrasco	35
3. Luis Severino	33
4. Justin Verlander	31
5. Trevor Bauer	
Charlie Morton	29
Chris Sale	29
8. Rick Porcello	28
9. J.A. Happ	27
10. José Berríos	
Dallas Keuchel	
Blake Snell	26

2016: Was Twins spring training invite for second time in career...reassigned to minor league camp March 18 and began season with Triple-A Rochester...went 2-0, 1.06 ERA (17.0 IP, 2 ER) in three starts and had contract purchased by Minnesota April 26 after Kyle Gibson and Ervin Santana were both placed on 15-day disabled list...made major league debut in a start April 27 vs. Cleveland, allowing five runs on six hits in 4.0 innings pitched and was dealt the loss...at 21 years, 336 days, he became the youngest Twins pitcher to debut as a starter since Pat Mahomes (21 years, 247 days) April 12, 1992 against Texas...earned first major league win May 2 at Houston, allowing two runs on three hits in 5.1 innings pitched, with five walks and eight strikeouts...optioned to Rochester May 17 after making four starts for the Twins, posting a 10.20 ERA...set season-high at Rochester with 11 strikeouts June 6 vs. Buffalo (8.0 IP)...named Twins minor league Player of the Week June 26, making one start at Columbus pitching 8.0 shutout innings with three hits allowed, two walks and nine strikeouts...named Twins minor league Pitcher of the Month in June, going 4-1, 2.02 ERA (35.2 IP, 8 ER) with 10 walks and 38 strikeouts in five starts for Rochester...pitched fourth career complete game for Rochester, July 3 at Syracuse...named International League Pitcher of the Week...named to International League All-Star team and pitched 1.0 scoreless inning with one hit and one strikeout July 13 in Charlotte... recalled by Minnesota August 1 and made five starts before being optioned again August 25...made

one start for the Red Wings, August 31 vs. Syracuse, pitching 8.0 innings and setting a career-high with 14 strikeouts...recalled for final time September 5...combined to go 13-12, 4.40 ERA (169.2 IP, 83 ER) with 71 walks and 174 strikeouts in 31 starts between Rochester and Minnesota.

2015: Was Twins spring training invite for first time in career; was reassigned to minor league camp March 15 and began season at Double-A Chattanooga...named Southern League Pitcher of the Week May 18, making one start at Birmingham, pitching 9.0 shutout innings, allowing two hits with eight strikeouts...named Southern League Midseason All-Star while pitching for Chattanooga...started for the World Team in the SiriusXM Futures Game for the second-straight season, July 12 at Great American Ball Park, pitching 1.0 shutout inning with one walk allowed...named Twins minor league Player of the Week August 28, pitching 7.0-shutout innings with three hits allowed, one walk and a season-high 12 strikeouts for the Red Wings...named Twins minor league Pitcher of the Month for August, going 3-2, 2.03 ERA (40.0 IP, 9 ER) with just three walks and 48 strikeouts in six starts for the Red Wings...combined to go 14-5, 2.87 ERA (166.1 IP, 53 ER) with 38 walks and 175 strikeouts in 27 starts between Chattanooga and Rochester..led all of minor league baseball in strikeouts and tied for ninth in wins...named Triple-A All-Star and Minor League All-Star by Baseball America...recipient of the Jim Rantz Award as Twins minor league Pitcher of the Year for the second-straight season, becoming the first back-to-back winner of the award...named right-handed starting pitcher on Mil.B.com Twins organizational All-Star team...named ninth best prospect in both the International League and Southern League by Baseball America...ranked second best prospect, best curveball, best changeup and best control in Twins system in Baseball America, entering 2016.

2014: Named Florida State League Pitcher of the Week June 2...named Florida State League Pitcher of the Week for second time June 23, making one start, tossing 7.0 shutbut innings, allowing one hit, two walks and nine strikeouts, earning the win...named Twins minor league Pitcher of the Month in June, going 4-1, 1.54 ERA (41.0 IP, 7 ER) with 53 strikeouts, five walks and one complete game in six starts...named Florida State League Mid- and Postseason All-Star...started for the World Team in the SiriusXM Futures Game July 13 at Target Field, pitching 1.0 perfect inning...left a start July 29 with right shoulder tightness and was placed on 7-day disabled list with right shoulder strain August 2; reinstated August 10...combined to go 12-8, 2.76 ERA (140.0 IP, 43 ER) with 140 strikeouts and 38 walks in 25 starts between all three stops...140 strikeouts were third-most in the organization behind Phil Hughes (186) and Alex Meyer (153), while his 38 walks were tied for 11th fewest in the organization...2.76 ERA was the third lowest among Twins minor leaguers and his 12 wins were second most...named right-handed starter on Twins Milb.com organizational All-Star team...named Perfect Game minor league Second-Team All-Star...recipient of the Jim Rantz Award as Twins minor league Pitcher of the Year...named third best prospect and best control in Twins organization by Baseball America. amend to Florida State League All-Star League No Baseball America. amend to Florida State League All-Star League No Baseball America.

AL LEADERS	
OPPONENT BATTING AVERAG	E SINCE 2017
1. Chris Sale	196
2. Blake Snell	
3. Corey Kluber	209
4. Justin Verlander	210
5. Mike Clevinger	218
6. Charlie Morton	
7. Luis Severino	
8. José Berríos	229
9. Jake Odorizzi	
10. Carlos Carrasco	
J.A. Happ	

State League by Baseball America...named to Florida State League All-Star team, High Class-A All-Star and Second-Team All-Minor Leagues by Baseball America...named 32nd best prospect in baseball by MLB.com entering 2015.

2013: Played for Puerto Rico in the World Baseball Classic and made two appearances, going 0-1, 18.00 ERA (2.0 IP, 4 ER) with five hits allowed, one walk and one strikeout in two games...named Midwest League Midseason All-Star..named Midwest League Pitcher of the Week August 12, going 1-0, 0.68 ERA (13.1 IP, 1 ER) in two starts...named fifth best prospect in Twins organization by Baseball America entering 2014...named 90th best prospect in baseball by MIB.com and 75th best by BaseballProspectus.com entering 2014.

2012: Named Twins minor league Pitcher of the Month for August, going 3-0, 0.90 ERA (20.0 IP, 2 ER) with 29 strikeouts and nine hits allowed in four starts...named Twins minor league Player of the Week August 31, tossing 6.0 shutout innings with one hit allowed and six strikeouts in a win...ranked sixth best prospect in Twins organization by Baseball America entering 2013 season.

PROFESSIONAL: Selected by Twins in first compensation round (32nd overall) of 2013 First-Year Player Draft; signed by scout Hector Otero.

						BER	RÍOS'	PIT	CHING	RECO	RD								
YEAR	CLUB	W-L	ERA	G	GS	CG	SH	SV	IP	Н	R	ER	HR	НВ	BB	SO	WP	K/9	BAA
2012	GCL Twins	1-0	1.08	8	1	0	0	4	16.2	7	2	2	0	0	3	27	0	14.6	.121
100	Elizabethton	2-0	1.29	3	3	0	0	0	14.0	8	2	2	1	1	1	22	1	14.1	.163
2013	Cedar Rapids	7-7	3.99	19	19	0	0	0	103.2	105	58	46	6	9	40	100	13	8.7	.262
2014	Ft. Myers	9-3	1.96	16	16	1	1	0	96.1	78	29	21	4	4	23	109	5	10.2	.218
	New Britain	3-4	3.54	8	8	1	0	0	40.2	33	17	16	2	2	12	28	1	6.2	.226
ni or	Rochester	0-1	18.00	1	1	0	0	0	3.0	7	6	6	0	0	3	3	0	9.0	.438
2015	Chattanooga	8-3	3.08	15	15	1	1	0	90.2	77	32	31	6	5	24	92	0	9.1	.232
	Rochester	6-2	2.62	12	12	0	0	0	75.2	59	24	22	6	6	14	83	4	9.9	.212
2016	Rochester	10-5	2.51	17	17	1	0	0	111.1	74	39	31	8	3	36	125	3	10.1	.191
	MINNESOTA	3-7	8.02	14	14	0	0	0	58.1	74	56	52	12	5	35	49	1	7.6	.310
2017	Rochester	3-0	1.13	6	6	0	0	0	39.2	24	8	5	2	0	8	39	0	8.8	.169
	MINNESOTA	14-8	3.89	26	25	0	0	0	145.2	131	71	63	15	13	48	139	7	8.6	.239
2018	MINNESOTA	12-11	3.84	32	32	2	1	0	192.1	159	83	82	25	13	61	202	2	9.5	.222
Minor	League Totals	49-25	2.77	105	98	4	2	4	591.2	472	217	182	35	30	164	628	27	9.6	.218
Major	League Totals	29-26	4.47	72	71	2	-1	0	396.1	364	210	197	52	31	144	390	10	8.9	.242

		BE	RRÍOS' CAREI	ER FIELDING	RECORD			
POSITION	PCT	G	PO	A	E	TC	DP	PB
Pitcher	.958	72	23	46	3	72	4	0.540

			BERK	lios'	BATT	ING F	ECO	RD								
BATTING	AVG	AB	R	Н	2B	3B	HR	RBI	SH	SF	HBP	BB	SO	SB	OBP	OPS
Career	.200	10	0	2	0	0	0	0	0	0	0	0	4	0	.200	.200

					BER	RÍOS'	WIL	.D CA	RD GAI	ME RI	ECOR	0							
YEA	R OPPONENT	W-L	ERA	G	GS	CG	SH	SV	IP	Н	R	ER	HR	HB	BB	SO	WP	K/9	BAA
201	7 New York-AL	0-1	9.00	1	0	0	0	0	3.0	5	3	3	1	0	0	4	0	12.0	.357

				BER	RÍOS'	WO	RLD	MSE	BALL C	LAS	SIC R	ECOR							
YEAR	CLUB	W-L	ERA	G	GS	CG	SH	SV	IP	H	R	ER	HR	НВ	BB	SO	WP	K/9	BAA
2013	Puerto Rico	0-1	18.00	2	0	0	0	0	2.0	5	4	4	0	0	1	1	0	4.5	
2017	Puerto Rico	1-0	8.10	2	1	0	0	0	6.2	3	6	6	2	1	2	10	0	13.5	.130
TOTAL	S	1-1	10.39	4	1	0	0	0	8.2	8	10	10	2	1	3	11	0	11.4	6

9					BEK	IRÍOS	' AL	L-STA	IR GAN	1E RE	CORE								
YEAR	HOST	W-L	ERA	G	GS	CG	SH	SV	IP	Н	R	ER	HR	НВ	BB	SO	WP	K/9	BAA
2018	Washington	0-0	0.00	1	0	0	0	0	1.0	0	0	0	0	0	1	0	0	0.0	.000





OUTFIELDER

H/W: 6-2/190 B/T: R/R Opening Day Age: 25 Born: 12/18/1993 in Baxley, GA Resides: Baxley, GA Acquired: Ist RD (2nd overall), 2012 MLB Draft M.L. Service: 2 years, I60 days Options Used: 2 of 3 Contract Status: Signed thru 2019

PERSONAL: Byron Keion Buxton...wife, Lindsey...son, Brixton Scott (12/6/13)...Twitter: @OfficialBuck103... Instagram: @buckdaddy103...2012 graduate of Appling County (GA) High School...in 2012, ranked top high school prospect in the country at the time of the MLB First-Year Player Draft by Baseball America...named 2011-12 Gatorade Georgia Player of the Year, leading Appling County High School to the Georgia Class AA State Championship in 2012...named First-Team Rawlings Preseason All-American after hitting .513 with 17 doubles, three home runs, 35 RBI and 38 stolen bases during senior season; as a pitcher, went 10-1 with five saves and 154 strikeouts in 81.0 innings pitched ...struck out 18 batters in 7.0 innings pitched in the deciding game of the Georgia Class AA State Championship Series...selected to play in the Under Armour All-American Game in 2011...played football and was an All-State defensive back and receiver as a senior and All-Region as a quarterback as a junior...participated in Twins Winter Caravan in 2016 and 17.

CAREER HIGHLIGHTS: Enters 2019 with a 29 consecutive stolen base streak dating back to May 24, 2017, a Twins record for consecutive steals; last caught by Welington Castillo May 23, 2017 at Baltimore...earned first career Rawlings AL Gold Glove Award® and AL Platinum Glove in 2017...hit three home runs August 27 at Toronto, becoming the eighth player in club history with a three-homer game, joining Bob Allison, Harmon Killebrew, Tony Oliva, Justin Morneau, Max Kepler, Brian Dozier and Eddie Rosario...given 2016 and 2017 Jim Kaat Award for Twins Defensive Player of the Year and 2017 Bill Boni Award as Most Improved Twin, both voted on by the Twin Cities Chapter of the BBWAA...named Twins top prospect entering 2016, as well as best hitter for average, fastest baserunner, best athlete, best defensive outfielder and best outfield arm in Twins system by Baseball America...named Twins top prospect entering 2015, as well as

Hits: 4, 8/27/17 at TOR

RBI: 5, 8/27/17 at TOR

HR: 3, 8/27/17 at TOR

GS: 1, 9/4/16 vs. CWS

SB: 2, 2x, last 4/12/18 vs. CWS

Hit-Streak: 12, 8/10-21/17

WALK-OFF HITS

9/14/17 vs. TOR (HR)

MULTI-HR GAMES

8/27/17 at TOR (3)

CAREER HIGH



best hitter for average, fastest baserunner, best athlete, best defensive outfielder and best outfield arm in the Twins system by Baseball America... named top prospect in baseball by MLB.com entering 2015...named 2013 Most Valuable Player and Prospect of the Year in the Midwest League by Baseball America....awarded with 54th annual J.G. Taylor Spink Award as Topps/Minor League Baseball's Player of the Year in 2013...named 2013 Minor League Player of the Year by Baseball America...given 2013 Sherry Robertson Award as Twins minor league Player of the Year...named top prospect, best hitter for average, fastest baserunner, best athlete, best defensive outfleider and best outfleid arm in Twins system by Baseball America entering 2014...selected to play for the U.S. in the 2013 SiriusXM All-Star Futures Game at Citi Field.

2018-

- Made Twins Opening Day roster for third time in career and was Opening Day centerfielder March 29 at Baltimore.
- * Placed on 10-day disabled list with migraines April 15.
- Went on rehab assignment with Single-A Ft. Myers April 22...fouled a ball off left big toe, fracturing it in his first rehab game April 22 at Bradenton.
- Returned from rehab assignment and reinstated from disabled list May 10.
- Upon return, played in 17 games for the Twins, hitting .122 (6-for-49) with two doubles and was placed back on 10-day DL with a left big the fracture
- Went on rehab assignment with Triple-A Rochester...eventually returned from rehab, reinstated from DL and optioned to Rochester July 2.
- Placed back on the 7-day disabled list July 31 with a left wrist strain.
- Went 5-for-5 in stolen base attempts, extending his club record to 29 straight steals; last caught by Wellington Castillo May 23, 2017 at Baltimore.
- Combined to hit .226 (51-for-226) with 15 doubles, one triple, four home runs, 18 RBI, 12 walks and nine stolen bases in 63 games between Rochester and Minnesota on the season.

2017: Made Twins Opening Day roster for second time in career and was Opening Day centerfielder April 3 vs. Kansas City, batting third...began the season hitting .195 (46-for-236) in first 78 games to July 3, but hit .314 (71-for-226) in final 62 games...placed on 10-day disabled list with left groin strain July 15; reinstated August 1...named Twins representative for the Heart and Hustle Award..hit safely in career-high 12 games straight August 10-21, hitting .400 (18-for-45) with two doubles, two triples, four home runs and 12 RBI...hit .387 (12-for-31) in 10 July games and .324 (34-for-105) in 29 August games...hit second career inside-the-park homer August 18 vs. Arizona; added a double and a triple, becoming just the fifth player in baseball in 70-plus years since the end of World War II, and the first in 41 years, to have those three types of hits in the same game. Jerry Snyder (1956), Roger Maris (1958), George Altman (1961), and Al Bumbry (1976)...hit three home runs August 27 at Toronto, becoming the eighth player in club history with a three-homer game, joining Bob Allison (May

AL LEADERS	
DEFENSIVE RUNS SAVED SINCE	2017
1. Andrelton Simmons, SS	53
2. Mookie Betts, RF	51
3. Matt Chapman, 3B	48
4. Kevin Kiermaier, CF	36
5. Sandy León, C	27
Alex Gordon, LF	27
7. Byron Buxton, CF	26

17, 1963 at Cleveland), Harmon Killebrew (September 21, 1963 at Boston), Tony Oliva (July 3, 1973 at Kansas City), Justin Morneau (July 6, 2007

at Chicago-AL), Max Kepler (August 1, 2016 at Cleveland), Brian Dozier (September 5, 2016 vs. Kansas City), and Eddie Rosario (June 13, 2017 vs. Seattle); also set single-game career-highs in hits (4) and RBI (5); also stole a base in the game, becoming just the fifth player in AL history to steal a base and hit three homers, joining Carl Reynolds (1930), Leroy Stanton (1973), Joe Carter (1989) and Alex Rodriguez (2010)...named the AL Player of the Week for the period ending August 27th, hitting .333 (11-for-33) with nine runs scored, a double, five home runs, 10 RBI and two stolen bases in eight games; among AL players, finished first in home runs; tied for first in total bases (27); tied for second in extra-base hits (6) and RBI; fourth in slugging percentage (.818); and tied for fourth in hits and stolen bases...missed one game on August 30 after hurting his hamate bone on left hand...stole 24 consecutive bases May 24 through the end of the season, setting a Twins record for consecutive steals...set single-season career-highs in games (140), runs (69), hits (117), home runs (16), RBI (51), walks (38) and stolen bases (29)...went 29-for-30 in stolen base attempts for a 96.7% success rate, the highest in baseball and a Twins record; highest in baseball since Alcides Escobar in 2013 (100.0%)...ranked third in baseball in defensive runs saved (24), second among outfielders (Andrelton Simmons, 32 and Mookie Betts, 31)... posted a .951 Zone Rating, the fourth-best for a centerfielder in baseball history and best since Gabe Kapler in 1999 (.953)...played 137 games (131 starts) in centerfield, fourth-most in the AL; most for a Twin since Denard Span played 153 games in 2010...given 2017 Wilson® Defensive Player of the Year Award as well as ita award for Best Defensive Centerfielder...given 2017 Jim Kaat Award for Twins Defensive Player of the Year and Charles O. Johnson Award for Most Improved Twin, both awards voted on by the Twin Cities Chapter of the BBWAA...given 2017 Rawlings Gold Glove Award®, becoming fourth different outfielder in club history, joining Tony Oliva (1966), Kirby Puckett (6x, 1986-89 & 1991-92) and Torii Hunter (7x, 2001-07)...also earned the AL Platinum Glove Award (Colorado's Nolan Arenado won NL).

2016: Made Twins Opening Day roster for first time in career and was Opening Day centerfielder April 4 at Baltimore, batting ninth...hit. 156 (7-for-45) in 17 games and was optioned to Triple-A Rochester April 25...named International League Player of the Week May 29, hitting. 478 (11-for-23) with three doubles, three home runs, five RBI, eight runs scored and three walks in six games...recalled by Minnesota May 31 (Danny Santana, disabled list)...recorded first career three-hit game with Twins June 5 vs. Tampa Bay...hit. 204 (31-for-152) in 46 games for the Twins in second stint and was optioned to Triple-A Rochester August 8...named International League Player of the Week for second time August 28, hitting. 353 (12-for-35) with one double, four home runs, eight RBI and eight runs scored in seven games...recalled by Minnesota for final time September 1...hit first career grand slam

MLB LEA	DERS
STOLEN BASE PERCEN	ITAGE SINCE 2016
1. Byron Buxton	93.6% (44/47)
2. Mookie Betts	86.3% (82/95)
3. Mike Trout	85.4% (76/89)
4. Jackie Bradley, Jr	85.0% (34/40)
5. Chris Owings	84.6% (44/52)

September 4 vs. Chicago-AL, off Anthony Raunado...was part of a stretch in which he hit five home runs with 12 RBI in an eight-game span for the Twins September 1-9...hit inside-the-park home run October 2 at Chicago-AL, off Chris Sale, which was also his first career leadoff homer (first time hitting out of leadoff position all season)...also marked his 10th home run, becoming the 11th different Twin to reach double-digit home run totals, tying an MLB record (Detroit - 2004 and Houston - 2015)...hit .287 (29-for-101) with six doubles, two triples, nine homer luns .22 RBI, 24 runs scored and 10 walks in 29 September/October games; 24 runs scored led the AL, nine home runs were tied for seventh, and 22 RBI ranked 10th... combined to hit .256 (125-for-488) with 30 doubles, nine triples, 21 home runs, 62 RBI, 85 runs scored and 17 stolen bases in 141 games between Rochester and Minnesota... given 2016 Jim Kaat Award for Twins Defensive Player of the Year as voted on by the Twin Cities Chapter of the BBWAA.

2015: Was an invite to Twins spring training for second straight season and was reassigned to minor league camp March 15...named Twins minor league Player of the Week May 3, hitting. 423 (11-for-26) with one double, one home run, six RBI, nine runs scored, six walks and four stolen bases... bit second professional grand slam May 19 vs. Montgomery...had his contract selected by Minnesota June 14...named Southern League All-Star, but did not play in game due to promotion to Minnesota...made major league debut June 14 at Texas, starting in centerfield and batting ninth, going 0-for-4 with a run scored, the game-winning run in the ninth inning in a 4-3 Twins win...recorded first major league hit, June 15 at St. Louis, tripling off John Lackey; became the fourth Twin to ever triple for first major league hit, joining Jorge Polanco Qune 27, 2014), Jimmie Hall (April 16, 1963) and Bernie Allen (April 10, 1962)...recorded first career stolen base June 21 vs. Chicago-NL...placed on 15-day disabled list June 26 wits elft thumb sprain, an injury he suffered on June 23 vs. Chicago-AL, attempting to steal second base...named International League Player of the Week August 10-16, hitting. 400 (14-for-35) with one triple, one home run, four RBI and seven runs scored in eight games...recalled by Minnesota August 20 when the Twins placed Aaron Hicks on the disabled list...recorded first career RBI August 22 at Baltimore, singling in Torii Hunter...hit first career home run September 27 at Detroit, a solo shot off Jose Valdez...named an outfielder on MilB.com Twins organizational All-Star team... mamed second best prospect in the Southern League by Baseball America (teammate Miguel Sano ranked first)...ranked top prospect, best hitter for average, fastest baserunner, best athlete, best defensive outfielder and best outfield arm in Twins system by Baseball America, entering 2016.

2014: Played in first career Twins spring training and was reassigned to minor league camp March 9, reporting to Single-A Ft. Myers...began season on 7-day disabled list with a sprained left wrist after diving for a fly ball in a minor league spring training game March 16; reinstated May ...played in just five regular season games for the Miracle and was placed back on DL May 9 after re-aggravating his wrist diving for a fly ball; reinstated July 6...played one game for the Rock Cats in centerfield August 13 vs. Bowie; in that game collided with rightfielder Mike Kvasnicka, both diving for a ball, and Buxton suffered a concussion...placed on 7-day disabled list August 14, ending his season...played for Salt River in Arizona Fall League, hitting .263 (15-for-57) in 13 games; dove for a ball October 27 and fractured left middle finger ending his AFL season...named an outfielder on the AFL Top Prospect Team...named Twins top prospect, best hitter for average, fastest baserunner, best athlete, best defensive outfielder and best outfield arm in the Twins system by Baseball America entering 2015...named top prospect in baseball by MLB.com entering 2015.

2013: Named Twins minor league Player of the Month for April, hitting .392 (31-for-79) with five doubles, three triples, four home runs, 21 RBI, 25 runs scored and nine stolen bases in 22 games...hit first professional grand slam May 16 vs. Burlington...named Twins minor league Player of the Week June 14, hitting .406 (13-for-32) with three doubles, nine RBI and six runs scored in seven games...named a Midwest League Midseason All-Star...ranked top prospect in baseball at midseason by Baseball America and MLB.com...selected to play for the U.S. in the SiriusXM All-Star Futures Game at Citi Field in New York, going 0-for-2 with two strikeouts off the bench...named Florida State League Player of the Week July 29, hitting .333 (10-for-30) with three triples, three home runs, six RBI, eight runs scored and six walks in seven games for the Miracle...named Twins minor league Player of the Month for August, hitting .402 (35-for-87) with 20 walks, 16 stolen bases, 21 runs scored and a .523 on-base percentage in 26 games...also named August Player of the Month by Topps...combined to hit .334 (163-for-488) with 19 doubles, 18 triples, 12 home runs, 77 RBI, 109 runs scored and 55 stolen bases in 125 games between both levels...led all minor league full-season players in triples (18), second in runs scored (109), tied for sixth in OPS (.944), 10th in hits (163) and 12th in stolen bases (55)...named Postseason All-Star, Most Valuable Player and Prospect of the Year in the Midwest League by Baseball America...awarded with 54th annual J.G. Taylor Spink Award as Topps/ Minor League Baseball's Player of the Year; at 19-years-old, he joined Mike Trout (2010), Delmon Young (2005) and Andruw Jones (1996) as only players to win the award as teenager...named to Topps/Minor League Baseball's Class-A All-Star Team...named Minor League Player of the Year by Baseball America after being named Minor League All-Star, High Class-A All-Star, Low-Class A Player of the Year and Low Class-A All-Star by same publication...was given the Sherry Robertson Award as Twins minor league Player of the Year...played in 12 games in the Arizona Fall League with Glendale Desert Dogs, hitting .212 (11-for-52) with one double, three home runs, eight RBI and 10 runs scored before being shutdown with a right shoulder strain...named to West Division Fall Stars Team...ranked number one on the Top 20 AFL Prospect List by Baseball America...named

to AFL Top Prospects Team...named an outfielder on MiLB.com Twins organizational All-Star team...named top prospect, best hitter for average, fastest baserunner, best athlete, best defensive outfielder and best outfield arm in Twins system by Baseball America entering 2014.

2012: Ranked top prospect in Gulf Coast League by Baseball America...ranked 10th best prospect in Appalachian League by Baseball America...ranked second best prospect in Twins organization by Baseball America entering 2013...ranked 19th best prospect in baseball by MLB.com and 10th best by Baseball America entering 2013.

PROFESSIONAL: Selected by Twins second overall in first round of 2012 First-Year Player Draft, the highest Twins draft pick since selecting Joe Mauer with the number one pick in the 2001 draft...was just the third second overall pick in Twins history, previous two being right-handed pitcher Adam Johnson in 2000 and first baseman Travis Lee in 1996...signed by scout Jack Powell.

						HUXT	TON'S	PLAY	TING	RECO	RD						000001		
YEAR	CLUB	AVG	G	AB	R	Н	2B	3B	HR	RBI	SH	SF	HBP	BB	SO	SB	CS	OBP	OPS
2012	GCL Twins	.216	27	88	17	19	4	3	4	14	0	0	3	11	26	4	3	.324	.790
	Elizabethton	.286	21	- 77	16	22	6	1	- 1	6	0	0	2	8	15	7	0	.368	.797
2013	Cedar Rapids	.341	68	270	68	92	15	10	8	55	3	3	1	44	56	32	11	.431	.990
	Ft. Myers	.326	57	218	41	71	4	8	4	22	0	1	2	32	49	23	8	.415	.887
2014	Ft. Myers	.240	30	121	19	29	4	2	4	16	0	0	3	10	33	6	2	.313	.718
	New Britain	.000	1	3	0	0	0	0	0	0	0	0	0	0	3	0	0	.000	.000
2015	Chattanooga	.283	59	237	44	67	7	12	6	37	0	4	1	26	51	20	2	.351	.840
	Rochester	.400	13	55	11	22	3	1	1	8	0	0	0	4	12	2	1	.441	.986
	MINNESOTA	.209	46	129	16	27	7	1	2	6	2	0	. 1	6	44	2	2	.250	.576
2016	Rochester	.305	49	190	41	58	11	3	11	24	0	2	3	14	58	7	0	.359	.927
	MINNESOTA	.225	92	298	44	67	19	6	10	38	4	3	3	23	118	10	2	.284	.714
2017	Rochester	.417	3	12	3	5	0	0	2	3	0	0	0	1	3	0	0	.462	1.378
	MINNESOTA	.253	140	462	69	117	14	6	16	51	5	2	4	38	150	29	1	.314	.728
2018	Ft. Myers	.000	1	4	0	0	0	0	0	0	0	0	0	0	0	0	0	.000	.000
	Rochester	.272	35	136	22	37	- 11	1	4	14	0	0	3	9	42	4	1	.331	.787
	MINNESOTA	.156	28	90	8	14	4	0	0	4	- 1	0	0	3	28	5	0	.183	.383
Minor	League Totals	.299	364	1411	282	422	65	41	45	199	3	10	18	159	348	105	28	.375	.874
Major	League Totals	.230	306	979	137	225	44	13	28	99	12	5	8	70	340	46	5	.285	.672

		BUX	TON'S CARE	ER FIELDING	RECORD			
POSITION	PCT	G	PO	Α	E	TC	DP	PB
Outfield	.989	300	816	11	9	836	1	V 5 -

					BUX	ON'S	WIL	D CAI	RD G/	AME I	ECOR	łD							
YEAR	OPPONENT	AVG	G	AB	R	Н	2B	3B	HR	RBI	SH	SF	HBP	BB	SO	SB	CS	OBP	OPS
2017	New York-Al	.000	1	2	0	0	0	0	0	- 1	0	0	0	0	1	1	0	.000	.000





CATCHER

H/W: G-3/215 B/T: L/R Opening Day Age: 31 Born: 6/18/1987 in Castro Valley. CA Resides: Houston. TX

Acquired: Signed as free agent, II/30/I6 M.L. Service: 8 years, 104 days Options Used: 0 of 3 Contract Status: Signed thru 2019

PERSONAL: Jason Michael Castro...Twitter: @J_Castro15...wife, Maris...son, Brady and daughter, Rowan...2005 graduate of Castro Valley (CA) High School...attended Stanford University from 2006-08... Jason and his wife began the charity program Castro's Kids in 2013, which has donated more than 60,000 books to the Houston Independent School District...he and Maris have also been active in supporting Friends for Life, a no-kill animal shelter based in Houston, and the Astros Foundation's cornerstone programs - the Community Leaders program, the Astros Urban Youth Academy and the Astros RBI program...won the gold medal in the 12 and under Bay Area Regional Swim Competition (breast stroke); later used his skills to swim with sharks in South Africa in 2012.

CAREER HIGHLIGHTS: Twins are second organization (Houston, 2008-15)...switched uniform number from 21 to 15 in off-season of 2017-18 after Glen Perkins' retirement...in 2015, named finalist for AL Gold Glove Award as catcher...appeared in postseason with Houston in 2015 and Minnesota in 2017...named Astros nominee for 2014 Roberto Clemente Award...in 2013, was an American League All-Star, a two-time AL Player of the Week and was named the Astros Team MVP by the Houston Chapter of the BBWAA...in 2012, named Astros Darryl Kile "Good Guy" Award as voted on by the Houston Chapter of the BBWAA...ranks fourth in games caught (572) on Houston's all-time list and ranks second on same list in home runs (59), trailing Alan Ashby (69)...ranked number one prospect and the best defensive catcher in Houston system following the 2008 and 2009 seasons by Baseball America.

2018.

- * Was Twins Opening Day catcher for second consecutive season, the seventh of his career.
- Played 19 games for the Twins before suffering a right knee meniscus tear, ending his season.
- * Had surgery on right knee May 15 in Vail, Colorado, performed by Dr. Robert LaPrade.

2017: Was Twins Opening Day catcher April 3 vs. Kansas City, batting sixth...was sixth consecutive Opening

Day roster, first with the Twins...went 2-for-3 with a walk and two RBI...walked nine times and drove in seven runs in first eight games as Twin, including his first career four-walk game April 5 vs. Kansas City...hit safely in season-high 11 straight games May 22-June 9...tied single-game career-highs with four hits and four RBI June 13 vs. Seattle; his fourth hit was the 26th of the game for the Twins, which passed the single-game club record of 25 set in 2002 (Twins finished with 28 hits)...recorded fourth career multi-homer game September 12, 2017 vs. San Diego; tied career high with four RBI...hit 10th home run on final day of season October 1, reaching double digits in homers for the fifth consecutive season... hit .263 against left-handed pitching and .234 against right-handers...finished with a .242 batting average and .333 on-base percentage, both highs since 2013...caught 108 games (104 starts), most on the team and fourth-most in the AL; also ranked fourth in innings caught (908.1).

2016: Played fifth season with Houston, spending entire season with Astros for third straight year... made fifth consecutive Opening Day start April 5 at New York-AL...missed three games while on the Paternity List May 10-12...recorded two triples April 11 and April 13, both against Kansas City...became second catcher since 2000 to record two triples within his club's first nine games of a season (J.P. Arencibia in 2011 with Toronto)...made first career appearance at first base July 26 vs. New York-AL; his first career appearance at any position other than catcher...also played first base on July 29 and July 30, both at Detroit...finished the season first mamong AL catchers in triples (3), second in walks (43), fifth in on-base percentage (.309) and tied for fifth in doubles (16)...reached 100 catcher caught stealings in his career in final game September 30

at Los Angeles-AL...became one of just four catchers in Astros franchise history to reach the mark, joining Alan Ashby (251), Brad Ausmus (209) and Craig Biggio (104)...started 102 games at catcher, the fifth most in the AL...caught 22.4 percent of attempting base stealers (13-of-58)... stole two bases, tying a career-high, previously accomplished in 2013.

2015: Made fourth consecutive Opening Day start for Houston...placed on the 15-day disabled list with strained right quad August 29; reinstated September 17...named one of three finalists for the 2015 AL Gold Glove Award at catcher...made 102 starts at catcher with Houston going 60-42 (.588) in his starts...threw out 24-of-66 runners attempting to steal (32.3%), marking the best caught stealing percentage by a Houston catcher since Brad Ausmus threw out 40% of runners attempting to steal (30-for-75) in 2001...ranked fifth among AL catchers in caught stealing percentage, and second in fielding percentage (.999, 840 total chances, 1 error)...was AL's second-best pitch framer, behind only Tyler Flowers of the White Sox, according to Baseball Prospectus; added 12.6 runs with his framing, behind Flowers' mark of 17.5...caught first no-hitter of career on August 21 vs. Los Angeles-NL (Mike Fiers)...started at catcher in all six of Houston's postseason games, hitting .063 (1-for-16)...in the Wild Card Game at New York-AL, became first Houston catcher to catch a shutout in the postseason since Brad Ausmus in Game 5 of the 2004 NLCS vs. St. Louis...recorded first career postseason hit and RBI in Game 3 of ALDS, giving Houston the lead with a two-run single in the fifth inning.

CAREER HIGHS

Hits: 4, 2x, last 6/13/17 vs. SEA
RBI: 4, 7x, last 9/12/17 vs. SD
HR: 2, 4x, last 9/12/17 vs. SD
GS: 3, last 8/3/15 at TEX
SB: 1, 5x, last 6/8/16 at TEX
Hit-Streak: 12, 7/31-8/14/13

WALK-OFF HITS 6/27/14 vs. DET (HR) 7/30/15 vs. LAA (HR) 8/23/15 vs. LAD (HR)

> 9/28/12 at MIL 5/25/13 vs. OAK 8/24/13 vs. TOR 9/12/17 vs. SD



- 2014: Made third consecutive Opening Day roster and remained with Houston for entire season...named Astros nominee for the 2014 Roberto Clemente Award...played a career-high 126 games, making a career-high 121 starts (110 at catcher, 11 at designated hitter)...ranked tied for sixth in homers (14) among AL catchers and tied for fifth in doubles (21)...threw out a career-high 21 runners attempting to steal (21-of-102, 20.6%)...saved nine runs above an average MLB catcher with his pitch framing, according to StatCorner.com...ranked 11th among all MLB catchers in Baseball Prospectus' pitch framing metric.
- 2013: Was Astros Opening Day catcher for second time in career...named AL Player of the Week, hitting .579 with three home runs, five RBI and a .636 OBP for the week of May 20-26...named AL Player of the Week again August 26 after hitting .529 with six extra-base hits (2 doubles, 1 triple, 3 homers), five RBI and a 1.913 OPS...named to AL All-Star team as reserve but did not appear...placed on the 15-day disabled list September 17 with right knee discomfort...had cyst on right knee drained September 3 and had a minor arthroscopic procedure done September 19...named Astros Team MVP by the Houston Chapter of the BBWAA...finished by setting single-season Astros records by a catcher in doubles (35), homers (18), runs scored (63), extra-base hits (54), SLG (.485), multi-hit games (33) and OPS (.835)...led AL catchers in slugging (min. 450 plate appearances) and finished second in OPS (.835), third in runs (63) and OBP (.350), tied for third in doubles (35), fourth in homers (18) and tied for sixth in hits (120)...finished second amone AL catchers in WAR (4.5) behind Joe Mauer (5.4).
- 2012: Returned to game action in Astros spring training after missing 2011 with a right knee injury...made first career Opening Day start April 6 vs. Colorado...led Houston catchers with a 4.34 catcher's ERA (646.2 IP, 312 ER) in 79 games (73 starts)...caught 12 of 69 attempting base stealers on the season (17%)...named Astros 2012 Darryl Kile "Good Guy" Award as voted on by the Houston Chapter of the BBWAA.
- 2011: Missed entire season recovering from a right knee injury...sustained the injury while trying to avoid a tag at first base on March 2 against Detroit in Lakeland, FL in the club's third game of spring training...underwent surgery March 4 at Houston Methodist Hospital, which repaired a large tear of the medial meniscus and reconstructed his anterior cruciate ligament (ACL)...spent season rehabbing before returning to baseball activities in September...participated in the Astros Instructional League in October before joining the Arizona Fall League...played in 12 games for Salt River, hitting .289 (11-for-38) with one double, four RBI and a .404 on-base percentage.
- 2010: Spent most of spring training with the Astros as non-roster invitee; was youngest player invited to major league spring training...began season with Triple-A Round Rock; had contract selected June 22...recorded first major league hit in first major league plate appearance June 22 against San Francisco, singling off Tim Lincecum...also threw out two base stealers in his MLB debut.
- 2009: Played for seven different teams during the 2009 calendar year, including the 2009 spring training Astros, Single-A Lancaster, Double-A Corpus Christi Hooks, the US squad in the XM All-Star Futures Game, the U.S. team in the IBAF World Cup, the Peoria Saguaros in the Arizona Fall League and the West squad in the AFL Rising Stars Game...began season as a non-roster invitee to Astros Spring Training; was youngest player invited to spring training at the age of 21...earned Lancaster Defensive Player of the Month for April and May...invited to play in the All-Star Futures Game held in St. Louis on July 12; hit a three-run home run in the fifth inning for the U.S. Futures off Blue Jays left-handed pitching prospect Luis Perez...following the season, was one of two catchers selected to represent the United States in the 2009 IBAF World Cup, where the U.S. captured the gold medal after going 14-1 in pool play..after the international tournament, Castro returned to the States and was assigned to the Peoria Saguaros of the Arizona Fall League...played his final game of the season on November 5, as the starting catcher of the West squad in the Rising Stars Game of the AFL...named Houston's number one prospect and Best Defensive Catcher in system by Baseball America, entering 2010; named 41st best prospect in baseball by same publication.

2008: Spent first professional season with Single-A Tri-City...made his professional debut July 14...named Defensive Player of the Month for August... played in the Hawaiian Winter League following the season, and earned Postseason All-Star honors...named Houston's number one prospect and Best Defensive Catcher in system by Baseball America, entering 2009; named top prospect in New York-Penn League by same publication.

AMATEUR CAREER: Attended Stanford University from 2006-08...in 2008, his junior year at Stanford, hit a team-leading .376 with 14 home runs and 73 RBI en route to being named to the All Pac-10 team...helped Stanford to the College World Series in 2008 and was named the team's MVP...graduated from Stanford in the fall of 2013, after taking classes in consecutive off-seasons...received a degree in sociology with a concentration in business organizations.

PROFESSIONAL: Selected by Houston in the first round (10th overall) of the 2008 First-Year Player Draft; scout Joe Graham...originally selected by Boston in the 43rd round of the 2005 First-Year Player Draft but elected to attend Stanford University (2006-08).

						CAS	TRO'S	PLAY	ING	RECO	RD								
YEAR	CLUB	AVG	G	AB	R	Н	2B	3B	HR	RBI	SH	SF	HBP	BB	SO	SB	CS	OBP	OPS
2008	Tri-City	.275	39	138	10	38	9	0	2	12	0	0	2	22	32	0	2	.383	.767
2009	Lancaster	.309	56	207	27	64	20	1	7	44	0	3	3	30	41	1	1	.399	.916
	Corpus Christi	.293	63	239	38	70	11	1	3	29	0	2	2	25	35	2	1	.362	.747
2010	Round Rock	.265	57	211	31	56	7	0	4	26	0	0	1	32	34	1	1	.365	.720
	HOUSTON	.205	67	195	26	40	8	- 1	2	8	0	0	0	22	41	0	0	.286	.573
2012	Corpus Christi	.800	3	5	1	- 4	2	0	0	0	0	0	0	2	0	0	0	.857	2.057
	Oklahoma City	.462	4	13	1	6	1	0	1	2	0	0	0	2	1	0	0	.533	1.302
	HOUSTON	.257	87	257	29	66	15	2	6	29	2	4	1	31	61	0	0	.334	.735
2013	HOUSTON	.276	120	435	63	120	35	1	18	56	0	4	2	50	130	2	1	.350	.835
2014	HOUSTON	.222	126	465	43	103	21	2	14	56	1	3	9	34	151	1	0	.286	.652
2015	HOUSTON	.211	104	337	38	71	19	0	-11	31	0	3	2	33	115	0	0	.283	.648
2016	HOUSTON	.210	113	329	41	69	16	3	- 11	32	1	0	- 1	45	123	2	-1	.307	.684
2017	MINNESOTA	.242	110	356	49	86	22	0	10	47	1	-1	4	45	108	0	0	.333	.720
2018	MINNESOTA	.143	19	63	4	9	3	0	1	3	0	1	1	9	26	0	0	.257	.495
Minor	League Totals	.293	222	813	108	238	50	2	17	113	0	5	8	113	143	4	5	.382	.804
Major	League Totals	.231	746	2437	293	564	139	9	73	262	5	16	20	269	755	- 5	2	.311	.697

		CAS	STRO'S CARE	ER FIELDING	RECORD			
POSITION	PCT	G	PO	A	E	TC	DP	PB
Catcher	.995	699	4907	339	25	5271	45	61
First Base	1.000	3	7	1	0	8	0	—
Totals	.995	702	4714	340	25	5279	45	61

				CAST	RO'S	WIL	D CAI	RD G/	ME F	ECOR	P							
YEAR OPPONENT	AVG	G	AB	R	Н	2B	3B	HR	RBI	SH	SF	HBP	BB	SO	SB	CS	OBP	OPS
2015 New York-AL	.000	1	2	0	0	0	0	0	0	0	0	0	1	1	0	0	.333	.333
2017 New York-AL	.000	1	3	0	0	0	0	0	0	0	0	0	0	3	0	0	.000	.000
Wild Card Totals	.000	2	5	0	0	0	0	0	0	0	0	0	- 1	4	0	0	.167	.167

					CAS	TRO'S	S DIV	ISION	SER	ES R	ECOR								
YEAR	OPPONENT	AVG	G	AB	R	H	2B	3B	HR	RBI	SH	SF	HBP	BB	SO	SB	CS	OBP	OPS
2015	Kansas City	.071	5	14	1	1	0	0	0	2	0	0	0	1	7	0	0	.133	.205

					CAS	TRO'	5 ALL	-STA	R GA	ME R	ECOR								
YEAR	HOST	AVG	G	AB	R	Н	2B	3B	HR	RBI	SH	SF	HBP	BB	SO	SB	CS	OBP	OPS
2013	New York-NL		S. 18	Pin	97	°200.	DI	D NOT	PLAY		ivid	le:			viali-	154		Title U	213

	FIRST-YEAR PLAYER DRAFT (14)	VIA TRADE (7)	SIGNED AS FREE AGENT (16)	RULE-5 DRAFT (0)	CLAIMED OFF WAIVERS (3
2009:	Kyle Gibson (1st round)		Max Kepler Jorge Polanco Miguel Sanó		
2010:	Eddie Rosario (4th round)				
2011:			Fernando Romero		
2012:	José Berríos (1st round) Byron Buxton (1st round) Tyler Duffey (5th round) Taylor Rogers (11th round)	Trevor May (PHI)	Lewis Thorpe		
2013:	Mitch Garver (9th round) Stephen Gonsalves (4th round) Zack Granite (14th round) Kohl Stewart (1st round)		Luis Arraez		
2014:	Nick Gordon (1st round) Trevor Hildenberger (22nd round)				
2015:	Andrew Vasquez (32nd round) LaMonte Wade (9th round)			#100	
2016:		Adalberto Mejía (SF)	Jason Castro		
2017:		Zack Littell (NYY) Gabriel Moya (ARI)	Willians Astudillo Michael Pineda		Ehire Adrianza (MIL)
2018:		Jake Cave (NYY) Tyler Austin (NYY) Jake Odorizzi (TB)	Matt Magill Addison Reed Jonathan Schoop Ronald Torreyes		C.J Cron (TB) Michael Reed (ATL)
2019:			Nelson Cruz Blake Parker Martín Pérez		



JAKE CAVE



OUTFIELDER

H/W: 6-0/200 B/T: L/L Opening Day Age: 26 Born: 12/4/1992 in Hampton, VA Resides: Hampton, VA Acquired: Trade with NYY, 3/16/18 M.L. Service: 113 days Options Used: 1 of 3 Contract Status: Signed thru 2019

PERSONAL: Andrew Jacob Cave...Twitter: @JakeCave8...Instagram: @jakecave8...graduated in 2011 from Kecoughtan (Va.) High School...as a senior, hit .627 with 16 extra-base hits and a .725 OBP...abp titched, going 6-3 with a 1.65 ERA and 101 strikeouts in 55.0 IP...named Co-Eastern Region "Player of the Year" in Virginia...was ranked by Perfect Game as the No. 25 player in the high school class of 2011... had committed to LSU prior to signing with the Yankees...participated in 2018-19 Twins Winter Caravan.

2018:

- Designated for assignment by New York-AL on March 12...traded to Minnesota for right-handed pitcher Luis Gil on March 16...optioned to Triple-A Rochester.
- Made major league debut on May 19 vs. Milwaukee, going 1-for-3 with two runs scored...first major league hit was a home run in the fourth inning off of Freddy Peralta...one of 12 players in club history to hit first career homer in first game as a Twin and one of 11 in first career game overall (Eric Fryer homered in first game as Twin in 2013 but spent time previously with Pittsburgh)...first since Eddie Rosario in 2015.
- # Had three stints with Rochester, March 23-May 19, May 24-June 9, and June 14-June 25...in 59 games hit .269 (58-for-216) with 26 runs scored, nine doubles, one triple, six home runs, 26 walks, 55 strikeouts, 28 RBI and four stolen bases.
- * Had season-high eight-game hitting streak July 5-13, hitting .520 (13-for-25) during that span.
- Recorded first career grand slam on August 25 vs. Kansas City in the second inning off Danny Duffy.
- * Walked three times in a game on August 26 vs. Oakland, first multi-walk game of his career.
- # Hit a home run in all three games in Texas series August 31-September 2 at Globe Life Park.
- # Hit .287 (62-for-216) with 10 home runs vs. right-handed pitching and .194 (13-for-67) with three home runs vs. left-handed pitching.
- # Hit .313 (42-for-134) in 43 home games and .221 (33-for-149) in 48 road games.
- * Led team in games played in centerfield with 70 (65 starts).
- Ranked tied for first among AL rookies Post-All-Star Break in games (65), fifth in homers (10) and RBI (33), and eighth in hits (51).
- · Given Bill Boni Award for Twins Most Outstanding Rookie, voted upon by the Twin Cities Chapter of the BBWAA.

2017: Hit a combined .305 (124-for-406) with 66 runs, 26 doubles, five triples, 20 home runs in 103 games between Double-A Trenton and Triple-A Scranton/Wilkes-Barre...tied for the Yankees organizational lead and set a new career high with 20 home runs (previously 8 in 2016)...also ranked third in batting average (.305)...hit .343 (98-for-286) with 17 home runs vs. right-handed pitching... did not commit an error...was transferred to Scranton/Wilkes-Barre on June 6 and hit .324 (90-for-278) with 47 runs, 13 doubles, three triples, 15 home runs and 38 RBI in July 8 win vs. Lehigh Valley, going 3-for-3 with two runs, one double, one walk and one stolen base...earned International League Player of the Month honors for July after hitting .390 (41-for-105) with 25 runs, seven home runs, and 21 RBI in 26 games... was named International League Player of the Week for July 17-23 when he hit

.577 (15-for-26) with six runs, two doubles, two home runs and 8 RBI in seven games...compiled a 19-game hitting streak from July 15-August 4, hitting .440 (33-for-75) with three doubles, one triple, six home runs, and 15 RBI; it was the second-longest hitting streak in the International League in 2017...following the season, was named an Organizational All-Star by MiLB.com...added to the Yankees' 40-man roster November 6.

2016: Was re-acquired by New York-AL from Cincinnati as a Rule 5 Draft on April 5...split the season between Double-A Trenton (New York-AL) and Triple-A Scranton/Wilkes-Barre, combining to hit .268 (114-for-426) with 59 runs, 26 doubles, nine triples, eight home runs and 55 RBI in 116 games... began the season by batting .288 (30-for-104) with 12 runs, eight doubles, the triples, three home runs and 17 RBI in 27 games with Trenton... was promoted to Scranton/Wilkes-Barre May 11 and hit .261 (84-for-322) with 18 doubles, six triples, five home runs and 38 RBI in 89 games... appeared in eight postseason games with Scranton/Wilkes-Barre and hit .370 (10-for-27) with four runs, two doubles, one home run, four RBI and five walks... in 26 spring training games with Cincinnati, hit .255 (14-for-55) with six runs, one double, one triple, one home run, five RBI and 8 walks.

CAREER HIGHS

- Hits: 3, 4x, last 7/13/18 vs. TB
- **RBI:** 4, 8/5/18 vs. KC
- HR: 1, 13x, last 9/30/18 vs. CWS
- **GS**: 1, 8/5/18 vs. KC **SB**: 1, 2x, last 9/11/18 vs. NYY
- Hit-Streak: 8, 7/5-13/18
 - WALK-OFF HITS

None

None



2015: Split the season between Double-A Trenton (New York-AL) and Triple-A Scranton/Wilkes-Barre and hit a combined .278 (147-for-529) with 72 runs, 25 doubles, six triples, two home runs, 39 RBI and 17 stolen bases in 132 games...hit .304 (123-for-405) vs. right-handed pitching... spent a majority of the season with Trenton, where he hit .269 (136-for-505) with 68 runs, 22 doubles, five triples, two home runs, and 37 RBI in 125 games... promoted to Scranton/Wilkes-Barre September 1 and hit .458 (11-for-24) with four runs, three doubles, one triple and two RBI in seven games... tied a career high with five hits on September 6 at Syracuse (5-for-5)...selected by Cincinnati in the first round of the Major League phase of the 2015 Rule 5 Draft December 10.

2014: Combined at Single-A Tampa (New York-AL) and Double-A Trenton to bat .294 (165-for-561) with 74 runs, 28 doubles, nine triples, seven home runs and 42 RBI in 132 games...tied for ninth among all minor leaguers in hits...started the season with Tampa, where he batted .304 (117-for-385) with 50 runs, 18 doubles, four triples, three home runs, 24 RBI and 10 stolen bases in 90 games...named a Florida State League Midseason and Postseason All-Star...ranked fourth in the FSL in batting average...had a pair of five-hit games: April 27 vs. Lakeland (5-for-5) and June 25 at Clearwater (5-for-6)...promoted to Trenton July 16 and hit .273 (48-for-176) with 24 runs, 10 doubles, five triples, four home runs, 18 RBI and 18 walks in 42 games.

2013: Spent the entire season with Single-A Charleston (New York-AL) where he hit .282 (132-for-464) with 69 runs, 37 doubles, six triples, two home runs, 31 RBI and 18 stolen bases in 115 games...ranked ninth among Yankees minor leaguers in batting average...tied for third in the South Atlantic League in doubles.

2012: Did not play due to injury.

2011: Made his professional debut with the GCL Yankees, appearing in one game (0-for-1) with one walk.

PROFESSIONAL: Selected by New York-AL in the sixth round of the 2011 First-Year Player Draft...selected by Cincinnati in the first round of the Major League phase of the 2015 Rule 5 Draft December 10, 2015, and re-acquired from the Reds as a Rule 5 Draft return on April 5, 2016.

		200111.26-574				CA	/E'S I	LAYI	NG R	ECOR									
YEAR	CLUB	AVG	G	AB	R	Н	2B	3B	HR	RBI	SH	SF	НВ	BB	SO	SB	CS	OBP	OPS
2011	GCL Yankees	.000	1	1	0	0	0	0	0	0	0	0	0	1	0	0	0	.500	.500
2013	Charleston	.282	115	464	69	131	37	6	2	31	4	4	8	40	110	18	9	.347	.748
2014	Tampa	.304	90	385	50	117	18	4	3	24	1	0	6	28	80	10	3	.354	.749
	Trenton	.273	42	176	24	48	10	5	4	18	2	0	3	18	44	2	3	.344	.798
2015	Trenton	.269	125	505	68	136	22	5	2	37	5	5	5	43	98	17	3	.330	.674
	Scranton/WB	.458	7	24	4	11	3	1	0	2	0	1	1	3	8	0	0	.517	1.184
2016	Trenton	.288	27	104	12	30	8	3	3	17	0	1	1	10	28	3	4	.353	.863
	Scranton/WB	.261	89	322	47	84	18	6	5	38	1	1	4	26	78	3	3	.323	.724
2017	Trenton	.266	31	128	19	34	13	2	5	18	1	1	0	10	33	1	0	.317	.832
	Scranton/WB	.324	72	278	47	90	13	3	15	38	0	0	1	18	82	1	3	.367	.921
2018	Rochester	.269	59	26	58	9	1	6	28	0	4	4	4	26	55	4	2	.352	.755
	MINNESOTA	.265	91	54	75	16	2	13	45	2	3	3	3	18	102	2	1.	.313	.786
Minor	League Totals	.284	658	2884	366	739	151	36	45	251	14	17	27	223	616	59	30	.345	.766
Major	League Totals	.265	91	283	54	76	16	2	13	45	2	3	3	18	102	2	1	.313	.786

		C/	WE'S CAREER	R FIELDING I	RECORD			
POSITION	PCT	G	PO	A	SEXEN	TC	DP	PB
Outfield	.976	85	157	5	4	166	15	- T

	ŀ	IOME RUN IN F	IRST GAME AS	IWIN	
PLAYER	DATE	AT-BAT	COUNT	OPPONENT	PITCHER
Rick Renick	7-11-68	1st	3-1	Detroit	Mickey Lolich
Hal Haydel	9-7-70	2nd	0-0	Milwaukee	Al Downing
Eric Soderholm	9-3-71	2nd	1-1	Oakland	Diego Segui
Dave McKay	8-22-75	1st	1-1	Detroit	Vern Ruhle
Kent Hrbek	8-24-81	5th	2-2	at New York-AL	George Frazier
Tim Laudner	8-28-81	3rd	0-1	Detroit	Dave Rozema
Gary Gaetti	9-20-81	1st	1-1	at Texas	Charlie Hough
Andre David	6-29-84	1st	1-2	at Detroit	Jack Morris
Luke Hughes	4-28-10	1st	2-2	at Detroit	Max Scherzer
Eric Fryer*	9-11-13	1st	3-1	Oakland	Tommy Milone
Eddie Rosario	5-6-15	1st	0-0	Oakland	Scott Kazmir
Jake Cave	5-19-18	2nd	0-0	Milwaukee	Freddy Peralta

* - Played two seasons with Pittsburgh from 2011-12, but hit first career home run with Twins. Other 11 players started their career with Minnesota.



RANDY CFSAR

NON-ROSTER

INFIELDER

H/W: 6-1/180 B/T: R/R Opening Day Age: 24 Born: 1/11/1995 in Santo Domingo, DR Resides: Santo Domingo, DR Acquired: Signed as minor league free agent, II/5/IB M.L. Service: None Options Used: 0 of 3 Contract Status: Signed thru 2019

PERSONAL: Randy Miguel César (pronounced SEH-zar)...Instagram: @randycesar00...signed as a 16-year-old out of Santo Domingo, Dominican Republic.

2018-

- * Spent entire season with Double-A Corpus Christi (Houston).
- # Hit at least .325 in each of first three months: .329 in April, .385 in May and .325 in June.
- Hit safely in 42 straight games May 5-June 28, marking a Texas League record...previous record stood for 49 years, as Bobby Treviño's 37-game hitting streak in 1969 was the old record...César batted .391 (66-for-169) during the streak, winning the Texas League Player of the Week honors for May 14-20 and June 18-24.
- * Named to the Texas League Midseason and Postseason All-Star teams.
- Played 50 games (all starts) at third base and 42 games (41 starts) at first base.
- # Hit .398 (41-for-103) vs. left-handed pitching and .265 (91-for-343) vs. right-handed pitching.
- ▼ Led the Hooks in hits (132) and doubles (25), second in games (116) and RBI (62), and third in runs scored (59).
- * Named to Houston's MiLB.com Organizational All-Star team.

2017: Split season between Single-A Buies Creek and Single-A Quad Cities, combining to hit .297 (123-for-414) with 23 doubles, seven home runs and 57 RBI in a career-high 110 games...appeared only at third base (107 games) and designated hitter (3 games).

2016: Made first appearance at a full-season affiliate in fifth professional season, playing in 36 games for Single-A Quad Cities (Houston), where he finished the season after a July promotion...began the year at Single-A Tri-City and combined for a .283 average (72-for-254) with nine doubles and 29 RBI in 66 games at the two levels...hit .389 (42-for-108) at Tri-City with a .452 OBP and a .952 OPS...named New York-Penn League Player of the Week on July 17, hitting .538 (14-for-26) in seven games.

2015: Spent his entire season at Single-A Greeneville (Houston), hitting .236 (43-for-182) with eight doubles and 30 RBI in 51 games...appeared only at third base, making 50 starts.

2014: Started with GCL Astros...played the majority of his season in the GCL before a promotion to Single-A Greeneville for the final three games of the year.

2013: Spent second-straight season with DSL Astros, appearing in 63 games and hitting .235 (52-for-221) with 19 RBI.

2012: In first professional season, at the age of 17, appeared in 59 games for the DSL Astros, hitting .213 (43-for-202) with 16 RBI.

PROFESSIONAL: Signed as undrafted free agent on July 15, 2011; signed by scouts Felix Francisco and Rafael Belen.

						CES	AR'S	PLAYI	NG R	ECOR	D								
YEAR	CLUB	AVG	G	AB	R	H	2B	3B	HR	RBI	SH	SF	НВ	BB	SO	SB	CS	OBP	OPS
2012	DSL Astros	.213	59	202	17	43	6	0	1	16	3	1	5	23	37	2	1	.307	.565
2013	DSL Astros	.235	63	221	29	52	9	1	1	19	0	1	3	29	47	2	4	.331	.629
2014	DSL Astros	.272	49	184	19	50	11	0	2	12	1	2	1	9	42	0	2	.306	.670
	Greeneville	.300	3	10	4	3	1	0	1	3	0	0	0	1	1	0	0	.364	1.064
2015	Greeneville	.236	51	182	22	43	8	0	4	30	0	1	2	23	49	0	0	.327	.673
2016	Quad Cities	.205	36	146	14	30	2	1	3	14	1	1	0	6	47	0	. 0	.235	.530
	Tri-City	.389	30	108	21	42	7	1	1	15	2	2	0	14	30	0	0	.452	.952
2017	Buies Creek	.295	83	308	35	91	15	0	4	35	0	4	3	22	79	4	1	.344	.727
	Quad Cities	.302	27	106	16	32	8	0	3	22	0	0	0	11	29	0	0	.368	.830
2018	Corpus Christi	.296	116	446	59	132	25	2	10	62	0	2	1	36	112	3	4	.348	.777
Minor	League Totals	.271	517	1913	236	518	92	5	30	228	7	14	15	174	473	11	12	.334	.705



LEFT-HANDED PITCHER

H/W: 5-7/168 B/T: L/L Opening Day Age: 29 Born: 8/21/1989 in Worcester, MA Resides: Midlothian. VA Acquired: Signed as minor league free agent, 2/6/19 M.L. Service: 6 years, 18 days Options Used: 1 of 3 Contract Status: Signed thru 2019

PERSONAL: Timothy Michael Collins...Twitter: @Timcollins55...Instagram: tim_collins55...graduated from Worcester Technical (MA) High School, helping the team compile a 91-5 record in his four seasons... despite the success, was not selected in the 2007 First-Year Player Draft.

CAREER HIGHLIGHTS: Appeared in 228 major league games across four seasons (2011-14) with the Kansas City Royals...pitched in four games during the 2014 Postseason, including three in the World Series vs. San Francisco.:Lallied 220 strikeouts in four seasons in Kansas City, 10th-most among relievers in Royals history and the most of any left-handed reliever...returned to the mound in 2017 after undergoing two "Tommy John" surgeries (March 2015 and March 2016).

2018-

- Signed back with Washington as minor league free agent December 29, 2017...was a non-roster invite
 to Nationals spring training, the seventh major league spring training of career.
- Spent two stints over the season with the Nationals, appearing in 38 games for Washington and 30 for Syracuse.
- Made return to the major leagues in Nationals debut May 21 vs. San Diego, pitching 1.0 scoreless inning with one hit allowed and two strikeouts, his first game in the big leagues since September 28, 2014, a span of 1,331 days between appearances.
- Pitched scoreless relief in 32 of 38 games for Washington, including each of first 12 (7.2 IP).
- * Ranked fourth among National League relievers with 18.5% (5-for-27) inherited runners scored.
- # Held left-handed hitters to a .222 batting average and right-handed hitters to a .310 average with Washington.
- Combined to go 2-4, 4.27 ERA (54.2 IP, 25 ER) with 27 walks and 55 strikeouts in 68 games between Syracuse and Washington.
- Declared free agency October 29.

2017: Returned to the mound after missing two seasons...joined the GCL Nationals in mid-July and appeared in 18 games between the GCL Nationals, Single-A Potomac Nationals and Double-A Harrisburg Senators...declared free agency November 6.

2016: Underwent his second season-ending "Tommy John" surgery in late March.

2015: Missed the entire season after suffering an injury to his ulnar collateral ligament (UCL) during spring training with Kansas City...he underwent season-ending "Tommy John" surgery on March 11.

2014: Appeared in a career-low 22 major league games...optioned to Triple-A Omaha on June 24, his first Triple-A action since 2010...struckout 56 batters in just 42.1 innings pitched for Omaha...posted a 2.76 ERA and three saves while holding batters to a .177 mark...helped the Storm Chasers win the Pacific Coast League and Triple-A Crowns before returning to Kansas City on September 19...made four Postseason appearances, including three during the World Series...posted a 3.18 ERA, allowing two earned runs in 5.2 innings with seven strikeouts in the postseason.

2013: In his third full season with the Royals, finished the season 2-1 with a 1.35 ERA (20.0 IP, 3 ER) after the break...pitched for Team USA in World Baseball Classic, recording two scoreless relief outings...allowed just one run over 9.0 innings in April...compiled his best numbers outside the division, holding the rest of baseball to a 1.53 ERA (35.1 IP, 6 ER)...finished ninth all-time among Royals relievers with 205 career strikeouts.

2012: Led American League relief pitchers with 93 strikeouts, which were also the most by a Kansas City left-handed reliever...ranked fifth among all Royals relievers, just 10 shy of the club record (103 by Jim York in 1971)...posted the second-best road ERA (0.96) among major league relievers (minimum 35.0 IP) to Oakland's Ryan Cook (0.72)...appeared in a career-high 72 games.

2011: Spent season with Kansas City...tied Mike MacDougal's then-club rookie record with 68 appearances during his first season of 2011...his 68 appearances led American League rookies and were the fourth-most among MLB rookies...opponents hit just .216 against him in 2011, the third-lowest average all-time among Royals rookies with at least 50 appearances.

2010: Began the season with Double-A New Hampshire before being acquired by Atlanta on July 14, along with infielder Alex Gonzalez and infielder Tyler Pastornicky, in exchange for shortstop Yunel Escobar and lelft-handed pitcher Jo-Do Reyes...traded to Kansas City two weeks later along with right-handed pitcher Jesse Chavez and outfielder Gregor Blanco in exchange for right-handed pitcher Kyle Farnsworth, outfielder Rick Ankiel and cash considerations...went3-1 with 15 saves and a 2.02 ERA in 56 games between New Hampshire (TOR), Double-A Mississippi (ATL) and Triple-A Omaha (KCR).

2009: Went 9-7 with three saves and a 2.91 ERA in 49 games between Single-A Dunedin and Double-A New Hampshire (Toronto)...named Florida State League Midseason All-Star...named Toronto's Minor League Pitcher of the Year.

2008: Saved 14 games while going 4-2 with a 1.58 ERA in 39 games for Single-A Lansing.

2007: Appeared in seven games for the GCL Blue Jays during his first professional season.

PROFESSIONAL: Signed by Toronto as an undrafted free agent July 27, 2007.

CAREER HIGHS

IP: 3.0, 3x, last 5/31/14 at TOR

Walks: 3. 2x, last 6/24/12 vs. STL

SO: 5, 2x, last 5/15/12 at TEX

Low-Hit CG: - -Win-Streak: 5, 7/15/11-6/14/12



						COL	INS	PIT	CHING	RECO	RD								
YEAR	CLUB	W-L	ERA	G	GS	CG	SH	SV	IP	Н	R	ER	HR	НВ	BB	SO	WP	K/9	BAA
2007	GCL Blue Jays	0-0	4.50	-7	0	0	0	0	6.0	6	3	3	0	0	2	7	0	10.5	.273
2008	Lansing	4-2	1.58	39	0	0	0	14	68.1	36	13	12	3	2	32	98	5	12.9	.156
2009	Dunedin	7-4	2.37	40	0	0	0	3	64.2	47	21	17	2	3	28	99	2	13.8	.199
	New Hampshire	2-3	5.68	9	0	0	0	0	12.2	12	9	8	1	0	7	17	2	12.1	.255
2010	Mississippi	0-0	1.13	6	0	0	0	2	8.0	4	1	1	1	0	3	14	0	15.8	.154
	New Hampshire	1-0	2.51	35	0	0	0	9	43.0	27	12	12	4	0	16	73	2	15.3	.174
	Omaha	2-1	1.33	15	0	0	0	4	20.1	9	3	3	0	0	8	21	0	9.3	.127
2011	KANSAS CITY	4-4	3.63	68	0	0	0	0	67.0	52	28	27	5	2	48	60	3	8.1	.216
2012	KANSAS CITY	5-4	3.36	72	0	0	0	0	69.2	55	29	26	8	2	34	93	3	12.0	.216
2013	KANSAS CITY	3-6	3.54	66	0	0	0	0	53.1	49	26	21	3	0	28	52	0	8.8	.244
2014	Omaha	2-1	2.76	23	1	0	0	3	42.1	26	13	13	6	2	16	56	3	11.9	.177
	KANSAS CITY	0-3	3.86	22	0	0	0	0	21.0	18	9	9	2	2	11	15	- 1	6.4	.247
2015	KANSAS CITY						D	ID NO	T PLAY -	INJURE	D								
2016	KANSAS CITY	0.00			8.0		D	ID NO	T PLAY -	INJURE	D				885				653
2017	GCL Nationals	0-1	1.35	6	2	0	0	0	6.2	5	3	1	0	0	2	13	1	17.6	.217
	Potomac	0-0	0.00	2	0	0	0	0	2.0	0	0	0	0	0	2	2	0	9.0	.000
	Harrisburg	1-1	14.54	10	0	0	0	0	8.2	12	14	14	2	2	10	8	1	8.3	.333
2018	Syracuse	2-4	3.94	30	0	0	0	0	32.0	26	18	14	0	1	15	34	4	9.6	.230
	WASHINGTON	0-0	4.37	38	0	0	0	0	22.2	23	11	- 11	5	0	12	21	1	8.3	.264
Minor	League Totals	21-17	2.80	222	3	0	0	35	314.2	210	110	98	19	10	141	442	20	12.6	.189
Ameri	can League Totals	12-17	3.54	228	0	0	0	0	211.0	174	92	83	18	6	121	220	7	9.4	.226
Nation	nal League Totals	0-0	4.37	38	0	0	0	0	22.2	23	11	- 11	5	0	12	21	. 1	8.3	.264
Major	League Totals	12-17	3.62	266	0	0	0	0	233.2	197	103	94	23	6	133	241	8	9.3	.230

		COL	LINS' CARE	ER FIELDING	RECORD			
POSITION	PCT	G	PO	A	E	TC	DP	PB
Pitcher	1.000	266	7	33	0	40	0	

		COL	LLINS	CAR	EER E	ATTI	NG R	ECOR								
BATTING	AVG	AB	R	H	2B	3B	HR	RBI	SH	SF	HBP	BB	SO	SB	OBP	OPS
Career	.000	- 1	0	0	0	0	0	0	1	0	0	0	0	0	.000	.000

8					COL	LINS.	' DIV	ISION	SERIE	ES RE	CORI								
YEAR	OPPONENT	W-L	ERA	G	GS	CG	SH	SV	IP	H	R	ER	HR	НВ	BB	SO	WP	K/9	BAA
2014	Los Angeles-AL	0-0	0.00	1	0	0	0	0	0.2	0	0	0	0	1	0	1	0	13.5	.000

	COLLINS' WORLD SERIES RECORD																		
YEAR	OPPONENT	W-L	ERA	G	GS	CG	SH	SV	IP	H	R	ER	HR	НВ	BB	SO	WP	K/9	BAA
2014	San Francisco	0-0	3.60	3	0	0	0	0	5.0	6	2	2	0	0	2	6	1	10.8	.286

į.				COL	LINS	WO	RLD I	BASE	BALL C	LASS	IC R	ECOR							į
YEAR	CLUB	W-L	ERA	G	GS	CG	SH	SV	IP	Н	R	ER	HR	НВ	BB	SO	WP	K/9	BAA
2013	USA	0-0	0.00	2	0	0	0	0	1.0	2	0	0	0	0	2	- 1	0	9.0	.400

TRADING REGULATIONS

Trade assignment waivers are required for any assignment of a player from a major league club to another major league club during the period commencing 4 p.m. (EST) on August 1 and ending at the close of the championship season. Trade assignment waivers may not be obtained between the close of a championship season and 4 p.m. (EST) on the following July 31.



FIRST BASEMAN

H/W: 6-4/235 B/T: R/R Opening Day Age: 29 Born: 1/5/1990 in Fullerton, CA Resides: Scottsdale. AZ Acquired: Claimed off waivers from TB, II/26/IB M.L. Service: 4 years, 97 days Options Used: 3 of 3 Contract Status: Signed thru 2019

PERSONAL: Christopher John Cron (pronounced croan)...Instagram: @ccron24...C.J.'s father, Chris, played briefly in the majors with the Los Angeles-AL (1991) and Chicago-AL (1992)...was recently named Triple. Reno manager in the Arizona organization...his brother, Kevin, is a first baseman in the Diamondbacks organization...his cousin, Chad Moeller, was a catcher for 11 seasons in the majors (began career with Twins in 2000)...C.J. was the starting first baseman and cleanup hitter for the U.S. team in the 2013 Futures Game at Citi Field, and went 2-for-4...his father managed in the Tigers organization at the time for Double-A Erie and was on the coaching staff for that game...it was the first time he coached his son since travel ball in high school...C.J. was on a 10-game homerless drought in August 2017 when two-time AL Most Valuable Player Mike Trout offered up season tickets to the NBA's Phoenix Suns in exchange for a multi-14 game...he homered in his first and last at-bats of an 8-2 win over the Athletics...the diehard Suns fan tweeted after the game: "Who wants to go to a Suns game? @MikeTrout I'll save the 76ers game for you."

CAREER HIGHLIGHTS: Twins mark third organization: Los Angeles-AL (2011-17), Tampa Bay (2018)... eclipsed the 30-home run mark in 2018, the ninth player in Tampa Bay's history to do so...named to 2013 Futures Games for the U.S. Team...named to Arizona Fall League Rising Stars Game in 2013...ranked by Baseball America as the No. 2 prospect in the Angels system in 2013.

2018-

- Spent first season with Tampa Bay after being traded on February 17, in exchange for a Player to be Named Later (Luis Rengifo).
- Started at first base on Opening Day vs. Boston, his fourth Opening Day roster (all starts)...was one of only three players to make the Opening Day roster and remain on the active roster for the entire season, joining Sergio Romo and Jesús Sucre.
- Reached base safely in a career-long 25 consecutive games from April 21-May 19.
- Recorded two multi-homer games: April 21 vs. Minnesota and July 29 at Baltimore.
- Broke a scoreless tie with a two-run ninth inning homer off Shane Greene on April 30 at Detroit...it was the second time in his career he hit a go-ahead homer in the 9th inning or later, following May 31, 2016 vs. Detroit.
- ## Hit 16th homer June 19 at Houston off Justin Verlander to match his home run total from each of the previous three seasons...reached 16 homers in his 70th game compared to 113 games in 2015, 116 games in 2016 and 100 games in 2017.
- # Hit a home run 464 foot August 18 at Boston...according to StatCast, matching the longest by a Ray since StatCast started tracking them in 2015...it was also the fifth-longest hit at Fenway Park over that span and third-longest by a visiting player, behind Manny Machado on May 4, 2017 (466 feet) and Nelson Cruz on June 22, 2018 (465 feet).
- # Hit a solo homer in the second inning for his 30th of the season September 29 vs. Toronto...the homer was the first of his career on a 3-0 pitch.
- Set career-highs with 140 games, 68 runs, 127 hits, 28 doubles, 30 home runs and 74 RBI...14 of his 30 HR gave the Rays a lead, tied for fourth-most in the AL and tied for second-most for a single season in franchise history behind Carlos Peña (15) in 2007.
- This is the Hill 19 HR on the road, tied for seventh in the majors and tied for fourth in the AL.
- * Appeared in 140 games and made 125 starts (67 as designated hitter and 58 at first base).
- * Was hit by pitch 17 times, third-most in the AL.
- Became the ninth player in club history with 30 home runs in a season, joining Evan Longoria (4), Carlos Peña (3), Steven Souza Jr., Logan Morrison, Brad Miller, Aubrey Huff, Fred McGriff and José Canseco.
- His 30 HR were 14 more than his previous career high and were more than twice as many as any other Rays player, ahead of Wilson Ramos (14)...hit 20.0% of the team's homers.

2017: Made his third consecutive Opening Day roster...started on Opening Day at first base for the second consecutive year, after starting at designated hitter on Opening Day in 2015...was on the 10-day DL with a left foot contusion from April 29-May 13...appeared in 100 games with 92 starts, all at first base, over three stints with the Angels: Opening Day-May 21, June 3-22 and July 7 through the end of the season...his 42 RBI after the break tied Luis Valbuena for 2nd on the team behind Albert Pujols (47)...on May 21 at New York-NL, hit his second career grand slam, in the 1st inning off Tommy Milone.

CAREER HIGHS

Hits: 6, 7/2/16 at BOS

RBI: 6, 7/4/15 vs. TEX

HR: 2, 10x, last 7/29/18 at BAL **GS:** 2, last 7/1/16 at BOS

SB: 1, 9x, last 5/17/18 at LAA

Hit-Streak: 12, 8/24-9/5/16 WALK-OFF HITS

5/31/16 vs. DET (HR)

6/27/14 at KC 7/10/15 at SEA 9/13/15 vs. HOU 5/31/16 vs. DET 7/2/16 at BOS 7/5/16 at TB 8/30/16 vs. CIN 8/29/17 vs. OAK 4/21/18 vs. MIN



- 2016: In first full season in the majors, established career highs with 116 games, 51 runs, 113 hits, 25 doubles, 69 RBI, a .278 average, .325 OBP and .467 slugging percentage...accomplished this despite missing six weeks with a left hand fracture...appeared in six games on a rehab assignment with Triple-A Salt Lake (Los Angeles-AL)...underwent arthroscopic surgery on his left thumb on July 12, performed by Dr. Steve Shin in Los Angeles...on July 1 at Boston, hit his first career grand slam, off Steven Wright...recorded four multi-HR games, tied for 6th in the AL.
- 2015: Had three stints in the majors: Opening Day—May 24, June 6-13 and June 29 through the end of the season...started at designated hitter in the season opener, his first career Opening Day roster...on July 4 at Texas, recorded a career-high 6 RBI, including a 3-run homer in the 6th inning...was the first 6-RBI game by an Angel since Kendrys Morales on July 30, 2012 at Texas...on August 7 vs. Baltimore, hit the first pinch-hit home run of his career, off Brad Brach in the seventh inning...tied for fifth in the AL with 20 RBI in September.
- 2014: Had three stints with the Angels...his first career major league action...was on the active roster from May 3–July 18, June 23–August 9 and September 2 through the end of the season...made major league debut on May 3 vs. Texas, going 3-for-5 with one double and two RBI as the starting first baseman; first hit coming off Matt Harrison...his 3 hits matched the most ever by an Angel in his major league debut, joining Kendrys Morales (2006), Lee Stevens (1990) and Gil Flores (1977)...according to Stats LLC, became the first AL player with a pair of go-ahead hits in his major league debut since Baltimore's Don Baylor on September 18, 1970 vs. Cleveland...his 11 HR tied for 6th among AL rookies.
- 2013: Spent entire season with Double-A Arkansas (Los Angeles-AL)...tied for the Texas League lead with 36 doubles, ranked 2nd with 142 hits and 51 extra-base hits and 5th with 222 total bases and 83 RBI, which was 3rd among Angels minor leaguers...named to the Texas League mid-season All-Star team...started for the U.S. team in the Futures Game in July at Cit Field...hit .413/.467/.700 (33-for-80) with 5 HR and 20 RBI in 20 games for the Mesa Solar Sox in the Arizona Fall League...led the league in batting average...named to the AFL Rising Stars Game...played 16 games for the Leones del Escogido in the Dominican Winter League...ranked by Baseball America as the No. 2 prospect in the Angels system following the season.
- 2012: Led the minors with 123 RBI in 2012, one shy of the Angels single-season minor league record...spent the season with Single-A Inland Empire (Los Angeles-AL) and led the California League with 51 total bases...tied for 2nd in the league with 51 le extra-base hits and tied for third with 27 HR, which led Angels minor leaguers. named to the California League Postseason All-Star Team and was the league's Rookie of the Year...mamed to the Angels Organizational All-Star Team by MLB.com...underwent surgery in late-August to repair a torn labrum in his right shoulder, which he had played with since his final season in college...ranked by Baseball America as the No. 3 prospect in the Angels system and No. 9 prospect in the California League following the season...the publication also tabbed him as the Best Power Hitter in the organization for a second consecutive year and in the California League in its Best Tools survey.
- 2011: Appeared in 34 games for Rookie-level Orem (Los Angeles-AL) before dislocating his right kneecap during a swing...led the Pioneer League with 13 HR and 41 RBI at the time of the injury...underwent surgery on the knee in the offseason...named to the Angels Organizational All-Star Team by MLB.com....ranked by Baseball America as the No. 5 prospect in the Angels system and No. 4 prospect in the Pioneer League following the season.


PROFESSIONAL: Originally drafted by Chicago-AL in the 44th round of the 2008 First-Year Player Draft, but did not sign, opting to play collegiately at the University of Utah...selected again by Los Angeles-AL in the first round of the 2011 First-Year Player Draft...signed by Angels scout John Gracio.

			*****			CRO	IN'S I	LAYI	NG R	e COR									
YEAR	CLUB	AVG	G	AB	R	Н	2B	3B	HR	RBI	SH	SF	НВ	BB	SO	SB	CS	OBP	OPS
2011	Orem	.308	34	143	30	44	5	1	13	41	0	1	5	10	34	0	0	.371	1.000
2012	Inland Empire	.293	129	525	73	154	32	2	27	123	0	4	11	17	72	3	- 4	.327	.843
2013	Arkansas	.274	134	519	56	142	36	1	14	83	0	. 8	15	23	83	8	4	.319	.746
	Mesa	.413	20	80	17	33	6	1	5	20	0	2	2	8	11	0	0	.467	1.167
2014	Salt Lake	.316	49	190	30	60	14	1	7	33	0	1	4	18	40	2	1	.385	.896
	LOS ANGELES-AL	.256	79	242	28	62	12	1	11	37	0	0	1	10	61	0	0	.289	.739
2015	Salt Lake	.323	23	93	15	30	- 10	2	6	23	0	1	0	4	14	0	0	.347	1.014
	LOS ANGELES-AL	.262	113	378	37	99	17	1	16	51	0	3	5	17	82	3	1	.300	.739
2016	Salt Lake	.150	6	20	0	3	1	0	0	2	0	1	0	3	5	1	0	.250	.450
Simi	LOS ANGELES-AL	.278	116	407	51	113	25	2	16	69	0	5	7	24	75	2	3	.325	.792
2017	Salt Lake	.268	22	82	11	22	6	0	4	23	0	3	4	7	15	1	0	.344	.832
	LOS ANGELES-AL	.248	100	339	39	84	14	1	16	56	0	3	7	22	96	3	2	.305	.741
2018	TAMPA BAY	.253	140	501	68	127	28	1	30	74	0	5	17	37	145	1	2	.323	.816
Minor	League Totals	.289	397	1572	215	455	104	- 7	71	328	0	19	39	82	263	15	9	.336	.836
Major	League Totals	.260	548	1867	223	485	96	6	89	287	0	16	37	110	459	9	8	.311	.772

					CR	ON'S	DIVIS	ION !	SERIE	S RE	CORD								
YEAR	OPPONENT	AVG	G	AB	R	Н	2B	3B	HR	RBI	SH	SF	HB	BB	SO	SB	CS	OBP	OPS
2014	Kansas City	.111	3	9	1	81	0	0	0	. 0	0	0	0	2	4	0	0	.273	.495

		C	RON'S CAREE	R FIELDING I	ECORD			
POSITION	PCT	G	P0	Α	E	TC	DP	PB
First Base	.993	350	2575	179	19	2773	243	





DESIGNATED HITTER

H/W: 6-2/230 R/T· R/R Opening Day Age: 38 Born: 7/1/1980 in Las Matas de Santa Cruz. DR Resides: Las Matas de Santa Cruz, DR

Acquired: Signed as free agent, 1/2/19 M.L. Service: II years, 82 days Options Used: 3 of 3 Contract Status: Signed thru 2019 (club option for '20)

PERSONAL: Nelson Ramon Martinez Cruz Jr...Twitter: @ncboomstick23...Instagram: @ncboomstick23... resides in Las Matas de Santa Cruz, Dominican Republic...daughter, Giada...also has a son, Nelson David... both his parents were school teachers...played basketball for the Dominican Republic Junior National Team... was the recipient of the 2010 Harold McKinney Good Guy Award by Texas media...started the Boomstick Foundation to help his communities in the Dominican Republic and plans to start same foundation in Minnesota...enjoys spending time with family and playing dominos.

CAREER HIGHLIGHTS: Enters 2019 with the most home runs in baseball since 2014 (203)...has hit 360 career home runs over parts of 14 major league seasons with the Milwaukee (2005), Texas (2006-2013), Baltimore (2014) and Seattle (2015-18)...is the only player to hit 20-or-more home runs in each of last 10 seasons...named to AL All-Star team six times (2009, '13, '14, '15, '17 & '18), starting in two games ('14 & '15)...given Louisville Slugger Silver Slugger Award in 2015 & '17...named Orioles MVP in 2014 and Mariners MVP in 2017...named AL Player of the Month once (April 2015)...placed second in State Farm Home Run Derby in 2009 (Prince Fielder)...named AL Player of the Week five times in career (May 2010. May 2014. September 2014. April 2015. June 2018)...career .292 hitter (45-for-154) with 16 home runs in 41 postseason games.

- * Spent fourth season with Seattle.
- # Homered in each of the Mariners' first two games of the season (March 29 off Corey Kluber and March 31 off Carlos Carrasco)...fourth time in his career that Cruz has homered in each of his club's first two games...became the first player in major league history to homer in each of his first two games of a season on four occasions...accomplished this feat in 2010 (TEX), 2011 (TEX), 2014 (BAL) and 2018 (SEA).
- * Placed on 10-day disabled list with a sprained right ankle April 3 (retroactive to April 1); reinstated April 14.
- Recorded his 1,500th career hit, an RBI-single, on June 16 vs. Boston.
- # Hit 20th home run of the season on June 22 vs. Boston, becoming the only player with at least 20 home runs in each of the last 10 seasons, dating back to 2009.
- * Named AL Player of the Week for June 18-24 (5th career honor), hitting .500 (12-for-24) with eight runs, two doubles, one triple, three home runs, eight RBI, two walks, a .538 on-base percentage and a 1.042 slugging percentage (1.580 OPS) in six games.
- # Hit .326 (31-for-95) with 20 runs, three doubles, one triple, 11 home runs, 24 RBI, 14 walks, a .418 on-base percentage and a .726 slugging percentage (1.144 OPS) in 26 June games...among American League leaders for the month of June, ranked first in slugging percentage, first in OPS, tied for first in home runs, third in RBI, tied for sixth in runs, seventh in on-base percentage and 14th in average.
- * Earned his sixth career All-Star selection, his fifth in the last six seasons (also: 2009, 2013, 2014, 2015 and 2017)...drew a walk in his only plate appearance at the All-Star Game in Washington, D.C.
- Recorded 1,000th career RBI with a solo home run on September 12 vs. San Diego...became the 11th active player to record at least 1,000 career RBI and the sixth player to record his 1,000th RBI in a Mariners uniform.
- * Hit his 35th home run of the 2018 season on September 12 vs. San Diego, becoming only player in baseball to reach the 35-home run plateau in each of the last five seasons since 2014 and the fifth player in Major League history with at least five seasons of 35-or-more home runs at age-33 or older. joining Barry Bonds (6), Rafael Palmeiro (6), Henry Aaron (5) and Babe Ruth (5).
- * Hit 21 home runs at Safeco Field, tied with Richie Sexson in 2005 for most home runs at Safeco Field in a single season...his 21 home runs at home were fifth-most in the AL/ninth-most in the majors.
- * Hit by a pitch 14 times, the fourth-most in the AL.
- * Had five home runs that were estimated at 440 feet or further (Statcast), tied for third-most such home runs in baseball (also: Nolan Arenado-COL and Giancarlo Stanton-NYY)...trailed only Trevor Story-COL (9) and Joey Gallo-TEX (7).
- * Finished eighth in the AL in home runs (37), ninth in RBI (97), 11th in slugging percentage (.509) and 14th in OPS (.850).

CAREER HIGHS

Hits: 5, 7/5/14 at BOS

RBI: 8, 2x, last 5/25/12 vs. TOR HR: 2. 27x. last 8/2/18 vs. TOR

GS: 9, last 7/23/16 at TOR SB: 3, 4/20/10 at BOS

Hit-Streak: 21, 7/21-8/11/15

5/13/07 vs. LAA (HR) 5/19/10 vs. OAK (SF) 7/27/10 vs. OAK (HR) 8/13/10 vs. BOS (HR) 9/10/10 vs. NYY (HR) 9/29/10 vs. SEA (K, WP*) 7/7/12 vs. MIN (2B) 4/19/15 vs. TEX (1B) 5/15/15 vs. BOS (1B) 4/16/17 vs. TEX (1B) 7/22/17 vs. NYY (1B) 9/22/17 vs. CLE (HR)

9/4/06 at OAK 7/28/07 at KC 9/6/08 vs. BOS 4/8/09 vs. CLE 5/23/09 at HOLL 9/10/10 vs. NYY 6/6/11 vs. DET 8/26/11 vs. LAA 6/23/12 vs. COL 6/17/13 vs OAK 4/23/14 at TOR 5/28/14 at MIL 9/7/14 at TB 4/13/15 at LAD 4/19/15 vs. TEX 5/2/15 at HOU 7/22/15 at DET 6/7/16 vs. CLE 6/23/16 at DET 7/23/16 at TOR 9/25/16 at MIN 8/6/17 at KC 8/9/17 at OAK 6/11/18 vs. LAA 6/22/18 at BOS 7/28/18 at LAA 8/2/18 vs. TOR

ı	MLB LEADERS	
	HOME RUNS AMONG ACTIVES	S
	1. Albert Pujols	633
	2. Miguel Cabrera	465
i	3. Edwin Encarnacion	380
ì	4. Nelson Cruz	360
	5. José Bautista	344

2017: Led the American League in RBI with 119...became the first Mariner to lead the AL in RBI since Bret Boone in 2001 (141 RBI)...named the Mariners Player of the Year by the Seattle chapter of the Baseball Writers Association of America...hit his 300th career home run on July 7 vs. Oakland; became the seventh player to hit his 300th career home run with the Mariners...made his fifth career All-Star Game appearance, going 0-for-2 in Miami...recorded his 100th home run as a Mariner on June 4 vs. Tampa Bay in his 362nd game with Seattle...led the American League with 59 RBI on the road... recorded 50 hits with runners in scoring position, second-most in the American League, trailing only teammate Robinson Canó (51)...selected as a nominee for the Heart and Hustle Award as well as the Hank Aaron Award...was a finalist for the Marvin Miller Man of the Year Award.

2016: Hit .287 (169-for-589) with 96 runs, 27 doubles, one triple, 43 home runs, 105 RBI, a .360 OBP and a .555 slugging percentage in 155 games with the Mariners...led the majors with 19 home runs vs. lefties...led baseball in home runs on the road (26)...recorded a career-high 52 multi-hit games...on May 20 at Cincinnati, hit his 250th career home run...had 7 RBI on July 23 at Toronto, the third time in career with 7+ RBI vs. Toronto (also: 8, July 22, 2011 & May 25, 2012 w/ Texas); joined Hall of Famer Ralph Kiner as only two players in MLB history to drive in 7+ runs ys, single opponent at least three times...hit a 493-foot homer off Tyler Duffey September 24 at Minnesota; according to Statcast, was second-longest home run of 2016, trailing Miami's Giancarlo Stanton (504 ft.).

2015: Signed with Seattle in offseason...among AL leaders: second in HR (44), third in SLG (.566), fourth in OPS (.936), T-11th in multi-hit games (49), T-eighth in average (.302), T-12th in RBI (93), T-10th in XBH (67)...T-fifth in AL with 27 go-ahead RBI and T-7th with 14 game-winning RBI...led team in runs (90), home runs (44), RBI (93), walks (59), average (.302), on-base (.369) & slugging (.566)...became fourth player in Mariners history with 40-HR season: Ken Griffey Jr. (6), Jay Buhner (3), Alex Rodriguez (3)...second player to record 40-HR season during Safeco Field era (opened July 1999)...voted as starting DH for American League, fourth All-Star game selection (2009, 2013-2015) and second start (2014)...reached base safely in career-high 37 straight games July 18-August 27...extra-base hit in nine straight games July 31-August 9, second-longest streak in club history (Ken Griffey Jr., 10, July 19-29, 1993)...tied Jay Buhner (1996) for club record with 44 home runs by right-hander...hit MLB leading 27 home runs on road, T-third-most in club history behind Ken Griffey Jr. (29 in 1997), Alex Rodriguez (28 in 2000) & tied with Jay Buhner (1997)...named April AL Player of Month...named AL Player of the Week for April 13-19...hit 200th career home run April 13 at Los Angeles-NL...homered in five straight games July 31-August 4; fifth player in MLB history to homer in 5+ straight twice in same season:

	MLB LEADERS
	LONGEST HOME RUNS ACCORDING TO
	STATCAST SINCE 2015
	Trevor Story, COL 505 ft, 9/5/18 vs. SF
	Giancarlo Stanton, MIA 504, 8/6/16 at COL
3.	Kris Bryant, CHC 495, 9/6/15 vs. ARI
	Aaron Judge, NYY 495, 6/11/17 vs. BAL
i.	Nelson Cruz, SEA 493, 9/24/16 at MIN
	Gary Sánchez, NYY493, 8/22/17 at DET
	Michael Taylor, WAS 493, 8/20/15 at COL
	Willson Contreras, CHC491, 10/18/17 vs. LAD
	Nomar Mazara, TEX491, 5/25/16 vs. LAA
0.	Joev Gallo, TEX490, 9/17/17 at LAA

Harmon Killebrew (1970 Twins), Frank Thomas (1994 White Sox), Barry Bonds (2001 Giants), Chase Utley (2008 Phillies).

MLB LEADERS **HOME RUNS SINCE 2014** 1. Nelson Cruz 2. Giancarlo Stanton...... 3. Edwin Encarnacion...... .185 4. Khris Davis..... .182 5. Mike Trout... .178

2014: Led baseball with 40 home runs in first seasons with Baltimore...named Orioles MVP by members of Baltimore media...made AL All-Star Team for third time, earning first fan-elected start as DH with over 3-million votes...finished seventh in AL MVP voting (102.0 points)...named AL Player of the Week May 26-June 1 & Sept. 1-7...finished third in AL in RBI (108), extra-base hits (74) and total bases (322), sixth in slugging (.525)...set then single-season career-highs in plate appearances (678), runs (87), hits (166), home runs (40), RBI (108), walks (55), extra-base hits (74), and total bases (322) and tied career-high with 159 games played.

2013: Named AL All-Star for second time in career, hitting 27 HR in 109 games for Texas...ranked seventh in AL with 5.43 AB/RBI ratio (min. 400 AB)...was on restricted list August 5-Septemeber 29 (50-game suspension-MLB-Joint Drug Prevention and Treatment Program)...reinstated for Wild Card, game #163, September 30 vs. Tampa Bay.

2012: Ranked among AL leaders in doubles (4th, 45), extra-base hits (9th, 69), games (T10th, 159)...T8th in AL with nine OF assists...played for Cibao in Dominican Winter League, hitting .286 (12-for-42) in 11 games.

2011: Ranked among AL leaders in slugging (11th, .509) and home runs (T13th, 29)...hit home run every 16.38 at-bats, seventh-best in league... on 15-day DL, May 4-22 (strained left quad) and August 29-September 12 (strained left hamstring)...named ALCS MVP vs. Detroit, batting .364 (8-for-22) with two doubles, six home runs and 13 RBI, six HR and 13 RBI were most in any single playoff series...hit first postseason walk-off slam in MLB history in 11th of Game 2 of ALCS vs. Detroit...also hit 3-run HR in 11th inning of Game 4 at Detroit, the first player ever with multiple extra-inning HR in a postseason series...hit .200 (5-for-25) in World Series vs. St. Louis.

2010: Among AL players (400+ PA), ranked fifth in slugging (.576), sixth in batting (.318) and OPS (.950)...missed 51 games during over stints on 15-day DL: April 27-May 13 (right hamstring strain), May 29-June 21 (left hamstring strain) and August 15-29 (left hamstring strain)...named AL Player of the Week, May 17-23...hit .317 (19-for-60) and with 13 runs, seven doubles, six home runs and 11 RBI in playoffs...13 extra-base hits were T2nd-most ever in one postseason, while seven doubles ranked tied-third-most...hit safely in 15 of first 16 postseason games, with 12-game hitting streak to begin playoffs, T3rd-longest hit ever to begin a postseason career.

2009: In first full MLB season, led Texas in home runs (33) and slugging (.524)...tied for eighth in AL in home runs...selected to AL All-Star team as an injury replacement for Los Angeles-AL Torii Hunter...defeated by Prince Fielder in final round of State Farm All-Star Home Run Derby...on 15-day DL, August 4-18, with left ankle sprain...tied for 4th in AL with 11 OF assists.

2008: Named Pacific Coast League MVP and Texas Tom Grieve Minor League Player of Year with Triple-A Oklahoma (Texas)...led minors with .693 slugging percentage and was 2nd in home runs (T4th, 37)...DFA'd on March 30 at end of spring, cleared waivers, and was outrighted to Triple-A April 3...won or shared Rangers Minor League Player of the Month honors in April, June, and July... named PCL All-Star...on MiLB DL, August 2-20, with strained right quad...selected by Texas on August 25 and started final 31 games in right field.

MLB LEADER	S
TOTAL BASES SINCE	2009
1. Robinson Canó	2,965
2. Miguel Cabrera	2,871
3. Albert Pujols	2,796
4. Nelson Cruz	
5. Adam Jones	2,738

2007: Made first Opening Day roster...optioned to Oklahoma on June 5...recalled on July 27 and hit .276 (45-for-163) with six home runs and 22 RBI in 53 games after recall...finished second in HR (15) with Oklahoma City despite playing in only 44 games.

2006: Spilt season between Triple-A Nashville (Milwaukee) and Texas...acquired by Texas in six-player trade with Milwaukee July 28...spent rest of season with Texas, hit .223 in 41 games...first MLB home run July 31 at Minnesota, a solo shot off Willie Eyre...2-HR game September 5 at Oakland, including inside-the-park HR...started for PCL in Triple-A All-Star Game.

2005: Named Brewers Robin Yount Performance Award for Minor League Player of Year...combined to hit .289 (132-for-456) with 27 HR and 81 RBI with Double-A Huntsville and Triple-A Nashville...MLB debut September 17 at Houston...had first major league hit September 28 vs. Cincinnati with double off Aaron Harang...eighth-best prospect in Brewers organization by Baseball America.

2004: Combined to bat .326 with 26 HR and 100 RBI in 137 games for Oakland's Modesto (High-A), Midland (AA) and Sacramento (AAA) clubs... ranked among minor leaguers in runs (T4th, 109), total bases (5th, 301), and hits (T6th, 175).

2003: With Kane County (A), ranked 4th in Midwest League and A's farm system in home runs (20)...recorded pair of 3-homer games: April 14 at Beloit and August 24 at Peoria.

2002: Led Vancouver (short-season A) in doubles (14) and steals (12), T2nd in hits (59).

2001: Spent first season in the United States and his first season in the A's organization following August 30, 2000 trade from Mets...hit first career grand slam August 23 vs. AZL Giants.

1998-2000: Made his professional debut with the Mets affiliate in the Dominican Summer League...in 2000, with the Mets Eastern Division affiliate in DSL led league with 15 HR and 80 RBI in 69 games...traded by New York-NL to Oakland August 30, 2000.

PROFESSIONAL: Originally signed by New York-NL as non-drafted free agent on Feb. 23, 1998.

						CR	UZ'S E	LAY	NG R	ECORI									
YEAR	CLUB	AVG	G	AB	R	Н	2B	3B	HR	RBI	SH	SF	НВ	BB	SO	SB	CS	OBP	OPS
2001	AZL Athletics	.250	23	88	11	22	3	1	3	16	1	0	0	4	29	6	3	.283	.692
2002	Vancouver	.276	63	214	23	59	14	0	4	25	4	1	4	9	58	12	1	.316	.713
2003	Kane County	.238	119	470	65	112	26	2	20	85	1	6	9	29	128	10	5	.292	.722
2004	Sacramento	.231	4	13	4	3	1	0	1	2	0	0	0	1	7	0	0	.286	.824
	Midland	.313	67	262	51	82	14	2	14	46	0	0	1	26	69	8	3	.377	.919
	Modesto	.345	66	261	54	90	27	1	11	52	0	1	4	24	73	8	4	.407	.989
2005	Nashville	.269	60	208	33	56	13	0	11	27	0	0	8	30	62	9	4	.382	.872
	Huntsville	.306	68	248	45	76	19	0	16	54	0	3	4	31	71	10	3	.388	.965
	MILWAUKEE	.200	8	5	1	- 1	- 1	0	0	0	0	0	0	2	0	0	0	.429	.829
2006	Nashville	.302	104	371	68	112	22	- 1	20	73	. 0	4	6	42	100	17	6	.378	.907
	TEXAS	.223	41	130	15	29	3	0	6	22	0	1	0	7	32	1	0	.261	.645
2007	Oklahoma	.352	44	162	32	57	9	1	15	45	0	2	2	21	34	1	2	.428	1.125
	TEXAS	.235	96	307	35	72	15	2	9	34	1	1	2	21	87	2	4	.287	.671
2008	Oklahoma	.342	103	383	93	131	18	3	37	99	0	4	5	56	87	24	8	.429	1.123
	AZL Rangers	.250	1	4	1	1	1	0	0	1	0	0	0	2	1	0	0	.500	1.000
	TEXAS	.330	31	115	19	38	9	1	7	26	0	0	1	17	28	3	1	.421	1.030
2009	Oklahoma City	.000	3	10	0	0	0	0	0	0	0	0	0	1	5	1	0	.091	.091
	TEXAS	.260	128	462	75	120	21	- 1	33	76	0	2	2	49	118	20	4	.332	.856
2010	Oklahoma City	.211	5	19	1	4	1	0	0	4	0	1	0	2	5	0	0	.273	.536
	Frisco	.364	3	11	1	4	1	0	0	1	0	1	0	1	0	1	0	.385	.839
	TEXAS	.318	108	399	60	127	31	3	22	78	1	6	1	38	81	17	4	.374	.950
2011	Round Rock	.455	3	11	3	- 5	0	0	3	4	0	0	0	2	1	0	0	.538	1.811
	Frisco	.182	3	11	1	2	1	0	0	1	0	0	0	1	0	0	0	.250	.523
	TEXAS	.263	124	475	64	125	28	1	29	87	0	3	2	33	116	9	5	.312	.821
2012	TEXAS	.260	159	585	86	152	45	0	24	90	0	4	5	48	140	8	4	.319	.779
2013	TEXAS	.266	109	413	49	110	18	0	27	76	0	4	4	35	109	5	1	.327	.833
2014	BALTIMORE	.271	159	613	87	166	32	2	40	108	0	5	5	55	140	4	5	.333	.859
2015	SEATTLE	.302	152	590	90	178	22	1	44	93	0	1	5	59	164	3	2	.369	.936
2016	SEATTLE	.287	155	589	96	169	27	1	43	105	0	7	9	62	159	2	0	.360	.915
2017	SEATTLE	.288	155	556	91	160	28	0	39	119	0	7	12	70	140	1	1	.375	.924
2018	SEATTLE	.256	144	519	70	133	18	1	37	97	0	3	14	55	122	1	0	.342	.850
Minor	League Totals	.297	739	2746	486	816	170	11	155	535	6	23	43	282	730	107	39	.369	.905
	can League Totals	.274	1561	5753	837	1579	297	13	360	1011	2	44	62	549	1436	76	31	.342	.860
	nal League Totals	.200	8	5	- 1	1	1	0	0	0	2	44	62	2	0	0	0	.429	.839
	League Totals	.274	1560	5758	838	1580	298	13	360	1011	2	44	62	551	1436	76	31	.342	.860

30							'S W	ILD C	ARD	RECO	RD								
YEAR	OPPONENT	AVG	G	AB	R	H	2B	3B	HR	RBI	SH	SF	НВ	BB	SO	SB	CS	OBP	OPS
2012	Baltimore	.500	11	4	0	2	0	0	0	0	0	0	0	0	0	0	0	.500	1.000

					CR	UZ'S	DIVIS	ION !	ERIE	S RE	CORD								
YEAR	OPPONENT	AVG	G	AB	R	H	2B	3B	HR	RBI	SH	SF	HB	BB	SO	SB	CS	OBP	OPS
2010	Tampa Bay	.400	5	20	5	8	2	0	3	3	0	0	0	0	6	- 1	0	.400	1.350
2011	Tampa Bay	.067	4	15	1	1	0	0	0	0	0	0	0	0	5	0	0	.067	.133
2014	Detroit	.500	3	12	4	6	0	0	2	5	0	0	0	0	3	0	0	.500	1.500
Divisio	on Series Totals	.319	12	47	10	15	2	0	5	8	0	0	0	0	14	1	0	.319	1.000

				CRU2	'S LE	ACU	E CHA	MPIO	KSHI	P SEF	NES I	RECOR	10						
YEAR	OPPONENT	AVG	G	AB	R	H	2B	3B	HR	RBI	SH	SF	НВ	BB	SO	SB	CS	OBP	OPS
2010	New York-AL	.350	6	20	6	7	3	0	2	5	0	0	0	3	6	0	0	.435	1.235
2011	Detroit	.364	6	22	7	8	2	0	6	13	0	0	1	2	4	0	1	.440	1.713
2014	Kansas City	.250	4	16	1	4	1	0	0	2	0	0	0	2	2	0	0	.333	.646
Leagu	e Championship T	otals .328	16	58	14	19	6	0	8	20	0	0	1	7	12	0	1	.409	1.254

					C	RUZ'S	WOR	LD S	ERIE	S REC	ORD								
YEAR	OPPONENT	AVG	G	AB	R	Н	2B	3B	HR	RBI	SH	SF	НВ	BB	SO	SB	CS	OBP	OPS
2010	San Francisco	.200	5	20	4	2	2	0	1	3	0	0	0	0	5	0	0	.200	.650
2011	St. Louis	.200	7	25	5	5	0	0	2	3	0	0	0	5	5	0	0	.333	.773
World	Series Totals	.200	12	45	7	9	2	0	3	6	0	0	0	5	10	0	0	.280	.724

		C	RUZ'S CAREER	FIELDING	RECORD			
POSITION	PCT	G	P0	A	E	TC	DP	PB
Outfield	.983	970	1962	51	34	2047	11	

					CR	UZ'S	ALL-	STAR	GAM	E RE	CORD								
YEAR	HOST	AVG	G	AB	R	Н	2B	3B	HR	RBI	SH	SF	НВ	BB	SO	SB	CS	OBP	OPS
2009	St. Louis	Section		20	E 10			D	ID NOT	PLAY	00.1				80	No.	W.	7	
2013	New York-NL	.000	1	1	0	0	0	0	0	0	0	0	0	1	0	0	0	.500	.500
2014	Minnesota	.000	1	2	0	0	0	0	0	0	0	0	0	0	1	0	0	.000	.000
2015	Cincinnati	.000	1	2	0	0	0	0	0	0	0	0	0	0	1	0	0	.000	.000
2017	Miami	.000	1	2	0	0	0	0	0	0	0	0	0	0	1	0	0	.000	.000
2018	Washington	.000	1	0	0	0	0	0	0	0	0	0	0	1	0	0	0	1.000	
All-Sta	r Game Totals	.000	5	7	0	0	0	0	0	0	0	0	0	2	3	0	0	.222	0

				CR	UZ'S	WOR	LD BA	SEBA	LL C	LASS	IC RE	CORD							
YEAR	CLUB	AVG	G	AB	R	Н	2B	3B	HR	RBI	SH	SF	НВ	BB	SO	SB	CS	OBP	OPS
2009	Dominican Republic	.273	3	11	2	3	0	0	1	1	0	0	0	4.5	3	0	0	.385	.930
2013	Dominican Republic	.303	8	33	3	10	4	0	0	6	0	0	0		5	0	0	.324	.748
2017	Dominican Republic	.300	6	20	4	6	2	0	3	5	0	0	0		5	0	0	.417	1.267
WBC 1	otals	.352	17	54	9	19	6	0	4	12	0	0	0		13	0	0		





CHASE NON-ROSTER INVITE

RIGHT-HANDED PITCHER

H/W: 6-4/205 B/T: L/R Opening Day Age: 25 Born: 12/29/1993 in Long Beach, CA Resides: Long Beach, CA Acquired: Trade with Seattle on 7/30/18 M.L. Service: 58 days Options Used: 2 of 3 Contract Status: Signed thru 2019

PERSONAL: Chase Louis De Jong (pronounced dee-YUNG)...Twitter: @ChaseDeJong...Instagram: @chasedejong...graduated from Long Beach's Woodrow Wilson High School...committed to University of Southern California before signing with Toronto.

2018:

- Began the season with Double-A Arkansas (Seattle)...went 5-5 with a 3.80 ERA (51 ER, 120.2 IP) in 21 starts...allowed 12 home runs while striking out 89.
- Named Midseason All-Star with Double-A Arkansas.
- * Traded to Minnesota on July 30 for left-handed pitcher Zach Duke...was optioned to Triple-A Rochester.
- With Rochester went 2-3, 3.20 ERA (14 ER, 39.1 IP) in seven games (5 starts), allowed two home runs and 12 walks with 34 strikeouts.
- Recalled by Minnesota on September 4, making his debut for the Twins on September 9 vs. Kansas City...went 4.0 innings and did not allow a run and just one hit.
- Earned first career win in final appearance, making the start September 28 vs. Chicago-AL, allowing two runs on four hits in 6.0 innings pitched with one walk and four strikeouts.
- Designated for release or assignment January 31 when the Twins signed Martín Pérez...signed back with Twins on minor league contract February 6.

2017: With Seattle was 0-3 with 6.35 ERA (28.1 IP, 20 ER) with 13 strikeouts in 7 games (4 starts) in majors...made his major league debut on April 5 at Houston, and made his first start on April 30 at Cleveland...had four stirits in Majors with Seattle: April 3-5, April 21-23, April 26-May 17 & June 14-16...went 4-9 with 5.99 ERA (112.2 IP, 75 ER) in 20 starts between Triple-A Tacoma Double-A Arkansas (8/7-end)...made 15 starts with Tacoma, going 3-6 with a 6.00 ERA (84.0 IP, 56 ER)...went 1-3 with 5.99 ERA (28.2 IP, 19 ER) in 5 starts with Arkansas (8/7-end of year).

2016: Made 26 starts with Triple-A Oklahoma City and Double-A Tulsa, going 15-5 with 2.82 ERA (147.0 IP, 46 ER)... Texas League Pitcher of the Year and mid- and post-season All-Star... Baseball America Double-A All-Star led Double-A pitchers in wins, WHIP (1.02), and opponents' average (.207, 1st)... Texas League Pitcher of the Week for period ending July 24.

2015: Named California League Pitcher of the Week on July 27...went 11-7 with 3.43 ERA (136.1 IP, 52 ER) in 25 games (24 starts) between Toronto and Los Angeles-NL Single-A affiliates...traded to Los Angeles-NL on July 2 with Tim Locastro for three international signing slots...in two postseason starts for Rancho Cucamonga, went 1-0 with 1.42 ERA.

2014: With Single-A Lansing, was 1-6 with 4.82 ERA (52 ER, 97.0 IP) in 23 games (21 starts).

2013: Struck out 66 batters in 56 innings at Rookie-Bluefield (Toronto)...had 3.05 ERA in 13 games (10 starts).

2012: Was 1-0 with 1.50 ERA (2 ER, 12.0 IP) with 15 strikeouts in 6 games with GCL Blue Jays.

PROFESSIONAL: Selected by Toronto in second round of 2012 First-Year Player Draft.

		DE .	JONG'S CAR	EER FIELDING	G RECORD			
POSITION	PCT	G	PO	A	E	TC	DP	PB
Pitcher	.889	- 11	4	4	1 1 1	9	1	800 E

CAREER HIGHS

IP: 6.0, 3x, last 9/28/18 vs. CWS Walks: 4, 9/9/18 vs. KC SO: 5, 9/9/18 vs. KC CG: - -

Low-Hit CG: --Win-Streak: 1, 9/28/18



						DE JI	ONG'	PIT	CHING	REC	IRD								
YEAR	CLUB	W-L	ERA	G	GS	CG	SH	SV	IP	Н	R	ER	HR	НВ	BB	SO	WP	K/9	BAA
2012	GCL Blue Jays	1-0	1.50	6	0	0	0	0	12.0	7	2	2	0	0	1	15	0	11.3	.171
2013	Bluefield	2-3	3.05	13	10	1	0	0	56.0	58	21	19	2	1	10	66	0	10.6	.261
2014	Lansing	1-6	4.82	23	21	0	0	0	97.0	113	59	52	12	7	22	73	6	6.8	.290
2015	Lansing	7-4	3.13	14	14	1	0	0	86.1	75	36	30	9	3	18	77	4	8.0	.231
	Rancho Cucamon	iga 4-3	3.96	11	10	0	0	0	50.0	44	27	22	6	1	15	52	0	9.4	.228
2016	Tulsa	14-5	2.86	25	25	2	1	0	141.2	106	51	45	15	3	39	125	9	7.9	.207
	Oklahoma City	1-0	1.69	1	1	0	0	0	5.1	6	1	1	0	0	1	8	0	13.5	.273
2017	Arkansas	1-3	5.97	5	5	0	0	0	28.2	32	20	19	3	3	10	18	2	5.7	.288
	Tacoma	3-6	6.00	15	15	0	0	0	84.0	99	61	56	18	4	27	61	5	6.5	.291
	SEATTLE	0-3	6.35	7	4	0	0	0	28.1	31	20	20	5	0	13	13	0	4.1	.282
2018	Arkansas	5-5	3.80	21	21	0	0	0	120.2	122	60	51	12	8	34	89	7	6.6	.265
	Rochester	2-3	3.20	7	5	0	0	0	39.1	37	14	14	2	2	12	34	2	7.8	.247
	MINNESOTA	1-1	3.57	4	4	0	0	0	17.2	18	9	7	3	0	6	13	2	6.6	.265
Minor	League Totals	41-38	3.88	141	127	4	1	0	721.0	699	352	311	79	32	189	618	35	7.7	.253
Major	League Totals	1-4	5.28	11	8	0	0	0	46.0	49	29	27	8	0	19	26	2	5.1	.275

		ALL-TIME	3-HOMER GAMES		
TWINS	NO.	PLAYER	DATE	OPPONENT	AT-BATS (AB HR HIT
	1	Bob Allison	5-17-63	at Cleveland	5 (3-4-5)
	2	Harmon Killebrew	9-21-63	at Boston	5 (1-3-5)
	3	Tony Oliva	7-3-73	at Kansas City	5 (1-3-5)
	4	Justin Morneau	7-6-07	at Chicago-AL	5 (1-2-4)
	5	Max Kepler	8-1-16	at Cleveland	6 (1-2-4)
	6	Brian Dozier	9-5-16	vs. Kansas City	5 (1-2-5)
	7	Eddie Rosario	6-13-17	vs. Seattle	5 (1-2-5)
	8	Byron Buxton	8-27-17	at Toronto	5 (3-4-5)
	9	Eddie Rosario	6-3-18	vs. Cleveland	5 (1-4-5)
OPPONENTS	NO.	PLAYER	DATE	OPPONENT	AT-BATS (AB HR HIT
OI I ONEMIO	1	Tom McCraw	5-24-67	Chicago-AL	6 (2-4-6)
	2	Joe Lahoud	6-11-69	Boston	5 (1-3-5)
	3	Bobby Grich	6-18-74	at Baltimore	5 (2-3-4)
	4	Al Oliver	5-23-79	at Texas	4 (1-3-4)
	5	Eddie Murray	8-29-79	Baltimore	5 (3-4-5)
	6	Jeff Burroughs	8-14-81	Seattle	4 (1-3-4)
	7	Doug DeCinces	8-13-82	at California	5 (1-2-3)
	8	Harold Baines	9-17-84	Chicago-AL	4 (1-3-4)
	9	Cory Snyder	5-21-87	at Cleveland	4 (1-2-4)
	10	Joe Carter	7-19-89	Cleveland	5 (1-2-4)
	11	Dave Winfield	4-13-91	California	6 (1-2-3)
	12	Dave Henderson	8-3-91	at Oakland	5 (1-2-3)
	13	Juan Gonzalez	6-7-92	at Texas	4 (1-2-4)
	14	Darnell Coles	7-5-94	Toronto	5 (2-4-5)
	15	Ernie Young	5-10-96	at Oakland	5 (1-3-4)
	16	Geronimo Berroa	8-12-96	at Oakland	5 (1-2-5)
	17	Iván Rodriguez	9-11-97	at Texas	4 (2-3-4)
	18	Edgar Martinez	5-18-99	at Seattle	5 (3-4-5)
	19	Ellis Burks	6-19-01	at Cleveland	7 (3-4-7)
	20	Hee-Seop Choi	6-12-05	at Los Angeles-NL	4 (1-4-6)
	20	Nick Markakis	8-22-06	at Baltimore	4 (1-4-6)
	22	Evan Longoria	9-18-08	at Tampa Bay	5 (1-3-4)
	22	José Bautista	5-15-11	at ranipa bay Toronto	5 (2-3-4)
	23 24	Curtis Granderson	5-15-11 4-19-12	at New York-AL	5 (2-3-4)
	24 25	Alex Rodriguez	7-25-15	New York-AL	3 (1-2-3) 4 (2-3-4)
	25 26	Josh Donaldson	8-28-16	at Toronto	
	20	JOSH DOHAIOZOH	8-28-10	at intollin	4 (2-3-4)



FIRST BASEMAN

H/W: 6-4/255 B/T: L/R Opening Day Age: 33 Born: 2/3/1986 in Los Angeles, CA Resides: Riverside, CA Acquired: Signed as minor league free agent, M.L. Service: 7 years, 137 days Options Used: 2 of 3 Contract Status: Signed thru 2019

PERSONAL: Lucas Christopher Duda...graduated from Arlington High School in Riverside, CA, in 2004... named California Interscholastic Federation Division I Player of the Year as a senior, batting .493 with nine homers and 33 RBI.

2018:

- Began the season with Kansas City where he collected 13 home runs and 48 RBI in 87 games., despite missing 35 games from May 14-June 22 with right foot plantar fasciitis.
- Homered in his first at-bat on Opening Day, in the bottom of the first, a three-run shot off James Shields...according to Elias, he became the fifth player to homer in his first at-bat as a Royal, joining Adam Moore (2012), Calvin Pickering (2004), Yamil Benitez (1997) and Jon Nunnally (1995)...became sixth Royal to homer in the first inning on Opening Day, joining: Alex Gordon (2009), Joe Randa (1999), George Brett (1988), Onix Concepción (1984) and Amos Otis (1977).
- Traded to Atlanta on August 29 for cash considerations, where he would only take 18 turns at-bat, going 4-for-18 with a home run and four walks.
- Finished the season batting .264 (63-for-239) off right-handed pitching as opposed to .180 (16-for-89) versus lefties.
- Notched a season-high eight-game hit streak from May 9-June 25 in which he hit .367/.406/.700 (11-for-30) with four doubles, two home runs and six RBI.

2017: Split the season between the New York Mets and Tampa Bay, being traded to the Rays July 27 in exchange for RHP Drew Smith...hit a combined 30 home runs (17 with NY, 13 with TB) to match his previous career best (2014)...25 of his 30 homers came against righthanded pitching...collected 58 extra-base hits (28 doubles, 30 homers), accounting for 63.0 percent of his total hits, which ranked second in the majors behind only loey Gallo (65.9 percent)...homered in each of his first two games with the Rays (July 28-29) at Yankee Stadium...became the second Rays player to homer in each of his first two games with the team, joining Elijah Dukes in 2007...matched a career high with four hits on April 11 at Philadelphia, going 4-for-6 with a double and two homers...it also marked the seventh time he's recorded three extra-base hits in a game, while he did it an eighth time later in the year. June 23 at San Francisco (2 doubles). I homen).

2016: Limited to just 47 games due to a lengthy stay on the disabled list...placed on the 15-day DL on May 23 with a stress fracture in his lower back and transferred to the 60-day DL on Aug. 12...activated on Sept. 17...homered in three consecutive games, April 18-20, at Philadelphia...marked the second time in his career that he's homered in three-straight contests, also doing it Sept. 25-29, 2015.

2015: Set a career high with 33 doubles and recorded seven multi-homer games, which tied for second-most in the majors behind only Chris Davis' eight...tied for 10th in the NL with 27 roundtrippers, while his 57 home runs between 2014-15 were fifth-most in the Senior Circuit, trailing only Todd Frazier and Giancarlo Stanton (64, each), Anthony Rizzo (63) and Nolan Arenado (60)...named National League co-player of the Week on Aug. 2, sharing the honor with teammate Noah Syndergaard...batted .474 (9-for-19) with seven homers and 10 RBI, from July 28-Aug. 2...clubbed his first grand slam, Sept. 26 at Cincinnati off John Lamb...also hit a pair of three-run homers the day before versus the Reds...connected for three home runs in the July 29 game vs. San Diego, becoming the 11th player in franchise history to hit 3 + HR in one

CAREER HIGHS

Hits: 4, 5x, last 4/11/17 at PHI

RBI: 6, 9/25/15 at CIN

HR: 3, 7/29/15 vs. SD GS: 1, 9/26/15 at CIN

SB: 1. 6x. last 8/5/18 at MIN

Hit-Streak: 10, 5/16-26/13

WALK-OFF HITS / PA'

8/8/11 vs. SD (1B) 5/28/13 vs. NYY (1B)

9/27/14 vs. HOU (HR)

6/27/15 vs. CIN (FC*)

4/7/12 vs. ATL 5/30/12 vs. PHI 4/10/13 at PHI 4/19/13 vs. WAS 4/4/14 vs. CIN 8/24/14 at LAD 5/21/15 vs. STL 5/27/15 vs. LAD 7/29/15 vs. LAD 7/29/15 vs. WAS 9/25/15 at CIN 9/29/15 at PHI 5/4/16 vs. ATL



4/11/17 at PHI

6/2/17 vs. PIT

game...became the first player in seven seasons (2008), to record multi-hit contests in his first two World Series games, Games 1-2 at Kauffman Stadium...collected six RBI in the NLCS vs. the Chicago Cubs, including a club-record tying five RBI in the clinching Game 4 at Wrigley Field.

2014: Finished third in the NL with a career high 30 home runs, while his 92 RBI also set a career best and ranked fifth in the Senior Circuit... blasted his 30th home run in his final at-bat of the season, a two-run shot off Houston's Michael Foltynewicz...recorded his first career walk-off homer, a two-run shot off Houston's Tony Sipp on Sept. 27, in a 2-1 triumph.

2013: Made his third-straight Opening Day roster but missed over a month of action (June 22-Aug. 7) due to a strained left intercostal...collected his second walk-off RBI, a ninth-inning single off Mariano Rivera in a 2-1 triumph...became the fourth Mets player with a walk-off hit against the Yankees.

2012: Played in a then-career high 121 games, which included 77 starts in right field, 23 starts in left and four at first base...also spent a month (July 24-Aug. 26) at Buffalo (AAA).

2011: Made his first Opening Day roster but had two stints with Buffalo (AAA)...led NL rookies in on-base percentage (.370) and slugging (.482), while he was second in batting average (.292) and fourth in homers (10)...became the seventh Mets rookie to collect four hits and four RBI in a

game, doing it on June 25 at Texas...hit his first career pinch-hit home run on July 23 at Florida, a solo shot off Juan Carlos Oviedo.

2010: Named Sterling Organizational Player of the Year (top Mets minor league player), batting .304/.398/.569 (129-for-425) with 23 homers and 87 RBI combined between Binghamton (AA) and Buffalo (AAA)...made his Major League debut on Sept. 1 at Atlanta, after having his contract selected earlier in the day...collected his first MLB hit, an RBI double off Randy Wells, on Sept. 3 at Wrigley Field.

2009: Spent the entire season at Double-A Binghamton where he hit .281/.380/.428 (111-for-395) with 39 extra-base hits, 53 RBI and 61 walks in 110 games...played for the Surprise Saguaros in the Arizona Fall League where he went 2-for-5 with a double and two RBI in two games.

2008: Spent the entire season in St. Lucie where in 133 games, he slashed .263/.358/.398 (127-for-483) with a team-high 11 home runs, 66 RBI and 66 walks.

2007: Began his career shortly after the draft with the Brooklyn Cyclones, where he hit .299/.398/.462 (70-for-234) with a team-high 70 hits and 20 doubles in 67 games.

PROFESSIONAL: Drafted by the New York Mets in the seventh round of the June draft out of the University of Southern California.

						DU	DA'S I	ATT	NG R	ECOR									
YEAR	CLUB	AVG	G	AB	R	Н	2B	3B	HR	RBI	SH	SF	HBP	BB	SO	SB	CS	OBP	OPS
2007	Brooklyn	.299	67	234	32	70	20	3	4	32	0	1	5	34	45	3	5	.398	.85
2008	St. Lucie	.263	133	483	58	127	26	3	11	66	0	3	7	66	129	2	7	.358	.75
2009	Binghamton	.281	110	395	49	111	29	1	9	53	1	5	5	61	91	2	2	.380	.80
2010	Buffalo	.314	70	264	44	83	23	2	17	53	0	1	2	31	57	0	0	.389	.999
	Binghamton	.286	45	161	30	46	17	0	6	34	0	1	6	29	27	1	0	.411	.914
	NEW YORK-NL	.202	29	84	11	17	6	0	4	13	0	1	1	6	22	0	0	.261	.678
2011	Buffalo	.302	38	129	22	39	8	0	10	24	0	2	3	23	27	0	0	.414	1.01
	NEW YORK-NL	.292	100	301	38	88	21	3	10	50	1	5	7	33	57	1	0	.370	.852
2012	Buffalo	.260	25	96	12	25	4	0	3	8	0	1	0	10	21	0	0	.327	.723
	NEW YORK-NL	.239	121	401	43	96	15	0	15	57	0	3	4	51	120	1	0	.329	.718
2013	Las Vegas	.306	18	62	13	19	3	0	0	8	. 0	2	0	14	15	1	0	.423	.778
	St. Lucie	.250	7	28	4	7	2	0	1	5	0	0	0	2	7	0	0	.300	.729
	GCL Mets	.000	4	13	1	0	0	0	0	1	0	0	0	3	8	0	0	.188	.188
	NEW YORK-NL	.223	100	318	42	71	16	0	15	33	0	2	9	55	102	0	3	.352	.767
2014	NEW YORK-NL	.253	153	514	74	130	27	0	30	92	0	4	9	69	135	3	2	.349	.830
2015	Binghamton	.500	2	6	0	3	0	0	0	- 1	0	0	0	1	1	0	0	.571	1.071
	NEW YORK-NL	.244	135	471	67	115	33	0	27	73	0	3	14	66	138	0	2	.352	.838
2016	NEW YORK-NL	.229	47	153	20	35	7	0	7	23	0	2	2	15	36	0	0	.302	.714
2017	St. Lucie	.250	5	16	5	4	0	0	2	3	0	0	0	3	6	0	0	.368	.993
	NEW YORK-NL	.246	75	252	30	62	21	0	17	37	0	0	2	37	73	0	0	.347	.879
	TAMPA BAY	.175	52	171	20	30	7	0	13	27	0	2	4	23	62	0	0	.285	.729
2018	Omaha	.313	4	16	5	5	1	0	2	7	0	0	0	2	5	0	0	.389	1.139
	KANSAS CITY	.242	87	310	34	75	12	1	13	48	0	3	8	24	95	1	0	.310	.723
	ATLANTA	.222	20	18	1	4	2	0	1	2	0	0	0	4	7	0	0	.364	.864
_	League Totals	.283	528	1903	275	539	133	9	65	295	1	16	28	279	439	9	14	.380	.845
_	can League Totals	.218	139	481	54	105	19	1	26	75	0	5	12	47	157	- 1	0	.301	.725
_	nal League Totals	.246	780	2512	326	618	148	3	126	380	0	20	48	336	690	5	7	.344	.801
Major	League Totals	.242	919	2993	380	723	167	4	152	455	1	25	60	383	847	6	7	.337	.789

		Dl	IDA'S CAREE	R FIELDING R	RECORD			
POSITION	PCT	G	PO	A	E	TC	DP	PB
First Base	.995	559	4275	301	23	4600	381	
Outfield	.981	234	362	8	7	337	2	
Totals	.994	793	4637	309	30	4937	383	

					DU	DA'S	DIVIS	SION !	1411	S RE	CORD								
YEAR	OPPONENT	AVG	G	AB	R	Н	2B	3B	HR	RBI	SH	SF	HBP	BB	SO	SB	CS	OBP	OPS
2015	Los Angeles-NL	.111	5	18	1	2	0	0	0	0	0	0	0	2	-11	0	0	.200	.311
2018	Los Angeles-NL	.000	3	3	0	0	0	0	0	0	0	0	0	0	1	0	0	.000	.000
Divisio	on Series Totals	.095	8	21	1	2	0	0	0	0	0	0	0	2	12	0	0	.174	.269

				DUDA	'S LE	AGU	E CHA	MPIO	NSHI	P SEF	HES I	RECO	RD						
YEAR	OPPONENT	AVG	G	AB	R	Н	2B	3B	HR	RBI	SH	SF	HBP	BB	SO	SB	CS	OBP	OPS
2015	Chicago-NL	.400	4	10	1	4	2	0	1	6	1	0	0	1	2	0	0	.400	1.355

					DL	JDA'S	WO	RLD 5	ERIE	S REC	ORD								
YEAR	OPPONENT	AVG	G	AB	R	Н	2B	3B	HR	RBI	SH	SF	HBP	BB	SO	SB	CS	OBP	OPS
2015	Kansas City	.263	5	19	1	5	0	0	0	2	0	1	0	2	7	0	0	.318	.581



RIGHT-HANDED PITCHER

H/W: 6-3/220 B/T: R/R Opening Day Age: 28 Born: 12/27/1990 in Houston, TX Resides: Houston TX Acquired: 5th RD, 2012 MLB Draft M.L. Service: 2 years 97 days Options Used: 2 of 3 Contract Status: Signed thru 2019

PERSONAL: Tyler Blinn Duffey (pronounced DUFF-ee)...Twitter: @TheDoof13...Instagram: @thedoof13... switched uniform number from 56 to 21 in offseason of 2017-18 after Twins signed Fernando Rodney 2018...2009 graduate of Bellaire (TX) High School...attended Rice University from 2010-12, where he went 11-5, 3.06 ERA (153.0 IP, 52 ER) with 55 walks and 189 strikeouts in 92 career games (1 start)...named MVP of the 2011 Conference USA championship...finished third in the league with 30 appearances and eighth with 76 strikeouts in 2011...led Rice with four saves as a freshman in 2010...participated in 2016 Twins Winter Caravan...enjoys playing video games in spare time, particularly Call of Duty and Battlefield... earned the nickname "Doof" by Latin teammates in Rookie Ball.

2018:

- * Optioned from spring training to Triple-A Rochester March 22 where he began season.
- Made four different stints with the Twins on the season.
- * Struck out six batters in 3.2 innings while pitching for Red Wings April 16 at Charlotte.
- * Ranked fifth on the Wings staff in games (31).
- Was the Opener for the Twins on September 11 vs. New York-AL, allowing one run on two hits in 2.0 innings pitched...one of four different Twins pitchers to be an Opener on the season (Gabriel Moya - 6, Trevor May - 1 & Zack Littell - 2).
- * Held right-handed batters to a .204 average and left-handers to a .314 average with Twins.
- © Combined to go 6-6, 4.18 ERA (84.0 IP, 39 ER) with 24 walks and 82 strikeouts in 50 games between Minnesota and Rochester.

2017: Made Twins Opening Day roster for first time in career and spent entire season in Twins bullpen...recorded first career save August 21 at Chicago-AL, allowing one run on one hit in 3.0 innings pitched...posted a 8.49 strikeouts-per-9.0 innings pitched ratio, the best of his career... struck out multiple batters in 20 of 56 games; pitched more than 1.0 inning in 25 of 56 games...ranked fourth on Twins in games (56), setting single-season career-high...held left-handed hitters to a .243 average and right-handed hitters to a .294 average.

2016: Optioned from Twins spring training March 29 and began season with Triple-A Rochester...made just three starts for the Red Wings, posting a 1.72 ERA (15.2 IP, 3 ER) and was recalled April 23...went 1-2, 1.85 ERA (24.1 IP, 5 ER) in first four starts for Twins, including a career-high nine strikeouts May 8 at Chicago-AL (7.0 IP); struck out four batters in one inning (7th) in that start...tied season and career-high with nine strikeouts July 7 at Texas (6.0 IP)...optioned to Triple-A Rochester August 25...made two starts for the Red Wings and was recalled by Minnesota September 6...struck out struck out struck july 3 at Texas (6.0 IP)...optioned the Twins...held left-handed hitters to a .266 (74-for-278) batting average with the Twins while right-handers hit .337 (93-for-276)...led Twins in wins (9) and losses (12), second in strikeouts (114) and third in innings pitched (133.0)...had 6.16 run support average, the highest on the Twins staff and seventh in the AL (minimum 125.0 IP).

2015: Was Twins spring training invite and attended first career Twins spring training; reassigned to minor league camp March 15...began season with Double-A Chattanooga with 16.2-inning scoreless streak over first three starts, including 10 strikeouts (6.2 IP) in first start April 9 at Montgomery...named Southern League Pitcher of the Week and Twins minor league Player of the Week April 19, after making one start April 15 vs. Birmingham, pitching 7.0 shutout innings with two hits allowed, one walk and eight strikeouts...set minor league career-high with 12 strikeouts (7.0 IP) May 17 vs. Montgomery...went 2-2, 2.56 ERA (52.2 IP, 15 ER) with 12 walks and 54 strikeouts in eight starts and was promoted to Triple-A Rochester May 22; led Southern League in innings pitched and was second in strikeouts at time of promotion...named International League Pitcher of the Week June 30, making two starts for the Red Wings, going 2-0, 0.00 ERA (14.1 IP) with two walks and 10 strikeouts, including a 7.0-inning complete game June 28 vs. Charlotte...posted 33.2-inning scoreless streak June 17-July 9...contract selected by Minnesota August 3...made major league debut in a start August 5 at Toronto, allowing six runs on five hits in 2.0 innings pitched and was issued the loss...optioned back to Rochester August 6, then recalled August 14 when the Twins placed Phil Hughes on the disabled list...earned first major league win August 15 vs. Cleveland, pitching 6.0 shutout innings with one hit, five walks and seven strikeouts; carried a no-hitter into the sixth inning...went 3-0, 2.35 ERA (30.2 IP, 8 ER) with eight walks and 27 strikeouts in five September starts...tied for second most wins among AL rookies during the month... posted opponent batting averages of .157 (13-for-83) first time through the lineup, .257 (19-for-74) second time through and .368 (21-for-57) third time through...after first start, went 5-0, 2.25 ERA (50.0 IP, 14 ER) with 18 walks and 52 strikeouts in final nine starts...combined to go 12-9, 2.71 ERA (196.0 IP,

2014: Split season between Single-A Ft. Myers, Double-A New Britain and Triple-A Rochester...named Eastern League Pitcher of the Week July 28, going 2-0, 1.29 ERA (14.0 IP, 2 ER) with no walks and 16 strikeouts in two starts...placed on 7-day disabled list August 25 with an oblique injury, ending his season...combined to go 13-3, 3.67 ERA (149.2 IP, 61 ER) with 30 walks and 113 strikeouts in 25 starts between three levels combined...named 16th best prospect in Twins system by Baseball America entering 2015.

CAREER HIGHS IP: 8.0, 6/26/16 at NYY SO: 9, 2x, last 7/7/16 at TEX Walks: 5, 8/15/15 vs. CLE CG: - Low-Hit CG: --

Win-Streak: 5, 8/15-9/26/15



2013: Split season between Single-A Cedar Rapids and Single-A Ft. Myers...named Twins minor league Player of the Week April 12, going 1-0, 0.00 ERA (7.0 IP) with no walks and seven strikeouts in one start...named Midwest League Midseason All-Star...placed on 7-day disabled list August 16 with a right foot sprain; reinstated August 28...combined to post a 3.64 ERA (121.0 IP, 49 ER), 10th lowest in the Twins minor league system.

2012: Spent first professional season with Rookie Elizabethton and began season on 7-day disabled list with right shoulder impingement syndrome; reinstated July 6...struck out 27 and walked just two in 19.0 innings pitched.

PROFESSIONAL: Selected by Twins in fifth round of 2012 First-Year Player Draft; signed by scout Greg Runser.

						DUFF	EY'S	PIT	CHING	RECO	RD								
YEAR	CLUB	W-L	ERA	G	GS	CG	SH	SV	IP	H	R	ER	HR	НВ	BB	SO	WP	K/9	BAA
2012	Elizabethton	2-0	1.42	12	0	0	0	2	19.0	10	3	3	1	0	2	27	1	12.8	.154
2013	Cedar Rapids	3-2	2.78	9	9	0	0	0	58.1	49	19	18	5	1	6	47	0	7.3	.221
	Ft. Myers	4-5	4.45	15	9	0	0	0	62.2	67	37	31	3	4	17	44	4	6.3	.272
2014	Ft. Myers	3-0	2.82	4	4	0	0	0	22.1	22	8	7	0	0	5	13	0	5.2	.244
	New Britain	8-3	3.80	18	18	0	0	0	111.1	104	52	47	14	5	19	84	4	6.8	.248
	Rochester	2-0	3.94	3	3	0	0	0	16.0	16	7	7	3	1	6	16	0	9.0	.258
2015	Chattanooga	2-2	2.56	8	8	0	0	0	52.2	46	19	15	0	1	12	54	1	9.2	.236
	Rochester	5-6	2.53	14	14	1	1	0	85.1	73	32	24	1	1	18	68	3	7.2	.224
	MINNESOTA	5-1	3.10	10	10	0	0	0	58.0	56	20	20	4	0	20	53	1	8.2	.256
2016	Rochester	1-1	2.93	5	5	1	0	0	30.2	24	10	10	4	0	12	25	0	7.3	.212
	MINNESOTA	9-12	6.43	26	26	0	0	0	133.0	167	103	95	25	6	32	114	9	7.7	.301
2017	MINNESOTA	2-3	4.94	56	0	0	0	- 1	71.0	79	41	39	9	1	18	67	4	8.5	.275
2018	Rochester	4-4	2.90	31	0	0	0	3	59.0	48	24	19	5	2	20	63	3	9.6	.220
	MINNESOTA	2-2	7.20	19	- 1	0	0	0	25.0	26	22	20	6	1	4	19	2	6.8	.260
Minor	League Totals	34-23	3.15	119	70	2	1	5	517.1	459	211	181	36	15	117	441	16	7.7	.235
Major	League Totals	18-18	5.46	111	37	0	0	1	287.0	328	186	174	44	8	74	253	16	7.9	.283

		DUF	FEY'S CARE	ER FIELDING	RECORD			
POSITION	PCT	G	PO	Α	E	TC	DP	PB
Pitcher	.927	111	20	31	4	55	1	

		DUF	FEY'S	CAR	EER	BATT	ING R	ECOR	D							
BATTING	AVG	AB	R	Н	2B	3B	HR	RBI	SH	SF	HBP	BB	SO	SB	OBP	OPS
Career	000	1	0	0	0	0	0	0	201	0	0	0	-1	0	000	000

	TWINS ALL-T	IME LARGEST COME-FRO	JM-BEHIND VICTORIE	S
	DATE	OPPONENT	SCORE/DEFICIT	FINAL SCORE
7	5-10-00	Cleveland	1-8	10-9
6	5-9-64	Kansas City	1-7	10-8
6	8-5-77	Cleveland	1-7	14-10
6	6-26-79	Milwaukee	0-6	8-7
6	8-2-82	at California	0-6	9-7
6	9-11-87	at Cleveland	1-7	13-10
6	4-28-95	Baltimore	0-6	12-9
		Seattle		
6	9-23-98	Chicago-AL	0-6	7-6
6	4-17-99	at Cleveland	1-7	13-8
6	8-6-99	at Kansas City	1-7	9-8
6	4-5-00	Tampa Bay	1-7	10-7
6	5-2-02	Tampa Bay	0-6	7-6
6	7-15-02	Anaheim	1-7	10-8
6	5-4-08	Detroit	0-6	7-6
6	7-7-17	Baltimore	0-6	9-6
6	8-31-18	at Texas	0-6	10-7

RIGHT-HANDED PITCHER

H/W: 6-2/200 B/T: R/R Opening Day Age: 27 Born: 12/15/1991 in Slidell, LA Resides: Slidell, LA

Acquired: 2nd RD in 2013 MLB Draft M.L. Service: None Options Used: 0 of 3 Contract Status: Signed thru 2019

PERSONAL: Ryan Nelson Eades...Instagram: @r_eades37...attended Northshore High School in Slidell, LA...was a two-way player in high school and led Northshore to the state title as a junior in 2009...was 2008 and 2009 First-Team All-State and 2009 First-Team All-State and 2009 First-Team All-Southeast Region...did not pitch his senior season at Northshore due to surgery to repair a torn labrum but hit. 400 with six home runs and 39 RBI...hit .369 with six home runs and 53 RBI as a junior...named the top baseball prospect in the state of Louisiana in 2008 after tossing 55.1 innings and striking out 63 in his sophomore season...attended Louisiana State University where he went 8-1, 2.81 ERA (96.0 IP, 30 ER) with 30 walks and 77 strikeouts in 16 starts for Tigers in 2013 as a junior...was 17-5, 3.59 ERA (233.0 IP, 93 ER), 76 walks and 171 strikeouts in 51 career appearances (39 starts) over three seasons from 2011-13...named the 2011 Cape Cod League Pitcher of the Year as he posted a 3-0 mark and a 0.84 ERA in 32.1 innings with seven walks and 23 strikeouts...father, who passed away in 2004, played in the Cincinnati organization.

2018-

- * Started the season with Double-A Chattanooga.
- * Set season-high with seven strikeouts in just 4.0 innings pitched April 23 at Jackson.
- Promoted to Triple-A Rochester August 11 where he finished the season.
- Posted a 0.89 ERA (30.1 IP, 3 ER) with five walks, 34 strikeouts and a .198 opponent batting average in his final 15 games (eight games at Chattanooga and seven games at Rochester)
- Combined to go 4-3, 3.54 ERA (76.1 IP, 30 ER) with 22 walks and 88 strikeouts in 36 games (6 starts) between Chattanooga and Rochester... went 0-0. 0.45 ERA (20.0 IP. 1 ER) in six starts and 4-3. 4.63 ERA (56.1 IP. 29 ER) in 30 relief appearances.

2017: Began season with Double-A Chattanooga...transferred to Triple-A Rochester May 29...transferred back to Chattanooga June 6...on disabled list with a right lat strain June 10-27...named Southern League Pitcher of the Week July 2 after tossing 5.0 perfect innings with nine strikeouts over two relief appearances...pitched for Surprise in the Arizona Fall League going 2-0 with a 0.66 ERA (13.2 IP, 1 ER), three walks and 13 strikeouts in 10 appearances (1 start).

2016: Spent entire season with Double-A Chattanooga...went 6-4, 4.40 ERA (100.1 IP, 49 ER) in 19 starts and 0-1, 6.23 ERA (13.09 IP, 11 ER) in seven relief appearances...began season as starter until moving to bullpen in July and early August then finished the season in the Lookouts rotation.

2015: Spent entire season with Single-A Ft. Myers in the starting rotation...named Florida State League Midseason All-Star after going 4-1, 3.09 ERA (67.0 IP, 23 ER) in 11 starts before the break...tossed 1.0 inning earning a hold in the FSL All-Star Game...allowed just two runs and 11 hits in 15.1 IP (1.17 ERA) in his final three starts of the season before being placed on the disabled lists with an oblique injury...finished season with the sixth best ERA (3.11) in the Florida State League and 10th best ERA in the Twins minor league system.

2014: Spent second professional season with Single-A Cedar Rapids in the starting rotation...pitched a complete game shutout in his fifth start of the season April 12, a 6.0 inning outing allowing three hits and one walk while striking out six...nine of his 25 starts were quality, four of which he did not allow an earned run...went 3-0, 2.86 ERA (28.1 IP, 9 ER) in five appearances (4 starts) in August...led Kernels in appearances (26), starts (25), innings (133.0) and wins (10)...10 wins were tied for third most in the Midwest League.

2013: Spent first professional season with Rookie-Level Elizabethton, appearing in 10 games, posting a 4.60 ERA (15.2 IP, 8 ER) with 12 walks and 13 strikeouts

PROFESSIONAL: Selected by Minnesota in second round of 2013 First-Year Player Draft; signed by scout Greg Runser...originally selected by Colorado in the 19th round of the 2010 First-Year Player Draft.

						EAL	ES'	PITC	HING R	ECOR	D								
YEAR	CLUB	W-L	ERA	G	GS	CG	SH	SV	IP	Н	R	ER	HR	НВ	BB	SO	WP	K/9	BAA
2013	Elizabethton	0-0	4.60	10	0	0	0	0	15.2	13	9	8	0	2	12	13	3	7.5	.236
2014	Cedar Rapids	10-11	5.14	26	25	1	1	0	133.0	147	85	76	11	10	50	98	13	6.6	.285
2015	Ft. Myers	6-3	3.11	20	20	0	0	0	118.2	109	43	41	5	6	38	80	3	6.1	.250
2016	Chattanooga	6-5	4.61	26	19	0	0	0	113.1	112	63	58	4	5	44	91	7	7.2	.264
2017	Rochester	2-0	1.13	2	1	0	0	0	8.0	6	1	1	0	0	2	9	1	10.1	.207
	Chattanooga	4-3	3.63	28	8	0	0	0	79.1	59	33	32	3	2	31	58	2	6.6	.209
2018	Chattanooga	4-3	4.28	29	3	0	0	0	61.0	66	34	29	5	1	18	68	0	10.0	.276
	Rochester	0-0	0.59	7	3	0	0	0	15.1	13	2	1	0	1	4	20	0	11.7	.224
Minor	League Totals	32-25	4.07	148	79	8 1	1	0	544.1	525	270	246	28	27	199	427	31	7.2	.257



MITCH GARVER

CATCHER

H/W: 6-1/220 B/T: R/R Opening Day Age: 28 Born: V/15/1991 in Albuquerque, NM Resides: Albuquerque, NM Acquired: 9th RD, 2013 MLB Draft M.L. Service: I year, 45 days Options Used: I of 3 Contract Status: Signed thru 2019

PERSONAL: Mitchell Lynn Garver...Twitter: @MitchGarver...Instagram: @mgarver...2009 graduate of La Cueva (NM) High School...attended University of New Mexico for four years from 2010-13...hit .351 (284-for-809) with 66 doubles, 11 triples, 18 home runs, 167 RBI and 175 runs scored in 211 career games for Lobos...Honorable Mention catcher on 2013 Louisville Slugger/CollegeBaseballInsider.com team... participated in 2018-19 Twins Winter Caravan...came up wearing number 43, changed to 23 in 2018, then changed to 18, giving number 23 to Nelson Cruz.

2018

- Made Twins Opening Day roster and spent entire season with Twins, his first of career...was club's back-up catcher to Jason Castro.
- Became Twins number one catcher after Jason Castro was placed on disabled list May 5 (right knee meniscus tear)
- # Hit .316 (18-for-68) with four doubles, one triple, three home runs, 14 RBI, 10 walks and a .418 on-base percentage in 19 July games.
- Recorded first career walk-off hit July 30 vs. Cleveland, a one out double in the bottom of the ninth, giving the Twins a 5-4 win.
- Made first career pitching appearance August 6 at Cleveland, pitching 1.0 scoreless inning with one hit allowed
- # Had career-high seven-game hitting streak August 16-23.
- Tied career-high with four hits September 28 vs. Chicago-AL, including a career-high six RBI, two RBI short of the Twins record of eight (Glenn Adams in 1977 and Randy Bush in 1989).
- * Hit .293 (43-for-147) in 48 away games and .245 (38-for-155) in 54 home games.
- * Hit .288 (59-for-205) vs. right-handed pitching and .227 (22-for-97) vs. left-handed pitching.
- # Led Twins in games caught with 86 (75 starts)...fifth most for a rookie in club history and most since Matt Walbeck caught 95 in 1994.
- * Ranked seventh in the AL in catcher ERA (4.60).
- Ranked tied for sixth among AL rookies in doubles (19), ninth in games (103) and walks (29), 10th in hits (81).
- * Led all MLB rookie catchers in walks, second in games, hits, doubles, runs, RBI, and third in home runs.

3	AL ROOKIE LEADERS	
9	HITS IN 2018	
	1. Miguel Andújar, NYY	170
	2. Joey Wendle, TB	146
ĺ	3. Gleyber Torres, NYY	117
	4. Niko Goodrum, DET	109
	5. Daniel Palka, CWS	100
	6. Isiah Kiner-Falefa, TEX	93
1	Shohei Ohtani, LAA	93
	8. Ronald Guzmán, TEX	91
	9. Hunter Dozier, KC	83
	10. Mitch Garver, MIN	81

2017: Played in Twins spring training for third straight season; optioned to Triple-A Rochester on March 18...appeared in the outfield for the first time in his career on June 9 vs. Syracuse; made 14 starts in left field for the Red Wings. mit three home runs in one game July 9 vs. Syracuse, the first Red Wing to do so since ByungHo Park July 28, 2016...became first Red Wings catcher to be named an International League Postseason All-Star since Jose Morales in 2007...hit 14 home runs as a catcher for Rochester, the most for a Red Wing catcher since at least 1990...recalled from Rochester on August 18 and made major league debut the next night, striking out against Arizona's J.J. Hoover in a pinch-hitting appearance...collected first major league hit on August 20 vs. Arizona, an infield single to third base off Braden Shipley...first career three-hit game came August 30 vs. Chicago-AL, including a double, a triple and a walk...named catcher on the Twins Organizational All-Star team by MiLB.com...given 2017 Sherry Robertson Award as Twins Minor League Player of the Year.

2016: Was an invite to Twins spring training for second straight season; reassigned to minor league camp March 18 and began season with Double-A Chattanooga...placed on 7-day disabled list May 12 with concussion-like symptoms; reinstated May 25...named Southern League Midseason All-Star...

named Twins minor league Player of the Week July 9, hitting .455 (10-for-22) with four doubles, one home run, five RBI, seven runs scored and six walks in six games for the Lookouts...promoted to Triple-A Rochester August 9...combined to hit .270 (117-for-434) with 30 doubles, 12 home runs, 74 RBI, 50 runs scored and 50 walks in 117 games between Chattanooga and Rochester; caught 60 games and played 16 games at first base... added to Twins 40-man roster November 18...played 19 games for Surprise in the Arizona Fall League, hitting .229 (16-for-70) with four doubles, four home runs and 14 RBI...named to AFL's Top Prospect Team...named 17th best prospect in Twins system by Baseball America, entering 2017.

CAREER HIGHS

Hits: 4, 2x, last 9/28/18 vs. CWS RBI: 6, 9/28/18 vs. CWS

HR: 1, 7x, last 8/18/18 vs. DET GS: - -

SB: - -

Hit-Streak: 7, 8/16-23/18

7/30/18 vs. CLE (2B)





2015: Was an invite to Twins spring training; reassigned to minor league camp March 15 and spent entire season with Single-A Ft. Myers...hit .330 (29-for-88) with eight doubles and 10 RBI in 24 June games...hit safely in season-high 10 straight games August 5-15, hitting .400 (14-for-35) with three doubles, one triple, one home run, eight RBI and eight walks in that span...led Miracle in doubles (24), RBI (58), total bases (144) and walks (69), and ranked third in hits (106) and runs (46)...led Florida State League in walks (69) and ranked seventh in on-base percentage (.356)...hit .282 (37-for-131) against left-handed pitching and .228 (69-for-302) against right-handed pitching for the Miracle...played 77 games (75 starts) at catcher for the Miracle, 14 games at first base (all starts) and 34 games as designated hitter...played for Scottsdale in the Arizona Fall League, hitting .317 (13-for-41) with five doubles, one home run and nine RBI in 12 games.

TWINS ALL-TIME LEAD	ERS
GAMES CAUGHT AMONG RO	DKIES
1. Butch Wynegar, 1976	
2. Mark Salas, 1985	115
3. Matt Walbeck, 1994	95
4. Tim Laudner, 1982	93
5. Mitch Garver, 2018	86

2014: Spent entire season with Single-A Cedar Rapids...named Twins minor league Player of the Week April 11, hitting .400 (8-for-20) with three doubles, four home runs, six RBI, five walks and six runs scored in seven games...named Twins minor league Player of the Month for April, hitting. 321 (25-for-78) with seven doubles, five home runs, 16 RBI, 13 runs scored and 11 walks in 23 games... hit safely in season-high 10 straight games May 25-June 4, hitting. 436 (17-for-39) in that time... reached base safely via hit or walk in 28 straight games May 21-June 22, posting a .458 on-base percentage in that time...had first professional three-homer game July 21 vs. Ft. Wayne, including season-high five RBI...named Twins minor league Player of the Month for August, hitting. 308 (28-for-91) with nine doubles, one home run, 13 RBI and 20 walks in 26 August games...hit. 323 (31-for-96)

against left-handed pitching and .290 (97-for-334) against right-handed pitching...named Midwest League Postseason All-Star...ranked fourth in the Midwest League in batting average (.298)...named catcher on Midwest League All-Star Team by Baseball America...was named catcher on Twins MiLB.com organizational All-Star team.

2013: Began professional career with Rookie Elizabethton...led E-Twins in doubles (15) and tied for team lead in RBI (30)...tied for fourth in the Appalachian League in doubles.

PROFESSIONAL: Selected by Twins in ninth round of 2013 First-Year Player Draft; signed by scout Ted Williams.

						GAR	VER'S	BATT	ING	RECO	RD								
YEAR	CLUB	AVG	G	AB	R	н	2B	3B	HR	RBI	SH	SF	HBP	BB	SO	SB	CS	OBP	OPS
2013	Elizabethton	.243	56	202	16	49	15	2	2	30	1	1	2	19	31	0	0	.313	.679
2014	Cedar Rapids	.298	120	430	65	128	29	1	16	79	0	1	12	61	65	7	5	.399	.880
2015	Ft. Myers	.245	127	433	46	106	24	1	4	58	0	8	10	69	82	5	3	.356	.689
2016	Chattanooga	.257	95	358	44	92	25	0	11	66	0	5	1	43	86	1	3	.334	.753
	Rochester	.329	22	76	6	25	5	0	1	8	0	1	0	7	21	0	0	.381	.815
2017	Rochester	.291	88	320	56	93	29	0	17	45	0	1	1	50	85	2	0	.387	.928
	MINNESOTA	.196	23	46	5	9	1	3	0	3	0	0	0	6	15	0	0	.288	.646
2018	MINNESOTA	.268	103	302	38	81	19	2	7	45	1	1	2	29	72	0	0	.335	.749
Minor	League Totals	.271	508	1819	233	493	127	4	51	286	1	17	26	249	370	15	11	.364	.793
Major	League Totals	.259	126	348	43	90	20	5	7	48	1	- 1	2	35	87	0	0	.329	.734

	GARVER'S CAREER FIELDING RECORD											
POSITION	PCT	G	P0	A	E .	TC	DP	PB				
Catcher	.993	99	671	37	5	713	2	10				
First Base	.966	8	25	3	1	29	3	_				
Outfield	1.000	2	2	0	0	2	0	-				
Pitcher	-	1	0	0	0	0	0	-				
Totals	.992	110	698	40	6	744	5	10				

9						GARV	ER'S	PITC	HING F	ECOL	{D								
YEAR	CLUB	W-L	ERA	G	GS	CG	SH	SV	IP	Н	R	ER	HR	НВ	BB	SO	WP	K/9	BAA
2018	Minnesota	0-0	0.00	1	0	0	0	0	1.0	1	0	0	0	0	0	0	0	0.0	.250

ROOKIE QUALIFICATIONS

A player shall be considered a rookie unless, during a previous season, he had (a) exceeded 130 at-bats or 50 innings pitched in the major leagues; or (b) accumulated more than 45 days on the active roster of a major league club, or clubs, during the period of 25-man limit (excluding time in military service and time on the disabled list).



RIGHT-HANDED PITCHER

H/W: 6-6/216 B/T: R/R Opening Day Age: 31 Born: 10/23/1987 in Greenfield, IN Resides: Ft. Myers, FL Acquired: 1st RD (22nd overall), 2009 MLB Draft M.L. Service: 5 years, 39 days Options Used: 2 of 3 Contract Status: Signed thru 2019

PERSONAL: Kyle Benjamin Gibson...Twitter: @kgib44...wife Elizabeth (Straatmann)...daughter Hayden Leigh (3/6/14), son Mills (12/29/16)...2006 graduate of Greenfield-Central High School in Greenfield, IN...was a Louisville Slugger preseason All-American in 2006...named Hancock County Player of the Year...mamed Hoosier Heritage Conference Player of the Year...was a two-time Indianapolis Star All-East team selection... attended University of Missouri in Columbia, MO and was a communications major...went 28-10, 3.66 ERA (261.0 IP, 106 ER) with 61 walks, 304 strikeouts and seven complete games in 63 career games (25 starts) for the Tigers...participates annually in Twins Winter Caravan...is involved with Cheerful Givers, an association that supports helping children in need, providing gifts to disadvantaged children...annually hosts a fantasy football league to benefit various charities including the Twins Community Fund and Big League Impact...given 2017 Carl R. Pohlad Community Service Award, voted on by the Twins Community Fund Board of Directors...established a community ticket program that provides Twins tickets to Christian and inner-city youth groups...

IP: 9.0, 8/17/16 at ATL

S0: 10, 4/26/18 at NYY

Walks: 5, 5x, last 3/31/18 at BAL

CG: 2, last 8/17/16 at ATL

Low-Hit CG: 6, 9/8/15 at KC

Win-Streak: 7, 8/22/17-3/31/18

CAREER HIGHLIGHTS: Since the start of 2014 has induced 119 ground ball double plays, most in baseball... named 2018 Charles O. Johnson Award winner for Most Improved Twin, also Mike Augustin "Media Good

Guy" Award...had a 2.35 ground ball-per-fly ball ratio from 2014-15, which was third-best in the AL...was given the 2015 Joseph W. Haynes Award for Twins Pitcher of the Year as voted on by the Twin Cities Chapter of the BBWAA after leading the Twins in innings pitched (194.2), starts (32), strikeouts (145) and quality starts (17)...recorded double-digit win totals four times in career (13 in 2014, 11 in 2015, 12 in 2017 & 10 in 2018)... since start of 2014, leads Twins staff in innings pitched (876.0), strikeouts (656) and starts (149)...2010 recipient of Jim Rantz Award, given to Twins minor league Pitcher of the Year.

2018:

- * Made Twins Opening Day roster for fifth time in career and was club's number three starter March 31 at Baltimore.
- Started Twins Home Opener for second time (2016) in career on April 5 vs. Seattle, allowing two runs (1 earned) on seven hits in 4.1 innings pitched.
- * Set single-game career-high with 10 strikeouts April 26 at New York-AL, pitching 6.0 shutout innings with one hit allowed.
- Earned the win July 7 vs. Baltimore, his 21st career win at Target Field, passing Brian Duensing (20), becoming the winningest pitcher at Target Field at that time.
- Set season-high with 8.0 innings pitched twice: July 12 vs. Tampa Bay (W) and July 26 at Boston (W), throwing career-high 120 pitches vs. Red Sox.
- Won 50th career game August 11 at Detroit, allowing one run on seven hits in 7.0 innings pitched.
- Allowed three home runs August 22 at Chicago-AL (Engel, Anderson, Delmonico), tying a singlegame career-high (June 5, 2015 vs. MIL).
- Surpassed 900.0 career innings pitched September 3 at Houston.
- Went 3-2, 2.76 ERA (32.2 IP, 10 ER) with 11 walks and 26 strikeouts in five September starts...2.76 ERA ranked ninth best in AL.
- * Held right-handed hitters to a .215 average and left-handers to a .270 average.
- Set career-highs in innings pitched (196.2), strikeouts (179), ERA (3.62), quality starts (18) and strikeouts-per-9.0 IP (8.19).
- Ranked first on Twins innings pitched, ERA, and quality starts, tied for first in starts (32), and second in strikeouts.
- Was supported with 90 runs on the season for a run support average of 4.12, fourth lowest in the AL.
- Ranked tied for second in the AL in opponent ground into doubleplays (23).
- Finished with 32 starts; along with José Berríos (32) and Jake Odorizzi (32), they became the first trío of Twins with 30-plus starts in the same season since 2007 (Johan Santana 33, Carlos Silva 33, and Boof Bonser 30).
- Given the Charles O. Johnson Award for Most Improved Twin and the Mike Augustin "Media Good Guy" Award, both voted on by the Twin Cities Chapter of the BBWAA.

2017: Made Twins Opening Day roster for fourth time in career and was club's number three starter....went 0-4, 8.20 ERA (26.1 IP, 24 ER) in first six starts and was optioned to Triple-A Rochester May 4...made two starts for the Red Wings, going 0-2, 2.92 ERA (12.1 IP, 4 ER) and was recalled from Rochester May 22 (Phil Hughes, disabled list)...upon return from Rochester, went 12-6, 4.44 ERA (131.2 IP, 65 ER) in 23 starts from May 22 through the end of the season...optioned to Rochester for second time July 24 when the Twins acquired left-handed pitcher Jaime Garcia...recalled August 5...went 6-0, 2.92 ERA (49.1 IP, 16 ER) with 10 walks and 46 strikeouts in eight starts from August 22 through the end of the season, establishing a career high with an active six-game winning streak...ranked second on Twins staff in innings pitched (158.0) and starts (29), and third in wins (12) and strikeouts (121)...was supported with 138 runs, tied with Cleveland's Carlos Carrasco for the most in baseball...his 7.86 runs support average led baseball (minimum 150.0 IP)...induced 26 ground ball double plays, third-most in AL and fifth-most in baseball...given 2017 Carl R. Pohlad Community Service Award, voted on by the Twins Community Fund Board of Directors.

2016: Made third career Opening Day roster and was club's number two starter...placed on 15-day disabled list April 26 with a right shoulder strain; made three starts between Single-A Ft. Myers and Triple-A Rochester and was returned from rehab assignment and reinstated June 10... recorded first win of season June 28 at Chicago-AL, pitching 7.0 shutout innings, snapping five-game losing streak to start season...set season-high and tied career-high with 8.0 innings pitched July 22 at Boston, allowing just one run on two hits and earned the win; only run allowed was Mookie Betts' leadoff homer...pitched second career complete game August 17 at Atlanta, allowing three runs on eight hits with three walks and six strikeouts; made five plate appearances (0-for-4, walk, run), tying a Twins record and most for a Twins pitcher since Johan Santana June 19, 2007 at New York-NL...set season-high with eight strikeouts (6.1 IP) in final start September 29 at Kansas City...pitched 5.0-plus innings in 23 starts, 6.0-plus in 12 starts and 7.0-plus in five starts...held right-handed batters to a .273 (84-for-308) batting average and left-handed batters to a .326 (91-for-279) average...induced 21 ground ball double plays, tied for fifth most in the AL...ranked second on Twins staff in innings pitched (147.1), third in starts (25) and strikeouts (104), and tied for third in wins (6).

2015: Made second career Opening Day roster and was club's third starter...posted a 20.0-inning scoreless streak April 26-May 12, tied for 10th longest in AL in 2015...posted a 19.2-scoreless inning streak September 8-19, the 14th longest in the AL...was only pitcher in baseball to post multiple scoreless inning streaks of 19.2-or-longer...posted a 2.85 ERA (113.2 IP, 36 ER) in 18 starts pre-All-Star break, the fourth lowest ERA for a Twins starter since 1992 (minimum 80.0 innings pitched), trailing Francisco Liriano (1.83 in 2006), Johan Santana (2.75 in 2007) and Brad Radke (2.77 in 1998)...ranked fourth in baseball in groundball double plays induced (27) and ranked second on club, trailing Mike Pelfrey (29)... also ranked fourth in baseball in groundball-doubleplays-per-9.0 IP (1.25) and 10th in ground ball-per-fly ball ratio (2.37)...led Twins in innings pitched (194.2), starts (32), strikeouts (145), quality starts (17) and tied with Phil Hughes for most wins (11)...pitched 6.0-plus innings in 20 starts and 7.0-plus in 10 starts...given Joseph W. Haynes Award for Twins Pitcher of the Year as voted on by the Twin Cities Chapter of the BBWAA.

	MLB LEADERS	
	OPPONENT GIDP SINCE	2014
1.	Kyle Gibson	119
2.	Dallas Keuchel	114
3.	Martín Pérez	106
4.	Cole Hamels	97
	Mike Leake	

2014: Made first career Opening Day roster as the club's fifth starter...won each of first three starts becoming the first Twin since Livan Hernandez (2008) to make the Twins starting rotation and start the season with three straight victories...pitched 8.0 shutout innings April 17 vs. Toronto (Game 1), which lowered his ERA to 0.93...according to Elias Sports Bureau, since the original Washington Senators relocated to Minnesota in 1961, the only other Twins pitchers to win their first three starts of a season while posting an ERA below 1.00 were Bill Krueger in 1992 (0.75 ERA) and Francisco Liriano in 2006 (0.56 ERA)...recorded first major league hit in fourth career at-bat June 2 at Milwaukee, singling off Matt Garza...posted a 22.0 scoreless inning streak June 2-18, the fifth longest in club history for a starter (Elias); fifth longest for an AL starter in 2014...ranked second on Twins staff in

wins (13), starts (31), innings pitched (179.1) and third in strikeouts (107)...allowed just 12 home runs, tied for third fewest in the AL (minimum 170.0 innings pitched) and tied for sixth fewest in baseball...posted a 0.60 home run-per-9.0 innings pitched ratio, the seventh lowest in the AL...posted a ground ball percentage of 55.8%, the fifth highest in the AL...posted an ERA of 1.31 (96.0 IP, 14 ER) in his 13 wins and 8.10 ERA (83.1 IP, 75 ER) in his 12 losses...pitched 6.0-plus innings in 20 of his 31 starts and 7.0-plus in 13 starts.

2013: Pitched in Twins major league spring training for the first time in his career and was optioned March 14...named Twins minor league Pitcher of the Week May 12 after pitching a complete game shutout May 8 at Toledo, allowing four hits, with two walks and eight strikeouts, earning the win...recalled by Minnesota June 25...at the time of his promotion, ranked first among International League pitchers in shutouts (2), tied for third in wins (7) and strikeouts (79), fourth in innings pitched (92.2), sixth in WHIP (1.14), and eighth in ERA (3.01)...made major league debut June 29 vs. Kansas City, allowing two runs on eight hits in 6.0 innings pitched with no walks and five strikeouts, earning the win...according to Elias, the win and five strikeouts made him just the third Twin to win his major league debut while striking out five-or-more batters, the others being Bert Blyleven in 1970 at RFK Stadium against Washington and Darrell Jackson in 1978 at Metropolitan Stadium against Detroit, they each had seven strikeouts...with the win, he became the 10th Twin to win in his debut as starter, first since Anthony Swarzak May 23, 2009 vs. Milwaukee...named right-handed starter on MilB.com Twins organizational All-Star team.

2012: Made first start with GCL Twins July 10 vs. GCL Red Sox while on rehab assignment after recovering from "Tommy John" surgery on right elbow...pitched for Peoria Javelinas in the Arizona Fall League, going 3-2, 5.40 ERA (23.1 IP, 14 ER) with eight walks and 28 strikeouts in six starts...named Arizona Fall League Pitcher of the Week for Week 2, going 1-0, allowing six hits and one run with eight strikeouts and no walks in 5.0 innings...named to AFL by Baseball America...ranked fourth best prospect in the AFL by Baseball America...ranked fourth best prospect and best slider in the Twins system by Baseball America entering the 2013 season...added to the Twins 40-man roster in November.

2011: Named International League Pitcher of the Week May 23-29 after going 2-0, 1.42 ERA with 18 strikeouts in 12.2 innings...selected to the All-Star Futures Game at Chase Field in Arizona, tossing 1.1 innings while giving up two hits and no runs...placed on disabled list August 2 with an injury to right arm, ending his season...had "Tommy John" surgery on right elbow September 7...ranked eighth best prospect and best slider in the Twins minor league system by Baseball America entering the 2012 season.

2010: Named Twins minor league Player of the Week May 1 after going 1-0 with one run allowed, five hits, five walks and 10 strikeouts in two starts (14.0 IP)...also earned Florida State League Pitcher of the Week honors May 3...named Twins minor league Pitcher of the Month for May, going 5-0, 1.62 ERA (39.0 IP, 7 ER) with 10 walks and 35 strikeouts in six starts between Ft. Myers and New Britain...named to the Eastern League All-Star team, representing the Eastern Division, pitching 1.0 scoreless inning...disabled for remainder of season with a left ankle sprain August 26...recipient of ninth annual Jim Rantz Award, given to Twins minor league Pitcher of the Year...ranked top prospect, as well as best slider and betten the Twins organization by Baseball America's top 100 pre-2011 rankings...named to MiLB.com's 2010 Twins organizational All-Star team.

2009: Ranked third best prospect and best slider in the Twins system by Baseball America entering 2010...also ranked 61st on Baseball America's top 100 pre-2010 rankings.

AMATEUR CAREER: Named to the All-Big 12 honorable mention team in 2007 and 2008 and All-Big 12 First-Team in 2009 while playing at University of Missouri...tied school record for strikeouts in a season (131) in 2009...went 11-3, 3.21 ERA (106.2 IP, 38 ER) and tossed five complete games in 2009...named Baseball America All-American Second-Team in 2009...ranked third best prospect in Cape Cod League by Baseball America in summer of 2007...named Golden Spikes Award semifinalist in 2009...named to USA Baseball Collegiate national team following the 2008 season and led team in wins (5)...earned the win for USA in 1-0 victory over Japan in the 2007 FISU World Championships gold medal game.

PROFESSIONAL: Selected by Twins in first round (22nd overall) of 2009 First-Year Player Draft; signed by scout J.R. DiMercurio...originally selected by Phillies in 36th round of 2006 First-Year Player Draft, but did not sign.

						GIBS	ON'S	PIT	CHING	RECO	RD								
YEAR	CLUB	W-L	ERA	G	GS	CG	SH	SV	IP	Н	R	ER	HR	НВ	BB	SO	WP	K/9	BAA
2010	Ft. Myers	4-1	1.87	7	7	1	1	0	43.1	33	11	9	2	2	12	40	2	8.3	.213
	New Britain	7-5	3.68	16	16	1	0	0	93.0	91	39	38	5	4	22	77	3	7.5	.259
	Rochester	0-0	1.72	3	3	0	0	0	15.2	12	5	3	0	1	5	9	1	5.2	.214
2011	Rochester	3-8	4.81	18	18	0	0	0	95.1	109	57	51	11	1	27	91	5	8.6	.282
2012	GCL Twins	0-0	2.45	9	7	0	0	0	14.2	9	4	4	1	0	4	16	1	9.8	.176
	Ft. Myers	0-0	2.57	2	2	0	0	0	7.0	6	2	2	1	1	1	7	0	9.0	.231
	Rochester	0-2	9.45	2	2	0	0	0	6.2	11	7	7	1	0	1	10	0	13.5	.367
2013	Rochester	7-5	2.92	17	17	2	2	0	101.2	85	36	33	5	0	33	87	3	7.7	.227
	MINNESOTA	2-4	6.53	10	10	0	0	0	51.0	69	38	37	7	5	20	29	4	5.1	.327
2014	MINNESOTA	13-12	4.47	31	31	0	0	0	179.1	178	91	89	12	2	57	107	11	5.4	.258
2015	MINNESOTA	11-11	3.84	32	32	1	0	0	194.2	186	88	83	18	7	65	145	7	6.7	.252
2016	Ft. Myers	0-0	0.96	2	2	0	- 0	0	9.1	9	1	1	0	0	1	8	1	7.7	.273
	Rochester	1-0	1.50	1	1	0	0	0	6.0	7	2	1	0	0	3	2	0	3.0	.292
2016	MINNESOTA	6-11	5.07	25	25	1	0	0	147.1	175	89	83	20	4	55	104	9	6.4	.298
2017	Rochester	1-2	2.08	3	3	0	0	0	17.1	13	4	4	1	0	5	23	0	11.9	.206
	MINNESOTA	12-10	5.07	29	29	0	0	0	158.0	182	93	89	24	6	60	121	4	6.9	.292
2018	MINNESOTA	10-13	3.62	32	32	0	0	0	196.2	177	88	79	23	4	79	179	8	8.2	.241
Minor	League Totals	23-23	3.36	80	78	4	3	0	410.0	385	168	153	27	9	114	370	16	8.1	.248
Major	League Totals	54-61	4.47	159	159	2	0	0	927.0	967	487	460	104	28	336	685	43	6.7	.270

		GIB:	SON'S CARE	ER FIELDING	RECORD			
POSITION	PCT	G	PO	A	E	TC	DP	PB
Pitcher	.996	159	95	131	1801	227	14	000

		GIBS	SON'S	CAR	EER I	BATT	NG R	ECOR								
BATTING	AVG	AB	R	Н	2B	3B	HR	RBI	SH	SF	HBP	BB	SO	SB	OBP	OPS
Career	.222	18	3	4	0	0	0	0	0	0	0	1	9	0	.263	.485





STEPHEN GONSALVES

LEFT-HANDED PITCHER

H/W: 6-5/220 B/T: L/L Opening Day Age: 24 Born: 7/8/1994 in San Diego, CA Resides: San Marcos. CA Acquired: 4th RD, 2013 MLB Draft M.L. Service: 42 days Options Used: 1 of 3 Contract Status: Signed thru 2019

PERSONAL: Stephen William Gonsalves...Twitter: @TheSGonsalves...Instagram: @stephen_gonsalves1...2013 graduate of Cathedral Catholic High School in San Diego, CA...went 10-0 with 272 strikeouts in 66.0 innings in junior season...went 6-1, 2.19 ERA in nine starts as a senior...struck out 202 in 174.0 innings in four seasons in high school...pitched a complete game and struck out eight in the CIF San Diego Section Division III championship game in 2012...participated in 2018-19 Twins Winter Caravan.

2018:

- * Spent second career spring training with Twins and was optioned to Double-A Chattanooga March 13.
- Began season as Lookouts' number two starter, pitching 5.1 shutout innings with no hits allowed in season debut April 7 vs. Birmingham.
- Made four starts for Lookouts, going 3-0, 1.77 ERA (20.1 IP, 4 ER) and was promoted to Triple-A Rochester April 27 (Aaron Slegers recalled from Rochester to Minnesota).
- Named International League Pitcher of the Week May 6, going 2-0, 0.63 ERA (14.1 IP, 1 ER) with two walks, four hits allowed and 14 strikeouts in two starts for the Red Wings.
- Recorded a season-high 11 strikeouts in 5.1 innings May 18 vs. Pawtucket.
- * Made five starts in July, going 2-0, 0.88 ERA (30.2 IP, 3 ER) with nine walks and 24 strikeouts.
- Recalled by Minnesota August 19 (Ervin Santana DL).
- Made major league debut in a start August 20 vs. Chicago-AL, allowing four runs on six hits in 1.1 innings pitched...recorded first career strikeout, fanning José Abreu in the first inning.
- * Made four starts with the Twins prior to becoming a Primary Pitcher for three appearances.
- Earned first major league win September 19 at Detroit, pitching 6.0 shutout innings with one hit allowed as Primary Pitcher.
- Combined to go 14-5, 3.41 ERA (145.1 IP, 55 ER) with 87 walks and 136 strikeouts in 30 games (26 starts) between Minnesota, Rochester and Chattanooga.
- * Named Triple-A All-Star by Baseball America.

2017: Spent first career spring training with Twins and reassigned to minor league camp March 13; reported to Double-A Chattanooga...began season on 7-day disabled list with left rotator cuff strain; reinstated May 20...named Twins minor league Pitcher of the Month for June, going 4-1, 2.32 ERA (31.0 IP, 8 ER) in five starts for the Lookouts...ranked third on Chattanooga staff in wins (8), innings pitched (87.1) and strikeouts (96), despite pitching just three months there...promoted to Triple-A Rochester August 7...made five appearances (4 starts) for Red Wings in August where he finished the season...named left-handed starting pitcher on the Twins Organizational All-Star team by MiLB.com..ranked fourth best prospect and best changeup in Twins system by Baseball America, entering 2018...ranked 78th best prospect in baseball by MLB.com.

2016: Began season with Single-A Ft. Myers...named Twins minor league Pitcher of the Week April 23, making one start against Jupiter, allowing one run on two hits in 7.0 innings pitched with one walk and eight strikeouts...named Twins minor league Pitcher of the Month in April, going 2-1, 1.44 ERA (25.0 IP, 4 ER) in four starts for the Miracle...named Florida State League Midseason All-Star...promoted to Double-A Chattanooga June 22...named Southern League Pitcher of the Week August 21, making one start against Montgomery, pitching 6.0 shutout innings with no hits allowed, two walks and nine strikeouts, earning the win...named Southern League Player of the Month in August, going 4-0, 0.28 ERA (32.2 IP, 1 ER) with 11 walks, 37 strikeouts and one complete game in five starts for the Lookouts...also named Twins minor league Pitcher of the Month... named to Double-A All-Star team and overall Minor League All-Star team by Baseball America...named left-handed starting pitcher on the Twins Organizational All-Star team by MiLB.com...recipient of the Jim Rantz Award for minor league Pitcher of the Year, after combining to go 13-5, 2.06 ERA (140.0 IP, 32 ER) with 57 walks and 155 strikeouts in 24 starts for Ft. Myers and Chattanooga...played for Surprise in the Arizona Fall League, going 0-2, 8.31 ERA (8.2 IP, 8 ER) with four walks and seven strikeouts in four starts...named second best prospect and best changeup in Twins system by Baseball America, entering 2017.

2015: Began season with Single-A Cedar Rapids...named Midwest League Pitcher of the Week April 27 after pitching 7.0 innings, allowing one hit and one walk while striking out a career-high 11 on April 23...promoted to Single-A Ft. Myers June 4...pitched first career complete game August 18 vs. Charlotte, allowing one run on four hits in 7.0 innings...finished with second lowest ERA (2.01) in the Twins minor league system... finished second in the Twins minor leagues in wins (13) and strikeouts (132)...named Low Class-A All-Star and as ninth best prospect in the Twins system by Baseball America following the season...named left-handed starting pitcher on the Twins Organizational All-Star team by MiLB.com.

CAREER HIGHS IP: 6.0. 9/19/18 at DET

S0: 4, 2x, last 9/19/18 at DET
Walks: 4, 4x, last 9/27/18 vs. DET
CG: - -

Low-Hit CG: - -

Win-Streak: 2, 9/19-27/18



2014: Began season with Rookie-Elizabethton before being promoted to Single-A Cedar Rapids July 25...named Twins minor league Player of the Week August 15 after pitching a 7.0-inning shutout, allowing three hits, no walks with five strikeouts...named 14th best prospect in the Twins system by Baseball America entering 2015.

2013: Began professional career with GCL Twins allowing just one run in 14.1 innings...transferred to Rookie-Elizabethton August 4 and made three starts, striking out 21 and walking four...named the 13th best prospect in the Twins system by Baseball America entering 2014.

PROFESSIONAL: Selected by Twins in fourth round of 2013 First-Year Player Draft; signed by scout John Leavitt.

					G	ONS/	LVE	5' Pl	TCHINE	REC	ORD								
YEAR	CLUB	W-L	ERA	G	GS	CG	SH	SV	IP	H	R	ER	HR	НВ	BB	SO	WP	K/9	BAA
2013	GCL Twins	1-0	0.63	5	2	0	0	0	14.1	8	1	1	0	0	7	18	0	11.3	.163
	Elizabethton	1-1	1.29	3	3	0	0	0	14.0	10	2	2	0	0	4	21	2	13.5	.200
2014	Elizabethton	2-0	2.79	6	6	0	0	0	29.0	23	12	9	1	1	10	26	1	8.1	.225
	Cedar Rapids	2-3	3.19	8	8	0	0	0	36.2	31	17	13	1	2	11	44	1	10.8	.228
2015	Cedar Rapids	6-1	1.15	9	9	0	0	0	55.0	29	8	7	2	4	15	77	2	12.6	.154
	Ft. Myers	7-2	2.61	15	15	1	0	0	79.1	66	26	23	2	1	38	55	7	6.2	.225
2016	Ft. Myers	5-4	2.33	11	11	1	0	0	65.2	43	19	17	2	0	20	66	4	9.0	.188
	Chattanooga	8-1	1.82	13	13	1	0	0	74.1	43	17	15	1	4	37	89	5	10.8	.171
2017	Chattanooga	8-3	2.68	15	15	0	0	0	87.1	67	28	26	7	4	23	96	5	9.9	.207
	Rochester	1-2	5.56	- 5	4	0	0	0	22.2	27	14	14	4	0	8	22	0	8.7	.293
2018	Chattanooga	3-0	1.77	4	4	0	0	0	20.1	11	4	4	2	0	10	25	2	11.1	.167
	Rochester	9-3	2.96	19	18	0	0	0	100.1	65	33	33	6	6	55	95	4	8.5	.187
	MINNESOTA	2-2	6.57	7	4	0	0	0	24.2	28	22	18	2	1	22	16	2	5.8	.283
Minor	League Totals	53-20	2.46	113	108	3	0	0	599.0	423	181	164	28	22	238	634	33	9.5	.199
Major	League Totals	2-2	6.57	7	4	0	0	0	24.2	28	22	18	2	1	22	16	2	5.8	.283

		GONS!	LIVES' CARE	ER FIELDIN	G RECORD			
POSITION	PCT	G	P0	A	E	TC	DP	PB
Pitcher	1.000	7	2	3	0	5	0	

YEAR	CHAMPION	RECORD	TWINS FINISH
1994*	Chicago White Sox	67-46	Fourth place with a record of 53-60, 15.0 games back
1995	Cleveland Indians	100-44	Fifth place with a record of 56-88, 44.0 games back
1996	Cleveland Indians	78-84	Fourth place with a record of 78-84, 21.5 games back
1997	Cleveland Indians	86-75	Fourth place with a record of 68-94, 18.5 games back
1998	Cleveland Indians	89-73	Fourth place with a record of 70-92, 19.0 games back
1999	Cleveland Indians	97-65	Fifth place with a record of 63-97, 33.0 games back
2000	Chicago White Sox	95-67	Fifth place with a record of 69-93, 26.0 games back
2001	Cleveland Indians	91-71	Second place with a record of 85-77, 6.0 games back
2002	Minnesota Twins	94-67	Lost 4 games to 1 in the ALCS to the Anaheim Angels
2003	Minnesota Twins	90-72	Lost 3 games to 1 in the ALDS to the New York Yankees
2004	Minnesota Twins	92-70	Lost 3 games to 1 in the ALDS to the New York Yankees
2005	Chicago White Sox	99-63	Third place with a record of 83-79, 16.0 games back
2006	Minnesota Twins	96-66	Swept in three games in the ALDS by the Oakland Athletics
2007	Cleveland Indians	96-66	Third place with a record of 79-83, 17.0 games back
2008	Chicago White Sox	89-74	Second place with a record of 88-75, 1.0 game back
2009	Minnesota Twins	87-76	Swept in three games in the ALDS by the New York Yankees
2010	Minnesota Twins	94-68	Swept in three games in the ALDS by the New York Yankees
2011	Detroit Tigers	95-67	Fifth place with a record of 63-99, 32.0 games back
2012	Detroit Tigers	88-74	Fifth place with a record of 66-96, 22.0 games back
2013	Detroit Tigers	93-69	Fourth place with a record of 66-96, 27.0 games back
2014	Detroit Tigers	90-72	Fifth place with a record of 70-92, 20.0 games back
2015	Kansas City Royals	95-67	Second place with a record of 83-79, 12.0 games back
2016	Cleveland Indians	94-67	Fifth place with a record of 59-103, 35.5 games back
2017	Cleveland Indians	102-60	Second place with a record of 85-77 earning second Wild Card
2018	Cleveland Indians	91-71	Second place with a record of 78-84, 13.0 games back

INFIELDER

H/W: 6-0/I60 B/T: L/R Opening Day Age: 23 Born: 10/24/1995 in Avon Park, FL Resides: Winter Garden. FL Acquired: Ist RD (5th overall), 2014 MLB Draft M.L. Service: None Options Used: O of 3 Contract Status: Signed thru 2019

PERSONAL: Nicholas Chad Gordon...Twitter: @FlashGThe3rd...son, Jaxon (born in 2018)...2014 graduate of Olympia (FL) High School...hit .517 with 10 doubles, two triples, six home runs, 27 RBI and 13 stolen bases as a senior, and .505 with 15 doubles, six triples and 12 stolen bases as a junior...named Gatorade Florida Baseball Player of the Year in 2013 and '14 and named a Perfect Game All-American...rated as fifth best prospect in the 2014 draft by MLB.com...ranked as the sixth best prospect, and as having the best infield arm, in the 2014 draft by Baseball America...verbally committed to Florida State, but elected to play professional baseball...is the son of three-time All-Star right-handed pitcher Tom "Flash" Cordon and brother of current Mariners infielder/outfielder Dee Gordon...produces hip hop music in spare time, rapping under the alias G-Cinco (gcincomusic.com).

2018

- * Was an invite to Twins spring training, the second of his career; reassigned to minor league camp March 18.
- * Began season with Double-A Chattanooga and recorded a four-hit game in first game April 5 vs. Birmingham.
- Named Twins minor league player of the week May 12, hitting .385 (10-for-26) with three doubles, one home run and five RBI in seven games for the Lookouts.
- * Promoted to Triple-A Rochester May 22 where he finished the season.
- * Between both stops, played 103 games (102 starts) at shortstop and 36 games (35 starts) at second base.
- © Combined to hit .248 (135-for-544) with 23 doubles, seven triples, seven home runs, 49 RBI, 62 runs scored, 20 stolen bases and a .298 on-base percentage in 141 games between Chattanooga and Rochester.
- Led all of minor league baseball in games played (141), playing 99 with the Red Wings and 42 with the Lookouts...ranked third in at-bats (544).
- * Added to Twins 40-man roster November 20.

2017: Was an invite to first career Twins spring training; reassigned to minor league camp March 18; spent entire season with Double-A Chattanooga... named MiLB.com Southern League Player of the Month for May, hitting .294 (32-for-109) with 11 doubles, three triples, three home runs, 15 RBI and 14 walks in 27 games...named Southern League Midseason All-Star...named SiriusXM Futures Game All-Star, leading off and playing shortstop for the U.S. Team, going 1-for-3 with a run scored...set season-high and tied minor league career-high with five hits August 14 at Birmingham...named SL Postseason All-Star...hit .299 (119-for-398) vs. right-handed pitching and .174 (21-for-121) vs. left-handed pitching...ranked tied for second in all of Double-A baseball in triples (8) and fourth in at-bats (519)...ranked tied for first in SL in triples (8), third in hits (140) and runs (80), fourth in total bases (212), and tied for sixth in doubles (29)...ranked eighth best prospect in baseball by MIB.com.

2016: Spent entire season with Single-A Ft. Myers...named Twins minor league Player of the Week April 16, hitting .444 (12-for-27) with five doubles, one home run, four RBI, five runs scored and two stolen bases in six games for the Miracle...placed on 7-day disabled list May 4 with a concussion; reinstated May 11...hit .315 (108-for-343) against right-handed pitching and .220 (26-for-118) against left-handed pitching...led Miracle in hits (134), doubles (23), triples (6), RBI (52), total bases (178), runs (56), at-bats (461) and stolen bases (19)...ranked fourth in Florida State League in hits, tied for seventh in triples and 11th in total bases...played 103 games (102 starts) at shortstop for Miracle, two games (both starts) at second base and one game (1 start) at third base, committing 26 total errors...named Florida State League Mid- and Postseason All-Star..named shortstop on the Twins Organizational All-Star team by Mil.B..com...played in Arizona Fall League for Surprise, hitting .346 (28-for-81) with four doubles, two triples, seven RBI, eight walks and a .481 on-base percentage in 21 games...named to AFL Rising Stars Team and All-Prospect Team...named top prospect in Twins system by Baseball America, entering 2017.

2015: Spent entire season with Single-A Cedar Rapids...led Kernels in hits (133), runs (79), RBI (58) and doubles (23), and was second in stolen bases (25) and triples (7)...ranked second in Midwest League in runs scored (79)...finished with the fifth most stolen bases in the Twins system and sixth in batting average (.277)...ranked as the fourth best prospect in the Twins system best prospect in baseball Maerica, 91st by MLB.com and 62nd by BaseballProspect.com entering 2016...also ranked 53rd best prospect in baseball by Baseball America, 91st by MLB.com and 62nd by BaseballProspect.com entering 2016.

2014: Spent first professional season with Rookie-Elizabethton...selected to Appalachian League postseason All-Star team...finished with a .294 batting average, ranking fourth among Twins minor leaguers and eighth in the Twins organization...named sixth best prospect in the Twins system by Baseball America and the 33rd best prospect in baseball by MLB.com entering 2015.

PROFESSIONAL: Selected by Twins in first round (5th overall) of 2014 First-Year Player Draft; signed by scout Brett Dowdy.

						GORI	10N'S	BAH	ING I	RECO	RD								
YEAR	YEAR CLUB AVG G AB R H 2B 3B HR RBI SH SF HBP BB SO SB CS OBP OP:															OPS			
2014	Elizabethton	.294	57	235	46	69	6	4	1	28	0	4	5	11	45	- 11	7	.333	.699
2015	Cedar Rapids	.277	120	481	79	133	23	7	1	58	3	4	6	39	88	25	8	.336	.696
2016	Ft. Myers	.291	116	461	56	134	23	6	3	52	1	0	8	23	87	19	13	.335	.721
2017	Chattanooga	.270	122	519	80	140	29	8	9	66	0	2	4	53	134	13	7	.341	.749
2018	Chattanooga	.333	42	162	22	54	10	3	5	20	0	4	4	11	27	7	2	.381	.906
	Rochester	.212	99	382	40	81	13	4	2	29	1	1	3	23	82	13	3	.262	.544
Minor	League Totals	.273	556	2240	323	611	104	32	21	253	5	15	30	160	463	88	40	.328	.704



OUTFIELDER

H/W: 6-1/175 B/T: L/L Opening Day Age: 26 Born: 9/17/1992 in Staten Island, NY Resides: Staten Island. NY Acquired: 14th RD, 2013 MLB Draft M.L. Service: 67 days Options Used: 2 of 3 Contract Status: Signed thru 2019

PERSONAL: Zachary Thomas Granite...Twitter: @zgranite...Instagram: @zack_granite...2010 graduate of Tottenville High School in Staten Island, NY, the same high school as former Twins pitcher Jason Marquis... named captain for his junior and senior years...was two-time MVP and Advance All-Star...selected to First-Team All-City and chosen to play in the PSAL, CHSAA All-Star game...helped team to city championship his senior year with a .360 average, nine RBI and four triples...recorded a .436 average with three RBI, one home run and 14 runs during his junior season...played three seasons for Seton Hall from 2011-13, hitting .299 (189-for-633) with 23 doubles, 10 triples and 53 RBI in 156 career games...named 2013 All-Big East First Team, 2013 Rawlings/ABCA All-East Region Second Team and 2012 All-Big East Third Team...went back to Seton Hall in winter of 2016-17 to earn degree in Criminal Justice.

2018:

- Played for the Twins during spring training, the second of his career...optioned to Triple-A Rochester March 28 where he spent the entire season.
- Played in eight games for the Red Wings before being placed on the 7-day disabled list with a right shoulder contusion, an injury he originally suffered diving for a ball in spring training; reinstated May 10.
- # Hit just .218 (45-for-206) in 60 games from May 11-July 17.
- Placed back on 7-day disabled list July 18 with same right shoulder contusion ending his season.

Hits: 3, 7/22/17 vs. DET

RBI: 3, 9/23/17 at DET

HR: 1, 9/23/17 at DET

GS: -
SB: 1, 2x, last 7/22/17 vs. DET

Hit-Streak: 9, 7/19-29/17

WALK-DFF HITS

None

MULTI-HR GAMES

None

2017: Was an invite to Twins spring training (his first) before being optioned to Triple-A Rochester on March 18...missed roughly a month at the start of the season with a left oblique strain, then traveled to Single-A Ft. Myers for a five-game rehab stint...named Twins minor league Player of the Week June 17, hitting .526 (10-for-19) with five doubles, three RBI and six walks and five games...earned International League Player of the Month honors in June, batting .470 with 55 hits, 16 extra-base hits, 23 runs, 78 total bases and a 1.193 OPS while reaching base safely in all 29 games he played; also named Twins minor league Player of the Month for June...recalled on July 8 by the Twins and made his major league debut on the same day; recorded first major league hit on July 14 at Houston with a double off Charlie Morton...optioned back to Rochester August 5; rejoined the major league club August 24...named International League Postseason All-Star, becoming the first Red Wings outfielder to earn the honor since Jason Kubel in 2004...hit first major league home run September 23 at Detroit off Blaine Hardy after pinch-running earlier in the eighth inning, becoming the first player in Twins history to pinch-run and homer in the same inning and the first in baseball since Boston's Darren Lewis in 2001...named outfielder on the Twins Organizational All-Star team by MiLB.com.

2016: Spent entire season with Double-A Chattanooga, his first at that level...named Twins minor league Player of the Week August 27, hitting .357 (10-for-28) with two doubles, two RBI, six runs scored and six stolen bases in seven games...recorded at least one stolen base in 41 of 127 games and multiple stolen bases in 11 games, including season-high of four April 20 at Missipin...played 108 games (107 starts) in centerfield and 18 (all starts) in leftfield...led Lookouts in stolen bases (56), hits (155), runs (86), games (127), triples (8) and total bases (201)...ranked tied for first in all of minor league baseball in stolen bases (56)...went 56-for-70 in steal attempts (80%)...named Southern League Postseason All-Star...named outfielder on the Twins Organizational All-Star team by MiLB.com...given Sherry Robertson Award as Twins minor league Player of the Year...added to Twins 40-man roster November 18...named 18th best prospect, fastest baserunner and best defensive outfielder in Twins system by Baseball America, entering 2017.

2015: Began season with Single-A Cedar Rapids...named Twins minor league Player of the Month for April after hitting .358 (27-for-67) with five doubles, five RBI and 17 runs scored for the Kernels...transferred to Single-A Ft. Myers May 1...had 28 stolen bases on the season, which were fourth most among all Twins minor leaguers...his .266 combined batting average was the ninth best in the Twins system.

2014: Began season with Single-A Cedar Rapids...made three stints on the 7-day disabled list: April 7-June 14 after diving for a ball, July 5-August 1, making a rehab assignment with GCL Twins; and was placed on the 7-day disabled list for the remainder of the season, appearing in four games.

2013: Led Rookie-Elizabethton in at-bats (242), runs (39), hits (69), walks (29) and stolen bases (14)...led Appalachian League in at-bats, was tied for third in hits and stolen bases, tied for fourth in games played (61) and was fifth in runs...named to the Appalachian League Postseason All-Star team.

PROFESSIONAL: Selected by Twins in 14th round of 2013 First-Year Player Draft; signed by scout John Wilson.

						GRAN	ITE'S	BAT	TING	RECO	RD								
YEAR	CLUB	AVG	G	AB	R	Н	2B	3B	HR	RBI	SH	SF	HBP	BB	SO	SB	CS	OBP	OPS
2013	Elizabethton	.285	61	242	39	69	4	5	0	24	2	3	2	29	25	14	7	.362	.705
2014	Cedar Rapids	.291	21	79	9	23	2	2	0	2	1	1	0	4	8	1	4	.321	.688
	GCL Twins	.214	4	14	4	3	0	0	0	0	0	0	0	2	4	3	0	.313	.527
2015	Cedar Rapids	.358	19	67	17	24	5	1	0	5	3	0	1	12	6	7	1	.463	.926
	Ft. Myers	.249	105	381	59	95	10	4	1	26	11	3	5	41	63	21	12	.328	.632
2016	Chattanooga	.295	127	526	86	155	18	8	4	52	8	5	3	42	43	56	14	.347	.729
2017	Rochester	.338	71	284	46	96	16	4	5	29	4	0	1	24	34	15	6	.392	.867
	Ft. Myers	.368	5	19	2	7	1	1	0	1	0	0	0	2	2	3	0	.429	.955
	MINNESOTA	.237	40	93	14	22	2	0	1	13	1	- 1	0	12	9	2	2	.321	.611
2018	Rochester	.211	68	237	28	50	8	0	0	4	1	1	2	22	28	9	4	.282	.527
Minor	League Totals	.282	481	1849	290	522	64	25	10	143	30	13	14	178	213	129	48	.348	.708
Major	League Totals	.237	40	93	14	22	2	0	1	13	- 1	- 1	0	12	9	2	2	.321	.611

		GRA	NITE'S CARE	ER FIELDING	RECORD			
POSITION	PCT	G	PO	A	E	TC	DP	PB
Outfield	.986	32	71	1	1	73	0	-

					GRAN	ITE'	WIL	.D CA	RD G	AME	RECO	RD .							
YEAR	OPPONENT	AVG	G	AB	R	Н	2B	3B	HR	RBI	SH	SF	HBP	BB	SO	SB	CS	OBP	OPS
2017	New York-AL	.500	1	2	0	1	0	0	0	0	0	0	0	0	0	0	0	.500	1.000

		TWINS L	ONGEST GAME!	S BY INNING		
DATE	OPPONENT	INN	TIME	SCORE	WINNER	LOSER
8-31-93	Cleveland	22	6:17	5-4	Merriman	Grimsley
5-12-72	Milwaukee	22	5:47	3-4	Colborn	Blyleven
8-9-67	Washington	20	5:40	7-9	Baldwin	Roland
8-25-76	at New York-AL	19	5:27	4-5	Jackson	Burgmeier
7-26-67	at New York-AL	18	4:35	3-2	Worthington	Tillotson
7-19-69	at Seattle	18	5:41	11-7	Perry	Gelnar
9-6-69	at Oakland	18	5:17	8-6	Kaat	Lauzerique
8-8-04	Oakland	18	4:57	5-6	Hammond	Mulholland
4-9-69	at Kansas City	17	4:32	3-4	Burgmeier	Miller
8-28-76	at Cleveland	17	4:55	3-4	Buskey	Hughes
9-17-77	at Texas	17	5:12	4-5	Barker	Carrithers
5-7-95	at Cleveland	17	6:36	9-10	Poole	Guthrie
7-25-69	at Cleveland	16	4:26	4-2	Perranoski	Paul
7-12-75	at New York-AL	16	5:11	7-8	Martinez	Burgmeier
4-20-82	at Oakland	16	5:03	3-4	Beard	Castillo
6-11-86	Texas	16	4:32	2-6	Williams	Jackson
5-4-04	at Seattle	16	4:48	3-4	Villone	Greisinger
8-15-05	at Chicago-AL	16	5:09	9-4	Romero	Adams
7-3-09	Detroit	16	5:07	9-11	Dolsi	Dickey
4-24-16	at Washington	16	5:56	5-6	Perez	Tonkin
4-18-18	Cleveland	16	5:13	2-1	Busenitz	Tomlin



H/W: 6-2/200 B/T: R/R Opening Day Age: 31 Born: 7/27/1987 in Roseville, CA Resides: Newcastle. CA Acquired: Signed as minor league free agent, II/29/IB M.L. Service: IIO days Options Used: 3 of 3 Contract Status: Signed thru 2019

PERSONAL: Preston Blake Guilmet (pronounced GIL-met)...Twitter: @Pguilmet11...played high school baseball at Oakmont (CA) High School...played college baseball at the University of Arizona...named 2007 Pac-10 Pitcher of the Year his sophomore season at Arizona...also earned first-team All-American by Collegiate Baseball and Baseball America.

2018-

- * Began season with Triple-A Memphis (St. Louis).
- 4 18 of his 21 appearances at Memphis were scoreless, posting a 0.93 ERA (29.0 IP, 3 ER) with just five walks and 35 strikeouts.
- Selected by the Cardinals June 5, pitching in two games before being designated for release or assignment June 7.
- Claimed off waivers by Toronto June 9, pitching in six games before being designated for release or assignment again July 4; cleared waivers and reported to Triple-A Buffalo.
- Pitched in just three games for the Bisons, spent two different stints on the 7-day disabled list in most of July and all of August with a left shin contusion, followed by right elbow impingement.
- © Combined to go 0-1, 11.70 ERA (10.0 IP, 13 ER) in eight games at the major league level between St. Louis and Toronto.

2017: Pitched for the Yakult Swallows of the Japanese Central League...made 28 appearances with four games started and posted a 1.17 WHIP with a 9.38 strikeouts/9 IP rate.

2016: Made a career-high 65 appearances for Triples-A Toledo (Detroit) in his first season in the Tigers organization...tied for the International League lead in appearances (65) with Pedro Beato (Norfolk) which also tied for the overall Minor League lead...led all International League relief pitchers with 1.19 BB/(IP ratio, while ranking in the top five in strikeouts/9 IP (10.80, 2nd) and fewest baserunners/9 IP (11.20, 4th).

2015: Was at one part a member of the Blue Jays, Rays, Dodgers and Brewers organizations making stops for six different clubs but just two stops in the major leagues with only Tampa Bay and Milwaukee...appeared in 44 games between the minors and majors...recorded four saves and posted a 2.15 ERA and 1.01 WHIP in 39 appearances in the minor leagues, while surrendering only one home run to 201 total batters faced.

2014: Acquired by Baltimore on April 7 after being designated for assignment by Cleveland on March 30, before a trade was finalized for infielder Torsten Boss...began the season in Triple-A Norfolk, but was recalled to Baltimore on May 12, making his Orioles debut that night vs. Detroit with 1.0 scoreless inning...was recalled to Baltimore five times during the season before being optioned July 31 to finish the season.

2013: Made his major league debut for Cleveland vs. Toronto on July 10...struck out Munenori Kawasaki swinging for his first strikeout in his first batter faced...ranked tied for third among the International League leaders with 20 saves and fourth with 34 games finished...led International League relief pitchers with 1.68 walks/9 IP and 7.97 baserunners/9.0 IP...named an Indians organizational All-Star by MiLB.com.

2012: Placed on 7-day disabled list (lower back strain) from May 2-16...tied for the Eastern League lead in saves with 24 while making 50 appearances for Double-A Akron (Cleveland)...led the league in games finished with 39 and second in appearances...selected to the Eastern League Postseason All-Star team...named an Indians organizational All-Star by Mil.B.com.

2011: Led the Carolina League in saves (35), appearances (52), games finished (48) while pitching for Single-A Kinston (Cleveland)...also led in fewest BB/9 IP (1.54) and fewest baserunners/9 IP (8.33)...ranked third among Carolina League relief pitchers in opponent batting average (.202) and strikeouts/9 IP (9.26)...selected to the Carolina League Mid-Season and Post Season All-Star teams...named Carolina League Pitcher of the Week August 15-21, pitching 4.0 scoreless relief appearance (5.0 IP) with three saves...pitched for Phoenix in the Arizona Fall League (0-0, 6.43 ERA, 14 IP, 10 K) and was selected to participate in the AFL Rising Stars All-Star Games

2010: Pitched entire season with Single-A Lake County (Cleveland)...did not allow a run in his first nine appearances of the season, covering 12.2 innings with 18 strikeouts and five saves during the stretch.

2009: Went 6-6, 4.09 ERA (70.1 IP, 32 ER) with 16 walks and 62 strikeouts in 15 starts for Single-A Mahoning Valley (Cleveland).

PROFESSIONAL: Selected by Cleveland in the ninth round of the 2009 First-Year Player Draft...originally selected by Oakland in the 22nd round of the 2008 First-Year Player Draft...has pitched in eight organizations: Cleveland (2009-13), Baltimore (2014), Milwaukee (2015), Tampa Bay (2015), Toronto (2015, '18), Los Angeles-NL (2015), Detroit (2016) and St. Louis (2018).

CAREER HIGHS

IP: 2.2, 8/8/13 vs. DET

SO: 3, 2x, last 6/6/18 vs. MIA

Walks: 2, 2x, last 6/19/18 vs. ATL

CG: --

Low-Hit CG: - -Win-Streak: - -



						GUILI	ÆT'	S PI1	CHINE	REC	ORD								
YEAR	CLUB	W-L	ERA	G	GS	CG	SH	SV	IP	Н	R	ER	HR	НВ	BB	SO	WP	K/9	BAA
2009	Mahoning Valley	6-6	4.09	15	15	0	0	0	70.1	70	41	32	8	2	16	62	5	7.9	.255
2010	Lake County	4-1	2.25	30	0	0	0	11	52.0	35	13	13	3	2	10	79	3	13.7	.188
2011	Kinston	1-1	2.16	52	0	0	0	35	58.1	43	14	14	4	0	11	60	3	9.3	.202
2012	Akron	2-2	2.39	50	0	0	0	24	52.2	41	14	14	4	0	13	51	4	8.7	.211
2013	Columbus	5-4	1.68	49	0	0	0	20	64.1	43	19	12	4	0	14	72	2	10.1	.182
il or	CLEVELAND	0-0	10.13	4	0	0	0	0	5.1	8	6	6	0	0	3	- 1	0	1.7	.320
2014	Norfolk	4-2	3.91	40	0	0	0	10	48.1	42	25	21	6	0	10	54	4	10.1	.227
	BALTIMORE	0-1	5.23	10	0	0	0	0	10.1	8	6	6	2	0	2	12	- 1	10.5	.200
2015	Buffalo	0-0	1.26	10	0	0	0	0	14.1	10	2	2	0	0	3	12	0	7.5	.196
	Durham	0-0	2.40	13	0	0	0	3	15.0	14	4	4	1	0	6	16	0	9.6	.327
	Oklahoma City	0-0	3.00	3	0	0	0	0	3.0	2	1	- 1	0	0	1	4	0	12.0	.182
	TAMPA BAY	0-0	5.06	3	0	0	0	0	5.1	5	3	3	1	0	2	5	0	8.4	.250
	Colorado Springs	2-2	2.50	13	0	0	0	1	18.0	11	5	5	0	0	4	14	2	7.0	.183
	MILWAUKEE	0-0	27.00	2	0	0	0	0	2.0	4	6	6	1	0	2	- 1	0	4.5	.444
2016	Toledo	3-3	2.77	65	0	0	0	0	68.1	71	28	21	4	2	12	82	4	10.8	.270
2018	Memphis	0-0	0.93	21	0	0	0	11	29.0	9	4	3	3	0	5	35	1	10.9	.098
	ST. LOUIS	0-1	22.50	2	0	0	0	0	2.0	7	5	5	2	0	0	3	1	13.5	.583
	Buffalo	0-0	5.79	3	0	0	0	0	4.2	7	3	3	2	0	1	2	- 1	3.9	.368
	TORONTO	0-0	9.00	6	0	0	0	0	8.0	11	8	8	4	0	4	5	0	5.6	.324
Minor	League Totals	27-21	2.62	364	15	0	0	115	498.1	398	173	145	39	6	106	543	29	9.8	.216
Ameri	can League Totals	0-1	7.14	23	0	0	0	0	29.0	32	23	23	7	0	11	23	1	7.1	.269
Natio	nal League Totals	0-1	24.75	4	0	0	0	0	4.0	- 11	- 11	11	3	0	2	4	1	9.0	.524
Major	League Totals	0-2	9.27	27	0	0	0	0	33.0	43	34	34	10	0	13	27	2	7.4	.307

		GUII	MET'S CAR	EER FIELDING	RECORD			
POSITION	PCT	G	PO	A	E	TC	DP	PB
Pitcher	1.000	27	1	4	0	5	0	

PRONUNCIATION GUIDE

EHIRE ADRIANZA	AY-ray ah-dree-AHN-zuh
ARRAEZ	ah-rah-yez
ASTUDILLO	ah-stu-DEE-oh
BERRIOS	ba-REE-ohs
CESAR	SAY-zahr
CRON	CROAN
CRUZ	CR00Z
DE JONG	dee-YUNG
DIAZ	DEE-az
DUFFEY	DUFF-ee
GONSALVES	gon-SAWL-vess
GUILMET	GIL-met
LITTELL	lah-TELL
ADALBERTO MEJIA	add-al-BARE-toe meh-HEE-uh

MORIN	mohr-in
ODORIZZI	oh-duh-RIZZ-ee
PINEDA	peh-NAY-duh
	ray-lee
RORTVEDT	RORT-vet
ROSALES	row-SAW-less
ROSARIO	row-SAH-ree-oh
ROWSON	RAUH-son
SANO	sa-NO
SCH00P	scope
TOMAS TELIS	tow-MAWS tell-eez
TORREYES	tow-RAY-ess
VASQUEZ	VAHZ-kez
LAMONTE (WADE)	lah-MONT

H/W: 6-3/215 B/T: R/R Opening Day Age: 30 Born: 3/27/1989 in Nashville, TN Resides: Clarksville. TN Acquired: Signed as free agent, 1/31/2018 M.L. Service: None Options Used: 0 of 3 Contract Status: Signed thru 2019

PERSONAL: Ryne Richard Harper...Twitter: @ryneharp...graduated from Clarksville (TN) High School in 2007...played four seasons at Austin Peay State University, where he was named to OVC Commissioner's Honor Roll in 2007-08 and 2009-10...named to Dean's List in Fall 2007, Fall 2008, Spring 2010 and Fall 2010...also named to Athletic Director's Honor Roll in Fall 2007, Spring 2008, Fall 2009, Spring 2010 and Fall 2010...both father and younger brother played baseball at Austin Peay.

2018-

- * Spent first season in Twins organization after signing minor league contract January 31.
- Began season with Double-A Chattanooga and split the first month with the Lookouts and Triple-A Rochester, making four appearances at each spot during the month.
- Posted a 2.34 ERA (34.2 IP, 9 ER) with four saves in 20 games from early May-late July at Chattanooga before being promoted back to Rochester where he finished the season.
- * Named Southern League Midseason All-Star with Lookouts.
- © Combined to go 1-5, (65.0 IP, 26 ER) with 10 walks, 86 strikeouts and six saves in 38 games between Chattanooga and Rochester...held left-handed batters to a .181 average and right-handers to a .294 average.

2017: Signed with Seattle in the offseason...spent most of the season with Triple-A Tacoma and four games for Double-A Arkansas in late August...13 of first 16 appearances for the Rainiers were scoreless, posting a 1.80 ERA (20.0 IP, 4 ER) in those games...held left-handed batters to a .179 average and right-handed batters to a .257 average.

2016: Signed by Arizona in offseason, spent the year with Double-A Jackson...made 42 relief appearances for the Generals...among Southern League relievers, led the league in strikeouts-per-9.0 innings (12.57) and fewest baserunners-per-9.0-innings (10.46)...also ranked among Southern League pitchers in appearances (13th with 42), strikeouts (14th with 95) and saves (T18th with 6)...averaged 12.57 strikeouts per 9.0 innings.

2015: Made 23 of 24 appearances with Double-A Mississippi (Atlanta), posting a 1.87 ERA with 40 strikeouts in 33.2 innings...also appeared in one game with the Single-A Rome...pitched for the Caneros de los Mochis in the Mexican Winter League.

2014: Had career-high 48 appearances and 76.2 innings with Double-A Mississippi (Atlanta), was 9-5 with a 2.58 ERA...played for the Peoria Javelinas of the Arizona Fall League and went 2-0 with a 3.97 ERA in 11.1 innings...at Mississippi, established career-highs in wins (9), games (48), innings (76.2) and strikeouts (93).

2013: In first season with Double-A Mississippi (Atlanta), posted a career-high 15 saves with a 1.79 ERA...led M-Braves pitchers in games (41)... selected as Mississippi's Pitcher of the Month in August after posting a 2.08 ERA (13.0 IP, 3 ERA) in 12 games, recording five saves.

2012: Split season between Single-A Rome and Single-A Lynchburg (Atlanta)...combined, posted an average of 11.68 -strikeout--per-9.0-innings (90 K's, 69.1 IP)...tossed 17.2 scoreless inning over 10 relief appearances August 5-September 1 with Lynchburg.

2011: Made professional debut with GCL Braves...promoted to Rookie-Danville, where he posted a 0.83 ERA in 21.1 innings...earned Appalachian League Pitcher of the Week Honors for the week ending August 21, going 1-0 with 6.1 scoreless innings and six strikeouts in two games.

PROFESSIONAL: Originally selected by Atlanta in the 37th round of the 2011 First-Year Player Draft.

						HAR	PER'	S PL	AYING	RECO	RD								
YEAR	CLUB	W-L	ERA	G	GS	CG	SHO	SV	IP	Н	R	ER	HR	НВ	BB	SO	WP	K/9	BAA
2011	Danville	2-0	0.83	11	0	0	0	1	21.2	12	2	2	1	0	4	26	1	10.8	.164
	GCL Braves	1-0	0.00	6	0	0	0	2	8.2	3	0	0	0	0	2	11	0	11.4	.107
2012	Lynchburg	2-1	1.83	27	0	0	0	0	44.1	40	9	9	0	1	13	49	4	9.9	.244
	Rome	0-2	4.32	15	0	0	0	5	25.0	30	12	12	5	2	7	41	4	14.8	.294
2013	Mississippi	6-3	1.79	41	0	0	0	11	55.1	47	17	11	3	3	18	54	1	8.8	.223
2014	Mississippi	9-5	2.58	48	0	0	0	1	76.2	69	24	22	5	2	24	93	6	10.9	.242
2015	Mississippi	0-1	1.87	23	0	0	0	0	33.2	22	8	7	1	1	11	40	5	10.7	.186
	Rome	0-0	5.40	1	0	0	0	0	1.2	2	1	1	0	0	0	3	1	16.2	.286
2016	Jackson	4-5	2.51	42	0	0	0	6	68.0	52	23	19	2	2	25	95	2	12.6	.212
2017	Tacoma	3-2	3.88	37	0	0	0	3	46.1	42	21	20	5	1	21	45	0	8.7	.243
	Arkansas	1-0	0.00	4	0	0	0	0	7.1	2	0	0	0	0	0	10	0	12.3	.083
2018	Chattanooga	1-2	2.54	24	0	0	0	6	39.0	35	18	11	0	1	5	51	3	11.8	.241
	Rochester	0-3	5.19	14	0	0	0	0	26.0	26	16	15	2	1	5	35	0	12.1	.252
Minor	League Totals	29-24	2.56	293	0	0	0	35	453.2	382	151	1129	24	14	135	553	27	11.0	.228



H/W: 6-2/211 B/T: R/R Opening Day Age: 2B Born: 12/15/1990 in Mountain View, CA Resides: San Jose, CA Acquired: 22nd RD, 2014 MLB Draft M.L. Service: I year, IOI days Options Used: 0 of 3 Contract Status: Signed thru 2019

PERSONAL: Trevor Sean Hildenberger...Twitter: @t_hildy...Instagram: @t_hildy...2009 graduate of Archbishop Mitty (CA) High School..tied a Cal-Berkeley single-season record with 10 saves as a senior in 2014, going 3-3, 2.83 ERA with 48 strikeouts and 11 walks in 47.2 innings...honorable mention All-Pac-12 and honorable mention Pac-12 All-Academic...picked up 10th save in last collegiate game, throwing 3.0 innings with one hit and three strikeouts May 24 at Oregon...ended career with 12 saves, ninth on the all-time Cal list...finished 8-6 as a senior with 60 strikeouts and a 3.79 ERA...was a member of the Milwaukee Brewers 2008 Area Code Team...participated in 2017-18 and '18-19 Twins Winter Caravan...is a San Francisco 49ers and San Jose Sharks fan.

2018:

- * Made Twins Opening Day roster for first time in career.
- Posted 18.0 consecutive scoreless innings from May 23-June 28, second-longest for a Twin on the season (Taylor Rogers - 26.0).
- Did not allow a home run in 24 consecutive appearances from May 23-July 21 (25.2 IP).
- © Got majority of save opportunities after Twins traded Fernando Rodney August 9...went 7-for-9 in save situations from that point forward... seven saves from August 1 to end of season ranked tied for 10th in AL.
- * Posted a 4.24 ERA (40.1 IP, 19 ER) in 40 home games and 6.89 ERA (32.2 IP, 25 ER) in 33 away games.
- Held left-handed hitters to a .255 average and right-handers to a .269 average.
- * Led club in games (73) and tied with Taylor Rogers for first in holds (18).
- Tied for fourth in the AL in games (73).



2017: Began season with Triple-A Rochester...appeared in 21 games overall for the Red Wings, going 1-0, 1.54 ERA (23.1 IP, 4 ER) with five saves in final 15 games from May 3-June 21...contract selected by Minnesota June 23 (Alex Wimmers, designated)...made major league debut June 23 at Cleveland, pitching 1.0 scoreless inning, striking out the first batter he faced (Roberto Pérez); did not allow a run in first four appearances (7.1 IP)...earned first major league win July 7 vs. Baltimore, pitching 2.1 scoreless innings...became one of Minnesota's primary set-up men from early August through the end of the season...earned first career save August 13 at Detroit, pitching 1.1 scoreless innings with three strikeouts...held opponents scoreless in 13 of final 16 appearances, posting a 3.45 ERA (15.2 IP, 6 ER) with two walks, 16 strikeouts and eight holds...held left-handed hitters to

a .233 batting average and right-handed batters to a .245 average...tied for AL lead among rookies in holds (12) and 10th in strikeouts-per-9.0 IP (9.43)...posted a 9.43 strikeouts-per-9.0 IP ratio, the second best for a rookie in club history, trailing only Francisco Liriano's 10.71 in 2006... finished with 12 holds, second most for a rookie in club history, trailing only Jose Mijares' 27 in 2009...given 2017 Bill Boni Award for Twins Most Outstanding Rookie, voted on by the Twin Cities Chapter of the BBWAA.

2016: Began season with Single-A Ft. Myers and appeared in six games...promoted to Double-A Chattanooga April 26...named Twins minor league Player of the Week June 4, earning two saves in three games, while pitching 3.0 scoreless innings for the Lookouts...named Twins minor league Pitcher of the Month for July, going 0-1, 0.00 ERA (12.1 IP) with four saves, two walks and 16 strikeouts in 11 games for the Lookouts...placed on 7-day disabled list July 29 with right elbow tendinitis; reinstated September 7 but did not pitch again...combiend to go 3-4, 0.75 ERA (48.0 IP, 4 ER) with 19 saves, six walks and 53 strikeouts in 38 games between the Miracle and Lookouts...held right-handed hitters to a .168 (17-for-101) average and left-handed hitters to a .205 (15-for-73) average...ranked second in the entire Twins organization in saves (19), trailing only Edward Mujica (26).

2015: Began season with Single-A Cedar Rapids...converted first eight save opportunities and 14 of 15 total save opportunities for Kernels...named Midwest League Midseason All-Star, going 2-1, 0.51 ERA (35.1 IP, 2 ER) with eight saves, 46 strikeouts and five walks in 20 games...promoted to Single-A Ft. Myers July 22...led the Twins minor league system in saves with 17...named a Low Class-A All-Star and 27th best prospect in the Twins system by Baseball America...named the relief pitcher on the Twins Organization All-Star team by Mil.B.com.

2014: Spent first professional season with the GCL Twins...led league in games (23) and tied for first in saves (10)...named a GCL All-Star.

PROFESSIONAL: Selected by Twins in 22nd round of the 2014 First-Year Player Draft; signed by scout Elliott Strankman.

IP: 2.1, 7/7/17 vs. BAL **SO:** 5, 7/30/17 at OAK **Walks:** 4, 6/30/18 at CHC

CG: - -Low-Hit CG: - -

Save-Streak: 6, 8/11-9/12/18



	HILDENBERGER'S PLAYING RECORD																		
YEAR	CLUB	W-L	ERA	G	GS	CG	SHO	SV	IP	Н	R	ER	HR	НВ	BB	SO	WP	K/9	BAA
2014	GCL Twins	1-4	2.57	23	0	0	0	10	28.0	27	12	8	1	1	5	30	0	9.6	.243
	Elizabethton	0-0	0.00	1	0	0	0	0	1.0	0	0	0	0	0	0	2	0	18.0	.000
2015	Cedar Rapids	2-1	0.80	28	0	0	0	14	45.0	24	6	4	0	1	5	59	2	11.8	.153
	Ft. Myers	1-1	3.32	13	0	0	0	3	19.0	15	7	7	0	1	2	21	2	9.9	.231
2016	Ft. Myers	1-1	0.96	6	0	0	0	3	9.1	11	2	1	0	0	0	8	0	7.7	.282
	Chattanooga	2-3	0.70	32	0	0	0	16	38.2	21	4	3	2	1	6	45	0	10.5	.157
2017	Rochester	2-1	2.05	21	0	0	0	6	30.2	27	7	7	1	1	8	35	1	10.3	.235
	MINNESOTA	3-3	3.21	37	0	0	0	1.	42.0	38	15	15	4	4	6	44	1	9.4	.241
2018	MINNESOTA	4-6	5.42	73	0	0	0	7	73.0	75	46	44	12	2	26	70	2	8.6	.263
Minor	League Totals	9-11	1.57	124	0	0	0	52	171.2	125	38	30	4	5	26	200	5	10.5	.200
Major	League Totals	7-9	4.62	110	0	0	0	8	115.0	113	61	59	16	6	32	114	3	8.9	.255

		HILDEN	BERGER'S C	AREER FIELD	ING RECORD			
POSITION	PCT	G	PO	A	E CO	TC	DP	PB
Pitcher	1.000	110	6	20	0	26	1	101 E

				HIL	DEN	ERG	ER'S	WILD	CARD	GAM	E RE	CORD							
YEAR	OPPONENT	W-L	ERA	G	GS	CG	SH	SV	IP	Н	R	ER	HR	HB	BB	SO	WP	K/9	BAA
2017	New York-AL	0-0	6.75	1	0	0	0	0	1.1	1	1	1	0	0	2	0	0	0.0	.200

			TWINS BIGGEST INNI	INGS		
INNING	RUNS	DATE	OPPONENT	SCORE	WINNER	LOSER
1	11	7-18-62	Cleveland	14-3	Stigman	Latman
2	10	8-6-12	at Cleveland	14-3	Diamond	McAllister
3	8	6x, last 9-3-16	Chicago-AL	11-3	Santiago	Shields
4	11	8-5-77	Cleveland	14-10	Zahn	Monge
5	11	5-20-94	Boston	21-2	Pulido	Hesketh
6			at Cleveland	12-4	Toliver	Farrell
		9-14-04	Chicago-AL	10-2	Santana	Garcia
		8-22-14	Detroit	20-6	Pressly	Ray
7	10	6-4-02	Cleveland	23-2	Reed	Drese
8	9	9-11-66	Baltimore	11-6	Worthington	S. Miller
		8-3-14	at Chicago-AL	16-3	Gibson	Guerra
9	7	9-3-73	at Kansas City	11-5	B. Campbell	Garber
		5-6-78	at Baltimore	8-7	Thayer	Stanhouse
		7-10-15	Detroit	8-6	May	Soria
10	11	6-21-69	at Oakland	14-4	Grzenda	Lindblad
11	6	8-5-62	at Detroit	8-3	Kaat	Nischwitz
		9-1-70	at Milwaukee	7-1	Kaat	Bolin
		7-25-18	Toronto	12-6	Belisle	Petricka
12	4	8-14-93(1)	at Oakland	5-1	Casian	Honeycutt
13	5		at New York-AL			
14	4	8-10-05	at Seattle	7-3	Nathan	Nelson
15	4	6-6-73	at Cleveland	7-3	Corbin	Johnson
16	5	8-16-05	at Chicago-AL	9-4	Romero	Adkins
18	4		at Seattle			
22	1		Cleveland			



OUTFIELDER

H/W: 6-4/220 B/T: L/L Opening Day Age: 26 Born: 2/10/1993 in Berlin, Germany Resides: San Francisco, CA Acquired: Signed as undrafted free agent, 7/II/09 M.L. Service: 2 years, IS2 days Options Used: 3 of 3 Contract Status: Signed thru 2023 (I year club option)

PERSONAL: Maximilian Kepler-Rózycki...Instagram: @kepleroni...attended John F. Kennedy School, an American school in Berlin, and the St. Emmeram Academy in Regensburg in 2008, where he trained for baseball...attended Ft. Myers South (FL) High School in time for his junior year of high school...his parents Marek Rózycki and Kathy Kepler were both professional ballet dancers in Berlin...grew up playing baseball, soccer, tennis, swimming and skiing; was given a tennis scholarship to the Steffi Graf Tennis Foundation in Berlin...played baseball for Buchbinder Legionäre Regensburg of Bundesliga, the highest baseball league in Germany...is a fan of Bundesliga club Hertha Berlin, a soccer team in Germany.

CAREER HIGHLIGHTS: 2018 Jim Kaat Award winner for Twins Best Defensive Player...2016 Bill Boni Award for Twins Rookie of the Year...hit three home runs August 1, 2016 at Cleveland, becoming fifth player (8 now) in club history with a three-homer game, joining Bob Allison, Harmon Killebrew, Tony Oliva and Justin Morneau (Brian Dozier became sixth later in season & Byron Buxton/Eddie Rosario in 2017, Rosario again in '18)...named Co-AL Player of the Week with teammate Joe Mauer August 8, 2016...ranked third best prospect in Twins system entering 2016, as well as best strike-zone discipline by Baseball America... earned Southern League Most Valuable Player Award in 2015...2015 recipient of Sherry Robertson Award for Twins minor league Player of the Year...selected to World Team for SiriusXM Futures Game in 2015...named Southern League Mid- and Postseason All-Star in 2015...named 12th best prospect in Twins system by Baseball America entering 2015...ranked eighth best prospect in Twins organization by Baseball America entering 2013.

2018:

- Made Twins Opening Day roster for second consecutive season and was Opening Day rightfielder March 29 at Baltimore.
- Recorded fourth career multi-homer game April 11 vs. Houston.
- # Had third career walk-off, second as a home run, April 11 vs. Houston, a two-out shot in the bottom of the ninth giving the Twins the 9-8 win.
- ## Hit .245 (36-for-147) vs. left-handed pitching and .216 (83-for-385) vs. right-handed pitching.
- # Hit .265 (67-for-253) with 12 home runs in 76 home games and .186 (52-for-279) with eight home runs in 80 away games.
- # Hit 20th home run September 30 vs. Chicago-AL, setting a single-season career-high.
- Ranked first on club in walks (71) and second in runs scored (80) both career-highs.
- Ranked tied for 11th in the AL in walks (71).
- Led club in games played in the field with 150 (142 starts), making just one error and seven outfield assists in 335 total chances.
- Ranked third in the AL in games played in the outfield, playing 117 games in rightfield (98 starts) and 55 games in centerfield (44 starts).
- Given Jim Kaat Award for Twins Defensive Player of the Year, an award voted on by the Twin Cities Chapter of the BBWAA.
- * Signed five-year contract extension February 14 (along with Jorge Polanco) with a one-year club option.

AL LEADERS	
GAMES IN OUTFIELD IN 2018	
1. Mitch Haniger, SEA	
2. Stephen Piscotty, OAK	
3. Max Kepler, MIN	150
4. Andrew Benintendi, BOS	
5. Jackie Bradley, Jr, BOS	143

2017: Made first career Opening Day roster and was Opening Day rightfielder, batting eighth April 3 vs. Kansas City...tied career-high with four hits July 3 vs. Los Angeles-AL...tied career-high nine-game hitting streak May 29-June 7...recorded third career multi-homer game August 8 vs. Milwaukee...hit second career grand slam August 26 at Toronto...hit second career walk-off August 31 vs. Chicago-AL after getting hit by pitch with the bases loaded; first walk-off HBP for Twins since May 1, 1996 vs. Kansas City when Paul Molitor did it...set career-highs in games (147), runs (67), hits (124), doubles (32), home runs (19), RBI (69) and walks (47)...hit .272 (105-for-386) with 17 home runs against right-handed pitching and .152 (19-for-125) with two homers against left-handed pitching...ranked third on club in doubles (32)...played 138 games (120 starts) in rightfield, ranking fifth in the AL.

2016: Optioned from Twins spring training to Triple-A Rochester March 25...played two games for the Red Wings before being recalled from Rochester April 9 (Danny Santana, disabled list)...played just seven games for the Twins before being optioned back to Rochester April 25 (Santana reinstated)...hit .288 (30-for-104) with four doubles and six triples for the Red Wings before being recalled again June 1 (Miguel Sanó - disabled ist)...hit first career home run June 12 vs. Boston off Matt Barnes, a three-run walk-off...became the fourth Twin to ever hit first career homer as walk-off, joining Jim Nettles (July 11, 1971 vs. KC), Dan Masteller (July 28, 1995 vs. NYY) and Terry Tiffee (April 4, 2004 vs. KC)...recorded first career three-hit game, including a double and home run, June 19 vs. New York-AL...hit nine doubles in June, tied for second most in the AL...

CAREER HIGHS

Hits: 4, 2x, last 7/3/17 vs. LAA RBI: 7, 7/2/16 vs. TEX

HR: 3, 8/1/16 at CLE

GS: 1, 2x, last 8/26/17 at TOR **SB**: 1, 16x, last 9/22/18 at OAK

Hit-Streak: 9, 2x, last 5/29-6/7/17

6/12/16 vs. BOS (HR) 7/16/16 vs. CLE (FC) 8/31/17 vs. CWS (HBP*) 4/11/18 vs. HOU (HR)

> 7/2/16 vs. TEX 8/1/16 at CLE (3) 8/8/17 vs. MIL 4/11/18 vs. HOU



recorded first career two-homer game July 2 vs. Texas, and set Twins rookie record with seven RBI in one game...hit eight home runs with 23 RBI in 25 July games; tied for first in the AL for the month in home runs and second in RBI...went 4-for-6 with three home runs and six RBI August 1 at Cleveland, becoming fifth player in club history with a three-homer game, joining Bob Allison (May 17, 1963 at Cleveland), Harmon Killebrew (September 21, 1963 at Boston), Tony Oliva (July 3, 1973 at Kansas City) and Justin Morneau (July 6, 2007 at Chicago-AL)...became first rookie in Twins history with two games of six-plus RBI in one season...was second rookie in baseball in 2016 with three-homer game, joining Corey Seager (June 3 vs. ATL)...his 13 total bases in a single game were tied with C.J. Cron for third most in baseball in 2016, trailing Kris Bryant (16) and Yasmani Grandal (14); also most total bases for a rookie since Andrew McCutchen had 13 in 2009...tied Tim Teufel (September 16, 1983 vs. TOR) for most total bases in one game for a rookie in Twins history...according to Elias, he became the first European-born player in baseball history to homer three times in a game...named Co-AL Player of the Week with teammate Joe Mauer August 8...hit .370 (10-for-27) with nine runs scored, four home runs, 11 RBI, six walks and two stolen bases in seven games...ranked first in the AL in runs scored and RBI, tied for first in walks, tied for second in home runs and stolen bases, tied for fourth in total bases (22), fifth in slugging percentage (.815) and eighth in on-base percentage (.471)...became the fourth Twins rookie to ever win AL POW award, joining Danny Santana (2014), Carlos Gómez (2008) and Marty Cordova (1995)...hit five home runs and recorded 21 RBI in 28 August games; the RBI were tied for first among rookies during the month, while homers were tied for second...finished with 17 home runs, ninth most among rookies in club history; finished with 63 RBI, 10th most among rookies in club history...ranked third on club in home runs (17) and RBI (63), fourth in runs (52), and fifth in walks (42)...led all AL rookies in walks, second in RBI, third in home runs, fourth in games (113), and fifth in hits (93)...given 2016 Bill Boni Award for Twins Rookie of the Year, as voted on by the Twin Cities Chapter of the BBWAA.

2015: Played in second career Twins spring training and was optioned to Double-A Chattanooga roster March 15...named Twins minor league Player of the Week and Southern League Player of the Week May 25, hitting .500 (12-for-24) with three doubles, two home runs, nine RBI, four walks and a .571 on-base percentage in seven games...named Southern League Player of the Week again June 22, hitting .636 (14-for-22) with four triples, four RBI, four walks, six runs scored and a .704 on-base percentage in six games...named Twins minor league Player of the Month for June, hitting .364 (32-for-88) with six doubles, five triples, one home run, 17 RBI and 18 walks in 25 games...placed on 7-day disabled list from July 9-16 with left shoulder inflummation...selected to World Team for SiriusXM Futures Game but did not play due to shoulder injurv...named Southern League Mid- and

AL LEADERS	
WALKS AMONG LEFT-HANDED BATTERS	IN 2018
1. Shin-soo Choo, TEX	92
2. Joey Gallo, TEX	74
3. Max Kepler, MIN	71
Andrew Benintendi, BOS	71
5. Matt Olson, OAK	70

Postseason All-Star...named Twins minor league Player of the Month for July, hitting .306 (22-for-72) with five doubles, two triples, three home runs, 15 RBI and 13 walks in 20 games...named Southern League Most Valuable Player, hitting .322 (131-for-407) with 32 doubles, 13 triples, nine home runs, 71 RBI, 76 runs scored and 67 walks in 112 games for the Lookouts...hit three home runs (1 grand slam) in the five-game Southern League Championship against Biloxi, helping guide the Lookouts to Southern League Championship...named to Baseball America's Minor League Baseball All-Star team...recalled from Chattanooga September 22...made major league debut September 27 at Detroit, striking out in pinch-hit appearance...recorded first major league hit October 4 vs. Kansas City, singling off Johnny Cueto...recipient of Sherry Robertson Award for Twins minor league Player of the Year...named an outfielder on MiLB.com Twins organizational All-Star team...ranked sixth best prospect in Southern League by Baseball America...ranked third best prospect and best strike-zone discipline in Twins system by Baseball America, entering 2016.

2014: Played in first career Twins spring training and was optioned to Single-A Ft. Myers March 9 and spent entire season there...placed on 7-day disabled list July 21 with a right thumb contusion; reinstated July 29...placed on 7-day disabled list July 21 with a right thumb contusion; reinstated July 29...played for Salt River in the Arizona Fall League, hitting .307 (23-for-75) with four doubles, three triples, seven RBI and 13 runs scored in 18 games...named 12th best prospect in Twins system by Baseball America entering 2015.

2013: Spent the season with Single-A Cedar Rapids...played in the Arizona Fall League with Glendale Desert Dogs, hitting .234 (15-for-64) with five doubles, four RBI, eight runs scored and seven walks in 18 games...added to Twins 40-man roster November 20.

2012: Spent second season with Rookie Elizabethton...named Twins minor league Player of the Month for July, hitting .333 (32-for-96) with seven doubles, seven home runs, 28 RBI and 19 runs scored...earned Appalachian League Topps/Minor League Baseball Player of the Year award... named Appalachian League Postseason All-Star...named Baseball America Rookie All-Star...ranked seventh best prospect in Appalachian League by Baseball America entering the 2013 season.

2011: Spent entire season with Rookie Elizabethton...hit first professional home run July 14 vs. Pulaski...ranked 20th best prospect in Twins organization by Baseball America entering 2012.

2010: Spent first professional season with the GCL Twins...finished fifth on team in hits (40)...ninth ranked prospect in Gulf Coast League and 11th best in the Twins organization by Baseball America entering 2011.

2009: Ranked 10th best prospect in the Twins organization by Baseball America entering 2010.

PROFESSIONAL: Signed by Twins as undrafted free agent by Twins July 11, 2009 by Mike Radcliff.

						KEP	LER'S	PLAY	ING	RECO	RD								
YEAR	CLUB	AVG	G	AB	R	Н	2B	3B	HR	RBI	SH	SF	HBP	BB	SO	SB	CS	OBP	OPS
2010	GCL Twins	.286	37	140	15	40	6	1	0	11	0	0	0	13	27	6	1	.346	.689
2011	Elizabethton	.262	50	191	29	50	11	3	1	24	2	2	3	23	54	1	1	.347	.713
2012	Elizabethton	.297	59	232	40	69	16	5	10	49	0	2	8	27	33	7	0	.387	.926
2013	Cedar Rapids	.237	61	236	35	56	11	3	9	40	0	1	2	24	43	2	0	.312	.736
2014	Ft. Myers	.264	102	364	53	96	20	6	5	59	2	2	5	34	62	6	2	.333	.726
2015	Ft. Myers	.250	6	24	4	6	2	0	0	0	0	0	0	2	5	1	0	.308	.641
	Chattanooga	.322	112	407	76	131	32	13	9	71	1	5	2	67	63	18	4	.416	.947
	MINNESOTA	.143	3	7	0	. 1	0	0	0	0	0	0	0	0	3	0	0	.143	.286
2016	Rochester	.282	30	110	16	31	4	6	1	19	0	2	0	16	14	1	1	.367	.822
	MINNESOTA	.235	113	396	52	93	20	2	17	63	1	5	3	42	93	6	2	.309	.733
2017	MINNESOTA	.243	147	511	67	124	32	2	19	69	1	3	6	47	114	6	1	.312	.737
2018	MINNESOTA	.224	156	532	80	119	30	4	20	58	0	3	5	71	96	4	5	.319	.727
Minor	League Totals	.281	457	1704	268	479	102	37	35	273	5	14	20	206	301	42	9	.363	.809
Major	League Totals	.233	419	1446	199	337	82	8	56	190	2	11	14	160	306	16	8	.313	.730

	KEPLER'S CAREER FIELDING RECORD											
POSITION	PCT	G	PO	A	E	TC	DP	PB				
Outfield	.989	407	844	23	10	877	9					
First Base	1.000	3	5	0	0	5	0	-				
Totals	.989	410	849	23	10	882	9	XXX 40				

					KEPL	ER'S	WIL	D CAI	RD G/	ME F	ECOR	0							
YEAR	OPPONENT	AVG	G	AB	R	H	2B	3B	HR	RBI	SH	SF	HBP	BB	SO	SB	CS	OBP	OPS
2017	New York-AL	.333	1	3	0	- 1	1	0	0	0	0	0	0	1	0	0	0	.500	1.167

TWINS ARIZONA FALL LEAGUE PARTICIPANTS

GRAND CANYON Rex De La Nuez, OF

Chip Hale, IF Jon Henry, P Ray Ortiz, OF Derek Parks, C Scott Ullger, Mgr.

SUN CITIES

Tom Gourdin, P Jeff Harris. P Corey Koskie, IF Chad Moeller, C Mike Moriarty, IF Brad Niedermaier, P Dan Perkins, P Benj Sampson, P Al Newman, Mgr.

PHOENIX

Rob Bowen, C. Willie Eyre, P Brent Hoard, P Justin Morneau, IF Michael Restovich, OF Brad Thomas, P John Russell, Mgr.

2007 PHOENIX

Nick Blackburn, P Drew Butera, C Matt Macri, I Eduardo Morlan, P Ryan Mullins, P Trevor Plouffe, IF Anthony Swarzak, P Gary Lucas, Ch.

2012 **PEORIA**

Evan Bigley, OF Logan Darnell, P Kyle Gibson, P Chris Herrmann, C Nate Roberts, OF Dan Rohlfing, C Caleb Thielbar, P Michael Tonkin, P Alan Rail, Trn.

SURPRISE

Ryan Eades, RHP Tom Hackimer, RHP Tyler Jay, LHP Sean Miller, IF Chris Paul, IF Andrew Vasquez, LHP LaMonte Wade, OF

TEMPE

Anthony Byrd, OF Mike Durant, C Sean Gavaghan, P Denny Hocking, IF Todd Ritchie, P Bill Wissler, P Jim Kahmann, Trn.

PHOENIX Torii Hunter, OF Mike Lincoln, P Joe Mays, P Doug Mientkiewicz, IF A.J. Pierzynski, C Brent Stentz, P Lanning Tucker, Trn.

GRAND CANYON

Henry Bonilla, P Rob Bowen, C Jake Mauer, C Pat Neshek, P Terry Tiffee, IF Brian Wolfe, P Dave Pruemer, Trn.

PHOENIX Rob Delaney, P Tim Lahey, É Jeff Manship, P Dustin Martin, OF Anthony Slama, P Steve Tolleson, IF Danny Valencia, IF Stan Cliburn, Mgr.

2013

GLENDALE A.J. Achter, RHP Byron Buxton, OF Zach Jones, RHP Max Kepler, OF Trevor May, RHP Alex Meyer, RHP Eddie Rosario, IF Jeff Smith, Ch.

SALT RIVER Travis Blankenhorn, IF Adam Bray, RHP Jaylin Davis, OF Griffin Jax, RHP Hector Lujan, RHP Luke Raley, OF Devin Smeltzer, LHP Tommy Watkins, Mgr.

CHANDLER

Marty Cordova, OF Gus Gandarillas, P Brian Raabe, IF Dan Serafini, P Scott Stahoviak, IF Scott Watkins, P Gorman Heimueller, Ch. Rick McWane, Trn.

GRAND CANYON Dan Cey, IF Michael Cuddyer, IF David Hooten, P Matt Kinney, P Chad Moeller, C Nate Yeskie, P Bill Springman, Ch.

2004 Grand Canyon Scott Baker, P Jason Bartlett JF Rob Bowen, C Jesse Crain, P J.D. Durbin, P Jason Kubel, OF Kevin West, OF Jose Marzan, Ch.

2009 MESA

Alex Burnett, P Steve Hirschfeld. P Mike McCardell, P Chris Parmelee, IF Steve Singleton, IF Spencer Steedley, P Rene Tosoni, OF Larry Bennese, Trn.

2014

SALT RIVER Jason Adam, RHP Byron Buxton, OF Max Kepler, OF Zack Jones, RHP Jake Reed, RHP Taylor Rogers, LHP Eddie Rosario, OF Alan Rail, Trn.

PEORIA LaTroy Hawkins, P Matt Lawton, OF Dan Naulty, P Kevin Ohme, P Jamie Ogden, OF Mitch Simons, IF Todd Walker, IF

GRAND CANYON Bobby Kielty, OF Matt Kinney, P Matthew LeCroy, C Kyle Lohse, P Lee Marshall, P Rvan Mills, P Rick Anderson, Ch. Jeff Carter, Ch. Dave Pruemer, Trn.

GRAND CANYON

Ricky Barrett, P Travis Bowyer, P Garrett Jones, 1B Matt Moses, IF Glen Perkins, P Denard Span, OF Tony Leo, Trn.

2010

PEORIA Joe Benson, OF David Bromberg, P Carlos Gutierrez, F Chris Parmelee, IF Ben Revere, OF Tyler Robertson, P Kyle Waldrop, P Floyd Rayford, Ch.

2015

SCOTTSDALE Nick Burdi, RHP Mitch Garver, C Trevor Hildenberger, RHP Jake Reed, RHP Taylor Rogers, LHP Stuart Turner, C Adam Brett Walker II. OF Chad Allen, Ch.

SCOTTSDALE Jason Bell, P J.J. Johnson, OF Jamie Ogden, OF Mark Redman, P Todd Ritchie, P Dan Serafini, P Stu Cliburn, Ch.

GRAND CANYON Grant Balfour, P Rob Bowen, C Michael Cuddyer, IF Peter Fisher, P Kevin Frederick, P Matthew LeCroy, C Michael Restovich, OF

2006 MESA

Kevin Cameron, P Doug Deeds, OF Matt Moses, IF Jay Sawatski, P Errol Simonitsch, P. Kevin Slowey, P Matt Tolbert, IF David Winfree, IF Larry Bennese, Trn.

2011

MESA Cole DeVries, P Brian Dozier, IF Chris Herrmann, C Aaron Hicks, OF Brett Jacobson, P Bruce Pugh, P Dakota Watts, P Steve Mintz, Ch.

2016

SURPRISE John Curtiss, RHP Mitch Garver, C Nick Gordon, IF Tanner English, OF Mason Melotakis, LHP Stephen Gonsalves, LHF Randy Rosario, LHP Ivan Arteaga, Ch.

OUTFIELDER

H/W: 6-2/215 B/T: L/L Opening Day Age: 21 Born: II/9/1997 in Pittsburgh, PA Resides: Venice Fl Acquired: Ist RD (15th overall) in 2016 MLB Draft M.L. Service: None Options Used: O of 3 Contract Status: Signed thru 2019

PERSONAL: Alexander David Kirilloff...Twitter: @AKirilloff19...Instagram: @akirilloff19...wife, Jordan, married in 2016 offseason...2016 graduate of Plum High School in Pittsburgh, PA...rated as the 15th best prospect in the draft by Baseball America...hit .544 with a .645 on-base percentage, 1.000 slugging percentage, three home runs and 23 RBI as a high school senior..had 17 extra-base hits, walked 17 times and struckout once... named a 2016 Rawlings Perfect Game First-Team All-American and Atlantic All-Region First-Team selection...primarily played first base, and also pitched, throughout high school...won the 2015 Perfect Game All-American Classic Home Run Challenge, hitting 34 home runs at Fowler Park at the University of San Diego and PETCO Park...participated in 2018-19 Twins Winter Caravan, traveling to Cedar Rapids, IA.

2018

- * Began season with Single-A Cedar Rapids.
- Named Twins minor league Player of the Week May 5, hitting .333 (8-for-24) with four doubles, one home run, six RBI and six runs scored in six games for the Kernels.
- Named Midwest League Player of the Week May 28-June 3, hitting .433 (13-for-30) with two doubles, two home runs, eight RBI and eight runs scored.
- Named Midwest League Player of the Month for May, hitting .360 (41-for-114) with 11 doubles, three triples, five home runs, 25 RBI and 21 runs scored.
- * Named Midwest League Midseason All-Star, after hitting .333 (84-for-252) with 20 doubles, 13 home runs, 56 RBI and 84 runs scored.
- * Promoted to Single-A Ft. Myers on June 21.
- Named Florida State League Player of the Week for the Week of July 16-22, hitting .577 (15-for-26) with six doubles, one triple, one homerun, six RBI and nine runs scored...had a 13-game hit streak from July 13-July 29, hitting .538 (28-for-52) with 10 doubles, two home runs and 15 RBI during the month...also named Twins minor league Player of the Week for same period.
- Named Florida State League Player of the Month in July, hitting .396 (40-for-101) with 12 doubles, two home runs, 20 runs scored and 20 RBI.
- Named to 2018 SiriusXM Futures Game and started for Team USA, going 2-for-2 with two singles and a run scored.
- * Went 7-for-9 with a home run, one RBI and two runs scored in the FSL Playoff Semi-Finals.
- © Combined to hit .348 (178-for-512) with 44 doubles, seven triples, 20 home runs, 101 RBI, 75 runs scored and a .970 OPS in 130 games between Cedar Rapids and Ft. Myers on the season...became first Twins minor leaguer with 100-plus RBI since Adam Brett Walker had 106 for Double-A Chattanooga in 2015.
- Ranked 10th best prospect in baseball by MLB.com.
- · Led all of minor league baseball in doubles and ranked second in hits and batting average, and seventh in RBI and OPS.
- * Given the Sherry Robertson Award as Twins minor league Player of the Year.
- * Ranked second best prospect in Twins system by Baseball America entering 2019.

2017: Missed entire season due to "Tommy John" surgery on left elbow...ranked the third best prospect in the Twins system by Baseball America entering 2018...98th best prospect in baseball by MLB.com entering season and sixth best in the Twins organization by same website.

2016: Began professional career with Rookie Elizabethton...hit .324 (44-for-136) vs. right-handed pitching and .275 (22-for-80) vs. left-handed pitching...hit .306 (66-for-216) with nine doubles, seven home runs and 33 RBI in 55 games for the E-Twins...earned Appy League Player of the Week honors July 24...named Appalachian League Player of the Year and Postseason All-Star...named third best prospect in Twins organization by Baseball America following the season.

PROFESSIONAL: Selected by Minnesota in first round (15th overall) of 2016 First-Year Player Draft; signed by scout Jay Weitzel.

1						KIRILI	.OFF'	5 PL <i>i</i>	MINE	REC	ORD								
YEAR	CLUB	AVG	G	AB	R	Н	2B	3B	HR	RBI	SH	SF	НВ	BB	SO	SB	CS	OBP	OPS
2016	Elizabethton	.306	55	216	33	66	9	1	7	33	0	3	2	11	32	0	1	.341	.795
2017						D	ID NOT	PLAY -	INJUR	ED									100
2018	Cedar Rapids	.333	65	252	36	84	20	5	13	56	0	3	2	24	47	1	1	.391	.999
	Ft. Myers	.362	65	260	39	94	24	2	7	45	0	4	2	14	39	3	2	.393	.943
Minor	League Totals	.335	185	728	108	244	53	8	27	134	0	10	6	49	118	4	4	.377	.918



INFIFI DER

H/W: 6-2/188 B/T: R/R Opening Day Age: 19 Born: 6/5/1999 in Aliso Viejo, CA Resides: Aliso Viejo, CA Acquired: Ist RD (Ist overall) in 2017 MLB Draft M.L. Service: None Options Used: 0 of 3 Contract Status: Sioned thru 2019

PERSONAL: Royce Oliver Lewis...Instagram: @roycelewis...2017 graduate of JSerra Catholic High School in San Juan Capistrano, CA...rated as a top prospect in the draft by MLB.com...played third base and centerfield at the start of his high school career before playing solely shortstop as a senior...named 2017 Gatorade Player of the Year in California and Trinity League Player of the Year for the third consecutive season...also named Los Angeles Times High School Player of the Year as a junior in 2016, after hitting, 429 with nine doubles and four home runs...named MVP of the 2016 Under Armour All-American Game at Wrigley Field and the Perfect Game All-American Classic MVP at PETCO Park...member of the gold medal-winning USA Baseball 18U National Team in the fall of 2016 that defeated Cuba in October for the 2016 COPABE Pan American AAA Championship...his father, William, played football at Fullerton College and Chico State, and his mother, Cindy, played softball at U.S. International and San Jose State...he became the sixth player ever selected in the draft out of JSerra Catholic High School, and the highest since catcher Austin Hedges was selected by the Padres in the second round in 2011.

2018-

- Began season with Single-A Cedar Rapids.
- Named Twins minor league Player of the Week April 28, hitting .348 (8-for-23) with six RBI, three stolen bases and four runs scored in five games for the Kernels.
- # Hit first professional grand slam June 5 vs. Beloit.
- # Hit .330 (30-for-91) with 10 doubles, five home runs, 22 RBI and 20 runs scored in 23 June games for the Kernels.
- Reached base safely in 18 straight games June 12-July 5, posting a .476 on-base percentage in that span.
- * Named Midwest League Midseason All-Star.
- * Promoted to Single-A Ft. Myers July 14.
- Named Twins minor league Player of the Week August 11, hitting .345 (10-for-29) with one triple, two home runs, six RBI, five walks and seven runs scored in seven games for the Miracle.
- Recorded two multi-homer games: May 27 vs. Clinton with Cedar Rapids and August 6 at Lakeland with Ft. Myers.
- © Combined to hit .292 (141-for-483) with 29 doubles, three triples, 14 home runs, 74 RBI, 83 runs scored, 43 walks and a .352 on-base percentage in 121 games between Cedar Rapids and Ft. Myers...hit .307 (116-for-378) vs. right-handed pitching and .238 (25-for-105) vs. left-handed pitching.
- * Named Low Class-A All-Star by Baseball America.
- * Named Midwest League Postseason All-Star.
- * Named to Twins MiLB.com organizational All-Star team.
- * Named Midwest League Prospect of the Year.
- Ranked top prospect in Twins system by Baseball America entering 2019.

2017: Began professional career with the GCL Twins...had multiple hits in four of his first six games...hit home run in his first career plate appearance...promoted to Single-A Cedar Rapids August 12...collected four hits in his first game with Kernels...following season named a Rookie All-Star by Baseball America...finished season with second most runs (38) and fifth most stolen bases (15) in the GCL...ranked the top prospect in Twins system by Baseball America entering 2018; also among all of major/minor league baseball ranked 24th best by Baseball America, 20th by MLB.com and 27th by Baseball Prospectus.

PROFESSIONAL: Selected by Minnesota in the first round (1st overall) of the 2017 First-Year Player Draft; signed by scout John Leavitt...one of three players in club history to be selected first overall, joining catcher Joe Mauer in 2001 and right-handed pitcher Tim Belcher in 1983 (did not sign).

						LEV	VIS' I	LAYI	NG R	ECOR									
YEAR	CLUB	AVG	G	AB	R	Н	2B	3B	HR	RBI	SH	SF	НВ	BB	SO	SB	CS	OBP	OPS
2017	GCL Twins	.271	36	133	38	36	6	2	3	17	0	0	7	19	17	15	2	.390	.803
	Cedar Rapids	.296	18	71	16	21	2	1	1	10	0	1	2	6	16	3	1	.363	.757
2018	Cedar Rapids	.315	75	295	50	93	23	0	9	53	1	4	3	24	49	22	4	.368	.853
	Ft. Myers	.255	46	188	33	48	6	3	5	21	0	0	1	19	35	6	4	.327	.726
Minor	League Totals	.288	175	687	137	198	37	6	18	101	1	5	13	68	117	46	11	.361	.799



H/W: 6-4/220 B/T: R/R Opening Day Age: 23 Born: 10/5/1995 in Burlington, NC Resides: Mebane, NC Acquired: Trade with NYY, 7/30/17 M.L. Service: 31 days Options Used: 1 of 3 Contract Status: Signed t<u>hru 2019</u>

PERSONAL: Zack Stuart Littell (pronounced lah-TELL)...Twitter: @z_littell...Instagram: @z_littell...2013 graduated from Eastern Alamance High School (NC), where he was a two-sport athlete, also playing tight end on the football team...was committed to play at Appalachian State University before signing with the Mariners in 2013.

2018-

- * Was in Twins spring training, the first of his career...optioned to Double-A Chattanooga March 9.
- Was Lookouts Opening Day starter April 5 vs. Birmingham, allowing two runs on five hits in 4.1 innings
 pitched and did not factor into the decision.
- Made five starts for the Lookouts before being promoted to Triple-A Rochester May 4 (Fernando Romero recalled by Minnesota from Rochester).
- Made five starts for the Red Wings May 5-28, going 1-1, 2.57 ERA (28.0 IP, 8 ER) with 10 walks and 30 strikeouts, earning a recall to Minnesota as 26th man for doubleheader with Chicago-AL.
- Made major league debut, starting game two of a doubleheader vs. Chicago-AL, allowing six runs on six hits in 3.0 innings pitched and was dealt the loss...struck out first batter faced, fanning Yoán Moncada...transferred to Rochester after game.
- Made four starts for Red Wings before being recalled again July 2 to make one appearance for Twins...transferred back to Rochester next day.
- @ Made 10 more starts for the Red Wings, going 5-3, 4.09 ERA (55.0 IP, 25 ER) and was recalled September 2 when rosters expanded.
- * Made six appearances for the Twins in September, one as a starter, two as a Primary Pitcher.
- © Combined to go 6-11, 4.27 ERA (149.2 IP, 71 ER) with 58 walks and 144 strikeouts in 32 games (22 starts) between Minnesota, Rochester and Chattanooga.

2017: Began season with Single-A Tampa (New York-AL)...named Midseason All-Star while at Tampa...promoted to Double-A Trenton June 14 and went 5-0, 2.05 ERA (44.0 IP, 10 ER) in seven starts...acquired by Minnesota along with left-handed pitcher Dietrich Enns on July 30, in exchange for left-handed pitcher Jaime García; assigned to Double-A Chattanooga...combined to go 14-1, 1.89 ERA (114.1 IP, 24 ER) in 20 games (18 starts) between both levels in the Yankee organization prior to trade...made seven starts for the Lookouts in August, going 5-0, 2.81 ERA (41.2 IP, 13 ER)...combined to go 19-1, 2.12 ERA (157.0 IP, 37 ER) with 41 walks and 142 strikeouts in 27 games (25 starts) between Tampa, Trenton and Chattanooga...Mil.B.com Fans' Choice for Best Starting Pitcher while at Chattanooga.

2016: Began season with Single-A Clinton (Seattle)...named Midwest League Pitcher of the Week June 6, going 2-0, 0.00 ERA (14.0 IP) with two walks and 17 strikeouts in two starts...promoted to Double-A Bakersfield July 4...named Mil.B.com California League Player of the Month for July after going 4-0, 0.84 ERA (32.0 IP, 3 ER) with 25 strikeouts in five starts...named California League Pitcher of the Week August 15 after pitching 7.0 scoreless innings with four hits allowed and seven strikeouts August 17 vs. San Jose...made one postseason start in a Game 2 win in the first round vs. San Jose and striking out 11 batters while allowing just one earned run in 7.1 innings pitched...combined to appear in 28 games (27 starts) between Single-A Clinton and Double-A Bakersfield, going 13-6, 2.66 ERA (165.2 IP, 49 ER)...led Mariners minor leaguers in innings pitched and strikeouts (156) and ranked second in ERA and wins...one of six minor league pitchers to record a sub-3.00 ERA with at least 150 strikeouts...traded from Seattle to New York-AL on November 18, 2016, in exchange for left-handed pitcher James Pazos.

2015: Spent season with Single-A Clinton (Seattle)...went 3-6, 3.91 ERA (112.2 IP, 49 ER) in 21 starts for Lumberkings...recorded first career double-digit strikeout game June 6 vs. Bowling Green (6.0 IP, 10 K).

2014: Spent entire season at Rookie Pulaski (Seattle), where he went 5-5, 4.52 ERA (69.2 IP, 35 ER) in 13 starts...led Appalachian League in strikeouts (64), ranked second in innings pitched and led Appalachian League starters in walks-per-9.0 IP (1.55).

2013: Played first professional season with AZL Mariners, going 0-6, 5.94 ERA (33.1 IP, 22 ER) in 10 games (7 starts).

PROFESSIONAL: Originally selected by Seattle in 11th round of 2013 First-Year Player Draft; signed by scout Devitt Moore.

CAREER HIGHS

IP: 4.0, 2x, last 9/30/18 vs. CWS
S0: 4, 2x, last 9/30/18 vs. CWS
Walks: 4, 6/5/18 vs. CWS
CG: - Low-Hit CG: - -



Win-Streak: - -

						LITT	ELL'S	PIT	CHING	RECO	RD								
YEAR	CLUB	W-L	ERA	G	GS	CG	SH	SV	IP	Н	R	ER	HR	HB	BB	SO	WP	K/9	BAA
2013	AZL Mariners	0-6	5.94	10	7	0	0	1	33.1	39	27	22	2	1	13	28	4	7.6	.291
2014	Pulaski	5-5	4.52	13	13	0	0	0	69.2	75	38	35	3	8	12	64	1	8.3	.275
2015	Clinton	3-6	3.91	21	21	0	0	0	112.2	121	63	49	4	4	30	84	5	6.7	.272
2016	Clinton	5-5	2.76	16	16	2	0	0	97.2	94	35	30	5	4	21	95	2	8.8	.258
	Bakersfield	8-1	2.51	12	11	0	0	0	68.0	64	21	19	3	3	13	61	4	8.1	.246
2017	Tampa	9-1	1.77	13	11	2	0	0	71.1	65	17	14	4	4	15	57	2	7.2	.251
	Trenton	5-0	2.05	7	7	0	0	0	44.0	37	14	10	3	0	8	52	3	10.6	.224
	Chattanooga	5-0	2.81	7	7	0	0	0	41.2	33	16	13	1	5	18	33	3	7.1	.223
2018	Chattanooga	0-3	5.87	5	5	0	0	0	23.0	28	15	15	3	1	7	32	2	12.5	.308
	Rochester	6-6	3.57	19	15	0	0	0	106.0	100	47	42	5	4	40	98	4	8.3	.248
	MINNESOTA	0-2	6.20	8	2	0	0	0	20.1	25	17	14	3	4	- 11	14	0	6.2	.298
Minor	League Totals	46-33	3.36	123	113	4	0	1	667.1	656	293	249	33	34	177	604	30	8.1	.258
Major	League Totals	0-2	6.20	8	2	0	0	0	20.1	25	17	14	3	4	- 11	14	0	6.2	.298

		LIT	TELL'S CARE	ER FIELDING	RECORD			
POSITION	PCT	G	PO	A	E	TC	DP	PB
Pitcher	1.000	8	0	6	0	6	0	

TEAM(S)	YEARS	RECORD	WINNING %
Washington Senators	1901-1909	480-833	.366
Washington Senators	1910-1919	755-737	.506
Washington Senators	1920-1929	792-735	.519
Washington Senators	1930-1939	806-722	.527
Washington Senators	1940-1949	677-858	.441
Washington Senators	1950-1959	640-898	.416
Washington Senators/Minnesota Twins	1960-1969	862-747	.536
Minnesota Twins	1970-1979	812-794	.506
Minnesota Twins	1980-1989	733-833	.468
Minnesota Twins	1990-1999	718-833	.463
Minnesota Twins	2000-2009	863-758	.532
Minnesota Twins	2010-present	664-794	.455
TOTALS	ZOTO procont	8802-9542	.48

	TWINS ALL-TIMI	E OUTFIELD ASSISTS	
PLAYER	OF ASSISTS	PLAYER	OF ASSISTS
Kirby Puckett, 1984-95.	142	Michael Cuddyer, 2002	-11 55
Torii Hunter, 1998-2007	, '1578	Jacque Jones, 1999-20	0554
Tom Brunansky, 1982-8	871		45
Tony Oliva, 1962-72	71	Gary Ward, 1979-83	45
Bob Allison, 1961-70			44
Cesar Toyar, 1965-72	56	Eddie Rosario, 2015	40



H/W: 6-3/210 B/T: R/R Opening Day Age: 29 Born: II/IO/1989 in Simi Valley. CA Resides: Oceanside. CA Acquired: Signed as minor league free agent, 1/25/18 M.L. Service: 1 year, 31 days Options Used: 3 of 3 Contract Status: Signed thru 2019

PERSONAL: Matthew W. Magill...Twitter: @magillmlb...Instagram: @magillmlb...resides in Oceanside, CA with his wife, Melissa...son, Maverick (2018)...participated in the 2013 Dodger Winter Development Program at Camelback Ranch - Glendale...coached at a youth clinic at the opening of the Dodgers Dreamfield at Reseda Park in January 2013...originally committed to play college baseball at Cal Poly San Luis Obispo... as a senior at Royal High School in Simi Valley in 2008, went 2-2 with a 1.44 ERA in 13 games (nine starts).

2018:

- * Started season in Triple-A Rochester...didn't allow an earned run in five appearances (8.2 IP).
- Contract selected by the Twins on April 28...made major league debut on April 29 vs. Cincinnati, pitching 2.1 scoreless innings.
- * Earned first major league win May 11 at Los Angeles-AL, pitching 1.0 scoreless inning.
- Posted a 1.14 ERA (23.2 IP, 3 ER) with opponent hitting .190 with three walks and 18 strikeouts in first 14 appearances from April 29-June 16.
- * Was placed on Paternity Leave list from August 3-7, to attend birth of his first child Maverick.
- Allowed three home runs in 1.0 inning of relief August 26 vs. Oakland, the first Twins reliever to allow as many as three homers in just 1.0 inning since Travis Bowyer did it on September 29, 2005 vs. Kansas City.
- * Set career-highs in games (40), innings pitched (56.2) and strikeouts (56).

2017: Signed by the Padres in the offseason, spent most of the season with Triple-A El Paso, going 6-5 in 19 appearances (17 starts) with a 3.95 ERA...missed most of the second half of the season with third digit inflammation in right hand.

2016: Made five appearances with Cincinnati, allowing three runs in only 4.1 innings...spent most of the season with Triple-A Louisville, throwing 42.1 innings over 29 appearances with a 4.46 ERA and 43 strikeouts.

2015: After three starts with Louisville (Cincinnati), placed on 60-day DL and had to undergo "Tommy John" surgery.

2014: Spent the season at Class AAA Albuquerque (Los Angeles-NL), where he made 12 starts and 24 relief appearances...following the season pitched for Glendale in the Arizona Fall League (7g, 6gs, 2-3, 3.96, 25ip, 21h, 14bb, 21k)...traded to the Reds in exchange for OF Chris Heisey, December 2.

2013: Saw his first major league action, going 0-2 with a 6.51 ERA (27.2 IP, 20 ER) in six starts during three stints with the Dodgers...made his Major League debut on April 27 vs. Milwaukee and allowed just two runs and four hits in 6.2 innings in a no decision...struck out a season-high eight batters and allowed just one run in 5.0 innings on May 19 at Atlanta...went 6-2 with a 3.47 ERA in 18 games (16 starts) for Triple-A Albuquerque...fanned 101 batters in 85.2 innings pitched...with Albuquerque, limited opponents to a .238 batting average...following the season, pitched for Indios de Mayaguez in the Puerto Rican Winter League.

2012: Went 11-8 with a 3.75 ERA in 26 starts for Double-A Chattanooga (Los Angeles-NL), leading Dodger prospects with 168 strikeouts and ranking among the organizational leaders in wins (T-2nd) and ERA (6th)...limited opposing hitters to a .232 batting average with 168 strikeouts and just 61 walks in 146.1 innings pitched...held right-handed hitters to a .202 batting average (58-for-287)...selected as a Midseason Southern League All-Star..honored three times as Southern League Pitcher of the Week, doing so for the periods of April 23-29, May 21-27 and July 9-15... earned Dodger Pride Awards in May and July...went 3-1 with a 2.33 ERA (27.0 IP, 7 ER) in five May starts and was 3-1 with a 2.48 ERA (29.0 IP, 8 ER) in five July starts...also posted a sub-3.00 ERA in August, when he went 3-3 with a 2.77 ERA (39.0 IP, 12 ER) and a .167 opponents' batting average in six starts...posted a 3.00 ERA in 13 starts after the All-Star break (27.0 IP, 26 ER), while limiting opposing hitters to a .213 average (61-for-286). Allowed just one run in 6.0 innings in his only postseason start, a 3-0 loss to Jackson.

2011: Tied for the Single-A Rancho Cucamonga team lead with 11 wins and led the club with 139.1 innings pitched...got off to a hot start, going 3-0 with a 1.64 ERA (22.0 IP, 4 ER) in four April games (3 starts)...won the Dodger Pride Award for July, posting a 3-0 record with a 2.36 ERA (26.2 IP, 7 ER) in four starts. Ranked second on the Quakes with 126 strikeouts.

2010: Led the Single-A Midwest League and ranked eighth among all minor leaguers with a .194 opponents' batting average (87-for-448) in 24 games (20 starts) for Great Lakes...tied for fifth in the league with 135 strikeouts...won the MiLB Award for Best Class-A Starting Pitcher after a fan vote on MiLB.com...limited opposing hitters to a .227 average (40-for-176) with runners on base and a .223 mark (23-for-103) with runners in scoring position...posted a 3.18 ERA (17.0 IP, 6 ER) with one save in four games (two starts) to win the April Dodger Pride Award for Great Lakes.

PROFESSIONAL: Was originally selected by Los Angeles-NL in the 31st round of the 2008 First-Year Player Draft.

CAREER HIGHS

IP: 6.2, 4/27/13 vs. MIL Walks: 9, 6/2/13 at COL SO: 8, 5/19/13 at ATL CG: - -

Low-Hit CG: - -Win-Streak: 1. 3x. last 8/31/18



						MAG	ILL'S	PIT	CHING	RECO	RD	11.5.5.1		25-15-		0.000000	2.3-2-2.5		
YEAR	TEAM	W-L	ERA	G	GS	CG	SH	SV	IP.	Н	R	ER	HR	НВ	BB	SO	WP	K/9	BAA
2008	GCL Dodgers	1-2	3.34	11	3	0	0	1	29.2	30	16	11	2	0	9	25	5	7.6	.265
2009	Ogden	6-3	4.00	15	15	0	0	0	72.0	59	43	32	7	7	30	55	4	6.9	.224
2010	Great Lakes	7-4	3.28	24	20	1	0	2	126.1	87	50	46	13	5	52	135	10	9.6	.194
2011	Rancho Cucamong	ga 11-5	4.33	26	21	0	0	0	139.1	156	78	67	15	2	52	126	9	8.1	.280
2012	Chattanooga	11-8	3.75	26	26	0	0	0	146.1	127	71	61	8	3	61	168	10	10.3	.232
2013	AZL Dodgers	0-0	0.00	1	1	0	0	0	3.0	1	0	0	0	0	0	3	0	9.0	.100
	Albuquerque	6-2	3.47	18	16	0	0	0	85.2	72	34	33	7	- 1	50	101	5	10.6	.238
	LOS ANGELES-NL	0-2	6.51	6	6	0	0	0	27.2	27	25	20	6	- 1	28	26	. 1	8.5	.257
2014	Albuquerque	7-6	5.21	36	12	0	0	0	84.2	80	53	49	8	6	59	70	13	7.4	.254
2015	Louisville	1-1	7.90	3	3	0	0	0	13.2	22	12	12	2	1	8	13	3	8.6	.379
2016	Pensacola	0-0	6.52	9	0	0	0	1	9.2	12	7	7	0	0	6	16	3	14.9	.308
	Louisville	4-1	4.46	29	0	0	0	1	42.1	40	24	21	6	0	21	43	4	9.1	.250
	CINCINNATI	0-0	6.23	5	0	0	0	0	4.1	5	3	3	1	0	5	1	0	2.1	.357
2017	AZL Padres 2	0-0	0.00	1	1	0	0	0	2.0	1	0	0	0	0	1	5	0	22.5	.143
	El Paso	6-5	3.95	19	16	0	0	0	95.2	105	47	42	13	5	41	73	0	6.9	.285
2018	Rochester	0-0	0.00	5	0	0	0	2	8.2	5	0	0	0	0	2	13	2	13.5	.161
	MINNESOTA	3-3	3.81	40	0	0	0	0	56.2	58	24	24	-11	3	23	56	0	8.9	.262
Minor	League Totals	60-37	3.99	223	135	1	0	6	859.0	797	435	381	81	30	392	846	68	8.9	.248
Major	League Totals	3-5	4.77	51	6	0	0	0	88.2	90	52	47	18	4	56	83	1	8.4	.265

		MA	GILL'S CARE	ER FIELDING	RECORD			
POSITION	PCT	G	PO	Α	E	TC	DP	PB
Pitcher	1.000	51	2	9	0	- 11		

				MAG	LL'S	BATT	ING F	ECO	RD								
BATTING		AVG	AB	R	Н	2B	3B	HR	RBI	SH	SF	HBP	BB	SO	SB	OBP	OPS
Career	20 30 40	.000	8	0	0	0	0	0	0	1	0	0	0	6	0	.000	.000

		TWINS MO	ST RUNS SCORED IN A GAME		
RUNS	DATE/OPPONENT	RUNS	DATE/OPPONENT R	RUNS	DATE/OPPONENT
24	4/24/96 at Detroit	17	5/25/65 at Boston	15	5/14/64 vs. Chicago-AL
23	6/4/02 vs. Cleveland		7/24/76 at Chicago-AL		7/2/64 at Boston
21	5/20/94 vs. Boston		7/25/83 vs. Milwaukee		5/15/76 at California
	6/4/94 at Detroit		5/29/92 vs. Detroit		7/10/77 vs. Seattle
20	4/27/80 vs. Oakland		8/10/94 vs. Boston		5/7/78 at Baltimore
	7/6/07 at Chicago-AL		7/2/16 vs. Texas		9/9/80 vs. Milwaukee
	5/21/09 at Chicago-AL		9/2/17 vs. Kansas City		5/22/88 at Texas
	8/22/14 vs. Detroit	16	9/7/69 at Oakland		5/24/92 at Detroit
	6/13/17 vs. Seattle		5/8/79 vs. Toronto		6/4/92 vs. Texas
19	6/26/77 vs. Chicago-AL		6/30/79 vs. Chicago-AL		9/19/00 vs. Texas
	5/20/89 at Texas		5/18/83 vs. Oakland		6/12/03 vs. Colorado
	7/26/10 at Kansas City		4/24/90 vs. Detroit		5/9/06 at Texas
	7/16/12 vs. Baltimore		5/25/90 vs. Boston		7/31/06 vs. Texas
18	9/5/76 vs. Chicago-AL		4/3/96 vs. Detroit		5/21/10 vs. Milwaukee
	9/10/76 vs. Kansas City		4/30/96 vs. Kansas City		5/8/13 at Boston
	4/15/79 at Seattle		7/15/96 vs. Chicago-AL		8/20/15 at Baltimore
	5/16/03 vs. Chicago-AL		7/25/96 vs. Boston		7/10/16 at Texas
	9/4/12 at Chicago-AL		6/19/03 at Kansas City		8/16/18 vs. Detroit
			6/1/04 vs. Tampa Bay		
			5/20/06 at Milwaukee		
			5/13/07 vs. Detroit		
			8/3/14 at Chicago-AL		
			9/12/17 vs. San Diego		



H/W: 6-5/240 B/T: R/R Opening Day Age: 29 Born: 9/23/1989 in Longview, WA Resides: Kelso, WA Acquired: Trade with PHI, 12/6/12 M.L. Service: 4 years, 12 days Options Used: 3 of 3 Contract Status: Signed thru 2019

PERSONAL: Trevor J. May...Twitter: @trevmay65...lnstagram: @trevmay65...2008 graduate of Kelso (WA) High School where he was a valedictorian...went 11-1 his senior year to help team to the Class 3A state championship game..enjoys many hobbies, which includes writing and producing house music, live DI's under several monikers, wrote a blog in 2017 for MLBtraderumors, and most recently has become a regular streamer on Twitch.tv under the name "lamTrevorMay"...Fortnite is his game of choice...participated in Twins Winter Caravan in 2016 and '17...very active on social media, Instagram and Twitter as well as Youtube at youtube.com/iamtrevormay.com...grew up a Ken Griffey, Jr. fan and is a Seattle Seahawks fan.

CAREER HIGHLIGHTS: Underwent "Tommy John" surgery in March of 2017...starting pitcher throughout professional career but moved to bullpen for most of 2015 and into 2016...selected to play in SiriusxM Futures Game at Target Field in 2014 but did not pitch (injury)...in 2014, finished third in Twins organization in strikeouts (138), behind Phil Hughes (186) and Alex Meyer (153)...ranked ninth-best prospect and best changeup in Twins system by Baseball America entering 2015, and eighth-best prospect and best changeup in the Twins system by Baseball America entering 2014...acquired by Twins from Philadelphia at Winter Meetings in December of 2012 along with pitcher Vance Worley in exchange for outfielder Ben Revere... originally Philadelphia's fourth round pick in 2008 First-Year Player Draft.

CAREER HIGHS

IP: 7.0, 2x, last 6/3/15 at BOS

SO: 10, 9/14/14 at CWS

Walks: 7, 8/9/14 at OAK

CG: - -Low-Hit CG: - -

Win-Streak: 4, 7/6-8/7/15



2018:

- * Spent the first half of the season on the 60-day DL recovering from "Tommy John" surgery he had in March of 2017.
- Made one rehab start in Single-A Ft. Myers before being activated from the disabled list and optioned to Triple-A Rochester on June 7.
- In 13 games (4 starts) with the Red Wings, went 0-4, 4.00 ERA (27.0 IP, 12 ER) with 16 walks and 25 strikeouts.
- Recalled from Triple-A Rochester July 31 and made season debut that same day, allowing one run on two hits in 1.0 inning with a strikeout
 vs. Cleveland...his first major league appearance in 688 days.
- # 11 of first 13 appearances were scoreless, going 3-0, 1.88 ERA (14.1 IP, 3 ER) with three walks and 22 strikeouts in that span.
- Made the start as the Opening Pitcher September 4 at Houston, allowing four runs on five hits in 1.0 inning pitched and was dealt the loss.
- We Hosted "Fortday" at Target Field September 9, pre-game vs. Kansas City...gamers and baseball fans were invited to watch professional gamers BasicallylDoWork and Jordan Fisher play the online game Fortnite live on the videoboards at Target Field.
- * Earned first career save on 29th birthday September 23 at Oakland, pitching 1.1 scoreless innings of relief.
- Finished season with eight of 10 final appearances being scoreless (1.80 ERA), including six straight appearances to end season...went 3-for-3 in save opportunities in season's final week.
- * Held left-handed hitters to a .195 average and right-handers to a .241 average.

2017: Diagnosed with torn ulnar collateral ligament in right elbow March 11...underwent "Tommy John" surgery March 22 and missed the entire season...officially placed on 60-day disabled list March 22.

2016: Made Twins Opening Day roster for first time in career...posted a 1.89 ERA (19.0 IP, 4 ER) with opponents hitting .181, eight walks and 27 strikeouts, through May 10...ranked second in baseball in strikeouts (40) among relievers through games of June 1, trailing only New York-AL's Dellin Betances (47)...placed on 15-day disabled list June 10 with low back spasms...pitched in four games for Triple-A Rochester on rehab assignment; returned from rehab assignment and reinstated July 5...appeared in 100th career game August 4 at Cleveland...placed back on 15-day disabled list August 10 with low back strain; reinstated September 9 but made just one more appearance before placed back on disabled list September 12, ending his season...held left-handed hitters to a .153 (9-for-59) batting average with Minnesota and right-handed hitters to a .275 (30-for-109) average...posted a strikeout-per-9.0 linnings pitched ratio of 12.66, seventh best in the AL and 10th in baseball (minimum of 40.0 IP).

2015: Played in third career Twins spring training and was optioned to Triple-A Rochester March 28...was slated to be Triple-A Rochester's third starter but was recalled by Minnesota on April 11 when Ricky Nolasco was placed on DL with right elbow inflammation...made start in Home Opener April 13 vs. Kansas City, allowing five runs on eight hits in 5.1 innings pitched with one walk and four strikeouts and was issued the loss pitched 7.0-shutout innings with two hits allowed, no walks and nine strikeouts, which tied a season-high (previous May 23 at Chicago-AL) June 3 at Boston...moved to the bullpen upon Ervin Santana's reinstatement from the 80-day restricted list in beginning of July; had gone 4-7, 4.37 ERA (80.1 IP, 39 ER) with 18 walks and 71 strikeouts in 15 starts...held opponents scoreless in 14 consecutive relief appearances (13.0 IP) from July 25-August 28...recorded six holds from August 21 through the end of the season, the most on the Twins in that span...went 4-8, 4.43 ERA

(83.1 IP, 41 ER) with 18 walks and 73 strikeouts in 16 starts and 4-1, 2.87 ERA (31.1 IP, 10 ER) with eight walks and 37 strikeouts in 32 relief appearances...led all AL rookies in strikeouts-per-walk (4.23) with a minimum of 100.0 IP and ranked fourth in strikeouts (110), tied for seventh in games (48) and tied for ninth in holds (7).

2014: Optioned to Triple-A Rochester from Twins spring training March 9...selected to pitch in SiriusXM Futures Game at Target Field, replacing St. Louis prospect Marco Conzalez (recall)...placed on 7-day disabled list June 26 with right calf strain (suffered June 21 at Buffalo); could not play in Futures Game (replaced by teammate Alex Meyer)...reinstated July 13 and made four starts for the Red Wings before being recalled August 9...made major league debut in a start August 9 at Oakland, allowing four runs on three hits and seven walks in 2.0 innings pitched, being dealt the loss...earned first major league win September 3 vs. Chicago-AL, allowing three runs on six hits in 5.0 innings pitched, with one walk and six strikeouts as the Twins won 11-4...set season and career-high with 10 strikeouts (6.0 IP) September 14 at Chicago-AL; eighth different rookie in club history to record double-digit strikeouts; 12th different time, and first since Matt Garza in 2007...combined to go 11-12, 4.44 ERA (144.0 IP, 71 ER) with 61 walks and 138 strikeouts between Rochester and Minnesota...finished third in the organization in strikeouts (138), behind Phil Hughes (186) and Alex Meyer (153)...ranked ninth best prospect and best changeup in Twins system by Baseball America entering 2015.

2013: Pitched in first Twins major league spring training and optioned March 11...named Twins minor league Player of the Week for June 21, tossing 7.2 shutout innings with four hits allowed, one walk and nine strikeouts, earning the win June 18 at Erie...named to Eastern League All-Star East team but did not play...led the Eastern League in strikeouts (159), tied for first in starts (27) and ranked fifth in innings pitched (151.2)...led the Rock Cats in wins (9)...played in the Arizona Fall League with Glendale Desert Dogs, going 0-2, 3.21 ERA (14.0 IP, 5 ER) with four walks and 12 strikeouts in nine games (1 start)...named eighth best prospect and best changeup in the Twins system by Baseball America entering 2014.

2012: Led the Eastern League in strikeouts (151), was tied for first in starts (28), tied for eighth in wins (10), and 10th in innings (149.2)...struck out seven-plus batters in nine of 28 starts and eight-plus in four starts; averaged 9.1 strikeouts-per-9.0 innings pitched...acquired by Twins via trade with Philadelphia along with pitcher Vance Worley, in exchange for outfielder Ben Revere December 12.

2011: Named Phillies Pitcher of the Week May 30-June 5...named Phillies minor league Pitcher of the Month for June, going 2-2, 1.50 ERA (30.0 IP, 5 ER) with 13 walks and 40 strikeouts in five starts...named to Florida State League All-Star team and earned the win (1.0 IP)...named FSL Pitcher of the Week twice...struck out 208 batters in 151.1 IP (12.37 K/9.0 IP), third-most in all of minor league baseball...led the Florida State League in strikeouts and shutouts (2), tied for second in complete games (3) and starts (27), and ranked third in innings pitched (151.1)...given Paul Owens Award as best pitcher in the Phillies minor league system...named the top prospect in the Phillies minor league system by Baseball America entering 2012.

2010: Selected as a Florida State League Midseason All-Star...named Phillies minor league Pitcher of the Week July 26-August 1...named the fifth best prospect in the Phillies minor league system by Baseball America entering the 2011 season.

2009: Named Phillies minor league Pitcher of the Week August 31-September 7...averaged 11.06 strikeouts-per-9.0 IP...held opponents to a .211 batting average...went 1-0, 0.00 ERA (11.0 IP) with 11 strikeouts in two postseason starts.

2008: Began professional career with the GCL Phillies...participated in Florida Instructional League.

PROFESSIONAL: Selected by Philadelphia in fourth round of 2008 First-Year Player Draft; signed by Dave Ryles.

					Coconn	MA	Y'5	anci	HING R	=(40) 8				3300	216.2				
YEAR	CLUB	W-L	ERA	G	GS	CG	SH	SV	IP	Н	R	ER	HR	НВ	BB	SO	WP	K/9	BAA
2008	GCL Phillies	1-1	3.75	5	2	0	0	0	12.0	11	7	5	0	1	7	11	1	8.3	.256
2009	Lakewood	4-1	2.56	15	15	0	0	0	77.1	58	24	22	3	2	43	95	6	11.1	.211
2010	Clearwater	5-5	5.01	16	14	0	0	0	70.0	53	41	39	7	5	61	90	9	11.6	.212
	Lakewood	7-3	2.91	11	11	. 0	0	0	65.0	51	22	21	3	1	20	92	5	12.7	.214
2011	Clearwater	10-8	3.63	27	27	3	2	0	151.1	121	65	61	8	5	67	208	8	12.4	.221
2012	Reading	10-13	4.87	28	28	0	0	0	149.2	139	87	81	22	11	78	151	8	9.1	.249
2013	New Britain	9-9	4.51	27	27	2	2	0	151.2	149	79	76	14	8	67	159	7	9.4	.256
2014	Rochester	8-6	2.84	18	18	1	1	0	98.1	75	33	31	4	0	39	94	2	8.6	.209
	MINNESOTA	3-6	7.88	10	9	0	0	0	45.2	59	41	40	7	2	22	44	3	8.7	.314
2015	MINNESOTA	8-9	4.00	48	16	0	0	0	114.2	127	53	51	11	4	26	110	4	8.6	.279
2016	Rochester	0-1	2.45	4	0	0	0	1	3.2	-1	1	1	0	001	1	6	1	14.7	.083
92E	MINNESOTA	2-2	5.27	44	0	0	0	0	42.2	39	26	25	7	2	17	60	10	12.7	.232
2017	MINNESOTA						D	ID NO	T PLAY -	INJURE	D								
2018	Ft. Myers	0-0	0.00	1	1	0	0	0	3.0	1	0	0	0	0	3	5	0	15.0	.100
	Rochester	0-4	4.00	13	4	0	0	2	27.0	24	14	12	2	1	16	25	1	8.3	.238
	MINNESOTA	4-1	3.20	24	- 1	0	0	3	25.1	21	9	9	4	1	5	36	1	12.8	.221
Minor	League Totals	54-51	3.88	165	147	6	5	3	809.0	683	373	349	63	35	402	936	48	10.4	.230
Major	League Totals	17-18	4.93	126	26	0	0	3	228.1	246	129	125	29	9	70	250	18	9.9	.272

		MA	Y'S CAREE	R FIELDING R	ECORD			
POSITION	PCT	G	PO	A	E	TC	DP	PB
Pitcher	.815	126	8	14	5	27	0	

			MA	Y'S B	ATTI	NG RE	COR]								
BATTING	AVG	AB	R	Н	2B	3B	HR	RBI	SH	SF	HBP	BB	SO	SB	OBP	OPS
Career	000	3	0	0	0	0	0	0	0	0	0	0	3	0	.000	000



ADALBERTO MEJIA



LEFT-HANDED PITCHER

H/W: 6-3/195 B/T: R/L Opening Day Age: 25 Born: 6/20/1993 in Loma de Cabrera, DR Resides: Bonao, DR Acquired: Trade with SF, 7/2B/16 M.L. Service: I year, 52 days Options Used: 3 of 3 Contract Status: Signed thru 2019

PERSONAL: Adalberto Mejía (add-al-BARE-toh meh-HEE-uh)...wife Alejandrina...daughter Aleisha...hobbies include going to the pool and spending time with family.

2018

- * Optioned from Twins spring training to Triple-A Rochester March 13.
- # Opened season as Red Wings' number two starter.
- ₱ Went 4-2, 2.74 ERA (49.1 IP, 15 ER) with 16 walks and 50 strikeouts in 11 starts.
- Recalled June 30 to make start that day at Chicago-NL, allowing four runs on six hits in 4.0 innings pitched; optioned back to Rochester July 2.
- Pitched in four more games for the Red Wings and was recalled again July 21.
- Made four appearances (3 starts) for the Twins July 23-August 7, going 2-0, 0.49 ERA (18.1 IP, 1 ER) with six walks and 12 strikeouts.
- Placed on 10-day disabled list with a left wrist strain August 9 and missed the rest of the season.
- * Transferred to 60-day disabled list September 1.

2017: Pitched in first spring training with the Twins (2nd of career) and optioned to Triple-A Rochester April 23...made four starts for the Red Wings, going 0-1, 3.48 ERA (20.2 IP, 8 ER) with three walks and 16 strikeouts...added as 26th man for doubleheader May 21 vs. Kansas City; started Game 2 that day, earning his first major league win, allowing three runs on five hits in 7.0 innings pitched...recalled back to Minnesota May 26 and was part of Twins starting rotation...won three straight starts June 23-July 3, posting a 1.53 ERA (17.2 IP, 3 ER) in that span...placed on 10-day disabled list August 9 with left arm brachialis strain; made three rehab starts, two with Triple-A Rochester and one with Double-A Chattanooga in the Lookouts' playoff series; reinstated September 13...went 2-2, 2.70 ERA (36.2 IP, 11 ER) in eight road starts and 2-5, 5.58 ERA (61.1 IP, 38 ER) in 13 home starts...his 21 starts were the most for a Twins rookie since Scott Diamond in 2012 (27)...ranked fourth on Twins staff in starts (21), innings pitched (98.0) and strikeouts (85)...finished third among AL rookies in strikeouts (85) and fifth in innings pitched (98.0).

2016: Attended Giants spring training; optioned to Double-A Richmond March 14...began season with Richmond going 3-2, 1.94 ERA (65.0 IP, 14 ER) with 16 walks and 58 strikeouts in 11 starts...promoted to Triple-A Sacramento June 17...went 4-1, 4.20 ERA (40.2 IP, 19 ER) with 11 walks and 3 strikeouts in seven starts for Sacramento...traded to Minnesota in exchange for infielder Eduardo Nuñez July 28...reported to Triple-A Rochester... made three starts for the Red Wings going 1-2, 4.66 ERA (19.1 IP, 10 ER) with three walks and 20 strikeouts before being recalled August 20... made major league debut August 20 at Kansas City, allowing two runs on five hits in 2.1 innings of relief...optioned back to Rochester following the game...combined to go 9-5, 3.00 ERA (132.0 IP, 44 ER) with 30 walks and 126 strikeouts in 22 starts between Richmond, Sacramento and Rochester...named sixth best prospect and best control in Twins system by Baseball America. entering 2017.

2015: Returned from his suspension in June after testing positive for banned substance...posted a record of 5-2, 2.45 ERA (51.1 IP, 14 ER) over 12 appearances (nine starts) for Double-A Richmond...pitched in the Arizona Fall League, going 2-2 with a 3.48 ERA in seven starts for the Scottsdale Scorpions...was invited to Giants Major League spring training camp for the first time in his career...added to the Giants 40-man roster on November 20, 2015...ranked by Baseball America as the Giants No. 10 prospect entering the 2016 season.

2014: Ranked as the Giants fourth best prospect entering the season...spent entire season with Double-A Richmond, going 7-9, 4.67 ERA (108.0 IP, 56 ER) in 22 appearances (21 starts)...was placed on the disabled list with plantar fasciitis from July 5-13...also missed seven days on the disabled list with a blister (July 21-27)...suspended for 50 games by Major League Baseball for testing positive for a banned stimulant on November 14, 2014.

2013: Spent a majority of the season with Single-A San Jose (San Francisco)...made 16 starts for San Jose going 7-4, 3.31 ERA (87.0 IP, 32 ER)... made one start for Triple-A Fresno allowing two runs on five hits in 5.0 innings.

2012: Spent entire season with Single-A Augusta (San Francisco), making 30 appearances (14 starts)...went 6-5, 4.04 ERA (78.0 IP, 35 ER) with 13 walks and 44 strikeouts in 14 starts.

2011: Began professional career with the DSL Giants, making 13 starts and posting a 1.42 ERA (76.0 IP, 12)...did not allow a home run all season and walked eight compared to striking out 71.

PROFESSIONAL: Signed by San Francisco as an undrafted free agent February 1, 2011.

CAREER HIGHS

IP: 7.0, 2x, last 7/3/17 vs. LAA SO: 6, 4x, last 8/3/17 vs. TEX Walks: 5, 6/23/17 at CLE CG: --

Low-Hit CG: --

Win-Streak: 3, 6/23-7/3/17



						ME.	JIA'S	PIT	CHING	RECO	RD			22-13-1					
YEAR	CLUB	W-L	ERA	G	GS	CG	SHO	S	IP	Н	R	ER	HR	НВ	BB	SO	WP	K/9	BAA
2011	DSL Giants	5-2	1.42	13	13	0	0	0	76.0	58	18	12	0	6	8	71	2	8.4	.209
2012	Augusta	10-7	3.97	30	14	1	0	0	106.2	122	57	47	4	4	21	79	6	6.7	.284
2013	Fresno	0-0	3.60	1	1	0	0	0	5.0	5	2	2	2	0	2	2	0	3.6	.250
	San Jose	7-4	3.31	16	16	0	0	0	87.0	75	34	32	11	1	23	89	5	9.2	.228
2014	Richmond	7-9	4.67	22	21	0	0	0	108.0	119	62	56	9	0	31	82	2	6.8	.283
2015	Richmond	5-2	2.45	12	9	0	0	0	51.1	38	14	14	2	1	18	38	2	6.7	.204
2016	Richmond	3-2	1.94	11	11	0	0	0	65.0	48	16	14	4	1	16	58	3	8.0	.203
	Sacramento	4-1	4.20	7	7	0	0	0	40.2	42	19	19	5	0	11	43	0	9.5	.263
	MINNESOTA	0-0	7.71	1	0	0	0	0	2.1	5	2	2	0	0	1	0	0	0.0	.455
	Rochester	2-2	3.76	4	4	0	0	0	26.1	28	11	11	3	1	3	25	0	8.5	.269
2017	Rochester	1-1	2.83	6	6	0	0	0	28.2	26	9	9	- 1	0	6	22	1	6.9	.241
	MINNESOTA	4-7	4.05	21	21	0	0	0	98.0	110	52	49	13	5	44	85	2	7.8	.281
2018	Rochester	5-3	3.27	15	12	0	0	0	63.1	55	25	23	3	1	20	62	1	8.8	.229
	MINNESOTA	2-0	2.01	5	4	0	0	0	22.1	17	5	5	1	2	9	13	2	5.2	.215
Minor	League Totals	49-33	3.27	137	114	1	0	0	658.0	616	267	239	44	15	159	571	22	7.8	.245
Major	League Totals	6-7	4.11	27	25	0	0	0	122.2	132	59	56	14	7	54	98	4	7.2	.274

MEJIA'S CAREER FIELDING RECORD								
POSITION	PCT	G	PO	A	e E	TC	DP	PB
Pitcher	.810	27	5	12	4	21	0	





H/W: 6-4/220 R/T· R/R Opening Day Age: 27 Born: 5/3/1991 in Andover. MN Resides: Leawood, KS

Acquired: Signed as minor league free agent, 12/17/18 M.L. Service: 3 years, 47 days Options Used: 3 of 3 Contract Status: Signed thru 2019

PERSONAL: Michael William Morin (pronounced MORE-in)...Twitter: @MrMoosh28...attended Shawnee Mission South High School (Overland Park, KS) and the University of North Carolina at Chapel Hill...appeared in 94 games (7 starts) in three seasons for the Tar Heels from 2010-12, going 15-9, 3.67 ERA (161.2 IP, 66 ER) with 32 saves, 51 walks and 164 strikeouts.

- Pitched in sixth career spring training, his first with Seattle after being claimed off waivers from Kansas City in December.
- * Outrighted in the middle of spring training (March 14) and reported to Triple-A Tacoma, making 20 appearances, posting a 3.24 ERA (25.0 IP, 9 ER) with a .242 opponent batting average.
- Contract selected by Seattle June 8...appeared in two games for the Mariners, designated for release for assignment and reported back to Triple-A Tacoma June 16.
- Selected again shortly after by the Mariners for one appearance and outrighted for a third time to Tacoma where he finished the season.
- © Combined to go 5-2, 4.06 ERA (57.2 IP, 26 ER) with 14 walks, 58 strikeouts and three saves in 44 games between Tacoma and Seattle.

2017: Combined to post a 7.20 ERA (20.0 IP, 16 ER) with 16 strikeouts in 16 relief appearances with Los Angeles-AL and Kansas City....had seven stints in majors, including six with Los Angeles-AL from April 7-21, May 27-June 1, June 13-14, June 20-21, July 4-14 and August 25-26...placed on 10-day disabled list April 21-May 27 with neck tightness...designated for assignment by Los Angeles-AL September 5 and claimed off waivers by Kansas City September 12...retired 10 of first 12 batters faced over first four scoreless appearances with Kansas City.

2016: Set Los Angeles-AL club record with streak of nine consecutive games without allowing a baserunner (April 18-May 6); previous record held by Troy Percival (8, April 21-May 11, 1996)...had streak of 11 straight games (10.0 IP) without allowing a hit from April 18-May 11, tiedsecond-longest no-hit appearance streak in Angels history (Ernesto Frieri, 13 in 2012)...stranded 34 of 42 inherited runners...81% stranded rate ranked seventh in AL (min. 30 inherited runners)...among Angels relievers, ranked tied for first with 13 holds, second with 60 appearances and third with 55.2 innings pitched.

2015: Split season between Los Angeles-AL, Triple-A Salt Lake and AZL Angels...placed on 7-day disabled list May 24 with a left oblique strain; went on rehab assignment with AZL Angels and reinstated June 24...earned first career major league save September 27 vs. Seattle with perfect ninth inning...struck out 13.0 batters-per-9.0 innings (26 K, 18.0 IP) in 23 post-All-Star Break games for the Angels...ranked seventh on the Angels staff in appearances despite missing much of season.

2014: Named by Baseball America as having best changeup and best control in the Los Angeles-AL system entering the season...opened season with Double-A Arkansas and did not allow a run in five appearances (5.0 IP) before being promoted to Triple-A Salt Lake April 16...promoted to Angels April 27...made major league debut April 30 vs. Cleveland...started big league career with eight straight scoreless appearances (8.2 IP)... earned first career win June 21 vs. Texas with a scoreless inning pitched...ranked third among American League rookies with 60 appearances... missed 13 games on disabled list with a left foot laceration from August 4-16...made one appearance for Angels during 2014 ALDS vs. Kansas City...pitched one inning during Game 3 at Kauffman Stadium and allowed two earned runs on three hits including home run by Mike Moustakas.

2013: Began season with Single-A Inland Empire (Los Angeles-AL) and went 3-1, 1.85 ERA (39.0 IP, 8 ER) with 13 saves in 30 games for 66ers before being promoted to Double-A Arkansas in late June...pitched in 26 games for the Travelers, with record of 0-2, 2.03 ERA (31.0 IP, 7 ER) and 10 saves...combined to record 76 strikeouts with just 10 walks in 70.0 innings pitched with Inland Empire and Arkansas...named Angels Minor League Pitcher of the Year for 2013...played in Arizona Fall League, posting a 2.03 ERA (13.1 IP, 3 ER).

2012: Spent first professional season with Rookie Orem (Los Angeles-AL), going 2-2, 4.93 ERA (34.2 IP, 19 ER) and four saves in 24 games.

PROFESSIONAL: Originally selected by Kansas City in the 40th round of the 2009 First-Year Player Draft but elected to play collegiately at University of North Carolina...selected by Los Angeles-AL in the 13th round of the 2012 First-Year Player Draft; signed by Angels scout Brandon McArthur.

IP: 2.2. 4/9/17 vs. SEA SO: 4, 6/12/16 vs. CLE Walks: 2, 4x, last 6/13/17

CG: - -I nw-Hit CG- - -

Win-Streak: 2, 4x, last 10/2/15-4/12/16





						MOR	IN'S	PITO	CHING	RECO	RD		111,11.00						
YEAR	CLUB	W-L	ERA	G	GS	CG	SH	SV	IP	Н	R	ER	HR	НВ	BB	SO	WP	K/9	BAA
2012	Orem	2-2	4.93	24	0	0	0	4	34.2	34	23	19	2	1	14	29	6	7.5	.262
2013	Arkansas	0-2	2.03	26	0	0	0	10	31.0	26	7	7	2	2	5	33	3	9.6	.230
	Inland Empire	3-1	1.85	30	0	0	0	13	39.0	30	9	8	2	1	5	43	0	9.9	.221
2014	Salt Lake	0-1	12.00	4	0	0	0	2	3.0	7	5	4	1	0	0	5	0	15.0	.438
	Arkansas	1-0	0.00	5	0	0	0	3	5.0	3	0	0	0	0	0	6	0	10.8	.176
	Inland Empire	0-0	0.00	1	0	0	0	1	1.0	1	0	0	0	0	0	2	0	18.0	.250
	LOS ANGELES-AL	4-4	2.90	60	0	0	0	0	59.0	51	22	19	3	3	19	54	3	8.2	.234
2015	Salt Lake	4-2	6.23	14	0	0	0	1	17.1	25	14	12	3	2	6	19	1	9.9	.342
	AZL Angels	0-0	0.00	1	1	0	0	0	1.0	1	0	0	0	0	0	1	0	9.0	.250
	LOS ANGELES-AL	4-2	6.37	47	0	0	0	1	35.1	36	28	25	3	2	9	41	0	10.4	.265
2016	Salt Lake	0-1	3.60	11	0	0	0	2	10.0	8	4	4	2	1	1	11	0	9.9	.238
	LOS ANGELES-AL	2-2	4.37	60	0	0	0	0	55.2	52	31	27	6	1	15	49	1	7.9	.250
2017	Salt Lake	0-1	3.20	22	1	0	0	1	39.1	34	14	14	5	2	7	25	0	5.7	.238
	LOS ANGELES-AL	0-0	6.91	10	0	0	0	0	14.1	21	- 11	- 11	3	1	2	10	0	6.3	.350
	KANSAS CITY	0-0	7.94	6	0	0	0	0	5.2	8	5	5	0	0	3	6	0	9.5	.333
2018	Tacoma	5-2	3.86	41	3	0	0	3	53.2	51	25	23	3	1	13	52	3	8.7	.250
	SEATTLE	0-0	6.75	3	0	0	0	0	4.0	6	3	3	0	0	- 1	6	0	13.5	.375
Minor	League Totals	15-12	3.49	179	5	0	0	40	235.0	220	101	91	20	10	51	226	13	8.7	.251
Major	League Totals	10-8	4.66	186	0	0	0	1	174.0	174	100	90	15	7	49	166	4	8.6	.263

MORIN'S CAREER FIELDING RECORD									
POSITION	PCT	G	PO	Α	E	TC	DP	PB	
Pitcher	.939	186	12	19	2	33	1		

BASEBALL TERMINOLOGY IN SPANISH

Batting Average	Promedio de bateo
	Bola
Catcher	Receptor
	Jardinero Central
	Cambio
Curveball	Curva
Designated Hitter	Bateador Designado
Disabled List	Lista de Lesionados
Double	Doble
Earned Run Average	Promedio de Carreras Permitidas
Fastball	Recta
First Baseman	Inicialista
Hit	Imparable
Home Run	Cuadrangular
Innings Pitched	Entradas Lanzadas
Knuckleball	Bola de Nudillos

Leftfielder	Jardinero Izquierdo
Mound	Montículo
Pitcher	Lanzador
RBI	Carrera Empujada
Rightfielder	Jardinero Derecho
Runs Scored	Carreras Anotadas
Save	Salvados
Second Baseman	Intermedista
Shortstop	Campo Corto
Single	Sencillo
	Slider
Stolen Bases	Bases Robadas
Strikeouts	Ponches
Third Baseman	Antesalista
Wins	Ganados



LEFT-HANDED PITCHER

H/W: 6-0/225 B/T: L/L Opening Day Age: 24 Born: I/9/1995 in Cabimas, VZ Resides: Weston, FL Acquired: Trade with ARI, 7/27/17 M.L. Service: III days Options Used: I of 3 Contract Status: Signed thru 2019

PERSONAL: Gabriel Jose Moya Barrios...Instagram: @gjmoya 58

2018:

- Made Twins Opening Day roster, the first of his career.
- Began the season appearing in five games for the Twins, allowing six runs on six hits in 5.0 innings
 pitched before being optioned to Triple-A Rochester April 22 (Phil Hughes reinstated from disabled list).
- Appeared in 20 games for the Red Wings from April 25-June 30, posting a 1.64 ERA (33.0 IP, 6 ER)
 with nine walks and 38 strikeouts.
- Recalled from Rochester July 3 to appear in one game for Minnesota on July 3 at Milwaukee, pitching 2.0 perfect innings; optioned back July 4.
- Appeared in six more games for the Wings and was recalled by Minnesota for final time July 28, finishing the season with the Twins.
- Recorded first career win August 3 vs. Kansas City, allowing two runs on four hits in 1.2 innings pitched.
- Was Twins Opening Pitcher September 2 at Texas, the Twins' first time experimenting with an Opener and Primary Pitcher; allowed two runs on one hit in 1.0 inning pitched.
- * Was the Opening Starter six times, going 0-1, 3.86 ERA (7.0 IP, 3 ER) with three walks and four strikeouts.
- * Went 3-0, 3.24 ERA (16.2 IP, 6 ER) in 15 home games and 0-1, 5.95 ERA (19.2 IP, 13 ER) in 20 road games.
- © Combined to go 4-2, 3.19 ERA (79.0 IP, 28 ER) with 25 walks and 81 strikeouts in 61 games between Minnesota and Rochester.

2017: Began the season with Double-A Jackson (Arizona)...rated as the 25th-best prospect in the Arizona system by MLB.com prior to the season... went 17-for-17 in save opportunities with the Generals...did not allow an earned run in last 24 appearances with the Generals (30.1 IP, 1 unearned run)...named Southern League Midseason All-Star after posting a record of 4-1, 1.15 ERA (31.1 IP, 4 ER) with 12 walks, 50 strikeouts and a .135 opponent batting average...named the Southern League Relief Pitcher of the Month for June after pitching 13.0 scoreless innings in 10 appearances, allowing five hits and two walks with 17 strikeouts and a .119 opponent batting average...acquired by Minnesota in exchange for catcher John Ryan Murphy on July 27 and reported to Double-A Chattanooga...appeared in 13 games for the Lookouts, going 7-for-7 in saves while posting a 0.61 ERA (14.2 IP, 1 ER) with three walks, 19 strikeouts and a .157 opponent batting average...named Southern League Postseason All-Star... contract selected by Minnesota September 12...made major league debut September 12 vs. San Diego, pitching 1.0 scoreless inning...recorded first strikeout, fanning Jabari Blash...earned first career save October 1 vs. Detroit, pitching 1.2 perfect innings...earned a MiLBY Award, which recognizes Top Relief Pitcher in Minor League Baseball, shared with Yankees' Raynel Espinal.

2016: Began the season with Single-A Visalia (Arizona) and made one appearance before being transferred to Single-A Kane County...made 12 appearances with the Cougars, allowing a run in just two of the 12...transferred to Visalia May 22 and finished the season with the Rawhide making 40 appearances...finished the season going 4-for-5 in save opportunities over his final eight appearances.

2015: Spent second full season with Single-A Missoula (Arizona) making 25 appearances, all in relief...pitched for Aguilas del Zulia in the Venezuelan Winter League following the season, appearing in 24 games.

2014: Spent the entire season with Single-A Missoula (Arizona)...began the season as a starter before making three relief appearances in his final five outings...12 starts on the season are the only starts of his career.

2013: Spent his entire second season with the DSL Diamondbacks as the team's closer...converted six saves in nine opportunities...played in two games for Aguilas del Zulia in the Venezuelan Winter League.

2012: Began professional career with the DSL Diamondbacks.

PROFESSIONAL: Signed by Arizona as an undrafted free agent, March 27, 2012; signed by scout Marlon Urdaneta.

CAREER HIGHS IP: 2.2. 8/9/18 at CLE

SO: 4, 7/3/18 at MIL

Walks: 2, 9/7/18 vs. KC CG: - -

Low-Hit CG: - -

Win-Streak: 3, 8/3-8/15/18



						MO	YA'S	PITC	HING R	ECO	10								
YEAR	CLUB	W-L	ERA	G	GS	CG	SH	SV	IP.	Н	R	ER	HR	НВ	BB	SO	WP	K/9	BAA
2012	DSL D-backs	1-2	2.55	15	0	0	0	0	24.2	16	8	7	0	0	10	30	3	10.9	.188
2013	DSL D-backs	2-1	1.50	19	0	0	0	6	30.0	25	14	5	1	2	5	33	4	9.9	.221
2014	Missoula	5-4	6.00	15	12	0	0	0	63.0	83	47	42	8	5	19	68	8	9.7	.318
2015	Missoula	2-1	1.93	25	0	0	0	0	23.1	15	6	5	2	0	8	36	0	13.9	.185
2016	Kane County	1-0	0.47	12	0	0	0	0	19.0	12	2	1	0	0	4	20	0	9.5	.179
philos	Visalia	5-1	2.01	40	0	0	0	5	44.2	26	12	10	2	1	13	62	5	12.5	.167
2017	Jackson	4-1	0.82	34	0	0	0	17	43.2	22	5	4	1	1	12	68	2	12.0	.148
	Chattanooga	2-0	0.61	13	0	0	0	7	14.2	8	1	1	1	0	3	19	0	11.7	.157
	MINNESOTA	0-0	4.26	7	0	0	0	1	6.1	5	3	3	2	0	2	5	0	7.1	.208
2018	Rochester	1-1	1.90	26	4	0	0	4	42.2	38	11	9	2	2	12	50	1	10.5	.242
	MINNESOTA	3-1	4.71	35	6	0	0	0	36.1	35	19	19	6	1	13	31	- 1	7.7	.245
Minor	League Totals	23-11	2.47	199	16	0	0	39	305.2	245	106	84	17	11	86	386	23	11.4	.219
Major	League Totals	3-1	4.64	42	6	0	0	1	42.2	40	22	22	8	1	15	36	- 1	7.6	.240

MOYA'S CAREER FIELDING RECORD									
POSITION	1 X X	PCT	G	PO	A	E	TC	DP	PB
Pitcher	3.195	1.000	42	5	2	0	7	0	

TWI	NC	П	DTL	Ш	MVC

JANUARY	PLAYER (OPENING DAY AGE)	SEPTEMBER	PLAYER (OPENING DAY AGE)
January 1, 1994	LaMonte Wade (25)	September 2, 1992	Ronald Torreves (26)
January 5, 1990	C.J. Cron (29)	September 6, 1991	Tyler Austin (27)
January 9, 1995	Gabriel Moya (24)	September 14, 1993	Andrew Vasquez (25)
January 11, 1995	Randy Cesar (24)	September 17, 1992	Zack Granite (26)
January 15, 1991	Mitch Garver (27)	September 19, 1994	Luke Raley (24)
		September 23, 1989	
January 18, 1989	Michael Pineda (30)		Trevor May (29)
FEBRUARY		September 25, 1997	Ben Rortvedt (21)
	D 1 (22)	September 28, 1991	Eddie Rosario (27)
February 3, 1986	Lucas Duda (33)	September 29, 1992	Jake Reed (26)
February 10, 1993	Max Kepler (26)	OCTOBER	
MARCH		October 5, 1995	Zack Littell (23)
March 27, 1989	Done Harray (20)	October 7, 1994	Kohl Stewart (24)
	Ryne Harper (30)		
March 27, 1990	Jake Odorizzi (28)	October 14, 1991	Willians Astudillo (27)
APRIL		October 16, 1991	Jonathan Schoop (27)
	W 1′ P′ (07)	October 23, 1987	Kyle Gibson (31)
April 4, 1991	Martín Pérez (27)	October 24, 1995	Nick Gordon (23)
April 9, 1997	Luis Arraez (21)	NOVEMBER	
MAY		NOVEMBER	D I D I (04)
MAY	MII M : (07)	November 1, 1994	Brent Rooker (24)
May 3, 1991	Mike Morin (27)	November 9, 1997	Alex Kirilloff (21)
May 11, 1993	Miguel Sanó (25)	November 10, 1989	Matt Magill (29)
May 20, 1983	Adam Rosales (35)	November 11, 1992	Michael Reed (26)
May 27, 1994	José Berríos (24)	November 14, 1991	Wynston Sawyer (27)
		November 22, 1991	Justin Nicolino (27)
JUNE		November 24, 1986	Dean Anna (32)
June 5, 1999	Royce Lewis (19)	November 23, 1995	Lewis Thorpe (23)
June 18, 1987	Jason Castro (31)		
June 18, 1991	Tomas Telis (27)	DECEMBER	
June 19, 1985	Blake Parker (33)	December 4, 1992	Jake Cave (26)
June 20, 1993	Adalberto Mejía (25)	December 15, 1991	Ryan Eades (27)
		December 15, 1990	Trevor Hildenberger (28)
JULY		December 17, 1990	Taylor Rogers (28)
July 1, 1980	Nelson Cruz (38)	December 18, 1993	Byron Buxton (29)
July 5, 1993	Jorge Polanco (25)	December 24, 1994	Fernando Romero (23)
July 8, 1994	Stephen Gonsalves (24)	December 27, 1990	Tyler Duffey (28)
July 27, 1987	Preston Guilmet (31)	December 27, 1988	Addison Reed (30)
and the second of the second o		D. I. 00 1001	D . N (0.4)

AUGUST August 21, 1989 August 21, 1989

PLAYER Ehire Adrianza (29) Tim Collins (29) December 29, 1991

List includes non-roster invites

Brian Navarreto (24)

CATCHER

H/W: 6-4/220 B/T: R/R Opening Day Age: 24 Born: 12/29/1994 in Bayamon, PR Resides: Jacksonville, FL Acquired: 6 RD of 2013 MLB Draft M.L. Service: None Options Used: 0 of 3 Contract Status: Signed thru 2019

PERSONAL: Brian Eduardo Navarreto...Twitter: @Brian_Navarreto...Instagram: @brian_navarreto22...2013 graduate of Arlington Country (FL)
Day School...born in Bayamon, Puerto Rico, same city as pitcher José Berríos...is a freestyle Spanish rapper and records music in his spare time.

- Was an invite to Twins spring training, the first of his career; reassigned to minor league camp March 7 and reported to Double-A Chattanooga where he spent the entire season.
- # Hit .293 (22-for-75) with five doubles, one home run and six RBI in 20 May games.
- Threw out 57% (32-for-56) of potential base stealers for the Lookouts.
- * Led the Lookouts in games caught (96)...ranked third in overall games played (97) and hits (88).
- Played seven games for Tigres del Licey in the Dominican Winter League going 0-for-15 from October 13-26...went on to play 22 games for Gigantes de Carolina in the Puerto Rican Winter League, hitting .333 (23-for-69) November 24-December 29.

2017: Began season with Single-A Ft. Myers...named Florida State Midseason All-Star...promoted to Double-A Chattanooga July 27...combined to hit .209 (67-for-321) with 13 doubles, four home runs, 28 RBI, 31 runs scored, 20 walks and a .264 on-base percentage at both levels combined... caught 90 games (88 starts)...combined to throw out 54% (38-for-71) of potential base stealers at both levels.

2016: Spent season with Single-A Ft. Myers...placed on 7-day disabled list April 25 with a right knee sprain; reinstated May 10...reached base safely in 10 straight games for the Miracle June 13-July 2...placed on 7-day disabled list again July 18 with a concussion; reinstated July 27...led the Miracle in games caught with 70 games (67 starts)...threw out 52% (33-for-64) of potential base stealers.

2015: Spent season with Single-A Cedar Rapids as Kernels primary catcher...placed on 7-day disabled list May 4 with a left wrist sprain; reinstated May 26...caught 84 games for the Kernels and played one game at first base...hit the walk-off single in the decisive Game 3 of the Midwest League semi-finals to advance the Kernels to the Midwest League Championship Series.

2014: Spent season with Rookie Elizabethton, playing in just 31 games...caught 27 games (25 starts) for the E-Twins, throwing out 59% (11-for-16) of potential base stealers.

2013: Began professional career with the GCL Twins, hitting .226 (31-for-137), leading the GCL Twins in doubles (10)...played 19 games (18 starts) at catcher, 19 games (17 starts) at first base and four games (3 starts) at third base...threw out 34% (10-for-29) of potential base stealers.

PROFESSIONAL: Selected by Minnesota in sixth round of 2013 First-Year Player Draft; signed by scout Brent Shelton.

					N	AVAR	RETO	S PL	AYIN	REC	ORD								
YEAR	CLUB	AVG	G	AB	R	Н	2B	3B	HR	RBI	SH	SF	HBP	BB	SO	SB	CS	OBP	OPS
2013	GCL Twins	.226	42	137	15	31	10	0	3	16	- 1	1	4	15	35	3	1	.318	.683
2014	Elizabethton	.194	31	108	16	21	8	1	3	15	0	1	0	7	33	0	0	.241	.612
2015	Cedar Rapids	.217	86	299	28	65	11	1	2	28	3	1	2	14	62	0	0	.256	.537
2016	Ft. Myers	.197	72	229	20	45	8	0	2	21	1	2	5	11	51	0	0	.247	.505
2017	Ft. Myers	.210	65	219	20	46	- 11	0	2	18	2	2	3	11	45	1	- 1	.255	.543
	Chattanooga	.206	29	102	11	21	2	0	2	10	2	1	2	9	18	0	0	.281	.565
2018	Chattanooga	.246	97	357	37	88	19	0	4	28	2	1	6	14	57	0	- 1	.286	.619
Minor	League Totals	.218	422	1451	147	317	69	2	18	136	11	9	22	81	301	4	3	.269	.575



LEFT-HANDED PITCHER

H/W: 6-3/195 B/T: L/L Opening Day Age: 27 Born: II/22/1991 in Orlando, FL Resides: Orlando. FL Acquired: Signed as minor league free agent, 2/5/19 M.L. Service: 1 year, 83 days Options Used: 3 of 3 Contract Status: Signed thru 2019

PERSONAL: Justin B. Nicolino...Twitter: @J_Nicolino22...Instagram: @innicolinon49b4...wife, Jordan, daughter, Maddox Lane...attended University High School in Orlando, graduating in 2010.

2018

- * Began season in Miami's spring training the sixth of career (all with Marlins).
- Designated for release or assignment March 25 and claimed off waivers by Cincinnati, reporting to Triple-A Louisville where he spent entire season.
- * Set season-high with 8.2 innings pitched May 26 vs. Durham; removed after throwing 107 pitches.
- Placed on 7-day disabled list August 14 with left forearm strain; reinstated August 22.
- Ranked second on Louisville staff in innings pitched (134.1), starts (24), and fourth in strikeouts (86).
- Declared free agency November 2 and signed with Minnesota in early February.

2017: Split seventh professional season between Triple-A New Orleans and Miami, combining on a 7-8 record and a 3.90 ERA (127.0 IP, 55 ER) over 34 appearances (22 starts)...named Pacific Coast League Pitcher of the Week on July 9, going 2-0, 0.00 ERA (10.2 IP) with one walk and nine strikeouts in two starts.

2016: Went 3-6 with a 4.99 ERA (79.1 IP, 44 ER) in 18 appearances for Miami...set career-high with six strikeouts on May 25 at Tampa Bay... tied mark on June 10 at Arizona...earned win in first career relief appearance on September 13 at Atlanta, tossed 2.0 scoreless innings of relief... allowed no hits and struck out two on way to snapping career-long six-game losing skid.

2015: Began season at Triple-A New Orleans (Miami), posting 2-0 record and 0.79 ERA (22.2 IP, 2 ER) in four April starts...made six starts in May, going 2-1 with 2.79 ERA (38.2 IP, 12 ER)...from April 15-May 1, allowed just one unearned run over 24.0 innings pitched...recalled for first time on June 20 and made major league debut that night, earning a win, while pitching 7.0 shutout innings at Cincinnati, with two walks and two strikeouts...optioned to NOLA from June 30-August 11; was 3-4, 4.91 (36.2 IP, 20 ER) in seven starts before being recalled for remainder of the season...went 4-3, 4.00 ERA (63.0 IP, 28 ER) in 10 games down the stretch for Marlins.

2014: Posted 14-4 record with 2.85 ERA (170.1 IP, 54 ER) in 28 starts with Double-A Jacksonville to earn Marlins Minor League Pitcher of the Year honors...led Southern League in wins (14), ERA (2.85), WHIP (1.07) and BB/9 (1.01) to earn Southern League Pitcher of the Year Award and Southern League Postseason All-Star honors...won the league's regular season ERA title..earned win in Game 3 vs. Chattanooga to clinch Southern League Championship, throwing 6.2 scoreless innings and allowing seven hits and two walks...had 24.0-scoreless innings streak from fourth inning on July 24 vs. Birmingham to August 9 vs. Mississippi...named Southern League Midseason All-Star after going 6-2, 3.38 ERA (82.2 IP, 31 ER) in 14 starts before the All-Star break...tossed first career shutout June 21 vs. Birmingham, allowing five hits with four strikeouts; was named Southern League Player of the Week (June 16-22)...earned Southern League Player of the Week honors for July 28-August 3, going 2-0 in 14.0 scoreless innings, including his second career shutout July 29 at Montgomery...went 3-0, 2.65 ERA (34.0 IP, 2 ER) in five starts (1 shutout) during June to earn Marlins Organizational Pitcher of the Month Award...named Southern League Double-A All-Star by Baseball America...named Mil.B.com organizational All-Star.

2013: Ranked number four among Marlins prospects by MLB.com entering the season...named Southern League Pitcher of the Week on August 19... combined to go 8-4, 3.11 ERA (142.0 IP, 49 ER) with 30 walks and 95 strikeouts in 27 starts between Single-A Jupiter and Double-A Jacksonville... named Florida State League Mid- and Postseason All-Star with Jupiter...named Florida State League Most Valuable Pitcher while with Jupiter... named Baseball America Low-A All-Star.

2012: Named Midwest League Mid- and Postseason All-Star...named TOPPS Midwest League Player of the Year...acquired by Miami with shortstops Yunel Escobar and Adeiny Hechavarria, pitchers Henderson Alvarez and Anthony DeSclafani, catcher Jeff Mathis and outfielder Jake Marisnick from the Toronto Blue Jays for pitchers Mark Buehrle and Josh Johnson, shortstop Jose Reyes, catcher John Buck, outfielder Emilio Bonifacio and cash considerations on November 19.

2011: Combined to go 6-2, 1.33 ERA (61.0 IP, 9 ER) with 13 walks and 73 strikeouts in 15 games (12 starts) between Single-A Lansing and Single-A Vancouver...named Northwest League Player of the Week July 25 with Vancouver...named Northwest League Postseason All-Star...named Baseball America Short-Season All-Star.

PROFESSIONAL: Selected by the Blue Jays in the second round of the 2010 First-Year Player Draft.

IP: 7.2, 8/22/15 vs. PHI **SO:** 6, 6/10/16 at ARI

Walks: 5, 5/14/16 at WAS

CG: - -

Low-Hit CG: - -

Win-Streak: 2, 8/12-18/17



						NICO	LINO	S PL	AYING	REC	DRD								
YEAR	CLUB	W-L	ERA	G	GS	CG	SHO	SV	IP	Н	R	ER	HR	НВ	BB	SO	WP	K/9	BAA
2011	Lansing	1-1	3.12	3	3	0	0	0	8.2	- 11	3	3	0	0	2	9	0	9.3	.297
	Vancouver	5-1	1.03	12	9	1	0	0	52.1	28	9	6	0	1	11	64	1	11.0	.156
2012	Lansing	10-4	2.46	28	22	0	0	0	124.1	112	41	34	6	5	21	119	4	8.6	.241
2013	Jacksonville	3-2	4.96	9	9	1	0	0	45.1	63	29	25	2	2	12	31	1	6.2	.341
	Jupiter	5-2	2.23	18	18	1	0	0	96.2	89	27	24	4	2	18	64	1	6.0	.247
2014	Jacksonville	14-4	2.85	28	28	2	2	0	170.1	162	68	54	10	5	20	81	2	4.3	.249
2015	New Orleans	7-7	3.52	20	20	0	0	0	115.0	134	51	45	- 11	4	29	63	0	4.9	.300
	MIAMI	5-4	4.01	12	12	0	0	0	74.0	72	33	33	8	3	20	23	2	2.8	.267
2016	New Orleans	7-6	4.13	14	14	0	0	0	85.0	87	43	39	10	0	13	49	4	5.2	.270
	MIAMI	3-6	4.99	18	13	0	0	0	79.1	96	45	44	8	3	20	37	- 1	4.2	.307
2017	Jupiter	1-0	3.00	1	1	0	0	0	6.0	7	2	2	1	0	0	1	0	1.5	.304
	New Orleans	5-5	3.19	14	14	0	0	0	79.0	75	34	28	10	2	24	51	0	5.8	.254
	MIAMI	2-3	5.06	20	8	0	0	0	48.0	66	33	27	8	1	20	26	0	4.9	.324
2018	Louisville	6-6	4.69	25	24	0	0	0	134.1	161	76	70	13	6	35	86	3	5.8	.300
Minor	League Totals	64-38	3.24	172	162	5	2	0	917.0	929	383	330	67	27	185	618	16	6.1	.266
Major	League Totals	10-13	4.65	50	33	0	0	0	201.1	234	111	104	24	7	60	86	3	3.8	.297

	NICOLINO'S CAREER FIELDING RECORD											
POSITION	PCT	G	PO	A	E	TC	DP	PB				
Pitcher	.944	50	12	39	3	54	3					

NICOLINO'S BATTING RECORD															
BATTING	AVG	AB	R	H 2	3 B	HR	RBI	SH	SF	HBP	BB	SO	SB	OBP	OPS
Career	.052	58	0	3	0 0	0	0	5	0	0	- 1	21	0	.068	.120

MISCELLANEOUS BASEBALL TERMINOLOGY

WHIP: Walks and hits per innings pitched = add a pitchers walk total with his hit total and divide by the amount of innings pitched.

QUALITY STARTS: A starting pitcher logs at least 6.0 innings and allows three-or-fewer earned runs in an outing.

TOTAL BASES: Number of bases a hitter gains via hits only... single = 1, double = 2, triple = 3, home run = 4.

AT-BAT vs. PLATE APPEARANCE: Plate appearance refers to any time a batter completes a turn batting. (NOTE: A plate appearance cannot be logged if a preceding runner was out on the base paths for a third out or the game ends with a runner scoring from third on a wild pitch or balk). At-bat refers to any turn batting that does not result in a walk, hit by pitch, sac-fly or sac-hit (bunt).

OPS: A player's on-base percentage plus his slugging percentage. MLB average in 2018 was .728. Major League Baseball's leader was Los Angeles Angels outfielder Mike Trout at 1.088.

CLOSE AND LATE: A situation in which the game is in the seventh inning-or-later and the team batting is either leading by one run, tied, or has the potential tying run on base, at-bat, or on deck.

TIMES ON BASE: Includes the total number of times a hitter reaches base as result of a hit, walk, or hit by pitch...does not include times a hitter reaches via error or fielder's choice.

CATCHER'S ERA: The earned run average of a team's pitchers with a particular catcher behind the plate. To compute, multiply nine by the earned runs allowed by the pitchers for that specific catcher, then divide that figure by his innings caught.

HOLD: Credited to a relief pitcher who enters a game in a save situation, records at least one out and leaves the game never having surrendered the lead. NOTE: A pitcher cannot finish a game and earn a hold.



H/W: G-2/190 B/T: R/R Opening Day Age: 29 Born: 3/27/1990 in Breese, IL Resides: Tampa, FL Acquired: Trade with TB, 2/17/18 M.L. Service: 5 years, 42 days Options Used: I of 3 Contract Status: Signed thru 2019

PERSONAL: Jacob Odorizzi (pronounced oh-duh-RIZZ-ee)...Twitter: @JakeOdorizzi...graduated from Highland (IL) High School in 2008...went 14-0 during his senior year, allowing just 1 ER in 89.2 IP...recorded 146 strikeouts and walked six while leading the Bulldogs to the Class 3A state title...named Illinos Gatorade Player of the Year in 2008...named a Louisville Slugger Preseason All-American, a Rawlings/Perfect Game All-American and a member of USA Today's All-USA team...also played basketball and football as a wide receiver and safety...bypassed an opportunity to pitch at the University of Louisville to sign with the Brewers in 2008...he and wife, Carissa, were high school sweethearts who married in 2012...son, Rhett...in 2011, Jake had seats in rightfield to witness the Cardinals win Game 7 of the 2011 World Series over the Rangers... grew up a Cardinals fan in Highland, IL., about 30 miles east of St. Louis.

2018:

- Was Twins Opening Day starter March 29 at Baltimore, pitching 6.0 shutout innings with two hits allowed, two walks and seven strikeouts...first Opening Day start of career.
- Began the season going 3-2, 3.17 ERA (54.0 IP, 19 ER) in first 10 starts March 29-May 20.
- * Set a season-high with 10 strikeouts May 20 vs. Milwaukee, fourth double-digit strikeout total of career.
- Went 26 consecutive starts to begin the season without recording an out in the seventh inning, setting a major league record; snapped the streak August 24 vs. Oakland, pitching 7.0 innings.
- Carried a no-hitter into the eighth inning September 12 vs. New York-AL, until having it broken up by Greg Bird (double)...tied a career-high
 in pitches thrown with 120.
- * Recorded 800th career strikeout September 18 at Detroit, fanning Jim Adduci in the fourth inning.
- * Made 30 starts for the third time in career.
- Threw 18.7 pitches-per-inning, the most in baseball.
- Finished with a strikeout-per-9.0 innings pitched ratio of 8.87, the second highest of career (9.32 2014).
- Finished with 32 starts; along with Kyle Gibson (32) and José Berríos (32), they became the first trio of Twins with 30-plus starts in the same season since 2007 (Johan Santana - 33, Carlos Silva - 33, and Boof Bonser - 30).
- Ranked tied for first on Twins staff in starts (32), and third in innings pitched (164.1) and strikeouts (162).

	AL LEADERS	
	OPPONENT BATTING AVERAGE SINCE	201
	1. Chris Sale	.196
	2. Blake Snell	.202
	3. Corey Kluber	.209
	4. Justin Verlander	.210
ì	5. Mike Clevinger	.218
	6. Charlie Morton	.220
	7. Luis Severino	.223
1	8. José Berríos	.229
į	9. Jake Odorizzi	.232
į	10. Carlos Carrasco	.237

2017: Was Tampa Bay's number two starter to begin the season...was removed after one pitch in the 2nd inning April 15 and was placed on the 10-day DL after the game (left hamstring)...missed 14 games (April 16-30) with a left hamstring strain and 13 games (July 25-Aug 8) with a lower back strain...carried a no-hitter for 6.1 innings September 5 vs. Minnesota, broken up by Joe Mauer's single that bounced off second base...went 3-1, 1.03 ERA (26.1 IP, 3 ER) in five September starts, third lowest ERA in the AL...started 28 games for the Rays despite two stints on the disabled list, was his fourth straight year of at least 28 starts...allowed a career-high 30 HR, the sixth time in Rays history a pitcher allowed 30 HR-or-more...allowed 80 runs, including 54 scoring via home run (67.5 pct.)... his 18.3 pitches-per-inning ranked fifth-highest in baseball and his 32.3 groundball pct. was the second-lowest behind Toronto's Marco Estrada (30.7)...allowed 14 unearned runs, third-most in the AL behind Rick Porcello (20) and Sonny Gray (15)...acquired by Minnesota via trade with Tampa Bay on February 17, 2018 in exchange for minor league infielder Jermaine Palacios.

2016: Established career-highs with 33 starts and 187.2 IP...after the All-Star break, went 7-1 with a 2.71 ERA (83.0 IP, 25 ER) in 14 starts; only two other pitchers in the majors (min. 50 IP) could match his combination of winning pct. (.875) and ERA in the second half: CLE Corey Kluber (9-1, 2.52) and CHC Jon Lester (10-1, 1.76)...ranked 6th in the AL in ERA and 3rd in winning pct. after the break...recorded 17 no-decisions, three more than any other starter...allowed 2 E Ro r fewer in 13 of his no-decisions, a mark reached by only one other pitcher since 1913: LAD Clayton Kershaw (14) in 2009...averaged 17.6 pitches-per-inning, most in the AL and 2nd in the majors to ARI Robbie Ray (18.0)...on May 24 at MIA, recorded his first career hit, an RBI-single off Tom Koehler to give himself a 1-0 lead...on May 29 vs. New York-AL, teitred his first 16 batters-faced, tied for the 3rd-longest perfect game bid in club history...on June 14 vs. SEA, was ejected by home plate umpire Jerry Meals for the first time of his career following a 6th-inning walk of Leonys Martin...ranked among AL leaders in wins (tied for 3rd) and ERA (2.48, 7th).

IP: 8.0, 2x, last 7/22/16 at OAK **SO:** 11, 5/9/14 vs. CLE

Walks: 5, 5x, last 9/26/18 vs. DET **CG:** - -

Low-Hit CG: - -

Win-Streak: 3, 2x, last 8/14-25/16



2015: His 28 starts were second on the Rays staff behind Chris Archer (34)...his 3.35 ERA ranked eighth in the AL and .231 opp avg. tied for ninth... his ERA was below 3.50 all season, one of only five AL pitchers to do that, joining DET/TOR David Price, HOU Dallas Keuchel, OAK/HOU Scott Kazmir and OAK Sonny Gray...left in the 5th inning of his start on June 5 at SEA with a strained oblique and spent five weeks on the disabled list...finished with a .500 mark overall (9-9), vs. the AL (8-8), NL (1-1), AL East (5-5), AL Central (2-2), AL West (1-1), NL East (1-1), ore-All-Star break (5-5).

AL LEADERS	
GAMES STARTED SINCE 2	2014
1. Corey Kluber	
2. Rick Porcello	
3. Justin Verlander	153
4. Jake Odorizzi	152
5. Chris Archer	150

- 2014: Named the club's Outstanding Rookie by the Tampa Bay Chapter of the BBWAA...led all major league rookies with 174 strikeouts, one shy of the club rookie record (175 by Matt Moore in 2012)... became the second Ray to lead major league rookies in strikeouts, joining Scott Kazmir (174) in 2005...led major league rookies in starts (31) and losses (13) and finished 2nd in innings (168)... earned his first major league win in his season debut on April 4 vs. Texas.
- 2013: Split first season in the Tampa Bay organization between Triple-A Durham and the majors...had five stimts with the Rays...recalled for the first time on May 20 to make his Rays debut in Toronto... went 3.0 IP for his first career save on September 24 at NYY...finished third in the International League and second in the Rays system with 124 strikeouts.
- 2012: Selected to the Royals roster September 16...suffered the loss in his major league debut on September 23 vs. Cleveland...named Pitcher of the Year for Triple-A Omaha despite opening the season with Double-A Northwest Arkansas...combined for 15 wins, tied for third in the minors... started for the U.S. team in the Futures Game at Kauffman Stadium July...ranked by MLB.com as the No. 2 prospect in the Raoyals system behind Wil Myers...acquired by the Tampa Bay Rays along with INF Patrick Leonard, LH Mike Montgomery and OF Wil Myers from Kansas City in exchange for RH Wade Davis, RH James Shields and a player to be named (IMF Elliot Johnson), December 9, 2012.
- 2011: Began season with Single-A Wilmington (Milwaukee)...promoted to Northwest Arkansas, where he made 12 starts to finish the season... named Pitcher of the Year for Wilmington and made the Carolina League Midseason All-Star Team...led the Carolina League with 103 strikeouts at the time of his promotion.
- 2010: Named the Brewers 2010 Minor League Pitcher of the Year...named to the Midwest League Midseason All-Star Team...led the MWL with 10.07 SO/9 IP...acquired by Kansas City on December 19 as part of a six-player trade, sending 2009 AL Cy Young winner Zack Greinke to the Brewers.
- 2009: Spent second professional season with Rookie Helena (Mllwaukee).
- 2008: Made professional debut with AZL Brewers.

PROFESSIONAL: Originally selected by Milwaukee in first round (32nd overall) of 2008 First-Year Player Draft; signed by scout Harvey Kuenn Jr.

						ODOK	IZZI'	S PL	AYING	RECO	ORD								
YEAR	CLUB	W-L	ERA	G	GS	CG	SHO	SV	IP	H	R	ER	HR	НВ	BB	SO	WP	K/9	BAA
2008	AZL Brewers	1-2	3.48	11	4	0	0	0	20.2	18	10	8	2	1	9	19	0	8.3	.220
2009	Helena	1-4	4.40	12	10	0	0	0	47.0	55	27	23	3	2	9	43	5	8.2	.296
2010	Wisconsin	7-3	3.43	23	20	0	0	1	120.2	99	52	46	7	9	40	135	5	10.1	.220
2011	Wilmington	5-4	2.87	15	15	0	0	0	78.1	68	30	25	4	2	22	103	6	11.8	.235
	Northwest Arkansas	5-3	4.72	12	12	0	0	0	68.2	66	38	36	13	1	22	54	1	7.1	.254
2012	Northwest Arkansas	4-2	3.32	7	7	0	0	0	38.0	27	15	14	2	0	10	47	4	11.1	.191
	Omaha	11-3	2.93	19	18	0	0	0	107.1	105	41	35	12	2	40	88	3	7.4	.254
	KANSAS CITY	0-1	4.91	2	2	0	0	0	7.1	8	4	4	1	0	4	4	0	4.9	.267
2013	Durham	9-6	3.33	22	22	0	0	0	124.1	101	49	46	12	1	40	124	5	9.0	.225
	TAMPA BAY	0-1	3.94	7	4	0	0	1	29.2	28	13	13	3	2	8	22	1	6.7	.252
2014	TAMPA BAY	11-13	4.13	31	31	0	0	0	168.0	156	79	77	20	5	59	174	3	9.3	.242
2015	Charlotte	0-0	0.93	2	2	0	0	0	9.2	4	1	1	0	0	2	8	1	7.4	.118
18/12	TAMPA BAY	9-9	3.35	28	28	0	0	0	169.1	149	65	63	18	3	46	150	5	8.0	.231
2016	TAMPA BAY	10-6	3.69	33	33	0	0	0	187.2	170	80	77	29	4	54	166	3	8.0	.241
2017	Charlotte	0-1	6.00	1	1	0	0	0	3.0	3	2	2	0	0	0	6	0	18.0	.250
	TAMPA BAY	10-8	4.14	28	28	0	0	0	143.1	117	80	66	30	2	61	127	1	8.0	.220
2018	MINNESOTA	7-10	4.49	32	32	0	0	0	164.1	151	89	82	20	8	70	162	- 1	8.9	.242
Minor	League Totals	13-28	3.44	124	111	0	0	- 1	617.2	546	265	236	55	18	194	627	30	9.1	.236
Major	League Totals	17-48	3.95	161	158	0	0	- 1	869.2	779	410	382	121	24	302	805	14	8.3	.237

	ODDRIZZI'S CAREER FIELDING RECORD											
POSITION	PCT	G	P0	Α	E	TC	DP	PB				
Pitcher	.945	161	43	61	6	110	5	1 1 - 1				

ODORIZZI'S BATTING RECORD																
BATTING	AVG	AB	R	Н	2B	3B	HR	RBI	SH	SF	HBP	BB	SO	SB	OBP	OPS
Career	.095	21	0	2	0	0	0	3	2	0	- 0	1	8	0	.136	.232



H/W: 6-3/225 B/T: R/R Opening Day Age: 33 Born: 6/19/1985 in Fayetteville, AR Resides: Fayetteville, AR

Acquired: Signed as free agent, 1/14/19 M.L. Service: 4 years, 36 days
Options Used: 3 of 3 Contract Status: Signed thru 2019

PERSONAL: Richard Blake Parker...Twitter: @BlackParker...Instagram: @blakepark20...wife. lordan...son. Tyce...attended Fayetteville HS (AR) and University of Arkansas...converted to pitcher in 2007 after starting professional career as position player in Chicago-NL organization, primarily a corner infielder, mostly first base...enjoys spending time outdoors, particularly trout fishing and duck hunting.

- * Spent second full season with Los Angeles-AL; second career Opening Day, second consecutive with
- * Struck out multiple batters in 21 games, including tying his career-high with four June 19 vs. Arizona
- (2.0 IP). Posted a 2.50 ERA (36.0 IP. 10 ER) with eight walks and 44 strikeouts in 35 home games, compared to
- * Held right-handed hitters to a .231 batting average and left-handed hitters to a .269 average.

a 4.15 ERA (30.1 IP. 14 ER) with 11 walks and 26 strikeouts in 32 road games.

- © Converted 14 saves in 17 opportunities for a 82.4% success rate, 12th best percentage in the AL (minimum 15 opps.)
- Led the Angels staff in saves (14) and ranked fourth in games (67)...ranked second in relief strikeouts (70).

2017: Attended spring training with Angels as a non-roster invite... finished spring with active streak of 17 consecutive outs recorded via strikeout and had contract selected April 1...made Opening Day roster for first time in career...only member of Angels Opening Day bullpen to remain an active member of bullpen for entire season...had streak of 27 consecutive games (26.1 IP) at Angel Stadium without allowing an earned run: snapped August 5 vs. Oakland...second longest streak all-time (28 game streak by Scott Downs August 13, 2010-September 24, 2011)...eight saves ranked second on Angels (Bud Norris - 19)...recorded a WHIP of 0.83 ranked tied for third among AL relievers...struck out 33.9% of batters faced, fourth best rate for a reliever in franchise history (Francisco Rodriguez -36.7% in 2004, Ernesto Frieri - 36.5% in 2012 and Troy Percival - 34.4% in 1996).

2016: Made 38 appearances with Triple-A Tacoma (Seattle) to begin season before making lone appearance with Mariners August 4 (1.0 IP, 1 H, 1 BB)...claimed off waivers by New-York-AL August 9 and made team debut August 10 at Boston...earned first save as a Yankee September 6 vs. Toronto and first win as a Yankee September 27 vs. Boston...retired 12 of 17 first batters faced on season (70.6%) and stranded 14 of 19 inherited runners (73.7%)...named Pacific Coast League Midseason All-Star.

2015: Did not appear in majors...limited to three games with Triple-A lowa (Chicago-NL) before having season-ending surgery to remove loose bodies in his right elbow...placed on disabled list April 16 and underwent surgery June 16...declared free agency in December.

2014: Pitched in 18 games for Cubs, across seven stints with team...named Pacific Coast League Mid- and Postseason All-Star with Triple-A lowa and led league with 25 saves...averaged 10.3 strikeouts-per-9.0 innings with Chicago and finished season with six straight outings without allowing an earned run.

2013: Began season at Triple-A lowa (Chicago-NL), and had contract selected by Cubs June 1... Mychal Givens138 recorded first career save, June 29 in Seattle, protecting a 5-3 lead with a scoreless 11th inning...

earned first career win, August 10 in St. Louis, throwing a scoreless seventh inning in team's 6-5 win...averaged 10.7 strikeouts-per-9.0 innings pitched and recorded a 0.87 ERA (20.2 IP, 2 ER) in 21 day games.

2012: After opening season with Triple-A lowa (Chicago-NL), made major league debut with Cubs, May 17 vs. Philadelphia, tossing 1.2 innings and being charged with three unearned runs...limited to 29.2 total innings pitched between lowa and Chicago after two stints on 60-day disabled list...suffered right elbow stress reaction; disabled June 8-August 28...suffered right elbow bone contusion; disabled September 7-end of season.

2011: Split third straight season between Double-A Tennessee and Triple-A lowa (Chicago-NL), combining to go 4-5, 3,23 ERA (75,1 IP, 27 ER) with 40 walks, 80 strikeouts and seven saves in 53 games - second most of his minor league career.

2010: Split season between Double-A Tennessee and Triple-A lowa (Chicago-NL), combining to go 1-5, 4.75 ERA (66.1 IP, 31 ER) with 34 walks, 67 strikeouts and seven saves in 48 games.

CAREER HIGHS

IP: 2.0, 13x, last 6/19/18 vs. ARI SO: 4, 2x, last 6/19/18 vs. ARI Walks: 2, 6x, last 6/17/18 at OAK CG: - -

I nw-Hit CG: - -

Win-Streak: 1, 8x, last 7/6/18

AL LEADERS

GAMES AMONG RHP SINCE 2017

Ryan Tepera....

2. Tyler Clippard ..

3. Cody Allen.....

Edwin Díaz.....

5. Blake Parker



140

139

138

2009: Split season between Double-A Tennessee and Triple-A lowa (Chicago-NL), combining to go 2-3, 2.70 ERA (63.1 IP, 19 ER) with 35 walks, 77 strikeouts and 25 saves in 55 games...pitched for Mesa in the Arizona Fall League and was named AFL Rising Stars Game Selection.

2008: Split season between Single-A Peoria, Single-A Daytona and Triple-A lowa (Chicago-NL), combining to go 4-2, 2.13 ERA (71.2 IP, 17 ER) with 30 walks, 75 strikeouts and 12 saves in 45 games...named Midwest League Midseason All-Star.

2007: Split season between AZL Cubs and Single-A Boise (Chicago-NL), combining to go 2-0, 2.39 ERA (26.1 IP, 7 ER) with 10 walks and 24 strikeouts in 19 games...named to Arizona Summer League Postseason All-Star Team.

PROFESSIONAL: Originally selected by Chicago-NL in the 16th round of the 2006 First-Year Player Draft; signed by Cubs scout Brian Milner...has pitched in for five different organizations: Chicago-NL (2007-15), Seattle (2016), New York-AL (2016), Milwaukee (2016 - DNP), and Los Angeles-AL (2017-18)...claimed off waivers by four different teams in 2016.

						PARI		PIT	CHING	RECO	RD								
YEAR	CLUB	W-L	ERA	G	GS	CG	SH	SV	IP	Н	R	ER	HR	НВ	BB	SO	WP	K/9	BAA
2007	Boise	1-0	3.18	8	0	0	0	0	11.1	15	5	4	0	5	7	10	2	7.9	.319
	AZL Cubs	1-0	1.80	- 11	0	0	0	2	15.0	10	6	3	0	1	3	14	3	8.4	.185
2008	lowa	0-0	6.00	2	0	0	0	0	3.0	1	2	2	1	0	2	3	0	9.0	.091
	Daytona	1-2	3.38	20	0	0	0	9	21.1	17	8	8	0	1	10	21	0	8.9	.221
	Peoria	3-0	1.33	23	0	0	0	3	47.1	32	8	7	2	1	18	51	3	9.7	.193
2009	lowa	2-3	3.00	45	0	0	0	22	51.0	36	20	17	3	3	27	58	3	10.2	.196
	Tennessee	0-0	1.46	10	0	0	0	3	12.1	8	2	2	0	0	8	19	1	13.9	.195
2010	lowa	1-4	4.74	35	0	0	0	2	49.1	52	30	26	9	1	28	42	1	7.7	.280
	Tennessee	0-1	2.65	13	0	0	0	5	17.0	11	5	5	0	0	6	25	0	13.2	.183
2011	lowa	3-3	2.81	37	0	0	0	4	51.1	37	16	16	5	2	27	60	2	10.5	.201
	Tennessee	1-2	4.13	16	0	0	0	3	24.0	20	14	11	1	1	13	20	1	7.5	.227
2012	lowa	1-1	3.42	21	0	0	0	6	23.2	16	9	9	3	0	6	22	0	8.4	.190
	CHICAGO-NL	0-0	6.00	7	0	0	0	0	6.0	10	7	4	3	0	5	6	0	9.0	.370
2013	lowa	0-1	2.04	16	0	0	- 0	7	17.2	8	4	4	-1	1	10	26	1	13.2	.133
	CHICAGO-NL	1-2	2.72	49	0	0	0	- 1	46.1	39	17	14	4	2	15	55	2	10.7	.220
2014	lowa	0-1	1.77	35	0	0	0	25	35.2	28	8	7	3	0	13	52	. 0	13.1	.214
	CHICAGO-NL	1-1	5.14	18	0	0	0	0	21.0	24	13	12	3	0	4	24	- 1	10.3	.279
2015	lowa	0-0	2.70	3	0	0	0	0	3.1	1	1	1	0	0	3	1	0	2.7	.100
2016	Tacoma	1-2	2.72	38	0	0	0	19	39.2	24	13	12	4	1	11	56	2	12.7	.175
	SEATTLE	0-0	0.00	- 1	0	0	0	0	1.0	- 1	0	0	0	0	1	0	0	0.0	.250
	NEW YORK-AL	1-0	4.96	16	0	0	0	1	16.1	16	9	9	1	2	8	15	0	8.3	.250
2017	LOS ANGELES-AL	3-3	2.54	71	0	0	0	8	67.1	40	20	19	7	1	16	86	4	11.5	.172
2018	LOS ANGELES-AL	2-1	3.26	67	0	0	0	14	66.1	63	24	24	12	3	19	70	8	9.5	.249
Minor	League Totals	15-20	2.85	333	0	0	0	110	423.0	316	151	134	32	17	192	480	19	10.2	.208
Ameri	ican League Totals	6-4	3.10	155	0	0	0	23	151.0	120	53	52	20	6	44	171	12	10.2	.217
Natio	nal League Totals	2-3	3.68	74	0	0	0	. 1	73.1	73	37	30	10	2	24	85	3	10.4	.252
Major	League Totals	8-7	3.29	229	0	0	0	24	224.1	193	90	82	30	8	68	256	15	10.3	.229

PARKER'S CAREER FIELDING RECORD										
POSITION	PCT	G	P0	A	E	TC	DP	PB		
Pitcher	.944	229	10	7	1.128	18	0			

	TWINS ALL-TIME LEA	DERS IN GAMES	S BY POSITION
POS	PLAYER	GAMES	NEXT
P	Eddie Guardado (1993-03, '08)	648	Rick Aguilera (1989-99), 490
C	Joe Mauer (2004-13, '18)	921	Earl Battey (1961-67), 831
1B	Kent Hrbek (1981-94)	1,609	Justin Morneau (2003-13), 1,124
2B	Rod Carew (1967-78)	1,128	Chuck Knoblauch (1991-97), 999
SS	Greg Gagne (1983-92)	1,112	Zoilo Versalles (1961-67), 1,062
3B	Gary Gaetti (1981-90)	1,311	Rich Rollins (1961-68), 771
LF	Dan Gladden (1987-91)	621	Bob Allison (1962-70), 519
CF	Kirby Puckett (1984-95)	1,433	Torii Hunter (1998-2007), 1,172
RF	Tony Oliva (1962-72)	1,137	Tom Brunansky (1982-88), 795
DH	Paul Molitor (1996-98)	380	Randy Bush (1982-93), 347



MARTÍN PEREZ



LEFT-HANDED PITCHER

H/W: 6-0/200 B/T: L/L Opening Day Age: 27 Born: 4/4/1991 in Guanare, VZ Resides: Guanare, VZ Acquired: Signed as free agent, 1/30/19 M.L. Service: 6 years, 38 days Options Used: 2 of 3 Contract Status: Signed thru 2019

PERSONAL: Martín Jimenez Pérez...Instagram: @martinperez33d...wife, Viclena (Gonzalez)...daughter, Malena Kate (6/2/16)...was part of Rangers 2014 Hispanic Caravan, visiting the Joseph J. Rhoads and Charles Rice Learning Centers in Dallas as well as attending a grant presentation at the Oak Cliff YMCA... also took part in the 2015 Texas Rangers Winter Caravan...during time in Texas, made donations to the Texas Rangers Baseball Foundation in 2014-15-16-17 and helped fund the RBI program in Fort Worth... also contributed to the Venezuelan RBI team and the Robinson Chirinos Foundation...has donated funds to Sun Risas, Team Tourette and I Love Venezuela, and made a contribution to underwrite a bullpen at the Texas Rangers MLB Urban Youth Academy in West Dallas...favorite player growing up was Johan Santana.

2018:

- * Began season on 10-day disabled recovering from right elbow surgery; reinstated April 5.
- Went 2-3, 9.67 ERA (22.1 IP, 24 ER) in five April starts.
- * Placed back on disabled list April 30 with right elbow discomfort related to the offseason surgery.
- Made three starts at three different stops on rehab assignment, Single-A Hickory, Double-A Frisco and Triple-A Round Rock, going 2-0, 0.52
 ERA (17.1 IP, 1 ER); reinstated July 13.
- Moved to the bullpen to finish the season after making 13 starts for the Rangers April 5-August 25, going 2-6, 6.95 ERA (68.2 IP, 53 ER).
- * Held left-handed hitters to a .271 batting average and right-handers to a .347 average.

2017: Led staff in wins (career-high 13), starts (32), and innings (185.0)...also established a career-high in strikeouts (115), 2nd on club (Darvish-148)...had team-highs in losses (12) and hits allowed (221), both the highest figures of his career...opponents batted .301/.359/.453/.812, 2nd-highest BA and 5th-highest DBP among AL starters...his 1.535 WHIP was 7th-highest in AL, also 9th-highest in club history by a qualifier... ranked among AL's top 10 in following categories: hits allowed (2nd, 221), runs allowed (5th,108), earned runs (T6th, 99), walks (T8th, 63).

AL LEADERS INNINGS AMONG LEFTIES SINCE 2016 1. Chris Sale 599.0 2. Dallas Keuchel 518.1 3. JA. Happ 518.0 4. CC Sabathia 481.1 5. Danny Duffy 481.0 6. David Price 480.2 7. Martin Pérez 459.0

2016: Went 10-11, 4.39 ERA (198.2 IP, 97 ER) over a team-high 33 starts, establishing many career highs in his 1st full season in the big leagues...his career-high 198.2 innings were the 6th-most by a Texas pitcher age 25-or-younger and the most since Jose Guzman had 206.2 in 1988...set a club record with a ML-high 36 GIDP...HR by David Ortiz on 7/6/16 at BOS snapped a run of 107 PA without a HR by a LHB (last Kyle Seager on 9/9/15 at SEA)...was the lone Texas starter to not miss a start... ranked T4th in the A.L. and 19th in MLB with 76 walks.

2015: Returned from left elbow surgery and went 3-6, 4.46 (39 ER/78.2 IP) in 14 starts after the All-Star break...spent the early part of 2015 at the club's complex in Surprise, AZ... before his return, was formally placed on 60-day DL on 3/11/15 as he continued to rehab from left elbow surgery...in win on 8/2 vs. SF (8.1 IP, 1 R), became the 1st ML pitcher to record 25+ outs on 80 pitches-or-less since KC's

Luke Hochevar on 6/12/09 vs. CIN in a CG 4-1 win...only other Ranger to accomplish the feat since pitches were 1st tracked in 1988 was Kevin Brown in a CG SHO on 6/20/90 vs. MIN at Arlington Stadium (79 pitches)...a Steve Pearce long ball on 8/29 vs. BAL ended a 40.1-inning homerless streak.

2014: Went 4-3, 4.38 ERA (51.1 IP, 25 ER) over 8 starts with Texas before elbow surgery...ranked 5th on staff in wins and T7th with 8 starts, and his 2 SHO were T2nd-most in the A.L. in what would have been his first full season in the majors...selected Rangers April Player of the Month... became the first pitcher in Washington/Texas franchise history with back-to-back shutouts, 3-hitters or better, on 4/18 vs. CWS and 4/23 at OAK... placed on the 15-day DL on 5/20/14...had 'Tommy John' surgery to repair a partially torn ulnar collateral ligament in his left elbow on 5/19/14...the surgery was performed by Rangers Team Physician Dr. Keith Meister at Trinity Surgical Center in Arlington.

2013: Was vying for a spot in Opening Day rotation in March, but was on DL 3/22-5/11 with a fractured ulna bone in his left forearm (hit by Brad Miller line drive on 3/3 vs. SEA in Surprise)...before more time in minors...went 10-6, 3.62 ERA (124.1 IP, 50 ER) in 20 G/GS over 2 stints with Exas: 5/27 and 6/22-end of season...was in the rotation for duration of the season after his 2nd recall...his 10 wins ranked T2nd among Rangers, and his 20 starts were 3rd on club...ranked among AL rookie leaders in wins (T1st), ERA (2nd), starts (3rd), innings (3rd), quality starts (3rd, 11), strikeouts (4th, 84), and opp. avg. (4th, .267)...was called on to start club's game no. 163, and took the loss in the Wild Card tiebreaker against Tampa Bay...his 10 wins were most ever by a left-handed Texas rookie, just 10th rookie ever with 10+ wins for the club..named AL. Rookie of the Month for August after going 5-0, 3.06 (12 ER/35.1 IP) in 5 G/GS, 1st-ever 5-win month by a Texas rookie...was 2nd-youngest AL. pitcher to start a game in '13 (22.053 for season debut, 5/27-D at ARI)...prior to the season, rated Rangers' no. 3 prospect by Baseball America, and also named by publication as having best changeup in Texas organization.

CAREER HIGHS

IP: 9.0, 3x, last 4/23/14 at OAK
S0: 8, 4x, last 5/18/17 vs. PHI
Walks: 5, 3x, last 9/28/18 at SEA
CG: 3x, last 4/23/14 at OAK
Low-Hit CG: 3, 2x, last 4/23/14 at OAK
Win-Streak: 7, 8/9-9/8/17



- 2012: Recalled to Texas on June 26 and appeared in 12 games/6 starts across 3 stints with the club (6/26-7/17, 7/23-31, 9/1-end of season), including 3 starts down the stretch in September...was the 3rd-youngest pitcher to earn a win at the major league level in 2012...was the youngest active player in Triple-A at the time of his initial promotion in June...pitched in relief in major league debut on June 27 vs. Detroit (0.2 IP, 4 R-ER)...earned win in next outing, first major league start, June 30 vs. OAK (5.1 IP, 6 H, 2 R-ER)...became the 5th-youngest Ranger (21 years, 87 days) ever to win a start for Texas, youngest since Ed Correa (21.059) on 6/27/87 vs. MIN-GL...with Round Rock, finished 17nd in PCL with 2 CG.
- 2011: Combined to go 8-6 with a 4.33 ERA (137.1 IP, 66 ER) in 27 G/26 GS between Frisco and Round Rock...was the winning pitcher for the South Division in the Texas League All-Star Game (1.0 IP)...appeared in the All-Star Futures Game at Chase Field on July 10...ranked among the Texas League leaders in both ERA and strikeouts at the time of his promotion on 7/15...became the youngest player in the PCL...rated as Rangers no. 2 prospect prior to the '11 season by Baseball America...the same publication tabbed his curveball as best in the farm system and ranked him 24th on its annual Top 100 Prospects list...was added to the 40-man roster on November 18, 2011.
- 2010: Spent entire season with Frisco...was one of the youngest players in the Texas League...finished T10th in TL in strikeouts...on DL 6/1-12 with a cracked nail on the middle finger of his left hand...on DL 8/7-21 with back strain...recorded quality start in lone playoff outing 9/9 vs. Midland (6.0 IP, 1 R, 7 SQ)...was 1-3 with a 6.50 ERA (13 ER/18.0 IP) over 7 games/4 starts with Magallanes in the Venezuelan Winter League... rated Rangers' top prospect by Baseball America prior to the season.
- 2009: Named Rangers Nolan Ryan Minor League Pitcher of the Year after combining to go 6-8, 2.90 ERA (114.2 IP, 37 ER) with one save and 119 strikeouts in 27 G/19 GS...entered the season ranked as the Rangers' 5th-best prospect according to Baseball America...tabbed South Atlantic League's top prospect by Baseball America following the season...selected to the SAL League All-Star Game...earned Rangers' Minors Pitcher of Month honors July...at 18, was the youngest player to finish the season at the Double-A level.

2008: Spent first professional season in rotation at Spokane (Short-A)...rated by Baseball America as 2nd-best prospect in the NWL and 5th-best prospect in Texas system...at 17, was the youngest player in the NWL...led staff with 15 starts and finished 3rd with 53 strikeouts...earned first pro win on August 25 at Tri-City with 5.0 SHO IP...took no-decision in his lone postseason start.

PROFESSIONAL: Signed by Texas as undrafted free agent July 2, 2007; signed by scouts Rafic Saab, Manny Batista, and Don Welke.

						PÉR	EZ'S	PITC	HING	RECO	RD								
YEAR	CLUB	W-L	ERA	G	GS	CG	SH	SV	IP	Н	R	ER	HR	НВ	BB	SO	WP	K/9	BAA
2008	Spokane	1-2	3.65	15	15	0	0	0	61.2	66	32	25	3	2	28	53	4	7.7	.274
2009	Frisco	1-3	5.57	5	5	0	0	0	21.0	29	16	13	2	0	5	14	1	6.0	.326
	Hickory	5-5	2.31	22	14	0	0	1	93.2	82	35	24	3	1	33	105	5	10.1	.236
2010	Frisco	5-8	5.96	24	23	0	0	0	99.2	117	73	66	12	0	50	101	6	9.1	.290
2011	Frisco	4-2	3.16	17	16	1	1	0	88.1	80	35	31	6	1	36	83	4	8.5	.245
	Round Rock	4-4	6.43	10	10	0	0	0	49.0	72	38	35	4	0	20	37	6	6.8	.343
2012	Round Rock	7-6	4.25	22	21	2	0	0	127.0	122	70	60	10	4	56	69	3	4.9	.258
	TEXAS	1-4	5.45	12	6	0	0	0	38.0	47	26	23	3	2	15	25	- 5	5.9	.297
2013	Round Rock	5-1	1.75	6	6	0	0	0	36.0	29	8	7	1	2	8	28	3	7.0	.225
	Frisco	0-1	11.05	2	2	0	0	0	7.1	14	9	9	1	. 0	2	2	- 1	2.5	.400
	TEXAS	10-6	3.62	20	20	1	0	0	124.1	129	55	50	15	3	37	84	9	6.1	.267
2014	TEXAS	4-3	4.38	8	8	2	2	0	51.1	50	25	25	3	. 1	19	35	1	6.1	.269
2015	Round Rock	0-1	4.95	4	4	0	0	0	20.0	27	11	11	2	0	2	17	1	7.7	.333
	Frisco	0-0	3.18	2	2	0	0	0	5.2	7	2	2	1	0	1	8	0	12.7	.292
	TEXAS	3-6	4.46	14	14	0	0	0	78.2	88	45	39	3	2	24	48	- 1	5.5	.285
2016	TEXAS	10-11	4.39	33	33	0	0	0	198.2	205	110	97	18	4	76	103	3	4.7	.270
2017	TEXAS	13-12	4.82	32	32	0	0	0	185.0	221	108	99	23	6	63	115	4	5.6	.301
2018	Round Rock	1-0	1.42	1	1	0	0	0	6.1	6	1	1	1	0	0	6	0	8.5	.250
	Frisco	1-0	0.00	1	1	0	0	0	6.0	2	0	0	0	0	3	4	0	6.0	.095
	Hickory	0-0	0.00	1	1	0	0	0	5.0	2	0	. 0	0	0	0	9	0	16.2	.118
	TEXAS	2-7	6.22	22	15	0	0	0	85.1	116	68	59	16	2	36	52	3	5.5	.329
Minor	League Totals	34-33	4.08	132	121	3	1	- 1	626.2	655	330	284	46	10	244	536	34	7.7	.271
Major	League Totals	43-49	4.63	141	128	3	2	0	761.1	856	437	392	81	20	270	462	26	5.5	.287

		PÉI	REZ'S CAREE	R FIELDING	RECORD			
POSITION	PCT	G	P0	A	E	TC	DP	PB
Pitcher	.958	141	27	86	5	118	8	omor as S

			PÉRI	EZ'S	BATT	ING R	ECOR	D								
BATTING	AVG	AB	R	Н	2B	3B	HR	RBI	SH	SF	HBP	BB	SO	SB	OBP	OPS
Career	.050	20	- 0	1	0	0	0	0	2	0	0	0	17	0	0	.050

2				P	ER 7	'S DI	VISIO	IN SE	RIES G	AME	REC	ORD							
YEAR	OPPONENT	W-L	ERA	G	GS	CG	SH	SV	IP	Н	R	ER	HR	HB	BB	SO	WP	K/9	BAA
2015	Toronto	0-1	7.20	1	1	0	0	0	5.0	6	4	4	0	0	3	2	0	3.6	.353



RIGHT-HANDED PITCHER

H/W: 6-7/280 B/T: R/R Opening Day Age: 30 Born: I/IB/1989 in Yaguate, DR Resides: Yaguate, DR Acquired: Signed as free agent, 12/13/17 M.L. Service: 7 years, 99 days Options Used: 1 of 3 Contract Status: Signed thru 2019

PERSONAL: Michael Francisco Pineda (pronounced pin-EH-duh)...Instagram: @the_big_mike35...daughter Emilia...played shortstop before being converted to a pitcher by Seattle...learned to play baseball on a field next to a closed sugar plant; the outfield wall was marked by spare tires and there would frequently be cows grazing in left field...owns a farm in his native Dominican Republic, where he raises chickens in addition to growing a number of crops...enjoys spending time on his ranch and being with family...earned the nickname "Big Mike" from former teammate Derek Jeter during his time with the Yankees.

CAREER HIGHLIGHTS: Twins mark third organization (Seattle 2006-11 and New York-AL 2012-17)...
underwent "Tommy John" surgery in July of 2017...named AL Player of the Week in May of 2015...named
2011 All-Star with Seattle...AL Rookie of the Month in April of 2011...inished 2011 fifth in AL Rookie of the
Year voting...Seattle's 2010 minor league Pitcher of the Year and was a finalist for the USA Today Minor
League Player of the Year...named 2008 Mariners minor league Pitcher of the Year.

2018:

- Spent entire season on disabled list, recovering from "Tommy John" surgery on right elbow.
- Began rehab assignment in August, appearing in games for GCL Twins, Single-A Ft. Myers and Triple-A Rochester.
- * Was shut down due to right knee discomfort he suffered throwing a bullpen in late August.

2017: Made fifth career Opening Day roster (4 with New York-AL: 2014-17 and 1 with Seattle: 2011)...started in Yankees Home Opener April 10 vs. Tampa Bay, retired the game's first 20 batters, before his perfect game was spoiled by Evan Longoria's two-out double in the seventh...was the first major league pitcher to take a perfect game into the seventh inning of his team's home opener since Houston's J.R. Richard (perfect through 6.1 IP) April 10, 1980 vs. Los Angeles-NL (Elias)...recorded 17 strikeouts and no walks in his first two starts, the most strikeouts without a walk through a pitcher's first two starts of a season in Yankees history, and tied for the most in AL history (Toronto's J.A. Happ in 2017, Boston's Roger Clemens in 1991)...recorded second career hit May 5 at Chicago-NL, singling off Kyle Hendricks...placed on 10-day disabled list July 14 with a right UCL injury...transferred to 60-day disabled list July 16, missing the remainder of the season...had his right UCL injury examined by Reds Medical Director Dr. Timothy Kremchek July 17, who agreed with the original recommendation of "Tommy John" surgery from Yankees Head Team Physician Dr. Christopher Ahmad...underwent "Tommy John" surgery July 18 in Cincinnati, performed by Dr. Kremchek.

2016: Spent third season with New York-AL...issued a four-pitch walk to Josh Reddick April 19 vs. Oakland, his first four-pitch walk as a Yankee (had faced 1,009 batters as Yankee prior to allowing one); first four-pitch walk since September 21, 2011 at Minnesota (with Seattle)...recorded 500th career strikeout July 6 at Chicago-AL, fanning Tim Anderson...made 100th career start September 30 vs. Baltimore...finished season with single-season career-highs in innings pitched (175.2), starts (32) and strikeouts (207)...ranked sixth in AL in strikeouts; 14th-highest strikeout total in Yankees history...had fifth-lowest innings total (175.2 IP) by a 200-strikeout pitcher in AL history...finished ninth in the AL with a 3.91 strikeout-per-walk ratio...led the AL and set a Yankees record with a 10.61 strikeout-per-9.0 IP ratio, fifth-best mark in baseball...ranked third among AL starters with a 27.4% strikeout rate (207 strikeouts/756 batters faced), trailing only Justin Verlander (28.1%) and Chris Archer (27.4%)... was the second-highest strikeout rate in Yankees history (David Cone - 27.6% in 1997)...induced a swinging strike on an AL-best 14.1% of his pitches, fourth-highest in baseball...batters swung at 35.4% of his pitches outside the zone, third-highest in baseball (2nd-highest in the AL to Masahiro Tanaka, 36.5%)...his 4.05 run support average ranked fifth-lowest in the AL.

2015: Spent second season with New York-AL...snapped a streak of 585 batters (146.1 IP) without a hit-by-pitch when he hit Brandon Guyer April 29 vs. Tampa Bay...placed on 15-day disabled list with a right flexor forearm muscle strain July 30-August 26...named AL Player of the Week May 4-10, after going 2-0, 0.60 ERA (15.0 IP, 1 ER) in two starts, including a career-high 16 strikeouts May 10 vs. Baltimore, his first career weekly honor; set a modern AL record and tied the major league record for the most strikeouts in a start of 7.0 IP-or-fewer..finished with a 7.43 strikeout-to-walk ratio (156 K, 21 BB), the highest ever by a Yankee (min. 150 IP); ranked second in baseball (Max Scherzer, 8.12) and sixth-highest single-season mark in AL history (min. 150.0 IP)...finished seventh in the AL (min. 150.0 IP) with an 8.74 strikeout to 9.0 IP ratio...led Yankees in strikeouts (156) and tied for second in wins (12)...led AL with 12 starts with no walks (4th in baseball)...did not issue a four-pitch walk to any of the 668 batters he faced, going to a three-ball count on just 87 of them (13.2%).

2014: Earned first victory as a Yankee April 10 win vs. Boston, his first win since July 30, 2011 vs. Tampa Bay (with Seattle)...ejected in the second inning April 23 at Boston by homeplate Umpire Gerry Davis for having a foreign substance on his neck...suspended for 10 games April 24; reinstated May 6...placed on 15-day disabled list with a right shoulder muscle injury May 6...transferred to 60-day disabled list June 3; reinstated August 13 after missing 87 games...recorded an 8.43 strikeout-to-walk ratio (7 BB, 59 K). the highest-eyer mark for a Yankees pitcher (min. 75.0 IP).

2013: Began season with New York-AL on 60-day disabled list recovering from right shoulder surgery...combined to go 2-0, 2.82 ERA (22.1 IP, 7 ER) in five rehab starts with Single-A Tampa, Double-A Trenton and Triple-A Scranton/Wilkes-Barre...returned from rehab, reinstated from the 60-day disabled list July 7.

2012: Acquired by New York-AL via trade January 23 along with right-handed pitcher Vicente Campos, in exchange for catcher Jesus Montero and right-handed pitcher Hector Noesi...missed entire season on disabled list...underwent season-ending surgery May 1 to repair an anterior labral tear in right shoulder; procedure performed by Dr. David Altchek...transferred to 60-day disabled list May 4.

IP: 8.0, 3x, last 6/28/15 at HOU S0: 16, 5/10/15 vs. BAL Walks: 5, 2x, last 6/28/11 vs. ATL CG: 1, 6/28/15 at HOU Low-Hit CG: 7, 6/28/15 at HOU Win-Streak: 4, 4/12-4/28/11



2011: Opened season in Seattle's starting rotation and—at 22 years, 72 days (as of March 31)—was the third-youngest AL player on a 2011 Opening Day roster, behind Kansas City's Tim Collins (21 years, 222 days) and Chicago-AL's Chris Sale (22 years, 1 day)...made major league debut April 5 at Texas, allowing three earned runs in 6.0 innings pitched with five hits allowed, one walk and four strikeouts and was dealt the loss...struck out first batter faced (lan Kinsler) on three pitches...earned first major league win April 12 vs. Toronto, allowing two runs (1 earned) in 7.1 innings pitched...named April AL Rookie of the Month, going 4-1, 2.01 ERA (31.1 IP, 7 ER) in five starts...recorded first major league hit June 23 at Washington, singling off Jason Marquis...named to AL All-Star Team (replacing Justin Verlander), after going 8-6, 3.03 ERA (113.0 IP, 38 ER) in 18 starts in the first half...finished fifth in AL Rookie of the Year Award voting after leading all rookies in baseball in strikeouts (173)... ranked second among MLB rookies in innings pitched (171.0), opponent batting average (.211) and quality starts (19), tied for second in starts (28) and ranked fourth in wins (9).

2010: Named Seattle's minor league Pitcher of the Year and was a finalist for the USA Today Minor League Player of the Year after combining to go 11-4, 3.36 ERA (139.1 IP, 52 ER) in 25 starts between Double-A West Tennessee and Triple-A Tacoma...named to Baseball America's Double-A All-Star Team...named Pacific Coast League Pitcher of the Week July 4...ranked Seattle's number two prospect, best fastball and best slider in organization by Baseball America...named third-best prospect in both the Southern League and Pacific Coast League; also as having the best fastball and best pitching prospect in Southern League...added to the Mariners 40-man roster on November 19.

2009: Missed a majority of the season, enduring two stints on the minor league disabled list (April 27-May 12 and May 17-August 17) with a right elbow strain.

2008: Spent entire season with Single-A Wisconsin (Seattle)...named Mariners minor league Pitcher of the Year and Wisconsin's Pitcher of the Year...co-winner of the Midwest League Pitcher of the Week August 25-September 1.

2007: Went 6-1, 2.29 ERA (59.0 IP, 15 ER) in 15 games (12 starts) with the DSL Mariners and was named the club's Pitcher of the Year.

2006: Made professional debut with the DSL Mariners, going 2-1, 0.44 ERA (20.1 IP, 1 ER) in eight appearances (3 starts)...led the team in ERA.

PROFESSIONAL: Signed by Mariners as 16-year-old undrafted free agent December 12, 2005...signed by Patrick Guerrero.

						PINE	DA'S	PIT	CHING	RECO	RD								
YEAR	CLUB	W-L	ERA	G	GS	CG	SH	SV	IP.	Н	R	ER	HR	НВ	BB	SO	WP	K/9	BAA
2006	DSL Mariners	2-1	0.44	8	3	0	0	0	20.1	14	4	1	0	0	7	14	2	6.2	.189
2007	DSL Mariners	6-1	2.29	15	12	0	0	0	59.0	70	25	15	2	2	11	48	- 2	7.3	.286
2008	Wisconsin	8-6	1.95	26	21	1	1	0	138.1	109	38	30	7	5	35	128	6	8.3	.216
2009	AZL Mariners	0-0	0.00	2	2	0	0	0	3.0	2	0	0	0	0	0	4	0	12.0	.200
	High Desert	4-2	2.84	10	8	0	0	0	44.1	29	16	14	3	6	6	48	2	9.7	.190
2010	West Tenn	8-1	2.22	13	13	0	0	0	77.0	67	23	19	1	4	17	78	2	9.1	.228
	Tacoma	3-3	4.76	12	12	- 0	0	0	62.1	54	33	33	9	3	17	76	0	11.0	.227
2011	SEATTLE	9-10	3.74	28	28	0	0	0	171.0	133	76	71	18	5	55	173	9	9.1	.211
2012	NEW YORK-AL						D	ID NO	T PLAY -	INJURE	D								
2013	Tampa	0-0	1.08	2	2	0	0	0	8.1	7	3	1	0	0	2	7	0	7.6	.206
	Trenton	1-0	4.00	2	2	0	0	0	9.0	6	4	4	2	1	6	8	0	8.0	.182
	Scranton/WB	1-1	3.86	6	6	0	0	0	23.1	18	10	10	2	2	6	26	1	10.0	.205
2014	Scranton/WB	0-1	1.17	2	2	. 0	0	0	7.2	9	1	1	0	0	1	11	0	12.9	.281
	NEW YORK-AL	5-5	1.89	13	13	0	0	0	76.1	56	18	16	5	0	7	59	3	7.0	.200
2015	Trenton	0-1	6.00	1	1	0	0	0	3.0	4	2	2	0	0	0	0	0	0.0	.333
	Scranton/WB	0-0	1.93	1	1	0	0	0	4.2	3	1	1	0	1	0	3	0	5.8	.176
	NEW YORK-AL	12-10	4.37	27	27	- 1	0	0	160.2	176	83	78	21	3	21	156	4	8.7	.278
2016	NEW YORK-AL	6-12	4.82	32	32	0	0	0	175.2	184	98	94	27	6	53	207	7	10.6	.266
2017	NEW YORK-AL	8-4	4.39	17	17	0	0	0	96.1	103	55	47	20	2	21	92	5	8.6	.269
2018	GCL Twins	0-0	0.00	1	1	0	0	0	2.0	1	0	0	0	0	1	3	0	13.5	.143
	Ft. Myers	0-0	1.50	2	2	0	0	0	6.0	7	1	1	0	0	0	4	1	6.0	.304
	Rochester	1-0	2.25	1	0	0	0	0	4.0	2	1	1	1	0	2	2	0	4.5	.167
	MINNESOTA						D	ID NO	T PLAY -	INJURE	D								
Minor	League Totals	34-17	2.53	104	88	1	- 1	0	472.1	402	162	133	27	24	111	460	16	8.8	.226
Major	League Totals	40-41	4.05	117	117	- 1	0	0	680.0	652	330	306	91	16	157	687	28	9.1	.249

		P	NEDA'S CAI	REER FIELDING	RECORD			
POSITION	PCT	G	P0	A	E	TC	DP	PB
Pitcher	.943	117	34	81	7	122	4	

20			PINE	UA'5	RALI	ING N	(ECU	KU								
BATTING	AVG	AB	R	Н	2B	3B	HR	RBI	SH	SF	HBP	BB	SO	SB	OBP	OPS
Career	.182	11	0	2	0	0	0	0	1	0	0	0	6	0	.182	.364

3					PIN	EUA"	5 AL	L-51/	AN GAL	1E KE	CUKI	IJ							
YEAR	HOST	W-L	ERA	G	GS	CG	SH	SV	IP	Н	R	ER	HR	НВ	BB	SO	WP	K/9	BAA
2011	Arizona	0-0	0.00	1	0	0	0	0	1.0	0	0	0	0	0	0	2	0	18.0	.000



INFIELDER

H/W: 5-11/200 B/T: S/R Opening Day Age: 25 Born: 7/5/1993 in San Pedro de Macoris, DR Resides: San Pedro de Macoris, DR Acquired: Signed as undrafted free agent. 7/6/09 M.L. Service: 2 years. 24 days Options Used: 3 of 3 Contract Status: Signed thru 2023 (plus 2 year option)

PERSONAL: Jorge Luis Polanco...Twitter: @Jorge_Polanco1...Instagram: @jorge_polanco05...wife Lucero (Ramirez)...sons Jorge Luis (born in 2017) and Justin Luis (born in 2018)...signed out of San Pedro de Macoris, Dominican Republic one day after 16th birthday on July 6, 2009...if he wasn't a baseball player, he would be an accountant...hobbies include playing pool, being with family and traveling...participated in 2017-18 Twins Winter Caravan...if he wasn't a baseball player, he would be an accountant or business owner.

CAREER HIGHLIGHTS: Homered from both sides of plate August 29, 2017, the fifth player in club history to do so at the time (Chili Davis, Roy Smalley, Ryan Doumit and Kennys Vargas)...ranked sixth-best prospect in Fwins system by Baseball America entering 2016...made major league debut June 6, 2014 at Los Angeles-AL...at 20 years and 356 days old, became the youngest Twin to debut since Joe Mauer at 20 years, 352 days in 2004...named Southern League All-Star in 2015...ranked eighth-best prospect and best strike zone discipline in Twins system by Baseball America entering 2015, and best defensive shortstop in Florida State League by Baseball America.

2018-

- Served 80-game suspension to start the season after violating Major League Baseball's Joint Drug Prevention and Treatment Program.
- * Reinstated from Restricted List on July 2 and played in first game that night at Milwaukee, going 0-for-4.
- * Hit safely in 15 consecutive starts July 10-30, hitting .305 (18-for-59) during that span.
- Tied career-high with four hits September 16 at Kansas City.
- # Hit .310 (35-for-113) with six doubles, three home runs, 14 RBI, eight walks and a .361 on-base percentage in 27 September games.
- * Hit .317 (63-for-199) as a left-handed batter and .233 (24-for-103) as a right-handed batter.
- Played 76 of the final 82 Twins games at shortstop.
- # Hit .310 (52-for-168) in Twins wins and .261 (35-for-134) in losses...Twins went 38-35 with Polanco in the lineup and 37-49 without.
- * Signed five-year contract extension February 14 (along with Max Kepler) with a two-year club option.

2017: Made Twins Opening Day roster for first time in career as shortstop, batted seventh April 3 vs. Kansas City...set single-game career-high with four hits May 22 at Baltimore...tied with four hits again August 7 vs. Milwaukee...placed on bereavement list June 7-12 to attend funeral of his grandfather...hit safely in season-high 10 straight games August 2-12, hitting .459 (17-for-37) with four doubles, one triple, five RBI and a 487 on-base percentage in that span...homered from both sides of the plate August 29 vs. Chicago-AL, becoming the fifth player in club history to do so, joining Kennys Vargas (2016), Roy Smalley (1986), Chili Davis (1992) and Ryan Doumit (2012)...hit .373 (38-for-102) with 10 doubles, two triples, six home runs, 23 RBI, a .413 on-base percentage and a 1.099 OPS in 27 August games; ranked fifth in baseball in average and tied for eighth in hits for the month...hit .316 (65-for-206) with 42 RBI in 55 games from August 2 through the end of the season, eighth-best batting average in the AL in that span and tied for fifth-most RBI...batted out of the third spot for a majority of final two months; hit .259 (30-for-116) with eight home runs and 22 RBI while batting third in lineup...hit seven of his 13 home runs against Chicago-AL...hit .260 (84-for-323) with nine home runs as left-handed hitter and .248 (41-for-165) with four homers as right-handed hitter...played 130 games (127 starts) at shortstop, the ninth-most in the AL; most games at position since Pedro Florimon played 133 in 2013...set single-season career-highs in games (133), runs (60), hits (125), home runs (13), RBI (74), walks (41) and stolen bases (13)...finished with 74 RBI, fifth-most in club history for a shortstop, while 30 doubles ranked 10th...74 RBI ranked fifth in the AL among shortstops...joined Cleveland's Francisco Lindor and Texas' Elvis Andrus as one of three shortstops in baseball with 30-olus doubles. 10-olus homers. 70-olus RBI and 10-olus stolen bases.

2016: Began season with Triple-A Rochester but had four different stints with the Twins during season...hit first major league home run May 15 at Cleveland, a solo shot off Trevor Bauer...hit safely in season-high 13 straight games May 20-August 11 (time with Triple-A Rochester in between), hitting .377 (20-for-53) with four doubles, two triples and six RBI in that span...recorded first career three-hit game August 17 at Atlanta; recorded three hits again August 31 at Cleveland and September 13 at Detroit...hit .321 (34-for-106) with five doubles, four triples, eight RBI and 11 runs scored in 26 August games...among AL rookies, he ranked first in triples (4), second in hits (69) and third in batting average (.282)...recorded career-high four RBI, going 3-for-4 with a home run and a double September 13 at Detroit...from time of final recall (July 30) through end of season, ranked third among AL rookies in hits (63), fourth in games (56) and batting average (.288), and tied for fifth in doubles (12) and RBI (23)...combined to hit .279 (150-for-538) with 29 doubles, 10 triples, 13 home runs, 56 runs scored and nine stolen bases in 144 games between Rochester and Minnesota...hit .309 (21-for-68) as right-handed batter and .271 (48-for-177) as left-handed batter for Twins... played 47 games (45 starts) at shortstop, nine (all starts) at third base and five (all starts) at second base.

2015: Optioned from Twins spring training to Double-A Chattanooga March 15...hit second career grand slam in second game April 10 at Montgomery...hit safely in season-high nine straight games May 22-June 2, hitting .390 (16-for-41) in that span...hit .364 (40-for-110) with four doubles, one triple, one home run, 15 RBI and 19 runs scored in 26 May games...recalled by Minnesota June 10 as Eddie Rosario was placed

CAREER HIGHS

Hits: 4, 3x, last 9/16/18 at KC **RBI:** 4, 2x, 8/16/18 vs DET

HR: 2, 8/29/17 vs. CWS

GS: - -

SB: 1, 25x, last 9/30/18 vs. CWS **Hit-Streak:** 13, 5/20-8/11/16

5/20/17 vs. KC (SF*)

MULTI-HR GAMES

8/29/17 vs. CWS (both sides)



on Paternity List; optioned back after the game...named Southern League All-Star and went 2-for-2 with a run scored as a reserve for the North Division...promoted to Triple-A Rochester July 4..recorded four hits twice on season, once with Chattanooga May 10 vs. Jacksonville and once with Rochester July 12 at Syracuse...recalled by Minnesota again July 29 as Trevor Plouffe was placed on Paternity List; optioned to Chattanooga July 31...hit .323 (21-for-65) against left-handed pitching at Chattanooga and .283 (93-for-329) against right-handed pitching...played 102 minor league games at shortstop and eight games at second base...ranked sixth best prospect in Twins system by Baseball America entering 2016... also ranked 14th best prospect in Southern League by same publication.

2014: Optioned from Twins spring training to Single-A Ft. Myers March 9...hit '.327 (32-for-98) with six doubles, two home runs, 15 RBI and 20 runs scored in 25 April games...hit safely in 16 straight games May 1-19...named Florida State League Player of the Week June 16-22, hitting. 444 (12-for-27) with one double, one triple, one home run, three RBI and four runs scored in seven games...recalled by Minnesota June 26 when the Twins placed Yohan Pino on the DL...made major league debut June 26 at Los Angeles-AL, entering game as pinch hitter and drawing a walk on four pitches, eventually coming around to score...at 20 years and 356 days old, he became the youngest Twin to debut since Joe Mauer at 20 years, 352 days...recorded first major league hit and RBI June 27 at Texas, hitting a two-run triple off Joakim Soria...according to Stats, LLC, he became the third player in Twins history to record a triple as first major league hit and the first since Jimmie Hall on April 16, 1963; the first was Bernie Allen on April 10, 1962 vs. the Kansas City A's...optioned to Single-A Ft. Myers June 30 when the Twins activated Trevor Plouffe...recorded five-hit game for Miracle July 18 at Daytona...recalled again for a day July 24 when the Twins traded Kendrys Morales to Seattle; optioned to Double-A New Birtain July 25...hit first Double-A home run August 27 at Binghamton...hit. 347 (25-for-72) with three doubles, 13 RBI, 11 runs scored and a. 413 on-base percentage in his final 19 games for Rock Cats...ranked eighth best prospect and best strike-zone discipline in Twins system by Baseball America.

2013: Played entire season with Single-A Cedar Rapids and hit two-run homer in first at-bat of the season April 4 vs. Beloit...hit .341 (30-for-88) in 22 April games, highest monthly average in 2013; hit safely in 17 of the 22 games with nine being multi-hit games...named Twins minor league Player of the Week May 3, batting .429 (12-for-28) with three doubles and 10 RBI in seven games...named Midwest League Midseason All-Star... named Twins minor league Player of the Week June 28, recording 11 RBI in five games June 22-27, hitting .500 (12-for-24) during that span... ended season with 12-game hitting streak August 6-September 2, hitting .327 (16-for-49) with six doubles in that span...finished the season sixth in the Midwest League in batting average (.308)...ranked 20th best prospect in Midwest League...played for Leones del Escogido in the Dominican Winter League following the season...added to Twins 40-man roster November 20...named shortstop on MiLB.com Twins organizational All-Star team...named 10th best prospect and best strike-zone discipline in the Twins system by Baseball America entering 2014.

2012: Spent entire season with Rookie Elizabethton...named second baseman on MiLB.com Twins organizational All-Star team.

2011: Played entire season with GCL Twins...ranked 28th best prospect in Twins organization by Baseball America entering 2012.

2010: Began season in the Dominican Summer League...transferred to GCL July 5...rated best defensive infielder in the Twins system by Baseball America for the second consecutive season...ranked 17th best prospect in Twins organization by Baseball America entering 2011.

2009: Rated best defensive infielder in the Twins system by Baseball America entering 2010.

PROFESSIONAL: Signed by Twins as undrafted free agent July 6, 2009; signed by scout Fred Guerrero.

						POLA	NCO'S	PLA	YING	RECO	RD								
YEAR	CLUB	AVG	G	AB	R	Н	2B	3B	HR	RBI	SH	SF	HBP	BB	SO	SB	CS	OBP	OPS
2010	DSL Twins	.250	18	60	5	15	2	0	0	7	0	2	0	6	9	1	3	.309	.592
	GCL Twins	.223	34	103	12	23	5	0	1	12	2	2	0	12	9	2	4	.299	.600
2011	GCL Twins	.250	- 51	172	21	43	8	3	1	16	2	1	3	15	24	6	4	.319	.668
2012	Elizabethton	.318	51	173	35	55	15	2	5	27	3	5	3	20	26	6	3	.388	.902
2013	Cedar Rapids	.308	115	465	76	143	32	10	5	78	3	10	3	42	59	4	4	.362	.814
2014	Ft. Myers	.291	94	378	61	110	- 17	6	6	45	1	6	1	46	60	10	8	.364	.779
	MINNESOTA	.333	5	6	2	2	1	- 1	0	3	0	0	0	2	2	0	0	.500	1.333
	New Britain	.281	37	146	13	41	6	0	1	16	2	0	0	9	28	7	3	.323	.665
2015	Rochester	.284	22	88	7	25	6	0	0	6	0	2	0	4	10	1	0	.309	.661
	MINNESOTA	.300	4	10	1	3	0	0	0	1	0	0	0	2	1	- 1	0	.417	.717
	Chattanooga	.289	95	394	55	114	17	3	6	47	0	2	0	35	63	18	10	.346	.739
2016	Rochester	.276	75	293	32	81	14	6	9	39	0	4	1	27	51	5	4	.335	.792
	MINNESOTA	.282	69	245	24	69	15	4	4	27	2	3	3	17	46	4	3	.332	.756
2017	MINNESOTA	.256	133	488	60	125	30	3	13	74	7	6	2	41	78	13	5	.313	.723
2018	Ft. Myers	.333	2	6	1	2	0	0	1	1	0	0	0	2	2	0	0	.500	1.333
	Rochester	.462	4	13	0	6	0	1	0	0	0	0	0	2	2	0	0	.533	1.149
PO.	MINNESOTA	.288	77	302	38	87	18	3	6	42	3	1	2	25	62	7	7	.345	.773
Minor	League Totals	.287	598	2291	318	658	122	31	35	294	13	34	. 11	220	343	60	43	.348	.761
Major	League Totals	.272	288	1051	125	286	64	- 11	23	147	12	10	7	87	189	25	15	.329	.749

		POL	ANCO'S CARE	ER FIELDING	RECORD			
POSITION	PCT	G	PO	A	E	TC	DP	PB
Shortstop	.956	261	300	653	44	997	143	-
Third Base	.864	9	2	17	3	22	2	_
Second Base	.958	5	9	14	1	24	3	_
Totals	.954	275	311	684	48	1043	148	mur ar

3					POLA	NCO'!	5 WIL	.D CA	RD G	AME :	RECO	RD							
YEAR	OPPONENT	AVG	G	AB	R	Н	2B	3B	HR	RBI	SH	SF	HBP	BB	SO	SB	CS	OBP	OPS
2017	New York-AL	.250	1	4	2	1	0	0	0	0	0	0	0	1	2	0	0	.400	.650



OUTFIELDER

H/W: 6-3/220 B/T: L/R Opening Day Age: 24 Born: 9/19/1994 in Hinckley, OH Resides: Painesville, OH Acquired: Trade with LAD, 7/31/18 M.L. Service: None Options Used: 0 of 3 Contract Status: Signed thru 2019

PERSONAL: Lucas Raley (pronounced ray-lee)...Instagram: @Iraley20...2013 graduate of Highland High School in Medina, OH...played 42 games, hitting .508 (63-for-124) with 12 doubles, seven triples, eight home runs and 54 RBI...attended Lake Erie College from 2014-16.

2018

- * Began season with Double-A Tulsa (Los Angeles-NL).
- Recorded a five-game multi-hit game streak April 19-26, including his first professional two-homer game April 26 at Arkansas.
- ▼ Named Texas League Midseason All-Star.
- Acquired by Minnesota via trade along with second baseman Logan Forsythe and left-handed pitcher Devin Smeltzer on July 31, in exchange for second baseman Brian Dozier.
- © Combined to hit .275 (133-for-484) with 19 doubles, eight triples, 20 home runs, 69 RBI, 80 runs scored and a .350 on-base percentage in 120 games between Tulsa and Double-A Chattanooga (Los Angeles-NL)...hit .333 (40-for-120) against left-handed pitching and .255 (93-for-364) against right-handed pitching...played 51 games at first base, 35 games in rightfield and 26 games in leftfield.
- Played four games for Salt River in the Arizona Fall League, going 3-for-14 (.214) with three walks and three RBI.

2017: Spent entire season with Single-A Rancho Cucamonga (Los Angeles-NL)...set season-high with four hits three times: April 18 at Lancaster, August 15 vs. Stockton and August 25 vs. Inland Empire...named California League All-Star...placed on 7-day disabled list July 28 with a left great toe infection; reinstated August 6...hit .340 (32-for-94) with 18 RBI in 23 July games and .340 (32-for-94) with 14 RBI in 23 August games...hit .306 (109-for-356) vs. right-handed pitching and .262 (32-for-122) vs. left-handed pitching...played 59 games for the Quakes in leftfield, 30 in rightfield and 13 at first base...ranked as Dodgers 26th best prospect by Baseball America entering 2018.

2016: Began professional career with AZL Dodgers, playing in five games, going 10-for-16 (.625)...promoted to Rookie-Level Ogden on June 27 and appeared in five games, going 10-for-24 (.417)...promoted for final time to Single-A Great Lakes...suffered a left ankle contusion September 2 at Fort Wayne and was placed on the 7-day disabled list the next day, ending his season...combined to go .288 (69-for-240) with 14 doubles, six triples, four home runs, 24 RBI, 18 walks, 34 runs scored and a .355 on-base percentage in 65 games at all three stops.

PROFESSIONAL: Originally selected by Los Angeles-NL in seventh round of 2016 First-Year Player Draft; signed by scout Marty Lamb.

						RAI	EY'S	PLAY	NG R	ECOR									
YEAR	CLUB	AVG	G	AB	R	Н	2B	3B	HR	RBI	SH	SF	НВ	BB	SO	SB	CS	OBP	OPS
2016	AZL Dodgers	.625	5	16	4	10	1	0	1	2	0	0	1	2	2	0	0	.684	1.559
	Great Lakes	.245	56	200	24	49	11	4	2	17	2	5	9	15	47	4	4	.319	.689
	Ogden	.417	5	24	6	10	2	2	1	5	0	0	0	1	1	0	0	.440	1.232
2017	Rancho Cucamonga	.295	123	478	102	141	21	11	14	62	0	1	19	43	124	9	1	.375	.848
2018	Tulsa	.275	93	386	65	106	17	5	17	53	0	5	20	24	105	3	0	.345	.822
	Chattanooga	.276	27	98	15	27	2	3	3	16	0	2	4	12	32	1	0	.371	.820
Minor	League Totals	.285	309	1202	216	343	54	25	38	155	2	13	53	97	311	17	5	.361	.828

EARNED RUNS RULE

The determination of earned-runs is as follows:

An earned-run is a run for which the pitcher is held accountable. In determining earned-runs, the inning should be reconstructed without the errors and passed balls, and the benefit of the doubt should always be given to the pitcher in determining which bases would have been reached with errorless play.

Until 1969, a reliever could not be charged with an earned-run if he entered the game after the side could have been retired but for an error, no matter how many runs he subsequently gave up in that inning. Now, runs scored by batters who reach base off the reliever are charged as earned on that pitcher's record. They are not, however, charged as earned against the team as a whole. Therefore, a discrepancy may occur between the total earned-runs charged against a team and the sum total of the earned-runs charged against the individual pitchers of that team.



RIGHT-HANDED PITCHER

H/W: 6-4/230 B/T: L/R Opening Day Age: 30 Born: 12/27/1988 in Montclair, CA Resides: Canton, OH Acquired: Signed as free agent, I/I5/I7 M.L. Service: 7 years, I day Options Used: I of 3 Contract Status: Signed thru 2019

PERSONAL: Addison Devon Reed...Twitter: @Areed43...graduated from Los Osos (CA) High School...attended San Diego State University where he was 8-2 for the Aztecs with 2.50 ERA (79.1 IP, 22 ER) in 11 starts during 2010...was a teammate at SDSU with Stephen Strasburg.

2018:

- * Spent first full season with Minnesota after signing as free agent in January.
- Posted a 2.42 ERA (22.1 IP, 6 ER) with seven walks, 23 strikeouts and seven holds in first 20 games from March 29-May 16.
- Posted a 7.71 ERA (18.2 IP, 16 ER) in next 21 games before being placed on 10-day disabled list July 11 with right triceps tightness.
- Went on rehab assignment with Triple-A Rochester, pitching in two games...returned from rehab assignment and reinstated from disabled list on July 30.
- * Suffered first career ejection September 2 at Texas, arguing balls and strikes (umpire Alan Porter).
- * Held opponents to a .299 batting average, the highest of career.
- Ranked third on the club in appearances (55).
- * Appeared in at least 55 games for the seventh time in career.

2017: Began season with New York-NL and worked primarily in the closer role after the injury to Jeurys Familia and converted 19 of 21 save opportunities for the Mets...acquired by Boston via trade July 31, in exchange for right-handed pitchers Jamie Callahan, Gerson Bautista, and Steve Nogosek... made Red Sox debut August 1 vs. Cleveland...allowed 10 runs total with Boston in 29 games, seven of which came over two appearances at New York-AL...in his other 27 appearances for Red Sox, posted a 1.01 ERA (26.2 IP, 3 ER)...appeared in 77 games between Mets and Red Sox, posting a 2.84 ERA (76.0 IP, 24 ER) with 15 walks and 76 strikeouts...retired 55 of 77 first batters faced (71%) between both clubs...appeared in 70-plus games for the second consecutive season.

2016: Was first in baseball with 40 holds and set a single-season franchise record for holds with his
 27th on August 4 at New York-AL...had fourth-lowest ERA among NL relievers (1.97) with a minimum of 50.0 innings...appeared in a career-high 80 games...his 80 appearances were tied for the seventhmost in team history for a single season...ranked seventh among NL relievers with 91 strikeouts while issuing only 13 walks all season...pitched a scoreless eighth inning in the NL Wild Card Game versus San Francisco: struck out one and walked two.

CAREER HIGHS
IP: 3.0, 6/5/13 at SEA
S0: 5, 6/5/13 at SEA
Walks: 4, 9/21/13 at DET
CG: -Low-Hit CG: -Save-Streak: 7, 8/16-25/13

	MLB LEADERS	
	GAMES AMONG RHP SINCE 201	2
1.	Bryan Shaw	503
2.	Tyler Clippard	499
3.	Brad Ziegler	493
4.	Fernando Rodney	477
	Kenley Jansen	
6.	Kelvin Herrera	461
7.	Pedro Strop	460
8.	Addison Reed	459
	Jim Johnson	459

2015: Acquired by New York-NL from Arizona August 30 in exchange for minor league right-handed pitchers Miller Diaz and Matt Koch...made Mets debut September 1 vs. Philadelphia...did not allow a run in his first 15 outings with New York (14.0 innings) with 15 strikeouts...appeared in nine games during the playoffs, including all five games of the World Series...had a hold in Game 4 of the World Series...was unscored upon in seven of his nine postseason outings.

2014: Spent first season with Arizona...finished the season with 32 saves, tied for the ninth-most in the National League...was first pitcher to save at least 30 games in each league in consecutive seasons since Rafael Soriano in 2012-13...recorded 100th career save August 20 vs. Colorado.

2013: Set a career-high with 40 saves in his second full season...40 saves were fifth-most in the American League...40 saves tied for fourth most in White Sox franchise history...ranked fifth in the AL in saves and games finished (59)...recorded 50th career save June 22 at Kansas City (24 years, 177 days), the second-youngest pitcher in White Sox history behind Terry Forster (22 years, 110 days) to reach that milestone (STATS LLC).

2012: Set a White Sox single-season rookie record with 29 saves, the sixth-highest total by a major league rookie since 2000...ranked among the American League relief leaders in saves (7th) and save percentage (9th, 87.9)...converted 29 of his 33 save opportunities...made 13 consecutive scoreless road appearances to start the season (11.2 IP), the fourth-longest streak in White Sox history...recorded first career save May 5 at Detroit, striking out Austin Jackson with the game-tying and winning runs on base...recorded first major league victory June 7 vs. Toronto, pitching 1.0 scoreless inning...recorded first four-out save June 23 vs. Milwaukee...recorded 22nd save of the season August 20 vs. New York-AL, establishing a White Sox rookie record...entered the season ranked as top prospect and best slider in White Sox organization by Baseball America.

2011: Appeared in six games with the White Sox after his contract was purchased from Triple-A Charlotte September 2...made major league debut September 4 at Detroit, allowing one run over 1.2 innings pitched with three strikeouts.

2010: Was an Honorable Mention Pioneer League All-Star...rated by Baseball America as having the best secondary pitch in the White Sox draft class.

PROFESSIONAL: Originally selected by Chicago-AL in third round of 2010 First-Year Player Draft; signed by scout George Kachigian.

						RE	ED'S	PITC	HING R	ECORI]								
YEAR	CLUB	W-L	ERA	G	GS	CG	SH	SV	IP	Н	R	ER	HR	НВ	BB	SO	WP	K/9	BAA
2010	Great Falls	1-1	1.80	13	2	0	0	1	30.0	17	7	6	1	2	6	44	1	13.2	.162
2011	Kannapolis	0-0	1.13	4	0	0	0	0	8.0	4	1	1	0	0	1	11	1	12.4	.148
	Winston Salem	2-0	1.59	15	0	0	0	1	28.1	21	8	5	1	2	4	39	3	12.4	.196
	Birmingham	0-1	0.87	13	0	0	0	2	20.2	10	2	2	0	1	6	33	0	14.4	.143
	Charlotte	0-0	1.27	11	0	0	0	2	21.1	8	3	3	2	0	3	28	2	11.8	.114
	CHICAGO-AL	0-0	3.68	6	0	0	0	0	7.1	10	3	3	1	0	1	12	0	14.7	.313
2012	CHICAGO-AL	3-2	4.75	62	0	0	0	29	55.0	57	30	29	6	2	18	54	0	8.8	.266
2013	CHICAGO-AL	5-4	3.79	68	0	0	0	40	71.1	56	31	30	6	2	23	72	2	9.1	.215
2014	ARIZONA	1-7	4.25	62	0	0	0	32	59.1	57	31	38	11	1	15	69	3	10.5	.244
2015	Reno	1-1	1.74	11	0	0	0	5	10.1	8	2	2	1	0	5	11	1	9.6	.200
	ARIZONA	2-2	4.20	38	0	0	0	3	40.2	47	19	19	2	0	14	34	2	7.5	.283
	NEW YORK-NL	1-1	1.17	17	0	0	0	1	15.1	11	2	2	1	0	5	17	0	10.0	.200
2016	NEW YORK-NL	4-2	1.97	80	0	0	0	1	77.2	60	18	17	4	0	13	91	4	10.5	.210
2017	NEW YORK-NL	1-2	2.57	48	0	0	0	19	49.0	49	14	14	6	0	6	48	1	8.8	.255
	BOSTON	1-1	3.33	29	0	0	0	0	27.0	16	10	10	5	1	9	28	1	9.3	.168
2018	Rochester	0-0	4.50	2	0	0	0	0	2.0	2	1	1	0	0	2	1	0	4.5	.250
	MINNESOTA	1-6	4.50	55	0	0	0	0	56.0	65	30	28	-11	3	15	44	2	7.1	.298
Minor	League Totals	4-2	1.49	69	2	0	0	11	120.2	70	24	20	5	5	27	167	8	12.5	.164
Ameri	can League Totals	10-13	4.15	220	0	0	0	69	216.2	204	104	100	29	8	66	210	5	8.7	.249
Nation	nal League Totals	9-14	2.98	245	0	0	0	56	242.0	224	84	80	24	1	53	259	10	9.6	.240
	League Totals	19-27	3.53	465	0	0	0	125	458.2	428	188	180	53	9	119	469	15	9.2	.244

					RE	ED'S	CARE	ER FI	ELDIN	G REC	:ORD								
POSIT	ION	PCT		G	10		PO	W. 18	Α	700	E			TC		DP			РВ
Pitche	r	.981		465		100	25	Te H	26		1			52		4			
						REE	D'S V	VILD C	ARD R	ECORI]	1770							
YEAR	OPPONENT	W-L	ERA	G	GS	CG	SH	SV	IP	Н	R	ER	HR	НВ	BB	SO	WP	K/9	BAA
2016	San Francisco	0-0	0.00	1	0	0	0	0	1.0	1	0	0	0	2	1	1	0	9.0	.333
					R	EED'S	5 DIVI	SION :	311114	REC	ORD								
YEAR	OPPONENT	W-L	ERA	G	GS	CG	SH	SV	IP	Н	R	ER	HR	НВ	BB	SO	WP	K/9	BAA
2015	Los Angeles-NL	0-0	6.75	2	0	0	0	0	1.1	2	1	1	0	0	0	1	0	6.8	.333
2017	Houston	0.0	7 71	2	0	0	Λ	0	2.1	2	2	2	0	0	1	0	0	0.0	200

LUII	Houston	0 0	1.11	0		0	0		2.1			_					0	0.0	.000
Division	on Series Totals	0-0	7.36	5	0	0	0	0	3.2	5	3	3	0	0	1	1	0	2.5	.313
													10.00			1200	188		
					REEL	'S CI	HAME	IONS	IIP SER	HES R	RECOR	lD							
YEAR	OPPONENT	W-L	ERA	G	GS	CG	SH	SV	IP	Н	R	ER	HR	НВ	BB	SO	WP	K/9	BAA

0-0 0.00 2 0 0 0 0

						REED'	S WC	IRLD S	ERIES	RECO	RD								
YEAR	OPPONENT	W-L	ERA	G	GS	CG	SH	SV	IP	Н	R	ER	HR	HB	BB	SO	WP	K/9	BAA
2015	Kansas City	0-1	9.82	5	0	0	0	0	32	4	5	Δ	0	0	1	- 1	0	25	267

2.0

TWINS LONGEST GAMES BY TIME

9-INNING GAME

2015 Chicago-NL

4:19 - July 23, 2017 vs. Detroit 4:11 - July 23, 2016 at Boston

4:10 - August 24, 2014 vs. Detroit

4:05 - July 25, 1987 at Toronto 4:01 - August 3, 2014 at Chicago-AL

4:00 - April 22, 2017 vs. Detroit 4:00 - April 27, 2018 vs. Cincinnati 4:00 - May 26, 1993 at Oakland

4:00 - June 4, 1992 at Texas

3:59 - August 22, 2014 vs. Detroit

3:59 - July 9, 2008 at Boston 3:59 - October 1, 2000 at Detroit

EXTRA-INNING GAME

0 0 0 0 0

6:26 - May 28, 2017 vs. Tampa Bay (15 innings) 5:56 - April 24, 2016 at Washington (16 innings) 5:47 - May 12, 1972 vs. Milwaukee (22 innings) 5:45 - May 17, 2002 at New York-AL (14 innings) 5:40 - August 9, 1967 vs. Washington (20 innings)

5:17 - September 6, 1969 at Oakland (18 innings)

5:13 - April 18, 2018 vs. Cleveland (16 innings) 5:11 - May 1, 2014 (2) vs. Los Angeles-AL (12 innings)

5:09 - August 16, 2005 at Chicago-AL (16 innings)

5:07 - July 3, 2009 vs. Detroit (16 innings)

4:57 - August 8, 2004 vs. Oakland (18 innings) 4:54 - May 15, 2003 vs. Kansas City (14 innings)

0 4.5 .000

RIGHT-HANDED PITCHER

H/W: 6-2/190 B/T: R/R Opening Day Age: 26 Born: 9/29/1992 in Tucson, AZ Resides: La Mesa, CA Acquired: 5th RD, 2014 MLB Draft M.L. Service: None Options Used: 0 of 3 Contract Status: Signed thru 2019

PERSONAL: Jacob Hubert Reed...Twitter: @JakeyReed5...2011 graduate of Helix High School in La Mesa, CA, where he was a three-sport athlete... went 9-1 with a 0.63 ERA and 90 strikeouts in 67.0 innings pitched as a senior...played football as a senior and helped Helix to the CIF San Diego Section Division II semifinals and Grossmont Hills League championship with an 11-0 record as the team's kicker...in 2009 as a quarterback for Helix, passed for 1,691 yards with 15 touchdowns...also played basketball for two seasons at Helix.

2010.

- Was an invite to Twins spring training, his third career spring with the Twins...reassigned to minor league camp March 18 and reported to Triple-A Rochester where he spent the entire season.
- Pitched in just two games for the Red Wings before being placed on 7-day disabled list on April 17 with right shoulder impingement; reinstated May 10.
- 4 14 of his final 19 appearances for the Wings were scoreless, posting a 1.16 ERA (31.0 IP, 4 ER) with 14 walks, 36 strikeouts and a .120 opponent batting average (beginning June 22).
- # Held left-handed batters to a .192 batting average and right-handed batters to a .213 batting average.
- * Led the Red Wings with a 1.89 ERA (minimum 40.0 IP)...ranked sixth on the Wings in appearances (30).

2017: Was an invite to Twins spring training, his second career spring training with the Twins...reassigned to minor league camp March 21...began season on 7-day disabled list with a right lat strain; reinstated June 1...pitched in five games for Double-A Chattanooga before being promoted to Triple-A Rochester June 19...went 1-0, 1.80 ERA (20.0 IP, 4 ER) with two saves and a .229 opponent batting average in final 14 appearances from July 20 though end of season...held opponents scoreless in 17 of 22 games overall for Red Wings...held left-handed hitters to a .186 average at Rochester, compared to right-handers hitting .250.

2016: Spent first season in Twins spring training as non-roster invite...reassigned to minor league camp March 14; began season with Double-A Chattanooga...promoted to Triple-A Rochester August 13...struck out multiple batters in 23 of 50 games between both levels...posted a 2.00 ERA (27.0 IP, 6 ER) with six walks and 26 strikeouts in final 22 games for the Lookouts and Red Wings from July 3-end of season...combined to go 4-4, 3.57 ERA (70.2 IP, 28 ER) with 24 walks and 72 strikeouts in 50 games between Chattanooga and Rochester...held right-handed hitters to a .217 (33-for-152) batting average and left-handers to a .252 (26-for-103) average...ranked third among Twins minor league relievers in strikeouts (72)...named 28th best prospect in Twins system by Baseball America entering 2017.

2015: Began season with Double-A Chattanooga...ranked second on Lookouts in games...combined to go 5-4, 5.01 ERA (59.1 IP, 33 ER) with two saves, 22 walks and 46 strikeouts in 44 games between both levels...pitched for Scottsdale in the Arizona Fall League, going 1-0, 0.00 (10.2 IP) with three saves, four walks and 10 strikeouts in 10 games...ranked tied for second in the AFL in games and tied for third in saves...named 20th best prospect in Twins system by Baseball America, entering 2016.

2014: Began season with Rookie Elizabethton...made four appearances and transferred to Single-A Cedar Rapids July 7...named Twins minor league Player of the Week August 22 after going 1-0, 0.00 (4.0 IP) with two saves, no hits, no walks and six strikeouts in three appearances...played for Salt River in the Arizona Fall League going 1-0, 0.71 ERA (12.2 IP, 1 EV), with one save, 10 strikeouts and three walks in 10 appearances...named an AFL Rising Star following the season...named the 19th best prospect in the Twins system by Baseball America entering 2015.

AMATEUR CAREER: Attended the University of Oregon for three seasons from 2012-14, going 18-11, 3.01 (251.0 IP, 84 ER) with 87 walks, 166 strikeouts and 13 saves in 65 career games (34 starts)...named a 2012 Louisville Slugger Freshman All-American...converted to closer for his junior season after making 34 straight starts as a freshman and sophomore...as Ducks closer in 2014, went 4-1 with 13 saves, a 1.95 ERA (37.0 IP, 8 ER). 14 walks and 34 strikeouts in 31 appearances as a junior.

PROFESSIONAL: Selected by Twins in fifth round of 2014 First-Year Player Draft; signed by scout Trevor Brown...originally drafted by Chicago-AL in 40th round of 2011 First-Year Player Draft, but did not sign and elected to play collegiately at University of Oregon.

	REED'S PITCHING RECORD																		
YEAR	CLUB	W-L	ERA	G	GS	CG	SH	SV	IP	Н	R	ER	HR	НВ	BB	SO	WP	K/9	BAA
2014	Elizabethton	0-0	0.00	4	0	0	0	3	6.0	1	0	0	0	0	0	8	0	12.0	.053
	Cedar Rapids	3-0	0.36	16	0	0	0	5	25.0	10	2	1	0	1	3	31	0	11.2	.116
2015	Ft. Myers	1-0	0.00	9	0	0	0	1	12.1	8	2	0	. 0	0	1	7	0	5.1	.195
	Chattanooga	4-4	6.32	35	0	0	0	1	47.0	55	43	33	3	6	21	39	3	7.5	.289
2016	Chattanooga	3-3	3.90	41	0	0	0	3	60.0	51	29	26	2	6	22	64	4	9.6	.235
	Rochester	1-1	1.69	9	0	0	0	0	10.2	8	2	2	0	1	2	8	1	6.8	.211
2017	Chattanooga	1-0	2.45	5	0	0	0	1	7.1	4	2	2	0	1	6	8	1	9.8	.154
	Rochester	1-0	2.05	22	0	0	0	5	30.2	24	7	7	1	2	11	25	4	7.3	.224
2018	Rochester	0-3	1.89	30	1	0	0	2	47.2	34	13	10	1	2	21	50	6	9.4	.204
Minor	League Totals	14-11	2.96	171	1	0	0	21	246.2	195	100	81	7	19	87	240	19	8.8	.219



MICHAEL REED

Acquired: Claimed off waivers from ATL, 10/31/18 M.L. Service: 76 days Options Used: 3 of 3 Contract Status: Signed thru 2019

OUTFIELDER

H/W: 6-0/215 B/T: R/R Opening Day Age: 26 Born: II/IB/1992 in Maplewood, MN Resides: Cedar Park. TX

PERSONAL: Michael Benton Reed...Twitter: @MReed1119...graduated from Leander (TX) High School... committed to the University of Mississippi before signing with the Brewers...father, Benton, played football at Ole Miss as a defensive end and was drafted by the Tampa Bay Bucaneers in 1986; he started three games with the New England Patriots in 1987...enjoys the outdoors, duck hunting, deer hunting and fishing...born in Maplewood, MN, just east of St. Paul and roughly 15 miles east of Minneapolis...is one of 167 players from Minnesota to be drafted by a major league team.

2018-

- * Spent first season in Atlanta's organization after signing a minor league contract in November of 2017.
- Began season with Double-A Mississippi and played in 44 games, hitting .314 (44-for-140), earning Southern League All-Star honors.
- Promoted to Triple-A Gwinnett May 29.
- # Hit .338 (23-for-68) in 22 April games, .313 (25-for-80) in 25 May games, .358 (34-for-95) in 27 June games, .346 (9-for-26) in 10 July games, and .357 (25-for-70) in 18 August games, mostly in the minor leagues for Mississippi and Gwinnett.
- Spent three stints with Atlanta, appearing in four games in late July, one game in late August and one game in early September.
- Played all three outfield positions, combining to play 56 games in centerfield, 19 in rightfield, and 14 in leftfield, between the three levels.
- Combined to hit .341 (116-for-340) with 26 doubles, 11 home runs 39 RBI, 70 runs scored, 62 walks and 10 stolen bases at all three levels...
 hit .398 (37-for-93) vs. left-handed pitching and .320 (79-for-247) vs. right-handed pitching.

2017: Appeared in just 54 games with Double-A Biloxi (Milwaukee), batting .208 (35-for168) with seven home runs, 25 runs and 17 RBI...made two trips to the disabled list, first from June 4-July 3 with a left ankle sprain, before going on the DL again on July 9 and missing the remainder of the season.

2016: Hit. 248 with eight home runs, 45 RBI and 20 stolen bases over 121 games at Triple-A Colorado Springs (Milwaukee)...led the team in runs (68)...recalled by Milwaukee September 17 for his second career stint in the majors...appeared in eight games with the Brewers, including seven starts (5 games in center field, 2 games in left field).

2015: Spent most of the season at Double-A Biloxi (Milwaukee), where he hit .278 with five home runs, 49 RBI and 25 stolen bases in 93 games... named a Southern League All-Star...earned Brewers Minor League Player of the Month honors for May after hitting .380 (30-for-79) with three homers and 17 RBI in 23 games...promoted to Triple-A Colorado Springs August 1 and hit .246 with 21 RBI in 38 games...returned to Biloxi on September 8 for the Southern League playoffs...had contract selected by Milwaukee on September 22 and appeared in seven games with the Brewers, including one start (right field on October 1 at San Diego)...made major league debut on September 22 at St. Louis and had a pinch-hit double off Jaime García...following the season, played for the Surprise Saguaros in the Arizona Fall League.

2014: Ranked No. 15 among Brewers prospects by MLB.com entering the 2014 season...hit .255 with five homers, 47 RBI and 33 stolen bases in 110 games at Single-A Brevard County...led the Florida State League in on-base percentage (,396) and walks (78), and ranked second in stolen bases (33)...named the Florida State League Player of the Week for April 28-May 4 after hitting .571 (12-for-21) with two homers and five RBI in six games.

2013: Hit .286 with one homer, 40 RBI and 26 stolen bases in 118 games at Single-A Wisconsin (Milwaukee)...ranked second in the Midwest League in triples (13)...tied the league record for triples in a game (3) May 22 at Quad Cities...reached base safely in 39 consecutive games from May 6-June 22, which was the second-longest streak in the Midwest League in 2013 behind teammate Parker Berberet (42 games).

2012: Hit a combined .243 with one homer, 25 RBI and 14 stolen bases in 62 games between Double-A Huntsville (3 games), Single-A Brevard County (11 games) and Rookie-level Helena (48 games).

2011: Hit .232 with five RBI in 14 games during his first professional season with the AZL Brewers.

PROFESSIONAL: Originally selected by Milwaukee in the fifth round of the 2011 First-Year Player Draft; signed by scout Jeremy Booth...Twins mark third organization: Milwaukee (2011-17) and Atlanta (2018).

CAREER HIGHS

Hits: 1, 8x, last 8/21/18

RBI: - -HR: - -

GS: - -

SB: 1. 9/21/16 vs. PIT

Hit-Streak: 3, 9/24-27/16

None

None



						RE	ED'S	PLAYI	NG RI	CORD									
YEAR	CLUB	AVG	G	AB	R	Н	2B	3B	HR	RBI	SH	SF	НВ	BB	SO	SB	CS	OBP	OPS
2011	AZL Brewers	.232	14	56	11	13	4	2	0	5	1	0	0	5	17	1	0	.295	.670
2012	Huntsville	.000	3	7	0	0	0	0	0	0	1	0	0	0	3	0	0	.000	.000
	Brevard County	.281	11	32	5	9	0	0	0	5	1	0	0	8	8	3	0	.425	.706
	Helena	.246	48	179	29	44	5	1	1	20	3	1	1	24	58	- 11	1	.337	.638
2013	Wisconsin	.286	118	455	68	130	23	13	1	40	7	2	4	71	108	26	10	.385	.785
2014	Brevard County	.255	110	365	50	93	20	5	5	47	2	3	9	78	79	33	13	.396	.774
2015	Colorado Springs	.246	38	126	19	31	13	2	0	21	0	1	1	20	31	1	0	.351	.732
	Biloxi	.278	93	313	43	87	20	5	5	49	0	8	3	53	80	25	7	.379	.801
	MILWAUKEE	.333	7	6	2	2	1	0	0	0	0	0	0	0	3	0	0	.333	.833
2016	Colorado Springs	.248	121	411	68	102	20	2	8	45	0	3	4	74	124	20	8	.366	.731
	MILWAUKEE	.182	8	22	3	4	0	0	0	0	0	0	0	2	7	1	0	.250	.432
2017	Biloxi	.208	54	168	25	35	3	0	7	17	0	1	1	35	59	5	4	.346	.698
2018	Gwinnett	.363	53	193	36	70	13	0	7	25	0	1	3	32	55	4	0	.459	.997
	Mississippi	.314	44	140	33	44	13	0	4	14	0	1	4	30	43	6	3	.446	.939
0111	ATLANTA	.286	7	7	1	2	0	0	0	0	0	0	0	0	3	0	0	.286	.571
Minor	League Totals	.269	707	2445	387	658	134	30	38	288	15	21	30	430	665	135	46	.382	.777
Major	League Totals	.229	22	35	6	8	- 1	0	0	0	0	0	0	2	13	1	0	.270	.527

REED'S CAREER FIELDING RECORD										
POSITION	PCT	G	PO	A	E	TC	DP	PB		
Outfield	.958	11	22	1	1	24	0	0.00		

		CYCLE P	ERFORMANC	ES		
			TWINS			
PLAYER	DATE	TEAM	AT-BATS	INN	SCORE	PITCHERS
Rod Carew	5-20-70	at Kansas City	5	9	10-5	Johnson-Fitzmorris
César Tovar	9-19-72	Texas	5	9	5-3	Bosman-Lindblad
Larry Hisle	6-4-76	at Baltimore	5	10	8-6	Alexander-Flanagan
Lyman Bostock	7-24-76	at Chicago-AL	4	9	17-2	Vuckovich-Knapp-Odom
Mike Cubbage	7-27-78	Toronto	4	9	6-3	Clancy-Garvin
Gary Ward	9-18-80	at Milwaukee	4	9	8-9	Caldwell-Cleveland
Kirby Puckett	8-1-86	Oakland	5	9	10-1	Young-Akerfelds
Carlos Gómez	5-7-08	at Chicago-AL	6	9	13-1	Buehrle-Wasserman
Jason Kubel	4-17-09	Los Angeles-AL	5	9	11-9	Moseley-Rodriguez-Bulger
Michael Cuddyer	5-22-09	Milwaukee	5	9	11-3	Parra-DiFelice-Julio
		OP	PONENTS			
PLAYER	DATE	TEAM	AT-BATS	INN	SCORE	PITCHERS
Fred Patek	7-9-71	Kansas City	5	9	3-6	Perry
Fred Lynn	5-13-80	at Boston	5	9	5-10	Williams-Verhoeven-Marshal
Paul Molitor	5-15-91	Milwaukee	5	9	2-4	Tapani
Travis Hafner	8-14-03	Cleveland	5	9	3-8	Radke-Baldwin
Adrián Beltré	8-24-12	at Texas	4	9	0-8	Deduno-Waldrop



TAYLOR ROGERS

LEFT-HANDED PITCHER

H/W: 6-3/170 B/T: L/L Opening Day Age: 28 Born: 12/17/1990 in Denver, CO Resides: Littleton. CO Acquired: Ilth RD, 2012 MLB Draft M.L. Service: 2 years, 145 days Options Used: I of 3 Contract Status: Signed thru 2019

PERSONAL: Taylor Allen Rogers...Twitter: @trogers34...Instagram: @roge34...2009 graduate of Chatfield (CO) High School...attended University of Kentucky and pitched for three years from 2010-12, going 13-18, 5.35 ERA (249.0 IP, 148 ER) with 55 walks and 172 strikeouts in 45 games (42 starts)...has twin brother. Tyler, who was drafted by San Francisco in the 10th round of the 2013 First-Year Player Draft out of Austin Peay State University...participated in 2017, '18 and '19 Twins Winter Caravan...started a foundation that helps support firefighters for mental wellness needs..grew up wanting to be a firefighter; would have been a fifth-generation firefighter...in spare time, enjoys playing golf and washing his white F150 pickup truck.

2018:

- * Made Twins Opening Day roster for second time in career and spent entire season with Twins.
- Began the season going 1-2, 5.13 ERA (26.1 IP, 15 ER) in first 28 games from April 2-June 15, but finished the season going 0-0, 1.07 ERA (42.0 IP, 5 ER) in final 44 games.
- Posted a 26.0-inning scoreless streak from July 30-through end of season, the fifth longest in club history, trailing J.C. Romero (36.0 in 2004), Joe Nathan (29.0 in 2004), Johnny Klippstein (28.2 in 1965-66) and Juan Berenguer (26.1 in 1998)...during that streak, held opponents to a .120 batting average, three walks and 29 strikeouts.
- Ranked tied for third in the AL in holds Post-All-Star Break and ranked tied for fourth in baseball.
- * Ranked fifth in baseball in opponent batting average Post-All-Stark Break (.120) and 13th in ERA (0.94).
- Held left-handed hitters to a .180 average and right-handed hitters to a .225 average.
- Only pitcher in baseball to not allow a single run in both August and September.
- Set career-highs in games (72), innings pitched (68.1), strikeouts (75), fewest home runs allowed (3), ERA (2.63), and WHIP (0.95).
- * Ranked second on Twins in games and tied for first in holds (18).
- Ranked tied for ninth in the AL in games (72), tied for second among left-handed pitchers.

	AL LEADER!	S
G	SAMES AMONG RELIEVER	S SINCE 2017
1.	Taylor Rogers	141
18	Ryan Tepera	141
3.	Jose Alvarez	140
8	Tyler Clippard	140
5.	Cody Allen	139
14	Edwin Díaz	139
7.	Blake Parker	138
	Mychal Givens	138

2017: Made Twins Opening Day roster for first time in career...posted a 1.86 ERA (9.2 IP, 2 ER) in 13 May games and a 0.75 ERA (12.0 IP, 1 ER) in 11 June games...converted a hold in six straight games June 28-July 15...posted a 2.14 ERA (33.2 IP, 8 ER) with an opponent batting average of .238 in 39 games pre-AII-Star break, had a 4.50 ERA (22.0 IP, 11 ER) with an opponent batting average of .259 in 30 games after the break...allowed five of 35 inherited runners to score for a 14.3 inherited runners scored percentage, tied for fourth-best in the AL...held opponents scoreless in 20 of final 21 appearances from August 6 through end of season and scoreless in each of his final 15 appearances after August 25...held left-handed hitters to a .173 batting average and right-handers to a .287 average...Twins went 48-21 in his appearances...went 3-0, 1.88 ERA (28.2 IP, 6 ER) in 33 home games and 4-3, 4.33 ERA (27.0 IP, 13 ER) in 36 road games...ranked fifth in the AL among left-handed relievers in games (69)...led baseball in holds (30) and ranked third in club history, trailing J.C. Romero's 33 in 2002 and Matt Guerrier's 33 in 2009.

2016: Began season with Triple-A Rochester...appeared in seven games (2 starts) for the Red Wings and was recalled by Minnesota April 13 (Glen Perkins, disabled list)...made major league debut April 14 vs. Chicago-AL, pitching 0.2 scoreless inning with one hit allowed...recorded first career strikeout May 18 at Detroit, fanning J.D. Martinez...recorded first major league win June 2 vs. Tampa Bay with 2.0 scoreless innings of relief...allowed four home runs in first 12 appearances but did not allow one from June 11-August 30 (35.0 IP)...posted a 17.0-inning scoreless streak June 17-July 23, the longest by a Twin for the season...held left-handed hitters to a .202 (17-for-84) average and right-handers to a .291 (46-for-158) average with Twins...ranked second on the Twins staff in holds (9) and third in games (57), irst among left-handed pitchers...tied for ninth in games among all AL left-handed pitchers...tinised seventh on the Twins all-time list in games for rookies, fourth among left-handed pitchers (Jose Mijares, 2009 - 71; Gary Wayne, 1989 - 60; Len Whitehouse, 1983 - 60).

2015: Was an invite to Twins spring training; reassigned to minor league camp March 15 and spent entire season with Triple-A Rochester...pitched two 6.0-inning complete games, May 22 at Norfolk and July 10 at Syracuse, the fifth and sixth complete games of his professional career...named International League All-Star, pitching 1.0 inning of relief with one walk July 15 at Omaha...pitched 6.0-plus innings in 22 of 27 starts for Red Wings and 7.0-plus in nine starts...17 of 27 starts were quality starts...held left-handed batters to a .177 (34-for-192) average and right-handers to a .326 (156-for-479) average at Rochester...ranked second in minor league baseball in innings pitched (174.0), trailing only teammate Pat Dean (179.0)...ranked third in the organization in innings, trailing only Kyle Gibson (194.2) and Dean...led the Red Wings staff in strikeouts (126)

CAREER HIGHS

IP: 2.2, 8/30/16 at CLE **SO:** 4, 8/30/16 at CLE

Walks: 3, 2x, last 7/28/18 at BOS

CG: - -Low-Hit CG: - -

Win-Streak: 4, 5/27-7/17/17



and tied for second in wins (11)...tied for first in the International League in starts (27), second in innings pitched and strikeouts, tied for second in complete games (2), and tied for third in wins... pitched for Scottsdale in the Arizona Fall League, going 2-2, 2.88 ERA (25.0 IP, 8 ER) with 11 walks and 21 strikeouts in six starts...ranked second on Scorpions staff in innings pitched and strikeouts ited for sixth in AFL in strikeouts and ranked 10th in innings pitched...added to Twins 40-man roster November 20...ranked 14th best prospect in Twins system by *Baseball America* entering 2016.

2014: Spent entire season with Double-A New Britainnamed Twi	ns minor league Player of the Week June 27
after allowing one run and one walk in 8.0 innings pitched while s	triking out 11 June 25 vs. Altoonanamed
Eastern League Midseason All-Starplaced on 7-day disabled list v	vith left biceps tendinitis July 20; reinstated

MLB LEAUERS	
HOLDS SINCE 2017	
1. Archie Bradley	59
2. Adam Ottavino	55
3. Tommy Hunter	50
4. Taylor Rogers	48
Carl Edwards Jr	

August 9...named Twins minor league Pitcher of the Month in August, going 3-0, 0.64 ERA (28.0 IP, 2 ER) in five starts...held left-handed batters to a .217 (31-for-143) batting average and right-handers to a .285 (119-for-417) average...led the Rock Cats in innings pitched (145.0), wins (11), strikeouts (113) and was second in starts (24)...tied for third in the Eastern League in wins, fifth in strikeouts, sixth in innings pitched and ERA (3.29)...pitched for Salt River in the Arizona Fall League, going 0-0, 1.59 ERA (5.2 IP, 1 ER) in three games (2 starts)...named 15th best prospect in Twins system by Baseball America entering 2015.

2013: Started season with Single-A Cedar Rapids where he made three starts before being transferred to Single-A Ft. Myers to finish the season...
named Twins minor league Player of the Week May 31, tossing 7.0-shutout innings in a win vs. Bradenton...placed on 7-day disabled list with legroin strain July 4; reinstated July 11...pitched first career complete game shutout July 18 at Dunedin, allowing one hit (2-out double in the sixth), eight strikeouts and two walks in 9.0 innings; named the Florida State League Pitcher of the Week following that outing...named Twins minor league Pitcher of the Month in August, going 2-1, 0.89 ERA (40.1 IP, 4 ER) with 32 strikeouts in six starts...led Florida State League in complete games (3), tied for first in shutouts (2), second in ERA (2.55), second in fewest baserunners-per-9.0 innings, and third in wins (11)...named Florida State League Postseason All-Star...ranked 19th best prospect in Twins system by Baseball America entering 2014.

2012: Began first professional season with Rookie Elizabethton...spent second half of season with Single-A Beloit...combined to go 4-3, 2.27 ERA (63.1 IP, 16 ER) with 17 walks and 74 strikeouts in 15 games (10 starts) at both levels combined.

PROFESSIONAL: Selected by Twins in 11th round of 2012 First-Year Player Draft; signed by scout Rick Sellers...originally drafted by Baltimore in 37th round of 2009 First-Year Player Draft.

						ROE	ERS'	PITO	CHING R	ECOR	D								
YEAR	CLUB	W-L	ERA	G	GS	CG	SH	SV	IP	Н	R	ER	HR	НВ	BB	SO	WP	K/9	BAA
2012	Elizabethton	2-1	1.80	6	6	0	0	0	30.0	20	7	6	2	3	5	39	0	11.7	.187
	Beloit	2-2	2.70	9	4	0	0	0	33.1	33	18	10	5	2	12	35	5	9.4	.248
2013	Cedar Rapids	0-1	7.20	3	3	0	0	0	10.0	14	12	8	1	0	4	10	1	9.0	.304
	Ft. Myers	11-6	2.55	22	21	3	2	0	130.2	119	46	37	5	9	32	83	8	5.7	.248
2014	New Britain	11-6	3.29	24	24	1	0	0	145.0	150	63	53	4	6	37	113	4	7.0	.268
2015	Rochester	11-12	3.98	28	27	2	0	0	174.0	190	83	77	9	4	44	126	4	6.5	.283
2016	Rochester	0-1	4.50	7	2	0	0	0	18.0	24	15	9	1	0	6	15	- 0	7.5	.316
	MINNESOTA	3-1	3.96	57	0	0	0	0	61.1	63	29	27	7	5	16	64	- 1	9.4	.260
2017	MINNESOTA	7-3	3.07	69	0	0	0	0	55.2	52	20	19	6	3	21	49	1	7.9	.246
2018	MINNESOTA	1-2	2.63	72	0	0	0	2	68.1	49	20	20	3	2	16	75	0	9.9	.206
Minor	League Totals	37-29	3.33	99	87	6	2	0	541.0	550	244	200	27	24	140	421	22	7.0	.265
Major	League Totals	11-6	3.21	198	0	0	0	2	185.1	164	69	66	16	10	53	188	2	9.1	.237

		l	OGERS' CAREE	R FIELDING F	ECORD			
POSITION	PCT	G	P0	A	E	TC	DP	PB
Pitcher	.925	198	11	26	3	40	2	

8						RUG	R5' \	WILD (CARD F	ECUR	(0)								
YEAR	OPPONENT	W-L	ERA	G	GS	CG	SH	SV	IP	Н	R	ER	HR	НВ	BB	SO	WP	K/9	BAA
2017	New York-AL	0-0	0.00	1	0	0	0	0	0.1	0	0	0	0	0	0	1	0	27.00	.000



RIGHT-HANDED PITCHER

H/W: 6-0/215 B/T: R/R Opening Day Age: 24 Born: 12/24/1994 in San Juan de la Maguana, DR Resides: San Juan de la Maguana, DR Acquired: Signed as undrafted free agent, II/14/II M.L. Service: 54 days Options Used: 2 of 3 Contract Status: Signed thru 2019

PERSONAL: Fernando Ernesto Romero...Instagram: @f_romero77...signed by Twins scouts Fred Guerrero and Hector Otero as 16-year old from San Juan de la Maguana, Dominican Republic in November of 2011... hobbies include playing pool and fishing.

2018:

- * Optioned from Twins spring training (second of career) to Double-A Chattanooga March 13.
- Did not make a start for the Lookouts and was promoted to Triple-A Rochester on April 2.
- * Made four starts for the Red Wings prior to being recalled by Minnesota on May 2.
- Made major league debut in a start May 2, 2018 vs. Toronto, pitching 5.2-scoreless innings with four hits allowed, three walks and five strikeouts...became the first Twins pitcher to win in his debut since Felix Jorge on July 1, 2017 at Kansas City.
- Won his second start May 7 at St. Louis, pitching 6.0-scoreless innings with three hits, three walks and nine strikeouts.
- Began major league career with a 15.2-inning scoreless streak, second longest streak to start a career in club history since 1974, trailing
 iust Andrew Albers (17.1 IP) in 2013.
- * Made 10 more starts for the Twins and was optioned to Rochester June 24.
- After three starts for the Red Wings, was recalled again by Minnesota July 14 to make one start on July 15 vs. Tampa Bay, optioned back post-game and completed the season at Rochester.
- Led Rochester in starts (13), innings pitched (90.2), second in strikeouts (69), and tied for second in wins (5).
- Combined to go 8-9, 4.00 ERA (146.1 IP, 65 ER) with 51 walks and 114 strikeouts in 27 games (24 starts) between Minnesota and Rochester.

2017: Optioned from Twins spring training to Double-A Chattanooga March 13 where he spent the entire season...pitched first professional complete game June 25 vs. Pensacola, pitching 7.0-shutout innings with three hits allowed, three walks and six strikeouts...named Southern League Midseason All-Star...named Twins minor league Player of the Week July 29, going 2-0, 0.90 ERA (10.0 IP, 1 ER) with four walks and 15-strikeouts in two starts for the Lookouts...combined to go 6-1, 1.68 (53.2 IP, 10 ER) in 10 starts between June and July combined...placed on 7-day disabled list with right shoulder impingement August 24, ending his season...held right-handed hitters to a .239 average and left-handed hitters to a .276 average...tied for seventh in all of Double-A in wins (11)...named sixth best prospect in Twins system by Baseball America entering 2018.

2016. Began season with Single-A Cedar Rapids on 7-day disabled list (right elbow surgery); reinstated May 20...named Midwest League Pitcher of the Week May 22, making one start against Quad Cities (May 20), pitching 5.0 no-hit innings, with no walks and four strikeouts; it marked his first start since returning from "Tommy John" surgery in 2014...made five starts for the Kernels and was promoted to Single-AFt. Myers June 22...named Twins minor league Player of the Week August 13, making one start against Charlotte (August 12), pitching 7.0 shutout innings, with six hits allowed, no walks and a career-high 11 strikeouts...combined to go 9-3, 1.89 ERA (90.1 IP, 19 ER) with 15 walks and 90 strikeouts in 16 starts between Cedar Rapids and Ft. Myers...held right-handed batters to a .187 (29-for-155) average and left-handed batters to a .215 (37-for-172) average... added to Twins 40-man roster November 18...ranked fourth best prospect and best fastball in Twins system by Baseball America entering 2017.

2015: Missed entire season on the disabled list recovering from elbow surgery on July 22, 2014...ranked 29th best prospect in the Twins system by Baseball America entering 2016.

2014: Made three starts for Single-A Cedar Rapids before being placed on the 7-day disabled list with a right elbow UCL sprain June 27, missing the remainder of the season...named the 24th best prospect in the Twins system by Baseball America entering 2015.

2013: Ranked the 12th best prospect in the Twins system by Baseball America entering 2014.

2012: Spent first professional season with DSL Twins, going 1-4, 4.65 ERA (31.0 IP, 16 ER) with 14 walks and 28 strikeouts in 14 games (6 starts).

PROFESSIONAL: Signed as undrafted free agent November 4, 2011; signed by scouts Fred Guerrero and Hector Otero.

		R	OMERO'S CARE	ER FIELDING	RECORD			
POSITION	PCT	G	PO	Α	E	TC	DP	PB
Pitcher	.909	-11	3	7	=1	11	0	

CAREER HIGHS

IP: 7.0, 5/25/18 at SEA SO: 9. 5/7/18 at STL

Walks: 3, 3x, last 5/13/18 at LAA

CG: - -Low-Hit CG: - -

Win-Streak: 2, 5/2-5/7/18



						ROM	ERO'S	S PIT	CHING	RECO	RD								
YEAR	CLUB	W-L	ERA	G	GS	CG	SH	SV	IP	Н	R	ER	HR	НВ	BB	SO	WP	K/9	BAA
2012	DSL Twins	1-4	4.65	14	6	0	0	0	31.0	26	19	16	0	- 3	14	28	6	8.1	.224
2013	GCL Twins	2-0	1.60	12	6	0	0	0	45.0	32	12	8	0	3	13	47	2	9.4	.196
2014	Cedar Rapids	0-0	3.00	3	3	0	0	0	12.0	13	4	4	1	0	5	9	2	6.8	.289
2015							D	ID NO	T PLAY -	INJURE	D								
2016	Cedar Rapids	4-1	1.93	5	5	0	0	0	28.0	18	6	6	0	1	5	25	3	8.0	.186
	Ft. Myers	5-2	1.88	11	11	0	0	0	62.1	48	15	13	1	3	10	65	2	9.4	.211
2017	Chattanooga	11-9	3.53	24	23	1	1	0	125.0	124	59	49	4	10	45	120	4	8.6	.256
2018	Rochester	5-6	3.57	16	13	0	0	0	90.2	85	40	36	5	3	32	69	3	6.8	.247
	MINNESOTA	3-3	4.69	11	. 11	0	0	0	55.2	60	31	29	6	7	19	45	7	7.3	.279
Minor	League Totals	28-22	3.02	85	67	1	1	0	394.0	346	155	132	11	23	124	363	22	8.3	.234
Major	League Totals	3-3	4.69	11	11.	0	0	0	55.2	60	31	29	6	. 7	19	45	7	7.3	.279

		ROI	MERO'	S CAI	REER	BATTI	NG R	ECORU								
BATTING	AVG	AB	R	Н	2B	3B	HR	RBI	SH	SF	HB	BB	SO	SB	OBP	OPS
Career	.000	3	0	0	0	0	0	0	0	0	0	0	3	0	.000	.000



	TWINS - 20 HR/8	O SB IN THE SAM	1E SEASON		
YEAR	PLAYER	POS	HR	SB	10 BH - 2
1977	Larry Hisle	0F	28	21	
1986	Kirby Puckett	0F	31	20	
1995	Marty Cordova	0F	24	20	
2001	Corey Koskie	3B	26	27	
2002	Torii Hunter	0F	29	23	
2004	Torii Hunter	0F	23	21	
2014	Brian Dozier	2B	23	21	



FIRST BASEMAN/OUTFIELDER

H/W: 6-3/215 B/T: R/R Opening Day Age: 24 Born: II/I/1994 in Germantown, TN Resides: Eads. TN Acquired: 2nd RD of 2017 MLB Draft M.L. Service: None Options Used: 0 of 3 Contract Status: Signed thru 2019

NON-ROSTER

PERSONAL: Terry Brent Rooker, Jr...Twitter: @Brent_Rooker19...Instagram: @brent_rooker19...graduate of Evangelical Christian School in Germantown, TN...hit. 430 with nine home runs as a senior...also led ECS to the Division 2-A State Championship Game in football, collecting 3,300 yards of total offense with 33 touchdowns...named a 2013 Tennessee Mr. Football finalist after setting 18 school records, and played on the basketball team...in spare time, enjoys playing golf and watching movies.

2018:

- * Spent entire season with Double-A Chattanooga.
- Named Twins minor league Player of the Week for the first of three times on the season May 19, hitting .290 (9-for-31) with two doubles, two home runs and eight RBI in seven games for the Lookouts.
- Named Twins minor league Player of the Week for the second time on June 9, hitting .400 (10-for-25) with one double, one triple, one home run, six RBI and eight walks in seven games for the Lookouts.
- * Named Southern League All-Star with the Lookouts.
- Named Southern League Player of the Week and Twins minor league Player of the Week (3rd on season) July 29, hitting .407 (11-for-27) with two doubles, three home runs, six RBI and six walks in seven games for the Lookouts.
- * Played 47 games (46 starts) at first base for the Lookouts and 44 games (all starts) in leftfield.
- Led the Lookouts in games (130), hits (128), home runs (22), RBI (79), doubles (32), walks (56), and total bases (234).
- * Led the Southern League in RBI, ranked second in home runs, total bases and hits, and fourth in games.
- * Named to MiLB.com's organizational All-Star team.
- * Named sixth best prospect in the Twins system by Baseball America entering 2019.

2017: Began season with Rookie-Level Elizabethton...hit two home runs in his first four games with the E-Twins...transferred to Single-A Ft. Myers July 18...named Florida State League Player of the Week August 13 and August 27...named Twins minor league Player of the Week August 12, hitting .348 (8-for-23) with three home runs and 12 RBI in six games...named Twins minor league Player of the Month for August, hitting .341 (29-for-85) with four doubles, nine home runs and 31 RBI in 23 games...following the season named an Mil.B.com Organizational All-Star.

AMATEUR CAREER: Attended Mississippi State University from 2015-17...in 2017, finished his redshirt junior season hitting .387 (96-for-248) with 30 doubles, three triples, 23 home runs and 48 RBI in 67 games, winning the Triple Crown in the SEC...was named a finalist for the Dick Hoswer Trophy as collegiate baseball player of the year after being named the SEC Player of the Year and First-Team All-SEC.

PROFESSIONAL: Selected by Minnesota in Compensation Round A (35th overall) in 2017 First-Year Player Draft; signed by scout Derrick Dunbar... originally drafted by Minnesota in 38th round of 2016 First-Year Player Draft out of Mississippi State but elected to stay at college.

						ROO	KER'S	PLAY	ING I	RECOR	D								
YEAR	CLUB	AVG	G	AB	R	Н	2B	3B	HR	RBI	SH	SF	НВ	BB	SO	SB	CS	OBP	OPS
2017	Elizabethton	.282	22	85	19	24	5	0	7	17	0	2	1	11	21	2	2	.364	.952
	Ft. Myers	.280	40	143	23	40	6	0	11	35	0	0	3	16	47	0	0	.364	.917
2018	Chattanooga	.254	130	503	72	128	32	4	22	79	0	4	5	56	150	6	1	.333	.798
Minor	League Totals	.263	192	731	114	192	43	4	40	131	0	6	9	83	218	8	3	.343	.839



CATCHER

H/W: 5-10/190 B/T: L/R Opening Day Age: 21 Born: 9/25/1997 in Madison, WI Resides: New Glarus, WI Acquired: 2nd RO of 2016 MLB Draft M.L. Service: None Options Used: O of 3 Contract Status: Signed thru 2019

PERSONAL: Benjamin Thomas Rortvedt (pronounced rort-vet)...Twitter: @rortvedt22...Instagram: @rortvedt22...2016 graduate of Verona Area High School in Verona, Wisconsin...as a senior, hit .406 with five doubles and three triples and 10 RBI...as a junior in 2015, he batted .437 with 10 doubles, two triples, five home runs and 29 runs batted in with a .770 slugging percentage...earned Wisconsin Baseball Coaches Association All-State First-Team as a junior...also played football for Verona as a running back, linebacker, kicker and punter...was ranked as the best offensive high school catcher and 52nd overall prospect in the draft by MLB.com, the 55th overall prospect in the draft by Baseball America and the second best catcher in the draft by Perfect Game.

2018

- Began the season with Single-A Cedar Rapids.
- * Went 4-for-4 in third game of season (season-high hits), including two doubles April 9 at Peoria.
- # Hit .306 (26-for-85) with four doubles, two triples, one home run and 11 RBI in 23 May games for the Kernels.
- Named Twins minor league Player of the Week May 26, hitting .370 (10-for-27) with one triple, two RBI and a stolen base in seven games for the Kernels.
- * Promoted to Single-A Ft. Myers June 8.
- Recorded first professional two homer game June 22 at Bradenton, both two-run shots.
- # Hit first professional grand slam and recorded a career-high six RBI August 29 vs. Bradenton.
- Combined to hit .262 (83-for-317) with 16 doubles, three triples, five home runs, 43 RBI, 34 runs scored and a .331 on-base percentage in 90 games at both levels combined.

2017: Spent entire season with Single-A Cedar Rapids...hit first professional home run, a two-run shot June 18 vs. Clinton...led the Kernels in games caught (86)...caught 30 of 85 potential base stealers (36%)...ranked sixth on the Kernels in overall games played (89), and hits (69).

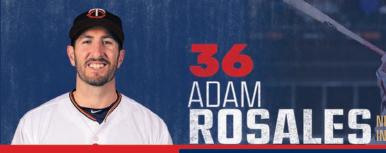
2016: Began professional career with GCL Twins...played in 20 games before being promoted to Rookie Elizabethton July 28...combined to hit .222 (22-for-99) with three doubles. 10 RBI. 10 walks and a .306 on-base percentage at both levels combined.

PROFESSIONAL: Selected by Minnesota in second round (56th overall) of 2016 First-Year Player Draft; signed by scout Mark Wilson.

						RORT	VEDT'	S PLA	YING	RECO	RD								
YEAR	CLUB	AVG	G	AB	R	Н	2B	3B	HR	RBI	SH	SF	НВ	BB	SO	SB	CS	OBP	OPS
2016	GCL Twins	.203	20	59	3	12	3	0	0	3	1	0	1	5	8	0	0	.277	.531
	Elizabethton	.250	13	40	2	10	0	0	0	7	1	0	1	5	2	0	0	.348	.598
2017	Cedar Rapids	.224	89	308	33	69	16	0	4	30	1	1	4	22	60	1	0	.284	.599
2018	Cedar Rapids	.276	39	145	14	40	9	2	1	16	0	1	1	10	35	1	0	.325	.711
	Ft. Myers	.250	51	172	20	43	7	1	4	27	0	1	2	21	29	0	0	.337	.709
2018	Cedar Rapids	.276	39	145	14	40	9	2	1	16	0	1	1	10	35	1	0	.325	.711
	Ft. Myers	.250	51	172	20	43	7	1	4	27	0	- 1	2	21	29	0	0	.337	.709
Minor	League Totals	.240	212	724	72	174	35	3	9	83	3	5	12	63	134	3	0	.308	.642



...that the Twins' longest 9.0-inning game ever played in terms of time was 4 hours and 19 minutes on July 23, 2017 as the Twins lost to the Tigers at Target Field 9-6.



INFIELDER

H/W: 6-2/200 B/T: R/R Opening Day Age: 35 Born: 5/20/1983 in Chicago, IL Resides: Mesa. CA Acquired: Signed as minor league free agent, 2/7/19 M.L. Service: 8 years, 18 days Options Used: 3 of 3 Contract Status: Signed thru 2019

PERSONAL: Adam M. Rosales was originally signed by Reds scout Rick Sellers...he and his wife, Callie, have a daughter, Juliet, and a son, Adrian...graduated from Maine (Park Ridge, IL) High School in 2001... majored in physical education at Western Michigan University, where he earned All-MAC first team and All-MAC academic team honors...is founder of Sandlot Nation, a foundation that gets MLB players to travel America and play "sandlot-style" baseball with children from local communities.

2018:

- Signed as a free agent on March 27 after being released by Philadelphia at the conclusion of Spring Training and spent the entire minor league season in Triple-A Columbus, batting .239 (91-for-380) with 22 doubles, one triple. 18 home runs and 61 RBI in 114 games.
- * Appeared in 36 games at 2B, 32 at 1B, 28 at 3B and nine at SS for the Clippers.
- He finished tied for seventh in the International League in homers, ninth in slugging pct. (.445) and batted .290 (27-for-93) for the year with runners in scoring position.
- Promoted to Cleveland on Sept. 4...hit his first home run on Sept. 24 at Chicago-AL.

2017: Hit .225/.260/.353 (65-for-289) with 16 doubles, seven home runs and 36 RBI in 105 games between the A's and D-backs...appeared in 34 games for Arizona, batting .202/.227/.369 (17-for-84) with five doubles, three home runs and nine RBI. Acquired from the A's on July 30 in exchange for RHP Jeferson Mejia...for the D-backs, made 11 appearances at third base (10 starts), 10 at shortstop (9), six at first (1) and three at second (1). In 71 games for the A's in 2017. hit .234 (48-for-205) with 11 doubles. 4 home runs and 27 RBI.

2016: Was a non-roster invitee with San Diego, but made the Padres Opening Day roster and spent the entire season in the majors...batted .229 with 13 home runs and 35 RBI in 105 games...posted career highs in games (105), runs (37), doubles (12), triples (3), home runs (13), RBI (35), walks (29), slugging percentage (.495), OPS (.814), extra base hits (28) and strikeouts (88) in his ninth season in the majors.

CAREER HIGHS

Hits: 4, 2x, last 5/30/15 vs. BOS RBI: 4, 3x, last 9/20/16 vs. ARI HR: 2, 8/6/14 at CWS GS: - -

SB: 1, 17x, last 4/30/17 at HOU **Hit-Streak:** 8, 9/14-22/14

5/5/09 vs. CHC (FC*) 8/12/14 vs. TB (BB) 8/17/14 vs. LAA (1B) 7/30/16 vs. CIN (HR) 5/6/17 vs. DET (1B)

8/6/14 at CWS



2015: Spent the entire season with Texas and hit .228 with four doubles, three home runs, seven RBI and 14 runs scored in 55 games played... started 32 games, including 16 at second base, 10 at first base, five at third base and one in leftfield...also made his professional debut as a pitcher with two appearances on the mound joining Jeff Kunkel (1988-89) as the only Texas position players with multiple mound appearances, and is the first to do it in one season...went 4-for-4 May 30 against Boston to match his career high for hits (also April 27, 2010 at Tampa Bay)... was designated for assignment by the Rangers Aug. 19 and was released Aug. 23...did not play the rest of the season.

2014: Was selected from Triple-A Round Rock June 30 after leading the club in hits (75), coming second in walks (28) and doubles (tied, 16) and third in RBI (43) and spent the final three months with the Rangers...made starts at first base (27), second base (5), third base (5), designated hitter (5) and shortstop (2)...had a career best eight-game hitting streak from Sept. 14 to 22...earned Rangers Player of the Month honors for August with a .352 average in 20 games...had his first career two-homer game to account for all three Texas runs, Aug. 6 at Chicago-AL.

2013: Split the campaign between Oakland and Texas, batting a combined .190 with five doubles, five home runs, 12 RBI, and 15 runs scored in 68 games...saw time at shortstop (39 games, 33 starts), second (15 games), third base (four games, one start), first base (four games, one start) and leftfield (one game)...homered in his second at bat as a Ranger off Chris Sale on Aug. 23 at Chicago-AL and drove in three runs... was designated for assignment four times, including three times by Oakland and once by Texas, all in a span of 34 days from July 8 to Aug. 10.

2012: Batted .222 with two home runs and eight RBI in 42 games over three stints with the As...started at four different positions, including 18 at second base, nine at shortstop, three at first base and one at third base...did not commit an error in 42 games...was on the As Opening Day roster and appeared in one game in Japan at first base without an at-bat...was optioned for a third time to Sacramento on June 16, and retuned to Oakland Aug. 2, batting .240 in 29 games the rest of the way...was on the 25-man roster for the ALDS against Detroit but did not appear in a game.

2011: Began the season on the 60-day disabled list, recovering from a fractured right foot...hit .098 in 24 games over three stints with the As... the batting average was the lowest in Athletics history among non-pitchers with 60 or more at bats, and was the lowest in the American League since Charlie O'Brien hit .097 for Anaheim in 1999...snapped a career-long 0-for-34 streak with an eighth-inning single Sept. 26 at Seattle...that was the longest hitless streak by an Athletic since Jose Canseco went 0-for-40 from Aug. 8-23, 1986.

2010: Made Opening Day roster...became the first Athletic to start at least one game at six different positions (second base, shortstop, third base, first base, leftfield and designated hitter) since Scott Brosius in 1995...batted .271 with seven home runs and 31 RBI in 80 games overall...had his first career four-hit game April 27 at Tampa Bay...hit his second career pinch hit home run June 12 at San Francisco, the 100th pinch hit home run in Oakland history...placed on the 15-day disabled list Aug. 13, retroactive to Aug. 12, with a stress fracture in his right ankle, ending his season.

2009: Batted .213 with four home runs and 19 RBI in 87 games over two stints with Cincinnati...also hit .349 with five home runs and 20 RBI in 30 games with Triple-A Louisville...hit his first career home run, a solo shot off Adam Wainwright, May 10 against St. Louis...while with Louisville, he was the organization's Player of the Month for April after hitting .431 with four home runs and 15 RBI in 17 games.

2008: Appeared in 18 games during three stints with the Reds including his Major League debut...started three games at third base and two at second base..made his big league debut Aug. 9 vs. Houston and flied out off Brian Moehler...recorded his first career hit Aug. 12 at Pittsburgh, a pinch-hit single off Sean Burnett...recorded his first career RBI and stolen base, Sept. 18 against St. Louis.

2007: Named Reds Minor League Hitter of the Year and a Florida State League Midseason All-Star...ranked eighth among all minor league players with 70 extra-base hits...was Chattanooga's Player of the Month for August...following the season played for Surprise in the Arizona Fall League and hit .292 with a home run and 10 RBI in 14 games.

2006: In 89 games at Single-A Dayton and Single-A Sarasota, he combined to hit .250 with eight home runs, 43 RBI and eight stolen bases... was Dayton's Player of the Month for July.


2005: Spent his first professional season at rookie Billings and Single-A Dayton...combined to hit .325 with 14 home runs and 46 RBI in 66 games... named Midwest League Player of the Week for the week of Aug. 29-Sept. 5

PROFESSIONAL: Originally selected by Cincinnati in the 12th round of First-Year Player Draft.

						ROS	ALES'	PLAY	ING F	RECOR	D								
YEAR	CLUB	AVG	G	AB	R	Н	2B	3B	HR	RBI	SH	SF	HB	BB	SO	SB	CS	OBP	OPS
2005	Dayton	.328	32	134	24	44	8	0	9	21	0	2	2	10	24	3	1	.378	.968
	Billings	.321	34	140	29	45	14	0	5	25	0	1	5	13	37	2	2	.396	.925
2006	Sarasota	.213	34	122	15	26	8	2	2	14	1	2	2	20	27	3	3	.329	.689
	Dayton	.270	55	222	36	60	9	3	6	29	0	2	5	15	40	5	1	.328	.747
2007	Chattanooga	.278	67	255	51	71	18	6	13	31	2	3	5	37	66	4	4	.377	.926
	Sarasota	.294	69	248	47	73	23	5	5	48	2	6	13	31	46	9	2	.393	.881
2008	Louisville	.287	117	432	70	124	29	7	11	58	1	4	14	22	82	7	.01	.339	.802
	CINCINNATI	.207	18	29	0	6	- 1	0	0	2	0	0	0	- 1	4	1	0	.233	.475
2009	Louisville	.349	30	109	27	38	8	2	5	20	0	3	1	12	15	4	0	.408	1.004
	CINCINNATI	.213	87	230	23	49	10	- 1	4	19	2	3	5	26	46	1	2	.303	.620
2010	OAKLAND	.271	80	255	31	69	8	2	7	31	2	2	1	19	65	2	2	.321	.721
2011	Sacramento	.265	40	147	23	39	5	1	3	22	0	3	1	13	32	1	1	.323	.697
	OAKLAND	.098	24	61	5	6	0	0	2	8	0	2	1	4	13	0	0	.162	.358
2012	Sacramento	.280	76	275	46	77	21	1	8	47	1	6	2	26	57	4	2	.340	.791
	OAKLAND	.222	42	99	12	22	5	0	2	8	0	. 1	0	11	24	0	. 0	.297	.631
2013	Stockton	.500	3	12	3	6	2	0	1	1	0	0	0	0	1	0	0	.500	1.417
	Sacramento	.211	9	38	4	8	2	0	0	6	0	1	0	3	7	1	-1	.262	.525
	OAKLAND	.191	51	136	11	26	5	0	4	8	4	0	4	10	31	0	0	.267	.583
	TEXAS	.182	17	- 11	4	2	0	0	1	4	0	- 1	0	0	3	0	0	.167	.621
2014	Round Rock	.276	72	272	42	75	16	3	7	43	0	3	4	28	61	3	0	.349	.782
	TEXAS	.262	56	164	20	43	7	0	4	19	0	0	3	13	42	4	2	.328	.706
2015	TEXAS	.228	55	114	14	26	4	0	3	7	0	0	1	10	30	4	4	.296	.638
2016	SAN DIEGO	.229	105	214	37	49	12	3	13	35	0	4	1	29	88	4	0	.319	.814
2017	OAKLAND	.234	71	205	15	48	11	0	4	27	3	3	2	10	66	1	1	.273	.619
	ARIZONA	.202	34	84	10	17	5	0	3	9	- 1	1	2	1	34	0	- 1	.227	.596
2018	Columbus	.239	114	380	52	91	22	1	18	61	0	5	5	38	94	3	3	.313	.758
	CLEVELAND	.211	13	19	4	4	- 1	0	1	2	1	0	0	1	5	0	0	.250	.671
Minor	League Totals	.279	752	2876	469	777	185	31	93	426	7	41	59	268	589	49	21	.350	.818
	can League Totals	.231	409	1064	116	246	41	2	28	114	10	9	12	78	279	11	9	.289	.641
	nal League Totals	.217	244	557	70	121	28	4	20	65	3	8	8	57	172	6	3	.295	.685
Major	League Totals	.226	653	1621	186	367	69	6	48	179	13	17	20	135	451	17	12	.291	.656

		RO	SALES' CARE	ER FIELDING I	RECORD			
POSITION	PCT	G	PO	A	E	TC	DP	PB
Second Base	.986	167	225	331	8	564	92	
Shortstop	.965	162	169	388	20	577	72	
Third Base	.951	159	82	210	15	307	20	
First Base	.998	97	499	52	1	552	59	_
Outfield	1.000	13	16	0	0	16	0	·
Pitcher	.000	2	0	0	0	0	0	
Totals	.978	600	991	1972	44	2016	243	

8					RO!	SALE	s' DIV	ISION	SERI	es re	CORD								
YEAR	OPPONENT	AVG	G	AB	R	Н	2B	3B	HR	RBI	SH	SF	HB	BB	SO	SB	CS	OBP	OPS
2017	Los Angeles-NL	.000	1	2	0	0	0	0	0	0	0	0	0	1	0	0	0	.333	.333



20 EDDIE ROSARIO VIIS

OUTFIELDER

H/W: G-I/I80 B/T: L/R Opening Day Age: 27 Born: 9/28/1991 in Guayama, PR Resides: Guayama, PR Acquired: 4th RD, 2010 MLB Draft M.L. Service: 3 years, 120 days Options Used: 2 of 3 Contract Status: Signed thru 2019

PERSONAL: Eddie Manuel Rosario (pronounced row-SAW-ree-oh)...Twitter: @EddieRosario09...Instagram: @e_rosario20...attended Rafael Lopez Landron (PR) High School; one of five players from that school to be drafted by major league teams...he and his wife Milany, had their third child, a boy named Lucas, on June 11, 2015...held a youth baseball clinic in his hometown of Guayama, PR during the Twins trip to Puerto Rico for a two-game series vs. Cleveland...participated in 2017-18 and '18-19 Twins Winter Caravan.

CAREER HIGHLIGHTS: Named Calvin R. Griffith Award for Most Valuable Twin in 2018...was one of five finalists for the 2018 AL All-Star Final Vote (winner Segura, along with Stanton, Benintendi, A. Simmons)... named AL Player of the Week August 13, 2017...hit three home runs twice in career: June 3, 2018 voleveland & June 13, 2017 vs. Seattle, one of eight players in club history with a three-homer game, only one to do it twice (Bob Allison, Harmon Killebrew, Tony Oliva, Justin Morneau, Max Kepler, Brian Dozier and Byron Buxton)...named 2015 Jim Kaat Award winner for Twins Defensive Player of the Year...led all rookies in outfield assists (16) in 2015, tied Kirby Puckett's 1984 total for most outfield assists in Twins history for rookies and tied for fifth-most among any Twins in club history...led baseball in triples (15) in 2015 and was the most for a rookie since 1991, when St. Louis' Ray Lankford had 15; third-most among all players in Twins history...ranked 10th-best prospect in Twins system by Baseball America entering 2015.

2018-

- * Was Twins Opening Day leftfielder while batting fourth March 29 at Baltimore, going 1-4 with a walk.
- Played in both games in his home country during the Puerto Rico series April 17-18 vs. Cleveland, going 3-for-11 in the series...scored winning run in second game of series in 16th inning.
- Hit third career grand slam April 20 at Tampa Bay.
- Recorded an extra-base hit and scored a run in seven straight from May 1-7, the longest streak of such instance in Twins/Senators (since 1901) history.
- Recorded second career multi-homer game May 11 at Los Angeles-AL, the fifth of his career (3-homer game later in season).
- #Hit .368 (43-for-117) with 11 doubles, six home runs and 21 RBI in 28 May games...his 43 hits were tied for second most in baseball and 11 doubles were tied for sixth...also the 43 hits were the third most in club history for May (49 for Oliva in 1964 and 44 for Puckett in 1988).
- Recorded second career three-homer game June 3 vs. Cleveland, including the walk-off winner, the second of his career...one of eight players in club history with a three-homer game (Bob Allison, Harmon Killebrew, Tony Oliva, Justin Morneau, Max Kepler, Brian Dozier and Byron Buxton), the only to do it twice.
- Filt .330 (34-for-103) with eight doubles, nine home runs and 19 RBI in 26 June games...nine home runs were tied for seventh most in baseball.
- # Hit .311 (117-for-376) with 24 doubles, two triples, 19 home runs, 60 RBI, 64 runs scored and a .890 OPS prior to the All-Star break...was one of five players considered for the AL Final Vote, joining Jean Segura, Andrew Benintendi, Andrelton Simmons and Giancarlo Stanton (Segura was the winner).
- Made first career infield appearance, playing 2.0 innings at third base July 27 at Boston (2 chances, 2 assists).
- suffered right quad tightness August 30 at Cleveland, missed a week, returned for eight games then shut down due to quad late-September.
- # Hit .310 (31-for-100) in 26 games from the number three spot in the order.
- Led Twins in at-bats (559), runs (87), hits (161), home runs (24), RBI (77), multi-hit games (48), and second in doubles (37).
- Ranked tied for fifth in the AL in outfield assists (9).
- Finished tied for 10th in the AL in multi-hit games and tied for 16th in hits.
- Was one of 16 players in baseball and one of seven American Leaguers with at least a .285 batting average, at least 150 hits, at least 30 doubles, at least 20 home runs and at least 75 RBI.
- * Given Calvin R. Griffith Award for Twins Most Valuable Player, voted on by the Twin Cities Chapter of the BBWAA.

2017: Played for Puerto Rico in the World Baseball Classic, hitting .316 (6-for-19) with two doubles, one triple, five RBI and three runs scored in six games...made Twins Opening Day roster for second time in career and was Opening Day leftfielder, batting ninth April 3 vs. Kansas City...hit safely in career-high 15 straight April 17-May 5, hitting .404 (23-for-57) with three doubles, three home runs and seven RBI during the streak...hit

CAREER HIGHS

Hits: 5, 7/1/17 at KC

RBI: 5, 2x, 5/05/18 at CWS

HR: 3, 2x, last 6/3/18 vs. CLE

GS: 1, 3x, last 4/20/18 at TBR **SB:** 2. 9/3/17 vs. KC

Hit-Streak: 15, 4/17-5/5/17

9/13/17 vs. SD (HR) 6/3/18 vs. CLE (HR)

6/13/17 vs. SEA (3) 8/8/17 vs. MIL 8/30/17 vs. CWS 9/17/17 vs. TOR 5/11/18 vs. LAA 6/3/18 vs. CLE (3)



three home runs June 13 vs. Seattle, becoming the seventh player in club history with a three-homer game, joining Bob Allison (May 17, 1963 at Cleveland), Harmon Killebrew (September 21, 1963 at Boston), Tony Oliva (July 3, 1973 at Kansas City), Justin Morneau (July 6, 2007 at Chicago-AL), Max Kepler (August 1, 2016 at Cleveland) and Brian Dozier (September 5, 2016 vs. Kansas City); also set a career high with five RBI...recorded a career high with five hits July 1 at Kansas City, all singles...earned AL Player of the Week August 13, hitting .444 (12-for-27) with 10 runs scored, three doubles, four home runs, nine RBI and a stolen base over seven games...among AL players, he finished the period first in runs scored and total bases (27); tied for first in home runs and extra-base hits (7); second in slugging percentage (1.000); tied for second in RBI; tied for third in hits; fifth in batting average; and tied for fifth in doubles...hit second career grand slam August 20 vs. Arizona; according to Elias, only one other first-, second-, or third-place batter in franchise history had ever hit a grand slam in the first inning; on June 28, 1933, Hall of Famer Heinie Manush, batting second in the Washington Senators lineup, hit a first-inning grand slam in a 15-2 win at Cleveland...hit first career walk-off home run September 13 vs. San Diego...hit .300 (91-for-303) from July 1 through the end of the season; hit .321 (27-for-84) in 23 July games, .307 (35-for-114) in 29 August games and .276 (29-for-105) in 27 September games...hit .279 (48-for-172) against left-handed pitching and .295 (109-for-370) against right-handed pitching...set career highs in games (150), runs (79), hits (157), doubles (33), home runs (27), RBI (78) and walks (35)...ranked second on club in doubles, RBI and runs, and ranked third in hits and home runs...made postseason debut in AL Wild Card game October 3 at New York-AL, going 1-for-3 with a home run and two RBI...hit two-run homer in first at-bat (off Luis Severino)...one of four players in club history to homer in first career postseason at-bat, joining Don Mincher (Game 1 of World Series in 1965 vs. Los Angeles-NL), Gary Gaetti (Game 1 of 1987 ALCS vs. Detroit), and Brian Dozier, who did it three batters prior to Rosario... Rosario and Gaetti are the only two players in baseball history to homer in both their first career regular season at-bat and first career postseason at-bat.

2016: Made Twins Opening Day roster, first of his career...was Opening Day leftfielder, batting fifth April 4 at Baltimore...hit first career pinch-hit homer April 19 at Milwaukee...tied career-high with four hits, three times: April 21 at Milwaukee, July 9 at Texas and July 23 at Boston...hit .200 (23-for-115) with seven extra-base hits in 32 games and was optioned to Triple-A Rochester May 19...played 41 games for the Red Wings and hit .319 (51-for-160), including a stretch of 25 games from May 25-June 21, where he hit .418 (41-for-98)...recalled from Rochester July 1...hit .316 (24-for-76) in 20 July games and .311 (32-for-103) in 28 August games for Minnesota...hit second career pinch-hit homer August 5 at Tampa Bay; came in the seventh inning that turned a 2-1 deficit into a 3-2 lead and eventual 6-2 Twins victory...according to the Elias Spots Bureau, it was the first pinch-hit homer run that turned a deficit into a lead for the Twins since Matt LeCroy hit a pinch-hit grand slam at Toronto May 19, 2004...hit 10th homer run September 17 at New York-NL, giving him double-digit home run totals in consecutive seasons...fractured left thumb sliding into first base September 17 at New York-NL,

AL LEADERS	
XBH AMONG OUTFIELDERS	SINCE 2017
1. Mookie Betts	156
2. Khris Davis	149
3. Aaron Judge	128
Mike Trout	128
Justin Upton	128
6. Joey Gallo	127
7. Nelson Cruz	123
8. Eddie Rosario	119

ending his season...combined to hit .285 (141-for-495) with 31 doubles, 17 home runs and 57 RBI in 133 games between Rochester and Minnesota.

2015: Played in first career spring training with Twins and optioned to Triple-A Rochester March 28...played 23 games for the Red Wings, hitting .242 (23-for-95) with two doubles, one triple, three home runs and 12 RBI...recalled from Triple-A Rochester May 4 when Twins placed outfielder Oswaldo Arcia on 15-day disabled list...made major league debut May 6 vs. Oakland and homered on first pitch he saw, off Scott Kazmir, becoming the 10th Twin to ever homer in his first career game and sixth to ever homer in his first at-bat as Twin...according to Elias, he became one of 115 players in baseball history to homer in first career at-bat and one of 109 payers to homer in first plate appearance...according to Baseball Almanac, he became the 29th player in baseball history to homer on first pitch...drove in at least one run in each of first four career games May 6-9, setting a Twins/Senators franchise record...the last Twin/Senator who had an RBI in at least each of his first three career games was Bob Oldis, May 10-June 25, 1953...was third player in baseball to record an RBI in each of first four games played on season (Corey Dickerson and Lorenzo Cain)...hit safely in season-high eight straight games May 24-June 3, hitting .407 (11-for-27) in that span...placed on Paternity List June 9 to attend birth of son Lucas in Miami, missing one game...recorded 25 hits in June, fourth most among AL rookies...also scored 13 runs, tied for third most among AL rookies...tripled in three straight games July 28-30, becoming the fourth player in club history to do so, joining Rod Carew (1977), Dan Gladden (1991) and Delmon Young (2008)...went 3-for-5, falling a single short of the cycle July 30 vs. Seattle, lining out in final two at-bats, one to centerfield and one to shortstop...he became the first rookie in club history to have two games with at least three extra-base hits in one season...hit ninth triple August 16 vs. Cleveland, tying Tony Oliva for most triples by a rookie in Twins history; hit 10th August 25 at Tampa Bay, setting Twins rookie record...also homered in that game becoming the first Twins rookie to homer and triple in same game since Gary Gaetti, who did it twice in 1982...stole his 10th base August 30 vs. Houston, becoming the ninth different Twin (17th time) with 10-plus steals and 10-plus triples in a season and first-ever rookie; the last to do so was Denard Span in 2009 (10 triples, 23 steals)...also became the first rookie in baseball with 10-plus steals and 10-plus triples since Alcides Escobar and Austin Jackson both did it in 2010...hit first career grand slam September 3 vs. Chicago-AL, off Jeff Samardzija, one of three grand slams for a Twin on the season...hit 10th home run September 16 vs. Detroit, becoming the ninth different Twin (11th time) to record double-digit triple and homer totals in a single season and first since Cristian Guzman (2001); became first rookie in baseball to do so since Hanley Ramirez did it for Florida in 2006...was one of four players in baseball to post double-digit totals in doubles, triples and home runs, joining Evan Gattis, Kevin Kiermaier and David Peralta...led baseball in triples (15), which was the most for a rookie since 1991 when St. Louis' Ray Lankford had 15...ranked first among AL rookies in triples, third in games (122) and multi-hit games (34), fourth in runs (60), tied for fifth in home runs (13), and fifth in RBI (50)...tied for second in baseball in outfield assists (16) and led all rookies; it marked the most for a rookie since 2007, when Delmon Young had 16 for Tampa Bay; also it tied Kirby Puckett's 1984 total for most in Twins history for rookies and tied for fifth most among any Twins in club history...given Jim Kaat Award for Twins Defensive Player of the Year as voted on by the Twin Cities Chapter of the BBWAA.

MLB LEADERS	
GAMES IN LEFTFIELD SINCE 2	015
1. Justin Upton	583
2. Brett Gardner	495
3. Alex Gordon	492
4. Eddie Rosario	406
5. Melky Cabrera	405

2014: Missed time serving 50-game suspension and reinstated May 29; began season with Single-A Ft. Myers...played eight games for the Miracle, hitting .300 (9-for-30) and promoted to Double-A New Britain June 6...recorded two-homer game July 22 vs. Altoona...combined to hit .243 (84-for-346) with 20 doubles, three triples, eight home runs, 40 RBI and 45 runs scored in 87 games between both levels...played 72 games in the outfield (50 in centerfield) and 18 at second base at both levels combined...participated in the Arizona Fall League, for the Salt River Rafters, hitting .330 (33-for-100) with 18 RBI and 10 stolen bases in 24 games; lost batting title to Cincinnati prospect Jesse Winkler (.338) on final day of season...named to AFL East Fall Stars Team; went 4-for-5 with a double and home run...ranked 10th best prospect in Twins system by Baseball America entering 2015...added to Twins 40-man roster November 20.

2013: Began exhibition season playing for Team Puerto Rico in the World Baseball Classic, hitting ...214 (3-for-14) with one double and four strikeouts in six games...converted to full-time second baseman from outfielder, playing 115 games at second between two levels combined...

began regular season with Single-A Ft. Myers...hit. 346 (36-for-104) with seven doubles, three home runs and 19 RBI in 25 April games, including two four-hit games: April 7 at Bradenton and April 19 at 15 t. Lucie...promoted to Double-A New Britain June 10...named Eastern League Player for the Week for the period of August 19-25, hitting, 433 (10-for-30) with four doubles, one home run, eight RBI, five runs scored and a .667 Slugging percentage in seven games...combined to hit .302 (150-for-496) with 32 doubles, eight triples, 10 home runs, 73 RBI and 80 runs scored in 122 games between both levels...played in the Arizona Fall League with Glendale Desert Dogs, hitting, 238 (19-for-80) with one double, one triple and seven RBI in 20 games...named to West Division Fall Stars Team...named second baseman on MiLB.com Twins organizational All-Star team... received 50-game suspension January 4, 2014 for violating the Minor League Drug Prevention and Treatment Program.

2012: Started season with Single-A Beloit...hit .293 (70-for-239) in 62 games before being placed on 7-day disabled list June 12 with a broken cheek bone after getting hit in the face during batting practice; played five games on rehab assignment with GCL Twins and was reinstated July 31...named to Midwest League All-Star team...hit .309 (95-for-307) against right-handed pitching and .247 (21-for-85) against left-handed pitching...played 71 games at second base and 20 in centerfield for both levels combined...ranked 12th best prospect in Midwest League by Baseball America...named outfielder on MiLB.com's Twins organizational All-Star team...played in the Puerto Rican Winter League with Indios de Mayaguez and named Postseason All-Star...ranked seventh best prospect in Twins organization by Baseball America entering the 2013 season.

2011: Spent entire season with Rookie Elizabethton...named Appalachian League Player of the Week three times: June 27, August 22 and August 29...homered in four straight games June 26-29, including first career two-homer game June 29 at Johnson City; second two-homer game August 19 at Greeneville; and third two-homer game August 25 at Bluefield...named Twins minor league Player of the Week July 1, hitting .393 (11-for-28) with two doubles, five home runs and 12 RBI in seven games...named Appalachian League co-Player of the Year...named Appalachian League Postseason All-Star...named Topps Short-Season/Rookie All-Star..received MilB Round Tripper Award, Short-Season...named MilB.com Short-Season Hitter of the Year...named to MilB.com Twins organizational All-Star team...named to Baseball America Rookie All-Star team...played for Indios de Mayaguez in Puerto Rican Winter League, hitting .214 (9-for-42) in 16 games.

2010: Started professional career with GCL Twins...played all 51 games in the outfield (34 in centerfield)...led Gulf Coast League in stolen bases (22), finished third in hits (57), and 10th in batting average (.294)...ranked 21st best prospect in Twins organization by Baseball America entering 2011 season.

PROFESSIONAL: Selected by Twins in fourth round of 2010 First-Year Player Draft; signed by Twins scout Hector Otero.

	ROSARIO'S PLAYING RECORD																		
YEAR	CLUB	AVG	G	AB	R	Н	2B	3B	HR	RBI	SH	SF	НВ	BB	SO	SB	CS	OBP	OPS
2010	GCL Twins	.294	51	194	34	57	9	2	5	26	0	3	0	16	28	22	5	.343	.781
2011	Elizabethton	.337	67	270	71	91	9	9	21	60	1	0	0	27	60	17	6	.397	1.068
2012	GCL Twins	.368	5	19	2	7	3	0	1	4	0	0	0	1	2	0	0	.400	1.084
	Beloit	.296	95	392	60	116	32	4	12	70	0	5	1	31	69	11	11	.345	.835
2013	Ft. Myers	.329	52	207	40	68	13	5	6	35	0	5	2	17	29	3	6	.377	.903
	New Britain	.284	70	289	40	82	19	3	4	38	1	2	0	21	67	7	4	.330	.742
2014	Ft. Myers	.300	8	30	5	9	0	0	0	4	0	0	0	4	5	1	1	.382	.682
	New Britain	.237	79	316	40	75	20	3	8	36	0	2	1	17	68	8	4	.277	.672
2015	Rochester	.242	23	95	11	23	2	- 1	3	12	0	0	0	- 5	17	1	1	.280	.659
	MINNESOTA	.267	122	453	60	121	18	15	13	50	3	3	0	15	118	-11	6	.289	.748
2016	Rochester	.319	41	160	26	51	14	0	7	25	0	2	0	7	25	5	3	.343	.881
	MINNESOTA	.269	92	335	52	90	17	2	10	32	2	3	2	12	91	5	2	.295	.716
2017	MINNESOTA	.290	151	542	79	157	33	2	27	78	4	8	0	35	106	9	8	.328	.836
2018	MINNESOTA	.288	138	559	87	161	31	2	24	77	1	2	0	30	104	8	2	.323	.803
Minor	League Totals	.294	491	1972	329	579	121	27	67	310	2	19	4	146	370	75	41	.340	.825
Major	League Totals	.280	503	1889	278	529	99	21	74	237	10	16	2	92	419	33	18	.312	.784

		RO:	SARIO'S CARE	ER FIELDING	RECORD			
POSITION	PCT	G	P0	A	E	TC	DP	PB
Outfield	.975	484	895	40	24	959	5	
Third Base	1.000	1	0	2	0	2	0	-
Totals	.975	485	895	42	24	961	5	8 - X

8					ROS	ARIO'	S WIL	.D CAI	RD GA	ME R	ECORE								
YEAR	OPPONENT	AVG	G	AB	R	Н	2B	3B	HR	RBI	SH	SF	HBP	BB	SO	SB	CS	OBP	OPS
2017	New York-AL	.333	1	3	1	1	0	0	1	2	0	0	0	1	1	0	0	.500	1.833

	ROSARIO'S WORLD BASEBALL CLASSIC RECORD																		
YEAR	CLUB	AVG	G	AB	R	Н	2B	3B	HR	RBI	SH	SF	HBP	BB	SO	SB	CS	OBP	OPS
2013	Puerto Rico	.214	6	14	0	3	1	0	0	0	0	0	0	0	4	0	0	.214	.500
2017	Puerto Rico	.316	6	19	3	6	2	1	0	5	0	2	0	3	3	2	0	.375	.901
WBC 1	otals	.273	12	33	3	9	3	. 1	0	5	0	2	0	3	- 7	2	0	.316	.740



MIGUEL, SANO



THIRD BASEMAN

H/W: 6-4/272 B/T: R/R Opening Day Age: 25 Born: 5/II/1993 in San Pedro de Macoris, DR Resides: San Pedro de Macoris. DR Acquired: Signed as undrafted free agent, 10/9/09 M.L. Service: 3 years. 66 days Options Used: 2 of 3 Contract Status: Signed thru 2019

PERSONAL: Miguel Angel (Jean) Sanó (pronounced sah-NO)...Twitter: @SanoMiguel...Instagram: @ miguelsano_22...signed as a 16-year-old from San Pedro de Macoris, Dominican Republic October 9, 2009...was one of the subjects of the 2011 "Ballplayer: Pelotero" documentary.

CAREER HIGHLIGHTS: Named to 2017 AL All-Star team...placed second in 2017 Home Run Derby...2015 Calvin R. Griffin Award winner for Most Valuable Twin and Bill Boni Award for Twins Outstanding Rookie... insinshed third in the AL Rookie of the Year voting in 2015...named AL Rookie of the Month for August in 2015... named Southern League All-Star in 2015...missed entire 2014 season due to "Tommy John" surgery on right elbow...ranked second-best prospect in Twins system by Baseball America entering both 2014 and '15, and number one prospect in Twins system entering both 2012 and '13...signed by Twins as shortstop but was primarily third baseman in minor leagues (since 2012)...is close to former major leaguer and San Pedro de Macoris, DR native Fernando Tatis, Sr., who is his mentor and off-season hitting instructor.

2018:

- Made Twins Opening Day roster for third time in career and was Opening Day third baseman, batting third March 29 at Baltimore.
- Recorded an extra-base hit in six straight March 31-April 7, tied for second longest XBH streak in Twins history (Tony Oliva - 7 in 1964, Kent Hrbek - 6 in 1983 and '88, Oliva - 6 in 1971, and Kirby Puckett - 6 in 1986).
- Placed on 10-day disabled list on May 1 with left hamstring strain; went on rehab assignment with Triple-A Rochester, playing in nine games...returned from rehab and reinstated May 24.
- # Hit .191 (13-for-68) with 30 strikeouts for the Twins upon his return.
- Optioned to Single-A Ft. Myers on June 14...played in 23 games between the Miracle and Triple-A Rochester, hitting .295 (23-for-78) with a
 .415 on-base percentage and was recalled by Minnesota July 28.
- Missed 12 games after suffering a lower left leg bruise on September 4 at Houston, injuring himself on a slide into second base, attempting to advance on a wild pitch.
- e Came back for one game September 18 at Detroit but experienced more pain in left leg and was shut down for the rest of the season.
- Played with Estrellas de Oriente in the Dominican Winter League, helping the club win the championship.

2017: Made Twins Opening Day roster for second time in career and was Opening Day third baseman, batting fifth April 3 vs. Kansas City; homered in second at-bat...suffered second career ejection April 22 vs. Detroit and made contact with Tigers catcher James McCann; served one-game suspension May 9 at Chicago-AL...set season high with five RBI April 30 at Kansas City...set career high with four hits May 22 at Baltimore... participated in T-Mobile Home Run Derby on July 10 at Marlins Park; was the fifth seed and defeated Mike Moustakas in round one with 11 home runs, defeated Gary Sanchez in round two with 11 home runs, then lost to Aaron Judge in the finals with 10 home runs to Judge's 11...hit. 276 (83-for-301) with 21 home runs and 62 RBI in 82 games pre-All-Star break and was selected to first career AL All-Star team as a reserve; entered the game in the bottom of the fourth inning and played third base; went 1-for-1 and drove in the AL's first run with a single..tied career high with 10-game hitting streak June 30-July 8...missed time in early August after being hit by a pitch in same spot on left hand multiple times within a week...hit 26th home run August 13 at Detroit, setting a new single-season career high; finished with 28, second-most on club...placed on 10-day disabled list August 21 with a left shin stress reaction; reinstated September 29 and played in three games...ranked second on club in home runs (28), third in RBI (77) and runs (75), and fourth in walks (54).

2016: Made Twins Opening Day roster for first time in career and was Opening Day rightfielder, batting third April 4 at Baltimore...suffered first career ejection April 10 at Kansas City, arguing balls and strikes with home plate umpire John Hirschbeck...homered in four straight games May 25-29, one game short of the Twins record...placed on 15-day disabled list June 1 with a left mastring strain, an injury he suffered running to first base the previous night in Oakland...reinstated from disabled list July 1...hit safely in career-high 10 straight games July 5-19...recorded second career two-homer game August 7 at Tampa Bay; set season-high with four RBI..reached 20 homers for first time in career August 12 vs. Kansas City...set Twins single-season record for strikeouts (178), which also tied for fourth in the AL...set career-highs in games (116), home runs (25), RBI (66), doubles (22), walks (54) and runs (57)...ranked second on club in home runs and RBI, third in runs, and tied for third in doubles.

2015: Optioned from Twins spring training to Double-A Chattanooga March 16...hit fifth career grand slam April 17 vs. Birmingham...hit .159 (10-for-63) in 18 April games, 303 (30-for-99) in 26 May games and .329 (26-for-79) in 22 June games, all with Chattanooga...named Twins minor league Player of the Week May 17, hitting .379 (11-for-29) with four doubles, three home runs, eight RBI, three walks and a .438 on-base percentage...named Southern League All-Star and started at third base, batting fourth for the North Division, going 2-for-5 with a double, RBI and a run...recalled from Double-A Chattanooga July 2...recorded first major league hit July 2 at Kansas City, hitting an infield single off Greg

Hits: 4, 5/22/17 at BAL

RBI: 6, 8/12/15 vs. TEX

HR: 2, 3x, last 8/18/17 vs. ARI

GS: -
SB: 1, 2x, last 5/14/16 at CLE

Hit-Streak: 10, 2x, last 6/30-7/8/17

WALK-DFF HITS

4/26/16 vs. CLE (1B)

MULTI-HR GAMES

8/12/15 vs. TEX

8/7/16 at TB

8/18/17 vs. ARI

CAREER HIGHS

Holland...recorded first career RBI July 3 at Kansas City with a single...hit safely in first seven career games, marking the third longest for a Twin to start career...also walked six times in first seven games, tying him with Danny Ardoin for second most walks in club history in his first seven games...hit first career home run July 7 vs. Baltimore, a two-run shot off Kevin Gausman...missed two games in late July with a sprained right ankle...hit safely in season-high eight straight games twice: July 24-August 1 and September 13-20...recorded first career two-homer game August 12 vs. Texas, including six RBI, tying Twins single-game record for a rookie (Tony Oliva - 1964 and Oswaldo Arcia - 2013)...homered August 25 at Tampa Bay becoming the first player age 22-or-younger with 12 home runs within his first 45 career games since Adam Dunn (2001)...joined Orlando Cepeda (1958) and Albert Pujols (2001) as the only players that young with 12 home runs and 37 RBI in first 45 games (ESPN Stats & Info)...named AL Rookie of the Month for August after hitting .278 (27-for-97) with seven doubles, nine home runs and 26 RBI...led all AL rookies in home runs, RBI and slugging percentage (.629) in August...nine home runs tied for second most all-time among Twins rookies in any month: Jimmie Hall had 13 in August of 1963 and Tony Oliva had nine in May of 1964...hit game-winning solo home run in 12th inning September 9 at Kansas City, giving Twins a 3-2 victory...according to Elias, he became just the second rookie in the last 27 seasons (1989-2015) to hit a pinch-hit game-winning home run in the 12th inning-or-later (Lyle Overbay - 2003 and Mark Parent -1988)...combined to hit .271 (141-for-520) with 35 doubles, 33 home runs, 100 RBI and 91 walks in 146 games between Chattanooga and Minnesota...finished eighth on Twins all-time list in home runs (18) for rookies and most since Marty Cordova hit 24 in 1995; his 53 walks ranked 10th...ranked second among AL rookies in home runs and fifth in baseball...ranked third in RBI (52) among AL rookies...among rookies with 200 at-bats, he ranked first in on-base percentage (.385) and slugging percentage (.530)...given Calvin R. Griffith Award for Most Valuable Twin and Bill Boni Award for Twins Outstanding Rookie, both awards voted on by the Twin Cities Chapter of the BBWAA...became second Twins rookie to ever win Calvin R. Griffith Award, the other being Tony Oliva in 1964...finished third in the AL Rookie of the Year voting with 20 voting points (all 3rd place votes), behind Carlos Correa (124 points) and Francisco Lindor (109 points)...named third baseman on MiLB.com Twins organizational All-Star team...named designated hitter on Topps MLB All-Star Rookie Team...ranked top prospect in Southern League by Baseball America (one spot in front of teammate Byron Buxton).

2014: Missed entire season due to "Tommy John" surgery on right elbow...surgery performed by Dr. David Altchek March 12...added to Twins 40-man roster November 20...ranked second best prospect in Twins system and best power hitter by Baseball America entering 2015...named 11th best prospect in baseball by MLB.com entering 2015.

2013: Started season with Single-A Ft. Myers and hit .368 (35-for-95) with seven doubles, nine home runs and 24 RBI in 25 April games...hit third career grand slam April 16 vs. Palm Beach...selected to play for the World Team in the SiriusXM All-Star Futures Game at Citi Field in New York; started at third base and batted fourth, going 0-for-2 with a walk...named Florida State League Midseason All-Star; did not play due to promotion to Double-A New Britain June 10...ranked third best prospect in baseball at Midseason by Baseball America, behind Byron Buxton and St. Louis' Oscar Taveras...named Eastern League Player of the Week August 12, hitting .417 (10-for-24) with four doubles, three home runs, 10 RBI and five runs scored in six games for the Rock Cats...recorded four multi-homer games, all coming after June 8, one with Ft. Myers and three with New Britain...combined to hit .280 (123-for-439) with 30 doubles, five triples, 35 home runs, 103 RBI, 86 runs scored, 65 walks and 11 stolen bases in 123 games between both levels...ranked third among all minor leaguers in home runs (35), second in slugging percentage (.610) and OPS (.992), tied for second in extra-base hits (70), sixth in total bases (268), and tied for seventh in RBI (103)...his 35 home runs were tied for sixth most ever for a Twins minor leaguer (since 1961) and most since Stan Holmes hit 37 for Single-A Visalia in 1983...named third baseman on Mil.B.com ranked second best prospect and best power hitter in the Twins system by Baseball America entering 2014.

2012: Spent season with Single-A Beloit...hit first career grand slam April 6 vs. Peoria...named Twins minor league Player of the Month for April, hitting. 276 (24-for-87) with five doubles, six home runs, 21 RBI and 17 runs scored...named Twins minor league Player of the Week May 4, hitting .500 (10-for-20) with two home runs and nine RBI...named Midwest League Player of the Week August 20...named Midwest League All-Star Game selection...led Midwest League in home runs (28), RBI (100) and total bases (238), and second in walks (80)...named Midwest League Prospect of the Year, Midwest League Mid- and Postseason All-Star...Baseball America Second-Team minor league All-Star...named Baseball America Low Class-A All-Star...ranked second best prospect in the Midwest League by Baseball America...named third baseman on MiLB.com's Twins organizational All-Star team...named top prospect in Twins organization by Baseball America entering 2013, ninth best prospect in baseball by Baseball America and 12th best prospect in baseball by MLB.com.

2011: Spent season with Rookie Elizabethton...named Twins minor league Player of the Week July 8...recorded first career multi-homer game July 19 vs. Bristol (3 on the season)...Appalachian League Player of the Week August 1-7 and August 29-September 5...named Appalachian League Postseason All-Star and Baseball America rookie All-Star...ranked top prospect in Appalachian League by Baseball America...named top prospect in Twins organization by Baseball America entering 2012, 18th best prospect in baseball by Baseball America and 23rd best prospect in baseball by MLB.com...named third baseman on MiLB.com's 2011 Twins organizational All-Star team.

2010: Began professional career with DSL Twins...homered in first career at-bat, hitting a solo home run in the first inning vs. DSL White Sox... named Twins minor league Player of the Week August 27...led team in average (.344), on-base percentage (.463) and slugging percentage (.547)... transferred to GCL Twins July 5...finished second on club in doubles (14) and slugging percentage (.466)...ranked second best prospect in Gulf Coast League by Baseball America...ranked third best prospect and best power hitter in the Twins organization by Baseball America...ranked 60th best prospect in baseball by Baseball America entering 2011...named to MiLB.com's Twins organizational All-Star team.

2009: Ranked as the Twins fourth best prospect and 94th best in baseball by Baseball America entering the 2010 season.

PROFESSIONAL: Signed by Twins as undrafted free agent October 9, 2009; signed by Twins scout Fred Guerrero.

		S	ANO'S CAREE	R FIELDING R	ECORD			
POSITION	PCT	G	P0	A	E	TC	DP	PB
Third Base	.943	189	148	347	30	525	27	
Outfield	.962	38	75	0	3	78	0	
First Base	.976	22	148	12	4	164	12	
Totals	.952	249	371	359	37	767	39	

						SA	NO'S I	PLAY	NG R	CORD									
YEAR	CLUB	AVG	G	AB	R	Н	2B	3B	HR	RBI	SH	SF	НВ	BB	SO	SB	CS	OBP	OPS
2010	DSL Twins	.344	20	64	- 11	22	2	1	3	10	0	1	1	14	17	2	1	.463	1.009
	GCL Twins	.291	41	148	23	43	14	0	4	19	1	1	1	10	43	2	2	.338	.804
2011	Elizabethton	.292	66	267	58	78	18	7	20	59	0	1	2	23	77	5	4	.352	.988
2012	Beloit	.258	129	457	75	118	28	4	28	100	0	8	8	80	144	8	3	.373	.893
2013	Ft. Myers	.330	56	206	51	68	15	2	16	48	0	2	6	29	61	9	2	.424	1.079
(11)	New Britain	.236	67	233	35	55	15	3	19	55	0	3	4	36	81	2	1	.344	.915
2014							D	ID NO	PLAY	- INJUR	ED								
2015	Chattanooga	.274	66	241	55	66	18	1	15	48	0	4	3	38	68	5	1	.374	.918
	MINNESOTA	.269	80	279	46	75	17	- 1	18	52	0	2	- 1	53	119	- 1	1	.385	.916
2016	Rochester	.160	8	25	3	4	1	0	2	2	0	0	0	5	10	0	0	.300	.740
	MINNESOTA	.236	116	437	57	103	22	1	25	66	0	3	1	54	178	- 1	0	.319	.781
2017	MINNESOTA	.264	114	424	75	112	15	2	28	77	0	1	4	54	173	0	0	.352	.859
2018	Ft. Myers	.328	19	64	11	21	2	0	2	12	0	0	0	13	21	0	0	.442	.895
	Rochester	.267	9	30	2	8	1	0	2	5	0	0	0	6	8	0	0	.389	.889
	MINNESOTA	.199	71	266	32	53	14	0	13	41	0	2	0	31	115	0	0	.281	.679
Minor	League Totals	.278	481	1735	324	483	114	18	111	358	. 1	20	25	254	530	33	14	.375	.931
Major	League Totals	.244	381	1406	210	343	68	4	84	236	0	8	6	192	585	2	1	.336	.813

	SANO'S ALL-STAR GAME RECORD																		
YEAR	HOST	AVG	G	AB	R	Н	2B	3B	HR	RBI	SH	SF	HBP	BB	SO	SB	CS	OBP	OPS
2017	Miami	1.000	- 1	- 1	- 1	- 1	0	0	0	1	0	0	0	0	0	0	0	1.000	1.000

DATE	PLAYER	INNING	PITCHER	OPPONENT	MADE SCORE	
7/19/62	Vic Power	5th	Dailey	Cleveland	6-0	8-0
8/3/66	Ted Uhlaender	8th	Stigman	Boston	7-2	7-2
5/10/68	John Roseboro	4th	Clark	at California	4-0	6-
4/9/69	Rod Carew	5th	Nelson	at Kansas City	3-2	3-4
4/19/69	Rod Carew	7th	Wilhelm	California	5-5	6-
4/30/69	Rod Carew	5th	Brandon	Seattle	5-0	6-4
5/18/69	Cesar Tovar *	3rd	Lolich	Detroit	2-1	2-8
5/18/69	Rod Carew *	3rd	Lolich	Detroit	1-2	2-8
6/4/69	Rod Carew	8th	McDaniel	New York-AL	4-2	4-2
6/16/69	Rod Carew	1st	Murphy	California	2-0	8-2
7/16/69 (1)	Rod Carew	2nd	Nyman	Chicago-AL	6-2	9-8
8/23/69	Cesar Tovar	2nd	Kekich	New York-AL	6-0	8-3
4/23/71	Rod Carew	1st	Kline	at New York-AL	1-0	7-3
9/1/72	Rod Carew #	10th	Farmer	Cleveland	5-4	5-4 (10 inn.
9/12/72	Jim Nettles	4th	Hunter	Oakland	4-2	4-1
6/28/73	Rod Carew	3rd	Broberg	at Texas	2-0	4-0
5/14/75	Rod Carew	1st	Perry	Cleveland	1-0	3-0
5/17/76	Rod Carew	1st	Norris	Oakland	1-0	5-4
8/30/76	Rod Carew	1st	Augustine	Milwaukee	1-2	10-3
6/27/77	Rod Carew	4th	Hinds	Milwaukee	7-3	10-
4/8/88	Dan Gladden	7th	Wells	Toronto	5-2	6-
9/25/88	Dan Gladden	7th	Petry	at California	3-2	6-2
9/27/97	Rich Becker	5th	Juden	at Cleveland	2-0	6-4

CATCHER

H/W: 6-3/205 B/T: R/R Opening Day Age: 27 Born: II/14/1991 in San Diego, CA Resides: San Diego, CA Acquired: Signed as minor league free agent 12/31/17 M.L. Service: None Options Used: 0 of 3 Contract Status: Signed thru 2019

PERSONAL: Wynston Selwyn Sawyer...2010 graduate of Scripps Ranch High School in San Diego, CA...had scholarship to play at UC Riverside but elected to sign with Baltimore after being drafted in the eighth round...named Eastern League Player of the Year at Scripps Ranch High School as a senior.

2018:

- Spent first season in Minnesota organization and was last-minute invite to spring training, his second consecutively (Los Angeles-NL, 2017)... reassigned to minor league camp March 7 and began season with Double-A Chattanooga.
- Promoted to Triple-A Rochester beginning of May when Jason Castro suffered a right knee meniscus tear with Minnesota, as Bobby Wilson had contract selected.
- # Hit first Triple-A home run on May 7 at Buffalo, a seventh inning grand slam that gave the Wings a 4-2 lead.
- Placed on 7-day disabled list June 25 with hamate fracture in his left hand, missing the rest of the season.
- Reached base safely in 20 of 23 games with the Red Wings.
- Caught 32 games (30 starts) between Rochester and Chattanooga, going 12-for-25 (48%) in caught stealing attempts.

2017: Spent most of the season with Double-A Tulsa (Los Angeles-NL), his first season in the Dodgers organization; hit .277 with 17 RBI after signing a minor league contract November 12, 2016...missed time on the 7-day disabled list from July 8-end of season with a left thigh strain... played four games on rehab assignment for AZL Dodgers...while at Tulsa, played 37 games at catcher and 10 at first base.

2016: In 89 games between Single-A Frederick and three with Double-A Bowie (Baltimore); posted career highs in average (.286), RBI (54), doubles (20) and home runs (12)...named Carolina League Player for the Week of May 29...placed on 7-day disabled list August 1-17 with a right hamstring strain.

2015: Made 57 starts at first base and 14 starts at catcher with Single-A Frederick (Baltimore)... spent two different stints on the 7-day disabled list, first from April 9-May 15 with a back strain and second from May 20-June 10 with a left groin strain.

2014: Spent season with Single-A Frederick (Baltimore)...reached base in 27 straight games, May 21-July 18, the third-longest streak in the league...spent two different stints on the 7-day disabled list, first from June 5-27 with right plantar fasciitis and second from August 27-end of season, suffering a concussion.

2013: Recorded a career-high 18 doubles and 42 walks with Single-A Delmarva (Baltimore)...recorded 17 multi-hit games...hit .351 (20-57) in the first month of the season...placed on 7-day disabled list June 15-July 5 with right plantar fasciitis.

2012: Spent entire season with Single-A Delmarva (Baltimore)...placed on the 7-day disabled list from April 19-May 7 with a concussion...walked five times on April 9 at Kannapolis...recorded 15 multi-RBI games, two eight-game hitting streaks (June 15-26 and June 29-July 8).

2011: Ranked second on Single-A Aberdeen (Baltimore) in games played (71) and home runs (three), tied for second in at-bats (255), was third in hits (59), doubles (11) and RBI (27), fourth in runs scored (22), and tied for fourth in walks (25).

2010: Spent first professional season with GCL Orioles, playing in just 10 games, going 6-for-26 (.231).

PROFESSIONAL: Originally drafted by Baltimore in the eighth round of the 2010 First-Year Player Draft; signed by scout Mark Ralston...Twins mark third professional organization: Baltimore (2010-16), Los Angeles-NL (2017), Minnesota (2018)...has spent nine different stints on the disabled list during professional career.

	SAWYER'S PLAYING RECORD																		
YEAR	CLUB	AVG	G	AB	R	Н	2B	3B	HR	RBI	SH	SF	НВ	BB	SO	SB	CS	OBP	OPS
2010	GCL Orioles	.231	9	26	1	6	0	0	1	1	0	0	1	0	2	0	0	.259	.605
2011	Aberdeen	.231	71	255	22	59	11	. 0	3	27	1	2	4	25	61	0	2	.308	.617
2012	Delmarva	.221	86	289	26	64	14	0	2	49	0	5	4	39	52	2	1	.318	.608
2013	Delmarva	.238	92	315	54	75	18	2	8	38	0	3	6	42	69	1	0	.336	.720
2014	Frederick	.250	81	272	29	68	14	0	4	33	1	8	2	33	40	0	0	.327	.673
2015	Frederick	.228	74	254	32	58	14	2	2	33	1	4	3	28	53	9	0	.308	.631
2016	Bowie	.444	3	9	2	4	1	0	1	3	0	1	0	1	0	0	0	.455	1.343
	Frederick	.281	89	299	51	84	19	1	11	51	1	4	12	63	58	3	4	.421	.882
2017	Tulsa	.277	54	184	16	51	14	1	4	17	0	1	3	13	42	1	2	.333	.763
	AZL Dodgers	.375	3	8	1	3	2	0	1	3	0	0	0	2	1	0	0	.500	1.500
2018	Chattanooga	.143	13	35	4	5	1	0	1	2	0	0	1	5	5	0	0	.268	.525
	Rochester	.318	23	66	13	21	2	0	1	11	0	1	- 5	11	16	0	0	.446	.840
Minor	League Totals	.248	598	2012	251	498	110	6	39	268	4	29	41	262	399	16	9	.342	.708







SECOND BASEMAN

H/W: 6-1/225 B/T: R/R Opening Day Age: 27 Born: 10/16/91 in Willemstad, Curacao Resides: Willemstad, Curac<u>ao</u> Acquired: Signed as free agent, 12/6/18 M.L. Service: 5 years, 27 days Options Used: 1 of 3 Contract Status: Signed thru 2019

PERSONAL: Jonathan Rufino Jezus Schoop (pronounced scope)...Instagram: @mamba_869...has a daughter, Jae'lyane Isabelle, and a son, Jae'Lan Elijah...played on the Little League World Series championship team from Willemstad, Curacao in 2004, recorded the save in the finale against Thousand Oaks, CA...is one of 15 players from Curacao to play Major League Baseball...one of 12 players from Willemstad, and one of five current players: Andrelton Simmons, Ozzie Albies, Kenley Jansen, and Jurickson Profar...Schoop's brother, Sharlon, recently played in the Baltimore organization; was originally signed by San Francisco in 2005... nicknamed by teammates in minor leagues "Mamba" after Kobe Bryant for his love of playing basketball.

CAREER HIGHLIGHTS: Twins mark third organization: Baltimore (2009-18), Milwaukee (2018)...named to 2017 AL All-Star team...named AL Player of the Week in July 2018 and July 2017...named Louis M. Hatter Most Valuable Player with Orioles in 2017...played for team Netherlands in the World Baseball Classic in 2009, 13 and 177...named Brooks Robinson Orioles minor league Player of the Year in 2011...fifth best prospect in Orioles system by Baseball America in 2013 and third best in 2012.

2018:

- * Began fifth season with Baltimore as their Opening Day second baseman March 29 vs. Minnesota.
- Placed on 10-day disabled list April 14 with a right oblique strain; appeared in four games between Single-A Frederick, Double-A Bowie and Triple-A Norfolk, returned from rehab and reinstated May 8.
- Recorded eighth career multi-homer game July 5 at Minnesota homering off Aaron Slegers and Addison Reed.
- Named American League Player of the Week July 29, hitting .379 (11-for-29) with five home runs and 13 RBI in six games for the Orioles...homered in five straight games July 22-27.
- # Hit .360 (36-for-100) with seven doubles, nine home runs, 19 RBI and a 1.056 OPS in 24 July games.
- Acquired by Milwaukee July 31 in exchange for infielders Jonathan Villar and Jean Carmona, and right-handed pitcher Luis Ortiz.
- # Hit third career grand slam and tied career-high with five RBI September 9 vs. San Francisco, off Madison Bumgarner.
- * Hit 20 home runs as a second baseman, tied for fourth most in baseball.
- © Combined to hit .233 (110-for-473) with 22 doubles, 21 home runs, 61 RBI and 61 runs scored in 131 games between Baltimore and Milwaukee.played 116 games (102 starts) at second base and 17 games (13 starts) between both teams at shortstop.

AL LEADERS	
HITS AMONG SECOND BASEMEN SINCE	2016
1. José Altuve	562
2. Robinson Canó	
3. Jonathan Schoop	427
4. Brian Dozier	422
5. Ian Kinsler	419

2017: Appeared in seven games for Team Netherlands in the 2017 World Baseball Classic, hitting .300 (6-for-27) with four RBI and four runs scored...posted a career-high 26-game on-base streak from April 12-May 12 (.344/.385/.613)...selected to the 2017 All-Star Game, his first career All-Star Game selection...went 1-for-1 with one double, and one run, while playing 3.0 innings at second base...named AL Player of the Week for the week of July 17-23, hit .433/.438/.800 and his three home runs tied for most in the AL...his 51 RBI since the All-Star break were the 15th-most in majors and ranked eighth-most in the American League...recorded his first career 100 RBI season and became the fastest Oriole to reach 100 RBI (August 31) since Chris Davis in 2013...recorded his second career walk-off hit on September 1 vs. Toronto, an RBI double in the bottom of the 13th inning...

finished with 32 home runs, a team record for second basemen...voted the winner of the 2017 Louis M. Hatter Most Valuable Oriole Award by members of the local media...led the Orioles and set career-highs in hits (182), runs (92), RBI (105), and slugging percentage (.503)...ranked sixth in the American League and tied for 12th in the majors with 105 RBI...ranked sixth in the American League in hits (182) and tied for fourth in multi-hit games (53)...his 67 extra-base hits were tied for 12th-most in the American League...his 66 extra-base hits as a second baseman ranked fourth-most in the majors...one of four (Arenado, Lamb, Shaw) infielders (excluding 1B), and the only American League infielder, with 30-or-more home runs and at least 100 RBI.

2016: Third career Opening Day start with Baltimore, starting at second base April 4 vs. Minnesota...slugged his fourth career multi-home run game, hit his second career grand slam, and logged a career-high five RBI May 14 vs. Detroit...hit first major league triple May 12 vs. Detroit...hit a go-ahead, two-run, two-out double in the 14th inning July 6 game at Los Angeles-NL, the time of game was 5:26...collected career-high tying five RBI September 30 at New York-AL...64 of his 164 hits went for extra bases (38 doubles, 1 triple, 25 home runs)...tied for first on the team with 13 game-winning RBI (also Chris Davis)...started at second base in the 2016 AL Wild Card Game at TOR (0-for-4).

CAREER HIGHS

Hits: 4, 3x, last 8/25/17 at BOS **RBI:** 5, 3x, last 9/9./18 vs. SF

HR: 2, 8x, last 7/5/18 at MIN GS: 3, last 9/9/18 vs. SF

SB: 1. 7x. last 9/9/18 vs. CIN

Hit-Streak: 12, 2x, last 7/13-29/18

WALK-OFF HITS 7/10/15 vs. WAS (HR) 9/1/17 vs. TOR (2B)

7/10/18 vs. NYY (1B)

5/26/14 at MIL 9/13/15 vs. KC 4/15/16 at TEX 5/14/16 vs. DET 6/6/17 vs. PIT 6/17/17 vs. STL 5/12/18 vs. TB 7/5/18 at MIN



- 2015: Second career Opening Day roster with Baltimore and spent majority of his season with Orioles...posted a career-high 12-game hitting streak, September 7-19...hit his first career walk-off home run in the bottom of the ninth inning July 10 vs. Washington...placed on the 15-day disabled list April 18 with a sprained right knee...transferred to the 60-day DL June 16...played nine games on rehab assignment with Single-A Frederick and Double-A Bowie...reinstated from the 60-day DL July 5...hit first career grand slam April 11 vs. Toronto, off Todd Redmond...32 of his 85 hits were for extra bases.
- 2014: Made first career Opening Day start for the Orioles March 31 vs. Boston, playing second base and going 1-for-3...ranked eighth among all major league second basemen with 89 doubles plays turned...fourth among AL second basemen with a .987 fielding percentage and fifth with 16 Total Zone Runs and a 4.84 Range Factor/9.0 innings...Orioles went 14-1 in games in which he homered...started all seven postseason games, batting .190/.2927.238 with a double and two RBI in 24 plate appearances.
- 2013: Hit .214/.313/.464 with two home runs in eight games for the Netherlands in the World Baseball Classic during spring training...began season with Triple-A Norfolk (Baltimore), hitting .256/.301/.396 with nine home runs and 34 RBI in 289 plate appearances while playing second base and shortstop for the Tides...did not play May 13-July 25 due to a stress fracture in lower back...made major league debut September 25 vs. Toronto...went 2-for-3, with a walk, a home run, three runs, and one RBI; became the second Oriole in club history to hit a home run in his first major league game (also Larry Haney, July 27, 1966 vs. Cleveland)...played for championship winning Surprise in the Arizona Fall League, going 1-for-3 with a run scored in the championship game...named the Orioles fifth best overall prospect by Baseball Prospectus (82) and ESPN.com (86).
- 2012: Spent the entire season with Double-A Bowie (Baltimore)...led team in home runs (14) and at-bats (485)...ranked second in games played (124), hits (119), runs (68), and total bases (187)...ranked third in doubles (24) and RBI (56)...named the third-best prospect in the Orioles organization after the season by Baseball America...named best power hitter and best infield arm in the Orioles system by Baseball America.
- 2011: Named the Orioles Brooks Robinson Minor League Player of the Year for his time in Single-A Delmarva and Single-A Advanced Frederick (Baltimore)...named the third-best Orioles prospect and No. 82 overall prospect in baseball after the season by Baseball America...hit a combined .290 with 13 home runs, 71 RBI, and a .781 OPS in 128 games...named the Orioles Minor League Player of the Month for August, the Carolina League Player of the Week August 8-14, and was selected to play in the Futures Game in Arizona as the Orioles representative on the World Team... in the Carolina League playoffs, went 11-for-35 (.314).
- 2010: Led the GCL Orioles with three home runs and was second with 16 RBI despite playing just 17 games with the club...split season between GCL, Rookie-Level Bluefield and Single-A Frederick, combining to hit .290 (62-for-214) with 18 doubles, five home runs and 35 RBI in 62 games... named 10th-best prospect in the Orioles organization by Baseball America following the season.

2009: Spent first professional season with DSL Orioles, leading the club in games (68) and RBI (35), and third in stolen bases (11).

PROFESSIONAL: Signed by the Orioles as an undrafted free agent August 20, 2008; signed by Orioles scout Ernst Meyer,

			20000			SCH	00P'S	PLAY	ING I	RECOR	D								
YEAR	CLUB	AVG	G	AB	R	Н	2B	3B	HR	RBI	SH	SF	НВ	BB	SO	SB	CS	OBP	OPS
2009	GCL Orioles	.239	68	247	28	59	7	3	0	35	6	1	6	24	39	11	3	.320	.612
2010	Frederick	.238	6	21	5	5	3	0	0	3	0	0	0	1	4	0	0	.273	.654
	Bluefield	.316	39	133	16	42	11	1	2	16	3	0	0	12	14	1	1	.372	.831
	GCL Orioles	.250	17	60	11	15	4	0	3	16	0	2	1	7	7	0	0	.329	.795
2011	Frederick	.271	77	299	37	81	12	2	5	37	4	0	4	22	44	6	3	.329	.704
	Delmarva	.316	51	212	45	67	12	3	8	34	1	3	2	20	32	6	4	.376	.890
2012	Bowie	.245	124	485	68	119	24	1	14	56	- 6	5	9	50	103	5	3	.324	.710
2013	Norfolk	.256	70	270	30	69	11	0	9	34	0	1	5	13	55	1	2	.301	.697
	Aberdeen	.571	3	14	3	8	1	0	2	9	0	0	0	1	1	0	1	.600	1.671
	GCL Orioles	.360	8	25	9	9	2	0	3	9	0	1	0	6	6	0	0	.469	1.269
	BALTIMORE	.286	5	14	5	4	0	0	1	1	0	0	0	1	2	0	0	.333	.833
2014	BALTIMORE	.209	137	455	48	95	18	0	16	45	5	0	8	13	122	2	0	.244	.598
2015	Bowie	.240	7	25	3	6	2	0	3	6	0	0	0	1	6	0	0	.269	.949
	Frederick	.333	2	9	2	3	0	0	- 1	1	0	0	0	0	3	0	0	.333	1.000
	BALTIMORE	.279	86	305	34	85	17	0	15	39	1	2	4	9	79	2	0	.306	.788
2016	BALTIMORE	.267	162	615	82	164	38	1	25	82	0	3	8	21	137	1	2	.298	.752
2017	BALTIMORE	.293	160	622	92	182	35	0	32	105	0	7	11	35	142	1	0	.338	.841
2018	Norfolk	.125	2	8	0	1	0	0	0	0	0	0	0	0	5	0	0	.125	.250
	Bowie	.000	1	2	0	0	0	0	0	0	0	0	0	0	1	0	0	.000	.000
	Frederick	.333	1	3	0	1	0	0	0	2	0	0	0	1	0	0	0	.500	.833
	BALTIMORE	.244	85	349	45	85	18	- 1	17	40	- 1	2	3	12	74	0	- 1	.273	.720
	MILWAUKEE	.202	46	124	16	25	4	0	4	21	0	2	1	7	41	1	0	.246	.577
Minor	League Totals	.268	476	1813	257	485	89	10	50	258	20	13	27	158	320	30	17	.333	.744
Ameri	can League Totals	.261	635	2360	306	615	126	2	106	312	7	14	34	91	556	6	3	.296	.747
Nation	nal League Totals	.202	46	124	16	25	4	0	4	21	0	2	- 1	7	41	-1	0	.246	.577
Major	League Totals	.258	681	2484	322	640	130	2	110	333	7	16	35	98	597	7	3	.294	.738

					S	CHOO	IP'S V	VILD I	CARD	REC	JRD								
YEAR	OPPONENT	AVG	G	AB	R	H.	2B	3B	HR	RBI	SH	SF	HBP	BB	SO	SB	CS	OBP	OPS
2016	Toronto	.000	1	4	0	0	0	0	0	0	0	0	0	0	1	0	0	.000	.000

					SCH	OOP'S	B DIVI	SION	SERI	ES RI	CORE								
YEAR	OPPONENT	AVG	G	AB	R	Н	2B	3B	HR	RBI	SH	SF	HBP	BB	SO	SB	CS	OBP	OPS
2018	Colorado	.000	2	2	0	0	0	0	0	0	0	0	0	0	1	0	0	.000	.000

				SC	HOOP	'S LE	AGUE	CHA	MPIO	NSHII	REC	ORD							
YEAR	OPPONENT	AVG	G	AB	R	Н	2B	3B	HR	RBI	SH	SF	HBP	BB	SO	SB	CS	OBP	OPS
2014	Kansas City	.091	4	-11	1	1	0	-0	0	0	0	0	0	2	3	1	0	.231	.091
2018	Los Angeles-NL	.000	2	6	0	0	0	0	0	0	0	0	0	0	2	0	0	.000	.000
Leagu	e Chamnionshin Totals	059	6	17	1	- 1	n	n	n	n	n	n	n	2	- 5	1	n	158	217

		SC	HOOP'S CARE	ER FIELDING I	RECORD			
POSITION	PCT	G	PO	A	E	TC	DP	PB
Second Base	.982	648	1150	1799	53	3002	484	_
Shortstop	,982	22	15	39	1	55	8	_00 _00
Third Base	.902	17	13	24	4	41	0	_
Totals	.983	656	1140	1801	51	3082	475	<u></u> 1

					SCH	OOP'S	S ALL	-STA	R GA	ME RI	CORI								
YEAR	HOST	AVG	G	AB	R	Н	2B	3B	HR	RBI	SH	SF	HBP	BB	SO	SB	CS	OBP	OPS
2017	Miami	1.000	1	1	1	1	1	0	0	0	0	0	0	0	0	0	0	1.000	1.000

				SCH	OOP'S	WO	LD B	ASEB	ALL	CLAS	SIC R	ECO)	D						
YEAR	CLUB	AVG	G	AB	R	Н	2B	3B	HR	RBI	SH	SF	HBP	BB	SO	SB	CS	OBP	OPS
2009	Netherlands	.048	6	21	2	- 1	0	0	0	1	0	0	0		7	0	0	.087	.135
2013	Netherlands	.214	8	28	3	6	1	0	2	6	0	0	0		8	0	0	.313	.777
2017	Netherlands	.222	7	27	4	6	0	0	1	5	0	0	0		5	0	0	.300	.633
WBC 1	otals	.171	21	76	9	13	1	0	3	12	0	0	0		20	0	0		0.04





RIGHT-HANDED PITCHER

H/W: 6-3/195 B/T: R/R Opening Day Age: 24 Born: 10/7/1994 in Houston, TX Resides: Tomball, TX Acquired: 1st round (4th overall), 2013 MLB Draft M.L. Service: 50 days Options Used: 0 of 3 Contract Status: Signed thru 2019

PERSONAL: Kohl Robert Stewart...Twitter: @KohlStewart1...Instagram: @kohlstewart1...born in Houston, TX...attended St. Pius X High School in Houston, TX...was recruited to pitch and and play quarterback at Texas A&M...highly recruited college football prospect threw for 2,560 yards and 28 touchdowns his senior year of high school...was named Texas All-Region First-Team in 2013 and Rawlings All-American...named Gatorade's 2013 Texas High School Player of the Year after going 5-1, 0.18 ERA while hitting 10 home runs...participated in 2018-19 Twins Winter Caravan...is a Type 1 Diabetic and plans to start a foundation to support those with that particular disease.

2018-

- * Started the season with Double-A Chattanooga, was 3-4, 4.76 ERA (68.0 IP, 36 ER) in 14 starts.
- Named Twins minor league Pitcher of the Week April 8-14, winning his only start of the week, allowing one run on three hits with nine strikeouts over 5.0 innings.
- Promoted to Triple-A Rochester on June 24.
- Named Twins minor league Pitcher of the Week again July 15-21, went 0-2 over two starts after allowing two runs on 10 hits and four walks with 10 strikeouts over 12.0 innings.
- Contract selected by Twins on August 12 and made his major league debut at Detroit, suffering the loss after allowing three runs on eight
 hits and one walk with a strikeout over 4.1 innings.
- Made four starts for Twins before transitioning into a primary pitcher role...earned first major league win on September 11 vs. New York-AL after allowing three runs on two hits and five strikeouts over 3.1 innings.
- As a starter with Twins went 0-1, 6.61 ERA (16.1 IP, 12 ER) over four starts; as a Primary Pitcher went 2-0, 1.33 ERA (14.1 IP, 3 ER) in four appearances.
- Combined to go 5-8, 4.27 (145.1 IP, 69 ER) with 51 walks and 125 strikeouts in 29 games (23 starts) between Minnesota, Rochester and Chattanooga.

2017: Went 5-6 with a 4.09 ERA (77.0 IP, 35 ER) in 16 starts for Double-A Chattanooga...made one start for Triple-A Rochester on August 18, earning the win while throwing 5.0 innings allowing four runs on seven hits..spent two stints on disabled list, May 8-June 29 and August 22-end of the season. both times with left knee tendinitis.

2016: Split time between Single-A Ft. Myers and Double-A Chattanooga...combined to go 12-8, 2.88 ERA (143.2 IP, 46 ER) between two levels... began season with Fort Myers before being transferred to Chattanooga May 31...placed on 7-day disabled list August 27 to September 3 with right biceps tendinitis (retro to August 26)...8-4, 2.58 ERA (73.1 IP, 21 ER) in second half...named Midseason All-Star for Single A-Ft. Meyers... named seventh best prospect in Twins organization by Baseball America following the season.

2015: Spent entire season in the Single-A Ft. Myers starting rotation...placed on the disabled list April 22 with right elbow inflammation; reinstated May 11...tossed first career complete game with a 7.0 inning outing, allowing two runs on six hits, no walks and two strikeouts August 18...in his final five starts went 3-1, 1.95 ERA (32.1 IP, 7 ER) with 10 walks and 19 strikeouts...finished the season with the eighth lowest ERA in the Florida State League and the most innings among Miracle pitchers...rated as the eighth best prospect in the Twins system by Baseball America following the season.

2014: Spent the entire season with Single-A Cedar Rapids...selected to the Midwest League Mid-Season All-Star team...placed on the 7-day disabled list with a right shoulder impingement July 25; activated August 13...in his second start back, pulled in the second inning as a precaution, August 19...finished the season on the DL...allowed two runs or less in 17 of his 19 starts...went 3-4, 1.81 ERA (38.1 IP, 12 ER) in 13 night starts compared to a 0-1, 4.28 ERA (27.1 IP, 13 ER) during the day...named Midseason All-Star by Cedar Rapids...rated as the best pitching prospect in the Midwest League by Baseball America's Best Tools survey and as the fourth best prospect in the Twins organization entering 2015 by the same publication...ranked the 36th best prospect in baseball by MLB.com entering 2015.

2013: Began his first professional season with the GCL Twins where he made three starts and three relief appearances...did not allow more than one earned run in any appearance...transferred to Rookie Elizabethton August 17 and made one start for the E-Twins.

PROFESSIONAL: Selected by Minnesota in the first round (4th overall) in the 2013 First-Year Player Draft...signed by Greg Runser.

		STE	WART'S CARI	ER FIELDIN	G RECORD			
POSITION	PCT	G	PO	Α	E	TC	DP	PB
Pitcher	1.000	8	2	7	0	9	0	

CAREER HIGHS

IP: 6.0, 2x, last 9/25/18 vs. DET SO: 6, 8/23/18 vs. OAK Walks: 5, 9/11/18 vs. NYY

CG: - -

Low-Hit CG: - - Win-Streak: 2, 9/11-17/18



						HAV	ART'	S PI	TCHINE	REC	ORD								
YEAR	CLUB	W-L	ERA	G	GS	CG	SH	SV	IP	Н	R	ER	HR	НВ	BB	SO	WP	K/9	BAA
2013	GCL Twins	0-0	1.69	6	3	0	0	0	16.0	12	7	3	0	1	3	16	1	9.0	.188
	Elizabethton	0-0	0.00	1	1	0	0	0	4.0	1	0	0	0	1	1	8	0	18.0	.077
2014	Cedar Rapids	3-5	2.59	19	19	0	0	0	87.0	75	36	25	4	7	24	62	6	6.4	.233
2015	Ft. Myers	7-8	3.20	22	22	1	0	0	129.1	134	63	46	2	6	45	71	12	4.9	.273
2016	Ft. Myers	3-2	2.61	9	9	0	0	0	51.2	39	19	15	2	2	19	44	2	7.7	.207
	Chattanooga	9-6	3.03	16	16	1	0	0	92.0	91	40	31	4	6	44	47	6	4.6	.265
2017	Chattanooga	5-6	4.09	16	16	0	0	0	77.0	72	41	35	4	4	45	52	13	6.1	.253
	Rochester	1-0	7.20	1	1	0	0	0	5.0	7	4	4	1	1	- 1	5	1	9.0	.333
2018	Chattanooga	3-4	4.76	14	14	0	0	0	68.0	84	41	36	3	5	21	71	9	9.4	.301
	Rochester	0-3	3.98	7	5	0	0	0	40.2	45	19	18	4	2	12	30	1	6.6	.300
	MINNESOTA	2-1	3.68	8	4	0	0	0	36.2	34	16	15	- 1	3	18	24	4	5.9	.246
Minor	League Totals	31-34	3.36	111	106	2	0	0	570.2	560	270	213	24	35	215	406	51	6.4	.260
Major	League Totals	2-1	3.68	8	4	0	0	0	36.2	34	16	15	- 1	3	18	24	4	5.9	.246

BASEBALL AMERICA'S TOP 10 PROSPECTS

TWINS TOP 10 PROSPECTS FROM 2003-2019

2003

- Joe Mauer, C Justin Morneau, IF Michael Cuddyer, OF
- Michael Restovich, OF Denard Span, OF Scott Tyler, RHP J.D. Durbin, RHP
- Jason Kubel, OF Lew Ford, OF 10. Adam Johnson, RHP

2007

- 1. Matt Garza, RHP Glen Perkins, LHP
- Kevin Slowey, RHP Chris Parmelee, OF Anthony Swarzak, RHP
- 6. Pat Neshek, RHP Alexi Casilla IF
- 8. Joe Benson, OF 9. Paul Kelly, IF 10. J.D. Durbin, RHP

- Kyle Gibson, RHP Aaron Hicks, OF Miguel Sanó, IF
- Joe Benson, OF Ben Revere, OF
- Liam Hendriks, RHP Alex Wimmers, RHP
- Adrian Salcedo, RHP Oswaldo Arcia, OF 10. Carlos Gutierrez, RHP

2015

- Byron Buxton, OF Miguel Sanó, IF José Berríos, RHP
- Kohl Stewart, RHP Alex Meyer, RHP
- Nick Gordon, IF
- Nick Burdi, RHP
- Jorge Polanco, IF Trevor May, RHP
- 10. Eddie Rosario, OF

- Royce Lewis, SS
- Alex Kirilloff, OF
- Brusdar Graterol, RHP
- Wander Javier, IF Trevor Larnach, OF
- 6. Brent Rooker, OF
- Jhoan Duran, RHP Blayne Enlow, RHP
- Rvan Jeffers, C
- 10. Yunior Severino. IF

2004

- Joe Mauer, C Justin Morneau, IF
- Matt Moses, IF J.D. Durbin, RHP Jesse Crain, RHP
- Jason Bartlett, SS Denard Span, OF
- Jason Kubel, OF **Grant Balfour, RHP** 10. Michael Restovich, OF

2008

- Nick Blackburn, RHP Joe Benson, OF
- Wilson Ramos. C Tyler Robertson, LHP
- Anthony Swarzak, RHP Ben Revere, OF 7 Jason Pridie, OF
- **Brian Duensing, LHP** Jeff Manship, RHP 10. Trevor Plouffe. IF

- Miguel Sanó, IF Joe Benson, OF Eddie Rosario, 2B/OF
- Aaron Hicks, OF Oswaldo Arcia, OF
- Levi Michael, IF Liam Hendriks, RHP
- Kyle Gibson, RHP Chris Parmelee, 1B/OF
- 10. Brian Dozier, IF

2016

- 1. Byron Buxton, OF
- José Berríos, RHP Max Kepler, OF/1B Nick Gordon, IF
- Tyler Jay, LHP Jorge Polanco, IF
- Byung Ho Park, 1B/DH
- Kohl Stewart, RHP Stephen Gonsalves, LHP
- 10. Nick Burdi, RHP

- Joe Mauer, C Jason Kubel, OF Jesse Crain, RHP
- J.D. Durbin, RHP Francisco Liriano, LHP
- Kyle Waldrop, RHP
- Anthony Swarzak, RHP Matt Moses, IF
- Jason Bartlett, SS 10. Scott Baker, RHP

2009

- 1. Aaron Hicks, OF 2 Ben Revere, OF
- Wilson Ramos, C 2 4. José Mijares, LHP
- Danny Valencia, IF 5
- 6. Anthony Swarzak, RHP 7. Shooter Hunt, RHP 8. Kevin Mulvey, RHP
- 9. Carlos Gutierrez, RHP

10. Angel Morales, OF

- Miguel Sanó, IF
- Byron Buxton, OF Oswaldo Arcia, OF
- Kyle Gibson, RHP Aaron Hicks, OF
- José Berríos, RHP Eddie Rosario, 2B/OF
- Max Kepler, OF
- 9. Danny Santana, IF 10. Luke Bard, RHP

- 1. Nick Gordon, IF Stephen Gonsalves, LHP
- Alex Kirilloff, OF/1B Fernando Romero, RHP
- Tyler Jay, LHP Adalberto Mejía, LHP
- Kohl Stewart, RHP
- Felix Jorge, RHP 9. Daniel Palka, OF
- 10. Travis Blankenhorn, 3B/2B

- Francisco Liriano, LHP
- Jason Kubel, OF Matt Moses, IF
- Glen Perkins, LHP
- Anthony Swarzak, RHP
- Denard Span, OF
- Matt Garza, RHP
- Jay Rainville, RHP
- Trevor Plouffe, IF 10. Kyle Waldrop, RHP

2010

- Aaron Hicks, OF Wilson Ramos, C
- 2. 3. Kyle Gibson, RHP
- Miguel Sanó, IF 4.
- 5 Ben Revere, OF Danny Valencia, IF 6.
- Carlos Gutierrez, RHP Angel Morales, OF
- 8.
- 9. David Bromberg, RHP 10. Max Kepler. 0F

- Byron Buxton, OF
- Miguel Sanó, IF
- Alex Meyer, RHP
- Kohl Stewart, RHP José Berríos, RHP
- Eddie Rosario, IF
- Lewis Thorpe, LHP 8. Trevor May, RHP
- Danny Santana, IF 10. Jorge Polanco, IF

2018

- Royce Lewis, IF
- Wander Javier, SS Alex Kirilloff, OF/1B
- Stephen Gonsalves, LHP
- Brusdar Graterol, RHP Fernando Romero, RHP
- Brent Rooker, OF Nick Gordon, IF
- Blayne Enlow, RHP 10. Tyler Jay, LHP



CATCHER

H/W: 5-8/220 B/T: S/R Opening Day Age: 27 Born: 6/18/1991 in El Tigre, VZ Resides: El Tigre Anzoategu<u>i, VZ</u> Acquired: Signed as minor league free agent, I/9/19 M.L. Service: I year, 79 days Options Used: 3 of 3 Contract Status: Signed thru 2019

PERSONAL: Name pronounced tow-MAHS tell-eez...Instagram: @tomasjtelis 2018:

- * Spent sixth career spring training with Marlins and third consecutively.
- Made Miami's Opening Day roster, the first of career...appeared in the Marlins opener, going 0-for-1 as a pinch hitter March 29 vs. Chicago-NL.
- Played 23 games for the Marlins in a back-up catcher role to starter J.T. Realmuto; made two starts on the season for Miami, one at designated hitter and one at first base in consecutive games April 16 and 17 at New York-AL.
- * Used by Marlins primarily as pinch hitter, going 2-for-16 (.125) in that role.
- * Designated for release or assignment April 28; outrighted to Triple-A New Orleans.
- # Hit .328 (39-for-119) with five doubles, two triples, two home runs and 21 RBI for the Baby Cakes from July 1 through the end of the season in 34 games.
- Combined to hit .299 (93-for-311) with eight doubles, three triples, four home runs, 48 RBI, 22 walks and a .348 on-base percentage in 99 games between Miami and New Orleans...hit .319 (23-for-72) as right-handed batter and .293 (70-for-239) as left-handed batter.

CAREER HIGHS

Hits: 3, 9/2/17 vs. PHI

RBI: 4, 10/2/16 at WAS

HR: 1, 10/2/16 at WAS

GS: -
SB: -
Hit-Streak: 3, 3x, last 4/15-17/18

WALK-DFF HITS

None

MULTI-HR GAMES

None

2017: Split season between Triple-A New Orleans and Miami...opened year with New Orleans and batted .279 (78-for-280) with 14 doubles, two triples, five home runs, and 31 RBI in 73 games over three stints...named Pacific Coast League All-Star...had three stints with Marlins: May 9-12; June 6-15; and July 25-season...with Miami, set new career highs in games (48), runs (13), hits (25), doubles (5), triples (3), and RBI (9)...posted .272 average (22-for-81) as left-handed hitter, and .130 (3-for-23) as right-handed hitter.

2016: Opened season with Triple-A New Orleans (Miami) batting .370 (34-for-92) over first 26 games (through May 28), with 16 runs scored, seven doubles, one triple, one home runs, and 12 RBI...hit .325 in 12 games in April and .344 in 17 games in May before dropping to .280 in 21 games in June and .292 in 20 games in July...finished minor league season with .321 mark in 21 August games, with season-high 26 hits for the month...had two stints with Miami; called up briefly from July 8-13 before being called up for remainder of season on September 1...in final game of season, on October 2 at Washington, tied career-high with two hits and set new career high with four RBI. Also had first home run of career, a two-run shot off of Max Scherzer in fifth inning.

2015: Opened season in Texas organization with Triple-A Round Rock...made season debut with Texas on July 17 at Houston; appeared in six games for the Rangers before trade along with left-handed pitcher Cody Ege to Miami on July 31, in exchange for right-handed pitcher Sam Dyson... named Pacific Coast League All-Star...appeared in one game with Triple-A New Orleans before being recalled to Miami on August 3 and making Marlins debut that night vs. the Mets...appeared in 17 games with the Marlins, going 4-for-27 (.148).

2014: Began year with Double-A Frisco (Texas); promoted to Round Rock on July 17...his .345 average with Round Rock ranked 10th in Pacific Coast League during his stint with the club, and his 48 hits were tied for third in league in that span (July 18 to August 23)...named Texas League All-Star, and started the game on June 24 in Little Rock at DH for South, before finishing contest behind plate...had contract purchased from Triple-A Round Rock on August 25 and made major league debut that night at Seattle...made start behind plate in that outing, a 2-0 win and combined shutout for Miles Mikolas and Neftali Feliz; became first player to catch a shutout in his ML debut since Pittsburgh's Jason Kendall on Opening Day. April 1. 1996 at Florida...also recorded first ML hit in that eame with an infield single in the seventh inning off Brandon Maurer.

2013: Saw first career action at Double-A level, spending entire season with Frisco (Texas)...led the Texas League in games caught (82), total chances (682), and putouts (608) by a catcher, compiling a .991 fielding percentage...threw out 37-of-115 (32.2%) would-be base stealers, third-highest percentage in TL...batted .315 (29-for-92) with RISP...hit all four of his home runs on the season in June, all while batting left-handed... was a Midseason Texas League All-Star, going 1-for-2 as PH/C in June 25 game at NW Arkansas.

2012: Spent season with High-A Myrtle Beach (Texas), playing 79 games at catcher and 37 as DH...threw out 37-of-102 (36.3%) would-be base stealers, third-best percentage in the Carolina League...batted .283 (46-for-162) with three home runs and 18 RBI over first 42 games and .226 (65-for-88) with one homer and 25 RBI over final 75 games...hit two home runs in season-opener on April 6 vs. Wilmington, and had season-high four hits on August 10 at Frederick.

2011: Spent entire campaign with Single-A Hickory (Texas)...selected to the South Atlantic League All-Star Game, going 0-for-1 for the North squad on June 21 at Delmarva...split time between catcher and DH, starting at catcher for the first time since 2009...threw out 27-of-120 (22.5%) attempted base stealers...batted .362 (47-for-130) with runners in scoring position and .339 (19-for-56) with RISP/2 outs...collected season highs in both hits (4) and RBI (5) on June 3 at Delmarva.

2010: Spent the entire season with the AZL Rangers, tying for the team lead in RBI (35)...was relegated to a full-time designated hitter role after pre-season elbow surgery...hit .375 (21-for-56) with RISP...batted .414 (29-for-70) over last 19 games and had season-high five hits on August 2 vs. AZL Royals.

2009: Split season between AZL Rangers and Single-A Spokane; combined to bat .330 (67-for-203) with four home runs and 30 RBI in 53 games... promoted to Spokane on August 30 and homered in two of last three games.

2008: Spent season with the DSL Rangers, leading team in RBI (36) and hits (70)...selected to the DSL All-Star Game and won MVP honors.

PROFESSIONAL: Originally signed by Texas as a minor league free agent in July 2007; signed by scout Edgar Suarez.

						TI	LIS' F	LAYII	IG RE	CORD									
YEAR	CLUB	AVG	G	AB	R	Н	2B	3B	HR	RBI	SH	SF	HB	BB	SO	SB	CS	OBP	OPS
2008	DSL Rangers	.299	62	234	44	70	14	1	1	36	1	2	4	25	16	10	1	.374	.754
2009	Spokane	.400	7	20	4	8	1	0	2	2	0	0	0	0	4	0	0	.400	1.150
	AZL Rangers	.322	46	183	30	59	11	5	2	28	0	4	1	4	15	8	1	.333	.803
2010	AZL Rangers	.326	37	144	22	47	7	1	2	35	4	3	1	6	16	4	1	.351	.781
2011	Hickory	.297	115	461	67	137	28	0	11	69	5	4	6	18	35	12	6	.329	.759
2012	Myrtle Beach	.247	117	450	45	111	24	1	4	43	7	3	7	17	53	9	2	.283	.614
2013	Frisco	.264	91	348	32	92	19	0	4	43	3	4	4	10	46	8	2	.290	.643
2014	Round Rock	.345	36	139	18	48	7	2	3	17	1	0	1	6	12	1	1	.377	.866
	Frisco	.303	70	267	31	81	16	2	2	33	3	7	1	17	29	7	1	.339	.740
	TEXAS	.250	18	68	7	17	2	0	0	8	- 1	0	1	1	10	0	0	.271	.551
2015	Round Rock	.291	70	282	43	82	15	1	5	25	3	0	1	14	31	1	2	.327	.731
	TEXAS	.182	6	- 11	- 1	2	0	0	0	2	0	0	1	0	- 1	0	0	.250	.432
	New Orleans	.333	13	48	3	16	0	0	0	4	1	1	0	5	6	2	0	.389	.722
	MIAMI	.148	17	27	- 1	4	0	0	0	0	0	0	1	- 1	3	0	0	.207	.355
2016	New Orleans	.310	91	336	46	104	16	3	6	45	1	2	2	27	42	4	2	.362	.791
	MIAMI	.308	10	13	1	4	0	0	- 1	4	0	0	0	0	2	0	0	.308	.846
2017	New Orleans	.279	73	280	39	78	14	2	5	31	2	3	3	18	29	5	0	.326	.722
	MIAMI	.240	48	104	13	25	5	3	0	9	0	1	3	3	10	0	0	.279	.625
2018	New Orleans	.309	76	282	36	87	7	3	4	47	1	1	2	20	30	3	2	.357	.755
	MIAMI	.207	23	29	2	6	- 1	0	0	- 1	0	0	0	2	8	0	0	.258	.499
Minor	League Totals	.294	904	3474	460	1020	179	21	51	458	32	34	33	167	364	74	21	.333	.734
Ameri	can League Totals	.241	24	79	8	19	2	0	0	10	1	0	2	1	11	0	0	.268	.534
Nation	nal League Totals	.225	98	173	17	39	6	3	1	14	0	1	4	6	23	0	0	.266	.578
Major	League Totals	.230	122	252	24	58	8	3	- 1	24	1	- 1	6	7	34	0	0	.267	.565

		1	TELIS' CAREEI	R FIELDING RI	ECORD			
POSITION	PCT	G	PO	A	E	TC	DP	PB
Catcher	.985	41	189	11	3	203	1	- 1
First Base	989	30	169	12	2	183	18	_
Totals	.987	71	358	23	5	386	19	

OUALIFYING NUMBERS

To qualify for the batting championship, a player must have a minimum of 502 plate appearances or 3.1 plate appearances-pernumber of his team's games.

To qualify for the ERA title a pitcher must have at least 162.0 innings pitched.

To qualify for the fielding championship, a player must have the highest percentage at his position and

(1) a catcher must have played in at least 81 games.

(2) an infielder or outfielder must have played in at least 108 games.

(3) a pitcher must have at least 162.0 innings pitched.

LEFT-HANDED PITCHER

H/W: G-I/218 B/T: R/L Opening Day Age: 23 Born: II/23/1995 in Melbourne, AUS Resides: Melbourne, AUS Acquired: Signed as minor league free agent, 7/12/12 M.L. Service: None Options Used: 0 of 3 Contract Status: Signed thru 2019

PERSONAL: Lewis James Thorpe...Twitter: @lewisT18...signed as 16-year-old out of Melbourne, Australia...eight previous Australians have played for the Twins, most recently James Beresford in 2016...to correct his vision, Lewis Thorpe wore an eye patch for two years as a child...in spare time, enjoys playing golf, fishing and bowling...has a three-year old pet Kangaroo named Skippy at his home in Melbourne, Australia.

2018:

- * Was an invite to Twins spring training, the first of his career; optioned to Double-A Chattanooga March 9 where he started his season.
- Set a minor league career-high with 12 strikeouts (7.0 IP) June 21 vs. Biloxi, earning Twins minor league Pitcher of the Week and Southern League Pitcher of the Week honors for period ending July 1...went 1-0, 0.71 ERA (12.2 IP, 1 ER) with two walks and 19 strikeouts in two starts.
- * Named to Southern League Postseason All-Star team while pitching for Chattanooga.
- Pitched for the World Team in the SiriusXM Futures Game at Nationals Park July 15...appeared in relief, allowing four runs on three hits in 0.2 innings pitched.
- Promoted to Triple-A Rochester August 15 where he finished the season, making four starts for the Red Wings.
- e Combined to go 8-7, 3.54 ERA (129.2 IP, 51 ER) with 36 walks and 157 strikeouts in 26 games (25 starts) between Chattanooga and Rochester.
- Recipient of the Jim Rantz Award as Twins minor league Pitcher of the Year...second Twins Australian native to win the award (Liam Hendriks - 2011).

2017: Began season on 7-day disabled list at Single-A Cedar Rapids recovering from "Tommy John" surgery on left elbow; reinstated May 18 and transferred to Single-A Ft. Myers where he began season..promoted to Double-A Chattanooga August 18 to make one start for Lookouts, earning the win August 20 at Tennessee and transferred back to Ft. Myers...posted ERA's per month of 1.38 in May, 1.98 in June, 4.44 in July and 1.88 in August...held right-handed hitters to a .218 batting average for the Miracle and left-handers to a .241 average...led Miracle in strikeouts (84) and ranked fourth in starts (15).

2016: Missed second consecutive season recovering from "Tommy John" surgery on left elbow he had in April of 2015.

2015: Missed entire season recovering from "Tommy John" surgery in April...ranked 13th best prospect in the Twins system by Baseball America following the season.

2014: Spent entire season with Single-A Cedar Rapids...led Kernels starting staff in strikeouts-per-9.0 innings (10.11)...ranked 11th best prospect in the Twins system by Baseball America and 91st best by Baseball Prospectus entering 2015.

2013: Spent first professional season with GCL Twins...led GCL in strikeouts (64)...pitched for Melbourne in the Australian Baseball League following the season...ranked seventh best prospect in the Gulf Coast League and seventh best prospect in the Twins organization by Baseball America... named eighth best prospect in Twins system by both MLB.com and Baseball Prospectus.

PROFESSIONAL: Signed as an undrafted free agent July 12, 2012; signed by Twins scout Howard Norsetter.

						THO	RPE'S	PIT	CHING	RECO	RD								
YEAR	CLUB	W-L	ERA	G	GS	CG	SH	SV	IP	Н	R	ER	HR	НВ	BB	SO	WP	K/9	BAA
2013	GCL Twins	4-1	2.05	12	8	0	0	0	44.0	32	13	10	2	2	- 6	64	3	13.1	.203
2014	Cedar Rapids	3-2	3.52	16	16	0	0	0	71.2	62	37	28	7	5	36	80	8	10.0	.232
2015							D	D NO	T PLAY -	INJUR	D						0100		
2016		DEBLOO					D	D NO	T PLAY -	INJURE	D						TUQ.		
2017	Chattanooga	1-0	6.00	1	1	0	0	0	6.0	5	4	4	2	0	2	7	0	10.5	.217
	Ft. Myers	3-4	2.69	16	15	0	0	0	77.0	62	27	23	3	2	31	84	12	9.8	.225
2018	Chattanooga	8-4	3.58	22	21	0	0	0	108.0	105	57	43	13	1	30	131	12	10.9	.251
	Rochester	0-3	3.32	4	4	0	0	0	21.2	20	11	8	3	0	6	26	2	10.8	.244
Minor	League Totals	19-14	3.18	71	65	0	0	0	328.1	286	149	116	30	10	111	392	37	10.7	.250



INFIELDER

H/W: 5-8/151 B/T: R/R Opening Day Age: 26 Born: 9/2/1992 in Libertador de Barinas, VZ Resides: Libertador de Barinas, VZ Acquired: Signed as free agent, 12/6/18 M.L. Service: 2 years, 139 days Options Used: 2 of 3 Contract Status: Signed thru 2019

PERSONAL: Ronald Alcides Solorsano Torreyes (pronounced tow-RAY-ess)...Instagram: @ronald_torreyes... married to Anarelys and the couple has a son, Moisés.

CAREER HIGHLIGHTS: Minnesota marks his eighth organization: Cincinnati (2010-11), Chicago-NL (2012-13), Houston (2014-15), Toronto (2015), Los Angeles-NL (2016), Los Angeles-AL (2016) and New York-AL (2016-18)...has been part of a trade acquisition six times during professional career and claimed off waivers twice...two full seasons in the major leagues in 2016 & 2017 with New York-AL...made Yankees Opening Day rosters in 2016, 2017 and 2018 including Opening Day shortstop in 2017...ranked by Baseball America as Reds No. 13 prospect in 2012.

2018-

- Began season with New York-AL, his third straight Opening Day roster, all with the Yankees.
- Hit .339 (21-for-62) with six doubles and six RBI in 22 games for the Yankees but struggled to get regular at-bats (Didi Gregorius and Gleyber Torres).
- * Optioned to Triple-A Scranton/Wilkes-Barre May 25.
- Placed on the Temporarily Inactive List on June 27 at S/W-B to deal with a family health issue; reinstated July 23 and had option transferred to Single-A Tampa for four games.
- Promoted back to Scranton/Wilkes-Barre, playing 11 games before being recalled by New York-AL August 13 and spent the rest of season with Yankees
- Finished the season hitting .200 (7-for-35) in 17 games for the Yankees in August and September.
- © Combined to hit .265 (56-for-211) with 10 doubles, 16 RBI and 20 runs scored in 71 games at all three levels combined...at all three stops, combined to play 32 games at second base, 18 at shortstop, 17 at third base, and two in leftfield.

2017: Spent full season with New York-AL, second consecutively...was the Yankees starting shortstop on Opening Day...hit two-run home run-the first homer by a Yankee in 2017 and the second home run of his major league career April 4 at Tampa Bay...recorded first career walk-off hit with a two-out single in the 10th inning June 23 vs. Texas...with Yankees set single-season career-highs in games played (108), runs scored (35), hits (92), doubles (15), homers (3) and RBI (36)...with 43 starts at second base, 26 at shortstop and 16 at third base, was one of five major leaguers to make at least 15 starts at each of those positions in 2017 (also the Mets' Asdrubal Cabrera and Jose Reyes, San Diego's Yangervis Solarte and San Francisco/Boston's Eduardo Núñez)...made postseason debut October 6 vs. Cleveland, pinch running and going 0-for-1 with a strikeout.

2016: Made first career Opening Day roster and spent the entire year at the major league level in his first season with the Yankees...in his first three games as a Yankee, went 6-for-9 with three runs and two RBI...joined Starlin Castro (6 H in first 9 AB) as the first players with at least six hits in their first nin at-bats with the Yankees since Cody Ransom (6 H in first 9 AB) in 2008...made his Yankees debut in April 6 vs. Houston, hitting a pinch-hit, two-run triple in the seventh inning...was defensive replacement at third base for Alex Rodríguez April 12 vs. Tampa Bay, Rodríguez's final game with the Yankees...hit his first career major league home run (off Jered Weaver), collected a career-high three runs in August 19 win at Los Angeles-AL, going 4-for-5 with two RBI.

2015: Began season with Triple-A Oklahoma City (Los Angeles-N)...recalled September 13...made his major league debut September 13 at Arizona, entering as a fifth-inning defensive replacement at second base...collected his first career hit with double off Randall Delgado in the seventh inning...combined to hit .261 (109-for-418) with 60 runs, 18 doubles, three triples, four home runs and 36 RBI in 110 games with Triple-A Fresno, Double-A New Hampshire, Double-A Tulsa and Triple-A Oklahoma City...acquired by Toronto from Houston in exchange for cash considerations on May 15...played in 16 games with New Hampshire...acquired by the Dodgers from the Blue Jays in exchange for cash considerations June 12...designated for assignment by the Dodgers on January 7, 2016...acquired by the Yankees on January 12, 2016 with LHP Tyler Olson from Los Angeles-NL in exchange for INF Rob Segedin and a player to be named later or cash considerations...was designated for assignment on January 15, 2016 when the Yankees claimed OF Lane Adams off waivers from Kansas City...claimed off waivers by Los Angeles-AL on January 25, 2016 and designated for assignment by the Angels on February 1, 2016...was claimed off waivers by the Yankees from the Angels on February 1, 2016.

2014: Began the season as a non-roster invite at Astros spring training and appeared in six games for the major league club, going 1-for-6 with a triple and three RBI...reassigned to minor league camp on March 9...played his entire regular season with Triple A Oklahoma City and led his club in hits (137), triples (5), runs (65), games (126) and at-bats (460)...averaged just one strikeout per 19.96 plate appearances (26 K/519 PA), making him the second-hardest player to strike out in all of the minors (Willians Astudillo, Low-A Lakewood - 23.25 PA/K)...made PCL history by setting a new single-season record in the modern era with 21 sacrifice hits...Alex Cintron (Tucson) had previously owned the record with 20 in 2001...added to the Astros 40-man roster on November 20.

Hits: 4, 3x, last 8/23/17 at DET

RBI: 3, 7/30/17 vs. TB

HR: 1, 4x, last 7/30/17 vs. TB

GS: - -

SB: 2, 7/1/17 at HOU

Hit-Streak: 9, 4/7-27/18

6/23/17 at TEX (1B)

None



2013: Spent entire season at the Double A level, hitting a combined .269 (101-for-375) with 19 doubles, two homers, 37 RBI and a .329 on-base percentage in 103 games between Corpus Christi (38g) and Tennessee (65) of the Cubs organization...acquired by the Astros from the Cubs in exchange for international bonus pool space on July 2, 2013...was one of the three youngest players in the Texas League after joining Corpus Christi.

2012: Played 115 games at Class A Advanced Daytona...entered the year ranked by Baseball America as the Reds No. 13 prospect.

2011: Named Low Single-A All-Star by Baseball America in what was his first full season in the United States...traded from Cincinnati to Chicago-NL along with OF Dave Sappelt and LHP Travis Wood in exchange for LHP Sean Marshall on December 23.

2010: Started his pro career by playing in a combined 91 games with the Rookie VSL Reds (67g), AZL Reds (18g) and Single-A Dayton (6g)...hit .370 (129-for-349) with 12 doubles, five homers, 46 RBI, 25 stolen bases and a .434 OBP between the three stops.

PROFESSIONAL: Originally signed by Cincinnati as a non-drafted free agent February 23, 2010...signed by scout Jose Fuentes...Minnesota marks his eighth organization: Cincinnati (2010-11), Chicago-NL (2012-13), Houston (2014-15), Toronto (2015), Los Angeles-NL (2016), Los Angeles-AL (2016) and New York-AL (2016-18).

						TOR	REYES	' PLA	YING	RECOL	RD O								
YEAR	CLUB	AVG	G	AB	R	H	2B	3B	HR	RBI	SH	SF	НВ	BB	SO	SB	CS	OBP	OPS
2010	Dayton	.240	6	25	3	6	2	1	0	2	0	0	0	0	3	0	0	.240	.640
	AZL Reds	.349	18	83	13	29	7	1	1	11	2	0	3	1	5	2	2	.379	.873
2011	Dayton	.356	67	278	53	99	9	5	3	41	7	1	6	14	19	12	7	.398	.855
2012	Daytona	.264	115	421	62	111	23	. 5	6	47	5	6	10	32	29	13	4	.326	.711
2013	Tennessee	.263	65	224	32	59	13	4	2	25	9	4	6	22	15	4	0	.340	.724
	Corpus Christi	.278	38	151	19	42	6	2	0	12	4	0	1	6	14	1	1	.310	.654
2014	Oklahoma City	.298	126	460	65	137	20	5	2	46	21	3	10	25	26	12	9	.345	.721
2015	Fresno	.200	19	70	7	14	1	0	0	5	1	0	0	1	9	0	1	.211	.426
	Oklahoma City	.306	13	49	10	15	2	- 1	0	3	0	1	1	2	4	0	0	.340	.727
	Tulsa	.293	62	249	39	73	13	2	4	19	1	2	2	20	23	3	3	.348	.758
	New Hampshire	.140	16	50	4	7	2	0	0	9	0	0	0	4	2	2	0	.204	.384
	LOS ANGELES-NL	.333	8	6	1	2	1	0	0	-1	1	0	0	- 1	- 1	0	0	240 379 398 326 340 310 345 211 340 429 305 314 430 267 294 350 308 429	.929
2016	NEW YORK-AL	.258	72	155	20	40	7	4	1	12	1	1	1	10	20	2	- 1	.305	.680
2017	NEW YORK-AL	.292	108	315	35	92	15	1	3	36	5	4	1	- 11	43	2	0	.314	.689
2018	Scranton/Wilkes-Barre	.247	26	97	9	24	3	0	0	8	0	1	1	7	11	0	0	.302	.580
	Tampa	.286	4	14	2	4	0	0	0	1	0	1	0	0	0	0	0	.267	.552
	NEW YORK-AL	.280	41	100	9	28	7	1	0	7	0	0	0	2	16	0	0	.294	.664
Minor League Totals		.296	642	2412	374	714	121	36	22	262	51	23	56	157	171	72	42	.350	.753
American League Totals		.281	221	570	64	160	29	6	4	55	6	5	2	23	79	4	1	.308	.682
Nation	nal League Totals	.333	8	6	- 1	2	1	0	0	(7.1 ₎	1	0	0	1	1	0	0	.429	.929
Major	League Totals	.281	229	576	65	162	30	6	4	56	7	5	2	24	80	4	1	.310	.685

	TORREYES' CAREER FIELDING RECORD														
POSITION	PCT	G	P0	A	SEXE	TC	DP	PB							
Second Base	.993	92	125	159	2	286	33								
Third Base	.968	74	23	128	5	156	12								
Shortstop	.987	60	43	106	2	151	18	-							
Outfield	1.000	3	2	0	0	2	0	_							
Totals	.985	229	193	393	9	595	63								

	TORREYES' DIVISION SERIES RECORD																		
YEAR	OPPONENT	AVG	G	AB	R	H	2B	3B	HR	RBI	SH	SF	HBP	BB	SO	SB	CS	OBP	OPS
2017	Cleveland	.000	1	1	0	0	0	0	0	0	0	0	0	0	1	0	0	.000	.000

	TORREYES' LEAGUE CHAMPIONSHIP RECORD																			
YEAR	OPPONENT		AVG	G	AB	R	Н	2B	3B	HR	RBI	SH	SF	HBP	BB	SO	SB	CS	OBP	OPS
2017	Houston	1000	.000	-1	0	0	0	0	0	0	0	0	0	0	0	0	0	0	.000	.000



LEFT-HANDED PITCHER

H/W: 6-6/228 B/T: L/L Opening Day Age: 25 Born: 9/14/1993 in Riverside, CA Resides: Rancho Cucamonga, CA Acquired: 32nd RD, 2015 MLB Draft M.L. Service: 30 days Options Used: 0 of 3 Contract Status: Signed thru 2019

PERSONAL: Andrew Jude Vasquez (pronounced VAWZ-kez)...Twitter: @The_vasquatch...attended Westmont College (CA) where he went 7-1, 3.06 ERA in his senior season for the Warriors...led the Warriors in strikeouts with 124 and held opponents to a .152 batting average.

2018

- Spent time at three different Twins affiliates and with the big league club...started the year with Single-A Ft. Myers.
- Named a Midseason Florida State League All-Star after going 0-2, 1.38 ERA (32.2 IP, 5 ER) with 13 walks and 37 strikeouts over 19 appearances...allowed more than two earned runs in an outing only once (3 ER on June 6).
- Promoted to Double-A Chattanooga on June 20...did not allow an earned run with the Lookouts through his first five appearances (10.0 IP)...allowed a run in only three of his 17 appearances with Chattanooga, striking out 59 batters over 31.0 innings with a 0.81 WHIP.
- CAREER HIGHS

 IP: 1.0, 3x, last 9/30/18 vs. CWS

 S0: 3, 9/30/18 vs. CWS

 Walks: 1, 2x, last 9/28/18 vs. CWS

 CG: -
 Low-Hit CG: -
 Win-Streak: 1, 9/30



- Promoted again to Triple-A Rochester on August 23...allowed a run in his first appearance on August 23 vs. Pawtucket, did not allow an earned run in his final three appearances.
- Contract selected by the Twins on September 1, made his big league debut September 1 vs. Texas...allowed one unearned run on one hit
 in 0.2 innings.
- * Earned first major league win September 30 vs. Chicago-AL, pitching 1.0 scoreless innings of relief.

2017: Split time between Single-A Cedar Rapids and Single-A Ft. Myers...began season with Cedar Rapids...transferred to Ft. Myers June 1...with Cedar Rapids went 1-0 with 1.61 ERA (22.1 IP, 4 ER) in 14 relief appearances...after promotion to Ft. Myers went 3-1-2 with a 1.51 ERA (35.2 IP, 6 ER) in 23 relief appearances...with Miracle did not allow an earned run in 20 of his 23 appearances...through the 2017 season had not allowed a home run in any professional appearance.

2016: Split time between Rookie Elizabethton and Single-A Ft. Myers...combined to go 3-0, 1.41 ERA (38.1 IP, 6 ER) in 17 appearances between levels...began season at Elizabethton, throwing 9.0 scoreless innings across his first four appearances before giving up a run in the second inning of his final outing...assigned to Cedar Rapids on July 7...did not allow an earned run in his final six regular season outings, spanning 12.2 innings... earned a win in his only postseason appearance, tossing 4.0 one-hit shutout innings September 10 vs. Clinton.

2015: Began professional career with the GCL Twins, making 12 relief appearances...went 0-0 with a 2.92 ERA (12.1 IP, 4 ER)...eight of 12 appearances were scoreless...did not allow a home run in any appearance and walked 15.

PROFESSIONAL: Selected by Minnesota in the 32nd round of the 2015 MLB First-Year Player Draft; signed by scout Taylor Cameron.

	VASQUEZ'S PLAYING RECORD																		
YEAR	CLUB	W-L	ERA	G	GS	CG	SH	SV	IP	Н	R	ER	HR	НВ	BB	SO	WP	K/9	BAA
2015	GCL Twins	0-0	2.92	12	0	0	0	0	12.1	10	10	4	0	4	15	22	7	16.1	.222
2016	Elizabethton	2-0	0.90	4	0	0	0	- 0	10.0	6	2	1	0	2	4	15	1	13.5	.182
	Cedar Rapids	1-0	1.59	13	0	0	0	1	28.1	13	7	5	0	4	12	36	2	11.4	.134
2017	Cedar Rapids	1-0	1.61	14	0	0	0	0	22.1	15	4	4	0	1	10	33	1	13.3	.190
	Ft. Myers	3-1	1.51	23	0	0	0	2	35.2	32	9	6	0	6	11	52	0	13.1	.241
2018	Ft. Myers	0-2	1.38	19	0	0	0	5	33.2	24	8	5	1	1	13	37	2	10.2	.202
	Chattanooga	1-0	2.61	17	1	0	0	0	31.0	21	9	4	1	3	4	59	1	17.1	.196
	Rochester	0-0	1.59	4	0	0	0	1	5.2	5	1	1	0	1	4	12	1	19.1	.217
	MINNESOTA	1-0	5.40	9	0	0	0	0	5.0	5	4	3	0	3	2	7	0	12.6	.238
Minor	League Totals	8-3	1.52	106	1	0	0	9	178.0	126	50	30	2	22	73	266	15	13.4	.198
Major	League Totals	1-0	5.40	9	0	0	0	0	5.0	5	4	3	0	3	2	7	0	12.6	.238

VASQUEZ'S CAREER FIELDING RECORD												
POSITION	PCT	G	P0	A	Ε	TC	DP	PB				
Pitcher	.333	9	0	1	2	3	0					

OUTFIELDER

H/W: 6-1/205 B/T: L/L Opening Day Age: 25 Born: V/V/1994 in Baltimore, MD Resides: Owings Mill, MD Acquired: 9th RD, 2015 MLB Draft M.L. Service: None Options Used: 0 of 3 Contract Status: Signed thru 2019

PERSONAL: LaMonte Aaron Wade, Jr. (pronounced lah-MONT)... Twitter: @WadesWorld6...Instagram: @lamonte.wade...attended St. Paul High School in Brooklandville, MD where he was a four-year letter-winner in baseball and basketball and was named to the 2012 Preseason Under Armour All-American Team and the 2012 Baltimore Sun All-Metro First-Team...attended the University of Maryland...made the transfer from first base to centerfield as a junior in 2015...finished second on the team with a .335 (53-for-158) batting average while his .453 on-base percentage led all Terrapins...stole seven bases, walked 30 times compared to striking out 20 and made just one error in the field...in the 2015 NCAA Tournament, was named the LA Regional Most Outstanding Player after hitting .400 (6-for-15) with two home runs in four games...is an avid ping pong player and practices against a robot.

2018-

- * Was an invite to Twins spring training, the first of his career; reassigned to minor league camp March 18.
- * Began season with Double-A Chattanooga.
- Placed on the 7-day disabled list May 18 with a left shoulder A/C joint sprain; reinstated May 29.
- * Named to Southern League Midseason All-Star team while at Chattanooga.
- Promoted to Triple-A Rochester June 9.
- Named Twins minor league Player of the Week July 7, hitting .304 (7-for-23) with two triples, two home runs, four RBI, two walks and one stolen base in six games for the Red Wings.
- Placed on 7-day disabled list August 3 with a right hamstring strain, returned and played 23 games for the Red Wings to finish the season.
- At both stops combined, played 83 games (80 starts) in leftfield and 24 games (23 starts) in rightfield...recorded 11 assists and committed three errors.
- Combined to hit .257 (109-for-424) with 11 doubles, four triples, 11 home runs, 48 RBI, 54 runs scored, 10 stolen bases and a .360 on-base percentage in 120 games between Chattanooga and Rochester.
- * Added to Twins 40-man roster November 20.

2017: Spent entire season with Double-A Chattanooga...named Twins minor league Player of the Week May 13, hitting .440 (11-for-25) with two doubles, one home run, five RBI and nine walks in eight games for the Lookouts...named Southern League Midseason All-Star...placed on 7-day disabled list with right thumb sprain; reinstated August 11...hit .313 (31-for-99) against left-handed pitching and .286 (93-for-325) against right-handed pitching...played for Surprise in the Arizona Fall League, hitting .238 (15-for-63) with three doubles, one triple, two home runs, eight RBI and a .351 on-base percentage in 19 games...ranked as having the best strike-zone discipline in Twins system by Baseball America, entering 2018.

2016: Split season between Single-A Cedar Rapids and Single-A Ft. Myers, combining to hit. 293 (93-for-317) with eight home runs and 51 RBI in 88 games between two levels...named Midwest League Midseason All-Star after leading the league with a .439 on-base percentage...participated in the Midwest League All-Star Game Home Run Derby...transferred to Ft. Myers June 22 but was inactive until July 1...placed on disabled list August 9 through remainder of season with bruised left hand...named Twins Organizational All-Star by MiLB.com...named 26th-best prospect in Twins organization following the 2016 season by MLB.com...rated as the best athlete in Twins organization by Baseball America following the season.

2015: Began first professional season with Rookie-Elizabethton...named Appalachian League Player of the Week August 10...transferred to Single-A Cedar Rapids September 2 and finished the season playing four games with the Kernels...named to Appy League Postseason All-Star team... finished the season with the third most games (64) and third highest on-base percentage (.428) in the Appy League, as well as fourth most RBI (44) and hits (72) and the ninth highest batting average (.312).

PROFESSIONAL: Drafted by Minnesota in ninth round of 2015 First-Year Player Draft; signed by scout John Wilson.

WADE'S PLAYING RECORD																			
YEAR	CLUB	AVG	G	AB	R	Н	2B	3B	HR	RBI	SH	SF	НВ	BB	SO	SB	CS	OBP	OPS
2015	Elizabethton	.312	64	231	36	72	8	5	9	44	1	3	3	46	34	12	1	.428	.934
	Cedar Rapids	.143	4	14	1	2	0	0	0	1	0	0	- 1	1	2	0	0	.250	.393
2016	Cedar Rapids	.280	56	207	32	58	6	3	4	27	0	5	5	44	27	5	3	.410	.806
	Ft. Myers	.318	32	110	17	35	8	1	4	24	0	3	4	10	17	1	1	.386	.904
2017	Chattanooga	.292	117	424	74	124	22	3	7	67	3	11	5	76	71	9	2	.397	.805
2018	Chattanooga	.298	46	171	30	51	2	1	7	27	0	2	2	26	20	5	2	.393	.837
	Rochester	.229	74	253	24	58	9	3	4	21	0	0	3	38	54	5	1	.337	.673
Minor	League Totals	.284	393	1410	214	400	55	16	35	211	4	24	23	241	225	37	10	.391	.811

GOOD THINGS COME TO THOSE WHO GO.

The millions of people we fly around the world know that those good things are out there, you just have to chase them.





YEAR IN REVIEW



TWINS FINAL STATISTICS - 2018

BATTING: [7TH IN Player	AVG	G	AB	R	Н	2B	3B	HR	RBI	SH	SF	HB	BB	SO	SB	CS	E	OB
Adrianza,E	.251	114	335	42	84	23	1	6	39	4	2	1	24	82	5	1.	9	.30
Astudillo, W	.355	30	93	9	33	4	1	3	21	0	1	1	2	3	0	0	3	.37
Austin, T	.236	35	123	18	29	4	0	9	. 24	0	2	0	11	42	0	1	0	.29
Buxton, B	.156	28	90	8	14	4	0	0	4	1	0	0	3	28	5	0	0	.18
Castro, J	.143	19	63	4	9	3	0	1	3	0	1	1	9	26	0	0	0	.25
Cave, J	.269	91	283	54	76	17	2	13	45	2	3	3	18	102	2	1	4	31
Dozier, B	227	104	410	65	93	21	2	. 16	. 52	0	2	3	46	96	8	3	8	.30
Escobar, E	274	97	368	45	101	37	3	15	63	0	5	2	34	91	1	1	4	33
Field, J	250	21	52	8	13	4	0	3	7	0	1	1	0	14	0	0	0	.25
Forsythe, L	.258	50	178	19	46	6	0	0	14	0	0	3	24	40	1	0	3	35
Garver, M	.268	103	302	38	81	19	2	7	45	1	1	2	29	72	0	0	4	33
Gimenez, C	.276	13	29	6	8	1	0	2	6	0	1	1	3	9	0	0	2	35
Graterol, J	.143	3	7.	2	1	1	0	0	0	0	0	0	1.	0	0	0	0	25
Grossman, R	273	129	396	50	108	27	1	5	48	2	5	2	60	83	0	1	3	36
Kepler, M	.224	156	532	. 80	119	30	4	20	58	0	3	5	71	96	4	5	1	31
LaMarre, R	.263	43	99	7	26	5	0	0	8	0	1	1	8	33	1	1	0	32
Mauer, J	.282	127	486	64	137	27	1	6	48	1	3	2	51	86	0	1	3	35
Morrison, L	.186	95	318	41	59	13	0	15	39	0	1	6	34	80	1	0	3	27
Motter, T	.053	9	19	0	1	0	0	0	1	0	0	0	2	3	1	0	0	14
Petit, G	.246	26 77	61	7	15	2	0	0	3	0	0	0	6	14	3	1	3	31
Polanco, J	.288		302	38	87	18	3	6	42	3	1	2	25	62	7	7	13	.34
Rosario, E	.288	138	559	. 87	161	31	2	24	77	1	2	0	30	104	8	2	9	.32
Sano, M	.199	71	266	32	53	14	0	13	41	0	2	0	31	115	0	0	10	28
Wilson, B	.178	47	135	12	24	8	0	2	16	2	2	0	12	37	0	0	1	.24
MINNESOTA	.250	162	5526	738	1380	318	22	166	704	19	38	37	534	1328	47	27	97	.31
	12 11		25	22	0 1					26	24	5	I				0	
Astudillo, W Belisle, M	0 0	45.00 9.13	25	0	0 0	0	23.2		5	5 26	5 24	2	0	0 10	0 21		0	.62
Berrios, J	12 11	3.84	32	32	2 2	0	192.1		59	83	82	25	13	61	202		0	.22
Busenitz, A	4 1	7.82	23	0	0 0	0	25.1		37	25	22	8	2	14	26		0	33
Curtiss, J	0 1	5.68	8	0	0 0	0	6.1	ļ	8	4	. 4	0	0	4	7		0	.30
De Jong, C	1 1	3.57	4	4	0 0	0	17.2		18	9	7	3	0	6	13		0	26
Drake, O	00	2.21	19	. 0	0 0	0	20.1		12	6	5	2	0	7	22		0	16
Duffey, T	2 2	7.20	19	<u>l</u>	0 0	0	25.0		26	.22	20	6	<u>l</u> .	4	19		0	26
Duke, Z	3 4	3.62	45	0	0 1	0	37.1		14	19	. 15	0	5	15	39		0	28
Garver, M	0 0		1	0	0 0	0	1.0		1	0	0	0	0	0	0		0	25
Gibson, K	10 13		32	.32	0 3	0	196.2			88	79	23	4	79	179	8	0	24
Gimenez, C	0 0		<u>†</u>	0	0 0	0	1.0		6	5	5	2	0	0	I		0	66
Gonsalves, S	22		/	4	0 0	0	24.2		28	.22	. 18	2	I	22	16		0	28
Hale, D	0 0 4 6		1	0	0 0	0	3.0		4	4	4	I	0	4	2		0	33
Hildenberger, T			/3		0 3	/	73.0		5 14	46	9	14			/U		0	26
Hughes, P	00		/	4	0 0	0	12.0		9	9	9	4	I	3	8		0	.29
Kinley, T	0 0		4		0 0	0	3.1		9	9	9	4	0	4	4		0	.47
LaMarre, R Littell. 7	0 0		<u>1</u>	0	0 0	0	20.1		1	17	14	1	Δ		0		0	.33
=:::::::::::::::::::::::::::::::::::::	7 8		20	20	0 0	0	102.1		25	61	58	12	4	62	14		0	
Lynn, L Magill M			20 40	0	0 0	0	56.2)3 	24	24	12	0		100 56		0	.26
Magill, M	3 3	3.20	24	1	0 0	3	25.1		21	9	9	11	<u>)</u> .	23	36		0	.22
May, T	2 (4	<u>1</u>	0 0	3	22.1		17	5	9	4	<u>1</u>	9	13		0	.21
Mejia, A Moya, G	3 1	l 4.71	j	6	0 0	0	36.1		35	19	19	1	4.	13	31	4	0	.24
odorizzi, J	7 10		32	22	0 0	0	164.1			89	82	20	<u>1</u>	70	162		0	24
Pressly, R	1 1	1 3.40	51	0	0 0	0	47.2		16	19	18	40	0	19	69		0	.25
Reed. A	1 6	3.40	55	0	0 0	0	56.0) 6	+0 35	30	20	11	2	15	44	2	0	.29
Rodney, F	3 2		46	0	0 0	25	43.2		12	18	28 15)	19	50	2	0	.24
Rogers, T	1 2	2 2.63	72	0	0 0	2	68.1		12 19	20	20		2	16	75	2	0	.20
MIRELY I	1		/.	11		4	55.2		60	31	29	5 6	4.				0	
Romero, F	3 3		11	.11	0 0	0					29	0 0	/	19	45	/	0	
Romero, F Santana, E	0 1	8.03	5	5	0 0	0	24.2	3	31	22	22	9	/2	9	16	0	0	.27
Romero, F Santana, E Slegers, A		l 8.03 l 5.27	5 4	2	0 0	0	24.2 13.2	2 1	31 17	22 8	22	9 3		9 2	16 6	0		.31
Romero, F		l 8.03 l 5.27 l 3.68	5		0 0		24.2) (3) (3	31	22	22	9	2 1 3	9	16	0	0	

1443.1 1425

775 721

573 1377 59

MINNESOTA

84 4.50 162 162 2 25 37

TWINS FINAL CLUB STATISTICS - 2018

	Н	IOME	RI	OAD	TO.	TALS
AMERICAN LEAGUE	W	į.	W	1	W	- 1
VS. BALTIMORE	4	0	2	1	6	1
VS. BOSTON	2	1	1	3	3	4
VS. NEW YORK	2	1	0	4	2	5
VS. TAMPA BAY	3	1	0	3	3	4
VS. TORONTO	1	2	3	0	4	2
TOTALS VS. EAST	12	5	6	11	18	16
VS. CLEVELAND	5	4	4	6	9	10
VS. CHICAGO	7	3	5	4	12	7
VS. DETROIT	7	3	5	4	12	7
VS. KANSAS CITY	7	2	2	8	9	10
TOTALS VS. CENTRAL	26	12	16	22	42	34
VS. HOUSTON	2	1	0	3	2	4
VS. LOS ANGELES	1	2	2	2	3	4
VS. OAKLAND	1	3	1	2	2	5
VS. SEATTLE	1	2	0	3	1	5
VS. TEXAS	1	2	1	2	2	4
TOTALS VS. WEST	6	10	4	12	10	22
TOTALS VS. A.L.	44	27	26	45	70	72
VS. CHICAGO	0	0	0	3	0	3
VS. CINCINNATI	1	2	0	0	1	2
VS. MILWAUKEE	1	2	0	3	1	5
VS. PITTSBURGH	2	0	1	1	3	1
VS. ST. LOUIS	1	1	2	0	3	1
TOTALS VS. N.L.	5	5	3	7	8	12
OVERALL TOTALS	49	32	29	52	78	84
DOUBLEHEADERS (HOME)	WON 1	LOST 0	SPL	IT 1		
DOUBLEHEADERS (ROAD)	WON 0	LOST 0	SPL	IT 0		
		IOME	RI	OAD	TO.	TALS
	W		W		W	
SHUTOUTS	4	3	3	3	7	6
SHO - INDIVIDUAL	0	0	1	0	1	
EXTRA INNINGS	2	1	3	7	5	8
ONE-RUN DECISIONS	9	4	6	17	15	21
TWO-RUN DECISIONS	14	7	5	10	19	17
VS. LH STARTERS	14	8	7	17	21	25
VS. RH STARTERS	35	24	22	35	57	59
GRASS FIELDS	48	31	26	49	74	80
ARTIFICIAL FIELDS	1	1	3	3	4	4
DAY GAMES	21	11	9	21	30	32
NIGHT GAMES	28	21	20	31	48	52
ATTENDANCE	1.050.107	(OO DATEO)		400 410		
HOME		(80 DATES)		490 AVG		
ROAD	2,188,388	(81 DATES)	27,	017 AVG		

TWINS VS. LEFT-HANDERS - 2018

BATTER	AB	Н	2B	3B	HR	RBI	BB	IBB	CO	AVG	OBP	SLG
Ehire Adrianza	91	24	8	0	0	3	8	1	25	.264	.330	.352
Willians Astudillo	28	10	2	0	1	6	0	0	3	.357	.357	.536
Tyler Austin	36	8	1	0	4	9	4	0	12	.222	.293	.583
Byron Buxton	18	2	0	0	0	0	- 0	0	8	.111	.111	.111
Jake Cave	67	13	2	0	3	13	3	0	29	.194	.239	.358
Jason Castro	5	0	0	0	0	0	2	0	3	.000	.375	.000
Brian Dozier	97	24	6	0	2	6	15	1	23	.247	.351	.371
Eduardo Escobar	113	29	7	0	2	19	14	1	27	.257	.338	.372
Johnny Field	28	29 5	3	0	2	4	0	0	5	.179	.200	.500
Logan Forsythe	57	14	2	0	0	3	9	0	10	.246	.348	.281
Mitch Garver	97	22	5	1	1	- 11	10	2	18	.227	.299	.330
Chris Gimenez	8	1	0	0	0	0	2	0	1	.125	.300	.125
Juan Graterol	3	1	0	0	0	0	0	0	0	.333	.333	.333
	126	41	Q	O	2	16	26	0	27	.325	.438	.444
	147	36	11	0		18	15	0	36	.245	323	.422
Ryan LaMarre	33	10	1			3			10	.303	.323 .333	.333
	130	39				15	10		27	.300	.359	.385
		17		0	4	11	10	0		210	.291	.333
Logan Morrison	78 9		0	0	1		/	0	25	.218 .111	.200	.111
Taylor Motter		1				0	1	0	∠			
Gregorio Petit	.11	2	<u>Z</u>	Ü	<u>U</u>	0	1	0	3	.182	.250	.364
Jorge Polanco	103	24	5	0	3	13	4	0	23	.233	.259	.369
	176	50	9	1	4	16		0	33	.284	.311	.415
Miguel Sano	70	13	1	0	4	10	8	0	30	.186	.263	.371
Bobby Wilson	32	5	2	0	0	1	4	0	9	.156	.250	.219
PITCHER	AB	Н	2B	3B	HR	RBI	BB	SO	BAA	OBP	SLG	OPS
Matt Belisle	52	22	5	0	2	10	5	9	.423	.474	.635	1.108
						10	J	3	.423	.4/4	.000	
	366	78	19	1	13	39	42	110	.213	.304	.377	.681
	366			1 0	13							.681
Jose Berrios	366 38 6	78		1 0 0	13 3 0	39	42	110	.213 .263	.304	.377 .500	.681 .891
Jose Berrios Alan Busenitz John Curtiss	366 38 6	78 10 1		1 0 0	13 3 0	39	42	110	.213 .263 .167	.304 .391 .286	.377 .500 .167	.681 .891 .452
Jose Berrios Alan Busenitz John Curtiss Chase De Jong	366 38 6 30	78		1 0 0 0	13 3 0 0	39	42	110	.213 .263 .167 .200	.304 .391 .286 .333	.377 .500 .167 .233	.681 .891 .452 .567
Jose Berrios Alan Busenitz John Curtiss Chase De Jong Oliver Drake	366 38 6 30 33	78 10 1 6 7		1 0 0 0 0 0	13 3 0 0 1	39	42	110	.213 .263 .167 .200 .212	.304 .391 .286 .333 .278	.377 .500 .167 .233 .333	.681 .891 .452 .567 .611
Jose Berrios Alan Busenitz John Curtiss Chase De Jong Oliver Drake Tyler Duffey	366 38 6 30 33 51	78 10 1 6 7		1 0 0 0 0 0	13 3 0 0 1 2	39	42	110 8 2 6 6	.213 .263 .167 .200 .212 .314	.304 .391 .286 .333 .278 .357	.377 .500 .167 .233 .333 .569	.681 .891 .452 .567 .611
Jose Berrios Alan Busenitz John Curtiss Chase De Jong Oliver Drake Tyler Duffey Zach Duke	366 38 6 30 33 51 59	78 10 1 6 7 16 14		1 0 0 0 0 0 1 1	13 3 0 0 1 2	39	42 8 1 6 3 3 3	110 8 2 6 6 9	.213 .263 .167 .200 .212 .314 .237	304 391 .286 .333 .278 .357 .274	.377 .500 .167 .233 .333 .569	.681 .891 .452 .567 .611 .926
Jose Berrios Alan Busenitz John Curtiss Chase De Jong Oliver Drake Tyler Duffey Zach Duke Kyle Gibson	366 38 6 30 33 51 59 356	78 10 1 6 7 16 14 96		1 0 0 0 0 1 1 2	13 3 0 0 1 2 0 9	39 9 0 1 2 8	42	110 8 2 6 6	213 263 .167 .200 .212 .314 .237 .270	.304 .391 .286 .333 .278 .357 .274	.377 .500 .167 .233 .333 .569 .288 .390	.681 .891 .452 .567 .611 .926 .562 .733
Jose Berrios Alan Busenitz John Curtiss Chase De Jong Oliver Drake Tyler Duffey Zach Duke Kyle Gibson Stephen Gonsalves	366 38 6 30 33 51 59 356	78 10 1 6 7 16 14		1 0 0 0 0 1 1 1 2	13 3 0 0 1 2 0 9	39 9 0 1 2 8	42 8 1 6 3 3 3	110 8 2 6 6 9	213 263 .167 .200 .212 .314 .237 .270 .300	.304 .391 .286 .333 .278 .357 .274 .342 .417	.377 .500 .167 .233 .333 .569 .288 .390 .600	681 891 452 .567 611 .926 .562 .733 1.017
Jose Berrios Alan Busenitz John Curtiss Chase De Jong Oliver Drake Tyler Duffey Zach Duke Kyle Gibson Stephen Gonsalves David Hale	366 38 6 30 33 51 59 356 20 7	78 10 1 6 7 16 14 96 6		1 0 0 0 0 1 1 2 1	13 3 0 0 1 2 0 9 1	39 9 0 1 2 8	42 8 1 6 3 3 3	110 8 2 6 6 9 16 76 2	.213 .263 .167 .200 .212 .314 .237 .270 .300 .143	.304 .391 .286 .333 .278 .357 .274 .342 .417	.377 .500 .167 .233 .333 .569 .288 .390 .600	681 .891 .452 .567 .611 .926 .562 .733 1.017 .740
Jose Berrios Alan Busenitz John Curtiss Chase De Jong Oliver Drake Tyler Duffey Zach Duke Kyle Gibson Stephen Gonsalves David Hale Trevor Hildenberger	366 38 6 30 33 51 59 356 20 7	78 10 1 6 7 16 14 96 6 1		1 0 0 0 0 0 1 1 2 1 0	13 3 0 0 1 2 0 9 1	39 9 0 1 2 8	42 8 1 6 3 3 3	110 8 2 6 6 9	.213 .263 .167 .200 .212 .314 .237 .270 .300 .143 .255	304 391 286 333 278 357 274 342 417 455 328	.377 .500 .167 .233 .333 .569 .288 .390 .600 .286 .482	681 891 452 .567 611 .926 .562 .733 1.017 .740 .810
Jose Berrios Alan Busenitz John Curtiss Chase De Jong Oliver Drake Tyler Duffey Zach Duke Kyle Gibson Stephen Gonsalves David Hale Trevor Hildenberger Phil Hughes	366 38 6 30 33 51 59 356 20 7 110	78 10 1 6 7 16 14 96 6 1 28		1 0 0 0 0 0 1 1 1 2 1 0 2	13 3 0 0 1 2 2 0 9 1 0 5	39 9 0 1 2 8	42 8 1 6 3 3 3	110 8 2 6 6 9 16 76 2	.213 .263 .167 .200 .212 .314 .237 .270 .300 .143 .255 .158	.304 .391 .286 .333 .278 .357 .274 .342 .417 .455 .328 .346	.377 .500 .167 .233 .333 .569 .288 .390 .600 .286 .482 .211	.681 .891 .452 .567 .611 .926 .562 .733 1.017 .740 .810
Jose Berrios Alan Busenitz John Curtiss. Chase De Jong Oliver Drake Tyler Duffey Zach Duke Kyle Gibson Stephen Gonsalves David Hale Trevor Hildenberger Phil Hughes Tyler Kinley	366 38 6 30 33 51 59 356 20 7 110 19	78 10 1 6 7 16 14 96 6 1 28 3		1 0 0 0 0 0 1 1 2 1 0 2 0	13 3 0 0 1 2 0 9 1 0 5 0	39 9 0 1 2 8	42 8 1 6 3 3 3	110 8 2 6 6 9 16 76 2 1 28 5 3	.213 .263 .167 .200 .212 .314 .237 .270 .300 .143 .255 .158 .400	304 391 286 333 278 357 274 342 417 455 328 346 500	.377 .500 .167 .233 .333 .569 .288 .390 .600 .286 .482 .211	681 891 452 567 611 926 .562 .733 1.017 .740 .810 .557
Jose Berrios Alan Busenitz John Curtiss Chase De Jong Oliver Drake Tyler Duffey Zach Duke Kyle Gibson Stephen Gonsalves David Hale Trevor Hildenberger Phil Hughes Tyler Kinley Zack Littell	366 38 6 30 33 51 59 3356 20 7 110 19 10 40	78 10 1 6 7 16 14 96 6 1 28 3 4		1 0 0 0 0 1 1 1 2 1 0 0 2 0 0	13 3 0 0 1 2 0 9 1 0 5 0	39 9 0 1 2 8 5 37 7 1 13 3 5	42 8 1 6 3 3 3 3 3 4 4 4 13 5 2 5	110 8 2 6 9 16 76 2 1 28 5 3 8	213 263 167 200 212 314 237 270 300 143 255 158 400 350	304 391 286 333 378 357 274 342 417 455 328 346 500 435	377 500 167 233 333 569 288 390 600 286 482 211 700 600	681 891 452 567 611 926 .562 .733 1.017 .740 .810 .557 1.200
Jose Berrios Alan Busenitz John Curtiss Chase De Jong Oliver Drake Tyler Duffey Zach Duke Kyle Gibson Stephen Gonsalves David Hale Trevor Hildenberger Phil Hughes Tyler Kinley Zack Littell Lance Lynn	366 38 6 30 30 33 51 59 356 20 7 110 19 10 40	78 10 1 6 7 16 14 96 6 1 28 3 4 14		1 0 0 0 0 0 1 1 1 2 2 1 0 0 0 0 0 0 0 0	13 3 0 0 1 2 0 9 1 0 5 0 1 1 0 1 1 1 1 1 1 1 1 1 1 1 1 1	39 9 0 1 2 8 5 7 7 1 13 3 5 4	42 8 1 6 3 3 3 3 3 4 4 4 13 5 2 5	110 8 2 6 6 9 16 76 2 1 28 5 3 8	213 263 167 200 212 314 237 270 300 143 255 158 400 350 288	304 391 286 333 278 357 274 342 417 455 328 346 500 435	377 500 167 233 333 569 288 390 600 286 482 211 700 660 469	681 891 452 567 611 926 562 733 1.017 740 810 557 1.200 1.035
Jose Berrios Alan Busenitz John Curtiss. Chase De Jong Oliver Drake Tyler Duffey Zach Duke Kyle Gibson Stephen Gonsalves David Hale Trevor Hildenberger Phil Hughes Tyler Kinley Zack Littell Lance Lynn Matt Magill	366 38 6 30 30 33 51 59 356 20 7 110 19 10 40 160 93	78 10 1 6 7 16 14 96 6 1 28 3 4 14 46 24		1 0 0 0 0 1 1 2 1 0 2 0 0 0 1 1 0 0 0 0	13 3 0 0 0 1 1 2 0 9 1 1 0 0 5 0 0 1 1 0 0 9 1 1 0 0 0 9 0 9 0 0 0 0 0	39 9 0 1 2 8 5 37 7 1 13 3 5	42 8 1 6 3 3 3 3 3 4 4 4 13 5 2 5	110 8 2 6 6 9 16 76 2 1 28 5 3 8 8 26 19	213 263 167 200 212 314 237 270 300 143 255 158 400 350 288 258	304 391 286 333 278 357 274 342 417 455 328 346 500 435 378	377 500 167 233 333 569 288 390 600 286 482 211 700 600 469	681 891 452 567 611 926 562 733 1.017 740 810 557 1.200 1.035 870 830
Jose Berrios Alan Busenitz John Curtiss Chase De Jong Oliver Drake Tyler Duffey Zach Duke Kyle Gibson Stephen Gonsalves David Hale Trevor Hildenberger Phil Hughes Tyler Kinley Zack Littell Lance Lynn Matt Magill Trevor May	366 38 6 30 33 33 51 59 356 20 7 110 19 10 40 160 93 41	78 10 1 6 7 16 14 96 6 1 28 3 4 4 14 46 24		1 0 0 0 0 1 1 2 1 2 1 0 0 0 0 0 0 0 0 0	13 3 0 0 1 1 2 0 9 1 1 0 5 0 0 4 1 1 2 0 4 1 1 1 1 1 1 1 1 1 1 1 1 1 1 1 1 1 1	39 9 0 1 2 8 5 7 7 1 13 3 5 4	42 8 1 6 3 3 3 3 3 4 4 4 13 5 2 5	110 8 2 6 6 9 16 76 2 1 28 5 3 8 8 26 19 19 18	213 263 167 200 212 314 237 270 300 143 255 158 400 350 288 258 195	304 391 286 333 278 357 274 417 455 328 346 500 435 401 378 250	377 500 167 233 333 569 288 390 600 286 482 211 700 609 469 452 366	681 891 452 567 611 926 562 733 1 017 740 810 557 1 200 1 035 870 830 616
Jose Berrios Alan Busenitz John Curtiss Chase De Jong Oliver Drake Tyler Duffey Zach Duke Kyle Gibson Stephen Gonsalves David Hale Trevor Hildenberger Phil Hughes Tyler Kinley Zack Littell Lance Lynn Matt Magill Trevor May Adalberto Mejia	366 38 6 30 33 33 51 59 336 20 7 110 19 10 40 160 93 41 17	78 10 1 6 7 16 14 96 6 1 28 3 4 4 14 46 24		1 0 0 0 0 0 1 1 1 2 2 1 0 0 0 0 0 0 0 0	13 3 0 0 1 2 0 9 1 0 5 0 1 1 2 0 9 1 1 0 0 0 0 0 0 0 0 0 0 0 0 0	39 9 0 1 2 8 5 7 7 1 13 3 5 4	42 8 1 6 3 3 3 3 3 4 4 4 13 5 2 5	110 8 2 6 6 9 16 76 2 1 28 5 3 8 8 26 19 19 18	213 263 167 200 212 314 237 270 300 143 255 158 400 350 288 258 195	304 391 286 333 278 357 274 342 417 455 328 346 500 401 378 250 211	377 500 167 233 333 569 288 390 600 286 482 211 700 600 469 452 366 118	
Jose Berrios Alan Busenitz John Curtiss Chase De Jong Oliver Drake Tyler Duffey Zach Duke Kyle Gibson Stephen Gonsalves David Hale Trevor Hildenberger Phil Hughes Tyler Kinley Zack Littell Lance Lynn Matt Magill Trevor May Adalberto Mejia Gabriel Moya	366 38 6 30 33 31 51 59 33 20 7 7 110 19 10 40 160 93 41 17 48	78 10 1 6 7 16 14 96 6 1 28 3 4 4 14 46 24		1 0 0 0 0 0 1 1 1 2 2 0 0 0 0 0 0 0 0 0	13 3 0 0 0 1 2 9 9 1 0 5 0 1 1 0 9 9 1 0 0 1 0 0 0 0 0 0 0 0 0 0 0 0 0	39 9 0 1 2 8 5 37 7 1 13 3 5 4 4 28 14 6 6 1	42 8 1 6 3 3 3 3 3 3 9 4 4 4 4 4 5 5 2 2 2 9 16 6 3 3 3 3 3 3 5 5 6 7 7 8 7 8 9 8 9 1 8 9 1 8 1 8 1 8 1 8 1 8 1 8 1	110 8 8 2 2 6 6 9 9 16 76 2 2 1 1 2 8 5 5 3 8 8 26 19 18 3 12	213 263 167 200 212 314 237 270 300 443 255 158 400 350 288 258 195	304 331 286 333 278 347 347 455 328 346 500 435 401 378 250 211	377 500 167 233 333 569 288 390 600 286 482 211 700 600 469 452 366 118	681 891 452 567 611 926 562 733 1.017 740 810 557 1.200 1.035 870 830 616 328 705
Jose Berrios Alan Busenitz John Curtiss Chase De Jong Oliver Drake Tyler Duffey Zach Duke Kyle Gibson Stephen Gonsalves David Hale Trevor Hildenberger Phil Hughes Tyler Kinley Zack Littell Lance Lynn Matt Magill Trevor May Adalberto Mejia Gabriel Moya Jake Odortzzi	366 38 6 30 33 33 51 59 336 20 7 110 19 10 40 160 93 41 17 48 283	78 10 1 1 6 7 16 14 96 6 1 28 3 4 4 46 24 8 8 2 2 12		1 0 0 0 0 1 1 1 2 1 0 0 0 0 0 1 1 0 0 0 0	13 3 0 0 0 1 2 2 0 0 9 1 1 0 0 0 0 1 1 2 0 0 0 0 0 0 0 0 0 0 0	39 9 0 1 2 8 5 7 7 1 13 3 5 4	42 8 1 1 6 3 3 3 3 3 3 3 9 4 4 13 5 5 2 2 16 3 3 1 1 1 1 1 1 1 1 1 1 1 1 1 1 1 1	110 8 2 2 6 6 9 9 16 76 2 1 28 5 3 8 26 1 1 28 5 3 1 1 28 5 1 1 1 1 1 1 1 1 1 1 1 1 1	213 263 167 200 212 314 237 270 300 143 255 158 400 350 288 258 258 118 250 237	304 391 286 333 278 357 274 342 417 455 328 346 500 435 401 378 250 211 351	377 500 167 233 333 569 288 390 600 286 482 211 700 600 469 452 366 118 354 449	
Jose Berrios Alan Busenitz John Curtiss Chase De Jong Oliver Drake Tyler Duffey Zach Duke Kyle Gibson Stephen Gonsalves David Hale Trevor Hildenberger Phil Hughes Tyler Kinley Zack Littell Lance Lynn Matt Magil Trevor May Adalberto Mejia Gabriel Moya Jake Odorizzi Ryan Pressly	366 6 30 30 33 33 35 59 356 20 7 7 110 19 40 160 93 41 17 48 283 60	78 10 1 6 7 16 14 96 6 1 28 3 4 14 46 24 8 2 12 13		1 0 0 0 0 0 1 1 2 1 1 2 0 0 0 0 1 1 2 0 0 0 0	13 3 0 0 1 2 2 0 9 1 1 0 0 5 5 0 0 1 2 2 9 9 1 1 0 0 0 0 0 0 0 0 0 0 0 0 0 0 0 0	39 9 0 1 2 8 8 5 7 7 7 1 1 3 3 5 5 4 4 6 1 9 9 4 2 8	42 8 8 1 1 6 3 3 3 3 3 3 3 3 3 3 4 4 4 13 5 5 5 5 5 7 7 7 7 7 7 8 9 1 8 1 8 1 8 1 8 1 8 1 8 1 8 1 8 1 8	110 8 2 6 6 9 16 76 2 1 28 5 3 8 8 26 19 19 10 10 10 10 10 10 10 10 10 10	213 263 167 200 212 314 237 270 300 143 255 158 400 288 288 258 195 118 250 237	304 391 286 333 278 357 274 342 417 455 328 346 500 435 401 378 250 211 351 319	377 500 167 233 333 569 288 390 600 286 482 211 700 600 469 452 366 118 354 449	.681 .891. .452 .567 .611 .926 .562 .733 .1.017 .740 .810 .557 .1.200 .1.035 .870 .830 .616 .328 .705 .767
Jose Berrios Alan Busenitz John Curtiss. Chase De Jong Oliver Drake Tyler Duffey Zach Duke Kyle Gibson Stephen Gonsalves David Hale Trevor Hildenberger Phil Hughes Tyler Kinley Zack Littell Lance Lynn Matt Magill Trevor May Adalberto Mejia Gabriel Moya Jake Odorizzi Ryan Pressly	366 38 6 30 30 33 35 51 59 356 20 7 1110 19 10 40 160 93 41 17 48 283 60 86	78 10 1 6 7 16 14 96 6 1 28 3 4 14 46 24 8 2 12 13		1 0 0 0 0 1 1 2 1 2 2 0 0 0 0 0 1 1 0 0 1 0 0 1 0 0 0 0	13 3 0 0 1 1 2 2 0 9 1 1 0 0 9 1 1 0 0 1 1 0 0 0 1 1 0 0 0 0	39 9 0 1 2 8 5 37 7 1 13 3 5 4 4 28 14 6 6 1	42 8 1 6 3 3 3 3 3 3 9 4 4 13 5 5 5 5 2 2 16 3 3 17 7 7 7 19 19 19 19 19 19 19 19 19 19 19 19 19	110 8 2 6 6 9 15 76 2 2 1 28 5 5 3 8 8 19 18 3 18 19 10 10 10 10 10 10 10 10 10 10	213 263 167 200 212 314 237 270 300 143 255 158 400 350 288 195 118 259 237 237 237	304 331 286 333 278 347 342 417 455 328 346 500 435 401 378 250 211 318 319 406	377 500 167 233 333 355 569 288 390 600 286 482 211 700 600 469 452 366 118 354 449 317 570	
Jose Berrios Alan Busenitz John Curtiss Chase De Jong Oliver Drake Tyler Duffey Zach Duke Kyle Gibson Stephen Gonsalves David Hale Trevor Hildenberger Phil Hughes Tyler Kinley Zack Littell Lance Lynn Matt Magil Trevor May Adalberto Mejia Gabriel Moya Jake Odorizzi Ryan Pressly Addison Reed Fernando Rodney	366	78 10 1 6 7 16 14 96 6 1 1 28 3 4 4 14 8 24 8 24 8 24 12 67 13 13 14		1 0 0 0 0 1 1 2 1 0 0 0 0 0 1 1 1 0 0 0 0	13 3 0 0 1 2 0 0 9 1 1 0 0 5 0 1 1 2 0 0 0 1 1 2 0 0 0 0 1 1 0 0 0 0 0 0 0 0 0 0 0 0 1 1 1 1 1 1 1 1 1 1 1 1 1	39 9 0 1 2 8 8 5 7 7 7 1 1 3 3 5 5 4 4 6 1 9 9 4 2 8	42 8 8 1 1 6 3 3 3 3 3 3 3 3 3 3 4 4 4 13 5 5 5 5 5 7 7 7 7 7 7 8 9 1 8 1 8 1 8 1 8 1 8 1 8 1 8 1 8 1 8	110 8 2 6 6 9 16 76 2 1 28 5 3 8 26 19 18 18 26 19 20 10 10 10 10 10 10 10 10 10 1	213 263 167 200 212 314 237 270 300 143 255 158 400 350 288 195 118 259 237 217 337 217 328	304 331 286 333 278 357 274 342 417 455 328 346 401 378 250 211 318 319 406 315	377 500 167 233 333 355 288 390 600 286 482 211 700 600 469 452 366 118 354 449 317 570	
Jose Berrios Alan Busenitz John Curtiss Chase De Jong Oliver Drake Tyler Duffey Zach Duke Kyle Gibson Stephen Gonsalves David Hale Trevor Hildenberger Phil Hughes Tyler Kinley Zack Littell Lance Lynn Matt Magil Trevor May Adalberto Mejia Gabriel Moya Jake Odorizzi Ryan Pressly Addison Reed Fernando Rodney	366 38 6 30 30 33 35 51 59 356 20 7 7 110 19 10 40 166 93 41 17 48 283 66 66 86 77	78 10 1 1 6 7 16 14 96 6 1 28 3 4 14 46 24 8 2 12 12 16 13 29 16 18		1 0 0 0 0 0 1 1 2 2 1 1 0 0 0 0 0 0 1 1 2 2 0 0 0 0	13 3 0 0 0 1 1 2 2 0 9 9 1 1 0 0 5 5 0 0 1 1 2 2 0 0 9 1 1 0 0 0 1 1 1 0 0 0 1 1 1 1 1 1	39 9 0 1 2 8 8 5 7 7 7 1 1 3 3 5 5 4 4 6 1 9 9 4 2 8	42 8 1 6 3 3 3 3 3 3 9 4 4 13 5 5 5 5 2 2 16 3 3 17 7 7 7 19 19 19 19 19 19 19 19 19 19 19 19 19	110 8 2 6 6 9 116 72 1 28 5 3 8 8 26 19 19 18 3 12 6 6 7 2 1 1 2 5 5 5 6 7 8 7 8 7 8 8 8 9 9 1 1 1 1 1 1 1 1 1 1 1 1 1	213 263 167 200 212 314 237 270 300 143 255 158 400 350 258 195 118 250 237 217 337 208	304 391 286 333 278 357 274 342 417 455 328 346 500 435 401 378 250 211 351 319 406 315 406	377 500 167 233 333 3569 288 390 600 286 482 211 700 600 469 452 366 118 354 449 317 570 312	.681 .891 .452 .567 .611 .926 .562 .733 .1.017 .740 .810 .557 .1.200 .1.035 .870 .830 .616 .328 .705 .767 .636 .976 .636 .967 .742 .742 .743 .744 .745 .745 .745 .745 .745 .745 .745
Jose Berrios Alan Busenitz John Curtiss Chase De Jong Oliver Drake Tyler Duffey Zach Duke Kyle Gibson Stephen Gonsalves David Hale Trevor Hildenberger Phil Hughes Tyler Kinley Zack Littell Lance Lynn Matt Magil Trevor May Adalberto Mejia Gabriel Moya Jake Odorizzi Ryan Pressly Addison Reed Fernando Rodney	366	78 10 1 1 6 7 7 16 16 14 96 6 1 28 3 4 14 46 24 21 22 12 67 13 29 16 18		1 0 0 0 0 1 1 2 2 1 0 0 0 0 0 0 0 1 1 2 0 0 0 0	13 3 0 0 1 2 2 0 9 1 1 0 0 9 1 1 1 6 4 4 2 2 0 1 1 1 1 1 1 1 1 1 1 1 1 1	39 9 0 1 2 8 8 5 7 7 7 1 1 3 3 5 5 4 4 6 1 9 9 4 2 8	42 8 1 6 3 3 3 3 3 3 9 4 4 13 5 5 5 5 2 2 16 3 3 17 7 7 7 19 19 19 19 19 19 19 19 19 19 19 19 19	110 8 2 6 6 9 16 76 2 2 1 28 5 5 5 5 3 8 8 26 19 11 28 20 11 28 20 10 10 10 10 10 10 10 10 10 1	213 265 167 200 212 314 237 270 300 143 255 158 400 350 288 195 118 250 237 217 237 228 128 250 237 247 257 268 278 278 278 278 278 278 278 278 278 27	304 331 286 333 278 347 347 417 455 328 346 500 435 401 378 250 211 318 319 406 315 248	377 500 167 233 333 355 569 288 390 286 482 211 700 600 469 452 366 118 354 449 317 570 312	
Jose Berrios Alan Busenitz John Curtiss Chase De Jong Oliver Drake Tyler Duffey Zach Duke Kyle Gibson Stephen Gonsalves David Hale Trevor Hildenberger Phil Hughes Tyler Kinley Zack Littell Lance Lynn Matt Magill Trevor May Adalberto Mejia Gabriel Moya Jake Odorizzi Ryan Pressly Addison Reed Fernando Rodney Taylor Rogers	366 38 6 39 30 33 51 59 20 7 7 110 19 10 40 160 93 41 17 48 86 77 77 100 95 95 96 97 97 98 99 90 90 90 90 90 90 90 90 90	78 10 1 1 6 7 7 16 16 14 96 6 1 28 3 4 14 46 24 21 22 12 67 13 29 16 18		1 0 0 0 0 1 1 2 1 0 0 0 0 0 0 1 1 1 0 0 0 0	13 3 0 0 0 1 2 0 0 9 1 1 0 0 0 0 1 1 2 0 0 0 1 1 0 0 0 0 0 0 0 0 0 0 0 0 0	39 9 0 1 2 8 8 5 37 7 1 1 3 5 4 28 14 6 1 9 42 5 14 8 4 4 4 4 4 4 4 4 4 4 4 4 4	42 8 1 6 3 3 3 3 3 3 9 4 4 13 5 5 5 5 2 2 16 3 3 17 7 7 7 19 19 19 19 19 19 19 19 19 19 19 19 19	110 8 2 6 6 9 16 76 2 1 2 8 2 5 3 8 26 19 19 2 1 2 1 2 3 3 3 4 4 5 6 6 7 6 7 6 7 6 7 8 8 8 8 8 8 8 8 8 8 8 8 8	213 263 167 200 212 314 237 270 300 143 255 158 400 350 288 195 118 259 237 217 208 180 274 267	304 331 286 333 278 357 274 342 417 455 328 346 401 378 250 211 318 319 406 315 248 317 328	377 500 167 233 333 356 288 390 600 286 482 211 700 469 459 452 366 118 354 449 317 570 312 180 493 493 495 597 598 599 599 599 599 599 599 599	
Jose Berrios Alan Busenitz John Curtiss Chase De Jong Oliver Drake Tyler Duffey Zach Duke Kyle Gibson Stephen Gonsalves David Hale Trevor Hildenberger Phil Hughes Tyler Kinley Zack Littell Lance Lynn Matt Magill Trevor May Adalberto Mejia Gabriel Moya Jake Odorizzi Ryan Possyly Addison Reed Fernando Rodney Taylor Rogers	366	78 10 1 1 6 7 7 16 16 14 96 6 1 28 3 4 14 46 24 21 22 12 67 13 29 16 18		1 0 0 0 0 0 1 1 2 2 1 1 0 0 0 0 0 0 1 1 2 2 0 0 0 0	13 3 0 0 1 2 2 0 9 1 1 0 9 1 1 1 6 4 2 0 0 1 1 1 1 1 1 1 1 1 1 1 1 1	39 9 0 1 2 8 8 5 37 7 1 13 3 5 4 4 6 1 9 42 5 14 6 14 6 14 8 8 15 16 16 16 16 16 16 16 16 16 16	42 8 1 6 3 3 3 3 3 3 9 4 4 13 5 5 5 5 2 2 16 3 3 17 7 7 7 19 19 19 19 19 19 19 19 19 19 19 19 19	110 8 2 6 6 9 16 76 2 2 1 28 5 5 5 5 3 8 8 26 19 11 28 20 11 28 20 10 10 10 10 10 10 10 10 10 1	213 265 167 200 212 314 237 270 300 143 255 158 400 350 288 195 118 250 237 217 237 228 128 250 237 247 257 268 278 278 278 278 278 278 278 278 278 27	304 331 286 333 278 347 347 417 455 328 346 500 435 401 378 250 211 318 319 406 315 248	377 500 167 233 333 355 569 288 390 286 482 211 700 600 469 452 366 118 354 449 317 570 312	
Jose Berrios Alan Busenitz John Curtiss Chase De Jong Oliver Drake Tyler Duffey Zach Duke Kyle Gibson Stephen Gonsalves David Hale Trevor Hildenberger Phil Hughes Tyler Kinley Zack Littell Lance Lynn Matt Magill Trevor May Adalberto Mejia Gabriel Moya Jake Odorizzi Ryan Pressly Addison Reed Fernando Rodney Taylor Rogers Fernando Romero Ervin Santana	366 38 6 39 30 33 51 59 20 7 7 110 19 10 40 160 93 41 17 48 86 77 77 100 95 95 96 97 97 98 99 90 90 90 90 90 90 90 90 90	78 10 1 1 6 7 16 14 96 6 1 28 3 4 14 46 24 8 2 12 12 16 13 29 16 18		1 0 0 0 0 0 1 1 2 2 0 0 0 0 0 0 0 0 0 0	13 3 0 0 1 2 0 0 9 1 1 0 0 0 0 1 1 1 2 0 0 0 1 1 1 1 1 1 1 1 1 1 1 1 1	39 9 0 1 2 8 8 5 37 7 1 13 3 5 4 4 6 1 9 42 5 14 6 14 6 14 8 8 15 16 16 16 16 16 16 16 16 16 16	42 8 1 6 3 3 3 3 3 3 9 4 4 13 5 5 5 5 2 2 16 3 3 17 7 7 7 19 19 19 19 19 19 19 19 19 19 19 19 19	110 8 2 6 6 9 16 76 2 1 2 8 2 5 3 8 26 19 19 2 1 2 1 2 3 3 3 4 4 5 6 6 7 6 7 6 7 6 7 8 8 8 8 8 8 8 8 8 8 8 8 8	213 263 167 200 212 314 237 270 300 143 255 158 400 350 288 195 118 259 237 217 208 180 274 267	304 331 286 333 278 357 274 342 417 455 328 346 401 378 250 211 318 319 406 315 248 317 328	377 500 167 233 333 356 288 390 600 286 482 211 700 469 459 452 366 118 354 449 317 570 312 180 493 493 495 597 598 599 599 599 599 599 599 599	

			EXTRA	INNING GAMES (S-	-8]		
DATE	OPPONENT	W/L	INN	RECORD AFTER	WINNING PITCHER	LOSING PITCHER	SAVE
Mar 29	at BAL	15 N D 10	11.0	0-1	Bleier	Rodney	- 1 TO 1 T
Apr 18	CLE	W	16.0	8-5	Busenitz	Tomlin	
Apr 20	at TBR	L 4	10.0	8-6	Colome	Duke	
May 1	TOR	L	10.0	9-16	Clippard	Curtiss	Osuna
May 12	at LAA	W	12.0	17-18	Hildenberger	Ramirez	Rodney
May 26	at SEA	L	12.0	21-26	Bradford	Magill	
May 29	at KCR	L	14.0	22-28	Barlow	Rogers	
Jun 28	at CWS	W	13.0	35-42	Busenitz	Santiago	
Jul 2	at MIL	L	10.0	35-46	Knebel	Littell	
Jul 15	TBR	W	10.0	44-50	Busenitz	Andriese	
Jul 25	at TOR	W	11.0	47-53	Belisle	Petricka	
Jul 27	at BOS	L	10.0	48-54	Thornburg	Belisle	en Henry
Sept. 21	at OAK	L	10.0	71-82	Treinen	Magill	Heal

TWINS VS. RIGHT-HANDERS - 2018

BATTER	AB	Н	2B	3B	HR	RBI	BB	IBB	\$0	AVG	OBP	S
hire Adrianza	244	60	15	1	6	36	16	1	57	.246	.290	3
Illians Astudillo		23 21	2	1	2	15	2	0	0 30	.354	.377	5
yler Austin	87	21	3	0	5	15	7	0	30	.241	.295	.4
yron Buxton	72	12	4	0	0	4	3	0	20	.167	.200	.2
ason Castro	58	9	3	0	1	3	7	0	23	.155	.242	.2
ake Cave	216	62	14	2	10	32	15	2	73	.287	.335	.5
rian Dozier	313	69	15	2	14	46	31	0	73	.220	.293	.4
duardo Escobar	255	72	30	3	13	44	20	5	64	.282	.338	.5
ohnny Field	24	8	1	0	1	3	0	0	α	.333	.333	.5
ogan Forsythe	121	32	Α	0	0	11	15	0	9 30	.264	.360	.2
		59	1.4	1	0	34		0			.352	
Mitch Garver	205	59	14	1	0	34	19		54	288	.332	4
Chris Gimenez			1	0	<u>4</u>	b	.	0	8	.333	.375	6
uan Graterol	4	0	0	0	0	0		0	0	.000	.200	0
Robbie Grossman		67	18	1	3	32	34	0	56	.248	.332	.3
Nax Kepler	385	83	19	4	15	40	56	2	60	.216	.318	4
Ryan LaMarre	66	16	4	0	0	5	6	0	23	.242	.315	3
oe Mauer	356	98	22	1	4	33	41	5	59	.275	.348	.3
ogan Morrison	240	42	7	0	14	28	27	0	55	.175	.271	3
aylor Motter	10	0	0	0	0	1	1	0	1	.000	091	.0
Gregorio Petit	50	13	0	0	0	3	5	0	11	.260	.327	.2
orge Polanco	199	63	13	3	3	29	21	0	39	.317	.387	.4
ddie Rosario	383	111	22	1	20	61	23	5	71	.290	.328	5
	196	40		1	9		23			.204	.288	
Miguel Sano		19	13		9	31 15			85 28		.200	4
Bobby Wilson	103	19	р	U		15	8	U	28	.184	.239	3
PITCHER	AB	н	2B	3B	HR	RBI	BB	SO	BAA	OBP	SLG	0
Natt Belisle	53	18	5 12	0	3 12	15	5	12	.340	.400	.604	1.0
ose Berrios	351	81	12	0	12	38	5 19	92	.231	.282	.368	.6
lan Busenitz	71	27	····· 15 ······	0	5	22	6	18	.380	.438	.690	1.1
ohn Curtiss	20	7		0	0		3	5	.350	.435	.600	1.0
Chase De Jong	38	12		1					.316	.316	.684	1.0
				1				10				
liver Drake	40	5	1	0		4	4	16	.125	.205	.225	4
yler Duffey	49	10 30	3	0	4	9		10	.204	.216	.510	
ach Duke	97	30	2	1	0	9	12	23 103	.309	.409	.351	
(yle Gibson	377	81	18	1	14	37	40		.215	.290	.379	.6
tephen Gonsalve		22	3	0	1	12	18	14	.278	.418	.354	
David Hale	5	3	0	0	1	1	0	1	.600	.600	1.200	1.8
revor Hildenberg	er 175	47	15	0	7	40	13	42	.269	.325	.474	.7
Phil Hughes									.379	.379	.862	1.2
	29	11	2	0	4	6	0	3	.3/9			
	29	11	2 1	0	4	6	0	3 1				16
yler Kinley	9	11 5	1 3	0	4 1	6 2	0 2	3 1	.556	.636	1.000	1.6
yler Kinley 'ack Littell	9 44	11 5 11	2 1 3	0 0 0	1 2	2 10	0 2 6	3 1 6	.556 .250	.636 .370	1.000 .455	.8
yler Kinley 'ack Littell ance Lynn	9 44 239	11 5 11 59	2 1 3 10	0 0 0 1	4 1 2 6	23	0 2 6 33	3 1 6 74	.556 .250 .247	.636 .370 .347	1.000 .455 .372	3.
yler Kinley ack Littell ance Lynn Matt Magill	9 44 239 128	11 5 11 59	2 1 3 10 5	0 0 0 1 1	4 1 2 6 7	23 16	0 2 6 33 7	37	.556 .250 .247 .266	.636 .370 .347 .307	1.000 .455 .372 .484	
yler Kinley 'ack Littell ance Lynn Matt Magill revor May	9 44 239 128 54	11 5 11 59	5 2	0 0 0 1 1	4 1 2 6 7 2	23 16 10	0 2 6 33 7	37	.556 .250 .247 .266 .241	.636 .370 .347 .307 .281	1.000 .455 .372 .484 .389	
yler Kinley ack Littell ance Lynn latt Magill revor May dalberto Mejia	9 44 239 128 54 62	11 5 11 59 34 13	2 1 3 10 5 2	0 0 0 1 1 0	4 1 2 6 7 2 1	23 16 10 4	0 2 6 33 7 2	37 18 10	.556 .250 .247 .266 .241 .242	.636 .370 .347 .307 .281	1.000 .455 .372 .484 .389 .290	
yler Kinley ack Littell ance Lynn latt Magill revor May dalberto Mejia abriel Moya	9 44 239 128 54 62 95	11 5 11 59 34 13 15	5 2	0 0 0 1 1 0 0	4 1 2 6 7 2 1 5	23 16 10 4 15	0 2 6 33 7 2 8	37 18 10 19	.556 .250 .247 .266 .241 .242 .242	.636 .370 .347 .307 .281 .333	1.000 .455 .372 .484 .389 .290 .453	
yler Kinley ack Littell ance Lynn latt Magill revor May dalberto Mejia abriel Moya	9 44 239 128 54 62 95 342	11 5 11 59 34 13 15 23	5 2	0 0 0 1 1 0 0 0	4 1 2 6 7 2 1 5	23 16 10 4 15 35	0 2 6 33 7 2 8 6 40	37 18 10 19 96	.556 .250 .247 .266 .241 .242 .242 .242	.636 .370 .347 .307 .281 .333 .284 .329	1.000 .455 .372 .484 .389 .290 .453 .395	
yler Kinley ack Littell ance Lynn latt Magill revor May dalberto Mejia abriel Moya ake Odorizzi	9 44 239 128 54 62 95	11 5 11 59 34 13 15 23 84 33	5 2	0 0 1 1 0 0 0 0	4 1 2 6 7 2 1 5 10	23 16 10 4 15	0 2 6 33 7 2 8 6 40	37 18 10 19 96 43	.556 .250 .247 .266 .241 .242 .242	.636 .370 .347 .307 .281 .333	1.000 455 .372 .484 .389 .290 .453 .395 .403	
yler Kinley ack Littell ance Lynn latt Magill revor May dalberto Mejia abriel Moya ake Odorizzi yan Pressly	9 44 239 128 54 62 95 342 124	11 5 11 59 34 13 15 23 84 33 36	5 2	0 0 0 1 1 1 0 0 0 2	4 1 2 6 7 2 1 5 10 4	23 16 10 4 15 35		37 18 10 19 96 43	.556 .250 .247 .266 .241 .242 .242 .242 .246	.636 .370 .347 .307 .281 .333 .284 .329 .326	1.000 455 .372 .484 .389 .290 .453 .395 .403	3.
yler Kinley ack Littell ance Lynn latt Magill revor May dalberto Mejia abriel Moya ake Odorizzi yan Pressly ddison Reed	9 44 239 128 54 62 95 342 124	11 5 11 59 34 13 15 23 84 33 36	5 2	0 0 0 1 1 0 0 0 2	4 1 2 6 7 2 1 5 10 4	23 16 10 4 15 35 18		37 18 10 19 96 43 33	.556 .250 .247 .266 .241 .242 .242 .242 .246 .266	.636 .370 .347 .307 .281 .333 .284 .329 .326	1.000 455 .372 .484 .389 .290 .453 .395 .403	3
/ler Kinley ack Littell ance Lynn latt Magill revor May dalberto Mejia abriel Moya ake Odorizzi yan Pressly ddison Reed ernando Rodney	9 44 239 128 54 62 95 342 124 132	11 5 11 59 34 13 15 23 84 33 36 26	5 2 0 5 17 5 4	0 0 0 1 1 0 0 0 2 0	4 1 2 6 7 2 1 5 10 4 6 6 7	23 16 10 4 15 35 18 14		37 18 10 19 96 43 33 23	.556 .250 .247 .266 .241 .242 .242 .246 .266 .273 .283	.636 370 347 307 281 333 284 329 326 302 340	1.000 .455 .372 .484 .389 .290 .453 .395 .403 .470	. (
/ler Kinley ack Littell ance Lynn latt Magill revor May dalberto Mejia abriel Moya ake Odorizzi yan Pressly ddison Reed ermando Rodney aylor Rogers	9 44 239 128 54 62 95 342 124 132 92	11 5 11 59 34 13 15 23 84 33 36 26	5 2	0 0 1 1 1 0 0 0 2 0 2 0	4 1 2 6 7 2 1 5 10 4 6 3 3	23 16 10 4 15 35 18 14 10	10 5 6 8	37 18 10 19 96 43 33 23	.556 .250 .247 .266 .241 .242 .242 .246 .266 .273 .283 .225	.636 .370 .347 .307 .281 .333 .284 .329 .326 .302 .340 .267	1.000 .455 .372 .484 .389 .290 .453 .395 .403 .470 .380 .377	.6 .6 .7 .7
vler Kinley ack Littell ance Lynn latt Magill evor May dalberto Mejia abriel Moya ake Odorizzi yan Pressly ddison Reed ernando Rodney yalor Rogers	9 44 239 128 54 62 95 342 124 132 92 138	11 5 11 59 34 13 15 23 84 33 36 26 31	5 2 0 5 17 5 4	0 0 1 1 1 0 0 0 0 2 2 0 2	4 1 2 6 7 2 1 5 10 4 6 6 3 3 3	23 16 10 4 15 35 18 14		37 18 10 19 96 43 33 23 35 27	.556 .250 .247 .266 .241 .242 .242 .246 .266 .273 .283 .225 .283	636 370 347 307 281 333 284 329 326 302 340 267 376	1.000 .455 .372 .484 .389 .290 .453 .395 .403 .470 .380 .377 .358	.6
yler Kinley ack Littell ance Lynn latt Magill revor May dalberto Mejia iabriel Moya ake Odorizzi yan Pressly ddison Reed ernando Rodney aylor Rogers ernando Romero rvin Santana	9 44 239 128 54 62 95 342 124 132 92 138 120 40	11 5 11 59 34 13 15 23 84 33 36 26 31 34	5 2 0 5 17 5 4	0 0 1 1 0 0 0 0 2 0 2 0 2 0	4 1 2 6 7 2 1 5 10 4 4 3 3 3 1 5	23 16 10 4 15 35 18 14 10	10 5 6 8	37 18 10 19 96 43 33 23	.556 250 247 266 241 242 242 .246 266 273 .283 .225 283 375	636 370 347 307 281 333 284 329 326 302 340 267 376 395	1.000 455 372 484 389 290 453 395 403 470 380 377 358 875	.6
yler Kinley ack Littell ance Lynn latt Magill revor May dalberto Mejia iabriel Moya ake Odorizzi yan Pressly, ddison Reed ernande Rodney aylor Rogers ernando Romero rvin Santana aron Slegers	9 44 239 128 54 62 95 342 124 132 92 138 120 40 34	11 5 11 59 34 13 15 23 84 33 36 26 31 34 15	5 2 0 5 17 5 4	0 0 0 1 1 0 0 0 2 2 0 2 2 0 1	4 1 2 6 7 2 1 1 5 10 4 6 3 3 3 1 5 5	23 16 10 4 15 35 18 14 10	10 5 6 8	37 18 10 19 96 43 33 23 35 27 6	.556 250 247 .266 .241 .242 .242 .246 .266 .273 .283 .225 .283 .375 .353	636 370 347 307 281 333 284 329 302 340 267 376 395 405	1.000 455 372 484 389 290 453 395 403 470 380 377 358 875 618	.8 .7 .7 .6 .6 .7 .7 .7 .7 .7 .7 .7 .7 .7
yler Kinley ack Littell ance Lynn latt Magill revor May dalberto Mejia iabriel Moya ake Odorizzi yan Pressly ddison Reed ernando Rodney aylor Rogers ernando Romero rvin Santana	9 44 239 128 54 62 95 342 124 132 92 138 120 40	11 5 11 59 34 13 15 23 84 33 36 26 31 34	5 2 0 5 17 5 4	0 0 1 1 1 0 0 0 0 2 2 0 2 0 1 1 0 0	4 1 2 6 7 2 1 5 10 4 6 3 3 3 1 5 5	23 16 10 4 15 35 18 14 10	10 5 6 8	37 18 10 19 96 43 33 23 35 27	.556 250 247 266 241 242 242 .246 266 273 .283 .225 283 375	636 370 347 307 281 333 284 329 326 302 340 267 376 395	1.000 455 372 484 389 290 453 395 403 470 380 377 358 875	.6



...that only once in their 58 seasons have the Twins won three games in a row by the same score. They beat Boston on September 3, 1987, 2-1, and followed with 2-1 victories over Milwaukee the next two days, all three of which took place in the Metrodome. The Twins have twice lost three games in a row by the same score. They were 2-1 games, July 21-23, 1967, at California, and 4-3 decisions, May 2-4, 1988, the first two coming at Milwaukee and the third at Baltimore.

TWINS DAY-BY-DAY — 2018

Date	Орр.	Score	W/L	Rcd.	Pos.	GA/ GB	Daily Attendance	Total Home Att.	Date	Winner/Loser/Save
MARC	CH/APRIL (9-15)	of Strings	1000	Bat	tting: .240	(203-for-847)		Pitching: 9-	15-3 5.29 ERA (217.2 IP, 128 ER)
29	at BAL	2-3^	L	0-1	T2nd	-1.0	45,469	antopolico	J	Bleier/Rodney
30	OFF DAY				T2nd	-1.0				
31	at BAL	6-2	W	1-1	T2nd	-1.0	17,763			Gibson/Cashner
1	at BAL	7-0	W	2-1	2nd	-0.5	17,212			Berríos/Gausman
2	at PIT	4-5	L	2-2	T2nd	-0.5	30,186			Taillon/Lynn/Kontos
3	OFF DAY				T1st					
4	at PIT	7-2	W	3-2	T1st		20,690			Rogers/Nova
5	SEA	4-2	W	4-2	1st	+1.0	39,214	39,214	1	Duke/Altavilla/Rodney
6	OFF DAY				1st	+1.0				
7	SEA	4-11	L	4-3	1st	+1.0	18,416	57,630	2	Leake/Berríos
8	SEA				1st	+0.5	Post	poned due to inclen	nent weather, m	ake up scheduled 5/14
9	HOU	0-2	L	4-4	T1st		15,521	73,151	3	Verlander/Rogers/Giles
10	HOU	4-1	W	5-4	T1st		15,500	88,651	4	Odorizzi/Keuchel/Rodney
11	HOU	9-8	W	6-4	T1st		15,438	104,089	5	Rodney/Peacock
12	CWS	4-0	W	7-4	T1st		15,474	119,563	6	Berríos/Giolito
3 -	CWS				1st	+0.5			ment weather, n	nake up scheduled 6/5
14 -	CWS				1st	+0.5				ake up scheduled 9/28
	CWS				1st	+0.5				nake up scheduled 8/20
	OFF DAY				1st	+0.5			,	
	CLE+	1-6	L	7-5	1st	+0.5	19,516	139,079	7	Kluber/Odorizzi
	CLE+	2-1^	W	8-5	1st	+0.5	19,537	158,616	8	Busenitz/Tomlin
	OFF DAY	2.1	**	0.0	1st	+0.5	10,007	100,010		Duscines Iolillii
	at TBR	7-8^	1	8-6	1st	+0.5	9,786			Colome/Duke
	at TBR	1-10	L	8-7	2nd	-0.5	10,106			Snell/Gibson
	at TBR	6-8	Ĺ	8-8	2nd	-1.5	12,515			Colome/Reed
	at NYY	1-14	ì	8-9	2nd	-2.5				Tanaka/Odorizzi
							39,249			Sabathia/Berríos
	at NYY	3-8	L	8-10	3rd	-2.5	39,025			
	at NYY	4-7	Ļ	8-11	3rd	-3.5	39,243			Green/Lynn/Chapman
	at NYY	3-4			3rd	-3.5	40,758	102.010		Betances/Rodney
	CIN	9-15	L	8-13	3rd	-4.5	25,002	183,618	9	Hernandez/Duffey
	CIN	3-1	W	9-13	3rd	-3.5	27,115	210,733	10	Odorizzi/Romano/Rodne
	CIN	2-8		9-14	3rd	-3.5	25,677	236,410	11	Mahle/Berríos
	TOR	5-7	L		3rd	-4.5	16,456	252,866	12	Sanchez/Lynn/Osuna
	(13-15)		100			(226-for-953)				A (258.1 IP, 101 ER)
	TOR	4-7^	L		3rd	-4.5	16,245	269,111	13	Clippard/Curtiss/Osuna
	TOR	4-0		10-16	3rd	-4.5	16,420	285,531	14	Romero/Stroman
	at CWS	5-6	L	10-17	3rd	-5.0	13,260			Jones/Reed
	at CWS	6-4		11-17	3rd	-4.0	15,935			Berríos/Fulmer/Rodney
5	at CWS	8-4	W	12-17	3rd	-3.0	23,765			Lynn/Santiago
	at CWS	5-3	W	13-17	2nd	-2.0	17,424			Duke/Rondón/Rodney
7	at STL	6-0	W	14-17	2nd	-1.5	40,182			Romero/Gant
8	at STL	7-1	W	15-17	2nd	-1.0	39,253			Odorizzi/Martinez
9	OFF DAY				2nd	-1.0				
10	at LAA	4-7	L	15-18	2nd	-1.5	30,127			Alvarez/Berríos/Johnson
1	at LAA	5-4	W	16-18	2nd	-0.5	43,521			Magill/Anderson/Rodney
2	at LAA	5-3^	W	17-18	2nd	-0.5	40,117			Hildenberger/Ramirez/Rodne
13 -	at LAA	1-2	1	17-19	2nd	-1.5	38,029			Parker/Duke
	SEA#	0-1		17-20	2nd	-1.5	16,581	302,112	15	Pazos/Hildenberger/Día:
	STL	4-1		18-20	2nd	-0.5	24,259	326,371	16	Berríos/Cecil/Rodney
	STL	5-7		18-21	2nd	-1.5	25,180	351,551	17	Hicks/Lynn/Norris
	OFF DAY	0,	_	10 21	3rd	-1.5	20,100	001,001		monor Lymorno
	MIL	3-8	- 1	18-22	3rd	-1.5	29,349	380,900	18	Suter/Gibson
	MIL	4-5		18-23	3rd	-2.5	30,182	411,082	19	Hader/Reed
				19-23						Odorizzi/Logan/Rodney
	MIL	3-1			2nd	-1.5 1.0	28,577	439,659 456,820	20	Berríos/Stumpf/Rodney
	DET	4-2		20-23	2nd	-1.0	17,161		21	
	DET	6-0		21-23	2nd	-1.0	25,559	482,820	22	Lynn/Boyd
3	DET	1-4	L	21-24	2nd	-2.0	23,891	506,711	23	Fulmer/Gibson/Greene
					2nd	-2.0				
	OFF DAY			01.05						
25	OFF DAY at SEA	1-2		21-25	2nd	-1.5	19,924			Paxton/Romero/Díaz
25 26	OFF DAY at SEA at SEA	3-4^	l	21-26	2nd 2nd	-2.5	23,986			Bradford/Magill
25 26 27	OFF DAY at SEA at SEA at SEA	3-4^ 1-3	l L	21-26 21-27	2nd 2nd 3rd	-2.5 -3.5	23,986 31,340			Bradford/Magill Leake/Berríos/Colome
25 26 27	OFF DAY at SEA at SEA	3-4^	l L	21-26	2nd 2nd	-2.5	23,986			Bradford/Magill
25 26 27 28	OFF DAY at SEA at SEA at SEA	3-4^ 1-3	L L W	21-26 21-27	2nd 2nd 3rd	-2.5 -3.5	23,986 31,340			Bradford/Magill Leake/Berríos/Colome
25 26 27 28 29	OFF DAY at SEA at SEA at SEA at KC	3-4^ 1-3 8-5	L W L	21-26 21-27 22-27	2nd 2nd 3rd 3rd	-2.5 -3.5 -3.5	23,986 31,340 18,572			Bradford/Magill Leake/Berríos/Colome Lynn/Junis/Rodney

TWINS DAY-BY-DAY — 2018

Date Opp.	Score	W/L	Rcd.	Pos.	GA/ GB	Daily Attendance	Total Home Att.	Date	Winner/Loser/Save
JUNE (13-14)			Batti	ng: .231 (2	06-for-892)		Pitching: 1	3-14-6, 4.46 EF	RA (240.0 IP, 19 ER)
1CLE	7-4	W	23-30	3rd	-5.5	30,171	556,030	25	Berríos/Carrasco/Rodney
2CLE	7-1	W	24-30	3rd	-4.5	23,476	679,506	26	Lynn/Bauer
3CLE	7-5	W	25-30	3rd	-3.5	26,096	705,602	27	Rodney/Allen
4OFF DAY	1			3rd	-3.5				
5CWS##	4-2	W	26-30	3rd	-3.0				Duffey/Jones/Rodney
CWS	3-6	L	26-31	3rd	-4.0	26,261	731,863	28	Giolito/Littell/Soria
6CWS	2-5		26-32	3rd	-5.0	20,393	752,256	29	Santiago/Odorizzi/Soria
7CWS	7-2	W	27-32	3rd	-4.5	21,469	673,284	30	Berríos/Shields
8LAA	2-4		27-33	3rd	-5.5	28,383	701,667	31	Ramirez/Pressly/Parker
9LAA	1-2		27-34	3rd	-5.5	24,061	725,728	32	Skaggs/Gibson/Parker
10LAA	7-5		28-34	3rd	-6.0	28,656	754,384	33	Romero/Tropeano
11OFF DAY				3rd	-6.0	,	,		
12at DET	6-4	W	29-34	2nd	-5.0	20,340			Pressly/Coleman/Rodner
13at DET	2-5		29-35	3rd	-5.0	19,206			Jimenez/Reed/Greene
14at DET	1-3	i		3rd	-6.0	27,573			Fulmer/Lynn/Greene
15at CLE	6-3		30-36	3rd	-5.0	32,637			Gibson/Kluber/Rodney
16at CLE	9-3		31-36	3rd	-4.0	30,282			Magill/Carrasco
17at CLE	1-4		31-37	3rd	-5.5	27,128			Bieber/Odorizzi/Allen
			31-37			27,120			Diebel/Oublizzi/Alleli
18OFF DAY		W	22 27	3rd	-5.5 5.5	28 550	792 024	3/1	Duko/Scott
19BOS	6-2		32-37	3rd	-5.5	28,550	782,934	34	Duke/Scott
20BOS	4-1		33-37	3rd	-5.5	33,153	816,087	35	Lynn/Price
21BOS	2-9		33-38	3rd	-6.0	32,631	848,718	36	Porcello/Gibson
22TEX	1-8		33-39	3rd	-7.0	28,004	876,722	37	Minor/Romero/Chavez
23TEX	6-9		33-40	3rd	-8.0	23,230	899,952	38	Gallardo/Odorizzi/Kela
24TEX	2-0	W	34-40	2nd	-7.5	23,633	923,585	39	Berríos/Colón/Rodney
25OFF DAY				2nd	-7.5				
26at CWS	4-8	L	34-41	2nd	-7.5	16,276			López/Lynn
27at CWS	1-6	L	34-42	2nd	-8.5	19,466			Shields/Gibson
28at CWS	2-1^	W	35-42	2nd	-8.0	21,610			Busenitz/Santiago
29at CHC	6-10	L	35-43	2nd	-8.0	41,492			Montgomery/Berríos/Morro
30at CHC	9-14	L	35-44	2nd	-8.0	40,950			Wilson/Hildenberger
JULY (14-13)			Batti	ng: .265 (2	50-for-942)	5 310 SX	Pitching: 1	4-13-5, 4.87 EF	RA (238.1 IP, 129 ER)
1at CHC	10-11	L	35-45	2nd	-9.0	40,051			Lester/Lynn/Morrow
2at MIL	5-6^	L	35-46	3rd	-10.0	31,353			Knebel/Littell
3at MIL	0-2		35-47	3rd	-11.0	32,375			Guerra/Odorizzi/Knebel
4at MIL	2-3		35-48	3rd	-12.0	36,700			Jeffress/Berríos/Knebel
5BAL	2-5		36-48	2nd	-11.5	23,895	947,480	40	Slegers/Cashner/Rodney
6BAL	6-2		37-48	2nd	-11.5	27,570	975,050	41	Lynn/Bundy
7BAL	5-4		38-48	2nd	-10.5	25,974	1,001,024	42	Gibson/Castro/Rodney
8BAL	10-1		39-48	2nd	-9.5	22,557	1,023,581	43	Odorizzi/Cobb
9KC	3-1		40-48	2nd	-8.5	20,199	1,043,780	44	Berríos/Hill/Rodney
10KC	4-9	Ľ		2nd	-8.5	27,551	1,043,760	45	Flynn/Slegers
11KC	8-5		41-49	2nd	-8.5	26,708		46	Lynn/Sparkman
12TBR							1,098,039		
12TBR	5-1		42-49	2nd	-7.5	25,281	1,123,320	47	Gibson/Snell/Rodney
	11-8		43-49	2nd	-7.5	28,756	1,152,076	48	Hildenberger/Eovaldi
14TBR	6-19		43-50	2nd	-7.5	25,094	1,177,170	49	Schultz/Duke
15TBR	11-7	W	44-50	2nd	-7.5	25,561	1,202,731	50	Busenitz/Andriese
16ALL STA				i Allo					
17ALL STA			AL All -Sta	rs 9 - NL All	-Stars 6				Diaz/Stripling/Happ
18ALL STA									
19ALL STA									
20at KC	5-6		44-51	2nd	-8.5	27,719			Duffy/Gibson
21at KC	2-4	co L	44-52	2nd	-9.5	22,159			Flynn/Lynn/Peralta
22at KC	3-5		44-53	2nd	-9.5	18,107			Keller/Duke/Peralta
23at TOR	8-3	W	45-53	2nd	-8.5	25,405			Mejía/Santos
24at TOR	5-0	W	46-53	2nd	-7.5	31,933			Berríos/Borucki
25at TOR	12-6^		47-53	2nd	-7.5	32,686			Belisle/Petricka
26at BOS	2-1		48-53	2nd	-7.0	37,439			Gibson/Barnes/Rodney
27at BOS	3-4^		48-54	2nd	-8.0	37,273			Thornburg/Belisle
	4-10		48-55	2nd	-8.0	36,798			Porcello/Odorizzi
			48-56	2nd	-9.0	36,785			Eovaldi/Berríos/Kimbrel
	U-3								
29at BOS	0-3 5-4						1 228 987	51	
28at BOS 29at BOS 30CLE 31CLE	0-3 5-4 2-6	W	49-56 49-57	2nd 2nd 2nd	-8.0 -8.0	26,256 25,407	1,228,987 1,254,394	51 52	Rodney/Ramirez Bauer/Gibson

TWINS DAY-BY-DAY - 2018

	300	1010	No. 3		GA/	Daily	Total		
Date Opp.	Score	W/L	Rcd.	Pos.	GB	Attendance	Home Att.	Date	Winner/Loser/Save
AUGUST (14-14)	Bottomio.	1000			.250 (233-for				245.0 IP, 123 ER)
1CLE	0-2	L	49-58	2nd	-9.0	29,261	1,283,655	53	Carrasco/Magill/Hand
2OFF DAY	C 4	W	E0 E0	2nd	-10.0	22.22	1 205 001	E A	Maya/Chunn/Dadnay
3KC 4KC	6-4 8-2	W	50-58 51-58	2nd 2nd	-9.0 -9.0	22,236 27,909	1,305,891	54 55	Moya/Flynn/Rodney Berríos/Smith
5KC	6-5		52-58	2nd	-9.0	25,390	1,333,800 1,359,190	56	Moya/Duffy/Rodney
6at CLE	0-10		52-59	2nd	-10.0	18,620	1,555,150	30	Bauer/Gibson
7at CLE	3-2		53-59	2nd	-9.0	19,921			Mejia/Carrasco/Rodney
8at CLE	2-5		53-60	2nd	-10.0	25,476			Allen/Hildenberger
9at CLE	4-5		53-61	2nd	-11.0	25,942			Miller/Reed
10at DET	3-5		53-62	2nd	-11.0	24,849			Zimmermann/Santana/Greene
11at DET	3-4	W	54-62	2nd	-11.0	26,991			Gibson/Liriano/Hildenberger
12at DET	2-4	L	54-63	2nd	-12.5	30,105			Boyd/Stewart/Greene
13OFF DAY				2nd	-12.5				
14PIT	5-2	W	55-63	2nd	-12.5	28,515	1,387,705	57	Odorizzi/Taillon/Hildenberge
15PIT	6-4	W	56-63	2nd	-12.5	26,191	1,413,896	58	Moya/Santana/Hildenberger
16DET	15-8	W	57-63	2nd	-12.0	25,108	1,439,004	59	May/Liriano
17DET	5-4	W	58-63	2nd	-12.0	26,605	1,465,609	60	Gibson/Boyd/Rogers
18DET	5-7	L	58-64	2nd	-12.0	31,904	1,497,513	61	Carpenter/Duffey/Greene
19DET	5-4	W	59-64	2nd	-12.0	27,917	1,525,430	62	Hildenberger/Wilson
20CWS###	5-8	L	59-65	2nd	-13.0	23,431	1,548,861	63	Giolito/Gonsalves
21at CWS	5-2		60-65	2nd	-13.0	23,133			May/Covey/Rogers
22at CWS	3-7		60-66	2nd	-13.0	15,160			Rodon/Gibson
23OAK	6-4		61-66	2nd	-12.0	24,171	1,573,032	64	Busenitz/Cahill/Hildenberger
24OAK	1-7		61-67	2nd	-12.0	22,568	1,595,600	65	Manaea/Odorizzi
25OAK	2-6		61-68	2nd	-12.0	28,772	1,624,372	66	Fiers/Gonsalves
26OAK	2-6	L	61-69	2nd	-13.0	23,318	1,647,690	67	Buchter/Berríos
27OFF DAY	1.0	-	C1 70	2nd	-13.0	10 104			0
28at CLE	1-8		61-70	2nd	-14.0	19,194			Carrasco/Gibson
29at CLE	4-3		62-70	2nd	-13.0	20,398			May/Allen/Hildenberger
30at CLE 31at TEX	3-5 10-7		62-71	2nd 2nd	-14.0 -14.0	20,244 22,808			Clevinger/Odorizzi/Hand Magill/Moore
SEPT (15-13)	10-7	VV			-14.0 (261-for-961	Andreas de la Company de la Co	Ditahing, 15	12 E A AC ED	A (244.0 IP, 121 ER)
1at TEX	4-7	-1	63-72	2nd	-14.0	32,175	rittining: 10	J-13-3, 4.40 LK	Gallardo/Berríos/Leclerc
2at TEX	4-18		63-73	2nd	-14.0	23,423			Mendez/Moya/Butler
3at HOU	1-4		63-74	2nd	-14.0	39,559			Keuchel/Gibson/Peacock
4at HOU	2-5		63-75	2nd	-15.0	31,315			Verlander/May/Osuna
5at HOU	1-9		63-76	2nd	-16.5	31,011			Valdez/Odorizzi
6OFF DAY									
7KC	10-6	W	64-76	2nd	-15.5	19,944	1,667,634	68	May/Sparkman
8KC	1-4	L	64-77	2nd	-16.5	25,814	1,693,448	69	López/Berríos/Peralta
9KC	3-1	W	65-77	2nd	-15.5	20,903	1,714,351	70	Hildenberger/Hammel
10NYY	2-7	L	65-78	2nd	-15.5	21,565	1,735,916	71	Happ/Gibson
11NYY	10-5	W	66-78	2nd	-15.5	20,343	1,756,259	72	Stewart/Gray
12NYY	3-1	W	67-78	2nd	-14.5	24,134	1,780,393	73	Odorizzi/Severino/Hildenberge
13at KC	4-6	L	67-79	2nd	-15.0	18,745			Fillmyer/Busenitz/Peralta
14at KC	4-8	L	67-80	2nd	-15.0	18,389			Hammel/Hildenberger
15at KC	3-10	L	67-81	2nd	-16.0	19,505			Kennedy/De Jong
16at KC	9-6	W	68-81	2nd	-15.0	20,286			Gibson/Vasto
17at DET	6-1	W	69-81	2nd	-14.5	19,004			Stewart/Zimmermann
18at DET	5-3		70-81	2nd	-14.5	19,740			Odorizzi/Norris/Hildenberger
19at DET	8-2	W	71-81	2nd	-14.5	19,296			Gonsalves/Turnbull
20OFF DAY	illogot is			2nd	-14.0	in Sandjule Car			
21at OAK	6-7^		71-82	2nd	-14.0	27,558			Treinen/Magill
22at OAK	2-3		71-83	2nd	-15.0	36,731			Treinen/Hildenberger
	5-1	W	72-83	2nd	-15.0	35,754			Gibson/Cahill/May
23at OAK				2nd	-15.5				
23at OAK 24OFF DAY			70.01						
23at OAK 24OFF DAY 25DET	2-4		72-84	2nd	-15.5	23,849	1,804,242	74	
23at OAK 24OFF DAY 25DET 26DET	2-4 11-4	W	73-84	2nd 2nd	-15.5 -15.5	21,316	1,825,558	75	Duffey/Boyd
23at OAK 24OFF DAY 25DET 26DET 27DET	2-4 11-4 9-3	W	73-84 74-84	2nd 2nd 2nd	-15.5 -15.5 -14.5	21,316 22,342	1,825,558 1,847,900	75 76	Duffey/Boyd Gonsalves/Liriano
23at OAK 24OFF DAY 25DET 26DET 27DET 28CWS&	2-4 11-4 9-3 2-1	W W W	73-84 74-84 75-84	2nd 2nd 2nd 2nd	-15.5 -15.5 -14.5 -14.0	21,316 22,342 20,245	1,825,558 1,847,900 1,868,145	75 76 77	Duffey/Boyd Gonsalves/Liriano Berríos/Lopez/May
23at OAK 24OFF DAY 25DET 26DET 27DET 28CWS& CWS	2-4 11-4 9-3 2-1 12-4	W W W	73-84 74-84 75-84 76-84	2nd 2nd 2nd 2nd 2nd 2nd	-15.5 -15.5 -14.5 -14.0 -14.0	21,316 22,342 20,245 28,191	1,825,558 1,847,900 1,868,145 1,896,336	75 76 77 78	Gonsalves/Liriano Berríos/Lopez/May De Jong/Giolito
23at OAK 24OFF DAY 25DET 26DET 27DET 28CWS&	2-4 11-4 9-3 2-1	W W W W	73-84 74-84 75-84	2nd 2nd 2nd 2nd	-15.5 -15.5 -14.5 -14.0	21,316 22,342 20,245	1,825,558 1,847,900 1,868,145	75 76 77	Duffey/Boyd Gonsalves/Liriano Berríos/Lopez/May

^{* -} Denotes Sellout (1 in 2018)

^{^ -} Denotes Extra-Innings (Twins are 5-8 in extra-innings) + - Denotes game in Puerto Rico

^{# -} Makeup from April 8 vs. SEA; ## - Makeup from April 13; ### - Makeup from April 14; & - Makeup from April 15

TWINS HOME RUNS - 2018

HOME RUNS BY POSITION														
C	1B	2B	3B	SS	LF	CF	RF	DH	PH	TOTAL				
14	18	16	23	16	27	16	22	13	1	166				

			14	18 16	23	16	27	16	22	13	1	166		
	E ADRIANZ					NY FIELD		1,000			GE POLAN			Pin I
No. 1	Date 5/30	Opp. @KC	Runs 1	Pitcher Burch Smith	No.	Date 9/16	Opp. @KC	Runs 1	Pitcher Jakob Junis	No.	Date 8/9	Opp. @CLE	Runs 3	Pitcher Corey Kluber
	6/12	DET	4	Warwick Saupold		9/26	DET	1	Matt boyd	2	8/16	DET	3	Franc. Lirian
	6/26	@CWS	1	Reynaldo Lopez	3	9/26	DET	2	Matt Boyd	3	8/22	@CWS	2	Carlos Rodor
	8/16	DET	2	Zach McAllister		0,20			mate boya	5	9/4	@HOU	1	Chr. Devensk
	8/30	@CLE	2	Mike Clevinger						6	9/16 9/17	@KC @DET	1	Jerry Vasto Alex Wilson
	6/7	CWS	1	James Shields		H GARVE				0	3/1/	@DE1	1	Alex Wilson
					No.	Date	Opp.	Runs	Pitcher	1.00				
					1 2	4/5 4/28	SEA CIN	2 1	Dan Altavilla Sal Romano		IE ROSAR			
ILL O.	IANS ASTU Date	Opp.	Runs	Pitcher	3	7/1	@HC	2	Dillon Maples	No.	Date	Opp.	Runs	Pitcher
U.	8/29	@CLE	Ruiis 1	Adam Plutko	4	7/8	BAL	2	Alex Cobb	1	4/5	SEA	1	Nick Vincent
	9/5	@HOU	1	Framber Valdez	5	7/25	@TOR	1	Aaron Loup	2 3	4/20	@TBR	4	Sergio Romo
	9/9	KC	2	Jason Hammell	6	8/7	@CLE	3	Car. Carrasco	4	4/27 5/1	CIN TOR	2	Raisel Iglesia Marco Estrac
					7	8/18	DET	2	Joe Jimenez	5	5/2	TOR	1	Marcus Stroma
										6	5/5	@CWS	2	Hector Santia
	R AUSTIN (D'A-L	CUDI	S GIMENE	7 (2)			7	5/6	@CWS	ī	Nate Jones
0.	Date 8/11	Opp. @ DET	Runs 2	Pitcher Francisco Liriano		Date	Opp.	Runs	Pitcher	8	5/11	@LAA	1	Jus. Anderson
	8/17	DET	1	Matt Boyd		9/2	@TEX		Eddie Butler	9	5/11	@LAA	1	Tyler Skaggs
	8/18	DET	1	Carpenter	1 2	9/18	@DET	2	Sandy Baez	10	6/2	CLE	2	Trevor Bauer
	8/25	OAK	1	Lou Trevino	18/18/1					11	6/3	CLE	2	Cody Allen
	8/26	OAK	1	Chris Bassitt	DODE	BIE GROSS	CMAN (5)			12	6/3	CLE	1	Mike Cleving
	8/26	OAK	1	Yusmeiro Petit	No.	Date	Opp.	Runs	Pitcher	13 14	6/3 6/7	CLE	1 3	Tyler Olsen James Shield
	8/31	@TEX	1	Drew Hutchison	1	4/26	@NYY	1	Dom. German	15	6/15	@CLE	1	Corey Kluber
	9/16	@ KC	1	Jakob Junis	2	6/8	LAA	î	Garr. Richards	16	6/16	@CLE	1	Adam Plutko
	9/26	DET	2	Matt Boyd	3	6/20	BOS	1	David Price	17	6/22	TEX	2	Yov. Gallardo
					4	7/2	@MIL	4	Brett Suter	18	6/30	@CHC	2	Tyler Chatwoo
asni	N CASTRO	(1)			5	9/21	@OAK	2	Lou Trevino	19	7/12	TBR	2	Chih-Wei Hu
0.	Date	Opp.	Runs	Pitcher	41					20	8/4	KC	1	Burch Smith
•	3/31	@BAL	1	Andrew Cashner	MAX	KEPLER (20)			21	8/17	DET	1	Matt Boyd
					No.	Date	Opp.	Runs	Pitcher	22	8/19	DET	1	Alex Wilson
					1	8/23	OAK	1	Blake Treinen	23	9/7	KC	1	Wily Peralta
	CAVE (13)			DOLL .	2	3/31	@BAL	1	And. Cashner	24	9/17	@DET	-1	J. Zimmermai
0.	Date 5/19	Opp. KC	Runs 2	Pitcher Wily Peralta	3	4/11	HOU	. 1	Brad Peacock					
	6/10	LAA	3	Jim Johnson	4	4/11	HOU	2	Lan. McCullers		UEL SANÓ			
	7/1	@CHC	1	John Lester	5	4/20	@TBR	1	Ry. Yarbough	No.	Date	Opp.	Runs	Pitcher
	8/5	KC	4	Danny Duffy	6 7	5/10 5/18	@LAA MIL	1 2	Garr. Richards	1	3/31 4/1	at BAL at BAL	1	And. Cashner Kev. Gausman
	8/19	DET	1	Zac Reininger	8	5/25	@SEA	1	Boone Logan James Paxton	3	4/1	SEA	2	James Paxton
	8/20	CWS	2	Lucas Giolito	9	6/20	BOS	2	David Price	2 3 4	4/18	CLE	ī	Matt Belisle
	8/28	@CLE	1	Dan Otero	10	7/6	BAL	2	Dylan Bundy	5	4/25	at NYY	2 2	Sonny Gray
	8/31	@TEX	2	Matt Moore	ii	7/7	BAL	1	Kevn. Gausman	5 6 7	5/29	at KC	2	Jakob Junis
0	9/1 9/2	@TEX	1	Yovani Gallardo	12	7/14	TBR	2	Chris Archer	0	5/31 8/8	CLE at CLE	3	Zach McAlliste Cody Allen
0	9/2	@TEX @KC	2	Eddie Butler Heath Fillmyer	13	7/22	@KC	1	Brad Keller	8 9	8/14	PIT	1 2	Richrd.Rodrigue
2	9/23	@OAK	2	Trevor Cahill	14	7/23	@TOR	2	Jeff Biagini	10	8/16	DET	2	Franc. Liriano
3	9/30	CWS	1	Dylan Covey	15	8/4	KC	2	Burch Smith	11	8/18	DET	1	Ryan Carpente
8	0,00	0110		Dylan Govey	16	8/12	@DET	1	Joe Jimenez	12	8/25	OAK	1	Mike Fiers
b					17 18	8/19 8/20	DET CWS	1	Zac Reininger	13	8/30	at CLE	1	Brad Hand
	N DOZIER				19	9/16	@KC	i	Thyago Vieira Jakob Junis	1000				
0.	Date	Opp.	Runs	Pitcher	20	9/30	CWS	2	Dylan Covey	BOB	BY WILSO	N (2)		
	4/1 4/1	@BAL @BAL	1	Kevin Gausman Pedro Araujo	20	3/00	0110		Dylair Govey	No.	Date	Opp. HOU	Runs	Pitcher
	4/1	@PIT	1	Jamison Taillon						1	5/15		2	Luke Gregerso
	4/4	@PIT	i	Ivan Nova		MAUER (6)		100		2	8/15	PIT	1	Keone Kela
	5/4	@CWS		Michael Fulmer	No.	Date	Opp.	Runs	Pitcher	100				
	5/10	@LAA	3	Garrett Richards	1 2	5/1 6/29	TOR @CHC	3	Marco Estrada M. Montgomery	1000				
	5/11	@LAA	1	Tyler Skaggs	3	7/13	TBR	3	Nath. Eovaldi					
	5/30	@KC	1	Trevor Oaks	4	8/17	DET	3	Louis Coleman					
	6/3	CLE	1	Mike Clevinger	5	8/18	DET	1	Ry. Carpenter	100				
0	6/15	@CLE	2	Corey Kluber	6	9/11	NYY	4	Tommy Kahnle	1				
1	6/26	@CWS	1	Reynaldo Lopez										
2	7/1	@CHC	2	Steve Cishek	1004	N MORRIS	SON (15)			100				
3	7/8	BAL	3	Ryan Meisinger	No.	Date	Opp.	Runs	Pitcher	1				
4	7/10 7/11	KC KC	1 2	Ian Kennedy Enny Romero	1	4/20	@TBR	1	Chris Archer	0.0				
6	7/11	TRR	4	Matt Andriese	2	5/3	@CWS	2	Reynaldo Lopez	10000				

5/4

5/16

5/31

6/10

6/22

6/28

7/5

7/28

7/31 8/4

10 7/11

11 7/23

13 14 4/27

15

@CWS

STL

CLE

LAA

TEX

BAL

KC

@CWS

@TOR

@BOS

CLE

CIN

Michael Fulmer

Michael Bowman

Shane Bieber

Nick Tropeano

Yov. Gallardo

Lucas Giolito

And. Cashner

Enny Romero

Jeff Biagini

Rick Porcello Trevor Bauer Gl. Sparkman Luis Castillo

Runs Pitcher

Kevin Gasuman

Yonny Chirinos Jrdn. Montgomery

Aaron Sanchez

Michael Fulmer Michael Fulmer

Tyler Lyons
Shane Bieber
Carlos Carrasco
Josh Tomlin

Nate Jones Corey Knebel Alex Cobb

John Axford James Shields

TOR

@CWS @CWS

@STL CLE CLE CLE

CWS

BAL

EDUARDO ESCOBAR (15)
No. Date Opp.
1 4/1 @BAL
2 4/22 @TBR
3 4/26 @NYY

4/30 5/4 5/4 5/8 5/31 6/1

6/1 6/5 7/4 7/8 7/24 6/7

13 14 15

TWINS HIGHS AND LOWS - 2018

TEAM BATTING:	
Most At-Bats, Game	59, 4/18 vs. CLE
Most Runs, Game	15, 8/16 vs. DET
Most Runs, Inning	5th inning, 8/31 at TEX
Most Hits, Game	
Most Hits, Inning	'16 vs. DET (6th inning)
Fewest Hits Game	1 9/8 vs KC
Most Doubles, Game	7. 7/25 at TOR
Most Triples, Game Most Home Runs, Game	2. 7/13 vs. TBR
Most Home Runs, Game	4,5x, last 9/16 at KC
Most Total Bases, Game	32, 9/16 at KC
Most Extra Base Hits, Game	.8. 2x. last 7/25 at TOR
Most RBI, Game	15, 8/16 vs. DET
Most Walks	
Most Strikeouts	
Most Stolen Bases, Game, Twins	
Most Caught Stealing, Game	1. many
Most Times Grounding Into Double Play, Game	
Left On Base, Twins	
Consecutive Scoreless Innings20, 7/2	

<u>INDIVIDUAL BATTING:</u>									
Most At-Bats, Game									
Most Runs, Game	4, Rosario, 6/16 at CLE								
Most Hits, Game									
Most Doubles, Game	3, Escobar, 6/17 at CLE								
Most Triples, Game	1, many								
Most Home Runs, Game									
Most Total Bases, Game									
Most Extra Base Hits, Game	3,4x, last Escobar, 6/17at CLE								
Most RBI, Game									
Most Walks, Game	4, Dozier, 4/10 vs. HOU								
Most Strikeouts, Game	4,4x, last Sanó, 9/18 vs, DET								
Longest Hitting Streak	17, Dozier, 3/29-4/21								
Consecutive Hitless At-Bats	20, Dozier, 6/7-6/15								
Most Stolen Bases, Game	2, Buxton, 4/12 vs. CWS								
Most Caught Stealing, Game	1, many								
Most Times Grounding Into Double Play,	Game2, 2x, last Garver, 8/5 vs. KC								

<u>TEAN</u>	A PITCHING:
Most Runs Allowed	19, 7/14 vs. TBR
Most Hits Allowed	
Most Home Runs Allowed, Game	6, 9/2 at TEX
Most Strikeouts	17, 5/20 vs. MIL
Most Walks	11, 4/2 at PIT
Fewest Hits Allowed	
Pitchers Used	
Scoroloss Innings Stroak	13 A/12 (1st inn)_A/18 (Ath inn)

Wild Pitches	2. 12x. last 9/22at OAK
Most Innings, Game, Relievers	
Most Hits, Game, Relievers	
Most Runs, Game, Relievers	
Most Home Runs, Game, Relievers	
Most Walks, Game, Relievers	8, 5/12 at LAA
Most Strikeouts, Game, Relievers	11, 9/30 vs. CWS (P)

INDIVIDUAL PITO	CHING:
Most Innings, Game, Starter9	.0, 2x, last Berríos, 6/7 vs. CWS
Most Innings, Game, Reliever6.0,	last Gonsalves, 9/19 at DET (P)
Most Hits, Starter	.11, 2x, last Gibson, 9/16 at KC
Most Hits, Reliever	. 7, Gonsalves, 8/25 vs. OAK (P)
Most Runs, Starter	3, 2x, last Odorizzi, 5/31 vs. CLE
Most Runs, Reliever	
Most Home Runs, Starter3	, 2x, last Santana, 8/16 vs. DET
Most Home Runs, Reliever	
Most Walks, Starter	6, Berríos, 8/9 at CLE
Most Walks, Reliever	5, Stewart, 9/11 vs. NYY (P)
Most Strikeouts, Starter	12, Berríos, 6/24 vs. TEX
Most Strikeouts, Reliever	5, Stewart, 9/25vs. DET (P)
Winning Streak	3, 2x, last Gibson, 9/16-29
Losing Streak	
Low-Hit Complete Game	
Most Consecutive Scoreless Innings	26.0, Rogers, 7/30-present
Wild Pitches	2, 6x, last Stewart, 8/23 vs.OAK

TEAM & INDIVIDUAL FIELDING:
Errors, Game, Team3, 4x, last 9/25 vs. DET
Errors, Game, Individual
Errors, Consecutive Games, Team
Errors, Consecutive Games Without, Team
Doubleplays, Game, Team4, 8/17 vs. DET

TWINS TRANSACTIONS - 2018

DATE	NO.	PLAYER	POS	TRANSACTION
1/15	43	Reed, Addison	RHP	Signed a two-year contract.
		Boshers, Buddy		Designated for release or assignment.
1/22		Boshers, Buddy		Claimed off waivers by Houston.
2/12		Heisey, Chris		Signed to minor league contract.
2/18		Odorizzi, Jake		olgiou to innoviougue contract.
2,10		Pineda, Michael		Placed on 60-day disabled list.
		Pacheco, Jordan		Added as an invite to major league camp.
2/19		Sánchez, Aníbal		Signed to one-year contract.
2710		May, Trevor		Placed on 60-day disabled list.
2/23		Sawyer, Wynston		Added as an invite to major league camp.
2720		Chargois, JT		Claimed off waivers by Los Angeles-NL.
2/24		Aybar, Erick		Signed to a minor league contract.
2/28		Morrison, Logan		Signed to a one-year contract.
3/7		Enns, Dietrich		Optioned to Triple-A Rochester.
		Jorge, Felix		Optioned to Triple-A Rochester.
		Navarreto, Brian		Reassigned to minor league camp.
		Sawyer, Wynston		Reassigned to minor league camp.
3/9		Littell, Zack		Optioned to Double-A Chattanooga.
		Thorpe, Lewis		Optioned to Double-A Chattanooga.
3/11		Sánchez, Aníbal		Unconditionally released.
3/12		Lynn, Lance		Signed to a one-year contract.
3/13		Gonsalves, Stephen .		Optioned to Triple-A Rochester.
0,10		Mejia, Adalberto		Optioned to Triple-A Rochester.
		Curtiss, John		Optioned to Triple-A Rochester.
		Slegers, Aaron		Optioned to Triple-A Rochester.
		Romero, Fernando		Optioned to Double-A Chattanooga.
3/16		Cave, Jake		Acquired via trade with New York-AL.
		Gil, Luis		Traded to New York-AL.
	19	Vargas, Kennys		Designated for Release or Assignment.
3/18		Buss, Nick		Reassigned to minor league camp.
777		Gordon, Nick		Reassigned to minor league camp.
		Pacheco, Jordan		Reassigned to minor league camp.
		Reed, Jake		Reassigned to minor league camp.
		Jaye, Myles		Reassigned to minor league camp.
		Wade, LaMonte		Reassigned to minor league camp.
3/22		Busenitz, Alan		Optioned to Triple-A Rochester.
		Duffey, Tyler		Optioned to Triple-A Rochester.
		Cave, Jake		Optioned to Triple-A Rochester.
		Stassi, Brock		Reassigned to minor league camp.
		Heisey, Chris		Granted release.
		Vargas, Kennys		Claimed off waivers by Cincinnati.
		Aybar, Erick		Granted release.
3/24		Vargas, Kennys		Claimed off waivers from Cincinnati.
3/25		Kohn, Michael		Granted release.
3/27		Petit, Gregorio		Reassigned to minor league camp.
	46	Wilson, Bobby	C	Reassigned to minor league camp.
	38	Featherston, Taylor	IF	Reassigned to minor league camp.
	78	Astudillo, Willians	C	Reassigned to minor league camp.
	8	Granite, Zack	0F	Optioned to Triple-A Rochester.
	19	Vargas, Kennys	1B/DH	Outrighted to Triple-A Rochester.
3/29	24	LaMarre, Ryan	OF	Contract selected.
	45	Hughes, Phil	RHP	Placed on 10-day disabled list.
	54	Santana, Ervin	RHP	Placed on 10-day disabled list.
4/13	24	LaMarre, Ryan	0F	Optioned to Triple-A Rochester.
4/14	67	Busenitz, Alan	RHP	Recalled from Triple-A Rochester.
4/16		LaMarre, Ryan		Recalled as 26th man for Puerto Rico series.
4/19		Buxton, Byron		Placed on 10-day disabled list (retro 4/15).
4/22	45	Hughes, Phil	RHP	Reinstated from 10-day disabled list.
	58	Moya, Gabriel	LHP	Optioned to Triple-A Rochester.
4/23		Busenitz, Alan		Optioned to Triple-A Rochester.
4/24		Duffey, Tyler		Recalled from Triple-A Rochester.
4/26		Slegers, Aaron		Recalled from Triple-A Rochester.
		Kinley, Tyler		Designated for release or assignment.
		Hale, David		Claimed off waivers from New York Yankees.
12. 12		Slegers, Aaron		Optioned to Triple-A Rochester.
4/27		Hale, David		Designated for release or assignment.
4/28		Magill, Matt		Contract selected.
4/29		Duffey, Tyler		Optioned to Triple-A Rochester.
4/30	27	Curtiss, John	RHP	Recalled from Triple-A Rochester.

TWINS TRANSACTIONS — 2018

DATE	NO.	PLAYER POS	TRANSACTION
5/1	22	Sanó, MiguelIF	Placed on 10-day disabled list (retro 4/28).
		Petit, GregorioIF	Contract selected.
	47	Enns, Dietrich LHP	Designated for release or assignment.
	61	Kinley, TylerRHP	Returned to Miami (Rule 5).
5/2	77	Romero, FernandoRHP	Recalled from Triple-A Rochester.
	27	Curtiss, JohnRHP	Optioned to Triple-A Rochester.
5/5	15	Castro, JasonC	Placed on 10-day disabled list.
		Wilson, BobbyC	Contract Selected.
5/10		Buxton, Byron OF	Reinstated from 10-day disabled list.
		LaMarre, Ryan OF	Optioned to Triple-A Rochester.
5/19		Mauer. JoeINF	Placed on 10-day disabled list.
100		Cave, JakeOF	Recalled from Triple-A Rochester.
5/21		Hughes, PhilRHP	Designated for release or assignment.
5/22		LaMarre, Ryan OF	Recalled from Triple-A Rochester.
5/24		Sanó, MiguelINF	Returned from rehab and reinstated from 10-day DL.
F /07		Cave, JakeOF	Optioned to Triple-A Rochester.
5/27	45	Hughes, PhilRHP	Traded to San Diego along with cash and 74th overall draft selection.
F /00	AF	Villalobos, Janigson	Acquired via trade with San Diego.
5/28		Motter, TaylorINF	Claimed off waivers from Seattle.
5/30		Buxton, Byron OF	Placed on 10-Day disabled list. Recalled from Triple-A Rochester.
5/31		Slegers, AaronRHP Duffey, TylerRHP	Recalled from Triple-A Rochester.
3/31		Slegers, AaronRHP	Optioned to Triple-A Rochester.
6/7		May, TrevorRHP	
0//	03	way, Hevol	Returned from rehab, reinstated from 60-day disabled list, optioned to Triple-A Rochester.
	15	Castro, JasonC	Placed on 60-day disabled list.
6/9		Duffey, TylerRHP	Optioned to Triple-A Rochester.
0/3		Cave, JakeOF	Recalled from Triple-A Rochester.
6/12		Petit, GregorioINF	Designated for release or assignment.
0/12		Belisle, MattRHP	Signed to a Major League Contract.
6/14		Sanó, MiguelINF	Optioned to Single-A Ft. Myers.
		Cave, JakeOF	Optioned to Triple-A Rochester.
6/15		Mauer, JoeINF	Returned from rehab, reinstated from 10-day disabled list.
		Motter, Taylor INF	Recalled from Triple-A Rochester.
6/24		Busenitz, AlanRHP	Recalled from Triple-A Rochester.
		Romero, FernandoRHP	Optioned to Triple-A Rochester.
	24	LaMarre, Ryan OF	Optioned to Triple-A Rochester.
6/26		Cave, JakeOF	Recalled from Triple-A Rochester.
6/29		Astudillo, WilliansC/INF	Recalled from Triple-A Rochester.
		Motter, TaylorINF	Placed on 7-Day disabled list.
		Jorge, FelixRHP	Designated for release or assignment.
6/30		Mejia, AdalbertoLHP	Recalled from Triple-A Rochester.
		Busenitz, AlanRHP	Optioned to Triple-A Rochester.
7/2	11		Reinstated from Restricted List.
		Littell, ZackRHP	Recalled from Triple-A Rochester.
		Mejía, AdalbertoLHP	Optioned to Triple-A Rochester.
		Adrianza, EhireINF	Placed on 10-Day disabled list.
		LaMarre, Ryan OF	Designated for release or assignment.
	25	Buxton, Byron OF	Returned from rehab, reinstated from 10-day disabled list, optioned to Triple-A
7/2	го	Maria Oakaial IIID	Rochester.
7/3		Moya, Gabriel LHP	Recalled from Triple-A Rochester.
7/4		Littell, ZackRHP Slegers, AaronRHP	Optioned to Triple-A Rochester. Recalled from Triple-A Rochester.
//4		Moya, GabrielLHP	Optioned to Triple-A Rochester.
7/6		Motter, TaylorINF	Reinstated from 7-day disabled list, optioned to Triple-A Rochester.
7/9		LaMarre, RyanOF	Claimed off waivers by Chicago-AL
7/11		Busenitz, AlanRHP	Recalled from Triple-A Rochester.
,,11		Reed, AddisonRHP	Placed on 10-day disabled list.
7/12		Adrianza, EhireINF	Reinstated from 10-day disabled list.
17.14		Morrison, Logan 1B/DH	Placed on 10-day disabled list.
7/14		Romero, FernandoRHP	Recalled from Triple-A Rochester
		Slegers, AaronRHP	Placed on 10-day disabled list (retro 7/11)
7/15		Romero, FernandoRHP	Optioned to Triple-A Rochester.
7/20		Motter, TaylorINF/OF	Recalled from Triple-A Rochester.
7/21		Morrison, Logan	Reinstated from 10-day disabled list.
		Astudillo, Willians	Optioned to Triple-A Rochester.

TWINS TRANSACTIONS - 2018

DATE	NO.	PLAYER POS	TRANSACTION
7/22	49	Mejía, AdalbertoLHP	Recalled from Triple-A Rochester.
		Busenitz, AlanRHP	Optioned to Triple-A Rochester.
7/24		Motter, TaylorINF/OF	Designated for release or assignment.
7/25		Santana, ErvinRHP	Returned from rehab, reinstated from 60-day disabled list.
7/27		Escobar, EduardoINF	Traded to Arizona.
		Duran, JhoanRHP	Acquired via trade with Arizona.
		Maciel Gabriel OF	Acquired via trade with Arizona.
		De la Trinidad, Ernie OF	Acquired via trade with Arizona.
	57	Pressly, RyanRHP	Traded to Houston.
	0,	Alcala, JorgeRHP	Acquired via trade with Houston.
		Celestino, Gilberto OF	Acquired via trade with Houston.
7/28	22	Sanó, MiguelINF	Recalled from Triple-A Rochester.
1120		Moya, GabrielLHP	Recalled from Triple-A Rochester.
7/30		Reed, AddisonRHP	Return from rehab, reinstated from 10-day disabled list.
7700		Duke, ZachLHP	Traded to Seattle.
	32	De Jong, ChaseRHP	Acquired via trade with Seattle.
		Costello, RyanINF	Acquired via trade with Seattle.
	31	Lynn, LanceRHP	Traded to New York-AL.
	31	Austin, Tyler	Acquired via trade with New York-AL.
		Rijo, LuisRHP	Acquired via trade with New York-AL. Acquired via trade with New York-AL.
7/31	65	May, TrevorRHP	Recalled from Triple-A Rochester.
1/31		Dozier, BrianINF	Traded to Los Angeles-NL.
		Forsythe, LoganINF	Acquired via trade with Los Angeles-NL.
	24	Raley, Luke OF	
		Smeltzer, DevinLHP	Acquired via trade with Los Angeles-NL.
0/2	22		Acquired via trade with Los Angeles-NL.
8/3		Drake, OliverRHP	Claimed off waivers from Toronto.
		Field, Johnny OF	Claimed off waivers from Tampa Bay, optioned to Triple-A Rochester.
0.10		Magill, MattRHP	Placed on Paternity List.
8/6		Grossman, Robbie OF	Placed on 10-day disabled list.
0/7		Field, Johnny OF	Recalled from Triple-A Rochester.
8/7		Belisle, MattRHP	Placed on 10-day disabled list.
0/0		Magill, MattRHP	Reinstated from Paternity List.
8/9	30	Rodney, FernandoRHP	Traded to Oakland
0/10	40	Chalmers, DakotaRHP	Acquired via trade from Oakland.
8/10		Mejía, AdalbertoLHP	Placed on 10-day disabled list.
		Duffey, TylerRHP Austin, TylerINF	Recalled from Triple-A Rochester.
8/11			Recalled from Triple-A Rochester
8/12		Morrison, Logan 1B/DH	Placed on 10-day disabled list. Contract selected.
		Stewart, KohlRHP	
8/19		Santana, ErvinRHP	Placed on 10-day disabled list.
		Grossman, Robbie OF	Returned from rehab, reinstated from 10-day disabled list.
		Busenitz, AlanRHP	Recalled from Triple-A Rochester.
		Field, JohnnyOF	Optioned to Triple-A Rochester.
	21	Duffy, TylerRHP	Optioned to Triple-A Rochester.
0./00	39	Gonsalves, Stephen LHP	Recalled from Triple-A Rochester.
8/23		Wilson, Bobby	Placed on 10-day disabled list.
8/24		Astudillo, Willians	Recalled from Triple-A Rochester.
8/30	46	Wilson, BobbyC	Traded to Chicago-NL.
0/1	00	Gimenez, ChrisC	Acquired via trade from Chicago-NL.
9/1		Vasquez, AndrewLHP	Contract selected.
		Gimenez, ChrisC	Contract selected.
		Field, Johnny OF	Recalled from Triple-A Rochester.
		Duffey, TylerRHP	Recalled from Triple-A Rochester.
0.40		Belisle, MattRHP	Return from rehab, reinstated from 10-day disabled list.
9/2		Littell, ZackRHP	Recalled from Triple-A Rochester.
9/4		De Jong, ChaseRHP	Recalled from Triple-A Rochester.
		Curtiss, JohnRHP	Recalled from Triple-A Rochester.
		Petit, GregorioINF	Contract selected from Triple-A Rochester.
I E I O E		Morrison, Logan 1B/DH	Transferred to 60-day disabled list.
9/22		Graterol, JuanC	Contract selected.
9/25		Santana, ErvinRHP Slegers, AaronRHP	Transferred to 60-day DL. Return from rehab, reinstated from 10-day disabled list.

Note: Includes transactions during 2018 regular season

FINAL STANDINGS - 2018

AMERICAN LEAGUE

	AIVICI	KIGAN LEAG	UE			
EAST DIVISION	WON	LOST	PCT.	GB	HOME	ROAD
X-BOSTON RED SOX	108	54	.667	<u>-</u>	57-24	51-30
Y-NEW YORK YANKEES	100	62	.617	8.0	53-28	47-34
TAMPA BAY RAYS	90	72	.556	18.0	51-30	39-42
TORONTO BLUE JAYS	73	89	.451	35.0	40-41	33-48
BALTIMORE ORIOLES	47	115	.290	61.0	28-53	19-62
CENTRAL DIVISION	WON	LOST	PCT.	GB	HOME	ROAD
X-CLEVELAND INDIANS	91	71	.562	Storing - 15	49-32	42-39
MINNESOTA TWINS	78	84	.481	13.0	49-32	29-52
DETROIT TIGERS	64	98	.395	27.0	38-43	26-55
CHICAGO WHITE SOX	62	100	.383	29.0	30-51	32-49
KANSAS CITY ROYALS	58	104	.358	33.0	32-49	26-55
WEST DIVISION	WON	LOST	PCT.	GB	HOME	ROAD
X-HOUSTON ASTROS	103	59	.636	T 100	46-35	57-24
Y-OAKLAND ATHLETICS	97	65	.599	6.0	50-31	47-34
SEATTLE MARINERS	89	73	.549	14.0	45-36	44-37
LOS ANGELES ANGELS	80	82	.494	23.0	42-39	38-43
TEXAS RANGERS	67	95	.414	36.0	34-47	33-48
	NATI	ONAL LEAG	UE			
EAST DIVISION	WON	LOST	PCT.	GB	HOME	ROAD
X-ATLANTA BRAVES	90	72	.556		43-38	47-34
WASHINGTON NATIONALS	82	80	.506	8.0	41-40	41-40
PHILADELPHIA PHILLIES	80	82	.494	10.0	49-32	31-50
NEW YORK METS	77	85	.475	13.0	37-44	40-41
MIAMI MARLINS	63	98	.391	26.5	38-43	25-55
CENTRAL DIVISION	WON	LOST	PCT.	GB	HOME	ROAD
X-MILWAUKEE BREWERS	96	67	.589		51-30	45-37
Y-CHICAGO CUBS	95	68	.583	1.0	51-31	44-37
ST. LOUIS CARDINALS	88	74	.543	7.5	43-38	45-36
PITTSBURGH PIRATES	82	79	.509	13.0	44-36	38-43
CINCINNATI REDS	67	95	.414	28.5	37-44	30-51
WEST DIVISION	WON	LOST	PCT.	GB	HOME	ROAD
x-Los Angeles Dodgers	92	71	.564	ew Si	45-37	47-34
y-Colorado Rockies	91	72	.558	1.0	47-34	44-38
Arizona Diamondbacks	82	80	.506	9.5	40-41	42-39
San Francisco Giants	73	89	.451	18.5	42-39	31-50
San Diego Padres	66	96	.407	25.5	31-50	35-46
Sali Diego Faules	00	90	.407	23.3	31-30	33-46

2018 POSTSEASON RESULTS

AL WILD CARD GAME (1 GM): New York defeated Oakland 1-0.

NL WILD CARD GAME (1 GM): Colorado defeated Chicago 1-0.

AL DIVISION SERIES (5 GM SERIES): Houston defeated Cleveland, 3 games to 0.

AL DIVISION SERIES (5 GM SERIES): Boston defeated New York, 3 games to 1.

NL DIVISION SERIES (5 GM SERIES): Los Angeles defeated Atlanta, 3 games to 1.

NL DIVISION SERIES (5 GM SERIES): Milwaukee defeated Colorado, 3 games to 0.

AL CHAMPIONSHIP SERIES (7 GM SERIES): Boston defeated Houston, 4 games to 1.

NL CHAMPIONSHIP SERIES (7 GM SERIES): Los Angeles defeated Milwaukee, 4 games to 3.

WORLD SERIES (7 GM SERIES): Boston defeated Los Angeles, 4 games to 1.

x-Division Champion y-Wild Card

MISCELLANEOUS BATTING DATA - 2018

2018 DESIGNATED HITTERS											
PLAYER	AB	Н	2B	3B	HR	RBI	BB	SO	AVG	OBP	SLG
Logan Morrison	135	24	5	0	7	14	9	35	.178	.238	.370
Joe Mauer	130	38	3	- 1	0	7	16	27	.292	.370	.331
Robbie Grossman	118	33	7	1	2	10	23	27	.280	.399	.407
Tyler Austin	76	21	4	0	5	15	6	26	.276	.325	.526
Eddie Rosario	48	9	1	0	0	2	- 1	9	.188	.204	.208
Miguel Sano	23	4	2	0	0	4	3	7	.174	.269	.261
Mitch Garver	22	3	1	1	0	3	3	8	.136	.240	.273
Willians Astudillo	9	1	0	0	1	1	0	1	.111	.111	.444
Max Kepler	8	3	1	0	0	0	1	2	.375	.444	.500
Logan Forsythe	5	1	1	0	0	0	0	0	.200	.200	.400
Jake Cave	3	0	0	0	0	0	0	2	.000	.000	.000
Chris Gimenez	1	0	0	0	0	0	0	0	.000	.000	.000
Ryan LaMarre	1	- 1	0	0	0	0	0	0	1.000	1.000	1.000
Gregorio Petit	1	0	0	0	0	0	0	0	.000	.000	.000
TEAM	580	138	25	3	15	56	62	144	.238	.313	.369

		50	18 PIN	CH HIT	TERS						
PLAYER	AB	Н	2B	3B	HR	RBI	BB	SO	AVG	OBP	SLG
Robbie Grossman	18	2	0	0	0	2	2	7	.111	.200	.111
Mitch Garver	10	4	2	0	0	3	2	5	.400	.500	.600
Joe Mauer	10	3	0	0	1	4	0	2	.300	.300	.600
Max Kepler	9	1	0	0	0	0	1	5	.111	.200	.111
Logan Morrison	9	0	0	0	0	0	0	4	.000	.100	.000
Ehire Adrianza	8	2	1	0	0	0	0	3	.250	.250	.375
Jake Cave	6	0	0	0	0	0	2	4	000	.250	.000
Ryan LaMarre	5	3	0	0	0	1	0	2	.600	.600	.600
Eduardo Escobar	3	0	0	0	0	0	0	2	.000	000	.000
Brian Dozier	2	0	0	0	0	0	0	0	.000	.333	.000
Johnny Field	2	0	0	0	0	0	0	1	.000	.000	.000
Chris Gimenez	2	0	0	0	0	0	0	1	.000	.000	.000
Eddie Rosario	2	0	0	0	0	0	0	- 1	.000	.000	.000
Willians Astudillo	1	- 0	0	0	0	0	0	0	.000	.000	.000
Logan Forsythe	1	0	0	0	0	0	0	0	.000	.000	.000
Taylor Motter	1	0	0	0	0	0	0	0	.000	.000	.000
Jake Odorizzi	1	0	0	0	0	0	0	0	.000	.000	.000
Gregorio Petit	1	0	0	0	0	0	0	1	.000	.000	.000
Jorge Polanco	1	0	0	0	0	0	0	1	.000	.000	.000
Miguel Sano	1	- 1	0	0	0	1	0	0	1.000	1.000	1.000
TEAM	93	16	3	0	1	11	7	39	.172	.245	.237

TWINS ALL-TIME PINCH-HIT LEADERS					
PLAYER	PINCH-HIT	S YEARS	PLAYER	PINCH-HITS	YEARS
Randy Bush	74	1982-93 (12)	Denny Hocking	25	1993-2003 (11)
Chip Hale	51	1989-96 (5)	Glenn Adams	24	1977-81 (5)
Rich Reese	42	1964-73 (10)	Bob Allison	24	1961-70 (10)
Jose M. Morales	36	1978-80 (3)	Steve Braun	24	1971-76 (6)
Tony Oliva	32	1962-76 (15)	Craig Kusick	24	1973-79 (7)
Frank Kostro	26	1964-65, 67-69 (5)	Rich Rollins	24	1961-68 (8)
Don Mincher	25	1961-66 (6)	Gene Larkin	23	1987-93 (7)



...that during his career, Kirby Puckett's .318 career batting average was the third-highest among his peers, trailing only Wade Boggs (.333) and Tony Gwynn (.337).

MISCELLANEOUS FIGURES - 2018

TWINS AT A GLA	ANCE IN 2018
Record: 78-84 Home Record: 49-32 Road Record: 29-52 Record in series: 20-23-7 Series Openers: 24-27 Series Finales: 7-7 Sweeps/Swept: 8/7 March/April: 9-15 May: 13-15 June: 13-14 July: 14-13 August: 14-14 September/October: 15-13 Day Games: 30-31 Night Games: 48-53 vs. American League Eentral: 42-34 vs. American League West: 10-22 vs. National League West: 10-22 vs. National League West: 10-22 vs. National League Fentral: 21-25 Games vs. LH Starter: 21-25 Games vs. RH Starter: 39-31 Opponent scores first: 39-31 Come-from-behind wins: 42 Leading after 7/8 inn.: 68-6/70-4	Trailing after 7/8 inn.:

		TWINS PACESET	TERS OF 2018	
		BATTI	NG	
Average:	Rosario, .288	RBI:	Rosario, 77	Walks: Kepler, 7
Runs:		Total Bases:	Rosario, 268	Strikeouts: Sanó, 115
Hits:	Rosario, 161	Slugging Pct.:	Rosario, .479	Fewest S0: Mauer (486 AB), 86
Bunt Hits:	Polanco, 4	On-Base Pct.:		GDP: Mauer,
Singles:	Rosario, 104	Games:	Kepler, 156	Fewest GDP: Grossman (396 AB's),
Doubles:	Escobar, 37	At-Bats:	Rosario, 559	Sacrifice Bunts:Adrianza,
Triples:	Kepler, 4	Stolen Bases:	Dozier/Rosario, 8	Sacrifice Flies: Grossman,
Home runs:		SB Pct.:	n/a	Hit-by-Pitch: Morrison,
		PITC	HING	
ERA:	Gibson, 3.62	Shutouts:	Berríos, 1	Earned Runs: Berríos/Odorizzi, 83
Wins:	Berríos, 12	Innings Pitched:		Walks: Gibson, 7
Win Percentage:	Berríos, .522	Relief Appearances:	Hildenberger, 73	Intentional Walks: Hildenberger,
Losses:	Gibson, 13	Games Finished:	Rodney, 39	Strikeouts:Berríos, 20
Saves:	Rodney, 25	Hits:		Hit Batsmen: Berríos, 1
Games:	Hildenberger, 73	BA Against:	Berríos, .222	Wild Pitches: Gibson,
Games Started:		Home Runs:		Balks:Non
Complete Games:.	Berríos, 2	Runs:	Odorizzi, 89	Pickoffs:3 tie
Hitting qualifications	based on minimum of 2			

DID YOU Know?

...the longest home run ever hit by a Twin was estimated at 520 feet. Harmon Killebrew crushed the three-run blast off California righty Lew Burdette, which landed in the sixth row of the upper deck at Metropolitan Stadium on June 3, 1967. The ball cracked the seat, and was later painted orange to commemorate the event. The seat is now located in the Mall of America — the former site of "Met" Stadium — bolted to a wall in the amusement park, marking the height and position where the ball would have landed in the upper deck.



OPPONENTS



MAJOR LEAGUE BASEBALL



Rob Manfred succeeded Bud Selig as Commissioner on January 25, 2015.

245 Park Avenue New York, NY 10167 (212) 931-7800 FAX: (212) 949-5654 www.MLB.com



OFFICE OF THE COMMISSIONER

EXECUTIVES

Allan H. (Bud) Selig	
Dan Halem	Deputy Commissioner, Baseball Administration and Chief Legal Officer
Tony Petitti	
Bob Starkey	
Noah Garden	Executive Vice President, Commerce
Chris Marinak	Executive Vice President, Strategy, Technology & Innovation
Jason Gaedtke	

BASEBALL OPERATIONS

Peter WoodforkSeni	ior Vice President, Baseball Operations & Umpiring
Chris YoungVP,	On-Field Operations, Initiatives & Strategy
Matt McKendry	Senior Director, Umpire Operations
Justin Klemm	Senior Director, Instant Replay
Fred Seymour	Director, Minor League Operations
Randy Marsh	Director, Major League Umpires
Rich Rieker	Director, Umpiring Development
Mark Letendre	Director, Umpire Medical Services
Freddie Hernandez	Senior Video Coordinator
Raquel Wagner	Manager, Umpire Operations
Michael Sansarran	Senior Coordinator, On-Field Operations
Alejandro Bermudez	Coordinator, Umpire Operations
Josh Keen	Analyst, Baseball Operations
Chris Romanello.	Executive Assistant, Baseball Operations

PUBLIC RELATIONS (212) 931-7878; FAX (212) 949-5654

Pat Courtney	Chief Communications Officer
John Blundell, Mike To	eevan Vice Presidents, Communications
Matt Bourne	Vice President, Business Communications
Matt Gould	. Vice President, Corporate Communications
Steve Arocho Senior	Director, Business Communications & Youth Engagement
Ileana Peña	Senior Director, Business Communications
Donald Muller	Director, Communications
Lydia Devlin	Manager, Communications
David Hochman	Specialist, Business Communications
Yolayna Alvarez, Paul	Koehler Coordinators, Communications
Kerline Batista	Coordinator, Business Communications
Troy Watson	Coordinator, Business Communications
Ginger Dillon	Executive Assistant, Communications
John Thorn	Official Historian

CLUB RELATIONS & SCHEDULING

Bennett Shields......Senior Coordinator, Scheduling & Club Relations

BROADCASTING

Chris Tully	Senior Vice President, Broadcasting
Bernadette McDonald	Vice President, Broadcast Operations
Susanne Hilgefort Ser	nior Director, Broadcasting Business Affairs
Chuck Torres Director,	Broadcasting Administration & Operations
Dewey Gong	Manager, Broadcasting
Pamela Brumley	Senior Administrative Assistant

ST TM

BALTIMORE ORIOLES

333 West Camden St., Baltimore, MD 21201 1-888-848-BIRD

at BAL

April 4-7, 2016

July 1-3, 1966

4 Yawkey Way, Boston, MA 02215 (617) 226-6000

Stadium (Capacity) Dimensions (L-C-R)						
Chairman of the Board/CE						
Executive Vice President a	nd General Mana	ger			Mike I	lias
Field Manager					.Brandon I	lyde
Director, Public Relations.					.Kristen H	ıdak
Manager, Media Relations.					Jim Mis	ıdek
2018 Record2018 Twins vs. Baltimore			47	7-115, fiftl	ı place AL	East
3/29 at BALL	2-3	7/5	BAL	W	5-2	
		7/6	RAI	W	6-2	
3/31 at BALW						
4/1 at BALW				W	5-4	
		7/7	BAL	W W		
4/1 at BALW	7-0	7/7 7/8	BAL BAL	W	10-1	BAL
	7-0	7/7 7/8	BAL BAL	W	10-1	BAL 2017

September 7-9, 1999

August 22-25, 2011

at MIN

YEAR	HOME	ROAD	TOTAL
1999	0-3	1-5	1-8
2000	2-4	1-2	3-6
2001	2-1	1-2	3-3
2002	1-2	0-3	1-5
2003	2-1	2-2	4-3
2004	1-2	4-2	5-4
2005	2-1	1-2	3-3
2006	2-1	4-2	6-3
2007	3-0	4-0	7-0
2008	1-2	2-1	3-3
2009	2-1	0-2	2-3
2010	2-2	3-1	5-3
2011	0-4	2-2	2-6
2012	2-2	0-3	2-5
2013	1-2	2-1	3-3
2014	2-1	1-3	3-4
2015	3-0	4-0	7-0
2016	1-2	0-3	1-5
2017	2-2	3-0	5-2
2018	4-0	2-1	6-1
ALL-TIME	158-156	137-176	295-332

SERIES RESULTS, LAST 20 YEARS

	e e e e e e e e e e e e e e e e e e e		
Tuly		į.	
U			

Last Baltimore Sweep

3-Game

4-Game

BOSTON RED SOX

Metropolitan Stadium (1961-1981)...... 68-77

 Metrodome (1982-2009)
 .73-64

 Target Field (2010-present)
 .17-15

 Memorial Stadium (1961-1991)
 .88-117

 Oriole Park/Camden Yards (1992-present)
 .49-59

6/19 BOSW	6-2 7	/26 at BOSW 2-1
6/20 BOSW	4-1 7	/27 at BOS L 3-4
6/21 BOS L	2-9 7	/28 at BOS 4-10
	7	/29 at BOS L 0-3
Last Minnesota Sweep	at MIN	at BOS
3-Game	May 25-27, 201	5 June 13-15, 1994
4-Game	August 1-4, 196	6 July 18-21, 1991
Last Boston Sweep	at MIN	at BOS
3-Game	May 17-19, 201	3 June 16-18, 2014
4-Game	July 3-6, 2000	August 14-17, 1997

SERI	ES RESULT	S, LAST 20 Y	YEARS
YEAR	HOME	ROAD	TOTALS
1999	3-3	1-3	4-6
2000	0-4	2-4	2-8
2001	2-1	1-2	3-3
2002	2-1	1-2	3-3
2003	2-1	2-1	4-2
2004	2-1	2-1	4-2
2005	2-1	0-3	2-4
2006	3-0	2-1	5-1
2007	1-2	2-2	3-4
2008	3-1	0-3	3-4
2009	2-2	0-2	2-4
2010	2-1	0-2	2-3
2011	1-2	1-3	2-5
2012	0-3	3-1	3-4
2013	0-3	3-1	3-4
2014	2-1	0-3	2-4
2015	3-0	2-2	5-2
2016	1-2	2-2	3-4
2017	1-2	1-3	2-5
2018	2-1	1-3	3-4
ALL-TIME	179-131	132-182	311-313

Won-Lost Record at Stadium	
Metropolitan Stadium (1961-1981)	87-58
Metrodome (1982-2009)	80-58
Target Field (2010-present)	12-15
Fenway Park (1961-present)	132-182

S

CHICAGO WHITE SOX

333 West 35th St., Chicago, IL 60616 (312) 674-1000

8/22 at CWS...... L 3-7

9/28 CWS 2-1

9/28 CWS 12-4

9/29 CWS

0/30 CM2 M

.W.....

2401 Ontario St., Cleveland, OH 44115

(216) 420-4200

.. 8-3

Stadium (Capacity) Dimensions (L-C-R)						
Chairman					Jerry Reins	dorf
Senior Vice President, Gener	al Manager				Rick H	ahn
Field Manager	_				Rick Rent	eria
Senior Director, Media Relati	ions				Bob Beg	htol
Assistant Director, Media Rel	lations				Ray Ga	rcia
2018 Record			62-100,	fourth pl	ace AL Cer	tral
2018 Twins vs. Chicago						
4/12 CWSW	4-0	6/26	at CWS	L	4-8	
5/3 at CWS L	5-6	6/27	at CWS	L	1-6	
5/4 at CWSW	6-4	6/28	at CWS	W	2-1	
5/5 at CWSW	8-4	8/20	CWS	L	5-8	
5/6 at CWS W	5.2	9/21	2MO to	W	5.2	

	0,00 010		
Last Minnesota Sweep	at MIN	at CWS	
3-Game	August 29-31, 2017	September 14-16, 2010	
4-Game	Sept. 28-Sept. 30, 2018	June 22-24, 1979	
Last Chicago Sweep	at MIN	at CWS	
3-Game	April 11-14, 2016	May 6-8, 2016	
4-Game	Never	lune 6-9 2008	

SERIES RESULTS, LAST 20 YEARS				
YEAR	HOME	ROAD	TOTALS	
1999	2-4	1-4-1	3-8-1	
2000	2-4	3-3	5-7	
2001	7-2	7-3	14-5	
2002	7-3	4-5	11-8	
2003	7-2	3-7	10-9	
2004	4-6	6-3	10-9	
2005	3-6	4-5	7-11	
2006	5-5	5-4	10-9	
2007	5-4	4-5	9-9	
2008	8-1	2-8	10-9	
2009	7-2	5-4	12-6	
2010	6-3	7-2	13-5	
2011	3-6	6-3	9-9	
2012	2-7	2-7	4-14	
2013	5-5 6-4	6-3	11-8 10-9	
2014	8-2	4-5 5-4	10-9	
2015	4-6	3-6	7-12	
2017	6-3	6-4	12-7	
2017	7-3	5-4	12-7	
ALL-TIME	262-198-2	223-234-1	485-432-3	



6/5 CWS L 3-6

6/6 CWS L ...

6/7 CWS

CLEVELAND INDIANS

2010 NGCOIU	31-71, Ill'st place AL Gell
2018 Twins vs. Cleveland	
4/17 *CLE L 1-6	7/30 CLE
4/18 *CLE	7/31 CLE L 2-6
5/31 CLE L 8-9	8/1 CLE L 0-2
6/1 CLE	8/6 at CLE L 0-10
6/2 CLE	8/7 at CLEW 3-2
6/3 CLE	8/8 at CLE L 2-5
6/15 at CLEW6-3	8/9 at CLE L 4-5
6/16 at CLEW 9-3	8/28 at CLE 1-8
6/17 at CLE L 1-4	8/29 at CLEW 4-3
*Indicates games played in Puerto Rico	8/30 at CLE L 3-5

Last Minnesota Sweep	at MIN	at CLE
3-Game	July 27-29, 2012	June 23-25, 2017
4-Game	June 7-10, 1991	Never
Last Cleveland Sweep	at MIN	at CLE
3-Game	April 17-20, 2017	August 29-31, 2016
4-Game	June 16-18, 2017	April 8-11, 2002

SER	IES RESULTS	i, last 20	YEARS
YEAR	HOME	ROAD	TOTALS
1999	1-5	2-4	3-9
2000	4-2	4-3	8-5
2001	3-7	2-7	5-14
2002	7-2	4-6	11-8
2003	4-6	6-3	10-9
2004	7-2	5-5	12-7
2005	5-4	4-6	9-10
2006	6-3 2-7	5-5 2-7	11-8 4-14
2007	7-2	3-6	10-8
2009	6-3	4-5	10-8
2010	6-3	6-3	12-6
2011	4-5	3-6	7-11
2012	6-3	6-3	12-6
2013	3-7	3-6	6-13
2014	4-5	4-6	8-11
2015	6-3	6-4	12-7
2016	4-5	5-5	9-10
2017	1-9	6-3	7-12
2018	5-4	4-6	9-10
ALL-TIME	223-203-1	189-237	412-440-1

ı	Won-Lost Record at Stadium	
۱	Metropolitan Stadium (1961-1981)	75-70-
ı	Metrodome (1982-2009)	109-8
ı	Target Field (2010-present)	38-43
١	Hiram Bithorn Stadium (2018)	1-
ı	Cleveland Stadium (1961-1993)	96-11
۱	Progressive Field (1994-present)	93-12



DETROIT TIGERS

2100 Woodward Ave.,	Detroit, MI 48201
	(313) 471-2000
Comerica Park (41,08	33), opened 2000

P.O. Box 288, Houston, TX 77001-0288

(713) 259-8900

Dimensions (L-C-R)	345-420-330
President & CEO, Ilitch Holdings, Inc.	Christopher Ilitch
Executive VP, Baseball Operations/General Manager	Al Avila
Field Manager	Ron Cardonhiro

President & GEO, Hitch Holdings, Inc	Unristopher mitch
Executive VP, Baseball Operations/General Manager	Al Avila
Field Manager	
Vice President, Communications	
Director, Media Relations	Chad Crunk
2018 Record	64-98 third place Al Central

2010 110001	pracone con
2018 Twins vs. Detroit	
5/21 DET	8/16 DET
5/22 DET	8/17 DET
5/23 DET 1-4	8/18 DET L 5-7
6/12 at DETW 6-4	8/19 DET
6/13 at DET L 2-5	9/17 at DETW 6-1
6/14 at DET 1-3	9/18 at DETW 5-3
8/10 at DET L 3-5	9/19 at DETW 8-2
8/11 at DETW 4-3	9/25 DET L 2-4
8/12 at DET L 2-4	9/26 DET
	9/27 DET

Last Minnesota Sweep	at MIN	at DET
3-Game	May 3-5, 2010	September 17-19, 2018
4-Game	Never	September 21-24, 2017
Last Detroit Sweep	at MIN	at DET
3-Game	September 20-22, 2016	May 16-18, 2016
4-Game	Never	May 27-29, 1983

SERI	ES RESULT	S, LAST 20	YEARS
YEAR	HOME	ROAD	TOTALS
1999	2-4	4-2	6-6
2000	4-3	2-4	6-7
2001	8-1	7-3	15-4
2002	9-1	5-3	14-4
2003	8-1	7-3	15-4
2004	5-5	7-2	12-7
2005	7-2	4-6	11-8
2006	6-4	2-7	8-11
2007	1-8	5-4	6-12
2008	6-3	5-4	11-7
2009	8-2	4-5	12-7
2010	7-2	2-7	9-9
2011	2-7	2-7	4-14
2012	2-7	6-3	8-10
2013	4-5	4-6	8-11
2014	5-4	5-5	10-9
2015	5-5	3-6	8-11
2016	0-9	4-6	4-15
2017	4-5	7-3	11-8
2018	7-3	5-4	12-7
ALL-TIME	231-197	213-213-1	444-410-1

Won-Lost Record at Stadium	
Metropolitan Stadium (1961-1981)	. 81-67
Metrodome (1982-2009)	114-83
Target Field (2010-present)	.36-47
Tiger Stadium (1961-1999)127	-125-1
Comerica Park (2000-present)	. 86-88



HOUSTON ASTROS

Stadium (Capacity)	
Owner and Chairman President, Business Operations	
President, Baseball Operations & General Ma	
Field ManagerVice President, Communications	

Vice President, Communications	Gene Dias
Senior Manager, Communications	Steve Grande
2018 Record	
2018 Twins vs. Houston	

ZUTO TWINS VS. HOUSTON			
4/9 HOU L	0-2	9/3 at HOU L	1-4
4/10 HOUW	4-1	9/4 at HOU L	2-5
4/11 HOUW	9-8	9/5 at HOU L	1-9
Last Minnesota Sweep	at MIN		at HOU
3-Game	August 2-4	, 2013	Never
4-Game	Never		Never

Last Houston Sweep	at MIN	at HOU
3-Game	May 29-31, 2017	September 3-5, 2018
4-Game	Never	Never

ALL-TIME SERIES RESULTS			
YEAR	HOME	ROAD	TOTALS
1997		2-1	2-1
1998		1-1	1-1
1999	1-2		1-2
2000		2-1	2-1
2001	2-1		2-1
2006		2-1	2-1
2009	1-2		1-2
2013	3-0	2-1	5-1
2014	1-2	2-1	3-3
2015	2-1	1-2	3-3
2016	1-3	1-2	2-5
2017	0-3	1-2	1-5
2018	2-1	0-3	2-4
ALL-TIME	13-15	14-15	27-30

Won-Lost Record at Stadium	
Metrodome (1999-2009)	4-5
Target Field (2013-present)	
Astrodome (1997-2000)	
Minute Maid Park (2006-present)	



KANSAS CITY ROYALS

One Royal Way, Kansas City, MO 64129 (816) 921-8000

July 26-28, 2010

June 2-5, 2011

July 20-22, 2018

August 6-8, 1996

August 18-21, 2016

	Kauffman Stadium (37,903), opened 1973
Dimensions (L-C-R)	330-410-330
Owner/Chief Executive Officer	David Glass
President	Dan Glass
Senior Vice President, Baseball Operation Field Manager	ons/General ManagerDayton Moore Ned Yost
Vice President, Communications & Broa	dcastingMike Swanson
Assistant Director Communications	Mike Cummings
2018 Twins vs. Kansas City	
	58-104, fifth place AL Central
5/28 at KCW8-5	8/3 KC
5/29 at KC L 1-2	8/4 KC
5/30 at KCL 8-11	8/5 KCW 6-5
7/9 KC	9/7 KC
7/10 KCL 4-9	9/8 KC L 1-4
7/11 KC	9/9 KC
7/20 at KC 1 5-6	9/13 at KC L 4-6
7/21 at KCL2-4	9/14 at KC L 4-8
7/22 at KC L 3-5	9/15 at KC L 3-10
1122 at No L 3-0	9/16 at KC W 9-6
	J/ 10 at No J-0
Last Minnesota Sweep at MIN	at KC

August 3-5, 2018

October 2-4, 2015

May 7-10, 1999

June 29-July 2, 1970

SERIES RESULTS, LAST 20 YEARS			
YEAR	HOME	ROAD	TOTALS
1999	3-4	5-1	8-5
2000	4-2	1-5	5-7
2001	7-3	6-3	13-6
2002	6-3	8-2	14-5
2003	5-5	3-6	8-11
2004	8-1	4-6	12-7
2005	6-3	7-3	13-6
2006	5-4	7-3	12-7
2007	5-4	4-5	9-9
2008	5-4	7-2	12-6
2009	5-4	7-2	12-6
2010	7-2	6-3	13-5
2011	6-3	4-5	10-8
2012	5-4	6-3	11-7
2013	2-8	2-7	4-15
2014	5-5	3-6	8-11
2015	2-7	5-5	7-12
2016	3-6	1-9	4-15
2017	6-3	5-5	11-8
2018 ALL-TIME	7-2 215-177	2-8 189-209	9-10 404-386

Won-Lost Record at Stadium Metropolitan Stadium (1969-1981)..... Metrodome (1982-2009) 113-90 Target Field (2010-present).... Municipal Stadium (1969-1972)..... ... 17-19 Kauffman Stadium (1973-present)......



Last Kansas City Sweep 3-Game

3-Game

4-Game

4-Game

LOS ANGELES ANGELS

TM	2000 Gene Autry Way, Anaheim, CA 92806 (714) 940-2000
	Angel Stadium (45,517), opened 1966 347-396-348
OwnersPresident	Arte & Carole MorenoJohn Carpino
General Manager	Billy Eppler
Vice President, Communications Director, Communications	Tim Mead Eric Kay
2018 Record	80-82, fourth place AL West
2018 Twins vs. Los Angeles	
5/10 at LAA L 4-7	6/8 LAA L 2-4

6/8 LAA L 2-4
6/9 LAA L 1-2
6/10 LAA
N at

4-Game	September 27-30, 1993	September 22-25, 1988
Last Los Angeles Sweep	at MIN	at LAA
3-Game 4-Game	July 31-August 2, 2009 September 4-7, 2014	June 24-26, 2014 Never

April 15-17, 2016 September 27-30, 1993

SER	ES RESULT	S, LAST 20 Y	YEARS
YEAR	HOME	ROAD	TOTALS
1999	1-3	3-3	4-6
2000	1-5	2-2	3-7
2001	2-1	4-2	6-3
2002	3-3	2-1	5-4
2003	2-1	2-4	4-5
2004	3-3 3-4	1-2 1-2	4-5 4-6
2005	1-2	1-2	2-4
2007	2-1	1-5	3-6
2008	1-3	2-2	3-5
2009	3-3	1-3	4-6
2010	2-1	3-1	5-2
2011	1-2	2-4	3-6
2012	3-3	0-3	3-6
2013	3-0	2-1	5-1
2014	0-4	0-3	0-7
2015	1-3 3-0	1-2	2-5
2016	2-1	1-2 3-1	4-2 5-2
2017	1-2	2-2	3-4
ALL-TIME	174-187	171-187	345-374

Won-Lost Record at Stadium Metropolitan Stadium (1961-1981)..... Metrodome (1982-2009) Target Field (2010-present)..... ... 75-82 16-16 Wrigley Field (1961)4-5 Dodger Stadium (1962-1965). . 19-17 Angel Stadium (1966-present)......148-165

3-Game



NEW YORK YANKEES

One East 161st St	t., Bronx,	NY 10451
	(718)	293-4300

Stadium (Capacity)			
Dimensions (L-C-R)			318-408-314
Managing General Partner	/Co-Chairperson		Hal Z. Steinbrenner
General Partner/Co-Chair	person		Hank G. Steinbrenner
President			Randy Levine
Senior Vice President/Gen	eral Manager		Brian Cashman
Field Manager			
Vice President, Communic			
Assistant Director, Baseball			
2018 Record	1	00-62, second p	olace AL East (Wild Card)
2018 Twins vs. New York			
4/23 at NYY L	1-14	9/10 NYY	L2-7
4/24 at NYY L	3-8	9/11 NYY	W10-5
4/25 at NYY L	4-7	9/12 NYY	W3-1
4/26 at NYY L	3-4		
Last Minnesota Sweep 3-Game	at MIN		at NYY
3-Game	September 6-8	, 1991	August 9-11, 1968
4-Game	July 3-5, 1967		Never
Last New York Sween	at MIN		at NYY

July 7-9, 2009 July 1-4, 2013

SERI	ES RESULT	S, LAST 20	YEARS
YEAR	HOME	ROAD	TOTALS
1999	2-4	2-2	4-6
2000	2-2	3-3	5-5
2001	2-1	2-1	4-2
2002	0-3	0-3	0-6
2003	0-4	0-3	0-7
2004	2-1	0-3	2-4
2005	2-1	1-2	3-3
2006	2-1	1-2	3-3
2007	1-2	1-3	2-5
2008	4-3	0-3	4-6
2009	0-3	0-4	0-7
2010	1-2	1-2	2-4
2011	1-3	1-3	2-6
2012	1-2	2-2	3-4
2013	0-4	2-1	2-5
2014	1-3	2-1	3-4
2015	1-2	0-3	1-5
2016	1-3	1-2	2-5
2017	2-1	0-3	2-4
2018	2-1	0-4	2-5
ALL-TIME	143-175	116-191-1	259-366-1

			200 000 1
Won-Lost Re	ecord at Stac	lium	
Metropolitan	Stadium (19	61-1981)	69-77
Metrodome (1982-2009).		64-77
Target Field	(2010-preser	nt)	10-21
Yankee Stad	ium I (1961-1	73;76-08)	.103-159-1
Shea Stadiu	m (1974-197	5)	4-7
Yankee Stad	ium II (2009-	present)	9-25



3-Game

4-Game

4-Game

Last Oakland Sweep

3-Game

4-Game

OAKLAND ATHLETICS

September 18-20, 2017 April 23-26, 2018

7000 Coliseum Way, Oakland, CA 94621

(510) 638-4900

July 18-20, 1997

at OAK

August 13-15, 1993

May 30-June 1, 2016

September 19-22, 2013

Stadium (Capacity)....Oakland Coliseum (48,592), opened 1966 Dimensions (L-C-R)..... Executive Vice President, Baseball Operations Billy Beane General Manager......David Forst Field Manager Director, Baseball InformationFernando Alcala 2018 Record..... 97-65, second place AL West (Wild Card 2018 Twins vs. Oakland 9/21 at OAK...... L 6-7 9/22 at OAK......L2-3 8/25 OAK...... L 2-6 9/23 at OAK.......W....... 5-1 8/26 OAK...... L 2-6 Last Minnesota Sweep at MIN at OAK

May 28-30, 2012

at MIN

July 12-15, 2007

April 7-10, 2014 April 9-12, 1981

SERI	ES RESULT	S, LAST 20 Y	(EARS
YEAR	HOME	ROAD	TOTALS
1999	5-1	2-4	7-5
2000	1-5	4-2	5-7
2001	3-3	2-1	5-4
2002	1-2	2-4	3-6
2003	6-0	2-1	8-1
2004	1-3	1-2	2-5
2005	1-3	3-3	4-6
2006	5-1	1-3	6-4
2007	4-0	1-2	5-2
2008	2-1	3-4	5-5
2009	1-2	3-4	4-6
2010	4-2	2-1	6-3
2011	1-2	3-2	4-4
2012	3-3	1-2	4-5
2013	1-2	0-4	1-6
2014	0-3	1-3	1-6
2015	3-1	1-2	4-3
2016	2-1	0-3	2-4
2017	2-1	1-2	3-3
2018	1-3	1-2	2-5
ALL-TIME*	172-135	130-170	302-305

*excludes 1961-1967 vs. Kansas City Athletics

Won-Lost Record at Stadium	
Metropolitan Stadium (1968-1981)	69-46
Metrodome (1982-2009)	86-71
Target Field (2010-present)	17-18
Oakland Calicoum (1000 present)	120 170

A TIME

SEATTLE MARINERS

1250 First Avenue South, Seattle, WA 98134 Mailing Address: P.O. Box 4100, Seattle, WA 98194 (206) 346-4000

Stadium (Capacity) Dimensions (L-C-R)	T-Mob	ile Park (47,929), opened 1999 331-401-326
Chairman & Managing Partnersident & CEO	er	John Stanton Kevin Mather
Field Manager	-	erationsJerry Dipoto Scott Servais
Vice President, Communicat Senior Manager, Baseball Int	ions ormation	Tim Hevly Kelly Munro
2018 Record		89-73, third place AL West
2018 Twins vs. Seattle	100	
4/5 SEA		t SEA1-2
4/7 SEA L 4		t SEA L 3-4
5/14 SEAL	0-1 5/27 8	t SEA L 1-3
Last Minnesota Sweep	at MIN	at SEA
3-Game	July 30-August 1, 2010	May 27-29, 2016
4-Game		
Last Seattle Sweep	at MIN	at SEA
3-Game	September 13-15, 1996	May 25-27, 2018

May 29-June 1, 2003

SER	IES RESULTS	, LAST 20	YEARS
YEAR	HOME	ROAD	TOTALS
1999	3-3	1-5	4-8
2000	2-4	1-5	3-9
2001	1-5	0-3	1-8
2002	2-1	3-3	5-4
2003	1-5	2-1	3-6
2004	3-0	2-4	5-4
2005	3-1	3-3	6-4
2006	4-1	1-2	5-3
2007	1-2	5-1	6-3
2008	3-0	2-4	5-4
2009	4-3	1-2	5-5
2010	3-0	3-4	6-4
2011	2-4	1-1	3-5
2012	1-3	1-5	2-8
2013	2-1	2-2	4-3
2014	2-1	3-1	5-2
2015	2-2	2-1	4-3
2016	1-2	3-0	4-2
2017	2-2	1-2	3-4
2018	1-2	0-3	1-5
ALL-TIME	119-106-1	98-124	217-230-1

 Won-Lost Record at Stadium
 17-18-1

 Metropolitan Stadium (1977-1981)
 17-18-1

 Metrodome (1982-2009)
 86-71

 Target Field (2010-present)
 16-17

 Kingdome (1977-1999)
 62-77

 Safeco Field (1999-present)
 37-49

Never



4-Game

TAMPA BAY RAYS

	One	e Tropicana Drive, St. Petersburg, FL 33705 (727) 825-3242
Stadium (Capacity) Dimensions (L-C-R)		Tropicana Field (25,025), opened 1990 315-404-322
Presidents	ball Operations/	Stuart Sternberg
2018 Record		90-72, third place AL East
2018 Twins vs. Tampa Bay 4/20 at TB L 4/21 at TB L L 4/22 at TB L	1-10	7/12 TB W 5-1 7/13 TB W 11-8 7/14 TB L 6-19 7/15 TB W 11-7
	July 1-3, 2005	at T B 5 May 6-8, 2005 006 Never
Last Tampa Bay Sweep 3-Game 4-Game	July 18-20, 20	at TB 014 April 20-22, 2018 July 8-11, 2013

ALL-TIME SERIES RESULTS			
YEAR	HOME	ROAD	TOTALS
1999	1-3	4-2	5-5
2000	3-3	1-3	4-6
2001	1-2	0-4	1-6
2002	4-0	1-2	5-2
2003	3-0	3-0	6-0
2004	3-3	1-2	4-5
2005	3-0	3-0	6-0
2006	4-0	2-1	6-1
2007	2-2	1-2	3-4
2008	1-1	2-2	3-3
2009	2-1	1-2	3-3
2010	1-3	2-2	3-5
2011	2-4	1-3	3-7
2012	0-3	1-2	1-5
2013	1-2	0-4	1-6
2014	0-3	2-1	2-4
2015	2-1	2-1	4-2
2016	1-3	2-1	3-4
2017	1-2	1-2	2-4
2018	3-1	0-3	3-4
ALL-TIME	42-39	33-41	75-80

Won-Lost Record at Stadium	
Metrodome (1998-2009)	31-17
Target Field (2010-present)	11-22
Tropicana Field (1998-present)	

TEXAS RANGERS

1000 Ballpark Way, Arlington, TX 76011 (817) 273-5222

	Ray C. Davis, Bob R. Simpson
	I Manager
Executive Vice President, Communicati	ons
2018 Record	
2018 Twins vs. Texas	
	8/31 at TEX 10-7
6/23 TEX L 6-10 6/24 TEX W 2-0	9/1 at TEX L 4-7 9/2 at TEX L 4-18

Last Minnesota Sweep	at MIN	at TEX
3-Game	September 3-5, 2010	September 7-9, 1976
4-Game	Never	Never
Last Texas Sweep	at MIN	at TEX
3-Game	April 13-15, 2012	July 8-10, 2003
4-Game	April 22-25, 1999	June 26-28, 1987

SER	IES RESULT	S, LAST 20 Y	/EARS
YEAR	HOME	ROAD	TOTALS
1999	0-6	0-6	0-12
2000	5-1	3-3	8-4
2001	1-2	3-3	4-5
2002	4-2	2-1	6-3
2003	3-0	2-4	5-4
2004	3-0	2-2	5-2
2005	2-4	1-2	3-6
2006	1-2	3-3	4-5
2007	5-1	2-1	7-2
2008	4-3	1-2	5-5
2009	2-1	4-3	6-4
2010	6-0	1-3	7-3
2011	3-1	2-2	5-3
2012	0-3	2-5	2-8
2013	2-2	2-1	4-3
2014	1-3	1-2	2-5
2015	2-1	1-2	3-3
2016	2-1	3-1	5-2
2017	2-2	2-1	4-3
2018	1-2	1-2	1-2
ALL-TIME*	146-122	124-151	270-273

*excludes 1961-1971 vs. Washington Senators



TORONTO BLUE JAYS

1 Blue Jays Way, Suite 3200, Toronto, Ontario M5V 1J1

Vice Chairman, Rogers Communications Inc	Phil Lind
President & Chief Executive Officer	Mark Shapiro
Executive Vice President, Baseball Operations/General Manager	Ross Atkins
Field Manager	Charlie Montovo
Director, Baseball Media	Richard Griffin

8-3
5-0
12-6

Last Minnesota Sweep	at WIIN	at IUH
3-Game	July 26-28, 2002	July 23-25, 2018
4-Game	July 21-23, 1979	Neve
Last Toronto Sweep	at MIN	at TOR

Last Toronto Sweep	at MIN	at TOR
3-Game	September 6-8, 2013	August 26-28, 2016
4-Game	Never	August 3-6, 2015

SERI	ES RESULT	S, LAST 20 '	YEARS
YEAR	HOME	ROAD	TOTALS
1999	3-3	1-3	4-6
2000	2-1	3-3	5-4
2001	1-3	1-2	2-5
2002	3-0	3-1	6-1
2003	0-3	3-0	3-3
2004	2-1	2-1	4-2
2005	2-1	2-1	4-2
2006	1-3	1-2	2-5
2007	4-3	0-3	4-6
2008	0-3	0-3	0-6
2009	1-3	2-2	3-5
2010	1-3	2-3	3-6
2011	0-3	1-2	1-5
2012	2-2	0-3	2-5
2013	0-3	1-2	1-5
2014	2-1	2-1	4-2
2015	2-1	0-4	2-5
2016	1-3	0-3	1-6
2017	2-2	2-1	4-3
2018	1-2	3-0	4-2
ALL-TIME	93-104	76-116	169-220

Won-Lost Record at Stadium	
Metropolitan Stadium (1961-1981)	20-5
Metrodome (1982-2009)	62-79
Target Field (2010-present)	11-20
Exhibition Stadium (1977-May 1989)	30-40
Rogers Centre (June 1989-present)	46-76



ARIZONA DIAMONDBACKS

401 East Jefferson St., Phoenix, AZ 85004 (602) 462-6500

Stadium (Capacity)	Chase Field (48,618), opened 1998
Dimensions (L-C-R)	330-407-335
Managing General Partner	Ken Kendrick
President & Chief Executive Officer	Derrick Hall
Executive Vice President & General Manager	Mike Hazen
Field Manager	Torev Lovullo
Senior Vice President, Content & Communication:	sJosh Rawitch
Senior Director, Player and Media Relations	
	Pat O'Connell
2018 Record	82-80, third place NL West

YEAR	HOME	ROAD	TOTALS
2003	1-2		1-2
2004		2-1	2-1
2005		2-1	2-1
2008	3-0		3-0
2011		0-3	0-3
2014	2-1		2-1
2017	3-0		3-0
ALL-TIME	9-3	4-5	13-8

 Won-Lost Record at Stadium
 4-2

 Metrodome (2003-2008)
 5-1

 Crarget Field (2014-present)
 5-1

 Chase Field (2004-present)
 4-5

2018 Twins vs. Arizona None

Last Minnesota Sweep	at MIN	at ARI
2-Game	Never	Never
3-Game	August 18-20, 2017	Never
Last Arizona Sweep	at MIN	at ARI
2-Game	Never	Never
3-Game	Never	May 20-22, 2011

Braves

ATLANTA BRAVES

755 Battery Avenue, SE, Atlanta, GA 30339-3017 (404) 614-1463

Stadium (Capacity) Dimensions (L-C-R)	SunTrust Park (41,084), opened 2017 335-400-325
Chairman	Terry McGuirk
	Derek Schiller
Executive Vice President/General Mana	gerAlex Anthopoulos
Field Manager	
Vice President, Communications	Beth Marshall
	Jonathan Kerber

ALL-TIME SERIES RESULTS				
YEAR	HOME	ROAD	TOTALS	
2002	1-2	80	1-2	
2007	3-0	=-	3-0	
2010	1-2		1-2	
2013		0-3	0-3	
2016	0-2	2-0	2-2	
ALL-TIME	5-6	2-3	7-9	

 Won-Lost Record at Stadium
 4-2

 Metrodome (2002-07)
 4-2

 Target Field (2010-present)
 1-4

 Turner Field (2013-16)
 2-3

2018 Twins vs. Atlanta None

Last Minnesota Sweep 2-Game	at MIN Never	at ATL August 16-17, 2016
3-Game	June 12-14, 2007	Never
Last Atlanta Sweep	at MIN	at ATL
2-Game	July 26-27, 2016	Never
3-Game	Never	May 20-22, 2013



CHICAGO CUBS

1060 West Addison	St.,	Chicago,	IL 60	0613-4	397
		(773)	404-2	827

Stadium (Capacity) Dimensions (L-C-R)	
Chairman	
	Theo Epstein
Executive Vice President, General Manager	Jed Hoyer
Field Manager	Joe Maddon
Director, Media Relations	Peter Chase
Assistant Director, Media Relations	Jason Carr

2018 Twins vs. Chicago

2-Game

3-Game

6/29 a	t CHC L	6-10
6/30 a	t CHC L	9-14
7/1a	t CHC L	10-11

Last Minnesota Sweep at MIN 2-Game Never		at CHC Never	
3-Game	June 23-25, 2006	Never	
Last Chicago Sweep	at MIN	at CHC	

Never

Never

ALL-TIME SERIES RESULTS				
YEAR	HOME	ROAD	TOTALS	
1997	A 244.3	1-2	1-2	
1998	2-1		2-1	
1999		1-2	1-2	
2000	1-2		1-2	
2001		0-3	0-3	
2006	3-0	THE HOUSE	3-0	
2009		2-1	2-1	
2012	2-1		2-1	
2015	1-2		1-2	
2018		0-3	0-3	
ALL-TIME	9-6	4-11	13-17	

Won-Lost Record at Stadium
Metrodome (1998-2006) 6-3
Target Field (2012-present)
Wrigley Field (1997-present) 4-11



CINCINNATI REDS

100 Joe Nuxhall Way, Cincinnati, OH 45202 (513) 765-7800

Never

June 29-July 1, 2018

June 2-4, 2000

01:45-4:-045-	325
Chief Executive Officer	llini
President of Baseball Operations	ams
Vice President, General Manager	(rall
Field Manager	Bell
Vice President, Media Relations	
Director, Media RelationsLarry He	rms
Director, Media Relations, Digital Content	

2018 Record	6	-95	fifth	place	NL	Cent	ra

2018 Twins vs. Cincinnati

3-Game

4/2/	UIIV	L J-1J
4/28	CIN	W3-1
4/29	CIN	L2-8

Last Minnesota Sweep	at MIN	at CIN
2-Game	Never	Never
3-Game	July 7-8, 2001	Never
Last Cincinnati Sweep	at MIN	at CIN
2-Game	Never	Never

Never

ALL-TIME SERIES RESULTS				
YEAR	HOME	ROAD	TOTALS	
1997	2-1		2-1	
1998		1-2	1-2	
1999	2-1		2-1	
2000		0-3	0-3	
2001	3-0		3-0	
2012		2-1	2-1	
2015		1-2	1-2	
2018	1-2	100	1-2	
ALL-TIME	8-10	4-8	12-12	

Won-Lost Record at Stadium Metrodome (1997-2001) 7-2 Target Field (2010-present) 1-2 Cinergy Field (1998-2000) 1-5 Great American Ball Park (2012-present) 3-3



COLORADO ROCKIES

2001 Blake St., Denver, CO 80205 (303) 292-0200

Stadium (Capacity)	Coors Field (50,398), opened 1995
Dimensions (L-C-R)	347-415-350
Owner, Chairman & Chief Executive Officer	Richard L. Monfort
Owner, General Partner	Charlie Monfort
Senior Vice President, General Manager	Jeff Bridich
Field Manager	Bud Black
Senior Director, Communications	Warren Miller

2018	Twins	VS.	Colorado
None			

Last Minnesota Sweep	at MIN	at COL
2-Game	Never	Never
3-Game	Never	Never
Last Colorado Sweep	at MIN	at COL
2-Game	Never	Never
3-Game	Never	Never

ALL-TIME SERIES RESULTS				
YEAR	HOME	ROAD	TOTALS	
2003	2-1	12	2-1	
2008		1-2	1-2	
2010	2-1		2-1	
2014		2-1	2-1	
2017	1-2		1-2	
ALL-TIME	5-4	3-3	8-7	

Won-Lost Record at Stadium	
Metrodome (2003)	2-1
Target Field (2010-present)	3-3
Coors Field (2008-present)	3-3



LOS ANGELES DODGERS

1000 Vin Scully Avenue, Los Angeles, CA 90012 (323) 224-1301

Dadger Stadium (EC 000) ananod 1000

	Dodger Stadium (56,000), opened 1962 330-395-330
Obsisses and Ossess	Mark Walter
President and Chief Executive Officer	Stan Kasten
President of Baseball Operations	Andrew Friedman
General Manager	Farhan Zaidi
Field Manager	Dave Roberts
Senior Director, Public Relations	Joe Jareck
Managers, Public Relations	Juan Dorado and Jesus Quinonez

2018 Twins vs. Los Angeles None

Last Minnesota Sweep 2-Game	at MIN Never	at LAD Never
3-Game	June 26-28, 2006	Never
Last Los Angeles Sweep	at MIN	at LAD
2-Game	Never	Never
3-Game	April 30-May 1, 2014	July 24-26, 2017

ALL-TIME SERIES RESULTS			
YEAR	HOME	ROAD	TOTALS
2005	1.44	1-2	1-2
2006	3-0		3-0
2011	2-1		2-1
2014	0-3		0-3
2017		0-3	0-3
ALL-TIME	5-4	1-5	6-9

Won-Lost Record at Stad	ium
Metrodome (2006)	3-0
Target Field (2011-presen	t)2-4
Dodger Stadium (2005-pr	esent)1-5



MIAMI MARLINS

501 Marlins Way, Miami, FL 33125 (305) 480-1300 Marlins Park (37,442), opened 2012

One Brewers Way, Milwaukee, WI 53214

Dimensions (L-C-R)	344-422-335
Chairman & Principal Owner	Bruce Sherman
Chief Executive Officer	Derek Jeter
President, Baseball Operations	Michael Hill
Field Manager	Don Mattingly
Vice President, Communications & Broadcasting	Jason Latimer

2018 Twins vs. Miami

None

Last Minnesota Sweep 2-Game	at MIN Never	at MIA Never
3-Game	Never	Never Never
Last Miami Sweep	at MIN	at MIA
2-Game	Never	June 25-26, 2013
3-Game	Never	Never

ALL-TIME SERIES RESULTS			
YEAR	HOME	ROAD	TOTALS
2002	2-1		2-1
2007		2-1	2-1
2013	1-1	0-2	1-3
2016	2-1		2-1
ALL-TIME	5-3	2-3	7-6

ALL-TIME	J-3	2-3	1-0
Won-Lost Re	cord at Stad	ium	
Metrodome (2	2002)		2-1
Target Field (2013-presen	t)	3-2
Marlins Park	(2013-prese	nt)	0-2



MILWAUKEE BREWERS

 \$\text{Stadium (Capacity)}\$...
 Miller Park (41,900), opened 2001

 Dimensions (L-C-R)
 344-400-345

Chairman & Principal Owner	Mark Attanasio
President, Baseball Operations & General Manager	David Stearns
Field Manager	Craig Counsell
Senior Director, Media Relations	Mike Vassallo
Senior Manager, Media Relations	Ken Spindler

2018 Record.......96-67, first place NL Central

2018 Twins vs. Milwaukee	
5/18 MIL L 3-8	7/2 at MIL L 5-6
5/19 MIL L 4-5	7/3 at MIL L 0-2
5/20 MIL	7/4 at MIL L 2-3

Last Minnesota Sweep	at MIN	at MIL
2-Game	August 7-8, 2017	August 9-10, 2017
3-Game	May 22-24, 2009	September 15-17, 1978

Last Milwaukee Sweep	at MIN	at MIL
2-Game	June 24-25, 1998	Never
3-Game	July 8-10, 1988	July 2-4, 2018
4-Game	May 17-20, 1996	August 24-27, 1995

YEAR	HOME	ROAD	TOTALS
1999		2-0	2-0
2000	1-2		1-2
2001		2-1	2-1
2002	2-1	2-1	4-2
2003	2-1	1-2	3-3
2004	1-2	1-2	2-4
2005	2-1	1-2	3-3
2006	3-0	2-1	5-1
2007	1-2	2-1	3-3
2008	2-1	2-1	4-2
2009	3-0	2-1	5-1
2010	2-1	0-3	2-4
2011	2-1	0-3	2-4
2012	1-2	2-1	3-3
2013	2-0	2-0	4-0
2014	1-1	1-1	2-2
2015	1-2	1-2	2-4
2016	1-1	1-1	2-2
2017	2-0	2-0	4-0
2018	1-2	0-3	1-5
ALL-TIME*	122-103	107-119	229-222

*excludes 1969 vs. Seattle Pilots



NEW YORK METS

123-01 Roosevelt Ave, NY 11368 (718) 565-4330

Stadium (Capacity)	
Dimensions (L-C-R)	
Chairman & Chief Executive Officer	Fred Wilpon
President	Saul B. Katz
General Manager	
Field Manager	Mickey Callaway
Executive Director, Media Relations	
Director, Media Relations	
2018 Record	77-85, fourth place NL East

YEAR	HOME	ROAD	TOTALS
2002	والعدر	1-2	1-2
2004	3-0		3-0
2007		2-1	2-1
2010		1-2	1-2
2013	0-3		0-3
2016	<u> </u>	0-3	0-3
ALL-TIME	3-3	4-8	7-11

 Won-Lost Record at Stadium

 Metrodome (2004)
 3-0

 Target Field (2013-present)
 0-3

 Shea Stadium (2002-2007)
 3-3

 Citi Field (2010-present)
 1-2

2018 Twins vs. New York None

Last Minnesota Sweep 2-Game	at MIN Never	at NYM Never
3-Game	June 8-10, 2004	Never Never
Last New York Sweep	at MIN	at NYM
2-Game	Never	Never
3-Game	April 12-13, August 19, 2013	September 16-18, 2016



PHILADELPHIA PHILLIES

 Stadium (Capacity)
 Citizens Bank Park (43,651), opened 2004

 Dimensions (L-C-R)
 329-401-330

 Managing Partner
 John Middleton

 President
 Andy MacPhail

 Chairman
 David Montgomery

One Citizens Bank Way, Philadelphia, PA 19148

(215) 463-6000

 Managing Partner
 John Middleton

 President
 Andy MacPhail

 Chairman
 David Montgomery

 Vice President, General Manager
 Matt Klentak

 Field Manager
 Gabe Kapler

 Director, Communications
 Greg Casterioto

 Manager, Baseball Communications
 Chris Ware

2018 Twins vs. Philadelphia None

Last Minnesota Sweep	at MIN	at PHI
2-Game	Never	Never
3-Game	Never	Never Never
Last Philadelphia Sweep	at MIN	at PHI
2-Game	Never	Never
3-Game	Never	Never

ALL-TIME SERIES RESULTS			
YEAR	HOME	ROAD	TOTALS
2002	44	2-1	2-1
2004	1-2		1-2
2010		2-1	2-1
2012	1-2		1-2
2013	2-1		2-1
2016	2-1	8-8-2	2-1
ALL-TIME	6-6	4-2	10-8

Won-Lost Record at Stadium	
Metrodome (2004)1-2	
Target Field (2012-present)5-4	
Veterans Stadium (2002)2-1	
Citizens Bank Park (2010-present)2-1	



PITTSBURGH PIRATES

Last Pittsburgh Sweep			at PIT
2-Game 3-Game	August 14-15 Never	, 2018	May 19-20, 2015 June 16-18, 2006
Last Minnesota Sweep	at MIN		at PIT
4/4 at PIT 7	-3	8/15 PIT	W 6-4
2018 Twins vs. Pittsburgh	-5	8/14 PIT	W5-2
2018 Record		82-79	, fourth place NL Central
Chairman of the Board President. Executive Vice President, Gen Field Manager Director, Baseball Communic Director, Media Relations	eral Manager		Frank Coonelly Neal Huntington Clint Hurdle Jim Trdinich
Stadium (Capacity) Dimensions (L-C-R)		PNC Par	k (38,747), opened 2001 325-399-320
тм			St., Pittsburgh, PA 15212 (412) 323-5000

July 29-28, 2015

Never

YEAR	HOME	ROAD	TOTALS
1997	2-1		2-1
1998		1-2	1-2
1999	2-1		2-1
2000		1-2	1-2
2001	2-1		2-1
2006		3-0	3-0
2009	2-1		2-1
2012		1-2	1-2
2015	0-2	2-0	2-2
2018	2-0	1-1	3-1
ALL-TIME	10-6	9-7	19-13

Won-Lost Record at Stadium	
Metrodome (1997-2009)	8-4
Target Field (2015-present)	2-2
Three Rivers Stadium (1998-2000)	2-4
PNC Park (2006-present)	7-3



2-Game

3-Game

ST. LOUIS CARDINALS

Never

Never

700 Clark St., St. Louis, MO 63102

	V 0 5	700 Oldik St., St. Louis, MO 03102	
		(314) 345-9600	
		ch Stadium (44,494), opened 2006 336-400-335	
President of Baseball Oper Vice President, General Ma	ationsnager	William O. DeWitt, Jr. John Mozeliak Michael Girsch Mike Shildt	
Director, Communications		Brian Bartow Michael Whitty	
2018 Record:		88-74, third place NL Central	
2018 Twins vs. St. Louis			
5/7 at STL W 5/8 at STL W	6-0 5/15 7-1 5/16	STL	
Last Minnesota Sweep 2-Game 3-Game	June 17-18, 2015	at STL May 7-8, 2018 Never	
Last St. Louis Sweep	at MIN	at STL	
		July 15-17, 2001	
2-Game 3-Game Last St. Louis Sweep 2-Game	June 17-18, 2015 Never at MIN Never	May 7-8, 2018 Never at STL June 15-16, 2015	

ALL-TIME SERIES RESULTS			
YEAR	HOME	ROAD	TOTALS
1997		0-3	0-3
1998	2-1		2-1
1999	==	2-1	2-1
2000	2-1		2-1
2001		0-3	0-3
2009		2-1	2-1
2015	2-0	0-2	2-2
2018	1-1	2-0	3-1
ALL-TIME	7-3	6-10	13-13

The same of the sa	
Won-Lost Record at Stadium	
Metrodome (1998-2000)	4-2
Target Field (2015-present)	3-1
Busch Stadium II (1966-2005)	2-7
Rusch Stadium III (2006-present)	1-1



SAN DIEGO PADRES

100 Park Boulevard, San Diego, CA 92101 (619) 795-5000

Stadium (Capacity)	PETCO Park (40,204), opened 2004
Dimensions (L-C-R)	336-396-322
Executive Chairman	Ron Fowler
Executive Vice President/General Manager	A.J. Preller
Field Manager	Andy Green
Director, Communications	Craig Hughner
Senior Manager, Business Communications & Sp	panish Relations Danny Sanchez
Senior Manager, Media Relations & Baseball Inf	ormation Darren Feeney
Manager, Media Relations & Baseball Information	onJP Nolan

2018 Record	
-------------	--

2018 Twins vs. San Diego

None

Last Minnesota Sweep	at MIN	at SD
2-Game	September 12-13, 2017	May 20-21, 2014
3-Game	June 17-19, 2011	June 24-26, 2008
Last San Diego Sweep	at MIN	at SD
2-Game	Never	Never
3-Game	Never	Never

ALL-TIME SERIES RESULTS			
YEAR	HOME	ROAD	TOTALS
2003	1200	2-1	2-1
2005	1-2		1-2
2008		3-0	3-0
2011	3-0		3-0
2014	1-1	2-0	3-1
2017	2-0	1-1	3-1
TOTALS	7-3	8-2	15-5

Won-Lost Record at Stadium	
	1.0
Metrodome (2005)	
Target Field (2011-present)	
Qualcomm Stadium (2003)	
PETCO Park (2008-present)	6-1



SAN FRANCISCO GIANTS

24 Willie Mays Plaza, San Francisco, CA 94107 (415) 972-2000

Stadium (Capacity) Dimensions (L-C-R)		
President & Chief Executive Officer	Laurence M. Baer	
President, Baseball Operations	Farhan Zaidi	
Executive Vice President	Brian Sabean	
Field Manager	Bruce Bochy	
Senior Director, Media Relations		
Manager, Media Relations		

2018 Twins vs. San Francisco None

Last Minnesota Sweep 2-Game	at MIN Never	at SF Never
3-Game	Never	Never Never
Last San Francisco Sweep	at MIN	at SF
2-Game	Never	Never
3-Game	Never	May 23-25, 2014

ALL-TIME SERIES RESULTS			
YEAR	HOME	ROAD	TOTALS
2003		2-1	2-1
2005	1-2		1-2
2011		1-2	1-2
2014	Access 7. To a constant	0-3	0-3
2017		2-1	2-1
ALL-TIME	1-2	5-7	6-9

Won-Lost Record at Stadium
Metrodome (2005)1-2
AT&T Park (2003-present)5-7



3-Game

WASHINGTON NATIONALS

1500 South Capitol St., S.E., Washington, D.C. 20003 (202) 640-7000

Stadium (Capacity)Nation Dimensions (L-C-R)	
Managing Principal Owner	
President of Baseball Operations/General Manager	
Field Manager	
Executive Director, Communications	
Director, Communications	
2018 Record	82-80, second place NL Eas
2018 Twins vs. Washington None	

Last Minnesota Sweep	at MIN	at WAS
2-Game	Never	Never
3-Game	June 17-19, 2008	June 15-17, 2004 (Montreal)
Last Washington Sweep	at MIN	at WAS

ALL-TIME SERIES RESULTS				
YEAR	HOME	ROAD	TOTALS	
2004		3-0 (MTL)	3-0	
2007	1-2		1-2	
2008	3-0		3-0	
2013		1-2	1-2	
2016		0-3	0-3	
TOTALS*	4-2	1-5	5-7	

*excludes 2004 at Montreal Expos

Won-Lost Record at Stadium	
Metrodome (2007-08)	4-2
Olympic Stadium in Montreal (2004)	3-0
Nationals Park (2013-present)	1-2

TOP ACTIVE OPPOSITION VS. TWINS HITTERS BATTING AVERAGE (MIN. 100 AB) HOME RUNS 1. Miguel Cabrera......41 1. Alex Gordon211 2. Miguel Cabrera.....205 Carlos Santana......25 5. Edwin Encarnacion......24 5. Salvador Perez.....141 Jose Bautista.....24 6. Eric Hosmer......133 7. Michael Brantley 131 7. lan Kinsler......23 8. Manny Machado.......342 8. Salvador Perez.....22 Jason Kipnis131 9. Melky Cabrera126 10. Carlos Santana 124 **PITCHERS** STRIKEOUTS FRA (MIN. 75.0 IP) 1. Felix Hernandez2.26 1. CC Sabathia20 2. Danny Duffy.....2.58 2. Justin Verlander.....19 2. CC Sabathia 213 3. Rick Porcello12 3. Chris Sale......168 3. David Price......2.62 4. Corev Kluber 156 4. Justin Verlander......3.00 4. Bartolo Colon11 5. Chris Sale10 David Price10 6. Jose Quintana......124 6. Doug Fister......3.36 James Shields 124 7. Corev Kluber.....9 7. Corev Kluber 3.45 Max Scherzer9 8. Jason Vargas 3.49 James Shields......9 Rick Porcello......120 9. Jon Lester 3.66 10. Felix Hernandez.....8 Jason Vargas.....8

April 22-24, 2016

2018 TWINS INTERLEAGUE PLAY

DATE	OPPONENT	W/L	SCORE	WINNER	LOSER	RECORD	ALL-TIME
4/2	at Pittsburgh	90000 E 1000	4-5	Taillon	Lynn	0-1	203-180
4/4	at Pittsburgh	W	7-3	Rogers	Nova	1-1	204-180
4/27	Cincinnati	L	9-15	Hernandez	Duffey	1-2	204-181
4/28	Cincinnati	W	3-1	Odorizzi	Romano	2-2	205-181
4/29	Cincinnati	ella 0L	2-8	Mahle	Berríos	2-3	205-182
5/7	at St. Louis	W	6-0	Romero	Gant	3-3	206-182
5/8	at St. Louis	W	7-1	Odorizzi	Martinez	4-3	207-182
5/15	St. Louis	W	4-1	Berríos	Cecil	5-3	208-182
5/16	St. Louis	L	5-7	Hicks	Lynn	5-4	208-183
5/18	Milwaukee	L	3-8	Suter	Gibson	5-5	208-184
5/19	Milwaukee	L	4-5	Hader	Reed	5-6	208-185
5/20 6/29	Milwaukee	W	3-1	Reed	Williams	6-6	209-185
6/29	at Chicago-NL	L	6-10	Montgomery	Berríos	6-7	209-186
6/30	at Chicago-NL	L	9-14	Wilson	Hildenberger	6-8	209-187
7/1	at Chicago-NL	L	10-11	Lester	Lynn	6-9	209-188
7/2	at Milwaukee	L	5-6	Knebel	Littell	6-10	209-189
7/3	at Milwaukee	L	0-2	Guerra	Odorizzi	6-11	209-190
7/4	at Milwaukee	L	2-3	Jeffress	Berríos	6-12	209-191
8/14	Pittsburgh	W	5-2	Odorizzi	Taillon	7-12	210-191
8/15	Pittsburgh	W	6-4	Moya	Santana	8-12	211-191

	T	WINS INTERLEAGUE PLAY	RECORD BY YE
1997	7-8	2008	14-4
1998	7-9	2009	12-6
1999	10-7	2010	8-10
2000	7-11	2011	8-10
2001	9-9	2012	9-9
2002	10-8	2013	8-12
2003		2014	9-11
2004	11-7	2015	8-12
2005	8-10	2016	8-12
2006	16-2	2017	13-7
2007	11-7	2018	8-12



JAR.

TWINS INTERLEAGUE PLAY HISTORY PITCHERS HITTING TEAM RECORDS YEAR Last Minnesota Sweep......2-0, August 14-15, 2018 vs. PIT 1998 0 ...0 .313 16 0 Last Sweep of Minnesota 0-3, July 2-4, 2018 at MIL 1999 056 18 0 2000 .176 Largest Margin, Victory......16 runs, 9/12/17 vs. SD (16-0) 2001 .353 0 Largest Margin, Defeat 15 runs, 6/27/11 vs. LAD (0-15) 2002 .227 2003 .200 08 2004 n .143 091 10 2006 .105 19 0 Twins Home Record..... 2007 .080 18 2008 .277 2009 10 .000 2010 .176 2011 .150 20 2012 .053 19 2013 .053 19 0 2014 091 14 2015 150 20 10 2016 .125 24 0 14 2017 174 2018 .100 20 0 .142 INDIVIDUAL HIGHS **PITCHING** WINS, Career..... AVERAGE (min. 150 PA), Career 16 | Santana .350, Young Season..... 5. Liriano. (2006) LOSSES, Career11, Radke Season..... SAVES, Career Season 6, 7x, last Perkins (2015)



HISTORY & RECURDS



TWINS ANNUAL TEAM BATTING

YEAR	AVG	G	AB	R	Н	2B	3B	HR	RBI	SH	SF	HP	BB	SO	SB	GDP
1961	.250	161	5417	707	1353	215	40	167	665	67	42	33	597	840	47	141
1962	.260	*163	5561	798	1445	215	39	185	758	71	50	31	649	823	33	129
1963	*.255	161	5531	+767	*1408	223	35	+225	+722	84	30	41	547	912	32	116
1964	.252	163	5610	*737	1413	227	46	+221	*707	74	37	44	553	1019	46	120
1965	*.254	*162	5488	*774	*1396	*257	42	150	*711	77	+59	35	554	969	92	93
1966	.249	162	5390	663	1341	219	33	144	611	49	44	39	513	844	67	*138
1967	.240	+164	5458	671	1309	*216	48	131	619	66	34	46	512	976	55	114
1968	.237	162	5373	562	1274	207	*41	105	522	69	38	49	445	966	98	106
1969	*.268	162	+5677	*790	*1520	+246	32	163	*733	65	40	43	599	906	115	114
1970	*.262	162	5483	744	1438	230	*41	153	694	79	38	42	501	905	57	132
1971	.260	160	*5414	654	1406	197	31	116	618	64	57	25	512	846	66	+159
1972	.244	154	*5234	537	1277	182	31	93	506	73	28	35	478	905	53	129
1973	+.270	+162	*5625	738	+1521	*240	44	120	688	34	40	34	598	954	87	+150
1974	.272	+163	*5632	673	*1530	190	37	111	632	64	40	46	520	791	74	+159
1975	.271	159	5514	724	1497	215	28	121	669	62	46	40	563	746	81	127
1976	*.274	+162	*5574	*743	*1526	222	51	81	691	*93	49	41	550	714	146	121
1977	+.282	161	*5639	+867	+1588	273	60	123	804	81	56	43	563	754	105	115
1978	.267	162	5522	666	1472	259	47	82	621	*109	55	33	604	684	99	139
1979	.278	*162	5544	764	1544	256	46	112	714	+142	53	31	526	693	66	116
1980	.265	161	5530	670	1468	252	46	99	634	92	51	21	436	703	62	151
1981	.240	*110	3676	378	884	147	*36	47	359	36	27	11	275	497	34	95
1982	.257	162	5544	657	1427	234	44	148	624	22	51	24	474	887	38	149
1983	.261	162	5601	709	1463	280	41	141	671	29	45	29	467	802	44	150
1984	.265	162	5562	673	1473	259	33	114	636	26	58	24	437	735 779	39	138 117
1985 1986	.264	162 162	5509 5531	705	1453 1446	282 257	41 39	141 196	678 700	39 44	47 38	31 37	502 501	977	68 81	123
1987	.261	+162	5441	741 786	1440	258	35	196	733	44	39	38	523	898	113	
1988	.274	*162	5510	759	1508	294	31	151	710	37	50	55	528	832	107	128 130
1989	.274	162	5581	740	1542	278	35	117	691	51	58	39	478	743	111	126
1990	.265	+162	5499	666	1458	281	39	100	625	40	49	+53	445	749	96	148
1991	+.280	162	5556	776	+1557	270	42	140	733	44	49	40	526	747	107	157
1992	+.277	162	5582	747	+1544	275	27	104	701	46	59	+53	527	834	123	130
1993	.264	162	5601	693	1480	261	27	121	642	27	37	51	493	850	83	+150
1994	.276	113	3952	594	1092	239	23	103	556	22	34	*41	359	635	94	93
1995	.279	144	5005	703	1398	270	34	120	662	18	36	58	471	916	105	152
1996	.288	162	5673	877	1633	332	+47	118	812	20	63	65	576	958	143	172
1997	.270	162	5634	772	1522	305	40	132	730	20	56	60	495	1121	151	117
1998	.266	162	5641	734	1499	285	32	115	691	18	52	45	506	915	112	+155
1999	.264	161	5495	686	1450	285	30	105	643	24	56	49	500	978	118	151
2000	.270	162	5615	748	1516	325	*49	116	711	24	51	35	556	1021	90	143
2001	.272	162	5560	771	1514	328	38	164	717	25	38	64	495	1083	146	124
2002	.272	161	5582	768	1518	+348	36	167	731	34	52	56	472	1089	79	121
2003	.277	162	5655	801	1567	318	*45	155	755	42	52	63	512	1027	94	139
2004	.266	162	5623	780	1494	310	24	191	735	46	40	64	513	982	116	130
2005	.259	162	5564	688	1441	269	32	134	644	42	42	59	485	978	102	+155
2006	+.287	162	5602	#801	1608	275	34	143	754	31	55	50	490	872	101	163
2007	.264	162	5522	718	1460	273	36	118	671	34	45	48	512	839	112	149
2008	.279	#163	5641	829	1572	298	49	111	791	52	72	36	529	979	102	142
2009	.274	#163	5608	817	1539	271	40	172	770	51	57	45	585	1021	85	147
2010	.273	162	5568	781	1521	318	*41	142	749	38	53	39	559	967	68	159
2011	.247	162	5487	619	1357	259	25	103	572	31	25	37	440	1048	92	115
2012	.260	162	5562	701	1448	270	30	131	666	33	*56	53	505	1069	*135	149
2013	.242	162	5564	614	1346	285	15	151	590	29	32	52	533	1430	52	103
2014	.254	162	5567	715	1412	316	27	128	675	25	44	53	544	1329	99	97
2015	.247	162	5467	696	1349	277	44	156	661	30	41	40	439	1264	70	133
2016	.251	162	5618	722	1409	288	35	200	690	27	43	44	513	1426	91	96
2017	.260	162	5557	815	1444	286	31	206	781	26	39	46	593	1342	95	105
2018	.250	162	5526	738	1379	317	22	166	704	19	38	37	534	1328	47	89
Totals	.250	0.207	317,697	41 707	83,871	15 204	2,147	7.005	39,282	2.702	2,669	2 470	29,713	E2 000	5,023	7.000
100	DOTORING	9,265		41,767	DE ME	15,264	1110	7,965		2,762	2 1100	2,476	0	53,896		7,603

(+ — denotes major league leadership; # — denotes tie for major league leadership; * — denotes league leadership)

	TWINS YEARLY PINCH-HIT LEADERS										
YEAR	PLAYER PINCH-HITS	YEAR	PLAYER PINCH-HITS		PLAYER PINCH-HITS						
1961	Julio Becquer11	1982	Jesús Vega	2000	Midre Cummings11						
1962	Don Mincher9	1983	Dave Engle6	2001	Jacque Jones						
1963	Jimmie Hall5	1984	Darrell Brown10	2002	Bobby Kielty						
1964	Frank Kostro10	1985	Roy Smalley	2003	Justin Morneau						
1965	Sandy Valdespino10	1986	Randy Bush13		Jose Offerman12						
1966	Rich Rollins8	1987	Randy Bush	2005	Lew Ford4						
1967	Rich Reese13	1988	Randy Bush	51 -80	Michael Ryan4						
1968	Rich Rollins8		John Moses	2006	3 tied2						
1969	Rick Renick8	1989	Carmelo Castillo	2007	Jason Tyner						
1970	Charlie Manuel9		John Moses	2008	Jason Kubel						
1971	Steve Braun7	1990	Shane Mack	2009	Jose G. Morales						
1972	Charlie Manuel7		John Moses	2010	Jim Thome						
	Jim Nettles7	1991	Randy Bush13	2011	Ben Revere						
1973	Jim Holt5	1992	Randy Bush		Jim Thome						
1974	Harmon Killebrew12	1993	Chip Hale	2012	4 tied						
1975	Danny Walton7	1994	Chip Hale11	2013	3 tied						
1976	Tony Óliva7	1995	Chip Hale14		Chris Parmelee						
1977	Craig Kusick10	1996	Chip Hale19		Shane Robinson						
1978	Jose M. Morales14	1997	Greg Myers	2016	Eduardo Escobar						
1979	Jose M. Morales9	1998	Alex Ochoa	2017	Kennys Vargas						
1980	Jose M. Morales13	1999	Corey Koskie		Mitch Garver						
1981	Glenn Adams6			2010							

TWINS ANNUAL TEAM PITCHING

YEAR	W	L	ERA	CG	SH	SV	IP	AB	Н	BAA	R	ER	HR	НВ	ВВ	SO	WP	BK
1961	70	90	4.28	49	14	23	1432.1	5517	1415	.256	778	681	163	45	570	917	41	*1
1962	91	71	3.90	*53	11	27	1462.1	5524	1400	.253	713	633	166	43	*493	*949	55	3
1963	91	70	3.28	58	13	30	1446.1	5468	1322	.242	602	527	162	24	459	941	57	3
1964	79	83	3.58	*47	4	24	1478.1	5600	1361	.243	678	588	181	31	545	1098	73	3
1965	+102	60	3.14	32	12	45	1457.1	5444	1278	.235	600	508	166	27	503	934	44	2
1966	89	73 71	3.13	+52	11	27	1438.2	5374	1246	.232	581	501	139	27	*392	1016	52 49	+1
1967 1968	91 79	83	3.15	*58 45	18 13	24 29	1461.0 1428.1	5509 5325	1336 1221	.243	590 546	511 461	115 *92	40 42	*396 *412	1089 992	52	6
1969	97	65	3.24	41	8	*43	+1497.2	5636	1388	.246		539	119	38	524	906	48	1
1909	98	64	3.23	26	12	*58	1448.1	5450	1329	.244	618 605	520	^130	37	486	940	38	4
1971	74	86	3.81	43	9	25	1416.2	5385	1323	.257	670	600	139	40	529	895	42	3
1972	77	77	2.86	37	17	34	1399.1	5164	1188	.230	535	444	105	37	444	838	+26	5
1973	81	81	3.77	48	+18	34	1451.2	5561	1443	.259	692	608	115	36	519	879	61	5
1974	82	80	3.64	43	11	+29	1455.1	5529	1436	.260	669	589	115	38	513	934	38	3
1975	76	83	4.05	57	7	22	1423.0	5375	1381	.257	736	640	137	36	617	846	50	6
1976	85	77	3.69	29	11	23	1459.0	5483	1421	.259	704	599	89	38	610	762	61	12
1977	84	77	4.36	35	4	25	1442.0	5561	1546	.278	776	698	151	37	507	737	48	5
1978	73	89	3.69	48	9	26	1459.2	5521	1468	.266	678	599	102	33	520	703	51	14
1979	82	80	4.16	31	6	33	1444.1	5578	1590	.285	725	667	128	15	452	721	39	7
1980	77	84	3.93	35	9	30	1451.0	5529	1502	.272	724	634	120	23	468	744	32	10
1981	41	68	3.98	13	6	22	979.2	3757	1021	.272	486	433	79	17	376	500	19	14
1982	60	+102	4.72	26	7	30	1433.0	5516	1484	.269	819	751	208	+12	643	812	45	12
1983	70	92	4.67	20	5	39	1437.1	5572	1559	.280	822	746	163	35	580	748	41	13
1984	81	81	3.85	32	9	38	1437.2	5504	1429	.260	675	615	159	35	463	713	38	7
1985	77	85	4.48	+41	7	34	1426.1	5473	1468	.268	782	710	164	30	*462	767	51	11
1986	71	91	4.77	+39	6	24	1432.2	5619	1579	.281	839	759	200	46	503	937	58	5
1987	85	77	4.59	16	4	39	1427.1	5514	1465	.266	806	728	210	50	564	990	62	10
1988	91	71	3.93	18	9	52	1431.2	5477	1457	.266	672	625	146	42	453	897	43	38
1989	80	82	4.24	19	8	38	1429.1	5548	1495	.269	738	674	139	38	500	851	46	13
1990	74	88	4.12	13	13	43	1435.2	5531	1509	.273	729	658	134	27	489	872	55	5
1991	*95	67	3.69	21	12	53	1449.1	5491	1402	.255	652	595	139	27	488	876	57	5
1992	90	72	3.70	16	13	50	1453.0	5472	1391	.254	653	597	121	36	479	923	52	5
1993 1994	71 53	91	4.70 5.68	5	3	44 29	1444.1	5618	1591	.283	830 688	755 634	148	45 31	*514 388	901	43 43	13
1994	56	60 +88	5.76	6	2	29	1005.0 1272.2	4009 5052	1197 1450	.299	889	815	153 210	36	533	790	52	4
1996	78	84	5.28	13	5	31	1439.2	5645	1561	.277	900	844	233	41	581	959	49	3
1997	68	94	5.00	10	4	30	1434.0	5641	1596	.283	861	796	187	33	*495	908	66	6
1998	70	92	4.75	7	8	42	1447.2	5715	1622	.284	818	764	180	44	+457	952	55	5
1999	63	*97	5.00	13	8	34	1423.1	5621	1591	.283	845	791	208	*28	487	927	57	6
2000	69	*93	5.14	6	4	35	1432.2	5696	1634	.287	880	819	212	+35	516	1042	68	
2001	85	77	4.51	12	8	45	1441.1	5576	1494	.268	766	722	192	56	445	965	58	4 2
2002	94	67	4.12	8	9	47	1444.2	5578	1454	.261	712	662	184	*45	439	1026	62	3
2003	90	72	4.41	7	8	45	1462.0	5699	1526	.268	758	716	187	50	402	997	62	9
2004	92	70	*4.03	4	9	48	+1476.0	5702	1523	.267	*715	*661	167	54	*431	1123	45	^1
2005	83	79	3.71	*9	8	44	1464.1	5590	1458	.261	662	604	169	43	+348	965	35	4
2006	96	66	3.95	1	6	40	1439.1	5586	1490	.267	683	632	182	+36	+356	^1164	40	3
2007	79	83	4.15	5	8	38	1436.2	5588	1505	.269	725	663	185	51	420	1094	46	5
2008	88	75	4.16	5	10	42	*1459.0	5715	1568	.274	745	675	183	+31	+406	995	45	4
2009	87	76	4.50	4	7	48	*1453.0	5663	1542	.272	765	726	185	58	*466	1052	43	3
2010	94	68	3.95	9	13	40	1452.2	5603	1493	.266	671	638	155	47	+383	1048	*41	4
2011	63	99	4.58	7	8	32	1421.2	5571	1564	.281	804	724	161	54	480	940	47	5
2012	66	96	4.77	3	6	35	1438.2	5610	1536	.274	832	762	198	57	465	943	60	^2
2013	66	96	4.55	1	7	40	1450.1	5679	1591	.280	788	733	168	44	458	985	50	4
2014 2015	70 83	92 79	4.57	2 2	7	38 45	1435.0 1443.0	5665 5600	1588 1506	.280	777 700	728 653	147 163	45 *41	408 413	1031 1046	50 54	6 2
2015	59	+103	5.08	4	3	26	1443.0	5722	1617	.283	889	814	221	41	413	1191	83	7
2010	85	77	4.59	6	11	42	1436.0	5587	1487	.266	788	732	224	69	483	1166	52	8
2017	78	84	4.50	2	25	37	1443.1	5526	1380	.250	775	721	198	80	573	1377	59	*0
Totals	70	4.678	4.50	1.300	23	2.083	1773.1	318,275	1000	.250	1/3	38.227	130	2.277	313	53,916	- 55	352
	4,579	35 JF	4.50	1000	520	X 65	82,670.1	18112	84,481		42,159		9,296		27,787	WIND O	2,887	XIII

(+ — denotes major league leadership; ^ — denotes tie for league leadership; * — denotes league leadership)

	TWINS LONGEST LOSI	ING STREAKS
GAMES	DATES	OPPOSITION
14	May 19-June 2, 1982	Baltimore 2, New York 6, Cleveland 6
		Washington 3, Cleveland 2, Detroit 4, New York 4
13	August 18-31, 2016	Kansas City 4, Detroit 3, Toronto 3, Cleveland 3
11	September 9-21, 2011	Detroit 3, Kansas City 2, Cleveland 3, NYY 1, Seattle 2
	May 21-June 1, 1985	
10	August 9-19, 1997	New York 3, Toronto 2, Boston 4, Detroit 1
		Anaheim 1, Oakland 3, Seattle 2, Cleveland 2, Detroit
		Chicago-AL 2, Boston 3, Atlanta 3, Detroit 2
9	August 9-15, 1970	Oakland 3, Washington 3, Boston 3
	April 16-26, 1978	
9	July 13-21, 1978	Baltimore 3, Boston 4, New York 2
9	August 1-9, 1980	Baltimore 3, Oakland 3, California 3
	April 11-20, 1985	
		Toronto 4, Chicago 3, Kansas City 2
		Cleveland 2, Toronto 3, Kansas City 3, Texas 1
	June 15-23, 1993	
		Boston 3, Detroit 2, Toronto 3, Seattle 1
		Tampa Bay 3, New York-AL 4, Cincinnati 1

TWINS ANNUAL TEAM FIELDING

YEAR	PCT	G	PO	A STATE	E	TC	DP	TP	PB
1961	.972	161	4297	1635	174	6106	150	0	16
1962	.980	*163	4387	1781	129	6297	*173	0	13
1002			4307	1600		0237	1/3		
1963	.976	161	4339	1600	144	6083	140	0	13
1964 1965	.977	163	4435	1647	145	6227 6318	131	0	18
1965	.973	*162	4372	1774	172	6318	158	0	16
1966	.977	162	4316	1589	139	6044	118	+1	5
1967	.978	+164	4383	1595	132	6110	123	0	14
1968	.973	162	4300	1712	170	6182	117	1	9
1969	.977	162	+4493	1856	150	+6499	177	0	18
1970	.980	162	4345	1636	123	6104	130	0	11
1971	.980	160	4250	1604	118	5972	134	Ö	12
1972	.974	154	4198	1730	159	6087	133	0	7
1973	.978	+162	4355	1761	139	6255	147	Ö	19
1974	.976	+163		1771	151	6255 6288	164	0	7
1974			4366			0200			
1975	.973	159	4269	1842	170	6281 6372 6401	147	0	9
1976	.973	+162	4377	1823	172	63/2	+182	+1	11
1977	.978	161	4326	1932	143	6401	184	0	10
1978	.977	162	4379	1943	146	6468	171	0	7
1979	.979	*162	4333	+2007	134	*6474	+203	0	5
1980	.977	161	4353	*1996	148	*6497	192	0	8
1981	.978	*110	2939	1268	96	4303	103	0	3
1982	.982	162	4299	1560	108	5967	162	1	6
1982 1983	.980	162	4312	1700	121	5967 6133	170	+î	10
1984	.980	162	4313	1678	*120	6111	134	+1	4
1985	.980	162	4279	1732	120	6131	139	0	13
1900	.900	102	42/9	1/32		0131			
1986	.980	162	4298	1626	118	6042	168	0	12
1987	+.984	+162	4282	1609	+98	5989	147	0	21
1988	+.986	*162	4295	1498	+84	5877	155	+2	11
1989	.982	*162	4288	1598	107	5993	141	0	8
1989 1990	.983	+162	4307	1705	101	5993 6113	161	+2	11
1991	.985	162	4348	1705 1779	95	6222	161	0	12
1992	.985	162	4359	1776	95	6230	155	0	14
1993	.984	162	4333	1755	100	6188	160	0	21
1994	.982	113	3015	1186	75	4276	99	0	5
1994 1995	.981	144	3818	1487	100	5405	141	Ö	11
1996	.984	162	4319	1519	94	5932	142	0	11
1330						0007			
1997	.983	162	4302	1694	101	6097	170	0	14
1998	.982	162	4343	1585	108	6036	135	0	11
1999	.985	161	4270	1613	92	59/5	150	0	12
2000	.983	162	4298	1526	102	6036 5975 5926 5974	155	0	13
2001	.982	162	4324	1542	108	5974	118	0	4
2002	+.987	161	4334	1422	+74	5830	124	0	^5
2003	.985	162	4386	1481	87	5954	114	0	10
2004	.984	162	+4428	1658	101	6187	158	0	*6
2004 2005	.984	162	4393	1764	102	*6259	171	ŏ	9
2006	.986	162	4318	1647	84	6049	135	1	5
2006 2007	.984	162	4310	1611	95	6016	151	0	6
2007		163	4310	1671		6132	167	0	
2000	.982				108	0132			4
2009	.987	163	4359	1565	76	6000	135	0	16
2010	.987	162	4358	1710	78	6146	150	0	8
2011	.980	162	4265	1621	119	6005	153	0	12
2012	.983	162	4316	+1785	107	6208	+188	0	8
2013	.987	162	4351	1723	81	6155	178	0	6
2014	.984	162	4305	1579	97	5981	136	0	8
2015	.986	162	4329	1637	86	6052	150	Ö	3
2016	.979	162	4329	1610	126	6065	172	0	9
2017	.987	162	4323	1477	78	5863	143	1	16
2017	.984	162	4330	1454	97	5881	127	0	12
	904	10/	4.3.30			2001		U	1/

(+ — denotes major league leadership; * — denotes league leadership; ^ — denotes tied for major league leadership)

		TRIPLE P	LAYS	
	유 의 왕이다.	TWIN		
DATE	INN	OPPONENT	PLAYERS	BATTER
August 18, 1966	2nd	California	Rollins-Tovar-Killebrew	Malzone
September 10, 1968	5th	Cleveland	Rollins-Carew-Allison	Horton
July 25, 1976	1st	at Chicago-AL	Borgmann-Gómez	Stein
May 29, 1982	2nd	New York-AL	Butera-Gaetti-Hrbek-Felton	Smalley
August 8, 1983	4th	at California	Gaetti-Castino-Hrbek	Ro. Jackson
July 19, 1984	2nd	at New York-AL	Gaetti-Teufel-Hrbek	Cerone
April 5, 1988	8th	at New York-AL	Gaetti-Lombardozzi-Hrbek	Santana
August 8, 1988	4th	Cleveland	Gladden-Lombardozzi-Larkin	Carter
July 17, 1990*	4th	at Boston	Gaetti-Newman-Hrbek	Brunansky
	8th		Gaetti-Newman-Hrbek	Reed
May 27, 2006	8th	Seattle	Castillo-Morneau-Batista	Johjima
June 1, 2017	4th	at Los Angeles-AL	Sanó-Dozier-Mauer	Marté
		OPPONE	NTS	
DATE	INN	OPPONENT	PLAYERS	BATTER
June 3, 1968	8th	at New York-AL	Womack-Cox-Mantle	Roseboro
June 27, 1972	4th	California	Spencer-McMullen-Alomar-Cardenas	J. Nettles
June 7, 1976	5th	at Cleveland	Thomas-Duffy-Howard	Wynegar
July 23, 1977	6th	California	Mulliniks-Remy-Solaita	Bostock
September 8, 1996	6th	California	Howell-Hudler-Snow	Coomer
May 14, 2006	6th	Chicago-AL	Konerko-Iguchi-Uribe	Castillo
August 27, 2007	7th	at Cleveland	Blake-Cabrera-Martinez	Redmond
August 21, 2012	5th	at Oakland	Donaldson-Rosales-Carter	Plouffe
* - No other team has eve				1100110

TWINS ANNUAL ATTENDANCE

AVERAGE	HOME OPENINGS	ATTENDANCE	YEAR	ATTENDANCE	ROAD OPENINGS	AVERAGE
16,756	75	1,256,723	1961	798,856	68	11,748
18.857	76	1,433,116	1962	933.850	73	12,792
18.509	76	*1.406.652	1963	704,531	70	10.064
15,285	79	1,207,514	1964	908,892	68	13,366
19,003	77	*1,463,268	1965	1,178,475	69	17,079
16,356	77	1,259,374	1966	1,099,594	67	16,412
19.520	76	1,483,547	1967	1,325,806	71	18.673
15.043	76	1.143.257	1968	1.117.915	72	15.527
17,299	78	1.349.327	1969	1.071.961	76	14.105
16,388	77	1,261,887	1970	1,220,644	78	15,649
12,545	75	940,858	1971	1,079,903	75	14,399
11.564	69	797.901	1972	846.606	71	11.924
11.941	76	907,499	1973	1,168,020	75	15,574
8.603	77	662.401	1974	968.275	75	12.910
10.098	73	737.156	1975	892.629	71	12,570
9,539	75	715,394	1976	1,089,625	77	14,151
15,100	77	1,162,727	1977	1,416,698	75	18,889
10,505	75	787,878	1978	1,316,701	73	18,037
14,274	75	1,070,521	1979	1,471,004	78	18,859
10,537	73 59	769,206 469,206	1980	1,363,019	77 49	17,702
7,951 11,373	81		1981	844,101	79	17,227
		921,186	1982	1,452,080		18,381
10,737	80	858,939	1983	1,502,733	77	19,516
19,737	81	1,598,692	1984	1,549,501	76	20,388
20,393	81	1,651,814	1985	1,604,574	75	21,394
15,499	81	1,255,453	1986	1,707,440	79	21,613
25,703	81	2,081,976	1987	1,880,273	78	24,106
37,416	81	*3,030,672	1988	1,980,570	77	25,722
28,117	81	2,277,438	1989	1,988,012	77	25,818
21,895	80	1,751,584	1990	2,003,575	78	25,687
28,319	81	2,293,842	1991	2,306,583	80	28,832
30,647	81	2,482,428	1992	2,274,513	79	28,791
25,292	81	2,048,673	1993	2,300,021	78	29,487
23,704	59	1,398,565	1994	1,695,166	54	31,392
14,690	72	1,057,667	1995	1,634,586	71	23,022
17,967	80	1,437,352	1996	2,013,348	80	25,169
17,421	81	1,411,064	1997	2,095,535	80	26,194
14,395	81	1,165,980	1998	2,161,775	81	26,689
14,850	81	1,202,829	1999	2,245,944	80	28,074
13,093	81	1,059,715	2000	2,332,786	81	28,800
22,287	80	1,782,926	2001	2,274,453	81	28,080
23,759	81	1,924,473	2002	2,144,110	80	26,801
24,025	81	1,946,011	2003	2,027,406	81	25,030
23,598	81	1,911,418	2004	2,144,301	80	26,804
25,114	81	2,304,243	2005	2,217,442	81	27,376
28,210	81	2,285,018	2006	2,267,564	81	27,995
28,350	81	2,296,383	2007	2,501,160	81	30,549
28,425	81	2,302,431	2008	2,402,520	81	29,299
29,466	82	2,416,237	2009	2,251,837	81	27,800
39,798	81	3,223,640	2010	2,215,392	81	27,351
39.112	81	3.168.107	2011	2,344,923	81	28.950
34.512	81	2,776,354	2012	2.284.261	81	28.201
30,588	81	2,477,644	2013	2,188,785	81	27,022
27,785	81	2,250,606	2014	2,128,518	79	26,943
27,408	81	2,220,054	2015	2,344,521	80	29,307
24,245	81	1,963,912	2016	2,215,948	81	27,357
25.641	80	2.051.279	2017	2.223.833	80	27,798
24.489	80	1,959,197	2018	2,188,388	81	27,736
20,858	4,532	94,531,214	TOTALS	99,911,482	4,420	22,604
20,000	1,002	01,001,211	TOTALO	00,011,102	1,120	22,001

(* — denotes league leadership)

MISC. ATTENDANCE FACTS AND FIGURES

- Through the first nine seasons at Target Field, the Twins have drawn 22,090,793 total fans in 728 home games (3,223,640 in 2010; 3,168,107 in 2011; 2,776,354 in 2012; 2,477,644 in 2013; 2,250,606 in 2014; 2,220,054 in 2015, 1,963,912 in 2016, 2,051,279 in 2017 and 1,959,197 in 2018) averaging 30,344 fans per opening.
- The Twins have sold out 161 regular season games at Target Field in 728 openings since 2010. They sold out 81 in 2010, 57 in 2011, eight in 2012, six in 2013, none in 2014, six in 2015, one in 2016, one in 2017 and one in 2018.

TWINS CONSECUTIVE HOME CROWD STREAKS

AT LEAST	OPENINGS	DATES
10,000	1,302	September 21, 2001-present
20,000	403	September 18, 2009-September 7, 2014
30.000	169	
40.000	22	July 3-August 31, 2010
50.000	4	July 8-22, 1988

TWINS HOME ATTENDANCE HIGHS

EVENT		OPPONENT	DATE	ATTENDANCE
World Serie	s Game	St. Louis	October 25, 1987	55.376
Champions	hip Series Game	Anaheim	October 9. 2002	
Division Se	ries Game	Oakland	October 5, 2002	
All-Star Ga	me	National League	July 16, 1985	54.960
Opening Da	V .	Toronto	April 8 1988	53 067
Single Weel	kdav	Detroit	October 6, 2009	54.088
Single Weel	knight	Kansas City	October 6, 2009 September 25, 1987	
Doublehead	ler	California	July 16. 196/	
Twi-Night D	oubleheader	Oakland	Julý 28, 1990	51.017
Saturday M	orning		September 17, 1988	46,439
Saturday At	fternoon	New York	August 13, 1988	51,963
Saturday N	ight	Milwaukee	July 9 1988	52 293
Sunday	61.	Kansas City	July 9, 1988 September 27, 1987	53,106
Holiday	Morning	New York	May 30, 1962	39.720
DRIGHT	Afternoon	Baltimore	Julý 4. 1992	48.028
	Night	Kansas City	July 4, 1973	45.890
	Doubleheader	Chicago	July 4, 1961	23.592
	Twi-Nighter	Texas	July 4, 1992 July 4, 1973 July 4, 1961 July 4, 1975	25,714
Three-Date			August 12-14, 1988	
		Friday Night	0	52,230
		Saturday Afternoon		51.963
		Sunday Afternoon		51,316
Four-Date S	Series	Oakland	August 16-19, 1991	191.938
		Friday Night	,	50.019
		Monday Night		45,544
Season, Ho	me		20102007	3,223.640
Season, Ro	ad		2007	2.501.160
Game, Road	d	New York	June 20, 1965 September 20, 1965	71.245
Smallest Pa	aid Crowd	Kansas City	September 20, 1965	537

TWINS REGULAR SEASON HOME CROWDS OF 50,000 OR MORE

RANK	ATTENDANCE	DATE	OPPONENT	D-N	DAY	SCOR
		10-6-09	Detroit	D	Tuesday	6-
)	53,106	9-27-87	Kansas City	D	Sundaý	8-
	53,067	4-8-88	Toronto	N	Friday	6-:
	53,031	4-10-92	Texas	N	Friday	7-
	52,704	9-25-87	Kansas City	N	Friday	4-1
	52,625	10-1-88	California	N	Saturday	10-
		4-4-89		N	Tuesday	2-
	52,293	7-9-88	Milwaukee	N	Saturday	4-
	52,284	7-22-88	Baltimore	N	Friday	6-
0	52,279	4-6-82	Seattle	N	Tuesday	7-1
1	52,230	8-12-88	New York-AL	N	Friday	4-
		8-17-91	Oakland	N	Saturday	12-
3	52,008	6-4-88	Oakland	N	Saturday	4-1
4	51,963	8-13-88	New York-AL	D	Saturday	12-
5	51.863	5-16-84	Toronto	D	Wednesday	
	51,717		California	N	Saturday	8-
	51,687	7-27-88	Toronto	D	Wednesday	1
	51,617	4-6-93	Chicago-AL	N	Tuesday	5-1
9			New York-AL	D	Sunday	6-
	51,285	7-8-88			Friday	
1	51,163	4-15-85	California	N	Monday	0-
2	51,155	10-4-09	Kansas City			
3	51,122	9-5-87	Milwaukee	N	Saturdáv	2-
4		6-30-91	Chicago-AL	D	Sunday	3-
5	51,058	10-5-91	Toronto	N	Saturdáy	3-
	51,043	8-1-92	Milwaukee	N	Saturday	9-1
	51,017	7-28-90	Oakland	N	Saturday	1-4 & 9-
8	51,011	9-7-96	California Texas	N	Saturday	6-
9	50.818	4-11-92	Texas	N	Saturday	8-1
0		6-29-91	Chicago-AL	N	Saturday	4-
1		8-22-92	Toronto	N	Saturday	2
2	50,237	8-8-87	Oakland	N	Saturday	9-:
33	50,020	7-10-88	Milwaukee	D	Sunday	2-:
	50.019					

TARGET FIELD TOP ATTENDANCE FIGURES

EXHIBITION: REGULAR SEASON: DOUBLEHEADER: POSTSEASON: 2-GAME SERIES: 3-GAME SERIES: 4-GAME SERIES: ANY EVENT:

32,995 on Friday, April 2, 2010 vs. St. Louis 41,378 on Saturday, July 2, 2011 vs. Milwaukee 27,852 on Sunday, May 21, 2017 vs. Kansas City 42,035 on Thursday, October 7, 2010 (Game 2) vs. New York-AL 77,887 from May 10-11, 2011 vs. Detroit

17,307 holin May 10-11, 2011 vs. Betolt 123,385 from July 1-3, 2011 vs. Milwaukee 164,950 from August 18-21, 2011 vs. New York-AL 44,152 on July 18, 2015 for Kenny Chesney's "The Big Revival" tour and Jason Aldean's "The Burn It Down" tour

TWINS INDIVIDUAL SINGLE-GAME RECORDS

	BATTING	AND BASERUNNING -	
CATEGORY At Data	RECORD	PLAYER	OPPONENT AND DATETexas, May 20, 1989
		Willingham	Chicago Al August 2 2014
X-Inning	10	Braun (22 inn)	Milwaukee, May 12, 1972
X		Thompson (22 inn.)	Milwaukee, May 12, 1972
		Tovar (22 inn.)	Milwaukee, May 12, 1972
		Mack (22 inn.)	Milwaukee, May 12, 1972 Cleveland, August 31, 1993
Runs	5	. Carew	Chicago, June 26, 1977
		Teufel	Toronto, September 16, 1983
		Molitor	Detroit, April 24, 1996
		Rivas	Cleveland, June 4, 2002
			Milwaukee, August 30, 1987
X-Inning	6	. Puckett	Texas, May 23, 1991
Extra-Base Hits	4	. Many, last Cuddyer	Oakland, September 21, 2005 Milwaukee, August 30, 1987
lotal Bases	14	. Puckett	Milwaukee, August 30, 1987
Singles	5	. Many, last Rosario	Kansas City (second game), July 1, 2017
DOUDIES	4	. Puckett	Toronto, May 13, 1989
			Detroit, June 29, 2010
	+0	Landreaux	Texas, July 3, 1980 Kansas City, August 23, 2009
Home runs, inning		. Cuadyer	
Home runs, Game	5	. AIIISON	Cleveland, May 17, 1963
		Olive	Boston, September 21, 1963
		Marragu	Kansas City, July 3, 1973
		Worleau	Chicago-AL (second game), July 6, 2007
		Dozior	Cleveland, August 1, 2016
		Posario	
		Pocario	
PRI	Q	C Adams	Chicago, June 26, 1977
		Ruch	Toyac May 20 1090
Rases-on-Ralls	5	Smalley	Baltimore, May 7, 1978
Strikenuts	5	Allison	Detroit, September 2, 1965
X-Inninσ	5	Valdesning (20 inn.)	
7 IIIIII 5 IIII III III III III III III		Darwin (22 inn)	Milwaukee, May 12, 1972
		Smalley (17 inn.)	Cleveland August 28 1976
		Kepler (12 inn.)	Cleveland, August 28, 1976 Chicago-AL, September 4, 2016
		Dozior (12 inn.)	Oakland July 30 2017
GDP	3	Terrell	Seattle, April 11, 1977
		I M Moraloc	Milwaukoo May 1 / 1090
Sacrifices	3	Blyleven	Baltimore, July 27, 1970
Sacrifice Flies	2	Many, last Adrianza	Los Angeles (AL), July 4, 2017
X-Inning	2	.J. Hall (10 inn.)	Detroit, June 11, 1965
		Valdespino (10 inn.)	Cleveland, June 22, 1965
			Oakland, April 24, 1997
		Dozier (10 inn.)	Milwaukee, May 19, 2012
Hit-by-Pitch	3	. Koskie	Chicago, July 27, 2004 Milwaukee, August 27, 1975
X-Inning	3	. Kusick (11 inn.)	Milwaukee, August 27, 1975
Stolen Bases	4	. Hisle	Kansas City, June 30, 1976
		DITOUING	
CATECODY	RECORD	PITCHING -	ODDONENT AND DATE
Lanings Ditched	KEGUKU	Mowitt	OPPONENT AND DATENew York, July 26, 1967
Hillings Fitched		Davana	Chicago Al August 10, 2010
V Inning	15	7ohn (10 inn)	Anaheim, August 27, 2004
A-IIIIIIIg		. Zaiii (10 iiii.)	New York-AL, April 21, 2003
Farnad Pune	10	Albuni	
Latticu itulis	10		
		7ahn	Baltimore, July 21, 1980
Home runs	5	Silva	Baltimore, August 22, 2006
Tomo Tung	J	Blyleven	
Strikeouts	17	I Santana	Texas August 19 2007
Consecutive Strikeouts	7	Liriano	Atlanta, June 11, 2010
		Merritt	Washington July 21 1966
Walks	9	Roland	Chicago-AL, April 21, 1963
		Tiant	Detroit, May 5, 1970
		T. Hall	Oakland, September 23, 1970
		Hughes	New York, July 19, 1975
		Berenguer	Boston, June 2, 1987
Intentional Walks	3	Many, last Cressend	New York-AL, May 17, 2002
Lit Dataman	*4	Blyleven	Cleveland, April 22, 1988
nit patsilieli			
Wild Pitches	3	. Many, last E. Santana	Cleveland, June 25, 2017
		. Niekro	New York, April 19, 1988
Balks		. Niekro	

TWINS TEAM SINGLE-GAME RECORDS

CATEGORY	BATTING AND BASE-RUN	OPPONENT AND D
t-Bats	50 4 times	last, Chicago-AL, August 3, 2
X-Inning	78 (22 inn)	Cleveland, August 31, 1
ins	24	Detroit, April 24, 1
re	28	Seattle, June 13, 2
		Seattle, September 29, 1
		Seattle, June 13, 2
tra Daga Hita	42 2 tillies	
tra Door Hita Dath Clubs	12	
al Bases	4/	Washington, August 29, 1
		Seattle, June 13, 2
		Seattle, September 29, 1
ubles	2 times	last, Seattle, April 17, 2
ples	2 times	last, Texas, June 14, 2
me runs	8	
me Runs, Both Clubs	9 Many	last, Milwaukee, July 12, 2
ins Batted In	22 2 times	last, Cleveland, June 4, 2
ins Batted In. Both Clubs		
		last, Kansas City, August 5, 2
		Seattle, July 19, 1
alks Both Clubs	21	Kansas City, September 10, 1
		last, (10 inn.) Baltimore, May 15, 1
		last, (10 mm.) baltimore, may 13, 1
V Inning		Milwaukee, May 12, 1
		Boston, August 28, 1
X-Inning	(22 inn.)	Milwaukee, May 12, 1
rikeouts	19	
rikeouts, Both Clubs	29 2 times	last, Detroit, September 22, 2
X-Inning	(13 inn.)	Tampa Bay, July 10, 2
ounded into Double Plays	5 Many	last, Chicago-AL, July 23, 2
X-Inning	5(22 inn.)	Milwaukee, May 12, 1
crifice Hits	5	Chicago-AL, Juné 23, 1
X-Inning	5 Many	last, (17 inn.) Texas, September 17, 1
crifice Flies	A Atimes	last. Toronto, August 26, 2
X_Inning	3 2 times	last, Cleveland, July 3, 1
t-hy-Pitch	1 2 times	last, Vieveland, July 5, 1
		Cleveland, May 7, 1
		last, Milwaukee, September 4, 1
		last, (22 inn.) Milwaukee, May 12, 1
		Seattle, September 9, 1
		last, New York-AL, May 10, 1
		Oakland, August 1, 1
		last, Cincinnati, June 29, 2
X-Inning	14 (12 inn.)	Oakland, August 1, 1
rgest Margin of Victory	21 (23-2)	Cleveland, June 4, 2
rgest Margin of Loss		
ns in Shutout	17	Kansas City, September 2, 2
ponent Runs in Shutout	17	
ns in Inning	11 Many	last, (5th inn.) Boston, May 20, 1
		Kansas City, June 17, 2
negaritiva Searing Innings	7 Many	last, San Diego, September 12, 2
		last, (5th inn.) Boston, May 20, 1
ponent nits in mining	10 3 tillies	last, (4th inn.) Oakland, September 11, 2
		last, (1st inn.) San Francisco, June 21, 2
		Toronto, September 4, 1
		last, Houston, June 6, 1
		Kansas City, September 10, 1
X-Inning	(18 inn.)	Seattle, July 19, 1
tters in Inning		
	10 (10:)	Oakland, June 21, 1

LONGEST SCORELESS INNING STREAKS FOR TWINS STARTERS		
PITCHER	STREAK	DATES
Johan Santana	33.0 IP	August 28-September 24, 2004
Scott Erickson	29.1 IP	April 21-May 7, 1991
Frank Viola	29.0 IP	April 26-May 10, 1988
Jim Kaat	27.1 IP	August 19-31, 1966
Kvle Gibson	22.0 IP	June 2-18, 2014

TWINS TEAM SINGLE-GAME RECORDS

		- PITCHING	기의 글로 프로마 그런 공간 그 경기를 받는데 가장 중에 가장
CATEGORY	RECORD		OPPONENT AND DA
Hits	27		Texas, July 25, 20
			Cleveland, May 7, 19
			Kansas City, April 6, 197
Home Runs	/		Texas, September 13, 198
Strikeouts	19	/10: \	Texas, August 19, 200
			Cleveland, June 2, 200
Walks	13	2 times	last, Boston, May 2, 197
			last, Seattle, August 16, 198
Hit-Batsmen	4		Cleveland, April 22, 198
			last, Kansas City, April 20, 200
X-Inning	4	(13 inn.)	Chicago-ÅL, July 25, 196
3alks	3	2 times	last, New York-AL, April 19, 198
Pickoffs	2	Many	last, Kansas City, September 7, 201
Pitchers Used	10		Cleveland, September 26, 201
			last, (15 inn.) Tampa Bay, May 28, 201
itchers, Both Clubs	17		Cleveland, September 26, 201
X-Inning	17	5 times	last, (15 inn.) Tampa Bay, May 28, 20
Pitchers In Inning	5	2 times	last, (8th inn.), Kansas City, September 9, 201
		FIFEDINO	
ATEGORY	RECORD	- FIELDING	OPPONENT AND DA
		2 times	Milwaukee, August 7, 199
			Cleveland, August 31, 199
			Boston, July 4, 199
			Milwaukee, May 12, 197
issists, Both Clubs	3/		Detroit, June 11, 198
X-Inning		(22 inn.)	Cleveland, August 31, 199
rrors	7		
			last, Cleveland, September 28, 198
X-Inning	6	(13 inn.)	Los Angeles, April 16, 196
rrors, Both Clubs	9		Cleveland, September 3, 197
X-Inning	9	(13 inn.)	Los Angeles, April 16, 196
X-Inning	3	(11 inn.)	
louble Plays	6	2 times	last, Anaheim, August 3, 200
X-Inning	6	(10 inn.)	
Opponent Double Plays	6		Texas, August 2, 200
X-Inning	5	2 times	last, (12 inn.) Toronto, August 25, 198
ouble Plays, Both Clubs	10		
X-Inning	8	(12 inn)	
rinle Plays	2		
, pic 1 a)c			
		WISCELLANEOUS -	
ATEGORY	RECORD		OPPONENT AND DA
			Kansas City, October 4, 198
X-Inning	27	(12 inn.)	Kansas City, September 29, 197
			Chicago-AL, September 21, 198
X-Inning	49	(12 inn.)	Kansas City, September 29, 197
inch-Hitters Used	8		Seattle, September 13, 199
X-Inning	7	(22 inn.)	Milwaukee, May 12, 197
lost Innings Played	22	2 times	Milwaukee, May 12, 19
		last	Cleveland August 31 199
ongest Game	4:19		
			Boston, August 6, 19
			Kansas City, May 23, 19
Varmest Home Start	97	2 times	last, Detroit, July 8, 197
			Texas, June 27, 198
			Seattle . April 7. 201
			Boston, April 9, 199

TWINS INDIVIDUAL SEASON RECORDS

	BATTING AND	BASERUNNING
Average	388, Carew, 1977	Consecutive C
Games	+164. Toyar. 1967	
Plate Appearances		
At-Bats	691, Puckett, 1985	RBI
Runs	40. Knoblauch, 1996	Walks
Hits	239. Carew. 1977	Hit-by-Pitch
Extra-Base Hits		Strikeouts
Total Bases	374 Oliva 1964	Fewest Strike
Total Bases	606 Killebrew 1961	Ground Into D
On-Rase Percentage	449 Carew 1977	
On-Base Percentage Pinch-Hit Average (20+ AB)	444 Leius 1991	Fewest Groun
Pinch Hits	19 Hale 1996	Sacrifice Hits
Bunt Hits	30 Gómez 2008	Sacrifice Flies
Infield Hits	50 Gómez 2008	
Singles		Consecutive C
Doubles	47 Morneau 2008	Consecutive C
Triples	20 Guzmán 2000	Consecutive F
Home Runs, Right-Handed	Killebrew 1964 '69	
Home Runs, Left-Handed 34, Hrbek, 1987	and Mornagu 2006	
Home Runs, Rookie		On-Base Strea
Home Runs, Home	29 Killahraw 1961	
Home Runs, Road	28 Killahraw 1962	
Grand Slams	2 Allicon 1061	Multi-Hit Gam
dialiu Sialiis	Carew. 1976	4-Hit Games.
	Hrbek, 1985	TIME STATE
	Puckett, 1992	Consecutive F
		Stolen Bases
	Hunter, 2007	Caught Steali

6		
	Consecutive Games with a Home Run5	Cordova, 1995
	RBI	140 Killehrew 1969
	Walks	1/15 Killohrow 1969
	Walks Hit-by-Pitch	19 Knohlauch 1996
	Strikeouts	178 Sanó 2016
	Fewest Strikeouts 16 (min. 3	85 AB's) Harner 1989
	Ground Into Double Play	28 Killebrew 1970
		Plouffe, 2015
	Fewest Ground Into Double Play 1 (min.	502 PA), Buxton, 2017
	Sacrifice Hits	25. Wilfong, 1979
	Sacrifice HitsSacrifice Flies	13, Gaetti, 1982
	Consecutive Games Played 3 Consecutive Game Hit-Streak	Brunansky, 1985
	Consecutive Games Played 3	319, Morneau, 2007-09
	Consecutive Game Hit-Streak	31, Landreaux, 1980
	Consecutive Hits	9, Oliva, 1967
		Hatcher, 1985
	On-Base Streak	Walker, 1998
	Un-Base Streak	
		Knoblauch, 1996
	Multi-Hit Games	Walker, 1998
	4-Hit Games	/4, PUCKETT, 1989
		Puckett, 1988
	Consecutive Hitless At-Bats	52 Chanco 1067
	Stolen Bases	62 Knohlauch 1997
	Caught Stealing	22 Carew 1976
	Caught Stealing	1-for-30) Ruyton 2017
	otolch base i creentage	101 00), Dakton, 2017

PITCHING

	. 2.45 (202.1 IP), Anderson, 1988
Win Percentage800 (12-3), .	J. Santana, 2003 and Liriano, 2006
	25, Kaat, 1966
Relief Wins	17, Campbell, 1976
Losses	20, Ramos, 1961
Decisions	38, Kaat, 1966
Saves	47, Nathan, 2009
	+90, Marshall, 1979
Games Started	42, Kaat, 1965
Complete Games	25, Blyleven, 1973
Consecutive Complete Games	8, Pascual, 1964
	*89, Marshall, 1979
Games Finished	#84, Marshall, 1979
	325.0, Blyleven, 1973
Hits	
Runs	141, Viola, 1983
	129, Hawkins, 1999
Home Runs	#50, Blyleven, 1986
	265, J. Santana, 2004
	127, J. Hughes, 1975
Intentional Walks	16, Perranoski, 1969

Nu accessor and a second and a second accessor accessor and a second accessor and a second accessor accessor and a second accessor accessor and a second accessor ac	ACRES OF STREET
Hit Batsmen	18. Kaat. 1962
Wild Pitches	
	Smithson, 1986
	Morris, 1991
	J. Santana, 2002
Balks	5. R. Erickson, 1981
	Straker, 1987
	Berenguer, 1988
	Banks, 1993
Pickoffs	
Shutouts	
Shutouts Lost	
	Decker, 1974
	Viola, 1983
Consecutive Shutout Innings Pitched	
1-0 Games Won	
1-0 Games Lost	
Consecutive Wins	
Consecutive Losses	16, Felton, 1980-82
Single-Season	

(# — denotes major league record; + — denotes league record; * — denotes tie for league record)

(NEDOCOLUL GOLD HIS OCE)	I ILLUING DI	1 031110
	FIELDING BY	DUCILIU

		I ILLEDING	J I I OUIII	711			
POSITION	PLAYER	YEAR	G	PO	A	E	FIELDING %
P	Jim Perry	1971	40	17	44	0	1.000
C	Joe Mauer	2007	91	598	35	1	.998
1B	Joe Mauer	2017	125	947	63	2	.998
2B	Rob Wilfong	1980	120	238	337	3	.995
3B	Gary Gaetti	1988	115	105	189	7	.977
SS	Leo Cardenas	1971	153	266	445	11	.985
0F	Ben Revere	2012	121	282	8	0	1.000
ÄİI	TEAM	2009	163	4359	1565	76	.987

TWINS 200-PLUS HITS IN A SEASON					
PLAYER	YEAR	HITS	PLAYER	YEAR	HITS
Tony Oliva	1964	217	Kirby Puckett	1986	223
Tony Oliva	1970	204	Kirby Puckett	1987	207
César Tovar	1971	204	Kirby Puckett	1988	234
Rod Carew	1973	203	Kirby Puckett	1989	215
Rod Carew	1974	218	Kirby Puckett	1992	210
Rod Carew	1976	200	Paul Molitor	1996	225
Rod Carew	1977	239			

TWINS TEAM SEASON RECORDS

	I WIND I LAFT 3	CAJUN KEGUNUJ
and the form the	MISCEL	LANEOUS -
Highest Win Percentage (102-6)	0)630 in 1965	Most One-Run Games Won35 in 1968
Lowest Win Percentage (59-103)	Most Extra-Innings
		Most Extra-Inning Games Won
Best Road Percentage (51-30)		Most Night Games
Most Consecutive Wins	15 in 1991	Most Night Games Won70 in 1991
	14 in 1982	Most Day Games95 in 1961
	20 in 1961	Most Day Games Won54 in 1962
Most Doubleheaders Won	7 in 1965	Most Players Used54 in 2018
Most Games	+164 in 1967	Fewest Players Used31 in 1976
	110 in 1981	Most Pitchers36 in 2017
	*84 in 1985	Fewest Pitchers
	83 in 1967	Most Pinch-Hitters265 in 1968 and 79
	68 in 1968	Fewest Pinch-Hitters
	BATTING AND	BASERUNNING -
		Most Consecutive Games with a Home Run 16 in 1979, 2x in 2017
Lowest Batting Average		Most Runs Batted In
		Fewest Runs Batted In522 in 1968
		Most Walks649 in 1962
Most At-Bats	5677 in 1969	Fewest Walks436 in 1980
Fewest At-Bats	5373 in 1968	Most Intentional Walks79 in 1965
Most Runs	877 in 1996	Fewest Intentional Walks20 in 2013
Fewest Runs	562 in 1968	Most Strikeouts1430 in 2013
	1633 in 1996	Fewest Strikeouts684 in 1978
	1274 in 1968	Most GIDP172 in 1996
	65 in 2008	Fewest GIDP
	551 in 2002	Most Sacrifice Hits142 in 1979
	338 in 1974	Fewest Sacrifice Hits18 in 1998 and 95
	2440 in 2003	Most Sacrifice Flies
	1878 in 1968	Fewest Sacrifice Flies25 in 2011
Highest Slugging Percentage		Most Hit-by-Pitch
		Fewest Hit-by-Pitch
Most Singles	1192 in 1974	Most Left on Base
	872 in 2015	Fewest Left on Base
	348 in 2002	Most Stolen Bases
	180 in 1974	Fewest Stolen Bases
	60 in 1977	Most Caught Stealing
	15 in 2013	Fewest Caught Stealing14 in 1963 Highest Stolen Base Percentage78.9% (112-for-142) in 2007
	225 in 1963 81 in 1976	Lowest Stolen Base Percentage 78.9% (112-101-142) in 2007 Lowest Stolen Base Percentage 52.2% (47-for-90) in 1961
	81 III 1976	Consecutive Scoreless Innings
	0 in 1968	Consecutive Scoreless minings50.0 III 1304 and 76
100 m	PIT	CHING
Lowest FRA	2.89 in 1968	Most Intentional Walks76 in 1969
	5.76 in 1995	Fewest Intentional Walks
	102 in 1965	Most Hit Batsmen
		Fewest Hit Batsmen 12 in 1982
	103 in 2016	Most Wild Pitches83 in 2016
	60 in 1965	Fewest Wild Pitches
	58 in 1970	Most Balks
		Fewest Balks1 in 1961, 66, 69 and 2004
	22 in 1975	rewest balks 1 III 1901, 00, 09 allu 2004
	22 in 1975 1497.2 in 1969	
Most Innings Pitched	1497.2 in 1969	Most Pickoffs29 in 1979 and 85
Most Innings Pitched Fewest Innings Pitched		Most Pickoffs
Most Innings Pitched Fewest Innings Pitched Most Runs Allowed	1497.2 in 1969 1416.2 in 1971	Most Pickoffs. 29 in 1979 and 85 Most Complete Games. 58 in 1963 and 67 Fewest Complete Games 1 in 2006 and 13 Consecutive Complete Games 7 in 1962
Most Innings Pitched Fewest Innings Pitched Most Runs Allowed Fewest Runs Allowed	1497.2 in 1969 1416.2 in 1971 900 in 1996	Most Pickoffs. 29 in 1979 and 85 Most Complete Games. 58 in 1963 and 67 Fewest Complete Games 1 in 2006 and 13 Consecutive Complete Games 7 in 1962
Most Innings Pitched		Most Pickoffs.
Most Innings Pitched		Most Pickoffs .29 in 1979 and 8! Most Complete Games .58 in 1963 and 6! Fewest Complete Games 1 in 2006 and 1! Consecutive Complete Games .7 in 196. Most Consecutive Games without a CG .175 from 2006 to 2007 Most Relievers Used .682 in 2017
Most Innings Pitched Fewest Innings Pitched Most Runs Allowed Fewest Runs Allowed Most Earned Runs Allowed Fewest Earned Runs Allowed Most Hits Allowed	1497.2 in 1969 1416.2 in 1971 900 in 1996 546 in 1968 844 in 1996 .461 in 1968 1634 in 2000	Most Pickoffs. 29 in 1979 and 8t Most Complete Games. 58 in 1963 and 6r Fewest Complete Games. 1 in 2006 and 15 Consecutive Complete Games 7 in 1962 Most Consecutive Games without a CG 175 from 2006 to 2007 Most Relievers Used .682 in 2017 Fewest Relievers Used 163 in 1975
Most Innings Pitched Fewest Innings Pitched Most Runs Allowed Fewest Runs Allowed Most Earned Runs Allowed Fewest Earned Runs Allowed Most Hits Allowed Fewest Hits Allowed		Most Pickoffs. 29 in 1979 and 8 Most Complete Games. 58 in 1963 and 6 Fewest Complete Games 1 in 2006 and 1 Consecutive Complete Games 7 in 196 Most Consecutive Games without a CG 175 from 2006 to 200 Most Relievers Used .682 in 201 Fewest Relievers Used .163 in 1975 Most Shutouts Won 18 in 1967 and 73
Most Innings Pitched		Most Pickoffs
Most Innings Pitched Fewest Innings Pitched Most Runs Allowed Fewest Runs Allowed Most Earned Runs Allowed Most Earned Runs Allowed Most Hits Allowed Fewest Hits Allowed Most Home Runs Allowed Fewest Home Runs Allowed	1497.2 in 1969 1416.2 in 1971 900 in 1996 546 in 1968 844 in 1996 461 in 1968 1634 in 2000 1224 in 1968 233 in 1996 89 in 1976	Most Pickoffs.
Most Innings Pitched		Most Pickoffs.
Most Innings Pitched	1497.2 in 1969 1416.2 in 1971 900 in 1996 546 in 1968 844 in 1996 461 in 1968 1634 in 2000 1224 in 1968 233 in 1996 89 in 1976 1377 in 2018 703 in 1978	Most Pickoffs
Most Innings Pitched. Fewest Innings Pitched Most Runs Allowed Fewest Runs Allowed Most Earned Runs Allowed Most Earned Runs Allowed Most Hits Allowed Most Hits Allowed Most Home Runs Allowed Fewest Home Runs Allowed Fewest Home Runs Allowed Most Strikeouts Fewest Strikeouts Most Strikeouts Most Strikeouts Most Walks	1497.2 in 1969 1416.2 in 1971 900 in 1996 546 in 1968 844 in 1996 461 in 1968 1634 in 2000 1224 in 1968 233 in 1996 89 in 1976 1377 in 2018	Most Pickoffs
Most Innings Pitched. Fewest Innings Pitched Most Runs Allowed Fewest Runs Allowed Most Earned Runs Allowed Most Earned Runs Allowed Most Hits Allowed Most Hits Allowed Most Home Runs Allowed Fewest Home Runs Allowed Fewest Home Runs Allowed Most Strikeouts Fewest Strikeouts Most Strikeouts Most Strikeouts Most Walks	1497.2 in 1969 1416.2 in 1971 900 in 1996 546 in 1968 844 in 1996 461 in 1968 1634 in 2000 1224 in 1968 233 in 1996 89 in 1976 1377 in 2018 703 in 1978 643 in 1982 348 in 2005	Most Pickoffs
Most Innings Pitched	1497.2 in 1969 1416.2 in 1971 900 in 1996 546 in 1968 844 in 1996 461 in 1968 1634 in 2000 1224 in 1968 233 in 1996 89 in 1976 1377 in 2018 703 in 1982 348 in 2005	Most Pickoffs
Most Innings Pitched	1497.2 in 1969 1416.2 in 1971 900 in 1996 546 in 1968 844 in 1996 461 in 1968 1634 in 2000 1224 in 1968 233 in 1996 89 in 1976 1377 in 2018 703 in 1978 643 in 1982 348 in 2005	Most Pickoffs
Most Innings Pitched		Most Pickoffs
Most Innings Pitched		Most Pickoffs
Most Innings Pitched Fewest Innings Pitched Most Runs Allowed Fewest Runs Allowed Most Earned Runs Allowed Fewest Earned Runs Allowed Most Hits Allowed Most Hits Allowed Fewest Hits Allowed Most Home Runs Allowed Fewest Home Runs Allowed Most Strikeouts Fewest Strikeouts Fewest Walks Most Errors Fewest Errors Most Consecutive Errorless Gan Most Passed Balls	1497.2 in 1969 1416.2 in 1971 900 in 1996 546 in 1968 844 in 1996 461 in 1968 1634 in 2000 1224 in 1968 233 in 1996 89 in 1976 1377 in 2018 703 in 1978 643 in 1982 348 in 2005 FIE 174 in 1961 74 in 2002 112 in 1987 and 93	Most Pickoffs
Most Innings Pitched		Most Pickoffs
Most Innings Pitched	1497.2 in 1969 1416.2 in 1971 900 in 1996 546 in 1968 844 in 1996 461 in 1968 1634 in 2000 1224 in 1968 233 in 1996 89 in 1976 1377 in 2018 703 in 1978 643 in 1982 348 in 2005 FIE 174 in 1961 74 in 2002 112 in 1987 and 93	Most Pickoffs

^{*}lows exclude strike-shortened seasons of 1972, 1981, 1994 and 1995

TWINS ALL-TIME TOP TEN

BATTING

	SINGLE SEASON			CAREER	
200	BATTING AVERAGE	1077	224	BATTING AVERAGE	
388+	Rod Carew		.334	Rod Carew	
365+ 364+	Joe Mauer		.318		
	Rod Carew		.309	Shane Mack	
359 356	Rod Carew		.306	Joe Mauer Brian Harper	
350+	Rod Carew		.306 .304	Tony Oliva	
347+	Joe Mauer			Chuck Knoblauch	
341	Chuck Knoblauch		.304		
341	Paul Molitor		.286 .284	Larry Hisle Denard Span	
.339+	Kirby Puckett	1969	.284	Steve Braun	
	GAMES -		.284	Mickey Hatcher GAMES	
164+	César Tovar	1067	1939	Harmon Killebrew	
163	Harmon Killebrew		1858	Joe Mauer	
163+	Justin Morneau		1783	Kirby Puckett	
162**	Harmon Killebrew		1747	Kent Hrbek	
162	Harmon Killebrew		1676	Tony Oliva	
162**			1635	Rod Carew	
	Roy Smalley				
162**+			1373	Torii Hunter	
161	Tony Oliva		1361	Gary Gaetti	
161	César Tovar		1278	Justin Morneau	
161	Kirby Puckett		1236	Bob Allison	1961-70
161 161	Kirby Puckett				
-01	AT-BATS			AT-BATS -	
691+	Kirby Puckett		7244	Kirby Puckett	1984-95
680	Kirby Puckett		6930	Joe Mauer	
672*	Tony Oliva		6593	Harmon Killebrew	
666*	Zoilo Versalles		6301	Tony Oliva	
660	Paul Molitor		6235	Rod Carew	
659	Zoilo Versalles		6192	Kent Hrbek	
657	César Tovar		5013	Torii Hunter	
657+	Kirby Puckett		4989	Gary Gaetti	
650	César Tovar		4749	Justin Morneau	
649*	César Tovar		4148	Zoilo Versalles	
	RUNS -	100	<u> </u>	RUNS -	2.40 (2
140	Chuck Knoblauch	1996	1071	Kirby Puckett	1984-95
128+	Rod Carew	1977	1047	Harmon Killebrew	1961-74
126+	Zoilo Versalles	1965	1018	Joe Mauer	2004-18
120	César Tovar	1970	950	Rod Carew	1967-78
119	Kirby Puckett	1986	903	Kent Hrbek	1981-94
117	Chuck Knoblauch	1997	870	Tony Oliva	1962-76
112	Brian Dozier	2014	739	Torii Hunter	1997-07, 15
109*	Tony Oliva	1964	713	Chuck Knoblauch	1991-97
109	Kirby Puckett	1988	669	Justin Morneau	2003-13
107	Tony Oliva	1965	648	Bob Allison	1961-70
107	Chuck Knoblauch	1995			
	HITS -			HITS -	
239+	Rod Carew		2304	Kirby Puckett	
234+	Kirby Puckett		2123	Joe Mauer	
225*	Paul Molitor		2085	Rod Carew	
223	Kirby Puckett		1917	Tony Oliva	
218+	Rod Carew		1749	Kent Hrbek	
217+	Tony Oliva	1964	1713	Harmon Killebrew	
215+	Kirby Puckett		1343	Torii Hunter	
210+	Kirby Puckett		1318	Justin Morneau	
207**	Kirby Puckett		1276	Gary Gaetti	
204*	Tony Oliva		1197	Chuck Knoblauch	1991-97
204*	César Tovar	1971			
374+	Tony Oliva	1964	3453	Kirby Puckett	1004 05
365	Kirby Puckett		3412	Harmon Killebrew	
358+	Kirby Puckett		3040	Joe Mauer	
351	Rod Carew		3002	Tony Oliva	
336	Brian Dozier		2976	Kent Hrbek	
333	Kirby Puckett		2792	Rod Carew	
331	Justin Morneau		2318	Torii Hunter	
	Harmon Killebrew	1961	2302	Justin Morneau	2003-13
328					
328 324 323	Harmon Killebrew	1969	2181 1881	Gary Gaetti	1981-90

.....2003-13

TWINS ALL-TIME TOP TEN

BATTING

		BAI	IING		
	SINGLE SEASON			CAREER	
100	DOUBLES -	war and the	216.5	DOUBLES	
47	Justin Morneau		428	Joe Mauer	
46	Marty Cordova		414	Kirby Puckett	
46	Delmon Young		329	Tony Oliva	
45**+	Zoilo Versalles		312	Kent Hrbek	
45	Kirby Puckett		305 289	Rod Carew	
45+ 45	Chuck Knoblauch		289		
45	Torii Hunter		252	Torii Hunter	
43*	Tony Oliva		232	Michael Cuddyer	
43	Joe Mauer		232	Harmon Killebrew	
10			202	TRIPLES -	
20+	- TRIPLES	2000	90	Rod Carew	
16*	Rod Carew		61	Cristian Guzmán	
15+	Eddie Rosario		57	Kirby Puckett	
14*	Chuck Knoblauch		56	Zoilo Versalles	
14+	Cristian Guzmán		51	Chuck Knoblauch	
14+	Cristian Guzmán		48	Tony Oliva	
13*	Zoilo Versalles		45	César Tovar	
13*	César Tovar		41	Bob Allison	
13	Kirby Puckett		36	Denard Span	
12**	Zoilo Versalles		35	Greg Gagne	
12	Rod Carew		35	Michael Cuddyer	
12	Lyman Bostock		din din beri		
<u> </u>	HOME RUNS			HOME RUNS	
49+	Harmon Killebrew	1964	475	Harmon Killebrew	1961-74
49+	Harmon Killebrew		293	Kent Hrbek	
48*	Harmon Killebrew	1962	221	Justin Morneau	2003-13
46	Harmon Killebrew	1961	220	Tony Oliva	1962-76
45+	Harmon Killebrew	1963	214	Torii Hunter	1997-07, 15
44**+	Harmon Killebrew		211	Bob Allison	
42	Brian Dozier	2016	207	Kirby Puckett	1984-95
41	Harmon Killebrew	1970	201	Gary Gaetti	1981-90
39	Harmon Killebrew	1966	163	Tom Brunansky	1982-88
35	Bob Allison	1963	151	Brian Dozier	2012-18
35	Josh Willingham	2012			
-	RUNS BATTED IN		San and the san	RUNS BATTED IN	
140+	Harmon Killebrew	1969	1325	Harmon Killebrew	1961-74
130	Justin Morneau	2006	1086	Kent Hrbek	1981-94
129	Justin Morneau	2008	1085	Kirby Puckett	1984-95
126*	Harmon Killebrew	1962	947	Tony Oliva	1962-76
122	Harmon Killebrew		923	Joe Mauer	
121	Kirby Puckett		860	Justin Morneau	
119*	Harmon Killebrew		792	Torii Hunter	
119*	Larry Hisle		758	Gary Gaetti	
113	Harmon Killebrew		733	Rod Carew	
113	Harmon Killebrew		642	Bob Allison	1961-70
113	Paul Molitor				
145*	WALKS -		1201	WALKS —	1001.74
145*	Harmon Killebrew		1321	Harmon Killebrew	
131+	Harmon Killebrew		939 838	Joe Mauer	
128	Harmon Killebrew			Kent Hrbek	
114+	Harmon Killebrew		641	Bob Allison	
107 106	Harmon Killebrew		613	Rod Carew	
100	Harmon Killebrew		549 513	Roy Smalley	
103+	Harmon Killebrew		501		
98	Chuck Knoblauch		450	Justin Morneau	
95	Chili Davis		430	Tony Oliva	1962-76
	STRIKEOUTS -		, T	STRIKEOUTS -	
178	Miguel Sanó		1314	Harmon Killebrew	1961-74
173	Miguel Sanó		1034	Joe Mauer	
150	Byron Buxton		975	Torii Hunter	
148	Brian Dozier		965	Kirby Puckett	
145+	Bobby Darwin		877	Gary Gaetti	
142+	Harmon Killebrew		842	Bob Allison	
142	Carlos Gómez		839	Justin Morneau	
141	Josh Willingham		805	Michael Cuddyer	
141	Brian Dozier	2017	798	Kent Hrbek	1981-94
138	Brian Dozier		737	Jacque Jones	

TWINS ALL-TIME TOP TEN

BATTING

SINGLE SEASON

| STOLEN BASES | | 1997 | 49 | Rod Carew | 1976 | 46 | Chuck Knoblauch | 1995 | 45 | César Tovar. | 1969 | 45 | Chuck Knoblauch | 1996 | 46 | Chuck Knoblauch | 1996 | 47 | Rod Carew | 1973 | 40 | Ben Revere | 2012 | 38 | Rod Carew | 1974 | 37 | Otis Nixon | 1998 | 35 | 3x, last Chuck Knoblauch | 1994 | 1994 | 1994 | 1994 | 1994 | 1994 | 1994 | 1994 | 1994 | 1994 | 1994 | 1994 | 1994 | 1994 | 1994 | 1994 | 1994 | 1994 | 1994 | 1994 | 1994 | 1994 | 1994 | 1994 | 1994 | 1994 | 1994 | 1994 | 1994 | 1994 | 1994 | 1994 | 1994 | 1994 | 1994 | 1994 | 1994 | 1994 | 1994 | 1994 | 1994 | 1994 | 1994 | 1994 | 1994 | 1994 | 1994 | 1994 | 1994 | 1994 | 1994 | 1994 | 1994 | 1994 | 1994 | 1994 | 1994 | 1994 | 1994 | 1994 | 1994 | 1994 | 1994 | 1994 | 1994 | 1994 | 1994 | 1994 | 1994 | 1994 | 1994 | 1994 | 1994 | 1994 | 1994 | 1994 | 1994 | 1994 | 1994 | 1994 | 1994 | 1994 | 1994 | 1994 | 1994 | 1994 | 1994 | 1994 | 1994 | 1994 | 1994 | 1994 | 1994 | 1994 | 1994 | 1994 | 1994 | 1994 | 1994 | 1994 | 1994 | 1994 | 1994 | 1994 | 1994 | 1994 | 1994 | 1994 | 1994 | 1994 | 1994 | 1994 | 1994 | 1994 | 1994 | 1994 | 1994 | 1994 | 1994 | 1994 | 1994 | 1994 | 1994 | 1994 | 1994 | 1994 | 1994 | 1994 | 1994 | 1994 | 1994 | 1994 | 1994 | 1994 | 1994 | 1994 | 1994 | 1994 | 1994 | 1994 | 1994 | 1994 | 1994 | 1994 | 1994 | 1994 | 1994 | 1994 | 1994 | 1994 | 1994 | 1994 | 1994 | 1994 | 1994 | 1994 | 1994 | 1994 | 1994 | 1994 | 1994 | 1994 | 1994 | 1994 | 1994 | 1994 | 1994 | 1994 | 1994 | 1994 | 1994 | 1994 | 1994 | 1994 | 1994 | 1994 | 1994 | 1994 | 1994 | 1994 | 1994 | 1994 | 1994 | 1994 | 1994 | 1994 | 1994 | 1994 | 1994 | 1994 | 1994 | 1994 | 1994 | 1994 | 1994 | 1994 | 1994 | 1994 | 1994 | 1994 | 1994 | 1994 | 1994 | 1994 | 1994 | 1994 | 1994 | 1994 | 1994 | 1994 | 1994 | 1994 | 1994 | 1994 | 1994 | 1994 | 1994 | 1994 | 1994 | 1994 | 1994 | 1994 | 1994 | 1994 | 1994 | 1994 | 1994 | 1994 | 1994 | 1994 | 1994 | 1994 | 1994 | 1994 | 1994 | 1994 | 1994 | 1994 | 1994 | 1994 | 1994 | 1994 | 1994 | 1994 | 1994 | 1994 | 1994 | 1994 | 1994 | 1994 |

CAREER

_	STOLEN BASE	5
276	Chuck Knoblauch	1991-97
271	Rod Carew	1967-78
186	César Tovar	1965-72
134	Kirby Puckett	1984-95
128	Torii Hunter	1997-07, 15
116	Dan Gladden	1987-91
102	Cristian Guzmán	1999-04
96	Matt Lawton	1995-01
92	Larry Hisle	1973-77
90	Denard Span	2008-12
90	Brian Dozier	2012-18

PITCHING

SINGLE SEASON

	WINS -	OK TO DICE
25*	Jim Kaat	1966
24*	Jim Perry	1970
24+	Frank Viola	1988
21	Camilo Pascual	1963
21*	Mudcat Grant	1965
20*	10x, last Johan Santana	2004
	(Goltz tied for league-lead in 77)	
	(S. Erickson tied for league-lead in 91)	

- LOSSES -

Scott Erickson.

10	Aliali Alidersoli	1990
17	Jim Kaat	1961
17	Jim Perry	1971
17	Bert Blyleven	1972
17	Bert Blyleven	1973
17	Bert Blyleven	1974
17	Bert Blyleven	1988
17	Rich Robertson	1996
	EARNED RUN A	VERAGE 1000
2.45*	Allan Anderson	1988
2.46	Camilo Pascual	1963
2.49	Dave Goltz	1978
2.52	Bert Blyleven	1973
2.53	Jim Merritt	1967
2.53	Dean Chance	
2.54	Jim Perry	1966
2.61*	Johan Santana	2004
2.62	Lee Stange	1963
2.62	Ray Corbin	
_	GAMES	
90*	Mike Marshall	
83**	Eddie Guardado	1996
81	J.C. Romero	2002
79	Eddie Guardado	1998
79*	Matt Guerrier	2009
78*	Bill Campbell	1976
77	Mike Trombley	
77	Juan Rincón	
76	Bob Wells	1999 and 2000
76	Matt Guerrier	
10,680	GAMES STAI	RTED —
42+	Jim Kaat	1965
41+	Jim Kaat	
40*	Jim Perry	
40	Bert Blyleven	
39	Mudcat Grant	
39**	Dean Chance	
39	Dean Chance	1968

5x, last Bert Blyleven......1972

165

CAREER

200	wins —	
189	Jim Kaat	
149	Bert Blyleven	
148	Brad Radke	
128	Jim Perry	
112	Frank Viola	
96	Dave Goltz	
93	Johan Santana	
88	Camilo Pascual	
75 67	Kevin Tapani	
	LOSSES -	
152	Jim Kaat	1961-73
139	Brad Radke	
138	Bert Blyleven	
93	Frank Viola	
90	Jim Perry	
79	Dave Goltz	
65	Joe Mays	
63	Kevin Tapani	1989-95
60	Scott Erickson	1990-95
57	3x, last Kyle Lohse	2001-06
2.67	Dean Chance	
3.03	Jim Merritt	
3.15	Jim Perry	
3.22	Johan Santana	
3.28	Jim Kaat	
3.28	Bert Blyleven	
3.31	Camilo Pascual	
3.35	Dick Woodson	
3.35	Mudcat Grant	1964-67
3.40	Matt Guerrier	
0.000	GAMES -	
648	Eddie Guardado	
490	Rick Aguilera	
468	Jim Kaat	
460	Joe Nathan	
420	Matt Guerrier	
409	Glen Perkins	
386	Juan Rincón	
378	Brad Radke	
376	Jim Perry	
376	Jesse Crain	
422	Jim Kaat GAMES START	
377	Brad Radke	
345	Bert Blyleven	
259	Frank Viola	
249	Jim Perry	
215	Dave Goltz	
180	Kevin Tapani	
179	Camilo Pascual	
175	Johan Santana	

39 39 38

19+

18

STORY RECORDS

TWINS ALL-TIME TOP TEN

PITCHING

SIN			

25 20	COMPLETE GAMES -	
	Bert Blyleven	1973
	Bert Blyleven	
19*	Jim Kaat	
19	Bert Blyleven	
19	Dave Goltz	
18*	Camilo Pascual	
18*	Camilo Pascual	
18*	Dean Chance	
17	Bert Blyleven	
16	2x, last Bert Blyleven	1986
	SHUTOUTS -	
9+	Bert Blyleven	
3**+	Camilo Pascual	
6*	Mudcat Grant	
6	Dean Chance	
**+	Jim Kaat	1962
**+	Camilo Pascual	
	Dean Chance	
	Bert Blyleven	
	Geoff Zahn	
1	5x, last Frank Viola	1984
17	Joe Nathan	2009
15*	Eddie Guardado	
14	Joe Nathan	
13	Joe Nathan	
12	Jeff Reardon	
12	Rick Aguilera	
11	Rick Aguilera	
11	Eddie Guardado	
39	Joe Nathan	
38	Rick Aguilera	
325.0	Bert Blyleven	1973
304.2*	Jim Kaat	
303.0	Dave Goltz	
292.0	Dean Chance	
287.1	Bert Blyleven	
283.2*	Dean Chance	
281.0	Bert Blyleven	
278.2	Jim Perry	
278.1	Bert Blyleven	
275.2	Bert Blyleven	
70.2	Doi: Diylevell	
	WALKS -	
27 16*	Jim HughesRich Robertson	
	Dave Boswell	
07	Dave DOSWell	
02	Jim Perry	1971
.02 .01	Jim Perry Dick Woodson	1971 1972
02 01 01	Jim Perry	1971 1972 1987
102 101 101 100	Jim Perry Dick Woodson Bert Blyleven Camilo Pascual	1971 1972 1987 1961
102 101 101 100 99	Jim Perry Dick Woodson Bert Blyleven Camilo Pascual Dave Boswell	1971 1972 1987 1961 1969
102 101 101 100 99 98	Jim Perry Dick Woodson Bert Blyleven Camilo Pascual Dave Boswell. Camilo Pascual	1971 1972 1987 1961 1969 1964
.02 .01 .01 .00 .99	Jim Perry Dick Woodson Bert Blyleven Camilo Pascual Dave Boswell Camilo Pascual 2x, last Vic Albury	1971 1972 1987 1961 1969 1964
102 101 101 100 99 98 97	Jim Perry Dick Woodson Bert Blyleven. Camilo Pascual Dave Boswell Camilo Pascual 2x, last Vic Albury STRIKEOUTS	
102 101 101 100 99 98 97	Jim Perry Dick Woodson Bert Blyleven Camilo Pascual Dave Boswell. Camilo Pascual 2x, last Vic Albury STRIKEOUTS Johan Santana	
02 01 01 00 99 98 97	Jim Perry Dick Woodson Bert Blyleven Camilo Pascual Dave Boswell Camilo Pascual 2x, last Vic Albury STRIKEOUTS Johan Santana Bert Blyleven	
02 101 101 100 99 98 97 265* 258	Jim Perry Dick Woodson Bert Blyleven. Camilo Pascual Dave Boswell Camilo Pascual 2x, last Vic Albury STRIKEOUTS Johan Santana Bert Blyleven Bert Blyleven	
02 01 01 00 99 98 97 265* 258 249	Jim Perry Dick Woodson Bert Blyleven Camilo Pascual Dave Boswell. Camilo Pascual 2x, last Vic Albury STRIKEOUTS Johan Santana Bert Blyleven Bert Blyleven Johan Santana	
02 01 01 00 99 98 97 265* 258 249 245+ 238+	Jim Perry Dick Woodson Bert Blyleven Camilo Pascual Dave Boswell Camilo Pascual 2x, last Vic Albury STRIKEOUTS Johan Santana Bert Blyleven Bert Blyleven Johan Santana Johan Santana	
02 001 001 000 99 98 97 265* 258 249 245+ 238+	Jim Perry. Dick Woodson. Bert Blyleven Camilo Pascual Dave Boswell Camilo Pascual 2x, last Vic Albury. STRIKEOUTS Johan Santana Bert Blyleven. Bert Blyleven. Johan Santana Johan Santana Johan Santana Johan Santana Johan Santana Johan Santana	
02 001 001 000 99 98 97 265* 258 249 245+ 238+ 235	Jim Perry Dick Woodson Bert Blyleven Camilo Pascual Dave Boswell Camilo Pascual 2x, last Vic Albury STRIKEOUTS Johan Santana Bert Blyleven Johan Santana Dean Chance	
98	Jim Perry. Dick Woodson. Bert Blyleven Camilo Pascual Dave Boswell Camilo Pascual 2x, last Vic Albury. STRIKEOUTS Johan Santana Bert Blyleven. Bert Blyleven. Johan Santana Johan Santana Johan Santana Johan Santana Johan Santana Johan Santana	1971 1972 1987 1961 1969 1964 1975 2004 1973 2006 2005 2007 1968 1975

CAREER

	CAREER	
	COMPLETE GAMES	
141	Bert Blyleven	1970-76, 85-8
133	Jim Kaat	1961-7
80	Dave Goltz	
72	Camilo Pascual	
61	Jim Perry	1963-7
54	Frank Viola	
37	Dave Boswell	
37	Brad Radke	
36	Mudcat Grant	
36	Geoff Zahn	1977-8
	SHUTOUTS	
29	Bert Blyleven	
23	Jim Kaat	
18	Camilo Pascual	
17	Jim Perry	
11	Dean Chance	
11	Dave Goltz	
10	Mudcat Grant	
10	Frank Viola	
10	Brad Radke	
7	Geoff Zahn	
7	Scott Erickson	1990-9
	SAVES -	
260	Joe Nathan	
254	Rick Aguilera	
120	Glen Perkins	
116	Eddie Guardado	
108	Ron Davis	
104	Jeff Reardon	
88	Al Worthington	
76	Ron Perranoski	
54	Mike Marshall	
51	Bill Campbell	19/3-/
	INNINGS PITCHED -	
2959.1	Jim Kaat	
2566.2	Bert Blyleven	
2451.0	Brad Radke	
1883.1	Jim Perry	
1772.2	Frank Viola	
1638.0	Dave Goltz	
1308.2	Johan Santana	
1284.2	Camilo Pascual	
1171.1	Kevin Tapani	
1036.1	Dave Boswell	1964-7
0000	WALKS -	
694	Jim Kaat	
674		
	Bert Blyleven	
	Jim Perry	1963-7
541		1963-7
541 521	Jim Perry	1963-7
541 521 493	Jim PerryFrank Viola	1963-7 1982-8 1972-7
541 521 493 460 445	Jim PerryFrank Viola	1963-7 1982-8 1972-7 1964-7
541 521 493 460 445	Jim Perry	1963-7 1982-8 1972-7 1964-7 1995-0
541 521 493 460 445 431	Jim Perry	
541 521 493 460 445 431 367	Jim Perry Frank Viola Dave Goltz Brad Radke Camilo Pascual	
541 521 493 460 445 431 367	Jim Perry Frank Viola Dave Goltz Dave Boswell Brad Radke Camilo Pascual Scott Erickson Johan Santana STRIKEOUTS	
541 521 493 460 445 431 367 364	Jim Perry Frank Viola Dave Goltz Dave Boswell Brad Radke Camilo Pascual Scott Erickson Johan Santana STRIKEOUTS Bert Blyleven	
541 521 493 460 445 431 367 364 2035 1824	Jim Perry Frank Viola Dave Goltz Dave Boswell Brad Radke Camilo Pascual Scott Erickson Johan Santana STRIKEOUTS Bert Blyleven Jim Kaat	
541 521 493 460 445 431 367 364 2035 1824 1467	Jim Perry Frank Viola Dave Goltz Dave Boswell Brad Radke Camilo Pascual Scott Erickson Johan Santana STRIKEOUTS Bert Blyleven Jim Kaat Brad Radke	
541 5521 493 460 445 431 367 364 2035 1824 1467 1381	Jim Perry Frank Viola Dave Goltz Dave Boswell Brad Radke Camilo Pascual Scott Erickson Johan Santana STRIKEOUTS Bert Blyleven Jim Kaat Brad Radke Johan Santana	
541 521 493 460 445 431 367 364 2035 1824 1467 1381 1214	Jim Perry Frank Viola Dave Goltz Dave Boswell Brad Radke Camilo Pascual Scott Erickson Johan Santana STRIKEOUTS Bert Blyleven Jim Kaat Brad Radke Johan Santana Frank Viola	
541 521 493 460 445 431 367 364 2035 1824 1467 1381 1214 1025	Jim Perry Frank Viola Dave Goltz Dave Boswell Brad Radke Camilo Pascual Scott Erickson Johan Santana STRIKEOUTS Bert Blyleven Jim Kaat Brad Radke Johan Santana Frank Viola Jim Perry	
541 521 493 460 445 431 367 364 2035 1824 1467 1381 1214 1025 994	Jim Perry Frank Viola Dave Goltz Dave Boswell Brad Radke Camilo Pascual Scott Erickson Johan Santana STRIKEOUTS Bert Blyleven Jim Kaat Brad Radke Johan Santana Frank Viola Jim Perry Camilo Pascual	
541 521 493 460 445 431 367 364 2035 1824 1467 1381 1214 1025	Jim Perry Frank Viola Dave Goltz Dave Boswell Brad Radke Camilo Pascual Scott Erickson Johan Santana STRIKEOUTS Bert Blyleven Jim Kaat Brad Radke Johan Santana Frank Viola Jim Perry	

TWINS ALL-TIME TOP TEN

PITCHING

...1995-06 .1961-73 1970-76, 85-88 ..1982-891963-721998-03 .2000-07 .2001-06 1999-051961-66 ...2005-121987-902000-072004-101961-66 ...1973-76 1963-72 .2006-172007-112005-12

	SINGLE SEASON		100	CAREER
	HOME RUNS ALLOWED -			HOME RUNS ALLOWED
50+	Bert Blyleven	1986	326	Brad Radke
46	Bert Blyleven	1987	270	Jim Kaat
40**+	Brad Radke		243	Bert Blyleven
39+	Pedro Ramos	1961	213	Frank Viola
39+	Jim Perry	1971	166	Jim Perry
38+	Carlos Silva		149	Eric Milton
37	Frank Viola	1986	144	Johan Santana
35+	Mike Smithson	1984	128	Kyle Lohse
35	Eric Milton	2000	127	Joe Mays
35	Eric Milton	2001	123	Camilo Pascual
			123	Scott Baker
	WIN PERCENTAGE		- 110 <u></u>	WIN PERCENTAGE -
+008.	Johan Santana (12-3)	2003	.717	Juan Berenguer (33-13)
+008.	Francisco Liriano (12-3)	2006	.679	Johan Santana (93-44)
.774+	Frank Viola (24-7)	1988	.611	Jesse Crain (33-21)
.773*	Bill Campbell (17-5)	1976	.607	Camilo Pascual (88-57)
.769	Jim Perry (20-6)	1969	.604	Bill Campbell (32-21)
.769	Johan Santana (20-6)	2004	.588	Mudcat Grant (50-35)
.769	Kevin Slowey (10-3)	2009	.587	Jim Perry (128-90)
.760	Johan Santana (19-6)	2006	.583	Glen Perkins (35-25)
.750*	Mudcat Grant (21-7)		.574	Kevin Slowey (39-29)
.750	Glen Perkins (12-4)		.568	Scott Baker (63-48)

+ led major leagues ; * led league; ** tied for league lead

BOLD indicates player still active with Twins

NOTE: Career batting based on 2000 at-bats; season batting and pitching records based on qualifying players; career pitching records based on 500 innings pitched; career win percentage determined by at least 30 wins

			(m	inimum 502 plate a _l	ppearances)		
YEAR	PLAYER	AVERAGE	YEAR	PLAYER	AVERAGE	YEAR	PLAYERAVERAG
1961	Earl Battey		1981			2000	Matt Lawton30
1962	_		1982	Kent Hrbek			Corey Koskie
1963	Rich Rollins		1983			2001	Doug Mientkiewicz
1964	Tony Oliva		1984	Kent Hrbek			Cristian Guzmán
1965	Tony Oliva	*.321		Mickey Hatcher	302	2002	Jacque Jones
1966	Tony Oliva		1985			2003	A.J. Pierzynski31
1967	-		1986	Kirby Puckett	328		Jacque Jones30
1968	-		1987	Kirby Puckett			Doug Mientkiewicz30
1969	Rod Carew	*.332	1988	Kirby Puckett		2004	
	Tony Oliva	309		Kent Hrbek		2005	
1970	Tony Oliva			Gary Gaetti		2006	Joe Mauer+.34
	César Tovar		1989	Kirby Puckett			Justin Morneau32
1971	Tony Oliva	*.337	1990			2007	
	César Tovar	311	1991	Kirby Puckett	319	2008	Joe Mauer*.32
	Rod Carew	307	1992	Kirby Puckett			Justin Morneau30
1972	Rod Carew			Shane Mack		2009	Joe Mauer+.36
1973	Rod Carew			Brian Harper			Denard Span
1974	Rod Carew		1993	Brian Harper			Jason Kubel30
975	Rod Carew		1994	Kirby Puckett		2010	Joe Mauer32
	Steve Braun			Chuck Knoblauch		2011	
976	Rod Carew		1995	Chuck Knoblauch		2012	Joe Mauer31
	Lyman Bostock			Kirby Puckett		2013	Joe Mauer32
977	Rod Carew		1996	Chuck Knoblauch		2014	
	Lyman Bostock			Paul Molitor		2015	
	Larry Hisle			Marty Cordova		2016	
978	Rod Carew		1997	Paul Molitor		2017	Joe Mauer30
979	Ken Landreaux		1998	Todd Walker		2018	
1980	John Castino		1999	—		2010	

STORY RECORDS

TWINS ROOKIE ALL-TIME TOP TEN

BATTING

100	BATTING AVERAGE		3 (<u>*</u>)	GAMES -	
323*	Tony Oliva	1964	161	Tony Oliva	1964
19	Danny Santana		159	Bernie Allen	
01	Kent Hrbek		159	Rich Rollins.	
298	Rich Rollins		157	Tim Teufel	
96	Kirby Puckett		156	Jimmie Hall	
294	Denard Span		156	Steve Lombardozzi	
292	Rod Carew		153	Bobby Randall	
285			153		
	John Castino		153	Luis Rivas	
282 281	Lyman Bostock		149	Chuck Knoblauch	
201	Chuck Knoblauch	1991	149	Butch Wynegar	
1. 3	AT-BATS		-	RUNS -	
72	Tony Oliva		109*	Tony Oliva	
24	Rich Rollins		96	Rich Rollins	
73	Bernie Allen		88	Jimmie Hall	
68	Tim Teufel	1984	82	Kent Hrbek	1982
65	Chuck Knoblauch	1991	81	Marty Cordova	1995
63	Luis Rivas	2001	79	Bernie Allen	
57	Kirby Puckett		78	Chuck Knoblauch	
34	Butch Wynegar		77	Tom Brunansky	
32	Kent Hrbek		76	Tim Teufel	
14	Rod Carew		72	Dan Ford	
	HITS —			DOUBLES -	
17*	Tony Oliva	1964	43*	Tony Oliva	
86	Rich Rollins		30	Tom Brunansky	
65	Kirby Puckett		30	Tim Teufel	
60	Kent Hrbek		27	Bernie Allen	
59	Chuck Knoblauch		27	Marty Cordova	
54	Bernie Allen		25	Zoilo Versalles	
50			25		
50	Rod Carew		23	Gary Gaetti	
49	Luis Rivas			Chuck Knoblauch	
	Tim Teufel		24	Jacque Jones	
.43	Zoilo Versalles	1961	23	2x, last Dustan Mohr	2002
33	Jimmie Hall	1002	96	Rich Rollins	1000
32					
	Tony Oliva	The second secon	94	Tony Oliva	
25	Gary Gaetti		92	Kent Hrbek	
24	Marty Cordova		84	Gary Gaetti	
23	Kent Hrbek		84	Marty Cordova	
22	Bobby Darwin		80	Jimmie Hall	
20	Tom Brunansky		80	Bobby Darwin	
18	Miguel Sanó	2015	69	Butch Wynegar	1976
17	Max Kepler	2016	64	Bernie Allen	1962
16	Rich Rollins	1962	63	Max Kepler	2016
	WALKS		-	STOLEN BASES -	
79	Butch Wynegar		34	Ben Revere	
76	Tim Teufel		31	Luis Rivas	
75	Rich Rollins	1962	25	Willie Norwood	1978
71	Tom Brunansky	1982	25	Chuck Knoblauch	1991
	Jimmie Hall	1963	21	Darin Mastroianni	2012
			20	Marty Cordova	
63	Bernie Allen	1962	20	Ivial ty Gui uuva	
63 62	Bernie Allen		20		
63 62 59	Bernie Allen	1991	20	Danny Santana	2014
63 62 59 54	Bernie Allen	1991			2014

NOTE: Batting average based on at least 400 plate appearances



...that in 1964 outfielder Tony Oliva earned American League Rookie of the Year honors with a .323 batting average. At the time, it was the highest league-leading average by a rookie in A.L. history. Since then, just four players have posted higher averages for an American League rookie: Fred Lynn (.331) in 1975, Kevin Seitzer (.323) in 1987, lehiro Suzuki (.350) in 2001 and Mike Trout (.326) in 2012.

^{* -} Led all American League hitters

TWINS ROOKIE ALL-TIME TOP TEN

PITCHING

		PIIL	HING		
	wins		-	GAMES STARTED -	
16	Jim Hughes	1975	37	Paul Thormodsgard	1977
14	Roger Erickson		37	Roger Erickson	
12	Kevin Tapani		34	Jim Hughes	
12	Mark Redman		33	Nick Blackburn	
12	Jesse Crain		32	Eric Milton	
12	Francisco Liriano		28	Kevin Tapani	
12	Glen Perkins		28	Brad Radke	
12	Scott Diamond		27	Scott Diamond	
11	Paul Thormodsgard		26	Glen Perkins	
11	Brad Radke		26	Les Straker	
1550 YAS			20	Les Straker	196/
11	Nick Blackburn	2008			
15	Paul Thormodsgard	1077	23	Doug Corbett	1090
14	Jim Hughes		7		
14			4	Bill Campbell	
14	Brad Radke		4		
	Eric Milton			Pete Cimino	
13	Roger Erickson		4	Dan Naulty	
13	Terry Felton		3	Lee Stange	
12	Rick Lysander		3	Ray Corbin	
11	Ray Corbin		3	Jim Strickland	
11	Joe Mays		3	Tom Johnson	
11	Nick Blackburn	2008	3	Terry Felton	1982
			3	Rick Lysander	1983
	EARNED RUN AVERAGE*			INNINGS PITCHED -	
1.98	Doug Corbett	1980	265.2	Roger Erickson	1978
2.16	Garry Roggenburk		249.2	Jim Hughes	
2.16	Francisco Liriano		218.0	Paul Thormodsgard	
2.34	José Mijares		193.1	Nick Blackburn	
2.67	Dave Goltz		184.1	Gary Serum	
2.71	Jesse Crain		181.0	Brad Radke	
2.87	Scott Erickson		173.0	Scott Diamond	
2.97	Pete Cimino		173.0	Eric Milton	
3.10			172.1		
	Tyler Duffey		1/1.0	Joe Mays	
3.14	Bill Campbell	1973	164.0	2x, last Vic Albury	1974
75	Jesse Crain	2005	127	Jim Hughes	1075
73	Doug Corbett		80	Vic Albury	
71			79		
61	José Mijares		79	Roger Erickson	
75	Rick Lysander			Terry Felton	
60	Len Whitehouse		70	Ray Corbin	
60	Gary Wayne		70	Eric Milton	
57	Taylor Rogers		67	Joe Mays	
52	Ray Corbin		65	Paul Thormodsgard	
49	Dan Naulty		63	Pete Redfern	
49	Joe Mays	1999	59	Les Straker	1987
49	Ryan Pressly	2013	State State		
49	Caleb Thielbar	2013			
1.4	COMPLETE GAMES	1070	144	STRIKEOUTS -	0000
14	Roger Erickson		144	Francisco Liriano	
12	Jim Hughes		135	Bert Blyleven	
8	Paul Thormodsgard		130	Jim Hughes	
6	Gary Serum		121	Roger Erickson	
5	Tom Hall		117	Mark Redman	
5	Bert Blyleven		115	Joe Mays	
4	Vic Albury	1974	110	Trevor May	2015
3	Joe Bonikowski	1962	107	Eric Milton	1998
3	Al Williams		101	Kevin Tapani	1990
3	Frank Viola		96	Gerry Arrigo	

^{* -} Earned run average based on at least 50.0 innings pitched

DID YOU Know?

Nick Blackburn...

...that the Twins' best homestand ever took place during the 1991 season. The team went 10-0 from June 3-13 against Baltimore (3-0), Cleveland (4-0) and New York (3-0). The franchise's best road trip resulted in 7 wins in 8 tries, accomplished twice. The first was a New York, Milwaukee and Boston trip, April 28 to May 7, 1972, and the second came 30 years later on a Cleveland, Detroit and Chicago trip from July 17-July 24, 2002. The Twins have had two ten-win road trips, going 10-7 between July 23 and August 8, 1963 and 10-6 from August 14-27, 1967.

TWINS MONTHLY RECORDS

1961 1962				JUNE	JULY	AUGUST	SEPTEMBER	OCTOBER
		9-6	10-18	10-21	16-11	12-18	13-15	0-1
		9-9	18-12	15-15	15-11	19-13	15-11	
1963		9-10	14-12	20-10	14-17	18-10	16-11	
1964		7-6	17-13	15-16	11-18	16-13	12-14	1-3
1965		8-3	19-12	16-13	22-9	19-13	17-9	1-1
1966		4-6	16-15	15-17	16-14	21-11	16-9	1-1
1967	titodia ti ombine	5-10	15-12	16-12	17-13	21-11	17-12	0-1
1968		11-6 13-7	13-15 12-12	14-14	10-19 23-7	18-17 15-12	13-12 17-12	1-1
1969		12-6		16-14	17-11			1-1
1970 1971	07/00/00/00/00	9-12	19-7 16-12	14-12 13-15	9-17	14-18 13-15	21-10 14-15	1-0
1972		8-3	15-9	12-17	12-16	14-15	14-15	2-2
1973		9-8	16-11	14-14	14-17	11-19	17-12	2-2
1974		9-11	11-12	12-19	18-12	15-14	16-11	1-1
1975	1.00	6-10	17-9	10-20	12-21	18-10	13-13	
1976		5-9	16-12	12-18	18-11	13-19	18-8	3-0
1977	E450 0110 190	13-9	16-8	13-15	17-14	16-13	7-18	2-0
1978		8-16	11-12	11-13	15-15	13-19	15-13	0-1
1979	1101022	13-7	14-12	12-15	16-14	14-16	13-16	
1980	_	10-10	8-19	13-13	16-12	10-21	17-7	3-2
1981	5 S L	6-12	8-20	3-7		9-13	14-14	1-2
1982	_	9-13	3-26	8-17	14-13	13-15	12-16	1-2
1983		11-11	11-17	9-18	12-15	14-15	12-15	1-1
1984		11-13	13-12	13-14	17-10	15-16	12-16	
1985	in Lacin	11-9	10-16	12-13	13-15	12-16	16-14	3-2
1986	_	8-13	11-16	14-13	10-16	12-17	13-14	3-2
1987	an ion to	12-9	14-14	17-11	13-14	13-15	16-11	0-3
1988	_	8-13	17-10	17-10	15-12	17-13	15-13	2-0
1989		10-12	13-15	17-12	11-14	17-12	12-16	0-1
1990	_	7-12	21-7	7-21	15-14	9-19	13-14	2-1
1991		9-11	14-14	22-6	16-10	17-12	15-10	2-4
1992	_	9-12	18-8	18-11	16-11	12-17	14-12	3-1
1993		8-14	12-13	12-15	11-16	13-17	14-14	1-2
1994	_	9-16	16-8	15-12	7-20	6-4	_	
1995		2-3	8-20	7-19	13-14	12-16	14-15	0-1
1996	_	13-12	10-16	15-13	13-14	16-14	11-15	_
1997	-	11-15	12-16	12-13	13-14	8-20	12-16	00 No
1998	_	11-16	13-13	14-14	13-13	9-20	10-16	
1999	- N	9-14	9-18	11-15	15-11	12-16	7-21	0-2
2000		11-15	13-14	12-16	12-15	11-14	10-18	0-1
2001		18-6	16-11	14-14	12-15	11-18	10-11	4-2
2002		16-11	15-13	15-12	19-7	15-14	14-10	
2003	1-0	11-14	19-9	12-15	10-16	18-11	19-7	11 S
2004		15-7	12-16	14-12	17-10	15-13	17-11	2-1
2005		15-8	14-13	13-13	12-16	16-13	11-16	2-0
2006		9-15	15-13	19-7	18-8	16-12	18-11	1-0
2007		14-11	13-14	15-12	13-14	13-16	11-16	
2008	1-0	12-14	15-13	17-11	15-10	17-12	11-15	
2009	-	11-11	14-16	15-12	12-12	14-14	16-11	5-0
2010	the fill before the	15-8	16-12	12-15	15-11	18-10	17-10	1-2
2011		9-17	8-19	17-9	16-13	7-21	6-20	_
2012		6-16	12-16	14-13	12-14	9-19	13-15	0-3
2013	0.1	11-12	12-17	13-13	9-17	13-17	8-20	-
2014	0-1	12-11	13-16	12-16	11-15	11-18	11-15	
2015		10-12	20-7	11-17	12-13	14-14	15-13	1-3
2016		7-17	8-19	10-17	15-11	9-20	8-19	2-0
2017	SOURCE TO SECURE	12-11	14-12	14-15	10-15	20-10	14-14	1-0
2018	1-1	8-14	13-15	13-14	14-13	14-14	15-13	
Won	3 2	573 624	788 788	778 810	799 770	807 864	777 770	54 50
Lost Pct.	.600	.479	.500	.493	.509	.489	.502	.519

DID YOU Know?

...that Roy Smalley, Chili Davis, Ryan Doumit, Kennys Vargas and Jorge Polanco are the only five Twins ever to hit home runs from both sides of the plate in the same game. Smalley connected left-handed in the third inning off Boston's Rob Woodward and right-handed in the seventh off Joe Sambito May 30, 1986 in the Metrodome. Davis hit his first right-handed in the sixth inning off Kansas City's Chris Haney and left-handed in the eighth off Steve Shifflett October 2, 1992 at Kauffman Stadium. Doumit hit his first left-handed in the second inning off Kansas City's Jeremy Guthrie and right-handed in the sixth inning off Tim Collins July 22, 2012 at Kauffman Stadium. Vargas hit his first left-handed in the second inning off Houston's Doug Fister and his second in the eighth inning right-handed off Tony Sipp in the first game of a doubleheader on August 11, 2016 at Target Field. Polanco

homered from the left side of the plate in the third inning against Chicago-AL's James Shields and from the right side in the seventh inning against Aaron Bummer on August 29, 2017 at Target Field.

TWINS RECORD BY DATE

MARCH (3-2) / APRIL (573-624)

	_	_			
MAY		n	ο.	7 N	O١
IVIAT		n	Λ-	ו ה	וח
IIII		v	•	···	v,

29	30	31	1	2	3	4
0-1		3-1	4-4	4-5	10-4	5-10
5	6	7	8	9	10	11*
15-10	16-16	17-15	16-17	16-28	22-22	22-22
12	13	14	15	16	17	18
25-20	15-30	24-21	19-28	25-20	23-26	25-26
19	20	21	22	23	24	25
20-24	23-2	28-19	24-26	16-27	21-28	28-24
26 24-23	27 25-23	28 19-30	29* 19-27	30 25-24		

				1 26-23	2 25-20	3 23-27
4	5	6	7	8	9	10
28-24	25-21	24-27	27-24	28-24	28-20	20-28
11	12	13	14	15	16	17
18-28	29-18	27-22	23-31	27-26	22-29	27-24
18	19	20	21	22	23	24
26-23	30-27	22-31	23-31	24-27	19-29	23-25
25	26	27	28	29	30	31
29-25	26-24	29-24	31-21	25-26	29-28	25-31

JUNE (778-810)

JULY (799-770)

1	2	3	4	5	6	7
23-27	24-30	, Q	27-25	19-33	29-22	29-22
8	9	10	11	12	13	14
28-27	20-34	27-27	23-24	27-23	24-28	31-23
15	16	17	18	19	20	21*
25-28	28-26	23-33	25-24	28-22	26-27	19-34
22*	23	24	25	26	27	28
25-30	27-26	35-25	21-30	34-21	25-33	31-23
29 23-32	30 30-23				0	

7021 (700 170)												
		1 31-25	2 30-28	3 30-27	4 30-34	5 33-23						
6	7	8	9	10	11	12						
27-24	21-35	21-27	20-25	22-17	23-17	17-17						
13		15	16	17	18	19						
22-15		24-21	19-27	26-25	22-33	31-27						
20	21		23	24	25*	26						
26-24	33-24		27-28	27-26	29-22	29-25						
27 31-21	28 32-24	29 23-28	30 27-26	31 23-27								

AUGUST (807-864)

SEPTEMBER (777-770) / OCTOBER (54-50)

1	2	3	4	5	6	7
26-29	24-31	35-19	28-30	24-34	26-30	28-31
8	9	10	11	12	13	14
30-24	22-28	24-27	25-29	27-29	27-27	23-29
15	16	17	18	19	20	21
34-24	26-21	26-28	24-31	28-30	24-32	24-25
22*	23	24	25	26	27	28
24-26	25-33	25-28	25-26	23-30	27-28	23-26
29 28-29	30 20-29	31 32-19				

			1 32-23	2 30-25	3 29-27	4 22-33
5*	6	7	8	9	10	11
22-30	22-30	33-20	22-27	31-22	29-24	29-25
12	13	14	15	16	17	18
17-33	26-26	27-27	27-28	31-20	26-25	26-28
19	20	21	22	23	24	25
25-26	27-22	24-29	31-21	32-15	25-21	26-29
26	27	28	29	30	1	2
21-25	21-30	23-29	20-26	20-24	17-15	17-13
3* 8-12	4 5-7	5 3-2	6 3-1	7 1-0		

* denotes a tie is excluded

TWINS HOME & ROAD RECORDS

	Hr	OME				RO	ΔN	
WON	LOST	TIED	PCT.	YEAR	PCT.	WON	LOST	TIED
36	44	1	.450	1961	.425	34	46	0
45	36	1	.556	1962	.568	46	35	0
48	33	0	.593	1963	.538	43	37	0
40 51	41 30	1	.494 .630	1964	.481 .630	39 51	42 30	0
49	32	0	.605	1965 1966	.494	40	41	0
52	29	ő	.642	1967	.481	39	42	2
41	40	0	.506	1968	.469	38	43	0
57	24	0	.704	1969	.494	40	41	0
51	30	0	.630	1970	.580	47	34	0
37	42	0	.468	1971	.457	37	44	0
42	32	0	.568	1972	.438	35	45	0
37	44	0	.457	1973	.543	44	37	0
48	33	1	.593	1974	.420	34	47	0
39	43	0	.476	1975	.481	37	40	0
44	37	0	.543	1976	.506 .444	41 36	40	0
48 38	32 43	0	.600 .469	1977 1978	.432	35	45 46	0
39	43	0	.405	1979	.531	43	38	0
44	36	0	.550	1980	.407	33	48	0
24	36	i	.400	1981	.347	17	32	0
37	44	0	.457	1982	.284	23	58	0
37	44	ŏ	.457	1983	.407	33	48	Ö
47	34	0	.580	1984	.420	34	47	0
49	35	0	.583	1985	.359	28	50	0
43	38	0	.531	1986	.346	28	53	0
56	25	0	.691	1987	.358	29	52	0
47	34	0	.580	1988	.543	44	37	0
45	36	0	.556	1989	.432	35	46	0
41	40	0	.506	1990	.407	33	48	0
51	30	0	.630	1991	.543	44	37	0
48	33	0	.593	1992	.519	42	39	0
36	45	0	.444	1993	.432	35	46	0
32	27	0	.542	1994	.389	21 27	33	0
29 39	43 43	0	.403 .476	1995 1996	.375 .488	39	45 41	0
35	46	0	.470	1997	.407	33	48	0
35	46	0	.432	1998	.432	35	46	0
31	50	ů .	.383	1999	.405	32	47	men juani
36	45	0	.444	2000	.407	33	48	0
47	34	0	.580	2001	.469	38	43	0
54	27	0	.667	2002	.500	40	40	0
48	33	0	.593	2003	.519	42	39	0
49	32	0	.605	2004	.531	43	38	0
45	36	0	.556	2005	.469	38	43	0
54	27	0	.667	2006	.519	42	39	0
41	40	0	.506	2007	.469	38	43	0
53	28	0	.654	2008	.427	35	47	0
49	33	0	.598	2009	.469	38	43	0
53	28	0	.654	2010	.506	41	40	0
33 31	48	0	.407	2011	.370	30 35	51 46	0
31	50 49	0	.383 .395	2012 2013	.432 .420	35 34	46	0
35	49	0	.432	2014	.420	35	47	0
46	35	0	.568	2015	.457	37	44	0
30	51	0	.370	2016	.358	29	52	0
41	40	ő	.506	2017	.543	44	37	Ö
49	32	0	.605	2018	.358	29	52	0
2,474	2,166	5	.533	TOTALS	.456	2,105	2,512	3

TWII	NS LONGEST	HIT-LESS STREAKS		
PLAYER AT-BATS	DATES	PLAYER	AT-BATS	DATES
Dean Chance, p53April 9-July	y 28, 1967	Randy Bush, of	30	August 16-September 4, 1984
Butch Wynegar, c39September 4		Greg Gagne, ss	30	August 30-September 12, 198
Jerry Zimmerman, c37 May 25-June				August 24-September 10, 196
Dick Stigman, p	123, 1963	Marty Cordova, of	29	August 31-September 12, 1998
Charlie Manuel, of35July 20-Septembe	r 28, 1969	Larry Hisle, of	28	May 29-June 9, 197
Bobby Mitchell, of33April 25-May	y 11, 1982			August 26-September 6, 197
Gene Larkin, 1b33September 16		Danny Valencia, 3b	28	May 1-July 28, 201
Greg Gagne, ss32June 19-Ju		Rich Becker, of	27	April 6-30, 199
Bob Miller, p31May 9-Septembe		Pedro Munoz, of	27	July 28-August 13, 199
Steve Lombardozzi, 2b31August 24-Septembe		Michael Ryan, of	27	July 17-August 13, 200
Oswaldo Arcia, of31June 11				June 6-August 13, 201
Glenn Adams, of				

TWINS CAREER BATTING (1,500 OR MORE AT-BATS)

PLAYER	YEARS	AVG	G	AB	R	Н	2B	3B	HR	RBI	ВВ	SO
Bernie Allen	1962-66	.246	492	1595	195	392	75	10	32	163	165	212
Bob Allison	1961-70	.254	1236	3926	648	999	167	41	211	642	641	842
Earl Battey	1961-67	.278	853	2762	297	768	115	10	76	350	328	315
Steve Braun	1971-76	.284	751	2429	333	689	103	14	35	273	356	285
Tom Brunansky	1982-88	.250	916	3313	450	829	154	13	163	469	394	589
Steve Brye	1970-76	.261	537	1641	194	428	76	10	22	156	117	227
Randy Bush	1982-93	.251	1219	3045	388	763	154	26	96	409	348	505
Leo Cardenas	1969-71	.263	473	1720	193	453	83	12	39	210	159	266
Rod Carew	1967-78	.334	1635	6235	950	2085	305	90	74	733	613	716
Alexi Casilla	2006-12	.250	515	1580	210	395	72	14	11	147	121	225
John Castino	1979-84	.278	666	2320	293	646	86	34	41	249	177	298
Ron Coomer	1995-00	.278	676	2397	283	667	121	7	77	364	132	317
Marty Cordova	1995-99	.277	628	2322	336	643	139	14	79	385	233	498
Mike Cubbage	1976-80	.266	555	1681	195	447	66	18	29	226	181	193
Michael Cuddyer	2001-11	.272	1139	4072	606	1106	239	35	141	580	411	805
Bobby Darwin	1972-75	.257	490	1817	210	467	59	11	70	282	139	453
Brian Dozier	2012-18	.248	955	3742	593	928	202	21	167	491	402	830
Eduardo Escobar	2012-18	.258	671	2228	266	575	138	18	63	284	153	482
Dan Ford	1975-78	.272	570	1999	303	543	106	25	57	287	155	364
Lew Ford	2003-07	.272	494	1514	228	412	80	10	32	172	147	236
Gary Gaetti	1981-90	.256	1361	4989	646	1276	252	25	201	758	358	877
Greg Gagne	1983-92	.249	1140	3386	452	844	183	35	69	335	188	676
Dan Gladden	1987-91	.268	645	2470	358	661	117	26	38	238	169	326
Lenny Green	1961-64	.268	485	1514	233	406	71	11	27	140	204	113
Cristian Guzmán	1999-04	.266	841	3277	458	871	142	61	39	289	166	491
Jimmie Hall	1963-66	.269	573	1885	282	507	73	16	98	288	191	358
Brian Harper	1988-93	.306	730	2503	283	767	156	6	48	346	111	128
Mickey Hatcher	1981-86	.284	672	2366	256	671	127	15	26	260	109	158
Larry Hisle	1973-77	.286	662	2437	369	697	109	23	87	409	251	478
Denny Hocking	1993-03	.252	876	2204	273	556	109	17	25	215	188	412
Kent Hrbek	1981-94	.282	1747	6192	903	1749	312	18	293	1086	838	798
Torii Hunter	1997-07, 15	.268	1373	5013	739	1343	281	26	214	792	354	975
Jacque Jones	1999-05	.279	976	3492	492	974	189	15	132	476	231	737
Harmon Killebrew	1961-74	.260	1939	6593	1047	1713	232	21	475	1325	1321	1314
Chuck Knoblauch	1991-97	.304	1013	3939	713	1197	210	51	43	391	513	453
Corey Koskie	1998-04	.280	816	2788	438	781	180	13	101	437	385	647
Jason Kubel	2004-11. 14	.269	798	2715	346	729	148	14	105	442	269	591
Gene Larkin	1987-93	.266	758	2321	275	618	131	12	32	266	268	278
Tim Laudner	1981-89	.225	734	2038	221	458	97	5	77	263	190	553
Matt Lawton	1995-01	.277	771	2672	423	739	163	13	72	384	408	335
Shane Mack	1990-94	.309	633	2161	351	668	119	24	67	315	200	381
Joe Mauer	2004-18	.306	1858	6930	1018	2123	428	30	143	923	939	1034
Pat Meares	1993-98	.265	742	2464	304	653	120	21	41	303	95	432
Doug Mientkiewicz	1998-04	.275	643	2147	273	590	146	6	43	266	300	308
Don Mincher	1961-66	.244	590	1511	220	369	73	9	90	265	220	278
George Mitterwald	1966-73	.239	514	1578	156	377	53	4	50	176	141	391
Paul Molitor	1996-98	.312	422	1700	237	530	102	17	23	271	146	186
Justin Morneau	2003-13	.278	1278	4749	669	1318	289	16	221	860	501	839
Pedro Munoz	1990-95	.275	483	1587	186	436	70	8	61	234	91	387
Al Newman	1987-91	.231	618	1647	209	380	59	7	0	135	178	162
Tony Oliva	1962-76	.304	1676	6301	870	1917	329	48	220	947	448	645
Trevor Plouffe	2010-16	.247	723	2638	332	651	148	10	96	357	218	582
Kirby Puckett	1984-95	.318	1783	7244	1071	2304	414	57	207	1085	450	965
Nick Punto	2004-10	.248	747	2365	311	587	102	21	12	194	271	440
Rich Reese	1964-73	.260	807	1918	238	498	72	17	50	241	151	253
Luis Rivas	2000-05	.262	565	1884	258	493	86	26	30	177	113	289
Rich Rollins	1961-68	.272	888	3048	395	830	117	20	71	369	253	382
Roy Smalley	1976-82, 85-87	.262	1148	3997	551	1046	184	21	110	485	549	606
Denard Span	2008-12	.284	589	2354	360	669	105	36	23	230	254	321
Danny Thompson	1970-76	.251	630	2022	177	508	67	11	14	181	107	216
César Tovar	1965-72	.281	1090	4142	646	1164	193	45	38	319	299	307
Ted Uhlaender	1965-69	.262	543	1846	226	483	70	16	23	186	112	178
Zoilo Versalles	1961-67	.252	1065	4148	564	1046	188	56	86	401	251	606
Gary Ward	1979-83	.285	417	1543	216	439	80	20	51	219	115	260
Rob Wilfong	1977-82	.262	554	1591	210	417	59	15	22	152	135	224
Butch Wynegar	1976-82	.254	794	2746	325	697	112	9	37	325	358	259
Delmon Young	2008-11	.287	497	1845	233	530	106	7	47	273	93	333
									4/			UUU

DID YOU Know?

TWINS CAREER PITCHING (400 OR MORE INNINGS PITCHED)

PLAYER	YEARS	ERA	W	L	IP COALO	H	R	ER	BB	<u>S0</u>
Rick Aguilera	1989-99	3.50	40	47	694.0	641	298	270	179	586
Allan Anderson	1986-91	4.11	49	54	818.2	901	424	374	211	339
Scott Baker	2005-12	4.15	63	48	958.0	987	456	442	224	770
Juan Berenguer	1987-90	3.70	33	13	418.1	355	182	172	213	379
Nick Blackburn	2007-12	4.85	43	55	818.2	1003	490	441	202	388
Bert Blyleven	1970-76, 85-88	3.28	149	138	2566.2	2369	1044	934	674	2035
Dave Boswell	1964-70	3.49	67	54	1036.1	823	443	402	460	865
John Butcher	1984-86	4.48	24	28	502.2	563	273	250	120	204
Bill Campbell	1973-76	3.13	32	21	460.2	417	178	160	183	322
Bobby Castillo	1982-84	3.98	23	24	402.1	378	194	178	169	220
Dean Chance	1967-69	2.67	41	34	664.0	544	244	197	166	504
Ray Corbin	1971-75	3.84	36	38	652.1	638	325	278	261	348
Joe Decker	1973-76	4.09	29	34	503.1	486	254	229	272	310
Brian Duensing	2009-15	4.13	41	37	649.1	691	324	298	208	428
Roger Erickson	1978-82	4.10	31	47	712.0	769	375	324	226	321
Scott Erickson	1990-95	4.22	61	60	979.1	1035	509	459	367	527
Kyle Gibson	2013-18	4.47	54	61	927.0	967	487	460	336	685
Dave Goltz	1972-79	3.48	96	79	1638.0	1654	729	634	493	887
Mudcat Grant	1964-67	3.35	50	35	780.2	783	340	291	163	377
Eddie Guardado	1993-03, 08	4.53	37	48	704.2	674	368	355	270	610
Matt Guerrier	2004-10, 14	3.40	19	26	500.0	470	204	189	157	322
Mark Guthrie	1989-95	4.19	29	27	489.2	527	252	228	174	388
Tom Hall	1968-71	3.00	25	21	455.1	354	178	152	186	431
			44	57		956		459	290	
LaTroy Hawkins	1995-03	5.05			818.0		497			532
lim Hughes	1974-77	4.30	25	30	441.1	443	241	211	205	226
Phil Hughes	2014-18	4.43	32	29	489.2	567	251	241	63	360
Darrell Jackson	1978-82	4.38	20	27	411.0	425	219	200	186	229
Jim Kaat	1961-73	3.28	189	152	2959.1	2927	1295	1080	694	1824
Jerry Koosman	1979-81	3.77	39	35	601.1	618	276	252	186	361
Jack Kralick	1961-63	3.74	26	26	510.1	524	238	212	133	289
Francisco Liriano	2005-12	4.33	50	52	783.1	727	400	377	324	788
Kyle Lohse	2001-06	4.88	51	57	908.1	1025	522	493	289	561
Joe Mays	1999-05	4.85	48	65	946.1	1052	545	510	303	487
Jim Merritt	1965-68	3.03	37	41	686.2	583	260	231	135	527
Eric Milton	1998-03	4.76	57	51	987.1	1000	557	522	269	715
Joe Nathan	2004-11	2.16	24	13	463.1	309	118	111	134	561
Camilo Pascual	1961-66	3.31	88	57	1284.2	1130	541	472	431	994
Carl Pavano	2009-12	4.32	33	33	579.2	654	303	278	101	311
Glen Perkins	2006-17	3.88	35	25	624.1	646	290	269	158	504
Jim Perry	1963-72	3.15	128	90	1883.1	1711	736	659	541	1025
Brad Radke	1995-06	4.22	148	139	2451.0	2643	1233	1150	445	1467
Pete Redfern	1976-82	4.54	42	48	714.0	764	409	360	306	426
Juan Rincón	2001-08	3.69	30	26	441.0	414	208	181	182	412
Frank Rodriguez	1995-98	5.20	25	32	509.1	546	333	294	215	282
J.C. Romero	1999-05	4.35	25	20	407.2	395	215	197	209	336
Ervin Santana	2015-18	3.68	30	25	525.1	480	235	215	159	414
lohan Santana	2000-07	3.22	93	44	1308.2	1068	500	468	364	1381
Ken Schrom	1983-85	4.34	29	31	494.0	516	262	238	180	203
Carlos Silva	2004-07	4.42	47	45	773.2	942	412	380	112	306
Kevin Slowey	2007-11	4.66	39	29	532.2	606	287	276	84	395
Mike Smithson	1984-87	4.46	47	48	816.0	870	446	404	227	438
	1962-65	3.69	37	37	643.2	551	278	264	248	538
Dick Stigman										
Anthony Swarzak	2009-14	4.48	16	24	439.2	482	234	219	127	267
Kevin Tapani	1989-95	4.06	75	63	1171.1	1228	565	528	255	724
Mike Trombley	1992-02	4.53	30	34	645.2	668	353	325	244	528
rank Viola	1982-89	3.86	112	93	1772.2	1775	842	760	521	1214
Al Williams	1980-84	4.24	35	38	642.2	670	330	303	227	262
Dick Woodson	1969-74	3.35	33	30	561.0	488	244	209	241	303
Al Worthington	1964-69	2.62	37	31	473.1	379	162	138	186	399
Geoff Zahn	1977-80	3.90	53	53	852.0	948	429	369	254	348

FORMER PLAYERS WHO PLAYED ENTIRE CAREER WITH TWINS

(MINIMUM OF 10 YEARS PLAYED)

Bob Allison	1961-70	Tony Oliva	1962-76
Randy Bush	1982-93	Glen Perkins	2006-17
Kent Hrbek	1981-94	Kirby Puckett	1984-95
Joe Mauer	2004-18	Brad Radke	1995-2006

BATTING DATA - TWINS YEARLY LEADERS

	AVERAGE		HOME RUNS		RUNS BATTED IN	
1961 —	Battev	.302	ı Killebrew	46	Killebrew	122
1962 —	Rollins	.298	Killebrew	*48	Killebrew	*126
1963 —	Rollins		Killebrew	+45	Killebrew	
1964 —	Oliva	*.323	Killebrew	+49	Killebrew	111
1965 —				25	Oliva	98
1966 —	Oliva	.307	Killebrew	39	Killebrew	110
1967 —	Carew	.292	Killebrew	#44	Killebrew	113
1968 —	Oliva	.289	Allison	22	Oliva	68
1969 —		*.332	Killebrew	+49	Killebrew	+140
1970 —	Oliva	.325	Killebrew	41	Killebrew	113
1971 —		*.337	Killebrew		Killebrew	*119
1972 —	Carew	*.318	Killebrew	26	Darwin	80
1973 —		+.350	Darwin	18	Oliva	92
1974 —	Carew	+.364	Darwin	25	Darwin	94
1975 —			Ford	15	Carew	80
1976 —	Carew	.331	Ford	20	Hisle	96
1977 —		+.388	Hisle		Hisle	*119
1978 —	Carew	*.333	Smalley	19	Ford	82
1979 —		.305	Smalley	24	Smalley	95
1980 —	Landreaux Castino	.302	Castino	13	Castino	64
1981 —			Smalley		Hatcher	37
1982 —	Hrhek	.200	Ward	28	Hrbek	92
1982 —			Brunansky		Ward	88
1984 —	Hrbek	.311		32	Waru Hrbek	107
1985 —		.288	Brunansky	27	Hrbek	93
1985 —	Puckett Puckett	.328	Brunansky Gaetti	34	Gaetti	108
1987 —			Hrbek	0.1	Gaetti	108
1988 —	Puckett	.356	Gaetti	28	Puckett	121
1989 —			Hrbek	25	Puckett	85
1909 —	Puckett	.298	Hrbek	23	Gaetti	85
1990 —	Puckett		Davis	22	Davis	93
1991 —	Puckett	.329	Puckett	19	Puckett	110
1992 —		.304	Hrbek	25	Puckett	
1993 —	Harper Puckett	.317	Puckett	20	Puckett	*112
1994 —	Knoblauch		Cordova	20	Puckett	99
1995 —	Knoblauch and Molitor	.341	Cordova	16	Molitor	113
1996 —				15		89
1997 —			Cordova	21	Molitor	77
1998 —	Walker	.316 .279	Lawton	16	Lawton Cordova	
2000 —	Walker Lawton	.305	Coomer Jones	16	Cordova Lawton	88
2000 —				27	Koskie	103
2001 —		.300	Hunter Hunter	29	Hunter	94
	Jones			29		102
2003 — 2004 —		.299	Hunter	25	Hunter	81
	Ford		Koskie		Hunter	
2005 —		.294	Jones	23	Morneau	130
2006 —	Mauer	+.347	Morneau		Morneau	
2007 —		.293	Morneau	31	Morneau	111
2008 —	Mauer	*.328	Morneau	23	Morneau	129
2009 — 2010 —		+.365	Cuddyer	32	Kubel	103 112
	Mauer	.327	Thome	20	Young	
2011 — 2012 —		.284	Cuddyer	20 35	Valencia	72 110
	Mauer		Willingham		Willingham	
2013 —		.324	Dozier	18	Morneau	74
2014 —	Suzuki	.288	Dozier	23	Plouffe	80
2015 —		.265	Dozier		Plouffe	86
2016 —	Dozier	.268	Dozier	42	Dozier	99
2017 —		.305 .288	Dozier	34	Dozier	93 77
2018 —	Rosario	.288	Rosario	24	Rosario	11

(+ --- major league leadership; # --- tie for major league leadership; * --- league leadership)

TWINS LONGEST HITTING STREAKS					
PLAYER	GAMES	DATES	PLAYER	GAMES	DATES
Ken Landreaux	31	April 23-May 30, 1980	David Ortiz	19	July 17-August 6, 2002
		July 6-August 4, 1990	Nick Punto	19	July 4-28, 2006
		May 1-28, 1961	Rod Carew	18	May 30-June 19, 1973
Brian Dozier	24	August 27-September 22, 2016	Rod Carew	18	September 7-27, 197
Brian Dozier	24 S	eptember 22, 2017-April 23, 2018	Gary Gaetti	18	May 6-27, 198
Kent Hrbek	23	April 17- May 13, 1982	Chuck Knoblauch.	18	August 7-26, 199
Kirby Puckett	23 S	eptember 26, 1993-April 20, 1994	Tony Oliva	17	July 16-August 1, 196
Marty Cordova	23	June 5-29, 1996	Tony Oliva	17	
Cristian Guzmán	23	August 1-August 25, 2002	Kent Hrbek	17	May 25-June 13, 198
Torii Hunter	23	April 11-May 9, 2007			September 15-October 2, 198
Shane Mack	22	July 26-August 18, 1992	Kent Hrbek	17	August 21-September 7, 199
Ben Revere	21	July 16-August 7, 2012			August 11-30, 199
		August 16-September 7, 1969			July 29-August 18, 199
Chuck Knoblauch	20	September 2-25, 1991	Paul Molitor	17	August 31-September 19, 199
Bob Allison	19	June 12-28, 1964	Cristian Guzman	17	June 8-26, 200
Roy Smalley	19	April 29-May 20, 1979	Trevor Plouffe	17	June 30-July 19, 201:
Brian Harper	19	July 20-August 12, 1993			

BATTING DATA - GAME HIGHS FOR HITS

		4-HIT	GAMES
PLAYER #	PLAYER	#	F
Puckett47	Rollins	9	P
Carew42	Rosario	9	P
Mauer28	Hunter	8	F
Oliva28	Mack	8	E
Knoblauch15	Ward, G	8	(
Span15	Bostock	7	E
Hrbek13	Castino	7	- 15 F
Morneau13	Darwin	7	1
Versalles13	Gladden	7	N
Gaetti	Reese	7	P
Guzmán11	Smalley	7	F
Lawton11	Tovar	7	5
Cuddyer10	Coomer	6	1
Hisle10	Cordova	6	Y
Killebrew10	Harper	6	E
Koskie10	Harper Jones, J	6	E
Hatcher9	Kubel		E
Molitor9	Landreaux	6	E

HITS

2B, 41B

2B, 4 1B

HR, 4 1B

51B

5 1B

HR, 2B, 31B

22B, 31B

2B, 4 1B

2 HR, 3 1B

2B, 41B

2 HR, 3B, 2 1B

LU	
PLAYER	#
Pierzynski	6
Power	
Revere	
Brye	5
Cardenas	5
Escobar, E	5
Hocking	5
Muñoz	5
Nuñez	5
Punto	5
Rivas	5
Stewart	5
Thompson	5
Young	5
Bartlett	4
Becker	4
Braun	4
Buchanan	

	- 3.0
PLAYER	#
Cubbage	4
Davis, C	4
Ford, L	
Gagne	4
Gómez, Ca	
Green	
Larkin	4
Mientkiewicz	4
Nixon	4
Terrell	4
Uhlaender	4
Walker	
Washington	
Wynegar	
Many	3 or fewer

1	Z. Versalles	5-27-61	at WAS	5	2 2B, 3 1B	
2	H. Killebrew	6-12-61	at BOS	6	HR, 4 1B	
3	L. Green	7-16-61 (2)	at CLE	6	3B, 2B, 3 1B	
4	T. Oliva	7-21-65 (1)	at BOS	6	2B, 4 1B	
5	T. Oliva	7-28-65	at WAS	5	5 1B	
6	R. Carew	5-8-67	WAS	5	2B, 4 1B	
7	T. Oliva	9-8-67 (2)	at BAL	5	5 1B	
8	J. Roseboro	4-29-68	at BOS	5	HR, 2B, 3 1B	
9	T. Uhlaender	6-23-68	NYY	5	5 1B	
10	T. Oliva	6-29-69 (2)	at KC	5	2 HR, 2B, 2 1B	
11	R. Carew	4-18-70	at OAK	5	5 1B	
12	L. Cardenas	9-29-70	KC (12 inn.)	6	5 1B	
13	R. Carew	5-12-72	MIL (22 inn.)	7	2 2B, 3 1B	
14	R. Carew	8-14-73	DET	6	2B, 4 1B	
15	L. Hisle	9-3-73	at KC	5	2B, 4 1B	

at BOS

TOR

at NYY

at KC

CLE

OAK

at TOR

at OAK

at SEA (11 inn.) 5

OAK (10 inn.) 6

OAK

OPPONENT

PLAYER

16 R. Carew

19 B. Beane

20 K. Hrbek

23 K. Puckett

24 K. Puckett

25 K. Puckett

K. Puckett

21 G. Larkin

22

17 T. Teufel18 M. Hatcher

D. Gladden

DATE

5-25-77 (1)

9-16-83

4-27-85

4-29-86

6-7-86

7-18-89

9-29-89

5-14-90

6-6-90

8-15-93

4-8-94

	#	PLAYER	DATE	OPPONENT	AB	HITS
	27	G. Myers	4-24-96	at DET	6	2 2B, 3 1B
	28	C. Knoblauch	6-1-96	at TEX	5	5 1B
В	29	P. Molitor	8-27-96	at TOR (11 inn.)	5	5 1B
	30	P. Molitor	5-23-97	OAK	5	2B, 4 1B
	31	P. Molitor	8-8-98	BAL	5	2B, 4 1B
	32	D. Hocking	6-27-99	at DET	6	3 2B, 2 1B
	33	D. Hocking	5-18-00	at OAK	6	HR, 22B, 21B
В	34	J. Jones	7-22-02	at CWS	6	HR, 22B, 21B
	35	J. Jones	5-6-03	at TB	5	2 HR, 2B, 2 1B
1B	36	C. Guzmán	5-7-04	at OAK (13 inn.)	6	2 2B, 3 1B
	37	T. Hunter	6-1-05	CLE	5	HR, 22B, 21B
	38	J. Mauer	6-27-06	LAD	5	5 1B
	39	J. Bartlett	8-6-06	at KC	5	3 1B, 2 2B
	40	J. Morneau	9-19-06	at BOS	5	3 1B, 2 2B
	41	J. Morneau	7-10-08	at DET (11 inn.)	5	2 1B, 2 22B, 1 H
	42	J. Mauer	8-29-08	at OAK	5	4 1B, 1 2B
1B	43	D. Span	7-3-09	DET (16 inn.)	8	3B, 4 1B
	44	D. Span	8-8-09	at DET	5	2B, 4 1B
	45	J. Mauer	4-24-10	at KC (12 inn.)	5	3B, 2B, 3 1B
В	46	J. Mauer	7-26-10	at KC	5	HR, 2B, 3 1B
	47	J. Mauer	8-14-13	CLE (12 inn.)	7	HR, 4 1B
	48	D. Santana	8-3-14	at CWS	6	3 1B, 2B, 3B
	49	E. Escobar	8-22-14	DET	6	3 1B, 3B, HR
	50	E. Escobar	6-13-17	SEA	6	5 1B
	51	E. Rosario	7-1-17 (2)	at KC	5	5 1B
	52	L. Forsythe	8-16-18	DET	5	3 1B, 2 2B

#	PLAYER	DATE
1	K. Puckett	8-30-87
2	K. Puckett	5-23-91

OPPONENT
at MIL
TEX (12 inn.

6-HIT GAMES

AB	HITS
6	2 home runs, 2 doubles, 2 single
7	1 triple, 5 singles

TWINS 4-PLUS HIT GAMES BY SEASON —							
YEAR	#	YEAR	#	YEAR	#	YEAR #	
1961	12	1976	11	1991	9	200620	
1962	7	1977	19	1992	15	200710	
1963	12	1978	13	1993	15	200812	
1964	17	1979	11	1994	7	200920	
1965	7	1980	18	1995	11	201014	
1966	5	1981	2	1996	20	20116	
1967	7	1982	11	1997	19	201217	
1968	7	1983	12	1998	13	20139	
1969	17	1984	17	1999	10	201410	
1970	14	1985	9	2000	15	20156	
1971	7	1986	18	2001	18	201612	
1972	13	1987	10	2002	13	201715	
1973	18	1988	20	2003	14	201810	
1974	21	1989	13	2004	9	TOTAL732	
1975	11	1990	9	2005	15		

			BATT	ING	DATA - HON	ME RU	INS :			
	SIDE Ark		TWINS				PPONENT	27		SIDE ARK
HOME	ROAD	TOTAL	HOME	ROAD	YEAR	TOTAL	HOME	ROAD	HOME	ROAD
1	0	167	92	75	1961	163	89	74	1	1
0	1	185	97	88	1962	166	96	70	0	2
0	2	225	112	113	1963	162	99	63	0	1
2	1	221	115	106	1964	181	88	93	0	0
1	2	150	67	83	1965	166	89	77	1-	0
1	0	144	94	50	1966	139	83	56	0	0
1	0	131	70	61	1967	115	63	52	0	- 1
0	0	105	50	55	1968	92	51	41	0	0
1	0	163	79	84	1969	119	61	58	0	2
0	0	153	66	87	1970	130	53	77	0	0
0	1	116	57	59	1971	139	71	68	0	0
1	0	93	52	41	1972	105	54	51	2	0
0	0	120	56	64	1973	115	60	55	1	0
0	1	111	60	51	1974	115	55	60	0	0
1	1	121	75	46	1975	137	88	49	0	2
0	0	81	34	47	1976	89	52	37	0	1
0	0	123	61	62	1977	151	79	72	0	0
0	0	82	44	38	1978	102	39	63	0	0
2	0	112	67	45	1979	128	61	67	0	0
1	1	99	51	48	1980	120	64	56	1	0
0	0	47	25	22	1981	79	47	32	0	0
2	2	148	81	67	1982	208	110	98	0	1
0	1	141	56	85	1983	163	91	72	0	1
3	0	114	63	51	1984	159	77	82	2	0
1	0	141	71	70	1985	164	83	81	0	0
3	0	196	116	80	1986	200	107	93	1	0
1	1	196	106	90	1987	210	92	118	0	1
2	0	151	76	75	1988	146	79	67	0	1
0	0	117	59	58	1989	139	69	70	1	- 0
1	0	100	46	54	1990	134	69	65	3	0
0	1	140	62	78	1991	139	75	64	0	0
0	0	104	56	48	1992	121	56	65	0	1
0	0	121	56	65	1993	148	70	78	0	0
1	0	103	48	55	1994	153	88	65	0	0
0	0	120	59	61	1995	210	120	90	0	0
0	0	118	61	57	1996	233	121	112	1	0
3	0	132	59	73	1997	187	92	95	0	0
0	0	115	51	64	1998	180	93	87	0	0
0	1	105	47	58	1999	208	109	99	0	0
1	0	116	54	62	2000	212	106	106	0	0
0	1	164	76	88	2001	192	89	103	0	0
0	0	167	68	99	2002	184	82	102	1	0
0	0	155	76	79	2003	187	95	92	0	. 0
0	0	191	89	102	2004	167	83	84	0	0
0	0	134	67	67	2005	169	81	88	0	0
0	0	143	69	74	2006	182	79	103	0	0
1	0	118	48	70	2007	185	82	103	1	0
0	0	111	56	55	2008	183	82	101	0	1
0	0	172	96	76	2009	185	93	92	0	0
0	0	142	52	90	2010	155	64	91	0	2
0	0	103	46	57	2011	161	80	81	0	2
0	0	131	69	62	2012	198	98	100	1	0
0	0	151	68	83	2013	168	74	94	0	0
0	1	128	67	61	2014	147	72	75	0	0
0	0	156	85	71	2015	163	79	84	1	0
1	1	200	98	102	2016	221	114	107	0	0
2	0	206	110	96	2017	224	102	122	0	0
0	0	166	86	80	2018	198	88	110	1	0
34	19	7,965	3,977	3,988	TOTALS	9,296	4,686	4,610	19	20

		TWINS CAREER L	EADOFF HOMERS		
PLAYER Brian Dozier Jacque Jones Chuck Knoblauch	1999-05	20	PLAYER 7 players tied 29 players tied TOTALS	YEARS	HOMERS 2 1 162
Dan Gladden		7 6 5	Joe Mauer Robbie Grossman Brian Dozier Brian Dozier	DATE 8/18/18 vs. Detroit 6/20/18 vs. Boston 4/1/18 at Baltimore 9/12/17 vs. San Diego. 9/6/17 at Tampa Bay	Ryan Carpenter David PriceKevin GausmanTravis Wood
Kirby Puckett		4 4 3 3	Brian Dozier Brian Dozier Brian Dozier Brian Dozier	8/13/17 at Detroit 8/4/17 vs. Texas 7/30/17 at Oakland 7/15/17 at Houston 7/14/17 at Houston	Matthew Boyd Martin Pérez Jharel Cotton Joe Musgrove
Denny Hocking Danny Santana			Ditali Duziei		Griarite Morton

BATTING DATA - HOME RUNS INSIDE-THE-PARK HOME RUNS

		TI	VINS		INSID	E-THE-I
#	PLAYER	DATE	PITCHER	INN	ON	OPP
1	Killebrew	7-4-61	McLish			CWS
2	Versalles	7-4-61 4-27-62	Donovan	8 9 1	2 0 1	CWS at CLE
3	Hall, J	9-22-63	Heffner	1	1	at BOS
4	Power	9-28-63	Ford	1	0	at NYY
5	Oliva	7-4-64	Bouton	5	0	at NYY
5	Rollins	8-4-64	Monbouquette	2	1	BOS
	Oliva	9-4-64	Cray	8	1	BOS
8	Versalles	4-22-65	Ramos	9	0	at NYY
9	Hall, J Rollins	6-4-65	Koplitz	4	0	WAS
10	Rollins	6-18-65	Stafford		Ö	at NYY
11 12 13 14 15 16 17 18	Oliva	6-4-66 5-8-67 5-13-69	Kelley	1	0	CLE
12	Uhlaender	5-8-67	Ortega	2	1	WAS
13	Carew	5-13-69	Cuellar	8 7	0	BAL
14	Nettles, J	7-22-71	Peterson	7	1	at NYY
15	Soderholm*	10-4-72 6-24-74	Frailing	6	0	CWS
16	Thompson	6-24-74	Clyde	4	1	at TEX
1/	Ford	6-17-75 9-7-75	Blue	4	0	OAK
18	Brye*	9-7-75	Osteen	/	0	at CWS
19	Landreaux	5-8-79	Moore	/	0	TOR
20	Castino Sofield	5-15-79 7-11-80 8-20-80	Lyle	7	0	TEX at SEA
21	Sofield	/-11-80	Ábbott Todd	6	1	
23	Cubbage Brunansky	5-28-82	1000	4	0	TOR
24	Brunansky	7 10 02	Guidry Augustine	3	3	MIL
25	Ward	7-19-82 9-10-82	Augustine	3		at KC
20	Hrbek	9-30-82	Gura Leal	1	2	at TOR
26 27	Brunansky	9-25-83	Creel	6	0	at KC
28	Bush	6-23-84	Seaver	6	0	CWS
28 29 30 31 32	Teufel	6-21-81	Dotson	9		CWS
30	Hrbek	6-24-84 9-11-84	Leibrandt	7	2	KC
31	Fngle	7-3-85	Hoston			CLE
32	Engle Washington	7-3-85 7-3-86	Heaton Boddicker	6	0 2 0 2	BAL
33	Gagne	10 / 96	Bannister	2	0	CWS
33 34 35 36 37 38	Gagne	10-4-86 5-31-87	Bannister	2 4 2 6	2	CWS
35	Gaetti	5-31-87	Robinson	2	0	at DET
36	Gagne	9-24-87	Hough	6	1	TEX
37	Gagne Lombardozzi Lombardozzi	9-24-87 7-8-88	Wegman	6	1	MIL
38	Lombardozzi	9-28-88	Burns	8	0	OAK
39	Larkin	5-26-90	Burns Boddicker	6	0	BOS
40	Pagliarulo	5-19-91 5-17-94	Petry	3	0	at DET
41	Mack	5-17-94	Key Witt	6	0	NYY
42	Becker	4-26-97 5-25-97	Witt		0	TEX
43	Meares	5-25-97	Prieto	3	0	OAK
44	Kelly	8-8-97	Gooden	1	1	NYY
45 46	Walker	9-5-99 7-5-00	Rupe	- 4	0	at TB
46	Ortiz	7-5-00	Garces	9	2 0	BOS
47	Moeller	7-29-00	Mendoza	8	2	NYY
48	Hunter	7-26-01	Guthrie	6	0	at OAK
49	Mauer	7-21-07	Shields	8	2	LAA
50	Suzuki	5-20-14	Vincent	8	0	at SD
51	Nuñez	6-2-16	Moore	1	0	TB
49 50 51 52 53	Buxton	10-2-16 4-16-17	Sale	1	0	at CWS
	Dozier	4-16-17	Shields	5	0	CWS
54	Buxton	8-18-17	Godley	4	0	ARI

		OPP	ONENTS			
#	PLAYER	DATE	PITCHER	INN	ON	OPP
1	Geiger	8-8-61	Pascual	3	0N 3 0 2 0 0 0 0	at BOS
2	Fox	9-6-61	Ramos	3 2 4	0	CWS
3	Howser	4-12-62	Lee	4	2	at KC
4	Howser Landis	6-16-62 4-21-63	Stange	5	0	at KC
5	Landis	4-21-63	Lasher	6	0	at CWS
2 3 4 5 6 7 8 9	Mathews	5-3-64	Kaat	5 6 5 5 2	0	at KC
7	Repoz	7-9-65	Boswell	5	0	NYY
8	Scott	7-29-67	Perry	2	1	at BOS
9	Alomar	6-23-69	Woodson		0	at CAL
10	Blair	8-8-69 7-31-72	Miller	1	0	at BAL
11	Allen	7-31-72	Blyleven	1	2	CWS
12 13 14	Allen	7-31-72	Blyleven	5	1	CWS
13	May	6-11-73 5-27-75	Kaat	3	1	MIL
14	LeFlore	5-27-75	Blyleven	5 3 5 1 9 5	0 2 1 1 0	at DET
15 16 17	Patek	8-7-75	Albury	1		at KC
16	Brett	10-3-76 5-4-80	Hughes	9	0	at KC
17	Cerone	5-4-80	Verhoeven	5	2	NYY
18	Stapleton	5-3-82	Felton	1	1	at BOS
19	Wathan	9-23-83 6-1-84	Pettibone	7	0	at KC
20	Wilson	6-1-84	Smithson	3 11	2	KC
21	Whitaker	7-13-84	Lysander		1	DET
22	Pasgua	7-12-86 10-3-87	Anderson	7	0	NYY
23	Tartabull	10-3-87	Blyleven	7 2 6	0 2 1 0 2 1 0 0 0 0 0 0 0 0 1 0 0	at KC
24	Tartabull	5-25-88	Blyleven	6	0	at KC
25	Carter	7-18-89 7-21-90	Viola		0	CLE NYY
26	Espinoza	7-21-90	Guthrie	8	0	NYY
27	José	7-29-90	West	8 2 4 10	0	OAK
28	Karkovice	8-30-90 6-1-92	West	4	3	CWS
29	White, D	6-1-92	Willis		0	TOR
30	Erstad	9-6-96	Radke	9	0	CAL
31	Christenson	5-21-00	Hawkins		1	at OAK
32	Beltrán	8-4-02	Lohse	1	0	KC
33	Crawford	4-13-07	Santana	6	0	TB
34	Fielder	6-17-07 5-27-08	Nathan	9	0	MIL
35	Teahen	5-27-08	Nathan	9	0 2 0	at KC
36	Gardner	5-15-09	Crain	7	0	at NYY
37	DeJesus	4-23-10	Pavano	6	. 0	at KC
18 19 20 21 22 23 24 25 26 27 28 29 30 31 32 33 34 35 36 37 38 39	Bautista	7-7-10	Slowey	1 6 9 9 7 6 5	1	at TOR
39	Betancourt	6-25-11	Swarzak	5	0	at MIL
40	Granderson	8-21-11 4-11-12	Mijares		0	NYY
41	Bourjos McCann	4-11-12	Pavano	5	2	LAA
42		4-29-15	Thompson	5 6 7	0 1 0 0 2 1	DET
43	Butera	7-22-18	Hildenberger	7	2	at KC

43 Butera 7-22-(* — denotes pinch-hitter)

TWINS ALL-TIME 2-HOMER GAMES

PLAYER	#
Killebrew	35
Morneau	20
Oliva	
Hrbek	16
Allison	15
Gaetti	13
Puckett	13
Brunansky	11
Hunter	
Mincher	
Dozier	
Hall, J	8
Jones, J	8
Koskie	8
Coomer	
Cuddyer	6
Darwin	6
Kubel	
Rosario	
Muñoz, P	
Reese	
Smalley	5
Bush	
Cordova	
Davis, C	
Escobar	
Ford	4
Konlor	1

	IWINS ALL-I	нΝ
PLAYER		ш
Lawton		4
Laudner		4
LeCroy		4
Mauer		4
Willingham.		4
Carew		3
Gagne		3
Plouffe		3
Battey		2
Mientkiewicz	Z	2
		2
Prince		2

PLATER	#
Salas	2
Steinbach	2
Teufel	2
Tovar	2
Winfield	
Young, D	2
Adams, G	
Allen, C	1
Arcia	
Austin	1
Becker	1
Blanco	1
Braun	
Brito	
Brye	
Buxton	
Castro	
Colabello	
Crede	
Dobbek	
Edwards	1
Field	
Gimenez	
Gladden	
Goryl	1
Green	1
UI C	

Jackson, R1
Kielty1
Kielty
Larkin1
Lemon1
Lombardozzi1
Molitor1
Monroe1
Morales, J.M1
Myers1
Nettles, G1
Norwood1
Nuñez1
Pagliarulo1
Park1
Parmelee1
Pierzynski1
Polanco1
Renick1
Roof1
Span1
Valencia1
Vargas1
Ward, G1
White, R
Wolfe1
Wynegar1
TOTAL396

PLAYER

BATTING DATA - GRAND SLAMS

#	PLAYER	DATE	INNING	OPP.	PITCHER	#	PLAYER	DATE	INNING	OPP.	PITCHER
1	Allison	4-16-61	1st	at BAI	Estrada	65	Smalley*	6-25-78	4th	at CWS	Willoughby
2	Dobbek	5-19-61	3rd	KC	Rakow	66	Cubbage	8-8-78	6th	SEA	Parrott
3				BOS	Conley	00	Cunnage	0-0-70	Otti	SEA	ranout
	Allison	6-27-61	6th			67	Edwards	7-15-79	3rd	at TOR	Clancy
4	Killebrew	7-1-61	9th	at KC	Kunkel		Lumurus	7 10 73	old	at ron	Oldiloy
5	Allison	7-3-61	7th	CWS	Lown	68	J. M. Morales	6-19-80	3rd	DET	Schatzeder
6	Becquer*^	7-4-61	9th	CWS	Hacker	69	Wilfong	9-17-80	7th	at MIL	Mitchell
7	Lepcio	7-13-61	1st	at CLE	Grant		······································	11.00		ac init	
8	Tuttle	8-13-61	4th	DET	Regan	70	Smalley	4-18-81	3rd	at CAL	Travers
				200	2						
9	Mincher	4-28-62	7th	at CLE	Funk	71	Ward	5-10-82	4th	BOS	Torrez
10	Mincher	5-3-62	1st	BAL	Pappas	72	Hrbek	6-10-82	5th	KC	Armstrong
11	Power	5-13-62	7th	KC	Pfister	73	Brunansky+	7-19-82	3rd	MIL	Augustine
12	Allison	7-18-62	1st	CLE	Latman	74	Gaetti	7-26-82	1st	at SEA	Bannister
13	Killebrew	7-18-62	1st	CLE	Perry	75	Gaetti	9-19-82	5th	KC	Armstrong
14	Power	9-19-62	6th	DET	Humphreys		duota	0 10 02	0111		7 amounding
						76	Brunansky	9-1-83	7th	at BOS	Aponte
15	Killebrew	5-24-63	5th	CWS	Herbert						
16	Power	5-29-63	5th	WAS	Coates	77	Hrbek	4-16-84	6th	CAL	Curtis
17	Mincher	7-14-63	1st	CLE	Latman	78	Bush	7-28-84	5th	CAL	Slaton
18	Killebrew	9-11-63	8th	CLE	Bell						
- 100				14.0		79	Gaetti	5-8-85	1st	NYY	Cowley
19	Battey	5-1-64	6th	at KC	Drabowsky	80	Bush	5-12-85	1st	at BAL	Dixon
20	Oliva	5-7-64	6th	LA	Spring	81	Hrbek	7-18-85	7th	NYY	Fisher
21	Killebrew	5-17-64	4th	at BOS	Wilson	82	Hrbek	7-22-85	2nd	BAL	Davis
22	Rollins	7-19-64	7th	LA	D. Lee	83	Hrbek	8-15-85	5th	SEA	Long
23	Mincher	8-23-64	8th	at DET	Gladding		7.11.00K			OL.	20118
23	Willicher	0-23-04	OLII	at DET	Gladullig	84	Gaetti	7-5-86	1st	BAL	Flanagan
24	Pascual	4-27-65	1st	at CLE	Williams	85	Lombardozzi	10-3-86	4th	CWS	Dotson
25	Versalles	9-30-65	5th	at BAL	Pappas						
23	VEISAILES	3-30-03	Jui	at DAL	т арраз	86	Brunansky	5-20-87	6th	at CLE	Candiotti
26	Hall, J^	8-2-66	9th	BOS	McMahon	87	Laudner	6-14-87	2nd	at CWS	DeLeon
27	Rollins	8-23-66	3rd	at WAS	Richert						
28	Killebrew	9-3-66	7th	NYY	Womack	88	Gaetti	5-22-88	9th	at TEX	Williams
						89	Gagne	6-3-88	2nd	OAK	Stewart
29	Mincher	9-23-66	1st	DET	McLain	90	Dwyer*	9-15-88	6th	CWS	Pall
30	Rollins	6-12-67	3rd	DET	Marshall						
30	Mullilla	0-12-07	Jiu	DLI	Watshall	91	C. Castillo	4-11-89	8th	at DET	Hernandez
31	Killebrew	4-29-69	3rd	KC	Nelson	92	Gladden	5-31-89	6th	at KC	Gordon
32	Reese*	8-3-69	7th	BAL	McNally	93	Dwyer	6-10-89	8th	CWS	Thigpen
33					Krausse	94	Hrbek	9-12-89	7th	TOR	Ward
	Tovar	9-4-69	10th	at OAK	THE RESERVE OF THE PARTY OF THE	34	IIIDEK	3=12=03	7 til	TOIL	walu
34	Killebrew	9-7-69	2nd	at OAK	Blue	95	Harper	5-5-90	8th	at MIL	Plesac
35	Alyea	4-15-70	6th	at CAL	Messersmith	96	Gaetti	9-23-90	1st	TEX	Hough
			4th			30	ductti	3 20 30	130	LA	nougn
36	Renick	4-18-70		at OAK	Downing	97	Muñoz	6-12-91	1st	NYY	Johnson
37	Reese*	6-7-70	6th	at WAS	Bosman	98	Mack	6-14-91	5th	at CLE	Nichols
38	Renick*	6-30-70	6th	KC	Johnson	99	Hrbek	7-31-91	2nd	at NYY	Sanderson
39	Alyea	9-7-70	1st	MIL	Krausse	100	Mack	9-2-91	8th	CLE	Olin
40	Cardenas	9-15-70	2nd	CAL	Bradley	100	Wach	3-2-31	oui	ULL	OIIII
		7 00 71	011			101	Mack	5-24-92	4th	at DET	Tanana
41	Nettles, J	7-20-71	6th	at NYY	Bahnsen	102	Puckett	5-29-92	4th	DET	Lancaster
42	Killebrew	9-3-71	6th	OAK	Grant	103	Puckett	6-3-92	3rd	TOR	Guzmán
40	ren i	F 00 70		TEV							
43	Killebrew	5-28-72	3rd	TEX	Gogolewski	104	Harper	8-1-92	8th	MIL	Henry
44	Soderholm	6-26-72	7th	CAL	Fisher	105	Puckett	8-14-92	3rd	at SEA	Fisher
45	Reese*	7-9-72	7th	NYY	McDaniel	106	Hrbek	4-21-93	5th	MIL	Lloyd
46	Darwin	7-10-72	1st	MIL	Stephenson						
						107	Winfield	4-23-93	3rd	DET	Moore
47	Walton*	4-17-73	7th	CAL	Barber	108	Puckett	6-12-93	3rd	OAK	B. Witt
48	Darwin	6-29-73	8th	at CAL	Ryan	109	Puckett	9-11-93	5th	at TEX	Pavlik
49	Oliva	8-17-73	2nd	at CLE	Bosman	110	Walland	E A 04	CTI	ak 1411	Oreas
100			10000			110	Walbeck	5-4-94	6th	at MIL	Orosco
50	Darwin	4-14-74	7th	KC	Bird	111	Mack	7-8-94	1st	CLE	Grimsley
51	Soderholm	6-14-74	3rd	at CLE	Sanders	112	Puckett	8-10-94	2nd	BOS	Bankhead
52	Hisle	8-24-74	2nd	at BAL	Garland	110	Doubout	0.10.05	C-1		Labor.
53	Roof	9-8-74	6th	at KC	Mingori	113	Puckett	6-16-95	6th	at SEA	Johnson
						114	Merullo	8-5-95	7th	KC	Brewer
54	Oliva*	6-29-75	6th	at TEX	Umbarger	115	Vachlassel	0 5 00	111	OAL	Field
						115	Knoblauch	6-5-96	4th	CAL	Eichhorn
55	Carew	6-26-76	2nd	at OAK	Mitchell	116	Lawton	6-30-96	3rd	at KC	Gubicza
56	Carew	7-4-76	8th	CAL	Monge	117	Meliter	4 2 07	0.1	DET	Diair
57	Cubbage	7-7-76	8th	at MIL	Castro	117	Molitor	4-3-97	2nd	DET	Blair
58	Wynegar	7-30-76	5th	OAK	Bosman	118	Jackson	5-16-97	4th	BOS	Borland
59	Carew*	9-9-76	7th	at TEX	Hargan	119	Colbrunn*	8-4-97	5th	TOR	Daal
0.5	Jaich	3-3-10	7111	at ILA	naigan	120	Miller	9-22-97	2nd	MIL	D'Amico
60	Hisle	4-24-77	4th	at TEX	Briles						
	Hisle	5-25-77	7th	at BOS	Murphy	121	Coomer	4-25-98	9th	at SEA	Slocumb
	.11010		2nd	CWS	Stone	122	Lawton	5-9-98	6th	NYY	Pettitte
61	Adams C										
61 62	Adams, G	6-26-77 8 5 77				123	Gates	6-21-98	4th	at CWS	Bere
61	Adams, G Cubbage Carew	8-5-77 8-12-77	4th 3rd	CLE at DET	Dobson Crawford	123	Gates	6-21-98	4th	at CWS	Bere

^ — denotes walk-off)

²⁰⁸

BATTING DATA - GRAND SLAMS

		Son that	וווח		DVIV	UIV	ייווה	JLVIIA			
#	PLAYER	DATE	INNING	OPP.	PITCHER	#	PLAYER	DATE	INNING	OPP.	PITCHER
124	Lawton*	4-17-99	8th	at CLE	Spradlin	160	Kubel	4-19-09	8th	LAA	Bulger
125	Hunter	4-26-99	4th	BOS	Wakefield	161	Crede^	5-13-09	13th	DET	Lvon
126	Hocking	6-4-99	2nd	HOU	Hampton	162	Mauer	5-21-09	6th	at CWS	Gobble
127	Koskie	7-24-99	5th	SEA	Rodriguez	163	Morneau	5-24-09	7th	MIL	Stetter
						164	Morneau	7-20-09	2nd	at OAK	Gonzalez
128	Canizaro	8-25-00	4th	DET	Blair	165	Young	10- 2-09	1st	KC	DiNardo
129	Ortiz	9-7-00	1st	at BOS	R. Martinez		Touring				Diritardo
130	Hunter	6-8-01	5th	PIT	Oliveras	166	Kubel	5-16-10	8th	at NYY	Rivera
131		6-24-01	7th	at DET	Borkowski	167	Kubel	7-25-10	3rd	at BAL	Arrieta
132	Guzmán	7-12-01		at MIL	Havnes	168	Valencia	7-26-10	1st	at KC	Greinke
	Jones		2nd			169	Valencia	9-25-10	1st	at DET	Bonderman
133	Koskie	9-8-01	4th	at ANA	Rapp						
134	Jones	5-28-02	2nd	at TEX	Park	170	Cuddyer	8-3-11	5th	at LAA	Takahashi
135	Hunter	7-5-02	7th	at SEA	Nelson	171	Tosoni	9-27-11	6th	KC	Mazzaro
136	Cuddyer	8-1-02	3rd	CWS	Wright	172	Mauer	9-1-12	2nd	at KC	Hochevar
100	Ouddyci	0-1-02	Jiu	OWS	Wilgin						
137	Pierzynski	5-7-03	5th	at TB	Kennedy	173	Doumit	9-29-12	8th	DET	Benoit
138	Pierzynski	6-12-03	1st	COL	Oliver	174	Herrmann	7-23-13	10th	at LAA	Frieri
						175	Morneau	8-9-13	4th	at CWS	Jones
139	LeCroy*	5-19-04	9th	at TOR	Adams	176	Colabello	9-2-13	9th	at HOU	Lo
140	Punto	7-22-04	7th	TB	Colome	170	Colabello	J-Z-13	Juli	at 1100	LU
		0.1.05	0.1	015		177	Arcia	6-5-14	3rd	MIL	Peralta
141	Hunter	6-1-05	3rd	CLE	Lee					(Subject	
142	Morneau	9-30-05	8th	DET	Walker	178	Plouffe	5-3-15	3rd	CWS	Danks
143	Hunter	4-5-06	8th	at TOR	Frasor	179	Plouffe	7-17-15	6th	at OAK	Gray
144	Batista	5-19-06	8th	at MIL	Capellan	180	Rosario	9-3-15	3rd	CWS	Samardzija
145	Cuddyer	6-7-06	8th	at SEA	Soriano	181	Kepler	7-10-16	5th	at TEX	Griffin
146	Cuddyer	6-10-06	7th	BAL	Halama	182		9-4-16	2nd	CWS	
147	Kubel^	6-13-06	12th	BOS	Tavarez	182	Buxton	9-4-16	Zna	CM2	Ranaudo
148	Morneau	6-14-06	6th	BOS	Delcarmen	183	D	8-8-17	4th	MIL	Garza
149	Hunter	6-28-06	1st	LAD	Perez		Dozier				
143	nuillei	0-20-00	151	LAU	relez	184	Rosario	8-20-17	1st	ARI	Shipley
150	Hunter	4-17-07	5th	at SEA	Weaver	185	Kepler	8-26-17	8th	at TOR	Tepera
151	Hunter	5-18-07	3rd	at MIL	Capuano	186	Mauer	9-17-17	5th	TOR	Rowley
152	Mauer	6-29-07	5th	at DET	Verlander	100					
153	Kubel	7-6-07	4th	at CWS	Garland	187	Rosario	4-20-18	8th	at TB	Romo
154	Hunter	8-15-07	9th	at SEA	Green	188	Adrianza	6-12-18	7th	at DET	Saupold
155	Cuddyer	8-22-07	1st	SEA	Batista	189	Grossman		5th	at MIL	Suter
100	Guudyei	0-22-07	121	SEA	Datista	190	Dozier^	7-15-18	10th	vs. TB	Andriese
156	Kubel	4-9-08	6th	at CWS	Masset	191	Cave	8-15-18	2nd	vs. KC	Duffy
157		4-9-08				192	Mauer	9-11-18	5th	vs. NYY	Kahnle
157	Morneau	4-25-08 5-25-08	3rd	at TEX	Millwood	(*-	- denotes pi	inch-hitter; + den	otes inside	-the-park;	
	Kubel		8th	at DET	Cruceta		denotes wa				
159	Morneau	9-5-08	5th	DET	Galarraga						

TWINS CARFER GRAND SLAM LEADERS

THE STATE OF THE STATE OF		IWINS CAREER GR	AND STAM FEARERS -		Control Control Co
PLAYER	GRAND SLAMS	YEARS	PLAYER	GRAND SLAMS	YEARS
Harmon Killebrew	10	1961-74	Shane Mack	4	1990-94
Torii Hunter	9	1997-2007, 15	Tom Brunansky	3	1982-88
Kent Hrbek	8	1981-94	Mike Cubbage	3	1976-80
Jason Kubel	7	2004-11, 14	Bob Darwin	3	1972-75
Justin Morneau	7	2003-13	Larry Hisle	3	1973-77
Kirby Puckett	7	1984-95	Matt Lawton	3	1995-01
Gary Gaetti			Tony Oliva	3	1962-76
Michael Cuddyer	5	2001-11	Vic Power	3	1962-64
Joe Mauer	5	2004-18	Rich Reese	3	1964-73
Don Mincher	5	1961-66	Rich Rollins	3	1961-68
Bob Allison	4	1961-70	Eddie Rosario	3	2015-18
Rod Carew	4	1967-78			

GRAND SLAM INDIVIDUAL RECORDS

Grand Slams, Game	
Grand Slams, Career	
Pinch-Hit GS, Career	3, Reese, 1964-73
Inside Park GS	Brunansky, July 19, 1982 vs. MIL

GRAND SLAM TEAM RECORDS

Grand Slams, Game	2, Allison and Killebrew, July 18, 1962 vs. CLE
Most Grand Slams, Season	
	0, 1968
Pinch-Hit GS. Season	2 Pooce and Ponick 1070

BATTING DATA - 3+ HRs IN AN INNING

OPPONENT	PITCHERS	PLAYERS	INN	DATE
Baltimore	Hall Hall Stock	Gardner Versalles Killebrew	2	5-10-61
at Chicago-Al	Zanni Zanni Zanni Zanni	Kaat Power Allison	4	6-19-62
Cleveland	Latman Latman Perry	Allison * Battey * Killebrew	1	7-18-62
at Kansas City	Pfister Pfister Pfister Handrahan	Oliva + Allison + J. Hall + Killebrew +	11	5-2-64
at Washingtor	Duckworth Duckworth Duckworth	Killebrew J. Hall Kaat	6	6-14-64
Chicago-Al	Fisher Fisher Fisher	Versalles Killebrew * Allison *	7	6-28-64
at Cleveland	Donovan Donovan Bell	Oliva J. Hall * Allison *	5	8-8-64
Kansas City	Hunter Hunter Lindblad Lindblad Wyatt	Rollins * Versalles * Oliva + Mincher + Killebrew +	7	6-9-66
Oakland	Hunter Hunter Hunter	Carew Oliva Rollins	Î	5-14-68
at California	Messersmith Messersmith Queen	Tovar Alyea Cardenas	6	4-15-70
Milwaukee	Brett Brett Brett	Renick Darwin * Soderholm *	5	7-12-72
Cleveland	G. Perry G. Perry G. Perry	Mitterwald + Lis + Holt +	8	7-15-73
Toronto	Moore Moore Moore	Smalley * Kusick * Landreaux	7	5-8-79
at Milwaukee	Mitchell Mitchell LaPoint	Wilfong G. Adams * R. Jackson *	7	9-17-80
at Detroi	Pashnick Pashnick Pashnick	R. Johnson * Brunansky * Castino	1	5-16-82
Kansas City	Creel Creel Quisenberry	Washington + Brunansky + Hrbek +	8	6-7-82
Baltimore	McGregor McGregor Boddicker	Brunansky Ward * Gaetti *	1	8-19-82
Oakland	Beard Beard Beard Burgmeier	Engle * Mitchell * Gaetti Hatcher	9	5-16-83

DATE	INN	PLAYERS	PITCHERS	OPPPONENT
5-23-83	5	Brunansky * Engle *	G. Davis G. Davis	at Baltimore
		Ward	Welchel	
7-25-83	3	Ward	Caldwell	Milwaukee
		Hrbek	Caldwell	28
3/6		Washington	Gibson	
6-4-86	7	Brunansky	Stieb	at Toronto
		Smalley	Stieb	
Office POCC	edito	Reed	Acker	
6-20-86	5	Washington	Oelkers	Cleveland
		Hrbek * Brunansky *	Oelkers Oelkers	
6-1-87	7	Gladden	Clemens	at Boston
0-1-07		Gaetti	Clemens	at Duston
		Brunansky	Gardner	
9-27-87	1	Puckett *	Leibrandt	Kansas City
		Gaetti *	Leibrandt	
	9.4	Hrbek	Leibrandt	
7-31-91	2	Davis	Sanderson	at New York-AL
		Mack	Sanderson	
	200011	Hrbek	Sanderson	
5-2-92	5	Mack	Sanderson	at New York-AL
		Puckett * Hrbek *	Sanderson Sanderson	
		Bush	Sanderson	
4-9-00	6	Coomer +	Rigby	at Kansas City
4-3-00	0	Jones +	Rigby	at Naiisas Oity
		LeCroy +	Rigby	
7-12-01	3	Mientkiewicz+	Haynes	at Milwaukee
		Koskie+	Haynes	
		Hunter+	Haynes	III TO THE TOTAL TO THE T
8-19-02	- 1	Jones*	Glover	at Chicago-AL
		Guzmán*	Glover	
		Ortiz	Glover	
5-8-09	5	Mauer*	Jakubauskas	Seattle
		Morneau* Buscher	Jakubauskas Batista	
8-10-10	2	Thome	Garcia	at Chicago-AL
0-10-10		Hardy	Garcia	at Gilleagu-AL
		Mauer	Garcia	
8-6-12	2	Willingham*	McAllister	at Cleveland
		Morneau*	McAllister	
		Doumit	Tomlin	
		Dozier*	Lohse	Milwaukee
5-30-13	4		Lohse	
5-30-13	4	Mauer*		
5-30-13	4	Mauer* Doumit	Lohse	
	9	Doumit Parmelee+	Lohse Rienzo	at Chicago-AL
		Doumit Parmelee+ Arcia+	Lohse Rienzo Rienzo	at Chicago-AL
8-3-14	9	Doumit Parmelee+ Arcia+ Fryer+	Lohse Rienzo Rienzo Rienzo	
8-3-14		Doumit Parmelee+ Arcia+ Fryer+ Dozier+	Lohse Rienzo Rienzo Rienzo Eovaldi	at Chicago-AL at New York-AL
8-3-14	9	Doumit Parmelee+ Arcia+ Fryer+	Lohse Rienzo Rienzo Rienzo	
8-3-14 6-26-16	9	Doumit Parmelee+ Arcia+ Fryer+ Dozier+ Plouffe+ Kepler+	Lohse Rienzo Rienzo Rienzo Eovaldi Eovaldi Eovaldi	at New York-AL
8-3-14 6-26-16	9	Doumit Parmelee+ Arcia+ Fryer+ Dozier+ Plouffe+ Kepler+ Buxton*	Lohse Rienzo Rienzo Rienzo Eovaldi Eovaldi Eovaldi Valdez	
	9	Doumit Parmelee+ Arcia+ Fryer+ Dozier+ Plouffe+ Kepler+	Lohse Rienzo Rienzo Rienzo Eovaldi Eovaldi Eovaldi	at New York-AL
8-3-14 6-26-16 5-2-17	9 6	Doumit Parmelee+ Arcia+ Fryer+ Dozier+ Plouffe+ Kepler+ Buxton* Dozier* Mauer	Lohse Rienzo Rienzo Rienzo Eovaldi Eovaldi Eovaldi Valdez Valdez Valdez	at New York-AL Oakland
8-3-14 6-26-16	9	Doumit Parmelee+ Arcia+ Fryer+ Dozier+ Plouffe+ Kepler+ Buxton* Dozier*	Lohse Rienzo Rienzo Rienzo Eovaldi Eovaldi Eovaldi Valdez Valdez	at New York-AL

TWO-HOMER INNING

Michael Cuddyer......7th inning, August 23, 2009 at Kansas City

PITCHING DATA - YEARLY LEADERS

	WINS		ERA		STRIKEOUTS	
1961 —	Pascual	15-16	Pascual	3.46	Pascual	*221
1962 —	Pascual	20-11	Kaat	3.14	Pascual	*206
1963 —	Pascual	21-9	Pascual	2.47	Pascual	*202
1964 —	Kaat	17-11	Kaat	3.22	Pascual	213
1965 —	Grant	*21-7	Perry	2.63	Kaat	154
1966 —	Kaat	*25-13	Perry	2.54	Kaat	205
1967 —	Chance	20-14	Merritt	2.53	Chance	220
1968 —	Chance	16-16	Chance	2.53	Chance	234
1969 —	Boswell and Perry	20-12 and 20-6	Perry	2.82	Boswell	190
1970 —	Perry	^24-12	Perry	3.03	Hall	184
1971 —	Perry	17-17	Blyleven	2.82	Blyleven	224
1972 —	Blyleven	17-17	Corbin	2.61	Blyleven	228
1973 —	Blyleven	20-17	Blyleven	2.52	Blyleven	258
1974 —	Blyleven	17-17	Blyleven	2.66	Blyleven	249
1975 —	Hughes	16-14	Blyleven	3.00	Blyleven	233
1976 —	Campbell	17-5	Campbell	3.00	Goltz	133
1977 —	Goltz	*20-11	Goltz	3.36	Goltz	186
1978 —	Goltz	15-10	Goltz	2.50	Erickson	121
1979 —	Koosman	20-13	Koosman	3.38	Koosman	157
1980 —	Koosman	16-13	Erickson	3.25	Koosman	149
1981 —	Redfern	9-8	Arroyo	3.94	Redfern	77
1982 —	Castillo	13-11	Castillo	3.66	Havens	129
1983 —	Schrom	15-8	Schrom	3.71	Viola	127
1984 —	Viola	18-12	Viola	3.21	Viola	149
1985 —	Viola	18-14	Viola	4.09	Viola	135
1986 —	Blyleven	17-14	Blyleven	4.01	Blyleven	215
1987 —	Viola	17-14	Viola	2.90	Viola	197
1988 —	Viola	#24-7	Anderson	*2.45	Viola	193
1989 —	Anderson	17-10	Viola	3.79	Viola	138
1990 —	Tapani	17-10	Anderson	4.53	Guthrie and Tapani	101
1991 —	Erickson	20-8	Tapani	2.99	Morris	163
1992 —	Smiley and Tapani	16-9 and 16-11	Smiley	3.21	Smilev	163
1992 —		12-15		4.04	Tapani	150
1993 —	Tapani Tapani	12-15	Banks Tapani	4.62	Erickson	104
1995 —	Radke	11-14	Tapani	4.92	Tapani	88
1996 —	Rodriguez	13-14	Radke	4.46	Radke	148
1996 —		20-10		3.58	Radke	174
1997 —	Radke Radke	12-14	Swindell	3.63	Radke	174
1999 —	Radke	12-14	Trombley Radke	3.03	Milton	163
2000 —	Milton	13-10	Hawkins	3.39	Milton	160
2000 —	Mays	17-13	Mays	3.16	Milton	157
2001 —	Reed	15-7	Reed	3.78	J. Santana	137
2002 —	Lohse and Radke	14-11 and 14-10	J. Santana	3.76	J. Santana	169
2003 —	J. Santana	20-6	J. Santana	*2.61	J. Santana	*265
2004 —	J. Santana	16-7		2.87		#238
2005 —	J. Santana	^19-6	J. Santana J. Santana	#2.77	J. Santana J. Santana	#245
2006 —		15-13		3.33		235
2007 —	J. Santana	10-13	J. Santana Baker	3.45	J. Santana Baker	141
	Perkins and Slowey	12-4 and 12-11				
2009 — 2010 —	Baker Payano	15-9 17-11	Blackburn Liriano	4.03	Baker Liriano	162 201
2010 —						123
	Liriano/Pavano/Duensing		Baker Diamond	3.14	Baker	
2012 —	Diamond	12-9		3.54	Liriano	109
2013 —	Correia	9-13	Correia	4.18	Correia and Pelfrey	101
2014 —	P. Hughes	16-10	P. Hughes	3.52	P. Hughes	186
2015 —	Gibson and P. Hughes		Gibson	3.84	Gibson	145
2016 —	Duffey	9-12	E. Santana	3.38	E. Santana	149
2017 —	E. Santana	16-8	E. Santana	3.28	E. Santana	167
2018 —	Berríos	12-11	Gibson	3.62	Berríos	202
- league	leadership + — tie fo	r league leadership	# — major league leade	rship ^ — tie for major lea	gue ieadersnip	

7- 04/04/0	TWINS ALL-TIME 20-GAME WINNERS								
PITCHER	YEAR	RECORD	PITCHER	YEAR	RECORD				
Camilo Pascual	1962	20-11	Bert Blyleven	1973	20-17				
Camilo Pascual	1963	21-9	Dave Goltz	1977	20-11				
Mudcat Grant	1965	21-7	Jerry Koosman	1979	20-13				
Jim Kaat	1966	25-13	Frank Viola*	1988	24-7				
Dean Chance	1967	20-14	Scott Erickson	1991	20-8				
Jim Perry	1969	20-6	Brad Radke	1997	20-10				
Dave Boswell	1969	20-12	Johan Santana*	2004	20-6				
Jim Perry*	1970	24-12	(* - also won Cy Young /	Award)					

PITCHING DATA - LOW-HIT GAMES

TWINS

	NU-HITERS							
#	PITCHER	DATE	OPPONENT	ON BASE	SCORE			
1	Jack Kralick	8-26-62	Kansas City	1	1-0			
2	Dean Chance	8-25-67 (2)	at Cleveland	6	2-1			
3	Scott Erickson	4-27-94	Milwaukee	- 5	6-0			
4	Eric Milton	9-11-99	Anaheim	2	7-0			
5	Francisco Liriano	5-3-11	at Chicago-AL	6	1-0			

*Dean Chance pitched a 5-inning shortened no-hit game on August 6, 1967 vs. Boston that is not considered an official no-hitter.

ONE-HITTERS

#	PITCHER	DATE	OPPONENT	HITTER	HIT	FIELD	INN	OUT	SCORE
1	Gerry Arrigo	6-26-64 (1)	Chicago-AL	Hershberger	single	CF	9	0	2-0
2	Mudcat Grant	9-25-65 (1)	at Washington	Blasingame	double	RF	3	2	5-0
3	Dave Boswell	7-30-66	Baltimore	Snyder	single	RF	7	0	7-0
4	Dean Chance	5-11-67	Kansas City	Cater	single	RF	4	2	8-0
5	Bert Blyleven	5-24-73	Kansas City	Kirkpatrick	bunt single	3B	5	0	2-0
6	Jim Kaat	7-1-73	at California	Robinson	home run	LF	2	0	2-1
7	Bert Blyleven	9-26-73	at Oakland	Mangual	single	2B	5	2	4-1
8	Bert Blyleven	7-4-74	Texas	Harrah	home run	RF	3	1	3-1
9	Dave Goltz	8-23-77	Boston	Rice	single	LF	4	0	7-0
10	Geoff Zahn	6-6-80	Toronto	Mayberry	single	LF	7	2	5-0
11	Ken Schrom	6-26-85	Kansas City	Wilson	single	CF	3	1	2-1
12	Scott Erickson/Mark Guthrie	9-24-91	Chicago-AL	Pasqua	home run	LF	7	1	9-2
13	Scott Erickson	7-24-92 (1)	at Boston	Brunansky	single	RF	2	0	5-0
14	Johan Santana/Joe Nathan	7-17-04	at Kansas City	Berroa	double	CF	2	0	4-1
15	Scott Baker	8-31-07 (2)	Kansas City	Sweeney	single	CF	9	1	5-0
16	A. Swarzak/M. Capps/A. Burnett	5-28-11	Los Angeles-AL	Bourjos	double	LF	8	1	1-0
17	Ervin Santana	4-15-17	Chicago-AL	Narvaez	single	RF	3	1	6-0

OPPONENTS

		NU-	UIIIEK2		
#	PITCHER	DATE	OPPONENT	ON BASE	SCORE
1	Jim Hunter	5-8-68	at Oakland	0	0-4
2	Vida Blue	9-21-70	at Oakland	1	0-6
3	Nolan Ryan	9-28-74	at California	8	0-4
4	David Wells	5-17-98	at New York-AL	0	0-4
5	Jered Weaver	5-2-12	at Los Angeles-AL	1	0-9

			ONE-HITTERS						
#	PITCHER(S)	DATE	OPPONENT	HITTER	HIT	FIELD	INN	OUT	SCORE
1	Dick Donovan	9-24-61	Washington	Altobelli	home run	RF	7	-1	1-4
2	Dean Chance	9-10-62	Los Angeles-NL	Versalles	single	SS	8	1	0-5
3	Milt Pappas	9-2-64	Baltimore	Versalles	single	LF	8	2	0-2
4	Bill Monbouquette	9-6-64	Boston	Versalles	home run	LF	6	2	2-1
5	Barry Moore	4-30-67 (2)	at Washington	Tovar	single	RF	6	2	0-3
6	Dave McNally	5-15-69	Baltimore	Tovar	single	CF	9	1	0-5
7	Mike Cuellar	8-10-69	at Baltimore	Tovar	single	LF	9	0	0-2
8	Dick Bosman	8-13-70	at Washington	Tovar	bunt single	3B	1	0	0-1
9	Rick Wise	6-14-76	Boston	Terrell	single	2B	3	1	0-5
10	Jim Palmer	8-10-76	at Baltimore	Cubbage	single	RF	2	2	0-2
11	Bruce Kison	4-23-80	California	Landreaux	double	LF	9	1	0-17
12	Jack Morris	8-21-80 (2)	Detroit	Wilfong	single	LF	1	1	2-4
13	Paul Splittorff/Rich Gale	10-5-80	at Kansas City	Castino	single	CF	1	0	0-4
14	Jim Palmer	9-4-82	at Baltimore	Gaetti	single	CF	5	2	0-3
15	Jim Clancy	9-28-82 (1)	at Toronto	Bush	single	RF	9	0	0-3
16	Walt Terrell/Willie Hernández	7-14-85	at Detroit	Brunansky	double	CF	7	2	0-8
17	Danny Darwin	8-19-85	at Milwaukee	Smalley	home run	RF	- 5	0	1-4
18	Bobby Witt/Dale Mohorcic	6-26-87	at Texas	Smalley	single	CF	2	2	0-1
19	Paul Kilgus	5-21-88	at Texas	Gaetti	double	CF	8	0	0-3
20	Randy Johnson	7-16-98	at Seattle	Gates	single	CF	8	1	0-3
21	Mike Mussina	8-1-00	at Baltimore	Coomer	single	RF	7	2	0-7
22	Freddy García	8-23-05	Chicago-AL	Jones	home run	CF	8	0	1-0
23	Gavin Floyd	5-6-08	at Chicago-AL	Mauer	double	CF	9	1	1-7
24	R. Harden/M. Harrison/D. O'Day/N. Feliz	8-23-10	at Texas	Mauer	single	CF	9	1	0-4
25	Kyle Drabek/Shawn Camp/Mark Rzepczynski	4-2-11	at Toronto	Span	single	LF	6	1	1-5
26	Zach Stewart	9-5-11 (2)	Chicago-AL	Valencia	double	RF	8	0	0-4
27	Félix Hernández/Steve Delabar	5-5-12	at Seattle	Span	single	RF	4	0	0-7
28	Anibal Sanchez	5-24-13	at Detroit	Mauer	single	CF	9	1	0-6
29	C. Young/F. Morales/K. Herrera/W. Davis/G. Holland		Kansas City	Plouffe	triple	RF	7	1	0-2
30	Taijuan Walker	7-31-15	Seattle	Sanó	home run	LF	4	0	1-6
31	Corey Kluber	8-14-15	Cleveland	Mauer	home run	RF	4	0	1-6
32	Jorge López	9-8-18	Kansas City	Grossman	single	CF	9	0	1-4

PITCHING DATA - BACK-TO-BACK SHUTOUTS

	MILLIO DIVIN	DITOIL	IO DITOIL	0110100	
PITCHER	DATE	OPPONENT	SCORE	HIT	LOSING PITCHER
Camilo Pascual	5-15-61	at Chicago-AL	5-0	4	Cal McLish
	5-20-61	Kansas City	2-0	5	Joe Nuxhall
Camilo Pascual	8-23-61	at Chicago-AL	4-0	2	Cal McLish
	8-29-61	New York-AL	3-0	4	Ralph Terry
Camilo Pascual	9-17-61	at Cleveland	5-0	8	Jim Perry
	9-23-61	Washington	10-0	2	Pete Burnside
Camilo Pascual	6-26-62	at New York-AL	5-0	9	Rollie Sheldon
	7-1-62	at Washington	9-0	5	Ray Rippelmeyer
Mudcat Grant	8-6-66	at Kansas City	5-0	4	Lew Krausse
	8-10-66	at California	2-0	8	Clyde Wright
Jim Kaat	8-23-66	at Washington	7-0	5	Pete Richert
	8-27-66	at Chicago-AL	1-0	3	Gary Peters
Dean Chance	5-11-67	Kansas City	8-0		Jim Hunter
	5-16-67	at Chicago-AL	1-0	5	John Buzhardt
Jim Merritt	5-26-67	at Kansas City	5-0	5	Jim Nash
	5-30-67	at New York-AL	3-0	2	Fritz Peterson
Jim Perry	8-10-67	Washington	5-0	5	Barry Moore
	8-15-67	at California	4-0	6	Curt Simmons
Dean Chance	6-19-68	Washington	4-0	3	Joe Coleman
	6-24-68	at Chicago-AL	1-0	3	Bob Priddy
Bert Blyleven	4-7-71	Milwaukee	4-0	4	Lew Krausse
	4-12-71	at Kansas City	2-0	3	Dick Drago
Dick Woodson	8-1-72	at Texas	3-0	3	Pete Broberg
	8-5-72	Oakland	4-0	5	Vida Blue
Bert Blyleven	5-24-73	Kansas City	2-0	ETC 18 (***)	Dick Drago
	5-29-73	at Milwaukee	1-0	6	Jim Slaton
Bert Blyleven	6-16-73	at Detroit	5-0	4	Joe Coleman
	6-21-73	California	1-0	8	Clyde Wright
Joe Decker	8-24-73	Milwaukee	3-0	4	Skip Lockwood
	8-28-73	at Detroit	5-0	5	Mickey Lolich
Jim Hughes	5-14-75	Cleveland	3-0	4	Gaylord Perry
	5-18-75	Milwaukee	6-0	4	Ed Sprague
Dave Goltz	8-31-76	Milwaukee	4-0	2	Bill Travers
	9-9-76	at Texas	6-0	3	Jim Umbarger
Frank Viola	5-1-88	at Boston	2-0	5	Jeff Sellers
1 2 2 2 2 2 2 2 2 2 2 2 2 2 2 2 2 2 2 2	5-6-88	Boston	5-0	7	Jeff Sellers
Scott Erickson	4-26-91	Seattle	6-0	5	Randy Johnson
COULT ELIGINOUS	5-1-91	Boston	1-0	2	Jeff Grav

YEAR	PITCHER	IP IP	YEAR	PITCHER	IP IP	YEAR	PITCHER	
961	Ramos	264.1		J. Hughes	249.2	1993	Tapani	225.
	Pascual			Goltz			S. Erickson	
	Kralick		1976	Goltz		1994		
	Kaat		1977	Goltz		1995	044000000000000000000000000000000000000	
962	Kaat			Thormodsgard		1996	Radke	232.
	Pascual	257.2	1978	R. Erickson	265.2		Rodriguez	206.
	Kralick			Zahn		1997	Radke	
963	Pascual	248.1		Goltz	220.1	1998	Radke	213.
	Stigman	241.0	1979	Koosman	263.2	1999	Radke	218.
964	Pascual			Goltz			Milton	206.
	Kaat	243.0	1980	Koosman	243.1	2000	Radke	
965	Grant	270.1		Zahn	232.2		Milton	200.
	Kaat		1981		001	2001	Mays	233.
966	Kaat		1982	B. Castillo	218.2		Radke	
	Grant			Havens	208.2		Milton	220.
967	Chance		1983	Viola		2002		
	Kaat		1984	Viola		2003	Radke	212
	Merritt			Smithson			Lohse	
	Boswell			Butcher	225.0	2004	J. Santana	228
968	Chance		1985	Smithson			Radke	
	Merritt			Viola	250.2		Silva	
	Kaat			Butcher		2005	J. Santana	231.
969	Perry		1986	Blyleven			Radke	
	Boswell			Viola		2006	J. Santana	233.
	Kaat		1987	Blyleven	267.0	2007	J. Santana	219.
970	Perry			Viola			Silva	
	Kaat		1988	Viola		2008	- 7	
971	Blyleven			Blyleven	207.1	2009	Blackburn	205
	Perry			Anderson			Baker	
	Kaat		1989			2010	Pavano	
972	Blyleven		1990		phichan ic	2011	Pavano	222
	Woodson		1991	Morris	246.2	2012		
	Perry			Tapani		2013		
973	Blyleven			S. Erickson		2014	P. Hughes	209
974	Blyleven		1992	Smiley		2015		
	Decker			Tapani		2016	2000	
975				S. Erickson		2017	E. Santana	211
1975	Blyleven	275.2		S. Erickson	212.0	2017 2018	E. Santana	

PITCHING DATA - CONSECUTIVE SHUTOUTS

				BY TWIN	s ———			
DATE	OPPONENT	SCORE	DATE	OPPONENT	SCORE	DATE	OPPONENT	SCORE
8-23-61 8-24-61	at Chicagoat Chicago		9-6-72 9-7-72		2-0 4-0	6-21-92 6-22-92	Seattle	
0 24 01	at omeago		5-1-12	at itas	4-0	0-22-32	Gairioinia	
8-26-62	Kansas City		5-29-73		1-0	5-8-03	at Tampa Bay	
8-28-62	at Chicago	2-0	5-30-73	at Milwaukee	4-0	5-9-03	Boston	5-0
6-4-63	at Kansas City	5-0	6-28-73	at Toyas	4-0	7-5-04	Kansas City	9_0
6-5-63	at Kansas City	4-0	6-29-73		4-0	7-6-04	Kansas City	
						7-7-04	Kansas City	
7-24-63	at Cleveland		8-9-75		1-0			
7-24-63	at Cleveland	5-0	8-10-75	at Detroit	4-0	9-2-04 9-3-04	Texas Kansas City	
5-30-65	at Washington	6-0	9-23-76	at Chicago	3-0	3-3-04	Nansas Oity	
5-31-65	at Baltimore		9-25-76		6-0	4-11-08	at Kansas City	
7.5.05	Destan	0.0	0.7.01		4.0	4-12-08	at Kansas City	2-0
7-5-65 7-6-65	Boston		9-7-81 9-8-81		4-0 1-0	7-21-10	Cleveland	6-0
7 0 00	DOSCOIL		3-0-01			7-22-10	at Baltimore	
6-24-68	at Chicago		9-28-83	Texas	3-0			
6-27-68	at Baltimore	2-0	9-29-83	Texas	2-0	7-31-10	Seattle	
4-11-71	at Chicago	6.0	9-15-84	at Toyas	1-0	8-1-10	Seattle	4-0
4-11-71	at Kansas City		9-16-84		2-0	6-2-13	Seattle	10-0
			0 10 01			6-4-13	at Kansas City	
9-13-71	at California		6-26-88		11-0			
9-15-71	at Milwaukee	1-0	6-26-88	at Oakland	5-0			
				- OF TWIN	s ———			
DATE	OPPONENT	SCORE	DATE	OPPONENT	SCORE	DATE	OPPONENT	SCORE
5-21-61	Cleveland		7-8-73		0-7	4-29-93	at Detroit	
5-21-61	Cleveland	0-2	7-9-73	Boston	0-2	4-30-93	at Baltimore	0-8
8-10-62	at Los Angeles	0-1	9-28-74	at California	0-4	8-1-94	Baltimore	0-1
8-11-62	at Los Angeles		9-29-74	at California	0-4	8-2-94	Baltimore	0-10
		100000000000000000000000000000000000000					34E1 100010	
9-10-62 9-11-62	Los Angeles		7-19-78 7-20-78		0-2	6-21-96 6-22-96	at Detroitat Detroit	
3-11-02	Los Angeles	0-3	7-20-76	New Tork	0-4	0-22-30	at Detroit	0-0
4-21-63	at Chicago		9-6-78	Chicago	0-1	5-10-98	New York	0-7
4-23-63	at Chicago	0-1	9-8-78		0-3	5-11-98	Baltimore	0-4
9-25-64	at Las Angeles	0.1	9-9-78	Milwaukee	0-3	9-7-99	Baltimore	0.5
9-25-64	at Los Angeles at Los Angeles		9-18-79	at Chicago	0-1	9-7-99	Baltimore	
. 20 01		Section 1	9-19-79		0-6			
5-3-68	at Cleveland					9-7-02	Oakland	
5-4-68	at Cleveland	0-2	5-23-80		0-5	9-8-02	Oakland	0-6
8-26-68	at Washington	0-1	5-24-80	at Milwaukee	0-4	9-5-11	Chicago	0-4
8-27-68	at Washington	0-2	4-11-81	Oakland	0-3	9-6-11	Chicago	0-3
			4-12-81	Oakland	0-1			
9-11-68	Cleveland		0 10 01			5-1-12	at Los Angeles	
9-13-68	at Boston	0-2	8-18-81 8-19-81		0-3	5-2-12	at Los Angeles	0-9
5-15-69	Baltimore	0-5	0-13-01	at Detroit	U-4	9-13-13	Tampa Bay	0-3
5-17-69	Detroit		9-2-83		0-1	9-14-13	Tampa Bay	
7 4 70	at Boston	0.0	9-3-83	Baltimore	0-13	1015	at Detroit	0.4
7-4-72 7-5-72	at Bostonat Boston		9-7-86	at Roston	0-9	4-6-15 4-8-15	at Detroitat Detroit	
7-3-7L	at Dustuil	0=2	9-8-86		0-5	4-0-13	at Detroit	0-11
8-27-72	Detroit							
8-28-72	Baltimore	0-2	8-5-90		0-4			
			8-6-90		0-6			
			ALL-TIME	COMPLETE G	AME SHUTOUTS		101	
PITCHER	29	PITCHER		#	PITCHERButcher		PITCHER Hughes, J	
	23				Corbin		Krueger	
Pascual	18	Tapani		6	Koosman	3	Morris	
	17				Lohse		Reed	
	11				Pavano		Silva Slowey	
	11				Ramos		Smiley	
Radke	10	Milton		4	Singer	3	Stange	
Viola	10				Baker	2	Tewksbury	
	S7	Santana.		4	Duensing	2	26 pitchers	
	7				Hall		TOTAL	

TWINS ALL-TIME ROSTER

PLAYER	SEASONS	PLAYER
A		BRESLOW, Craig, p
ABAD, Fernando, p		*BRETT, Ken, p BRIGGS, John, of
ABBOTT, Paul, p ABERNATHY, Brent, 2b	1990-92	BRITO, Bernardo, of
ACHTER, A.J., p		BROWN, Darrell, of
ADAMS, Glenn, of		BROWN, Mark, p
ADAMS, Mike, ofADRIANZA, Ehire, if		*BRUCKBAUER, Fred, p
AGOSTO, Juan, p	1986	BRUETT, J.T., of BRUMMETT, Greg, p
AGUILERA, Rick, p		BRUNANSKY, Tom, of
ALBERS, Andrew, p* *ALBURY, Vic, p*		BRYE, Steve, of
ALDRED, Scott, p	1996-97	BUCHANAN, Brian, of *BULLING, Terry, c
ALLEN, Bernie, 2b		BULLOCK, Eric, of
ALLEN, Chad, of* *ALLISON, Bob, of		BURGMEIER, Tom, p
ALTOBELLI, Joe, 1b	1961	BURNETT, Alex, p BURROUGHS, Sean, if
ALYEA, Brant, of		BURTON, Jared, p
ARCIA, Oswaldo, of		BURTT, Dennis, p
ARDOIN, Danny, c	2000	BUSCHER, Brian, 3b BUSENITZ, Alan, p
ARRIGO, Gerry, p ARROYO, Fernando, p		BUSH, Randy, of
ASTUDILLO, Willians, c/inf		BUTCHER, John, p
ATHERTON, Keith, p	1986-88	BUTERA, Drew, c BUTERA, Sal, c
AUSTIN, Tyler, 1b	2018 —	BUTLER, Bill, p
AIALA, Luis, p		BUXTON, Byron, of
В		C
BACKMAN, Wally, 2b		CABRERA, Orlando, ss
BACSIK, Mike, p BAKER, Chuck, ss		CALI, Carmen, p
BAKER, Doug, ss	1988-90	CAMPBELL, Bill, p CAMPBELL, Kevin, p
BAKER, Scott, p		CAMPISI, Sal, p.
BALDWIN, James, p BALFOUR, Grant, p		CANDELARIA, John, p
BANE, Eddie, p		CANIZARO, Jay, 2bCAPPS, Matt, p
*BANKS, George, 3b		CARDENAS, Leo, ss
BANKS, Willie, p		CAREW, Rod, 1b
BARNES, John, of	2000-01	CARLTON, Steve, p
BARBER, Steve, p		CARRITHERS, Don, p
BARTLETT, Jason, ss		CARROLL, Jamey, if
BASS, Randy, 1b	1977	CARSON, Matt, of CASIAN, Larry, p
BATISTA, Tony, 3b		CASILLA, Alexi, if
*BATTEY, Earl, c *BAYLOR, Don, of		*CASTILLO, Bobby, p
BEANE, Billy, of	1986-87	*CASTILLO, Carmelo, ofCASTILLO, Luis, 2b
BECQUER, Julio, 1b		CASTINO, John, 2b
BEDROSIAN, Steve, p		CASTRO, Jason, c
BEIMEL, Joe, p	2004	CASTRO, Juan, ss
BELISLE, Matt, p		CENTENO, Juan, c
BENSON, Joe, of		*CHANCE, Dean, p CHARGOIS, JT, p
BERENGUER, Juan, p		CHILES, Rich, of
BERESFORD, James, if BERGMAN, Sean, p		CHRISTENSEN, John, of
BERNIER, Doug, if	2013-15	CIMINO, Pete, p CIRILLO, Jeff, 3b-1b
BERRÍOS, José, p		CLARK, Howie, if
*BEST, Karl, p		CLARK, Jerald, of
BETHEA, Bill, 2b		CLARK, Ron, 3b COLABELLO, Chris, 1b
BITTIGER, Jeff, p BLACKBURN, Nick, p		COLBRUNN, Greg, 1b
BLAKE, Casey, 3b	2000-02	COLE, Alex, of*COLLUM, Jackie, p
BLANCO, Henry, c	2004	COLÓN, Bartolo, p
*BLOOMFIELD, Bud, 2b BLYLEVEN, Bert, p		COMSTOCK, Keith, p
*BOND, Walter, of		CONDREY, Clay, p
BONIKOWSKI, Joe, p	1962	*CONSOLO, Billy, ss
BONSER, Boof, p		COOMER, Ron, 1b-3b
BOONE, Bret, 2b		COOPER, Don, p CORBETT, Doug, p
BOSHERS, Buddy, p		CORBIN, Ray, p
BOYER, Blaine, rhp BORDERS, Pat, c		CORCORAN, Tim, 1b
BORGMANN, Glenn, c	1972-79	CORDOVA, Marty, of CORREIA, Kevin, p
BORIS, Paul, p		COTTS, Neal, p
BOSTOCK, Lyman, of *BOSWELL, Dave, p	19/5-//	CRAIN, Jesse, p
BOURQUE, Pat, 1b	1974	CREDE, Joe, 3b CRESSEND, Jack, p
BOWEN, Rob, c		*CRIDER, Jerry, p
BOWERS, Shane, p		CUBBAGE, Mike, 3b
BRANDON, Darrell, p	1969	CUDDYER, Michael, if-of CUMMINGS, Midre, of
BRAUN, Steve, of		*CUETO, Bert, p
DICECE, DICIII, UI	1330-37	CURTISS, John, p

BRITO, Bemardo, of. 192-33, 95 BROWN, Darrell, of 1938-34 BROWN, Jarvis, of. 1991-92 BROWN, Mark, p. 1981-85 **BRUCKBAUER, Fred, p. 1961 BRUETI, J.T., of. 1982-33 BRUMARISKY, Tom. of 1982-88 BRUMMETI, Greg, p. 1993-83 BRUMARSKY, Tom. of 1982-88 BRUKY, Steve, of. 1970-76 BUCHANAN, Brian, of. 2000-02 **BULLING, Firer, c. 1977-76 BULCK, Fire, of 1982-88 BURGMEER, Grop, 1974-77 BULLING, Firer, p. 1974-77 BURNETT, Alex, p. 2010-12 BURROUGHS, Sean, if. 2012-12 BURTO, Jared, p. 2012-14 BURTO, Jared, p. 2012-14 BURTO, Jared, p. 2017-18 BUSSNITZ, Alan, p. 2017-18 BUSSNITZ, Alan, p. 2017-18 BUSSNITZ, Alan, p. 1984-86 BUSSHER, Brian, 3b. 2007-99 BUSSNITZ, Burney, c. 2010-13 BUTCHER, John, p. 1984-86 BUTCHER, John, p. 1984-86 BUTCHER, John, p. 1984-86 BUTCHER, John, p. 1984-86 BUTCHER, John, p. 1994-25, 78 BUTCHER, John, p. 1994-25, 78 BUTCHER, John, p. 1994-25, 79 BURTON, Byron, of 2015- C CAMPELL, Bill, p. 1974-78 BURTON, Byron, of 2015- CAMPSLL, Bill, p. 1974-78 CARPSCHAL, Bonn, p. 1994-95 CAMPSLL, Bill, p. 1974-78 CARPSCHAL, Bonn, p. 1994-95 CAMPSLL, Bill, p. 1974-78 CARREDA, John, D. 1999 CARREDA, Jo	BRIGGS, John, of	1975
BROWN, Mark, p. 1991-92 BROWN, Mark, p. 1985-6 BRICKBAUER, Fred, p. 1961-1971-06 BRIUTT, Jr. of . 1992-33 BRUMMETI, Greg, p. 1993 BRUMMETI, Greg, p. 1993 BRUMMETI, Greg, p. 1993-88 BRUMMETI, Greg, p. 1993-88 BRUMARSKY, Tom, of . 1982-88 BRUKH, Steve, c. 1977-76 BUCCHARNA, Brian, of . 2000-02 BUCCHARNA, Brian, of . 2000-02 BUCRAMER, Comp. 1974-77 BULLING, Fren, p. 1974-77 BULLING, Fren, p. 2010-12 BURGMEIER, Grop, p. 2012-14 BURTO, Lared, p. 2010-12 BURTO, Lared, p. 2017-18 BURTO, Lared, p. 2017-18 BURTO, Lared, p. 2017-18 BUST, Panny, p. 1984-86 BUSCHER, Brian, 3b. 2007-09 BUSCHITZ, Alan, p. 2017-18 BUSH, Randy, of . 1982-93 BUTCHER, John, p. 1984-86 BUSCHER, John, p. 1984-86 BUSCHER, John, p. 2010-13 BUTERA, Bure, c. 2010-13 BUTERA, Bure, c. 2010-13 BUTERA, Sal, c. 1980-82, 87 BUTLER, Bill, p. 1974-75, 77 BUXTON, Byron, of . 2015- C CARBERA, Orlando, SS. 2009 CAMPBELL, Kewin, p. 1994-95 CAMPISI, Sal, p. 1971 CAMPBELL, Kewin, p. 1994-95 CAMPISI, Sal, p. 1971 CARDELARIA, John, p. 1994-06 CAMPSKA, Lared, p. 1994-95 CAMPSKA, Lared, p. 1994-95 CARDENAS, Leo, SS. 1969-71 CARDELARIA, John, p. 1994-06 CARDERAR, John, p. 1994-06 CONDER, Kom, p. 1994-06 CONDER, Kom, p. 1994-06 CONDER, Kom, p. 1994-		
BROWN, Mark, p. 1985 - PRERUCKBALER, Fred, p. 1961 - BRUETT, JT., of 1992-93 - BRUMMETC, Greg, p. 1993 - BRUMAFSKY, Tom, of 1982-88 - BRYE, Steve, of 1970-76 - BRUCHARAM, Brian, of 2000-02 - BULLING, Terry, c. 1977 - BULLIOK, Frery, c. 1977 - BULLIOK, Erry, c. 1978 - BURCHER, Tom, p. 1974-77 - BURCHER, From, p. 1974-77 - BURCHER, p. 2010-12 - BURRETT, Alex, p. 2010-12 - BURROULGHS, Sean, if 2012 - BURTON, Jared, p. 2011-14 - BURTON, Jared, p. 2011-14 - BURTON, Jared, p. 2011-18 - BUSCHER, Brian, 3. 2007-09 - BUSCHER, Brian, 3. 2007-	BROWN, Darriell, of	1001 02
**BRUCKBAUER, Fred, p. 1961 **BRUTT, I.T. of 1992-93 **BRUMMETT, Greg, p. 1993 **BRUMMETT, Greg, p. 1993 **BRUMMETT, Greg, p. 1993 **BRUMMETT, Greg, p. 1974-76 **BRULNAR, Stran, of 2000-02 **BRUMANSKY, Tom, of 2000-02 **BRUMANSKY, Tom, of 1974-77 **BRULLING, Ferry, c. 11974-77 **BRULLING, Ferry, c. 11974-77 **BRURETT, Alex, p. 2010-12 **BURROMERT, Alex, p. 2010-13 **BURRT, Dennis, p. 1984-86 **BUSCHER, Brian, 3b. 2007-09 **BUSCHER, Brian, 3b. 2007-09 **BUSCHER, John, p. 1984-86 **BUSCHER, John, p. 1984-86 **BUSCHER, John, p. 1984-86 **BUTER, Alex, c. 1980-82, 87 **BUTER, Bill, p. 1974-75, 77 **BUXTON, Byron, of 2015- **CAMPBELL, Kevin, p. 1974-75, 77 **BUXTON, Byron, of 2009 **CAMPBELL, Kevin, p. 1994-95 **CAMPSLL, Kevin, p. 1994-95 **CAMPSLL, Kevin, p. 1990-04 **CARPLE, Malt, p. 2010-12 **CARPENAS, Le, co. s. 1969-71 **CARPLE, Malt, p. 2010-12 **CARPENAS, Le, co. s. 1969-71 **CARROMER, Malt, p. 2010-12 **CARPENAS, Le, co. s. 1969-71 **CARROMER, Malt, p. 1977-74 **CARROMER, Malt, p. 2010-12 **CARROMER, Malt, p. 1995-94 **COLLUM, Bardo, p. 1995-94 **CO	BROWN, Mark, p.	1985
BRUMBETT, Greig, p. 1993 BRIVANSKY, Tom, of 1982-88 BRYE, Steve, of 1970-76 BRIVANSKY, Tom, of 1982-88 BRYE, Steve, of 1970-76 BRIVEN, Steve, of 1970-76 BULLOK, Eric, of 1988 BUCHANAN, Brian, of 2000-02 "BULLING, Berry, c. 1974-77 BURNETT, Alex, p. 2010-12 BURROMER, Sean, if 2012 BURROMER, Sean, if 2012 BURTON, Jared, p. 2012-14 BURTO, Jared, p. 2017-18 BURTO, BURTO, Jared, p. 2017-18 BURTO, BURTO, Jared, p. 2017-18 BUSCHER, Brian, 3b 2007-09 BUSCHER, Brian, 3b 2007-09 BUSCHER, John, p. 1984-86 BUSCHER, John, p. 1984-86 BUSCHER, John, p. 1984-86 BUSCHER, John, p. 1984-86 BUTERA, Drew, c. 2010-13 BUTERA, Sal, c. 1988-82, 87 BUTCHER, John, p. 2017-78 BUTTON, Byron, of 2015-78 CABPETA, Orlando, SS 2009 CAMPBETL, Bull, p. 1974-75, 77 BUXTON, Byron, of 2009-CAMPBETL, Bull, p. 1973-76 CAMPBETL, Kewin, p. 1994-95 CAMPISI, Sal, p. 1971 CANDELARIA, John, p. 1990 CAMPBETL, Bull, p. 1973-76 CARPERA, Orlando, SS 2000-02 CAPPS, Matt, p. 2010-12 CARPENA, Leven, p. 1994-95 CARPISI, Sal, p. 1977-78 CARROLL, James, if 2012-13 CARSON, Matt, of 2012-13 CARSON, Matt, of 2012-13 CARSON, Matt, of 2012-13 CARSON, Matt, of 2012-13 CARSINO, James, if 2012-13 CA	*BRUCKBAUER, Fred, p	1961
BRUNANSKY, Tom, of 1982-88 BRYE, Steve, of 1970-76 BUCHANN, Brian, of 2000-02 *BULING, Terry, c 1977-76 BUCHANN, Brian, of 2000-02 *BULING, Terry, c 1974-77 BURHOR, Erry, c 1974-77 BURHOR, DE	BRUETT, J.T., of	1992-93
BRYE, Steve, of	BRUNANSKY Tom of	1982-88
**BULLING, Terry, c. 1977-78 BULROET, Tom, p. 1978-77 BULROET, Jack, p. 2010-12 BURROUGHS, Sean, if. 2012-18 BURROUGHS, Sean, if. 2017-19 BUSSNITZ, Alan, p. 2017-18 BUSSNITZ, Alan, p. 2017-18 BUSSNITZ, Alan, p. 2017-18 BUSSNITZ, Alan, p. 2017-18 BUSSNITZ, Alan, p. 1982-93 BUTCHER, John, p. 1984-86 BUSCHER, John, p. 1984-86 BUTERA, Drew, c. 2010-13 BUTERA, Sal, c. 1980-82, 87 BUTER, Bill, p. 1974-75, 78 BUXTON, Byron, of 2015- C CABRERA, Orlando, SS. 2009 CABLI Carmen, p. 2007 CAMPBELL, Bell, p. 1973-76 CAMPBELL, Kevin, p. 1974-76 CAMPBELL, Kevin, p. 1974-76 CAMPIS, Jal, p. 1974-76 CANDILARIA, John, p. 1990-40-55 CAMPIS, Jal, p. 1974-76 CARDILARIA, John, p. 1990-60 CARPENAS, Lee, S. 1969-71 CAREW, Rod, 1b 1967-78 CARDILANS, Lee, S. 1969-71 CAREW, Rod, 1b 1967-78 CARROLL, Jamey, if 2012-13 CARROLL, Jamey, if 2012-13 CARSON, Matt, of 2012-13 CARSON, Matt, of 2012-13 CASINLO, John, 2b 1978-84 CASTILLO, Bobby, p. 1982-94 CASTILLO, Lois, p. 1977-78 CASTILLO, Journel, of 1977-78 COLHM, Brach, Journel, of 1977-78 COLHM, Brach, Journel, of 1977-78 COLHM, Brach, Journel, of 1977-78 CORNINO, Pete, p. 1989-90 COLOR, Barton, Journel, of 1979-90 CORNING, Pete, p. 1998-90 CORREIT, Journel, of 1979-90 CORREIT, Journel, of 1979-90 CORREIR, Revin, p. 1917-70 CORDONA Marty, of 1999-90 CORREIR, Revin, p. 1917-70 CORDONA Marty, of 1999-90 CORREIR, Revin, p. 1917-70 COURDING, Revin, p. 1917-70 COURDING, Revin, p. 1916-19 COURTE, Don, p.	BRYE, Steve, of	1970-76
BULTOK, Eric, of	BUCHANAN, Brian, of	2000-02
BURNETT, Alex, p. 9.1914-77 BURNETT, Alex, p. 9.1010-12 BURROLIGHS, Sean, if. 9.2012-14 BURTON, Jared, p. 9.2012-14 BURTON, Jared, p. 9.2012-14 BURTON, Jared, p. 9.2017-18 BURSNITZ, Alan, p. 9.2017-18 BUSSNITZ, Alan, p. 9.2017-18 BUSSNITZ, Alan, p. 9.2017-18 BUSSNITZ, Alan, p. 9.1982-93 BUTCHER, John, p. 1984-86 BUTCHER, Drew, c. 2010-13 BUTCHER, John, p. 1984-86 BUTERA, Drew, c. 2010-13 BUTLER, Bill, p. 1974-75, 77 BUXTON, Byron, of	RULLING, IEITY, C	1988
BURTON, Jarde, p. 2012-14 BURTT, Dennis, p. 1985-86 BUSCHER, Brian, b. 2007-09 BUSCHER, Brian, b. 2007-09 BUSCHER, Brian, b. 2017-18 BUSRIT, Jahn, p. 2017-18 BUSRIT, Jahn, p. 1982-93 BUSCHER, Drew, c. 2010-13 BUSTEAR, Drew, c. 2010-13 BUTERA, Drew, c. 1980-82, 87 BUTLER, Blill, p. 1974-75, 77 BUXTON, Byron, of 2015- CABBERA, Orlando, SS. 2009 CALI, Carmen, p. 2007 CAMPBELL, Blill, p. 1973-76 CAMPSELL, Blill, p. 1973-76 CAMPSELL, Bevin, p. 1994-95 CAMPISI, Sal, p. 1971 CAMPSELL, Blill, p. 1994-95 CAMPISI, Sal, p. 1994-95 CAMPISI, Sal, p. 1994-95 CAMPSEL, George, D. 1994-96 CANIZARO, Jay, 2b. 2000-02 CAPPS, Matt, p. 2010-12 CARDENAS, Leo, SS. 1969-71 CAREW, Rod, 1b 1996-78 CARROLL, Jamey, if 2012-13 CARROLL, Jamey, if 2012-13 CARSON, Matt, of 2012-13 CARSON, Matt, of 2012-13 CASION, Matt, of 2012-13 CASION, Matt, of 2015-14 CASINO, John, p. 1989-91 CASITLO, Carmelo, of 1989-91 CASITLO, Luis, 2b 2006-12 CASTILLO, Luis, 2b 2006-16 CHALL, Luis, 2b 2006-17 CARROLL, Jamey, if 2013-14 COURTEN, Jake, of 2014-19 CARRITHERS, Don, p. 1988-81 CASTILLO, Luis, 2b 2006-17 COURTEN, Lake, of 2013-14 COURTEN, Carlo, p. 1998-90 CARRITHOR, Don, p. 1988-82 COURTEN, Sarbo, p. 1998-90 COURTEN, Roy, p. 1998-90 COURTEN, Con, p. 1998-90 COURTEN, C	BURGMEIER, Tom, p	1974-77
BURTIO, Jared, p. 2012-14 BURTI, Jenins, p. 1958-6 BUSCHER, Brian, 3b. 2007-09 BUSENITZ, Alan, p. 2017-18 BUSH, Randy, of 1982-93 BUTCHER, John, p. 1984-86 BUSCHER, John, p. 1984-86 BUTERA, Drew, c. 2010-13 BUTERA, Sal, c. 1980-82, 87 BUTCHER, John, p. 1974-75, 7 BUXTON, Byron, of 2015-2 C CABBERA, Orlando, SS. 2009 CALI, Carmen, p. 2007 CAMPBELL, Bill, p. 1973-76 CALI, Carmen, p. 2007 CAMPBELL, Bill, p. 1973-76 CAMPBELL, Bill, p. 1973-76 CAMPBELL, Bill, p. 1973-76 CAMPISL, Sal, p. 1979 CANDILARIA, John, p. 1990 CANDILARIA, John, p. 1990 CANDILARIA, John, p. 1990 CAPPS, Matt, p. 2010-12 CARDENAS, Leo, s. 1969-71 CAREW, Rod, 1b. 1967-78 CARREN, Sele, p. 1988-80 CARRASCO, Hector, p. 1987-80 CARRASCO, Hector, p. 1987-78 CARRICIL, Jamey, if 2012-13 CARSON, Matt, of 2012-13 CARSON, Matt, of 2012-13 CASINA, Larry, p. 1990-94 CASILLA, Rien, j. 1909-94 CASILLA, Rien, j. 2012-13 CASTINO, John, 2b. 1979-89-80 CASTINO, John, 2b. 1979-89-80 CASTINO, John, 2b. 1979-84 CASTINO, John, 2b. 1979-89-90 CARK, Jarda, d. 1989-91 COLLEM, Jarda, d. 1989-91 COLARK, Howie, f. 2006-07 CARDEN, Ray, p. 1965-69 COLON, Bartolo, p. 1981-82 CONDRY, Clay, p. 2010-19 CORBIN, Ray, p. 1989-92 CORBIN, Ray, p. 1917-75 CORDINA, Ray, p. 1917-75 COR	BURNETT, Alex, p	2010-12
BURTIC Bennis, p. 1985-86 BUSCHER, Brian, 3b. 2007-09 BUSCHITZ, Alan, p. 2017-18 BUSCHER, Brian, do, or 1982-93 BUSTCHER, John, p. 1984-86 BUTERA, Drew, c. 2010-13 BUTERA, Sal, c. 1890-82, S. BUTERA, Brit, p. 1974-75, 77 BUXTON, Byron, of 2015- C C C C C C C C C C C C C C C C C C	BURRUUGHS, Sean, IT	2012-14
BUSCHER, Brian, 3b BUSCHITZ, Alan, p. 2017-18 BUSH, Randy, of	BURTT, Dennis, p	1985-86
BUSH, Randy, of	BUSCHER, Brian, 3b	2007-09
BUTCHER, John, p. 1984-86 BUTERA, Drew, c. 2010-13 BUTERA, Sal, c. 1980-82, 87 BUTLER, Bill, p. 1974-75, 77 BUXTON, Byron, of 2015- CABRERA, Orlando, SS. 2009 CALI, Carmen, p. 2007 CALI, Carmen, p. 2007 CALI, Carmen, p. 2007 CALI, Carmen, p. 2007 CAMPELL, Bill, p. 1973-76 CAMPISL, Bill, p. 1973-76 CAMPISL, Bill, p. 1973-76 CAMPISL, Sal, p. 1971 CANDELARIA, John, p. 1994-95 CAMPISL, Sal, p. 1971 CANDELARIA, John, p. 1990-02 CAPPS, Matt, p. 2010-12 CARPLARIA, Lohn, p. 1996-07 CARPLARIA, Lohn, p. 1996-71 CARROLLARIA, John, p. 1965-78 CARTLON, Steve, p. 1987-88 CARRASCO, Metcor, p. 1987-88 CARRASCO, Metcor, p. 1998-000, 01 CARRITHERS, Don, p. 1977 CASTILLO, Steve, p. 1987-88 CARRASCO, Matt, of 2012 CASIAN, Larry, p. 1999-19 CASSILLA, Beld, if 2012-13 CARSIAL, Alexi, if 2012-13 CASTROL, Larre, p. 1988-94 CASTROL, James, if 2014-18 CASTILLO, Luis, 2b. 2006-12 CASTRO, Juan, ss 2006-12 CASTRO, Juan, ss 2005-06 CANEL, Jake, of 2018 CANEL, Jake, of 2018 CENTENO, Juan, c. 2016-69 CHARGOS, JT, p. 1996-69 CHARGOS, JT, p. 1996-69 CHARGOS, JT, p. 1996-69 CHARGOS, JT, p. 1996-69 CHARGOS, JT, p. 1998-80 CHARGOS, JT, p. 1998-90 CHARG	BUSENITZ, Alan, p	1002 02
BUTERA, Drew, C. 2010-13 BUTERA, Sal, C 1898-28, 87 BUTLER, Bill, p. 1974-75, 77 BUXTON, Byron, of 2015— C C C C C C C C C CABRERA, Orlando, SS. 2009 CALI, Carmen, p. 2007 CAMPBELL, Bill, p. 1973-76 CAMPBELL, Kevin, p. 1994-95 CAMPISS, Sal, p. 1971 CAMPBELL, Kevin, p. 1994-95 CAMPISS, Sal, p. 1971 CAMPISS, Sal, p. 1971 CAMPISS, Sal, p. 1971 CARPISS, Sal, p. 1994-95 CAMPISS, Sal, p. 1997 CARPISS, Sal, p. 1998-2000 CAPPS, Matt, p. 2010-12 CARPISS, Sal, p. 1998-2000 CAPPS, Matt, p. 1998-2000 CARPISS, Sal, p. 1998-2000 CARPISS, Sal, p. 1998-2000 CARPISS, Sal, p. 1998-2000 CARRITHERS, Don, p. 1998-2000 CARRITHERS, Don, p. 1998-2000 CARRITHERS, Don, p. 1998-2000 CARRITHERS, Don, p. 1998-2000 CASILLA, Alexi, if 2012-13 CARSON, Matt, of 2012-13 CASINO, John, p. 1988-91 CASTILLO, Carmelo, of 1989-91 CASTILLO, Luis, 2b. 2006-17 CASTILLO, Luis, 2b. 2006-17 CASTINO, John, 2b. 1979-84 CARRITHERS, Non, 6 1989-95 CARR, Howie, if 2008-19 CARR, Howie, if 2008-19 CARRITHERS, Don, 9. 1988-85 COLONER, Keith, 9. 1988-85 COLONER, Keith, 9. 1988-85 COLONER, Keith, 9. 1988-85 COLONER, Keith, 9. 1989-99 CORREIL, John, 9. 1989-99 CORREIL, Kevin, p. 2010-11 CUMMINGS, Midre, of 1999-2000 CUED, Bert, p. 1999-2000 CUED,	BUTCHER, John, p	1984-86
BUXTON, Byron, of 2015— C CABRERA, Orlando, ss. 2009 CALI, Carmen, p. 2007 CALI, Carmen, p. 2007 CAMPSELI, Bill, p. 1973–76 CAMPISI, Sal, p. 1991–96 CAMPISI, Sal, p. 1991 CAMPISI, Sal, p. 1991 CANIZARO, Jay, 2b. 2000–02 CAPPS, Matt, p. 2010–12 CARPENAS, Leo, Ss. 1969–17 CARE, Rod, 1b. 1967–78 CARRIVON, Steve, p. 1987–88 CARRASCO, Héctor, p. 1998–2000, 01 CARRIVIN, Steve, p. 1988–2000, 01 CARRIVILL, Guister, p. 1998–2000, 01 CARROLL, Jamey, if 2012–13 CARSON, Matt, of 2012–13 CASILO, Bobby, p. 1998–94 CASILLO, Bobby, p. 1998–94 CASTILLO, Los, bobby, p. 1988–91 CASTILLO, Los, carmelo, of 1989–91 CASTILLO, Los, carmelo, of 1988–91 CASTILLO, Los, carmelo, of 1997–84 CASTILO, Los, carmelo, of 1997–84 </td <td>BUTERA, Drew. c</td> <td>2010-13</td>	BUTERA, Drew. c	2010-13
BUXTON, Byron, of 2015— C CABRERA, Orlando, ss. 2009 CALI, Carmen, p. 2007 CALI, Carmen, p. 2007 CAMPSELI, Bill, p. 1973–76 CAMPISI, Sal, p. 1991–96 CAMPISI, Sal, p. 1991 CAMPISI, Sal, p. 1991 CANIZARO, Jay, 2b. 2000–02 CAPPS, Matt, p. 2010–12 CARPENAS, Leo, Ss. 1969–17 CARE, Rod, 1b. 1967–78 CARRIVON, Steve, p. 1987–88 CARRASCO, Héctor, p. 1998–2000, 01 CARRIVIN, Steve, p. 1988–2000, 01 CARRIVILL, Guister, p. 1998–2000, 01 CARROLL, Jamey, if 2012–13 CARSON, Matt, of 2012–13 CASILO, Bobby, p. 1998–94 CASILLO, Bobby, p. 1998–94 CASTILLO, Los, bobby, p. 1988–91 CASTILLO, Los, carmelo, of 1989–91 CASTILLO, Los, carmelo, of 1988–91 CASTILLO, Los, carmelo, of 1997–84 CASTILO, Los, carmelo, of 1997–84 </td <td>BUTERA, Sal, c</td> <td>.1980-82, 87</td>	BUTERA, Sal, c	.1980-82, 87
CABRERA, Orlando, ss	BUXTON. Byron. of	2015—
CABRERA Orlando, ss. 2009 CABL Carmen, p. 2007 CAMPBELL, Bill, p. 1973-76 CAMPBELL, Bill, p. 1973-76 CAMPBELL, Bill, p. 1973-76 CAMPBELL, Revin, p. 1994-95 CAMPIS, Sal, p. 1971 CANDELARIA, John, p. 1990 CANDELARIA, John, p. 1990 CANDELARIA, John, p. 1990 CARDENAS, Leo, ss. 1969-71 CARDENAS, Leo, ss. 1969-71 CARDENAS, Leo, ss. 1969-71 CAREW, Rod, 1b. 1967-78 CARTLON, Steve, p. 1988-200, 01 CARRIN, Sal, p. 1978-78 CARRICH, Jamey, if 2012-13 CARSON, Matt, of 2012-13 CARSON, Matt, of 2012-13 CASINA, Larry, p. 1990-94 CASILLA, Riery, if 2006-12 CASILLA, Riery, if 2006-12 CASILLO, Bobby, p. 1982-84 CASILLO, Luis, 2b. 2006-07 CASTILLO, Loin, 2b. 1979-84 CASILLO, Loin, 2b. 1979-84 CASIRO, James, s. 2005-06 CANE, Jake, of 2018- CENTENO, Juan, s. 2005-06 CANE, Jake, of 2018- CENTENO, Juan, c. 2016- CENTENO, Juan, c. 2016- CENTENO, Juan, c. 2016- CENTENO, Juan, c. 2016- CHARGO, J. 70 CHARGE, J. 7		
CALI Carmen, p. 2007 CAMPBELL, Bill, p. 1973-76 CAMPBELL, Kevin, p. 1994-95 CAMPSIL, Sal, p. 1994-95 CAMPIS, Sal, p. 1994-95 CAMPIS, Sal, p. 1990 CANDICARIA, John, p. 1990 CANDICARIA, John, p. 1990 CANDICARIA, John, p. 2010-12 CARDENAS, Leo, ss. 1969-71 CAREVR, Rod., 1b 1967-78 CAREW, Rod., 1b 1967-78 CAREW, Rod., 1b 1967-78 CAREW, Rod., 1b 1987-80 CARRITHERS, Steve, p. 1988-88 CARRASCO, Héctor, p. 1998-2000, 01 CARRITHERS, Don, p. 1970 CARSOLL, Jamey, If 2012-13 CARSON, Matt, of 2012-13 CARSON, Matt, of 2012-13 CASSON, Matt, of 2012-13 CAS		
CAMPBELL, Beili, p. 1973-76 CAMPISI, Kewin, p. 1994-95 CAMPISI, Sal, p. 1994-95 CAMPISI, Sal, p. 1994-95 CAMPISI, Sal, p. 1991 CANDELARIA, John, p. 1990 CANDELARIA, John, p. 1990 CANDELARIA, John, p. 1990 CAPPS, Matt, p. 2010-12 CAPPS, Matt, p. 2010-12 CAPPS, Matt, p. 2010-12 CARPENAS, Lee, S. 1969-71 CAREW, Rod, Ib. 1967-78 CAREWROD, Ib. 1967-78 CARRICH, Steve, p. 1988-80 CARRASCO, Hector, p. 1988-2000, 01 CARRITHERS, Don, p. 1977-78 CARROLL, Jamey, if 2012-13 CARSON, Matt, of 2012-13 CARSON, Matt, of 2012-13 CASIAN, Larry, p. 1999-94 CASILLO, Bobby, p. 1998-94 CASTILLO, Carmelo, of 1988-91 CASTILLO, Carmelo, of 1988-91 CASTILLO, Luis, 2b. 2006-07 CASTILLO, Luis, 2b. 2006-06 CAYE, Jake, of 2018- CENTENO, Juan, c. 2016- CASTRO, Juan, s. 2005-06 CAYE, Jake, of 2018- CENTENO, Juan, c. 2016- CHARGO, Juan, p. 1967-69 CHARGO, J. 1997-78 CHRISTENSEN, John, of 1977-78 CHRISTENSEN, John, of 1977-78 CHRISTENSEN, John, of 1995-60 CIRILLO, Jeff, 3b-1b 2007- CLARK, Howie, if 2008-200-2007- CLARK, Howie, if 2008-2007- CLARK, Howie, if 2008-2007- CLARK, Howie, if 2008-2007- CLARK, Jerald, of 1995-200 CLARK, Jerald, of 1995-200 CLARK, Jerald, of 1995-200 CLORN, Bartolo, p. 1981-82 CONDETP, Clay, p. 2010-10 CONDETP, Clay, p. 1998-92 CORDETT, Doug, p. 1985-93 CORDETT, Doug, p. 1998-92 CORDER, Ren, p. 1995-99 CORREIA, Kevin, p. 2013-14 COURS CORREIA, Kevin, p. 2015-10 CORDONA, Marty, of 1995-99 CORDER, Jerry, p. 1995-200 CUBBAGE, Mike, 3b. 1976-89 CUBBAGE, Mike, 3b. 1976-8	CABRERA, Orlando, ss	2009
CAMPISL L, Kevin, p. 1994-95 CAMPISL Ag, p. 1971 CANDELARIA, John, p. 1990 CANIZARO, Jay, 2b. 2000-02 CANIZARO, Jay, 2b. 2000-02 CARDERASO, Leo, ss. 1969-71 CARDENAS, Leo, ss. 1969-71 CARDENAS, Leo, ss. 1969-71 CARDENAS, Leo, ss. 1988-80 CARRASCO, Hector, p. 1987-88 CARRASCO, Hector, p. 1988-2000, 01 CARRITHERS, Don, p. 1977 CARROLL, Jamey, If 2012-13 CARSON, Matt, of 2012-13 CASSON, Matt, of 2012-13 CASSON, Matt, of 2012-13 CASSON, Larry, p. 1999-94 CASSILLA, Alexi, If 2006-12 CASILLO, Garmelo, of 1988-91 CASTILLO, Garmelo, of 1988-91 CASTILLO, Garmelo, of 1988-91 CASTILLO, John, 2b. 1978-84 CASTILLO, John, 2b. 1978-84 CASTRO, Janon, ss. 2005-06 CANE, Jake, of 2014- CASTRO, Juan, c. 2017- CHANCE, Dean, p. 1967-69 CHARGOIS, IT, p. 2016 CHILES, Rich, of 1977-78 CHRISTENSEN, John, of 1977-78 CHRISTENSEN, John, of 1978-86 CIRILLO, Jeff, 3b-1b 2007-78 CLARK, Howie, If 2008-12 CLARK, Howie, If 2008-12 CLARK, Howie, If 2008-12 CLARK, Howie, If 2008-13 CONDENSED, 2019-99-99 CONDENSED, 2019-99-99 CONDENSED, 2019-99 CONDENSED, 2019-99-99 CONDENSED, 2019-99-99 CONDENSED, 2019-99-99 CONDENSED, 2019-99-99 CONDENSED, 2019-99-99 CORRETA, Doug, p. 1988-99 CONDENSED, 2019-99-99 CORRETA, Levin, p. 2015-60 CONDENSED, 2019-99-99 CORRETA, Levin, p. 2015-60 CONDER, Ron, 1b 1989-99 CORRETA, Levin, p. 2015-60 CONDER, Ron, 1b 1995-99 CORRETA, Levin, p. 2015-60 CONDER, Ron, p. 1989-99 CORRETA, Levin, p. 2015-60 CONDER, Ron, p. 1989-99 CORRETA, Levin, p. 2015-60 CONDER, Ron, 1b 1995-99 CORRETA, Levin, p. 2015-60 CONDER, Ron, p. 1989-99 CONDERS, MO, D. 2015-60 CONDER, Ron, p. 1989-99 CON	CAMPRELL Bill n	1973-76
CANDELARIA, John, p. 1990 CANIZERO, Jay, 2b. 2000-02 CAPPS, Matt, p. 2010-12 CARDENAS, Leo, ss. 1969-71 CARTEN Rod, 1b. 1967-78 CARTUN, Steve, p. 1988-200, 01 CARRIVHERS, Don, p. 1997-70 CARRICH, Steve, p. 1998-200, 01 CARRIVHERS, Don, p. 1977 CASTILO, Larry, p. 1999-40 CASRILLA, Larry, p. 1990-94 CASILLA, Larry, p. 1990-94 CASILLO, Bobby, p. 1982-84 CASILLO, Bobby, p. 1982-84 CASILLO, Luis, 2b. 2006-12 CASTILO, Luis, 2b. 2006-07 CASTILO, Luis, 2b. 2006-07 CASTILO, Luis, 2b. 2006-07 CASTIRO, Juan, ss. 2005-06 CANTEN, John, 2b. 1979-84 CASTRO, Juan, sc. 2015-06 CENTENO, Juan, c. 2016 CIRLIC, Jeif, p. 1967-69 CHARGOIS, JT, p. 2016 CIRLIC, Jeif, Jab-1b 2007 CIRLIC, Jeif, Jab-1b 2007 CLARK, Howle, ef 2008-06 CLARK, Howle, ef 2008-07 CLARK, Howle, ef 2008-07 CLARK, Howle, ef 2008-09 CLARK, Lard, Juan, See, 1998-200 CLARK, Jerald, of 1995-200 CLARK, Jerald, of 1995-200 CLARK, Jerald, of 1995-200 CLARK, Jerald, of 1995-200 CLORN, Mirch, p. 1988-82 CONDREY, Clay, p. 2010-10 CONSTOCK, Keith, p. 1988-82 CONDREY, Clay, p. 2010-10 CONSTOCK, Keith, p. 1988-82 CORBETT, Doug, p. 1988-82 CORBETT, Doug, p. 1988-82 CORBETT, Joug, p. 1989-82 CORDETT, Joug, p. 1989-82 CORDETT, Joug, p. 1989-82 CORDETT, Joug	CAMPBELL, Kevin, p	1994-95
CANIZARO, Jay, 2b. 2000-02 CARPES, Math. p. 2010-12 CARDENAS, Leo, ss. 1969-71 CAREW, Rod. 1b. 1967-78 CAREW, Rod. 1b. 1967-78 CAREW, Rod. 1b. 1967-78 CAREW, Rod. 1b. 1987-88 CARRASCO, Héctor, p. 1988-80 CARRASCO, Héctor, p. 1988-80 CARRASCO, Héctor, p. 1998-2000, 01 CARRITHERS, Don, p. 1917-13 CARSON, Matt, of 2012-13 CARSON, Matt, of 2012-13 CARSON, Matt, of 2012-13 CASIAN, Larry, p. 1990-94 CASILLA, Alexi, if 2006-12 CASIAN, Larry, p. 1990-94 CASILLO, Carmelo, of 1988-91 CASTILLO, Carmelo, of 1988-91 CASTILLO, Carmelo, of 1988-91 CASTILLO, Loius, 2b. 2006-07 CASTILLO, Loius, 2b. 2006-07 CASTILLO, Loius, 2b. 2006-06 CAVE, Jake, of 2018- CENTENO, Juan, c. 2017- CASTRO, Juan, c. 2018- CENTENO, Juan, c. 2016-06 CAVE, Jake, of 2018-06 CENTENO, Loun, c. 2016-06 CAWE, Jake, of 1977-78 CHRISTENSEN, John, of 1977-78 CHRISTENSEN, John, of 1977-78 CHRISTENSEN, John, of 1978-69 CIRILLO, Jeff, 3b-1b 2007-78 CLARK, Hore, p. 1966-69 CLARK, Hore, f. 2008- CLARK, Hore, f. 2008- CLARK, Hore, f. 2008- CLARK, Hore, f. 2008-06 CLARK, Hore, f. 2008-07 COLUM, Jackie, p. 1995-90 CONDREY, Clay, p. 2010-07 CONDREY, Clay, p. 2010-07 CORDOVA, Marty, of 1995-99 CORDEN, Roy, p. 1917-75 CORCORAN, Tim, Ib. 1981-82 CORDENT, Loug, p. 1988-82 CORDENT, John, p. 1989-99 CORRESSEND, Jack, p. 2013-14 COURS CORDEN, Roy, p. 1917-75 CORCORAN, Tim, Ib. 1981-82 CORDENT, Marty, of 1995-99 CORDEN, Roy, p. 1917-75 CORCORAN, Tim, Ib. 1981-82 CORDENT, Marty, of 1995-99 CORDEN, Roy, p. 1917-75 CORCORAN, Tim, Ib. 1981-82 CORDENT, Marty, of 1995-99 CORDEN, Roy, p. 1917-75 CORCORAN, Tim, Ib. 1981-82 CORDENT, Marty, of 1995-99 CORDEN, Roy, p. 1917-75 CORCORAN, Tim, Ib. 1981-82 CORDENT, Marty, of 1995-99 CORDEN, Roy, p. 1917-75 CORCORAN, Tim, Ib. 1981-82 CORDENT, Marty, of 1995-99 CORDEN, Roy, p. 1917-75 CORCORAN, Tim, Ib. 1981-82 CORDENT, Marty, of 1995-99 CORDEN, Roy, p. 1917-75 CORCORAN, Tim, Ib. 1981-82 CORDENT, Marty, of 1995-99 CORDEN, Marty, of 1995-99 CORDEN,	CAMPISI, Sal, p	1971
CAPPS, Matt, p. 2010-12 CARPEMS, Clay Ss. 1969-71 CAREW, Rod, 1b		
CARDENAS, Leo, ss. 1969-71 CAREW Rod, 1b. 1957-78 CARLTON, Steve, p. 1987-88 CARLTON, Steve, p. 1987-80 CARRASCO, Hector, p. 1998-2000, 01 CARRASCO, Hector, p. 1998-2000, 01 CARRITHERS, Bon, p. 1977 CARROLL, Jamey, If 2012-13 CARSON, Matt, of 2012-13 CASSON, Matt, of 2012-13 CASSON, Matt, of 2012-13 CASSON, Matt, of 2006-12 CASSIAW, Larry, p. 1999-94 CASSTRUL, Genbey, p. 1982-84 CASSTRUL, Ocarmelo, of 1988-91 CASTRUL, Ocarmelo, of 1988-91 CASTRUL, Jusia, sb. 2006-06 CASTRU, Jusia, ss. 2005-06 CASTRU, Jusia, ss. 2005-06 CAVE, Jake, of 2018- CENTENO, Juan, ss. 2005-06 CAVE, Jake, of 2018- CHANCE, Dean, p. 1967-69 CHANGO, F. T. D. 2016 CHILES, Rich, of 1977-78 CHRISTENSEN, John, of 1977-78 CHRISTENSEN, John, of 1977-78 CIRINIO, Jeff, 3b-1b 2007- CLARK, Howle, if 2008- CLARK, Lerald, of 1995-66 CLARK, Lerald, of 1994-95 CULARK, Lerald, of 1994-95 COLARBELO, Chris, 1b 1994-95 COLARBELO, Chris, 1b 1994-95 COLARBELO, Chris, 1b 1994-95 COLLARK, Howle, if 2008-1994-95 COLLARK, Howle, if 1994-95 COLLARK, Howle, if 1994-95 COLLARK, Howle, if 1995-000 CONER, Ron, 3b 1995-2000 CONER, Ron, 1b 1995-000 CONER, Ron, 1b 1995-000 CONER, Ron, b 1995-99 CORNER, Ackin, p 2013-14 CONDREY, Clay, p 399-99 CORNER, Jack, p 399-2000 CORPER, Jack, p 399-2000 CORPER, Jack, p 399-2000 CORPER, Jack, p 399-2000 CORPER, Jack, p 399-2000 CORRESSEND, Jack, p 399-2000 CORDER, Ron, p 399-2000 CORRESSEND, Jack, p 399-2000 CORDER, Michael, if-of 2011-11 CUMMINNS, Midre, of 3999-2001 CULTO, Bert, p 399-2001 CULTO, Bert, p 399-2001		
CARLION, Steve, p. 1987-88 CARRASCO, Héctor, p. 1998-2000, 01 CARRITHERS, Don, p. 1977 CARROLL, Jamey, tf 2012-13 CARSON, Matt, of 2012-13 CASSON, Matt, of 2012-13 CASSON, Matt, of 2012-13 CASSON, Larry, p. 1999-94 CASSILLA, Larry, p. 1999-94 CASSILLA, Larry, p. 1989-84 CASTILLO, Carmelo, of 1988-91 CASTILLO, Carmelo, of 1988-91 CASTILLO, Loins, 2b 2066-07 CASTINO, John, 2b 1979-84 CASTILLO, John, 2b 2056-06 CANE, Jake, of 2017- CASTRO, Juan, ss 2005-06 CANE, Jake, of 2018- CENTENO, Juan, c 2016 CHALES, Rich, of 1977-78 CHRISTENSEN, John, of 1977-78 CHRISTENSEN, John, of 1977-78 CHRISTENSEN, John, of 1977-78 CIRIMIO, Pete, p. 1965-66 CIRILLO, Jeff, 3b-1b 2007- CLARK, Howie, if 2008 CLARK, Lerald, of 1995-56 CLARK, Lerald, of 1994-95 COLARBHOLO, Chris, 1b 2013-14 COLBRUNN, Greg, 1b 1994-95 COLLABCHO, Chris, 1b 2013-14 CONBREY, Clay p. 1984-95 COLLABCHO, Billy, ss 1995-2000 CONESTOCK, Keith, p. 1984-82 CONDREY, Clay p. 2010-17 COMSTOCK, Keith, p. 1984-82 CONDREY, Clay p. 1995-2000 COPPER, Don, p. 1981-82 CORDENT, Doug, p. 1991-75 CORCORAN, Timi, 1b 1981-82 CORDENT, Doug, p. 1995-99 CORRESSEND, Jack, p. 2001-11 CURMMINGS, Midre, of 1999-990 CORLESSEND, Jack, p. 2000-02 CRESSEND, Jack, p. 2001-11 CUMMINGS, Midre, of 1999-900 CULUTO, Bert, p. 1966-69 CULUTO, Bert, p. 1967-80 CULUTO, Bert, p. 1961-1961	CARDENAS, Leo, ss	1969-71
CARRESCO. Hector, p. 1998-2000, 01 CARRITHERS, Don, p. 1977 CARROLL, Jamey, if 2012-13 CARSON, Matt, of 2012-13 CARSON, Matt, of 2012-13 CARSON, Matt, of 2012-13 CASIAN, Larry, p. 1990-94 CASILLA, Alexi, if 2006-12 "CASILLO, Carmelo, of 1989-91 CASILLO, Carmelo, of 1989-91 CASTILLO, Luis, 2b. 2006-07 CASTILLO, Luis, 2b. 2006-07 CASTINO, John, 2b. 1979-84 CASTRO, Juan, s. 2015-06 CAVE, Jake, of 2018- CENTENO, Juan, c. 2016- "CHANCE, Dean, p. 1967-69 CHANGOIS, JT, p. 2016- CHANGOIS, JT, p. 2016- CHRIES, Rich, of 1977-78 CHRISTENSEN, John, of 1988- CIRILLO, Jeff, 3b-1b 2007- CLARK, Howie, if 2008- CLARK, Howie, if 2008- CLARK, Movie, if 1995-69 CLARK, Movie, if 1995-69 CLARK, Morie, b. 1996-69 CLARK, Morie, b. 1996-69 CLARK, Morie, b. 1996-69 CLARK, Morie, b. 1995-69 COLOR, Bardolo, p. 2017- "COLLUM, Jackie, p. 1996-69 "COLLUM, Jackie, p. 1996-69 "COLOR, Bardolo, p. 2017- "COLORISTOCK, Keith, p. 1989-80 CONDREY, Clay, p. 2010- CONSTOCK, Keith, p. 1989-80 CONDREY, Clay, p. 2010-11 CONSTOCK, Keith, p. 1989-80 CORDET, Joue, p. 1998-99 CORREST, Joue, p. 1997-99 CORREIA, Kevin, p. 2013-14 COTTS, Neal, p. 2015-14 COTTS, Neal, p. 2000-02 "CREDER, Jack, p. 2000-02 "CREDER, Jack, p. 2010-11 CUMMINGS, Midre, of 1999-2000 CUENDRASE, Mickael, if-of 2001-11 CUMMINGS, Midre, of 1999-2000 CUENDRASE, Mickael, if-of 2001-11 CUMMINGS, Midre, of 1999-2000		
CARRILLERS, Don, p. 1977 CARROLL Jamey, if 2012-13 CARSON, Matt, of		
CARSON, Matt, of	CARRITHERS, Don, p	1977
CASILA, Larry, p. 1990-94 CASTILLA, Larry, p. 1990-94 CASTILLO, Carmelo, of 1982-81 *CASTILLO, Carmelo, of 1988-91 CASTILLO, Carmelo, of 1988-91 CASTILLO, Carmelo, of 1988-91 CASTILLO, Laix, 2b 2066-07 CASTINO, John, 2b 1979-84 CASTRO, Jason, c 2017- CASTRO, Juan, ss 2005-06 CAME, Jake, of 2018- CAME, Jake, of 2018- CHANCE, Dean, p. 1967-69 CHANCE, Dean, p. 1967-69 CHRICES, Rich, of 1977-78 CHRISTENSEN, John, of 1977-78 CHRISTENSEN, John, of 1977-78 CIRILLO, Jeff, 3b-1b 2007- CIRILLO, Jeff, 3b-1b 2007- CLARK, Howie, if 2008- CLARK, Lerald, of 1994-95 COLLARK, Lerald, of 1994-95 **COLLUM, Jackie, p. 1966-69 COLLABELLO, Chris, 1b 2013-14 COLBRUNN, Greg, 1b 1997-70 COLLS, Leve, of 1994-95 **COLLUM, Jackie, p. 1965-66 COLLABELLO, Chris, b 2013-14 CONBREY, Clay p. 2010 COMSTOCK, Keith, p. 1984-05 **COLLUM, Jackie, p. 1964-05 **COLLUM, Jackie, p. 1971-75 CONOSTOCK, Keith, p. 1984-05 **COLOM, Bratholo, p. 2017 **CONOSTOCK, Keith, p. 1984-05 **CONOREP, Clay p. 1971-75 **COROCOR, Billy, SS 1951-06 **COROCOR, Billy, SS 1951-07 **CORRETT, Doug, p. 1981-82 **COROCORON, Marky, of 1995-99 **CORRETT, Doug, p. 2013-14 **COROCORON, Billy, SS 1966-80 **CUDTS, Neal, p. 2000-02 **CRIDER, Jerry, p. 1968-80 **CUDTS, Neal, p. 2000-02 **CRIDER, Jerry, p. 1967-80 **CULUTO, Bert, p. 1961-10 **CUMMINGS, Midre, of 1999-2000 **CULUTO, Bert, p. 1967-80 **CULUTO, Bert, p. 1967-80 **CULUTO, Bert, p. 1961-11 **CUMMINGS, Midre, of 1999-2000		
CASILLA Alexi, if	CASIAN, I arry, n	1990-94
**CASTILLO, Carmelo, of	CASILLA, Alexi, if	2006-12
CASTINU, Junis, 2b. 2006-07 CASTINO, John, 2b. 1979-84 CASTRO, Jason, c. 2017-0 CASTRO, Juan, ss. 2005-06 CARVE, Jaske, of. 2018-0 CENTENO, Juan, c. 2016-0 CENTENO, Juan, c. 2016-0 CENTENO, Juan, c. 2016-0 CENTENO, Juan, c. 2016-0 CHARGO, Jr. p. 2016-0 CHILES, Rich, of 1977-78 CHRISTENSEN, John, of. 1978-78 CHRISTENSEN, John, of. 1988-0 CIMINU, Pete, p. 1965-69 CICIRLU, Jeff, 3b-1b 2007-0 CLARK, Howle, if 2008-0 CLARK, Howle, if 2008-0 CLARK, Mowie, if 2008-0 CLARK, Loris, Lb. 2013-14 COLBRUNN, Greg, 1b. 1995-0 CLARK, Jerald, of 1995-0 COLABELLO, Chris, Lb. 2013-14 COLBRUNN, Greg, 1b. 1997-0 COLLEM, Jackie, p. 1966-69 COLON, Bartolo, p. 2017-0 COLLON, Bartolo, p. 2017-0 CONSTOCK, Kerth, p. 1984-0 CONSTOCK, Kerth, p. 1984-0 CONSTOCK, Kerth, p. 1984-0 CONSTOCK, Kerth, p. 1988-0 CONSTOCK, Kerth, p. 1988-0 CONSTOCK, Kerth, p. 1988-0 CONPER, Don, p. 1981-82 CORDETT, Doug, p. 1988-82 CORDETT, Doug, p. 1981-82 CORBETT, Doug, p. 1998-82 CORBETT, Doug, p. 1991-75 CORCORAN, Tim, Lb 1985-199 CORREIT, Mevin, p. 2013-14 COTTS, Neal, p. 2015-199-2000 CREDE, Jery, p. 2000-02 **CRIDER, Jerry, p. 1969-0 CUBBAGE, Mike, 3b. 1976-80 CUDID/TER, Michael, if-of 2001-110 CUMMINGS, Midre, of 1999-2000 CUDIC, Deft, p. 1961-1961	*CASTILLO, Bobby, p	1982-84
CASTINO, John, 2b. 1979-84 CASTRO, Jason, c. 2017— CASTRO, Juan, ss. 2005-06 CANE, Jake, of 2018— CANE, Jake, of 2018— CENTENO, Juan, c. 2016 CHALDE, Dean, p. 1967-69 CHARDOS, JT, p. 2016 CHILLES, Rich, of 1977-78 CHRISTENSEN, John, of 1977-78 CHRISTENSEN, John, of 1977-78 CIRILLO, Jeff, 3b-1b 2007 CLARK, Howie, if 2008 CLARK, Lerald, of 1995-66 CIRILLO, Jeff, 3b-1b 1995-66 CLARK, Howie, if 2008 CLARK, Lerald, of 1995-66 CLARK, Howie, of 1994-95 COLLABH, Jackie, p. 1995-66 COLLE, Alex, of 1994-95 COLLABH, Jackie, p. 1995 COLLE, Alex, of 1994-95 COLLIN, Jackie, p. 1966 CONDERC, Clay, p. 2017 COMSTOCK, Keith, p. 1984 CONDREY, Clay, p. 2010 CONSTOCK, Keith, p. 1984 CONDREY, Clay, p. 2010 CONSTOCK, Keith, p. 1984 CONDREY, Clay, p. 1995 COOMER, Ron, Ib-3b 1995-2000 COOPER, Don, p. 1981-82 CORBETT, Doug, p. 1991-75 CORCORAN, Tim, Ib 1995-90 CORPONA, Marky, of 1995-99 CORRESSEND, Jack, p. 2013-14 CORTS, Neal, p. 2013-14 CORTS, Neal, p. 2013-14 CORTS, Neal, p. 2015-68 CUDDYER, Michael, if-of 2010-116 CUMMINGS, Midre, of 1999-2000 CUDULT, Midre, p. 1966-80 CUDDYER, Michael, if-of 2011-11 CUMMINGS, Midre, of 1999-2000 CUELTO, Bert, p. 1966-80 CUDDYER, Michael, if-of 2011-11 CUMMINGS, Midre, of 1999-2000	^GASTILLO, Carmeio, ot	2006-07
CASTRO, Juan, ss. 2005-06 CAVE, Jake, pf. 2018 — CENTENO, Juan, c. 2018 — CENTENO, Juan, c. 2016 CHARLE, Dean, p. 1967-69 CHARGOIS, IT, p. 2016 CHILLES, Rich, of 1977-78 CHILLES, Rich, of 1977-78 CHIRISTENEEN, John, of 1988 CIMINO, Pete, p. 1965-66 CIRLLID, Jeff, 30-15 CLARK, Howie, if 2008 CLARK, Jerald, of 1995-66 CIRLLID, Jeff, 30-15 CLARK, Jerald, of 1995-66 COLABELIO, Chris, 1b 2013-14 COLBRUNN, Greg, 1b 1997-78 COLLERUNN, Greg, 1b 1997-79 COLLBRUNN, Greg, 1b 1997-79 COLLE, Alex, of 1994-95 COLL, Alex, of 1994-95 COLL, Alex, of 1994-95 COLLON, Bardio, p. 2017 COMSTOCK, Keith, p. 1984 CONDREY, Clay, p. 2010 CONNERO, Clay, p. 1984-85 COOK, Mike, p. 1989- COOMER, Clay, p. 1981-82 CORSID, Billy, ss 1961-81 COOMER, Don, p. 1981-82 CORBETT, Doug, p. 1917-75 CORCORDAN, Ilim, 1b 1981-82 CORBETT, Doug, p. 1971-75 CORCORAN, Ilim, 1b 1981-99 CORRESSEND, Jack, p. 2013-14 COTTS, Neal, p. 2013-14 COTTS, Neal, p. 2013-14 CREDE, Jee, 3b 2000-02 CRESSEND, Jack, p. 2000-02 CRESSEND, Jack, p. 2000-02 CRESSEND, Jack, p. 2000-02 CREDIER, Jerry, p. 1966-80 CUDDYER, Michael, if-of 2011-11 CUMMINGS, Midre, of 1999-2000 CUELTO, Bert, p. 1961-80 CUDUTER, Michael, if-of 2011-11 CUMMINGS, Midre, of 1999-2000	CASTINO, John, 2b	1979-84
CAVE, Jake, of. 2018— CENTEHO, Juan, c.		
ENTEND, Juan, c		
CHARGOIS, IT, p. 2016 CHILES, Rich, of 1977-78 CHRISTENSEN, John, of 1977-78 CHRISTENSEN, John, of 1988 CIMINO, Pete, p. 1955-66 CIRLLO, Jeff, 3b-1b 2007 CLARK, Howie, if 2008 CLARK, Mowie, if 1995 CLARK, Ron, 3b 1966-69 CLARK, Ron, 3b 1966-69 CLARK, Lorie, b 1031-44 COLBRUNN, Greg, 1b 1979-7 COLE Alex, of 1994-95 COLLUM, Jackie, p. 1962 COLON, Bartolo, p. 2017 COLLUM, Jackie, p. 1986-2 COLON, Bartolo, p. 2017 CONSTOCK, Kerith, p. 1984-95 COLON, Bartolo, p. 2010 CONSTOCK, Kerith, p. 1984-95 CONNOR, CORNER, p. 1985-2000 CONSTOCK, Kerith, p. 1988-82 CONDRET, Clay, p. 2010 CONSTOCK, Kerith, p. 1988-82 CONDRET, Clay, p. 1988-82 CONDRET, Clay, p. 1988-82 CONDRETT, Doug, p. 1981-82 CORBETT, Doug, p. 1981-82 CORREIT, May, p. 1971-75 CORCORAN, Tim, lb 1989-9 CORREIX, Kewin, p. 2015-14 COTTS, Neal, p. 2015-14 COTTS, Neal, p. 2000-02 **CRIDER, Jerry, p. 1969- CUBBAGE, Mike, 3b 1976-80 CUDDYER, Michael, if-of 2001-11 CUMMINISS, Midre, of 1999-900 CUEUTO, Bert, p. 1961-1961 CULTO, Bert, p. 1961-1961		
CHILES, Rich, of		
CHRISTENSEN, John, of 1988 CIMINO, Pete, p 9565-66 CIRILLO, Jeff, 3b-1b 2007 CLARK, Howie, if 2008 CLARK, Howie, if 1995 CLARK, Ron, 3b 1966-69 CLARK, Ron, 3b 1966-69 CLARK, Ron, 3b 1966-69 CLARK, Ron, 3b 1966-69 COLABELLO, Chris, 1b 1997 COLABELLO, Chris, 1b 1997 COLLABELLO, Chris, 1b 1994-95 "COLLABELLO, Chris, 1b 1994-95 "COLLUM, Jackie, p 1994-95 "CONSTOCK, Keith, p 2010 COMSTOCK, Keith, p 2010 COMSTOCK, Keith, p 1988- CONSTOCK, Keith, p 1988- CONSTOCK, Keith, p 1988-82 COMMER, Ron, 1b-3b 1995-2000 COOPER, Don, p 1981-82 CORBEIT, Doug, p 1997-75 CORCORAN, Tim, 1b 1981 CORROUA, Marty, of 1995-99 CORREIA, Kevin, p 2013-14 COTTS, Neal, p 2015 CREDE, Jee, 3b 2009 "CRIDER, Jerry, p 1969 CUBBAGE, Mike, 3b 196-8- CULDYER, Michael, if-of 2011-11 CUMMINGS, Midre, of 1999-2000 CULTO, Bert, p . 1961	CHIRES Rich of	1077-78
CIMINO, Pete, p. 1965-66 CIRILO, Jeff, 3b-1b. 2007 CLARK, Howie, if 2008 CLARK, Howie, if 2008 CLARK, Howie, if 2008 CLARK, Howie, if 2018 CLARK, Howie, if 2018 CLARK, Howie, if 2018 CLARK, Howie, if 2013-14 COLARK, Howie, if 2013-14 COLARK, Howie, if 2013-14 COLBRUNN, Greg, 1b. 1994-95 COLLBRUN, Greg, 1b. 1994-95 COLLIN, Jackie, p. 1964-95 COLLIN, Jackie, p. 2017 COMSTOCK, Keith, p. 1984-95 CONDREY, Clay p. 2010 CONSOLO, Billy, ss. 1961 COOK, Mike, p. 1988 CORNEY, Clay p. 2010 COOPER, Don, p. 1988-82 CORBETT, Doug, p. 1988-82 CORBETT, Doug, p. 1988-82 CORBETT, Doug, p. 1988-82 CORBONA, Marty, of 1959-99 CORRECTA, Kevin, p. 2013-14 COTTS, Neal, p. 2013-14 COTTS, Neal, p. 2013-14 COTTS, Neal, p. 2015 CRAIN, Jesse, p. 2004-10 CREDSESSEND, Jack, p. 2000-02 CRESSEND, Jack, p. 2000-02 CREBREAD, Jack, p. 2000-02 CREDBREADE, Mike, 3b. 1976-80 CUDDYER, Michael, if-of 2011-110 CUMMINGS, Midre, of 1999-2000 CUEUTO, Bret, p. 1999-2000 CUEUTO, Bret, p. 1999-2000 CUEUTO, Bret, p. 1991-80	CHRISTENSEN, John, of	1977-78
CLARK, Howie, if. 2008 CLARK, Howie, if. 1995 CLARK, Ron, 3b. 1966-69 CLARK, Ron, 3b. 1966-69 CLARK, Ron, 3b. 1966-69 COLABELLO, Chris, 1b. 2013-14 COLEBRUNN, Greg, 1b. 1997- COLE, CLOBERUNN, Greg, 1b. 1994-95 COLLIM, Jackie, p. 1949-95 COLLIM, Jackie, p. 2017 COMSTOCK, Keith, p. 2017 COMSTOCK, Keith, p. 1984 COMDREY, Clay, p. 2010 COMSTOCK, Keith, p. 1984 COONER, Clay, p. 2010 COONER, Clay, p. 2010 COONER, Ron, b-3b. 1955-2000 COOPER, Don, p. 1981-82 COOMER, Ron, 1b-3b. 1955-2000 COOPER, Don, p. 1981-82 CORBEIT, Doug, p. 1980-82 CORBEIT, Doug, p. 1980-82 CORBEIT, Doug, p. 1971-75 CORCORAN, Tim, b. 1971-75 CORCORAN, Tim, b. 1971-75 CORCORAN, Tim, b. 2013-14 COTTS, Neal, p. 2013-14 COTTS, Neal, p. 2013-14 COTTS, Neal, p. 2004-10 CREAD, Jesse, p. 2004-10 CREAD, Jesse, p. 2000-10 CRESSEND, Jack, p. 2000-02 CRESSEND, Jack, p. 2000-02 CRESSEND, Jack, p. 2000-02 CREBASER, Mirk, 3b. 1976-80 CUDDYER, Michael, if-of 2011-11 CUMMINGS, Midre, of 1999-2000 CUEUTO, Bert, p. 1999-2001 CUEUTO, Bert, p. 1961-80 CUEUTO, Bert, p. 1999-2001 CUEUTO, Bert, p. 1999-2001 CUEUTO, Bert, p. 1999-2001 CUEUTO, Bert, p. 1961-80 CUEUTO, Bert, p. 1999-2001 CUEUTO, Bert, p. 1999-2001 CUEUTO, Bert, p. 1999-2001	CIMINO, Pete, p	1965-66
CLARK, Jerald, of. 1995 COLARK Ron, 3b. 1966-69 COLABELLO, Chris, 1b. 2013-14 COLBRINN, Greg, 1b. 1997 COLLE, Alex, of 1994-95 COLLE, Alex, of 1994-95 COLLE, Alex, of 1994-95 COLLE, Jelx, of 1994-95 COLLE, Jelx, of 1994-95 COLLE, Olex, of 1994-95 COLLE, of 1994-95 COLLE, olex, of 1994-95 CONSTOCK, Keith, p. 2017 CONSTOCK, Keith, p. 1984 CONDREY, Clay, p. 2010 CONDREY, Clay, p. 1981-82 CORMER, on, lb-3b. 1995-2000 COOPER, Don, p. 1981-82 CORBETT, Doug, p. 1971-75 CORCORAN, Tim, 1b. 1981- CORROVA, Marty, of 1995-99 CORRELA, Kevin, p. 2013-14 COTTS, Neal, p. 2013-14 COTTS, Neal, p. 2015-19 CREDE, Jee, 3b. 2009 CRESSEND, Jack, p. 2000-02 CREDER, Jerry, p. 1966-80 CUDDYER, Michael, if-of 2011-11 CUMMINGS, Midre, of 1999-2000 CUELTO, Bert, p. 1961-80 CUDDYER, Michael, if-of 2011-11 CUMMINGS, Midre, of 1999-2000	CIRILLO, Jeff, 3b-1b	2007
CLARK, Ron, 3b. 1966-69 COLABELIO, Chris, 1b. 2013-14 COLBRUNN, Greg, 1b. 1994-95 COLE, CLAR, C. 1994-95 COLE, CLAR, C. 1994-95 COLLUM, Jackie, p. 1962 COLON, Bartolo, p. 2017 CONSTOCK, Keith, p. 1984 CONDREY, Clay, p. 2010 CONSTOCK, Keith, p. 1984 CONREY, Clay, p. 2010 CONSTOCK, Reith, p. 1984 CONRER, CLAR, C. 1984 CONRER, CLAR, C. 1985 CORDER, CLAR, C. 1985 CORDER, Ron, 1b-3b 1995-2000 COPER, Don, p. 1981-82 CORBETT, Doug, p. 1988-82 CORBETT, Doug, p. 1988-82 CORBETT, Doug, p. 1971-75 CORCORAN, Tim, 1b 1959-99 CORRIN, Ray, p. 1971-75 CORCORAN, Tim, 1b 1959-99 CORREIA, Kevin, p. 2015-14 COTTS, Neal, p. 2015-14 COTTS, Neal, p. 2015-14 COTTS, Neal, p. 2000-02 CREDE, Jee, 3b 2000-02 CREDER, Jerry, p. 1969 CUBBAGE, Mike, 3b 1976-80 CUDDYER, Michael, if-of 2001-11 CUMMINGS, Midre, of 1999-2000 CUEUTO, Bert, p. 1961-101 CUIMMINGS, Midre, of 1999-2000 CUEUTO, Bert, p. 1961-101 CUIMMINGS, Midre, of 1999-2000 CUEUTO, Bert, p. 1961-11	CLARK, Jerald, of	1995
COLERIUN, Greg. 1b. 1997 **COLLUM, Jackie, p. 1994-95 **COLLUM, Jackie, p. 1962 **COLLUM, Barchie, p. 2017 **COLLUM, Barchie, p. 2017 **COMSTOCK, Keith, p. 1984 **COMNERCY, Clay, p. 2010 **CONSTOCK, Keith, p. 1984 **CONNERCY, Clay, p. 2010 **CONSTOCK, Keith, p. 1981 **CONNERCY, Clay, p. 1981 **CORETT, Doug, p. 1981 **CORETT, Doug, p. 1981 **CORETT, Doug, p. 1987 **COREDIN, Ray, p. 1971 **CORROUA, Marty, of 1989 **ORRELA, Kevin, p. 2013 **CORTONA, Marty, of 1989 **CORTEN, Meal, p. 2015 **CRIDER, Lervip, p. 2004-10 **CREDE, Jee, 3b. 2009 **CREDE, Jee, 3b. 2009 **CREDER, Jerry, p. 1969 **CUBBAGE, Mike, 3b. 1976 **CUBBAGE, Mike, 3b. 1976 **CUBLINGER, p. 2001-11 **CUMMINISCS, Midre, of 1999-2000 **CUBLINGER, p. 1999 **CUBLINGER, p. 19	CLARK, Ron, 3b	1966-69
COLE, Alex, of		
**COLLUM, Jackie, p. 1962 COLON, Bardoto, p. 2017 COMSTOCK, Keith, p. 2017 COMSTOCK, Keith, p. 1984 CONDREY, Clay, p. 2010 CONSTOCK, Mike, p. 1989 COOK, Mike, p. 1989 COOK, Mike, p. 1989 COOK, Mike, p. 1989 COOKER, Ron, p. 1989 COOKER, Ron, p. 1981 COOKER, Doug, p. 1981 CORBETT, Doug, p. 1981 CORBETT, Doug, p. 1971 CORCORAN, Tim, 1b 1981 CORROUA, Marty, of 1989 CORRELA, Kevin, p. 2013 CORROVA, Marty, of 1989 CORRELA, Kevin, p. 2015 CRAIN, Jesse, p. 2004 CREDE, Jee, 3b 2009 CRESSEND, Jack, p. 2000 CRESSEND, Jack, p. 2000 CRESSEND, Jack, p. 2000 CRESSEND, Jack, p. 1968 CUDDYER, Michael, if-of 2011 CUMMINGS, Midre, of 1999 COULTIS, Midre, of 1999 CUDLO CUELTO, Bert, p. 1966 CUDDYER, Michael, if-of 2011 CUMMINGS, Midre, of 1999 CUELTO, Bert, p. 1961		
COMSTOCK Keith, p. 1984 COMSTOCK Keith, p. 2010 CONNERY, Clay, p. 2010 CONSOLO, Billy, ss. 1961 COOK, Mike, p. 1989 COOK, Mike, p. 1989 COOKER, Don, p. 1981-82 CORETT, Doug, p. 1981-82 CORBETT, Doug, p. 1971-75 CORCORAN, Tim, I.b. 1971-75 CORCORAN, Tim, I.b. 1981 CORRECT, Son, p. 2013-14 COTTS, Neal, p. 2013-14 COTTS, Neal, p. 2013-14 COTTS, Neal, p. 2004-10 CREDE, Joe, 3b. 2009 CRESSEND, Jack, p. 2000-02 CREDER, Jerry, p. 1968-80 CUDDYER, Jerry, p. 1968-80 CUDDYER, Michael, rf-of 201-11 CUMMINGS, Midre, of 1999-2000 CUELTO, Entry, p. 1961-80 CUDDYER, Michael, rf-of 201-11 CUMMINGS, Midre, of 1999-2000		
CONDREY, Clay, p. 2010 - CONSOLO, Billy, ss. 1951 - COOK, Mike, p. 1985 - COOKER, Ron, 1b-3b 1985 - CORBERT, Doug, p. 1981-82 - CORBEIT, Doug, p. 1981-82 - CORBIN, Ray, p. 1971-75 - CORCORAN, Tim, 1b 1981-82 - CORBONA, Marty, of 1989-99 - CORREIA, Kevin, p. 2013-14 - COTTS, Weal, p. 2015 - CREDE, Je, 3b 2009 - CREDE, Je, 3b 2009 - CREDE, Jee, 3b 1976-80 - CREDE, Jee, 3b 1976-80 - CUBBAGE, Mike, 3b 1976-80 - CUBBAGE, Mike, 3b 1976-80 - CUDDYER, Michael, if-of 2001-11 - CUMMINGS, Midre, of 1999-2000 - CUEUTO, Bert, p. 1961 - CUEUTO, Bert, p. 1961 - CUEUTO, Bert, p. 1961		
COOK, Mike, p. 1989 COOK, Mike, p. 1959-2000 COOPER, Don, p. 1981-82 CORBETT, Doug, p. 1980-82 CORBIN, Ray, p. 1971-75 CORCONAN, Tim, 1b 1981-82 CORDOVA, Marty, of 1995-99 CORRELA, Kevin, p. 2013-14 COTTS, Neal, p. 2015-16 CRAIN, Jesse, p. 2004-10 CREDE, Jee, 3b 2009-7 *CREDER, Jerry, p. 1968-80 CUBDYER, Jerry, p. 1968-80 CUDDYER, Michael, if-of 2001-11 CUBUTO, Bert, p. 1961-20 **CUEUTO, Bert, p. 1961-20 **CUEUTO, Bert, p. 1961-20	CONDREY, Clay, p	2010
COOMER, Ron, Ib-3b 1995-2000 COOPER, Don, p. 1981-82 CORPET, Doug, p. 1980-82 CORBIN, Ray, p. 1971-75 CORDIN, Ray, p. 1971-75 CORCORAN, Tim, Ib 1981 CORROUA, Marty, of. 1995-99 CORREIA, Kevin, p. 2013-14 COTTS, Neal, p. 2005 CRAIN, Jesse, p. 2004-10 CREDE, Joe, 3b 2009 CRESSEND, Jack, p. 2000-02 "CRIDER, Jerry, p. 1968 CUBPACE, Mike, 3b 1976-80 CUDDYER, Michael, if-of 2001-11 CUMMINGS, Midre, of 1999-2000 "CUETO, Bert, p. 1961	*CONSOLO, Billy, ss	1961
COOPER, Don, p. 1981-82 CORBETT, Daug, p. 1980-82 CORBIN, Ray, p. 1971-75 CORCORAN, Tim, I.b. 1981- CORROVA, Marty, of 1995-99 CORRELA, Kevin, p. 2013-14 COTTS, Neal, p. 2015-15 CRAIN, Jesse, p. 2004-10 CREDE, Jee, 3b 2009- CRESSEND, Jack, p. 2009- CREDER, Jerry, p. 1969- CUBTO, Read, p. 2009-00-02 CREDER, Jerry, p. 1969-00-02 CREDER, Jerry, p. 1969-00-02 CUBRAGE, Mike, 3b 1976-80 CUDDYER, Michael, if-of 2001-11 CUMMINGS, Midre, of 1999-2000 CUELTO, Bert, p. 1961-	COOMED Page 15 25	1005 2000
CORBETT Doug, p 1980-82 CORBIN, Ray, p 1971-75 CORCORAN, Iiin, 1b 1981 CORCOCAN, Iiin, 1b 1981 CORROUA, Marty, of 1995-99 CORRELA, Kevin, p 2013-14 COTTS, Neal, p 2015 CRAIN, Jesse, p 2004-10 CREDE, Ioe, 3b 2009 CRESSEND, Jack, p 2000-02 *CRIDER, Jerry, p 1968 CUBDYER, Michael, if-of 2001-11 CUMMINGS, Midre, of 1999-2000 *CUETO, Bert, p 1961		
CORCORAN, Tim, 1b 1981 CORRDOVA, Marty, of 1995-99 CORRELA, Kevin, p 2013-14 COTTS, Neal, p 2015-14 COTTS, Neal, p 2004-10 CREDE, Jee, 3b 2009-9 CREDE, Jee, 3b 2009-02 **CRIDER, Jerry, p 1969- CUBBAGE, Mike, 3b 1976-80 CUDDYER, Michael, if-of 2001-11 CUMMINGS, Midre, of 1999-2000 **CUETO, Bert, p 1961		
CORDOVA, Marty, of. 1995-99 CORREIA, Kevin, p. 2013-14 COTTS, Neal, p. 2015 CRAIN, Jesse, p. 2004-10 CREDE, Joe, 3b 2009 CRESSEND, Jack, p. 2000-02 "CRIDER, Jerry, p. 1968 CUBDYER, Michael, If-of 2001-11 CUMMINGS, Midre, of 1999-2000 "CUETO, Bert, p. 1961		
CORRELA, Kevini, p. 2013-14 COTTS, Neal, p. 2015 CRAIN, Jesse, p. 2004-10 CREDE, Joe, 3b 2009 CRESSEND, Jack, p. 2000-02 **CRIDER, Jerry, p. 1969 CUBRAGE, Mike, 3b 1976-80 CUDDYER, Michael, if-of 2001-11 CUMMINGS, Midre, of 1999-2000 **CUETO, Bert, p. 1961	CORDOVA, Marty, of	1995-99
CRAIN, Jesse, p. 2004-10 CREDE, Joe, 3b 2009 CRESSEND, Jack, p. 2000-02 **CRIDER, Jerry, p. 1969 CUBPACE, Mike, 3b 1976-80 CUDDYER, Michael, if-of 2001-11 CUMMINGS, Midre, of 1999-2000 **CUETO, Bert, p. 1961	CORREIA, Kevin, p	2013-14
CREDE, Joe, 3b 2009 CRESSEND, Jack, p. 2000-02 **CRIDER, Jerry, p. 1969 CUBBAGE, Mike, 3b 1976-80 CUDDYER, Michael, if-of 2001-11 CUMMINGS, Midre, of 1999-2000 **CUETO, Bert, p. 1961		
CRESSEND, Jack p. 2000-02 *CRIDER, Jerry, p. 1969 *CUBBAGE, Mike, 3b 1976-80 CUDDYER, Michael, If-of 2001-11 CUMMINGS, Midre, of 1999-2000 *CUETO, Bert, p. 1961		
CUBBAGE, Mike, 3b. 1976-80 CUDDYER, Michael, if-of. 2001-11 CUMMINGS, Midre, of 1999-2000 "CUETO, Bert, p. 1961	CRESSEND, Jack, p	2000-02
CUDDYER, Michael, if-of. .2001-11 CUMMINGS, Midre, of .1999-2000 *CUETO, Bert, p. .1961		
CUMMINGS, Midre, of 1999-2000 *CUETO, Bert, p 1961	CUDDYER, Michael, if-of	2001-11
	CUMMINGS, Midre, of	1999-2000
215		
215	ουκτίου, συπτ, μ	2017-18
		Z15

TWINS ALL-TIME ROSTER

Committee Comm	PLAYER	SEASONS	PLAYER	SEASONS
DOLLY BID. p			GARVER Mitch c	2017—
DARNELL Logs. 1996 2006				
DADIOLOGICA (called) 20 (1941) 1941 25 (1941) 1941				
DAUDISON, May, ed. 1995-88 1997-1907				
DOUGNE, Mark, of 1986-88 FIRST, Myrk, p. 2015-1991-22 FE Mile, Chase, p. 2016-1991-22 FE Mile, Chase, p. 2016-1991-299 FE Mile, Chase, p. 2016				
DAUS, Child, th. 1991-22 WELL, Parl, p. 1962-26 REMEZ, Chils, c. 2017-18 REMEZ, Chils, c. 2018-19 GAUDER, San, p. 2016-27 GAUDER, San, p. 2016-27 GAUDER, San, p. 2016-27 GAUDER, San, p. 2017-37-6 GAUDER, San, p. 2017-37-6 GAUDER, San, p. 2018-27 GAUDER, San, p. 2018-27 GAUDER, San, p. 2019-37-7 GAUDER, San, p. 2				
DMS, Ron, p. 1962-85 UNINE Chairs, p. 2011-18 UNINE Chairs, p. 2011-19 UNINE Chairs, p. 2011-				
DE FLOWE, Chairs, p. 2018—1. 1987-51 1987-51				
DE VIRIES, Code p. 201-13 DEVINE PAIR P. p. 193-15 DEMARY Robe p. 193-15 DEM				
DEAP Pair D. 2006				
PLEASER, No. p. 193-19 1			GÓMEZ, Carlos, of	2008-09
BLUNDING Samuels 972 1982 1984 198				
DEMPSEX_PROC. 1993-72			GÓMEZ, Luis, ss	1974-77
DEFAULA, Julin, p. 1983, 94 DENANUS, Sent, p. 1993, 94 DENANUS, Sent, p. 2011-33 DENANUS, Sent, p. 2011-33 DENANUS, Sent, p. 2011-33 DENER, Mark, p. 2011-33 DENER, Mark, p. 2011-34 DENER, Mark, p. 2011-35 DENER, Mark, p. 2011-35 DENER, Mark, p. 2011-36 DENER, Mark, p. 2011-37 DENER, Mark, p. 2				
DESHMES, Jim. p. 1993, 94 CODOREM, Nam. ft 2011-13 CODOREM, Stab. p. 2011-13 CODOREM, Stab. p. 1973-81 CODOREM, Stab. p. 2001-15 CODOREM, Stab. p. 2				
DUMANN Sout p				
DICKY, R. A. D. DOWELLAMA, Iris., Irid. 2011 GRPTL, Intol. 29 1962-64 DOBERT, Man., Irid. 2011 GRPTL, Intol. 29 1962-64 DOBERT, Chan., of				
DINCELLAND, Strain, Forf 2011 COPPT, Lohn, 29 19-25				
DOBBER D				
DOUMER Span Comment Span Comment Span Comment Span Comment	DOBBEK, Dan, of	1961		
DONOHUL Jim p				
DOZER, Frann				
DRAM, Circle 1945-15				
DELIMANIO, Tim. 1999-90 SCREEN, Lunny, c 2018-100 1915-1				
DUENTRY, Pyler, P. 2015 GREW, Jeft, p. 2016				
DUFF Part				
DUKE, Zach, p. 2018 GREISMUCR, Seth, p. 2004				
DUMANIAT Phil 2011 GROSSMAR Robbie of 2016-18 DUMAN Steen, 1949-95 GROSSMAR Robbie of 1949-95 GROSSMAR Robbie of 1949-09 1949-195 GROSSMAR Robbie of 1949-2014 1949-195 GROSSMAR Robbie of 1949-2014				
DUNK, Steve. D			CROSSMAN Robbie of	2016_18
DURRAIN Mile. 2004 1935-2003, 08 1905 190				
DURALL Mike p				
DUVAL Mile, p 2001-02 GUTH, Bucky, ss 1972 GUTH, Bucky, ss 1972 GUTH, Bucky, ss 1989-39 GUZMAN, Cristian, ss 1999-04 February 1988-39 GUZMAN, Cristian, ss 1999-04 February 1989-39 GUZMAN, Cristian, ss 1999-04 February 1989-39 GUZMAN, Cristian, ss 1999-04 February 1989-39 GUZMAN, Cristian, ss 1999-04 February 1989-04 February				
DYER, Mike, p. 1989 GUZMÁN, Cristian, ss. 1999-04				
BERIS Ton				
EDENS, Jon. p. 1991-92	DYER, Mike, p	1989	GUZMÁN, Cristian, ss	1999-04
EDENS, Jon. p. 1991-92				
EDWARDS, Dave, of				
EISENRECH Im. of 1982-84 HALE David, p 2018				
ENGLE Dave, c. 1981-85 HALFY, Justin, p. 2017-2018 HALL, Jimmie, d. 1983-86 ERICKSON, Roger, p. 1978-82 HALL, Tom, p. 1989-95 ERICKSON, Scott, p. 1990-95 ERICKSON, Scott, p. 1990-95 ESCOBAR, Eduardo, if 2012-2018 HAMP, Fee, p. 1970-71 ESCOBAR, Eduardo, if 2012-2018 HAMP, Fee, p. 1970-71 ESCOBAR, Eduardo, if 2012-2018 HAMP, Fee, p. 1970-71 EUFERM, Arank, p. 1985 EHARDY, Carroll, d. 1973-74 EUFERM, Arank, p. 1985 HARDY, Carroll, d. 1973-74 EUFERM, Arank, p. 2008 HARDY, L.J. s. 2008-10 HARDY, Serroll, d. 1988-39 EFELON, Terry, p. 1998-84 HARDES, Greg, p. 1995 EFELON, Terry, p. 1979-82 HARDY, Escordan, T. 2008-10 HARDY, Escord				
ENIS, Dietrich, p. 2017-2018 HALL, Jimmie, of 1993-85 ERICKSON Roper, p. 1978-82 HALL, Jimmie, of 1998-71 1998-71 1999-95 ERICKSON Scott, p. 1990-95 HAMM, Pete, p. 1990-85 ERICKSON Scott, p. 1990-95 HAMM, Pete, p. 1990-85 PRICKSON Scott, p. 1990-95 HAMM, Pete, p. 1990-95 PRICKSON Scott, p. 1990-95 HAMM, Pete, p. 1990-95 PRICKSON Scott, p. 1993-14 PRICKSON Scott, p. 1994-75 PRICKSON Scott, p. 1994-95 PRICKSON Scott, p. 1994				
ERICKSON, Roger, p. 1978-82 HALL, Tom, p. 1998-95 ERICKSON, Scott, p. 1990-95 ERICKSON, Scott, p. 1990-95 ERICKSON, Scott, p. 1990-95 ESCOBAR, Eduardo, if 2012-2018 ENDEAD, Avano, s. 1985 EVERLIT, Adam, s. 1985 EVERETT, Adam, s. 2008 HARDY, J.J., s. 2000 EYRE, Wille, p. 2006 EYRE, Wille, p. 2006 HARPER, Brana, c. 1988-83 HARRY, Stendan, if 2008-10 HARRES, Brendan, if 2008-10 HARRES, Grego, p. 1995 FAEDO, Lenny, s. 1980-84 HARRIS, Brendan, if 2008-10 HARRES, Grego, p. 1995 EFELTON, Terry, p. 1979-82 HARRIS, Greng, p. 1995 EFELTON, Terry, p. 1979-82 HARRIS, Brendan, if 2008-10 HARRES, Grego, p. 1995 EFERRES, Sergio, s. 1944-75 HARRIE, Wilke, p. 2003 HARTELL, Paul, p. 1979-197 FIELD, Johnny, of 2018 HARCHER, Mickey, of 1981-88 FIEL, Dan, p. 1973-74 HARKIS, Brenda, p. 1981-88 FIEL, Dan, p. 1973-74 HARKIS, Brenda, p. 1995 HARCHER, Mickey, of 1981-88 FIEL, Dan, p. 1973-74 HARKIS, Brenda, p. 1995 EFISCHER, Bill, p. 1964 HAVEL, Hal, p. 1970-71 FLORE, Groy, p. 2001-3 HARCHER, Mickey, p. 2005-01 HARCHER, Mickey, p. 1995 EVER, Dan, p. 1976-74 FLORE, Romay, p. 2001-3 HARCHER, Mickey, p. 2001-19 FLORE, Romay, p. 2001-3 HARCHER, Mickey, p. 1995 HARCHER, Mickey, p. 19				
ERICKSON Soott, p. 1990-95 HAMM, Pete, p. 1970-71 ESCOBAR, Eduardo, if 2012-2018 HAMSLE, Greg, p. 1996 ESPINOZA, Alvarro, ss. 1984-86 HAMSLE, Greg, p. 1995 ESPINOZA, Alvarro, ss. 1984-86 HAMSLE, Greg, p. 1995 ESPINOZA, Alvarro, ss. 2008 HARDY, Carroll, of 1937-74 EVERETT, Adam, ss. 2008 HARDY, Ly, Ls. s. 2010 ETRE, Willie, p. 2006 HARCER, Brian, c. 1988-33 HARDY, Ly, Ls. s. 2010 HARCER, Brian, c. 1988-33 HARDY, Ly, Ls. s. 2010 HARCER, Brian, c. 1988-33 HARDY, Ly, Ls. s. 2010 HARRES, Brendan, if 2008-10 HARRES, Greg, p. 1995 FAEDO, Lenny, ss. 1998-84 HARRISON, Roric, p. 1979-82 HART, Mike, of 1998-84 HARRISON, Roric, p. 1998-85 HARDY, Mike, p. 1993 HART, Mike, of 1998-84 HARRISON, Roric, p. 1998-85 HARDY, Mike, p. 1993-95 HART, Mike, p. 2003 HARTZELL, Paul, p. 1997-97 HELD, Johnny, of 2018 HACHER, Mickey, of 1981-83 HACHER, Mickey, of 1981-83 HACHER, Mickey, p. 2012-16 HAVENS, Brad, p. 1981-83 HACHER, Mickey, p. 2012-16 HAVENS, Brad, p. 1985-83 HATCHE, Mike, p. 1985-84 HARDY, Brad, p. 1985-84 HARDY, Brad, p. 1985-84 HARDY, Brad, p. 1985-84 HARDY, Brad, p. 1985-84 HARDY, Chris, c. 2005-07 HARDY, Brad, p. 1986-84 HARDY, Chris, c. 2005-07 HARDY, Brad, p. 2011-13 HARDY, Roric, p. 2011-14 HARDY, Roric, p. 2011-15 HARDY, Roric, p.				
SCOBAR, Eduardo, if 2012-2018 HANSELL, Greg, p 1996				
ESPINOZA, Alvaro, ss				
EUFEM, Frank, p. 985 EVERETT, Adam, ss. 2008 HARDY, L.T. ss. 2010 EYRE, Willie, p. 2006 HARPER, Brian, c. 1.988-33 HARRIS, Brendan, ff. 2008-10 HARRIS, Brendan, ff. 2008-11 HARRIS, Brendan,	ESPINOZA, Álvaro, ss	1984-86		
EVERET, Adam, ss. 2006 HARPDY, J.I., ss. 2010 FYRE, Willie, p. 2006 HARPER, Brian, c. 1888-33 F F EAEDO, Lenny, ss. 1980-84 HARRIS, Greg, p. 1995 FAEDO, Lenny, ss. 1980-84 HARRIS, Greg, p. 1995 FELTON, Terry, p. 1979-82 HART, Mike, of 1978 FELTON, Terry, p. 1979-82 HART, Mike, of 1989 FETTERS, Mike, p. 2003 HARTZELL, Paul, p. 1979 FELTERS, Mike, p. 2018 HACTER, Mickey of 1981-83 FIFE, Dan, p. 1973-74 HAWKINS, Lairoy, p. 1981-83 FIFE, Dan, p. 1973-74 HAWKINS, Lairoy, p. 1995-03 FIFE, Dan, p. 1973-74 HAWKINS, Lairoy, p. 1995-03 FISCHER, Bill, p. 1964 HEINT, Chris, c. 2005-07 FLORES, Randy, p. 2010-03 HEATON, Real, p. 1985-03 FONTEHOT, Ray, p. 2012-14 HENN, Sean, p. 2009-07 FLORES, Randy, p. 2010-188-198-86 HENPY, Ron, c. 1961, 64 FORD, Dan, of 1975-78 HERNANDEZ, Lukin, p. 2011-13 FORD, Lew, of 2003-07 HERNANDEZ, Lukin, p. 2018 FORD, Lew, of 2003-07 HERNANDEZ, Lukin, p. 2019 FORSYTHE, Eigen, in 2018 FORD, Lew, of 2003-07 HERNANDEZ, Lukin, p. 2019 FORSYTHE, Eigen, in 2018 FORD, Lew, of 2003-07 HERNANDEZ, Lukin, p. 2019 FORD, Lew, of 2004 FORD, D. 2004 FORD, Lew, of 2005-07 HERNANDEZ, Lukin, p. 2017 FORD, D. 2005-07 HERNANDEZ, Lukin, p.			HARDY, Carroll, of	1967
HARRIS, Greg, p. 1995				
HARRIS, Greg. p. 1995 FAEDO, Lenny, ss 1980-84 HARRIS, Greg. p. 1995 FELTON, Terry, p. 1979-82 HART, Mike, of 1984 FERRER, Sergio, ss 1974-75 HART, LEV, Mike, p. 1993 FETTERS, Mike, p. 2003 HARTZELL, Paul. p. 1979 FIELD, Johnny, of 2.018 HATCHER, Mickey, of 1981-83 FIER, Casey, p. 2011-16 HAVENS, Brad, p. 1981-83 FIEL, Dan, p. 1973-74 HAWKINS, Lafry, p. 1995-03 FILSON, Pete, p. 1982-86 HAYDEL, HAI, p. 1970-71 FILOR, Tony, p. 2001-03 HATON, Peal, p. 1985-03 FILSON, Pete, p. 2010-10 HERATON, Peal, p. 1986-87 FILORE, Tony, p. 2001-04 HERATON, Peal, p. 2011-13 FLORRINON, Petro, if 2012-14 HENNY, Sean, p. 2011-13 FLORRINON, Petro, if 2012-14 HENNY, Sean, p. 2009-70NTENOT, Ray, p. 1986 FORD, Dan, of 1975-78 HERNANDEZ, Liván, p. 2008-70NTENOT, Ray, p. 1963 FORD, Dan, of 2003-07 HERNANDEZ, Liván, p. 2008-70NTENOT,	EYRE, Willie, p	2006		
FAEDD_Lenny, ss. 1980-84 HARRISON, Roric, p. 1978-82 HARRISON, Roric, p. 1978-82 HARRI, Mike, p. 1984-84 HARRISON, Roric, p. 1984-84 HARRISON, Roric, p. 1984-84 HARRISON, Roric, p. 1984-85 HARRIER, Mike, p. 1984-85 HARRIER, Mike, p. 1984-85 HARRIER, Mike, p. 1981-86 HARRIER, MIKE, p. 1981-86 HAVENS, Brad, p. 1981-86 HAVENS, Brad, p. 1995-03 HISON, Pete, p. 1982-86 HAVENS, Brad, p. 1995-03 HISON, Pete, p. 1982-86 HAVENS, Brad, p. 1995-03 HARVINS, LaTony, p. 1986-87 HARVINS, LATONY, p. 1995-03 HARVINS, LATONY, p. 1995-03 HARVINS, LATONY, p. 1995-03 HARVINS, LATONY, p. 1995-03 HARVINS, LATONY, p. 1996-90				
FELTON, Terry, p. 1979-82				
FERRER, Sergio, ss. 1974-75 HARTLEY, Mike, p. 1993 1993 1994 1979 1979 1979 1970				
FETTERS, Mike, p. 2013				
FIELD, Johnny, of 2018				
FIEN, Casey, p				
FIFE, Dan, p. 193-74 HAWKINS, LaTroy, p. 1995-03 FILSON, Pete, p. 1982-86 HAYDEL, Hal, p. 1970-71 1966-100K, John, p. 2001-03 HEATON, Meal, p. 1986-84 1996-100K, John, p. 1986-84 HEINTZ, Chris, c. 2005-07 1986-84 1996-100K, John, p. 2011-13 1996-				
FILSON Pete, p. 1982-86				
FLORE, Tony, p. 2001-03 HEATON, Neal, p. 1986 FISCHER, Bill, p. 1964 HEINTZ, Chris, c. 2005-07 FLORES, Randy, p. 2010 HENDRIKS, Liam, p. 2011-13 FLORIMON, Pedro, if 2012-14 HENN, Sean, p. 2009 ONIENDR, Ray, p. 1986 HENDRIKS, Liam, p. 2018-16 FORD, Dan, of 1975-78 HERNÁNDEZ, Jackle, ss. 1961-68 FORD, Lew, of 2003-07 HERNÁNDEZ, Jackle, ss. 1961-68 FORD, Lew, of 2003-07 HERNÁNDEZ, Jackle, ss. 1961-68 FORD, Lew, of 2003-07 HERNÁNDEZ, Jackle, ss. 1962-68 HERNÁNDEZ, Jackle, ss. 1963-68 HERNÁNDEZ, Jackle, ss. 1963-68 HERNÁNDEZ, Pedro, p. 2018 HERR, Ton, 2. 2019 HESTON, Chris, p. 2011-15 HELRORIE, MERC, p. 2018 HERRORIE, Trevor, p. 2011-15 HELRORIE, MERC, p. 2018 HERRORIE, Trevor, p. 2018 HERRORIE, Trevor, p. 2018 HERRORIE, Trevor, p. 2019 HULD, Samp, d. 2014 HISLE, Larry, d. 1993-03 HOLD, Samp, d. 2014 HO	FILSON Pete n	1982-86		
*FISCHER, Bill, p. 1964 HEINTZ, Chris, c. 2005-07 FLORES, Randy, p. 2010 HENRIKS, Liam, p. 2011-13 FLORIMON, Pedro, if 2012-14 FLORIMON, Pedro, if 2012-14 FLORIMON, Ray, p. 1986 **HENRY, Kon, c. 1961, 64 FORD, Dan, p. 1975-78 HENRY, Kon, c. 1961, 64 FORD, Dan, p. 1975-78 HENRY, Kon, c. 1961, 64 FORD, Lew, of 2003-07 HERNANDEZ, Jukin, p. 2008 FORRILLES, Mike, p. 1963 HERNANDEZ, Liván, p. 2018 FORSYTHE, Logan, inf. 2018 FORSYTHE, Logan, inf. 2018 FORSYTHE, Logan, inf. 2018 FORSYON, Jerry, p. 1964-65 HERNANDEZ, Herdro, p. 2013 FORSYTHE, Logan, inf. 2018 FORSYON, Jerry, p. 1986-87 FORMELES, Mike, p. 2010 HESTON, Chris, c. 2012-15 FOR, Matt, p. 2010 HESTON, Chris, p. 2017 FRAZIER, George, p. 1986-87 HICKS, Ararn, of 2013-15 FREDERICK, Kevin 2002 HILLDBABERGER, Trevor, p. 2017 FRYER, Eric, c. 2013-15 HILL Donnie, inf. 1992 FUENTES, Brian, p. 2010 HILL, Barn, of 1989-70 FULD, Sam, of 2014 HISLE, Larry, of 1973-77 FULT, Ararn, p. 2004 HOBES, Jack, p. 1981-80 GABINO, Armando, p. 2009 GABINO, Armando, p. 2009 GARCIA, Jaine, p. 1983-90 HOLLY, Mir, p. 2011 GARAGOZZO, Keith, p. 1974 HORS, Mary, of 1985-84 HORS, Mary, of 1985-85 HORS, Mary, Sawe, 3b. 1981-90 HOLLY, Mire, p. 1977-79 GARCIA, Jaine, p. 1994 GARCIA, Jaine, p. 1994 HORS, Mary, of 1985-84 HORS, Mary, of 1985-84 HORS, Mary, of 1985-84 HORS, Mary, of 1985-84 HORS, Mary, of 1985-85 HORS, M				
FLORIMON, Pedro, if 2012-14 HENN, Sean, p. 2009				
FONTENT Ray, p. 1986				
FORD, Dan, of. 1975-78 HERNÁNDEZ, Jackie, ss. 1957-88 FORD, Lew, of. 2003-07 HERNÁNDEZ, Jackie, ss. 2008 FORNILELS, Mike, p. 1963 HERNÁNDEZ, Liván, p. 2013 FORNIELES, Mike, p. 1963 HERNÁNDEZ, Liván, p. 2013 FOSNOW, Jerry, p. 1964-65 HERRMANN, Chris, c. 2012-15 FOX, Matt, p. 2010 HESTON, Chris, p. 2017-17 FRZER, George, p. 1986-87 HICKS, Aaron, of. 2013-15 FREDERICK, Kevin 2002 HILDEMBERBER, Trevor, p. 2017-17 FRYER, Eric, c. 2013-15 HILL, Donnei, Inf. 1992 FULD, Sam, of. 2014 HISLE, Larry, of. 1973-77 FULD, Sam, of. 2014 HISLE, Larry, of. 1973-77 FULD, Sam, of. 2014 HOLK, Right, p. 1981-80 INDERBURK, Mark, of 1981, 85 HOCKIRG, Denny, ss. 1993-03 HOEV, Jim, p. 2011 HOLLINS, Dave, 3b. 1996-04 GASINO, Armando, p. 2009 HOLLINS, Dave, 3b. 1996-04<				
FORD Lew, of 2003-07 HERNÁNDEZ, Liván, p. 2008 FORNIELES, Mike, p. 1963 HERNÁNDEZ, Pedro, p. 2013 FORSYTHE, Logan, inf. 2018 HERR, fom, 2b. 1988 FOSNOW, Jerry, p. 1964-65 HERRMANN, Chris, c. 2012-15 FOX, Matt, p. 2010 HESTON, Chris, p. 2017 FRZIER, George, p. 1986-87 HICKS, Aran, of. 2013-15 FREDERICK, Kevin 2002 HILDHBERGER, Freor, p. 2017 FRYER, Etic, c. 2013-15 HILL, Donnie, inf. 1992 FUENTES, Brian, p. 2010 HILL, Bernan, of 1985-70 1993-03 HILL, Aran, of. 1993-03 HILL, Larry, of 1973-77 HILT, Arann, p. 2004 HOSES, Jack, p. 1981 FUENDERBURK, Mark, of 1981, 85 HOCKING, Denny, ss 1993-03 HODEE, Ed, p. 1994-006E, Ed, p. 1994-006E, Ed, p. 2011 GABINO, Armando, p. 2009 HOLLNS, Dave, 3b. 1996-006E, Ed, p. 2011 GAROLG, Greg, ss 1981-90 HOLLNS, Dave, 3b. 1996-006E, Ed, p. 1977-79 2041 HOLLNS, Dave, 3b. 1996-006E, Ed, p. 1997-79 2041 HOLLNS, Dave, 3b. 1996-006E, Ed, p. 1997-79 2041 HOLLNS, Dave, 3b. 1996-006E, Ed, p. 1997-79 2041 HOLLNS, Dave, 3b. 1997-79 2041 HOL	FONTENOT, Ray, p	1986		
*FORNIELES, Mike, p. 1963 HERNÁNDEZ, Pedro, p. 2013 FORSYTHE, Logan, inf. 2018 HERR, Tom, 20. 1988 FORSONOW, Jerry, p. 1964-65 HERRMANN, Chris, c. 2012-15 FOX, Matt, p. 2010 HESTON, Chris, p. 2017 FAZIER, George, p. 1986-87 HICKS, Aaron, of. 2013-15 FREDERICK, Kevin 2002 HILL, Donnie, Inf. 1992 FUNTES, Brian, p. 2010 *HILL, Herman, of. 1969-70 FULD, Sam, of. 2014 HISLE, Larry, of. 1973-77 FULTZ, Aaron, p. 2004 HOBBS, Jack, p. 1981 FUNDERBURK, Mark, of 1981, 85 FORMING, Aaron, p. 2004 HOBBS, Jack, p. 1994 FULD, Sam, of. 2014 HISLE, Larry, of. 1973-77 FULTZ, Brian, p. 2004 HOBBS, Jack, p. 1991 FUNDERBURK, Mark, of 1981, 85 FORMING, Denny, SS 1990-03 FULD, Sam, of. 2014 HOBBS, Jack, p. 1991 FUNDERBURK, Mark, of 1981, 85 FORMING, Denny, SS 1990-03 FULD, Jack, p. 1994 FULT, Jack, p. 1994 FULT, Jack, p. 1994 FULT, Jack, p. 1994 FULT, Jack, p. 1995 FULT, Jack,				
FORSYTHE_Logan, inf. 2018 HERR_Tom, 2b 1988 FOSNOW, Jerry, p. 1964-65 HERRMANN, Chris, c. 2012-15 FOX, Matt, p. 2010 HESTON, Chris, p. 2017 FRAZIER, George, p. 1986-87 HICKS, Aaron, of 2013-15 FREDERICK, Kevin. 2002 HILDEMBERGER, Freov, p. 2017— FRYER, Eric, c. 2013-15 HILL, Donnie, inf. 1992 FUENTES, Brian, p. 2010 "HILL, Harman, of 1989-70 FULD, Sam, of 2014 HISLE, Larry, of 1973-77 FULT, Aaron, p. 2004 HOBBS, Jack, p. 1981 FUENDERBURK, Mark, of 1981, 85 HOCKING, Denny, ss 1993-03 HODGE, Eig., p. 1984 HOEV, Jim, p. 2011 FUENDERBURK, Mark, of 1981, 85 HOCKING, Denny, ss 1993-03 HODGE, Jim, p. 2011 FUENDERBURK, Mark, of 1981-80 HOLLY, Jim, p. 2011 FUENDERBURK, MARK, of 1981-90 HOLLY, Jim, p. 2011 FUENDERBURK, MARK, of 1981-90 HOLLY, Jim, p. 1977-79 1977-79 2004 HOLLY, Jim, p. 2011 1977-79 1977-79 1977-79 1978-79 19				
FOSNOW, Jerry, D. 1964-65 HERRIMAIN, Chris, C. 2012-15 FOX, Matt, D. 2010 HESTON, Chris, D. 2017 FRAZIER, George, D. 1986-87 HICKS, Aaron, of. 2013-15 FREDERICK, Kevin 2002 HILDEMBERGER, Trevor, p. 2017- FRYER, Eric, C. 2013-15 HILL, Donnie, inf. 1992 FUENTS, Brian, D. 2010 "HILL, Herman, of 1969-70 FUEN, Samo, G. 2014 HISE, Larry, of 1973-77 FUEN, Aaron, D. 2004 HOBBS, Jack, D. 1981-87 FUNDERBURK, Mark, of 1981, 85 HOCKING, Denny, ss. 1993-03 HOBER, Ed. P. 1994 HOEY, Jim, D. 2011 FOR CABINO, Armando, D. 2009 HOLINS, Dave, 3b 1996 GARCIA, Jaime, D. 1981-90 HOLIN, Steve, C. 2011 GARAGOZZO, Keith, D. 1994 HORS, More, D. 1995 GARCIA, Jaime, D. 2017 *HOWE, Steve, D. 1996 GARCIA, Jaime, D. 2017 *HOWE, Steve, D. 1996 GARCIA, Jaime, D. 2017 *HOWE, Steve, D. 1985 FOR CARLES, Rich, D. 1990, 39 HORSMAN, Vince, D. 1996 FOR CARLES, Rich, D. 1990, 39 HORSMAN, Vince, D. 1985 FOR CARLES, Rich, D. 1990, 39 HORSMAN, Vince, D. 1985 FOR CARLES, Rich, D. 1996, STEVE, D. 1985 FOR CA	*FURNIELES, MIKE, p	1963		
FOX, Matt, p. 2010 HESTON, Chris, p. 2011 FRZIER, George, p. 1986-87 HICKS, Aaron, of 2013-15 FREDERICK, Kevin 2002 HILDEMBERGER, Trevor, p. 2017—FRYER, Eric, c. 2013-15 HILL, Donnie, Inf 1992 HILDEMBERGER, Trevor, p. 2010 *HILL Herman, of 1969-70 HILDEMBERGER, Trevor, p. 2010 *HILL, Herman, of 1969-70 1969-70 1979	FOOTION !	4004.05		
FRAZIER, George, p. 1986-87 HICKS, Aaron, of. 2013-15 FREDERICK, Kevin 2002 HILDEMBERGER, Freor, p. 2017— FRYER, Eric, c. 2013-15 HILL, Donnie, inf. 1992 FUENTS, Brian, p. 2010 "HILL, Herman, of. 1963-70 FULD, Sam, of. 2014 HISLE, Larry, of. 1973-77 FULT, Aaron, p. 2004 HOBBS, Jack, p. 1981 FUNDERBURK, Mark, of 1981, 85 HOCKING, Denny, ss. 1993-03 HOF, III, Aaron, p. 2009 HOLV, Jeft, p. 1984 GABINO, Armando, p. 2009 HOLV, Jeft, p. 1977-79 GAFETI, Gary, 3b. 1981-90 HOLV, Jeft, p. 1977-79 GAGNE, Greg, ss. 1983-92 HOLW, Steve, c. 2011 GARGAGOZZO, Keith, p. 1994 HOR, Steve, p. 1996-84 GARCIA, Jaime, p. 2017 *HOW, Steve, p. 1985-87 **HOW, Steve, p. 1985-87 1985-87 1985-87				
REDERICK Revin 2002 HILDEMBERGER, Trevor, p. 2017-	FRAZIER, George, p	1986-87		
FRYER_ Eric, C. 2013-15 HILL_Donnie, Inf. 1992			HILDENBERGER, Trevor, p	2017—
FUENTES, Brian, p. 2010 **IIILL Herman, of 1969-70 FUEN S, Brian, p. 2014 HISLE, Larry, of 1973-77 FUITZ, Aaron, p. 2004 HOBBS, Jack, p. 1.981 FUNDERBURK, Mark, of 1981, 85 HOCKING, Denny, ss. 1993-03 HOCE, Ed, p. 1984 FUNDERBURK, Mark, of 2009 HOLLINS, Dave, 3b 1984 FUENTES, and the state of the state	FRYER, Eric, c	2013-15	HILL, Donnie, inf	1992
FULIZ, Aaron, p. 2014 HSLE, Larry, of 1973-77 FULIZ, Aaron, p. 2004 HBBB, Jack, p. 1981 FUNDERBURK, Mark, of 1981, 85 HOCKING, Denny, ss. 1993-03 HOUSE, Ed, p. 1984 GBB, Jack, p. 2011 FUNDERBURK, Mark, of 1981, 95 HOCKING, Denny, ss. 1993-03 HOUSE, Ed, p. 1984 JBB, JBB, p. 2011 HOLLINS, Dave, 3b. 1996 GAFTI, Gary, 3b. 1981-90 HOLLINS, Dave, 3b. 1996 GAFTI, Gary, 3b. 1981-90 HOLLY, Left, p. 1977-79 GANG, Greg, ss. 1983-92 HOLM, Steve, c. 2011 GANG, Core, St. 1985-94 HOLT, Jim, of 1986-74 GARGOZZO, Keith, p. 1994 HOLT, Jim, of 1986-74 GARGOZZO, Keith, p. 1995 GARCIA, Jaime, p. 2017 HOWE, Steve, p. 1985	FUENTES, Brian, p	2010		
FUNDERBURK, Mark, of	FULD, Sam, of	2014		
HODE, Ed. p. 1394 GABINO, Armando, p. 2009 HOLLINS, Dave, 3b. 1996 GAETI, Gary, 3b. 1381-90 HOLLIN, Bre, c. 2011 GARNE, Greg. ss. 1983-92 HOLL, Mistev, c. 2011 GARAGOZZO, Keith, p. 1994 HOR, Min, of 1968-74 GARCES, Rich, p. 1990, 39 HORSMAN, Wince, p. 1995 GARCES, Rich, p. 2017 *HOWE. Steve, p. 1985 The control of the control	FULTZ, Aaron, p	2004		
GABINO, Armando, p. 2009 HOEY, Jim, p. 2011 GAETII, Gary, 3b. 1981-90 HOLLIN, Jeff, p. 1977-79 GAETI, Gary, 3b. 1981-90 HOLLIY, Jeff, p. 1977-79 GAONE, Greg, ss. 1983-92 HOLM, Steve, c. 2011 GARAGOZZO, Keith, p. 1994 HOLT, Jim, of. 1968-74 GARCES, Rich, p. 1990, 93 *HORSMAN, Vince, p. 1995 GARCIA, Jaime, p. 2017 *HOWE, Steve, p. 1985	FUNDERBURK, Mark, of	1981, 85		
GABINO, Armando, p. 2009 HOLLINS, Dave, 3b. 1.996 GAETII, Gary, 3b. 1981-90 HOLLY, Jeff, p. 1.977-79 GANC, Greg, ss. 1983-92 HOLM, Steve, c. 2011 GARGOZZO, Keith, p. 1994 HOLT, Jim, d. 1968-74 GARCIA, Jaime, p. 1990, 33 *HOWE, Steve, p. 1995 GARCIA, Jaime, p. 2017 *HOWE, Steve, p. 1985				
HOLLY, Jeff, p. 1977-79 GAETTI, Gary, 3b 1981-90 HOLLY, Jeff, p. 1977-79 GAETTI, Gary, 3b 1981-90 HOLM, Steve, c 2011 GARGAGOZTO, Keith, p 1984-74 HOLT, Jim, of 1984-74 HORSMAN, Vince, p 1995 GARCIA, Jaime, p 2017 HOWE, Steve, p 1985				
GARCIA Jimp. 1901-90 HOLM, Steve, c 2011				
GROUR, (sigs. 5)	GAETTI, Gary, 3b	1981-90		
GARCIA S, Rich, p. 1995 GARCIA, Jaime, p. 2017 HORSMAN, Vince, p. 1995 GARCIA, Jaime, p. 2017	GAGNE, Greg, SS	1983-92		
GARCIA, Jaime, p. 1930, 3 **HOWE, Steve, p. 1985 GARCIA, Jaime, p. 2017 **109E, Steve, p. 1985	GARAGUZZU, Keitn, p	1994		
GARUIA, Jaille, D	CARCÍA Jaime n	1990, 93	*HOWE, Steve, p	1985
	GARDNER Billy 2h	1961	HRBEK, Kent, 1b	1981-94

HISTORY/RECORD

TWINS ALL-TIME ROSTER

PLAYER HUBER, Justin, 1b	SEASONS
IBER, Justin, 1bIDSON, Orlando, 2b	
GHES, Dusty, p	
GHES, Jim, p	1974_77
GHES, Luke, if	
GHES, Phil, p	2014-18
IMBER, Philip, p	2008-09
JNDLEY, Randy, c	
JNTER, Torii, of	1997-2007, 15
SKEY, Butch, of	2000
IGRAM, Riccardo, of	1995
QUIERDO, Hank, c	
DICON Desert	1070.00
CKSON, Darrell, p CKSON, Darrin, of	19/8-82
CKSON, Mike, p	2002
CKSON, Ron, 1b	1070_91
CKSON, Roy Lee, p	1984
COBS, Lamar, of	1961
MES, Chuck, p	2011
VIS, Kevin, p	
ISEN, Marcus, c	
PSEN, Kevin, p	2015-16
IÉNEZ, Houston, ss	1983-84
INSON, Adam, p	2001, 03
HNSON, Dave, p	1977-78
INSON, Kris, p	2014
HNSON, Randy, of	
HNSON, Tom, p HNSTON, Greg, of	1000 01
IES, Garrett, 1b-of	2007
VES, Garrett, 10-01	1999_05
VES, Todd, p	2001
IGE, Félix, p	2017
RGENSEN, Ryan, c	2008
RGENSEN, Terry, 3b	1989, 92-93
AT, Jim, p	1961-73
LLER, Ron, p	
ELLY, Pat, of	1967-68
LLY, Roberto, of	1996-97
LLY. Tom. 1b	1975
PLER, Max, of	2015—
PPEL, Bobby, p	
LTY, Bobby, of	2001-03
LLEBREW, Harmon, 1b	1961-74
DALL, Jerry, 2b LEY, Tyler, p	
VEY, Matt, p	2010
IUNEN, Mike, p	1000, 02
TZLER, Brandon, p	2016-17
PER, Bob, p	1992
WITTER, Tom, p	1985
LINE, Ron, p.	
NGENBECK, Scott, p	1995-96
LIPPSTEIN, Johnny, p	1964-66
LIPPSTEIN, Johnny, p IOBLAUCH, Chuck, 2b	1964-66
LIPPSTEIN, Johnny, p OBLAUCH, Chuck, 2b MATSU, Erik, of.	
JPPSTEIN, Johnny, p DBLAUCH, Chuck, 2b MATSU, Erik, of DSMAN, Jerry, p	
LIPPSTEIN, Johnny, p	
JPPSTEIN, Johnny, p. DBLAUCH, Chuck, 2b. MATSU, Erik, of. DSMAN, Jerry, p. RECKY, Bobby, p. SCO, Andy, of	
LIPPSTEIN, Johnny, p. BALLICH, Chuck, 2b. MATSU, Erik, of. OSMAN, Jerry, p. RECKY, Bobby, p. SCO, Andy, of. SKIE, Corey, 3b.	1964-66 1991-97 2012 1979-81 2006 1965-67 1998-04
LIPPSTEIN, Iohnny, p	
JPPSTEIN, Johnny, p. DIBLAUCH, Chuck, 2b. MATSU, Erik, of SSMAN, Jerry, p. RECKY, Bobby, p. SCO, Andy, of SKIE, Corey, 3b. STRO, Frank, of ARLICK, Jack, p.	
LIPPSTEIN, Johnny, p. BOBLAUCH, Chuck, 2b. MATSU, Erik, of. SMAN, Jerry, p. RECKY, Bobby, p. SCO, Andy, of. SKIE, Corey, 3b. STRO, Frank, of. RALICK, Jack, p. LUGER, Bill, p.	1964-66 1991-97 2012 1979-81 2008 1965-67 1984-65, 67-69 1961-63
JPESTEIN, Johnny, p. DBLAUCH, Chuck, 2b. MATSU, Erik, of. SSMAN, Jerry, p. SSMAN, Jerry, p. SCO, Andy, of. SUE, Corey, 3b. STRO, Frank, of. RALICK, Jack, p. JEGER, Bill, p. SEI, Jason, of.	1964-66 1991-97 2012 1979-81 2008 1965-67 1984-65, 67-69 1961-63
JPPSTEIN, Johnny, p. BIALICH, Chuck, 2b. MATSU, Erik, of. SSMAN, Jerry, p. SCO, Andy, of. SKIE, Corey, 3b. STRO, Frank, of. AULICK, Jack, p. JEGER, Bill, p. SEL, Jason, of. TZ, Rusty, of.	1964-66 1991-97 2012 1979-81 2008 1965-67 1988-04 1964-65, 67-69 1961-05 1992 2004-11, 14
JPPSTEIN, Johnny, p. BRIAUCH, Chuck, 2b. MATSU, Erik, of. SSMAN, Jerry, p. SCO, Andy, of SKIE, Corey, 3b. STRO, Frank, of, ARLICK, Jack, p. JEGER, BIII, p. JEGER, BIII, p.	1964-66 1991-97 2012 1979-81 2008 1965-67 1988-04 1964-65, 67-69 1961-05 1992 2004-11, 14
JPESTEIN, Johnny, p. BIRLAUCH, Chuck, 2b. MATSU, Erik, of. SSMAN, Jerry, p. SCO, Andy, of. SCO, Andy, of. SKIE Corey, 3b. STRO, Frank, of. ALLICK, Jack, p. LEGER, Bill, p. BEL, Jason, of. TYZ, Rusty, of. JSICK, Craig, 1b.	1964-66 1991-99 2012 1979-81 2006 1965-67 1988-06 1964-65, 67-66 1961-62 1991-63 1997-75
JIPPSTEIN, Johnny, p. DBLAUCH, Chuck, 2b MATSU, Erik, of. DSMAN, Jerry, p. RECKY, Bobby, p. SCO, Andy, of. SSUE, Corey, 3b STRO, Frank, of. RALICK, Jack, p. JUEGER, Bill, p. BEL, Jason, of. JUSICK, Craig, 1b. MARRE, Ryan, of.	1964-66 1991-93 2012 1979-81 2006 1965-67 1988-06 1961-63 1961-63 1998-06 1998-07 2004-11, 14 1983 1973-75
LIPPSTEIN, Johnny, p. OBBLAUCH, Chuck, 2b. MATSU, Erik, of. OSMAN, Jerry, p. RECKY, Bobby, p. SCO, Andy, of. SKIE, Corey, 3b. STRO, Frank, of. RALICK, Jack, p. UEGER, Bill, p. BEL, Jason, of. NTZ, Rusty, of. USICK, Craig, 1b. MARRE, Ryan, of. MB, David, if.	1964-66 1991-39 2012 1979-81 2008 1965-61 1984-65, 67-65 1981-62 1992 2004-11, 14 1983 1973-75
LIPPSTEIN, Johnny, p. OBLAUCH, Chuck, 2b. MATSU, Erik, of. OSMAN, Jerry, p. RECKY, Bobby, p. SCO, Andy, of. SKIE, Corey, 3b. STRO, Frank, of. RALICK, Jack, p. LUEGER, Bill, p. BEL, Jason, of. NTZ, Rusty, of. USICK, Craig, 1b. MARRE, Ryan, of. MB, David, if. MB, Mike, 3b.	1964-66 1991-93 2012 1979-81 2006 1965-67 1984-65, 67-65 1961-62 1993-2004-11, 14 1973-75 2014-12 2018 2006-2006 2006-2006 2006-2006 2006-2006 2006-2006 2006-2006 2006-2006 2006-2006 2006-2006 2006-2006 2006-2006 2006-2006
LIPPSTEIN, Johnny, p. 0 DBLAUCH, Chuck, 2b. MAISU, Erik, of. OSMAN, Jerry, p RECKY, Bobby, p. SCO, Andy, of SSIR, Corey, 3b. SSIR, Corey, 3b. SSIR, Corey, 3b. SSIR, D. SSIR,	1964-66 11991-97 2012 1979-81 2008 1965-67 1988-04 1964-65,67-69 1961-63 1993 2004-11,14 1983 11973-79
LIPPSTEIN, Johnny, p. DOBLAUCH, Chuck, 2b MATSU, Erik, of. OSMAN, Jerry, p. RECKY, Bobby, p. SCO, Andy, of. SKIE, Corey, 3b. STRO, Frank, of. RALLOK, Jack, p. UEGER, Bill, p. BEL, Jason, of. NTZ, Rusty, of. USICK, Craig, 1b. WARRE, Ryan, of. MB, David, if. MB, Mike, 3b. UDREAUX, Ken, of. KIKIN, Gene, 1b.	1964-66 1991-97 2012 1979-81 2008 1965-67 1988-04 1964-65, 67-69 1991-05 2004-11, 14 1973-79 2018 2019 2019 2019 2019 2019 2019 2019 2019
INK, Joe, p. LUPPSTEIN, Johnny, p. LUPSTEIN, Johnny, p. LUPSTEIN, Johnny, Johnson, John	1964-66 1991-97 2012 1979-81 2008 1965-67 1986-66 1961-63 1992 2004-11, 14 1983 1973-79 2018 2008 1979-80 1979-80
LIPPSTEIN, Johnny, p. OBBLAUCH, Chuck, 2b. MATSU, Erik, of. OSMAN, Jerry, p. RECKY, Bobby, p. SCO, Andy, of. SKIE, Corey, 3b. STRO, Frank, of. RALICK, Jack, p. LUEGER, Bill, p. BEL, Jason, of. MTY, Rusty, of. USICK, Craig, 1b. MARRE, Ryan, of. MB, David, if. MB, Mike, 3b. NDREAUX, Ken, of. RKIN, Gene, 1b.	1964-66 1991-97 2012 1979-81 2008 1965-67 1988-04 1964-65, 67-69 1961-05 1979-81 2008 1973-79 2018 2002 2008 1979-80 1977-80
LIPPSTEIN, Johnny, p. OBLAUCH, Chuck, 2b. MATSU, Erik, of. OSMAN, Jerry, p. RECKY, Bobby, p. SCO, Andy, of. SKIE, Corey, 3b. STRO, Frank, of. RALICK, Jack, p. LUEGER, Bill, p. BEL, Jason, of. NTZ, Rusty, of. USICK, Craig, 1b. MARRE, Ryan, of. MB, David, if. MB, Mike, 3b. NDREAUX, Ken, of. RKIN, Gene, lb. ROCHE, Dave, p. SHAM, Gene, lb. ROCHE, Dave, p.	1964-66 1991-97 2012 1979-81 2008 1965-67 1998-67 1998-67 1998-79 1961-63 1998-79 2004-11, 14 1973-79 2018 2002 2008 1979-88 1987-33 1977-89
LIPPSTEIN, Johnny, p. DOBLAUCH, Chuck, 2b. MATSU, Erik, of. DOSMAN, Jerry, p. RECKY, Bobby, p. SCO, Andy, of . SKIE, Corey, 3b. STRO, Frank, of . RALICK, Jack, p. UEGER, Bill, p. BEL, Jason, of. MYTZ, Rusty, of. USICK, Craig, 1b. MARRE, Ryan, of. MB, David, if. MB, Mike, 3b. DOREAUX, Ken, of. SKIN, Gene, 1b. ROCHE, Dave, p. SHER, Fred, p. HHAM, Bill, p.	1964-66 1991-7 2012 1991-81 2008 1965-67 1998-08 1964-65, 67-69 1961-08 1979-80 2004-11, 14 1983 1973-79 2018 2002 2008 1979-80 1979-80 1987-33
JIPPSTEIN, Johnny, p. DBLAUCH, Chuck, 2b MATSU, Erik, of. DSMAN, Jerry, p. ERCKY, Bobby, p. SCO, Andy, of. SKME, Corey, 3b STRO, Frank, of. RALICK, Jack, p. JUEGER, Bill, p. BEL, Jason, of. NTZ, Rusty, of MARRE, Ryan, of. MB, David, if. MB, Mike, 3b. JOREAUX, Ken, of RKIN, Gene, l. JORCHUX, Ken, of RKIN, Gene, l. JORCHUX, Ken, of RKIN, Gene, l. JORCHUX, Ken, of RKIN, Gene, l. JORCHUM, SER, D. JOR	1964-66 1991-97 2012 1979-81 2008 1965-67 1988-04 1964-65, 67-69 1991-92 2004-11, 14 1973-79 2018 2009 1979-80 1987-93 1979-80 1987-93 1979-80 1987-93
JPESTEIN, Johnny, p. BIRLAUCH, Chuck, 2b. MATSU, Erik, of. SSMAN, Jerry, p. SSMAN, Jerry, p. SCO, Andy, of. SKIE Corey, 3b. STRO, Frank, of. ARLICK, Jack, p. LEGER, Bill, p. BEL, Jason, of. TYZ, Rusty, of. JSICK, Craig, 1b. AARRE, Ryan, of. AB, David, if. AB, David, if. AB, Mike, 3b. UDREAUX, Ken, of. MER, St. LOCHE, Dave, p. HAM, Chris, of. DIMER, Fren, p. HAM, Bill, p. HAM, Bill, p. HAM, Bill, p.	1964-66 1991-97 2012 1979-81 2080 1965-67 1986-66 1961-63 1962-67 1979-81 2004-11, 14 1983 1973-79 2018 2000 2008 1979-80 1987-83 1973-99 1987-93 1987-93 1987-93 1987-93
JPPSTEIN, Johnny, p. JBLAUCH, Chuck, 2b. ARTSU, Erik, of. JSMAN, Jerry, p. SCO, Andy, of. SKIE, Corey, 3b. STRO, Frank, of. ALICK, Jack, p. LEGER, Bill, p. SEL, Jason, of. TZ, Rusty, of. JTZ, Rusty, of. JSICK, Craig, lb. JARRE, Ryan, of. JB, David, if. JB, Mike, 3b. DPEADX, Ken, of. KIKN, Gene, lb. OOHE, Dave, p. HER, Fred, p. HAM, Bill, p.	1964-66 1991-97 2012 1979-81 2008 1965-67 1998-67 1998-67 1998-79 2004-11, 14 1933-79 2018 2008 1979-88 1987-93 1987-93 1988 1995-01 1988

PLAYER LEE, Derek, of	SEASON
LEE, Don, p	1961-6
LEIUS, Scott, 3b	1990-9
*LEMON, Jim, of	1961-6
LEPCIO, Ted, 3b	
LEWIS, Jim, p LIGHT, Pat, p	198
LINCOLN, Mike, p	
LIRIANO, Francisco, p	2005-1
LIRIANO, Nelson, 2b	199
*LIS, Joe, 1b	1973-7
LITTELL, Zack, p	2018 —
LITTLE, Jeff, p	198
LOHSE, Kyle, p LOMBARDOZZI, Steve, 2b	1005.0
LOOK, Bruce, c	196
*LOWRY, Dwight, c	
LUEBBER, Steve, p	1971-72, 7
LUNDSTEDT, Tom, c	
LYNN, Lance, p	201
LYSANDER, Rick, p	1983-8
M	
MAAS, Kevin, 1b	100
MACHADO, Alejandro, if	200
MACK, Shane, of	1990-9
MACKANIN, Pete, 2b	1980-8
MACRI, Matt. if	200
MAGILL, Matt, p	2018 –
MAHAY, Ron, p	
MAKSUDIAN, Mike, c-1b	1992-9
MALONEY, Matt, p	201
MANNING, Jim, p	
MANRIQUE, Fred, 2b	199
MANSHIP, Jeff, p	2009-1
MANUEL, Charlie, of	1969-7
*MARANDA, Georges, p	
MARSHALL, Mike, p	
*MARTIN, Billy, 2b	
*MARTÍNEZ, Orlando "Marty", ss	196
MARTINEZ, Tippy, p	198
MARTIS, Shairon, p	201
MASON, Mike, p	
MASTROIANNI, Darin, of	2012-14 1
MAUER, Joe, c-1b	2004-1
MAXWELL, Jason, 2b	2000-0
MAY, Trevor, p	2014—
MAYS, Joe, p	
McCABE, Joe, c McCARTY, Dave, 1b-of	
McCRACKEN, Quinton, of	
*McDEVITT, Danny, p	196
McDONALD, Darnell, of	200
McKAY, Dave, 3b	
MEARES, Pat, ss	
MEIER, Dave, of	
MELVILLE, Tim, p	
MENDOZA, Minnie, 3b	
MERCADO, Orlando, c	198
MERCED, Orlando, 1b-of	199
MERRIMAN, Brett, p	1993-9
MERRITT, Jim, p	1963-6
MEYER, Alex, p	2015-1
MIENTKIEWICZ, Doug, 1b	1998-0
MIJARES, José, p	2008-1
MILBOURNE, Larry, 2b	
MILCHIN, Mike, p	199
*MILLER, Bob, p	
MILLER, Corky, cMILLER, Damian, c	200
MILLER, Jason, p	
MILLER, Travis, p	1996-0
MILONE, Tommy, p	2014-1
MILTON, Eric, p	1998-0
*MINCHER, Don, 1b	
MITCHELL, Bobby, of MITTERWALD, George, c	
MOELLER, Chad, c	
MOHR, Dustan, of	
MOLITOR, Paul, dh-1b	
MONROE, Craig, of	200
*MONZON, Dan, 2b	
*MOORE, Ray, p	
MORALES, José G., c	
	21
	THE RESIDENCE OF THE PARTY OF T

TWINS ALL-TIME ROSTER

PLAYER	SEASONS	PLAYER	SEASONS
MORALES, Kendrys, dh-1b	2014	PINTO, Josmil, c	
MORGAN, Mike, p		PITTARO, Chris, 2b	
MORILLO, Juan, p MORNEAU, Justin, 1b		PLEIS, Bill, p PLOUFFE, Trevor, if	
MORRIS, Danny, p		POEPPING, Mike, of	
MORRIS, Jack, p	1991	POLANCO, Jorge, if	
MORRIS, Warren, if		PONSON, Sidney, p	
MORRISON, Logan, 1b/dh		PORTUGAL, Mark, p	
MOSES, John, of		*POST, Wally, of POWELL, Hosken, of	
MOTA, Danny, p MOTTER, Taylor, inf		POWELL, Hosken, or	
MOYA, Gabriel, p		*POWER, Vic, 1b	
MULHOLLAND, Terry, p		PRESLEY, Alex, of	2013
MULVEY, Kevin, p	2009	PRESSLY, Ryan, p	2013-18
MUÑOZ, Oscar, p		PRIDIE, Jason, of	2008
MUNOZ, Pedro, of		PRIETO, Álex, if PRINCE, Tom, c	2003-04
MURPHY, John Ryan, c MYERS, Greg, c		*PUCKETT, Kirby, of	
micho, diog, o		PULIDO, Carlos, p	1994 03
N Section 1		PUNTO, Nick, if	2004-10
NAKAMURA, Micheal, p	2003	PUTNAM, Pat, 1b	1984
NARAGON, Hal, c			
NASH, Cotton, 1b			
NATHAN, Joe, p		*QUILICI, Frank, 2b	
NAULTY, Dan, p		QUINLAN, Tom, 3b	
NEASON, Mel, p		QUINONES, Luis, if	1992
NESHEK, Pat, p		R	
NETTLES, Graig, of		RAABE, Brian, 2b	1905.06
NETTLES, Jim, of	1970-72	RABE, Josh, of	
NEVIN, Phil, dh	2006	RADKE, Brad, p	
NEWMAN, AI, if		RADLOSKY, Rob, p	1999
*NIEKRO, Joe, p NIEMANN, Randy, p		RAMIREZ, Neil, p	
NIESON, Chuck, p		RAMÍREZ, Wilkin, of	
NIETO, Tom, c		RAMOS, Pedro, p RAMOS, Wilson, c	
NISHIOKA, Tsuyoshi, if	2011-12	RANDALL, Bob, 2b	
NIXON, Otis, of		RATH, Gary, p	
*NIXON, Russ, c	1966-67	RATLIFF, Paul, c	1963, 70-71
NOLASCO, Ricky, p		RAUCH, Jon, p	
NORTON, Tom, p NORWOOD, Willie, of		RAWLEY, Shane, p	
NOSSEK, Joe, of		REARDON, Jeff, p	
NUÑEZ, Eduardo, if		REBOULET, Jeff, if	
		REDMAN, Mark, p	
		REDMOND, Mike, c	
OCHOA, Alex, of		REED, Addison, p	
O'CONNOR, Jack, p		REED, Darren, of	
O'ROURKE, Ryan, p		REED, Jeff, c	
ODORIZZI, Jake, p OELKERS, Bryan, p		REED, Rick, p REESE, Rich, 1b	
OFFERMAN, Jose, if		RENICK, Rick, 3b	
OJEDA, Augie, if		REPKO, Jason, of	
OLIVA, Tony, of		RESTOVICH, Michael, of	2002-04
OLIVERAS, Francisco, p		REVERE, Ben, of	
OLIVEROS, Lester, p		REYES, Dennys, p	
OLSON, Greg, c		RINCÓN, Juan, p RITCHIE, Todd, p	
OLSON, Gregg, p		RIVAS, Luis, 2b	
OROSCO, Jesse, p		RIVERA, Bombo, of	
ORTIZ, David, 1b	1997-02	RIVERA, René, c	
ORTIZ, Junior, c		ROA, Joe, p	
ORTIZ, Ramón, p	2007	ROBERTSON, Rich, p	
P		ROBERTSON, Tyler, p ROBINSON, Shane, of	
	1000	RODNEY, Fernando, p	
PACELLA, John, p PAGLIARULO, Mike, 3b		RODRIGUEZ, Frankie, p	
*PALMQUIST, Ed, p		RODRÍGUEZ, José, p	
PARK, Byung Ho, 1b-dh		RODRÍGUEZ, Luis, if	2005-07
PARKS, Derek, c		RODRIGUEZ, Vic, 3b	
PARMELEE, Chris, 1b-of PARRA, José, p	2011-14	ROENICKE, Josh, p	
PARRA, José, p	1995-96	ROGERS, Kenny, p	
PASCUAL, Camilo, p		ROGGENBURK, Garry, p	
PASHNICK, Larry, p* PASTORE, Frank, p		*ROLAND, Jim, p	
PAVANO, Carl, p		ROLLINS, Rich, 3b	1961-68
PAZIK, Mike, p		ROMERO, Fernando, p	
PELFREY, Mike, p	2013-15	ROMERO, J.C., p	
PERDOMO, Luis, p	2012	ROOF, Phil, c	
PERKINS, Dan, p		ROSARIO, Edule, of	
PERIOZZO Sam 2h		*ROSEBORO, John, c	
PERLOZZO, Sam, 2b PERRANOSKI, Ron, p		RUCINSKI, Drew, p	
PERRY, Jim, p		RUIZ, Randy, 1b	2008
PERZANOWSKI, Stan, p	1978	RYAN, Jason, p	
PETTIBONE, Jay, p	1983	RYAN, Michael, of	2002-05
PETIT, Gregorio, inf		5	
PIERZYNSKI, A.J., c		*SADOWSKI, Ted, p	1001.00
PINO, Yohan, p		SADOWSNI, IEU, P	1361-62

TWINS ALL-TIME ROSTER

PLAYER	SEASON	PLAYER	SEASONS
SALAS, Mark, c	1985-87		1965-72
SAMPSON, Benj, p		TROMBLEY, Mike, p	1992-99, 2002
SÁNCHEZ, Alejandro "Alex", of			
SANDERS, Ken, p			
SANFORD, Mo, p		*TUTTLE RILL of	
SANTANA, Danny, if-of			
SANTANA, Ervin, p	2015-18		
SANTANA, Johan, p			
SANTIAGO, Hector, p		*UHLAENDER, Ted, of	1965-69
SAVAGE, Jack, p SCARCE, Mac, p		ULLGER, Scott, 1b	
SCHAFER, Jordan, of		٧	
SCHAFER, Logan, of			
SCHATZEDER, Dan, p			
*SCHROLL, AI, p	1961	VALUIVIELOU, JUSE, SS VALENCIA Danny if	
SCHROM, Ken, p SCHUELER, Ron, p	1983-85		1997-99, 2002
SCHULLSTROM, Erik, p			
SEARS, Todd, 1b			2014-18
SERAFINI, Dan, p			2018 —
SERUM, Gary, p			
SEVCIK, John, c			
SHAVE, Jon, 3b SHELLENBACK, Jim, p			1961-67
SHIELDS, Steve, p			1980-81
SHIFFLETT, Garland "Duck", p		VIOLA, Frank, p	
SIEBLER, Dwight, p	1963-67	Was a second	
SIERRA, Ruben, of		W	
SILVA, Carlos, p			
SINGER, Bill, p SLAMA, Anthony, p			2011-12
SLEGERS, Aaron, p			
SLOWEY, Kevin, p			1983-84
SMALLEY, Roy, ss		WALTERS, P.J. p	2012-13
SMITH, Mike, p		*WALTON, Danny, of	
SMITH, Ray, c SMITH, Roy, p		WARD, Gary, of	
SMITHSON, Mike, p		WARDLE Curt n	1983-04
SMILEY, John, p		WASHINGTON, Ron, ss	
SNYDER, Jim, 2b			
SODERHOLM, Eric, 3b			
SOFIELD, Rick, of			
SORRENTO, Paul, 1b SPAN. Denard. of			
SPEIER, Chris, ss			
STAHOVIAK, Scott, 1b			
STANFIELD, Kevin, p	1979		1989-92
STANGE, Lee, p		WHEELER, Jason, p	
STAUFFER, Tim, p		*WHISENANI, Pete, of	
ST. CLAIRE, Randy, p STEINBACH, Terry, c	1997_99	WHITE Rondell of	2006-07
STENHOUSE, Mike, of			
STEPHEN, Buzz, p		WILEY, Mark, p	
STEVENS, Dave, p	1994-97		1977-82
STEWART, Kohl, p	2018—		2017
STEWART, Shannon, ofSTIGMAN, Dick, p		*WILLIAWS Don n	
STOBBS, Chuck, p	1961	WILLIAMS, Glenn, 3b	
STRAKER, Les, p	1987-88		1970-71
STRICKLAND, Jim, p	1971-73	WILLINGHAM, Josh, of	2012-14
SULLIVAN, Frank, p		WILLIS, Carl, p	1991-95
SUTTON, John, p			
SUZUKI, Kurt, c SWARZAK, Anthony, p			
SWINDELL, Greg, p			1993-94
		WOLFE, Larry, 3b	
TAPANI, Kevin, p	1989-95		1986
TEPESCH, Nick, p			
ERRELL, Jerry, ss		WORLEY, Vance, p WORTHINGTON, Al. p	
EUFEL, Tim, 2b		WYNEGAR Butch c	1984-69
EWKSBURY, Bob, p HAYER, Greg, p			1370-02
HIELBAR, Caleb, p	2013-15	Y	
THOMAS, Brad, p			1985, 90
THOMAS, Clete, of	2012-13		2008-11
THOMAS, George, of		OH CONTRACTOR	
THOME, Jim, if		Z	
THOMPSON, Aaron, p* *THOMPSON, Danny, ss			1977-80
THORMODSGARD, Paul, p		ZEPP, Bill, p	
TANT, Luis, p		^ZIMMEKMAN, Jerry, c	
IFFEE, Terry, 3b		(* — deceased.)	835 players (430 pitchers, 405 position players)
ISCHINSKI, Tom, c	1969-71		
OLBERT, Matt, if			
OLIVER, Fred, p			
ONKIN, Michael, p			
TORVE, Kelvin, 1b			

TOSONI, Rene, of

0

Junior Ortiz, 1990-91

1

Reno Bertoia, 1961 Billy Martin, 1961 Bernie Allen, 1963-64 Billy Martin, 1965-68 (Coach) Billy Martin, 1969 (Manager) Eric Soderholm, 1971-73 Rich Reese, 1973 Sergio Ferrer, 1974-75 Jerry Terrell, 1975-77 Larry Wolfe, 1978 Jesús Vega, 1980 Tim Corcoran, 1981 Ray Smith, 1982 Houston Jiménez, 1983 Álvaro Espinoza, 1984-86 John Moses, 1988-90 Jarvis Brown, 1991-92 Alex Cole, 1994-95 Otis Nixon, 1998 Jay Canizaro, 2000, 02 Jason Kubel, 2004 Luis Castillo, 2006-07 Orlando Hudson, 2010 Tsuyoshi Nishioka, 2011-12 Alex Presley, 2013 Sam Fuld, 2014 Jordan Schafer, 2014-15

2

Zoilo Versalles, 1961-67 Frank Kostro, 1968-69 Graig Nettles, 1969 Frank Crosetti, 1970-71 (Coach) Bobby Darwin, 1972-75 John Briggs, 1975 Craig Kusick, 1975 Steve Braun, 1976 Randy Bass, 1977 John Castino, 1979-84 Chris Pittaro, 1986-87 Wally Backman, 1989 Nelson Liriano, 1990 Donnie Hill, 1992 Pat Meares, 1993-98 Luis Rivas, 2000-05 Denard Span, 2008-12 Brian Dozier, 2013-18

3

Harmon Killebrew, 1961-74 *Number retired in honor of Killebrew in 1975*

4

Bob Allison, 1961-70 Steve Braun, 1971-75 Gene Mauch, 1976-80 (Manager) Mark Funderburk, 1981 Jim Eisenreich, 1982-84 Chris Speier, 1984 Steve Lombardozzi, 1985-88 Orlando Mercado, 1989 Chip Hale, 1990-95 Paul Molitor, 1996-98 Paul Molitor, 2000-01, 03 (Coach) Augie Ojeda, 2004 Paul Molitor, 2014-18 (Coach/Manager)

5

José Valdivielso, 1961 Don Mincher, 1962-66 Russ Nixon, 1967 Bob Oldis, 1968 (Coach) Leo Cardenas, 1969-70 Danny Thompson, 1970-76 Roy Smalley, 1976-82, 85-87 Ray Smith, 1983 Houston Jiménez, 1984 Jim Dwyer, 1988-90 Pedro Muñoz, 1990-95 Pat Mahomes, 1996-97 Brent Gates, 1998-99 Michael Cuddyer, 2001-11 Eduardo Escobar, 2012-18

6

Billy Consolo, 1961
Ted Lepcio, 1961
Tim Snyder, 1962
Vic Wertz, 1963
Tony Oliva, 1964-75
Tony Oliva, 1976 (Player-Coach)
Tony Oliva, 1977-78, 85-91 (Coach)
*Number retired in honor of
Oliva in 1991*

7

Lenny Green, 1961-64 Jimmie Hall, 1964-66 Frank Quilici, 1967-70 Paul Ray Powell, 1971 Jim Nettles, 1971-72 Jerry Terrell, 1973-74 Danny Walton, 1975 Dave McKay, 1975-76 Rob Wilfong, 1977-82 Larry Milbourne, 1982 Boomer Wells, 1982 Scott Ullger, 1983 Dave Meier, 1984-85 Greg Gagne, 1987-92 Denny Hocking, 1993-2003 Joe Mauer, 2004-18 *Number retired in honor of Mauer in 2019*

8

Hal Naragon, 1961 Johnny Goryl, 1963-64 Bernie Allen, 1965 Andy Kosco, 1965-66 Ron Clark, 1967-69 Paul Ratliff, 1970-71 Phil Roof, 1971-76 Glenn Adams, 1977-81 Gary Gaetti, 1982-90 David McCarty, 1993-95 Ron Coomer, 1996-2000 Quinton McCracken, 2001 Javier Valentin, 2002 Chris Gomez, 2003 Nick Punto, 2004-10 Jamey Carroll, 2012-13 Kurt Suzuki, 2014-16 Zack Granite, 2017

9

Billy Gardner, 1961 Rich Rollins, 1961-68 Charlie Manuel, 1969-72 Larry Hisle, 1973-77 Bombo Rivera, 1978-80 Mickey Hatcher, 1981-86 Gene Larkin, 1987-93 Matt Walbeck, 1995-96 Orlando Merced, 1998 A.J. Pierzynski, 1998-99 Jason Maxwell, 2000-01 Steve Liddle, 2002-12 (Coach) Rvan Doumit, 2013 Eduardo Nuñez, 2014-16 Matt Belisle, 2017 Derek Shelton, 2019 (Coach)

10

Earl Battey, 1961-67 John Roseboro, 1968 Rick Renick, 1968-72 Joe Lis, 1973-74 Pat Bourque, 1974 Jyman Bostock, 1975-77 Hosken Powell, 1978-81 Bobby Mitchell, 1982-83 Jeff Reed, 1984-86 Tom Kelly, 1987-01 (Manager) *Number retired in honor of Kelly in 2012*

11

Ron Henry, 1961 George Banks, 1962-64 Frank Kostro, 1964-65 Frank Quilici, 1965 Bernie Allen, 1966 Ted Uhlaender, 1967-69 Brant Alyea, 1970-71 Steve Brye, 1972-76 Terry "Bud" Bulling, 1977 Sal Butera, 1980-82 Rusty Kuntz, 1983 Tim Teufel, 1983-85 Al Woods, 1986 Tom Nieto, 1987-88 Greg Olson, 1989 Chuck Knoblauch, 1991-97 Jacque Jones, 1999-05 Josh Rabe, 2006-07 Jason Pridie, 2008-09 Ben Revere, 2011-12 Clete Thomas, 2013 Jason Barlett, 2014 Jorge Polanco, 2014-18

12

Bernie Allen, 1962-63 Ron Henry, 1964 Joe McCabe, 1964 César Tovar, 1965-72 Danny Walton, 1973 Eric Soderholm, 1974-75 Rich Chiles, 1977-78 Rick Sofield, 1979-81 Lenny Faedo, 1982-84 Tack Wilson, 1983 Mark Salas, 1985-87 Brian Harper, 1988-93 Matt Merullo, 1995 Chip Hale, 1996 Todd Walker, 1997-2000 Danny Ardoin, 2000 Tom Prince, 2001-03 Michael Ryan, 2004-05 Jason Tyner, 2006-07 Adam Everett, 2008 Alexi Casilla, 2010-12 Chris Herrmann, 2013-15 John Ryan Murphy, 2016 Jake Odorizzi, 2018

13

Bill Tuttle, 1961-62 Rich Reese, 1964-65 John Roseboro, 1968-69 Dick Woodson, 1972-74 Tom Lundstedt, 1975 Mike Pagliarulo, 1991-93 Todd Walker, 1996 Jerry White, 1999-2012 (Coach) Jason Kubel, 2014 Gene Glynn, 2015-18 (Coach)

Pedro Ramos, 1961 Sam Mele, 1961-67 (Manager) Danny Monzon, 1972-73

Glenn Borgmann, 1974-79 Pete Mackanin, 1980-81 Kent Hrbek, 1982-94 *Number retired in honor of Hrbek in 1995*

15

Jack Kralick, 1961-63 Bill Dailey, 1963-64 Al Worthington, 1964-68 George Mitterwald, 1969-73 Randy Hundley, 1974 Dan Ford, 1975-78 Ron Jackson, 1979-81 Tim Laudner, 1981-89 Lenny Webster, 1991-93 Ron Coomer, 1995 Dave Hollins, 1996 Darrin Jackson, 1997 Jon Shave, 1998 Cristian Guzmán, 1999-2004 Brent Abernathy, 2005 Phil Nevin, 2006 Glen Perkins, 2008-17 Jason Castro, 2018

16

Bert Cueto, 1961 Johnny Goryl, 1962 Joe Nossek, 1964 Jerry Kindall, 1964-65 Ted Uhlaender, 1966 Frank Kostro, 1967 Ron Perranoski, 1968-71 Bob Gebhard, 1971-72 Dan Fife, 1973-74 Tom Kelly, 1975 Eddie Bane, 1975 Butch Wynegar, 1976-82 Frank Viola, 1982-89 Bob Kipper, 1992 Derek Parks, 1992-94 Dan Masteller, 1995 Dan Serafini, 1996-98 Midre Cummings, 1999-2000 Doug Mientkiewicz, 2001-04 Glenn Williams, 2005 Jason Kubel, 2006-11 Josh Willingham, 2012-14 Doug Mientkiewicz, 2016 (Coach) Ehire Adrianza, 2017-18

17

Camilo Pascual, 1961-66 Jim Merritt, 1967 Joe Grzenda, 1969 Leo Cardenas, 1970-71 Dave LaRoche, 1972 Bill Hands, 1973 Bill Butler, 1974-75 Pete Redfern, 1976-82 Bryan Oelkers, 1983 Eddie Hodge, 1984 Dennis Burtt, 1985-86 Les Straker, 1987-88 Rick Aguilera, 1989 Fred Manrique, 1990 Larry Casian, 1991 Jeff Reboulet, 1992-96 Greg Swindell, 1997-98 Dustan Mohr. 2001-03 Alex Prieto, 2004 Juan Castro, 2005-06 Pat Neshek, 2006-10 Lester Oliveros, 2011-12 Kendrys Morales, 2014 Doug Bernier, 2013-15 José Berríos, 2016-18

18

Paul Giel, 1961 Danny McDevitt, 1961 Dick Stigman, 1962-65 Rich Reese, 1966 Jim Ollom, 1967 Tom Hall, 1968 Dick Woodson, 1969 Bill Rigney, 1970-72 (Manager) Eddie Bane, 1973, 76 Mike Pazik, 1975 Mark Wiley, 1975 Don Carrithers, 1977 Greg Thayer, 1978 Paul Hartzell, 1979 Greg Johnston, 1980 Ray Smith, 1981 Terry Felton, 1982 Ken Schrom, 1983-85 Alejandro Sánchez, 1986 Don Baylor, 1987 Tom Herr, 1988 Kelvin Torve, 1988 Shane Rawley, 1989 Paul Sorrento, 1991 Darren Reed, 1992 Eddie Guardado, 1993-2003, 08 Jason Bartlett, 2004-07 Matt Macri, 2008 Luis Avala, 2009 Orlando Cabrera, 2009 Jason Repko, 2010-11 Ryan Doumit, 2012 Bobby Cuellar, 2013-14 (Coach) Eddie Guardado, 2015-18 (Coach)

19

Jim Donohue, 1962 Bill "Shorty" Pleis, 1962-66 Jim Roland, 1967-68 Al Worthington, 1969 Herman Hill, 1970 Sal Campisi, 1971 Jim Strickland, 1971-73 Tom Burgmeier, 1974-77 Roger Erickson, 1978-82 John Pacella, 1982 Rick Lysander, 1983-85 Larry Pashnick, 1984 Roy Smith, 1986 Randy Niemann, 1987 Mark Portugal, 1988 Larry Casian, 1990 Scott Erickson, 1991-95 Greg Hansell, 1996 Bob Tewksbury, 1997 Mike Lincoln, 1999-00 Grant Balfour, 2001, 03-04 Mike Trombley, 2002 Mike Smith, 2006 Sidney Ponson, 2007 Howie Clark, 2008 Justin Huber, 2009 Danny Valencia, 2010-11 Darin Mastroianni, 2012-14 Kennys Vargas, 2014-17

20

Don Lee, 1961-62 Frank Sullivan, 1962-63 Lee Stange, 1963-64 Bill Bethea, 1964 John Sevcik, 1965-Russ Nixon, 1966-67 Rich Reesse, 1967-72 Ken Sanders, 1973 Vic Albury, 1973-76 Gary Serum, 1977-79 Bob Veselic, 1980 Dave Engle, 1981-85 Billy Beane, 1986-87 Mike Mason, 1988 John Christensen, 1988 Vic Rodriguez, 1989 Jack Savage, 1990 Pat Mahomes, 1992-96 Travis Miller, 1997-2002 José Rodríguez, 2002 Lew Ford, 2003-07 Matt Tolbert, 2008-11 Brian Dozier, 2012 Josh Roenicke, 2013 Chris Colabello, 2014 Eddie Rosario, 2015-18

5

Ray Moore, 1961-63 Garland "Duck" Shifflett, 1964 Bill Fischer, 1964 Gary Dotter, 1964 Bernie Allen, 1966 Walter Bond, 1967 Hank Izquierdo, 1967 Bob Miller, 1968 Tom Hall, 1969-71 Wayne Granger, 1972 Joe Decker, 1973-76 Tom Johnson, 1976-78 Jeff Holly, 1979 Terry Felton, 1979 Lenny Faedo, 1980-81 Greg Johnston, 1981 Jesús Vega, 1982 Jim Lewis, 1983 Keith Comstock, 1984 Andre David, 1984, 86 George Frazier, 1987 Doug Baker, 1988-90 Mike Trombley, 1992-99 Eric Milton, 2000-03 Henry Blanco, 2004 Bret Boone, 2005 Jason Tyner, 2005 Ruben Sierra, 2006 Matt Garza, 2006-07 Delmon Young, 2008-11 Jason Marquis, 2012 Samuel Deduno, 2012-14 Shane Robinson, 2015 Darin Mastroianni, 2016 Jason Castro, 2017 Tyler Duffey, 2018

22

Dan Dobbek, 1961 Jerry Zimmerman, 1962-68 Jerry Zimmerman, 1967 (Player-Coach) Tom Tischinski, 1969-71 Tom Norton, 1972 Craig Kusick, 1974-79 John Briggs, 1975 John Verhoeven, 1980-81 Randy Johnson, 1982 Len Whitehouse, 1983-85 Keith Atherton, 1986-88 Carmelo Castillo, 1989-91 Bill Krueger, 1992 George Tsamis, 1993 Carlos Pulido, 1994 Brad Radke, 1996-2006 Carlos Gómez, 2008-09 Danny Valencia, 2012 Matt Carson, 2012 Wilkin Ramirez, 2013 Tim Stauffer, 2015 Miguel Sanó, 2015-18

23

Jim Lemon, 1961-63 Dave Boswell, 1965-70 Ray Corbin, 1971-75 Steve Luebber, 1976

Paul Thormodsgard, 1977-79 Doug Corbett, 1980-82 Pete Filson, 1982-86 Roy Lee Jackson, 1986 Roy Smith, 1987-90 Willie Banks, 1991-93 Matt Walbeck, 1994 Greg Harris, 1995 Tom Quinlan, 1996 Todd Ritchie, 1997 Benj Sampson, 1999 Bobby Kielty, 2001-03 Shannon Stewart, 2003-06 Matthew LeCroy, 2007 Brendan Harris, 2008-10 Rene Tosoni, 2011 Chris Herrmann, 2012 Tom Brunansky, 2013-16 (Coach) Nick Tepesch, 2017 Niko Goodrum, 2017 Mitch Garver, 2018

24

Pete Whisenant, 1961 Ed Palmouist, 1961 Paul Ratliff, 1963 Joe Nossek, 1965-66 Ron Clark, 1966 Andy Kosco, 1967 Jackie Hernández, 1967-68 Darrell Brandon, 1969 Steve Barber, 1970-71 Pete Hamm, 1971 George Thomas, 1971 Glenn Borgmann, 1972 Bill Campbell, 1973-76 Willie Norwood, 1977-80 Chuck Baker, 1981 Tom Brunansky, 1982-88 Shane Mack, 1990-94 Kevin Maas, 1995 Riccardo Ingram, 1995 Greg Myers, 1996-97 Travis Baptist, 1998 Matthew LeCroy, 2000-05 Rondell White, 2006-07 Mike Lamb, 2008 Joe Crede, 2009 Trevor Plouffe, 2010-16 Jaime García, 2017 Ryan LaMarre, 2018 Logan Forsythe, 2018

25

Lamar Jacobs, 1961 Jim Roland, 1964 John Sevcik, 1965 Dwight Siebler, 1965-67 Pat Kelly, 1967-68 Bruce Look, 1968 Bill Zepp, 1969-70 Rick Dempsey, 1971-72 Mike Adams, 1972-73 Luis Gómez, 1974-77 Danny Goodwin, 1979-81 Randy Bush, 1982-93 Rich Becker, 1993-97 Alex Ochoa, 1998 Doug Mientkiewicz, 1999-2000 Joe Mays, 2001-03, 05 Alexi Casilla, 2006-09 Jim Thome, 2010-11 Erik Komatsu, 2012 Pedro Florimón, 2012-14 Byron Buxton, 2015-18

Jay Ward, 1963 Bud Bloomfield, 1964 Jerry Fosnow, 1964-65 Jim Merritt, 1965-68 Mel Nelson, 1967

Jim Holt, 1970-74 Mike Poepping, 1975 Mike Pazik, 1976 Mike Cubbage, 1976-80 Kent Hrbek, 1981 Darrell Brown, 1983-84 Frank Eufemia, 1985 Al Newman, 1987-91 J. T. Bruett, 1992-93 Brian Raabe, 1995-96 Kevin Jarvis, 1997 Javier Valentín, 1997-99 A. J. Pierzynski, 2000-03 Pat Borders, 2004 Boof Bonser, 2006-09 José G. Morales, 2010 Brian Dinkelman, 2011 Eric Fryer, 2014-15 Max Kepler, 2016-18

27

Chuck Stobbs, 1961 Gary Dotter, 1963 Rubén Gómez, 1962 Mike Fornieles, 1963 Johnny Klippstein, 1965-66 Ron Kline, 1967 Danny Morris, 1968-69 Charley Walters, 1969 Jerry Crider, 1969 Minnie Mendoza, 1970 Bucky Guth, 1972 Glenn Borgmann, 1973 Dave Johnson, 1977-78 Mike Bacsik, 1979-80 Al Williams, 1980 Brad Havens, 1981-83 Mark Brown, 1985 Mark Davidson, 1986-88 Lee Tunnell, 1989 Terry Jorgensen, 1992-93 Mike Durant, 1996 David Ortiz, 1997-2002 Justin Morneau, 2003-05 Willie Eyre, 2006 Jeff Cirillo, 2007 Matt Macri, 2008 J.J. Hardy, 2010 Steve Holm, 2011 Chris Parmelee, 2012-14 Brandon Kintzler, 2016-17 John Curtiss, 2017-18

28

Don Mincher, 1961
Pedro Ramos, 1961
Vic Power, 1962-64
Sandy Valdespino, 1965-67
Graig Nettles, 1968
Bert Blyleven, 1970-76, 85-88
Jim Shellenback, 1977
Mac Scarce, 1978
Mike Marshall, 1978-80
Al Williams, 1980-84
Chris Latham, 1998-99
Marcus Jensen, 2000
Jack Cressend, 2001-02
Jesse Crain, 2004-10
*Number retired in honor of
Blyleven in 2011*

29

Julio Becquer, 1961 Fred Lasher, 1963 Wally Post, 1963 Chuck Nieson, 1964 Mel Nelson, 1965 George Mitterwald, 1966 Rod Carew, 1967-78 *Number retired in honor of Carew in 1987* 30

Jimmie Hall, 1963-64 Jay Ward, 1964 Garry Roggenburk, 1965-66 Jim Ollom, 1966 Carroll Hardy, 1967 Hal Haydel, 1970-71 Dave Goltz, 1972-79 Fernando Arroyo, 1980-82 Paul Boris, 1982 Mike Walters, 1983-84 Steve Howe, 1985 Juan Agosto, 1986 Jeff Bittiger, 1987 Francisco Oliveras, 1989 Terry Leach, 1990-91 Gregg Olson, 1997 Mike Morgan, 1998 Brian Buchanan, 2000-02 James Baldwin, 2003 Jose Offerman, 2004 Scott Baker, 2005-12 Kevin Correia, 2013-14 James Beresford, 2016 Jeff Pickler, 2018

31

Bill Dailey, 1963 Jim Perry, 1963-72 Jim Hughes, 1974-77 Darrell Jackson, 1978-82 Ken Brett, 1979 Mike Hart, 1984 Greg Gagne, 1984-86 Dan Schatzeder, 1987 Fred Toliver, 1988-89 Scott Leius, 1990-95 Dan Naulty, 1996-98 Chad Allen, 1999-01 Rick Reed, 2001-03 J. D. Durbin, 2004 Darnell McDonald, 2007 Juan Morillo, 2009 Alex Burnett, 2010-12 Oswaldo Arcia, 2013-16 Jeff Pickler, 2017 (Coach) Lance Lynn, 2018 Tyler Austin, 2018

35

Elmer Valo. 1961 Garry Roggenburk, 1963 Jim Roland, 1966 Dean Chance, 1967-69 Dick Woodson, 1970 Steve Luebber, 1971-72 Tom Johnson, 1975 Bobby Randall, 1976-80 Gary Ward, 1980-83 John Butcher, 1984-86 Neal Heaton, 1986 Dan Gladden, 1987-91 Dave Winfield, 1993-94 LaTroy Hawkins, 1995-2003 Terry Tiffee, 2004-06 Brian Buscher, 2007-09 Ron Mahay, 2010 René Rivera, 2011 Aaron Hicks, 2013-15 Logan Schafer, 2016 Drew Rucinski, 2017 Zach Duke, 2018 Oliver Drake, 2018

33

Joe Bonikowski, 1962 Jackie Collum, 1962 Rubén Gómez, 1962 Fred Lasher, 1963 Jim "Mudcat" Grant, 1964-67 Luis Tiant, 1970

Pete Hamm 1971 Mike Pazik, 1977 Mike Marshall, 1978 Dave Edwards, 1978-80 Jack O'Connor, 1981-84 Mike Stenhouse, 1985 Frank Pastore, 1986 Sal Butera, 1987 Tom Herr, 1988 Mike Cook, 1989 Bernardo Brito, 1992-93, 95 Frankie Rodriguez, 1995-98 J. C. Romero, 1999-2005 Justin Morneau, 2006-13 Tommy Milone, 2015-16 James Rowson, 2017-18 (Coach)

34

Jim Roland, 1963
Dwight Siebler, 1964
Ron Clark, 1966
Ted Uhlaender, 1966
Pete Hamm, 1970
Jim Nettles, 1970
Ron Schueler, 1977
Jose M. Morales, 1978-80
Don Cooper, 1981-82
Kirby Puckett, 1984-95
**Number retired in honor of Puckett

35

Ted Sadowski, 1961 Joe Altobelli, 1961 Gerry Arrigo, 1963-64 Pete Cimino, 1966 Ron Keller, 1966 Graig Nettles, 1967 Stan Williams, 1970-71 Bob Gorinski, 1977 Gary Ward, 1979 Mike Kinnunen, 1980 Bob Veselic, 1981 Jay Pettibone, 1983 Pat Putnam, 1984 Tom Klawitter, 1985 Bill Latham, 1986 John Candelaria, 1990 Ron Gardenhire, 1991-2014 (Coach/Mgr.) Dillon Gee, 2017

36

Jim Kaat, 1961-73 Jeff Holly, 1977-78 Jerry Koosman, 1979-81 Jeff Little, 1982 Curt Wardle, 1984-85 Mark Portugal, 1985-87 Joe Niekro, 1987-88 Steve Shields, 1989 Kevin Tapani, 1989-95 Terry Steinbach, 1997-99 Rick Reed, 2001 Warren Morris, 2002 Joe Nathan, 2004-11 Clete Thomas, 2012 Terry Steinbach, 2013-14 (Coach) Blaine Boyer, 2015 Robbie Grossman, 2016-18

37

Tony Oliva, 1962-63 Steve Brye, 1970-71 Bill Butler, 1977 Roric Harrison, 1978 Dan Graham, 1979 Jesús Vega, 1979 Terry Felton, 1980-81 Bobby Castillo, 1982-84 Rich Yett, 1985 Ray Fontenot, 1986 Dan Schatzeder, 1988
Paul Abbott, 1990-92
Scott Stahoviak, 1993, 95-98
Adam Johnson, 2001
Kenny Rogers, 2003
Dennys Reyes, 2006-08
Ron Mahay, 2009
Ben Revere, 2010
Jim Hoey, 2011
Sean Burroughs, 2012
Mike Pelfrey, 2013-15
Juan Centeno, 2016
Juan Centeno, 2016
Jeff Smith, 2017-18 (Coach)

38

Fred Bruckbauer, 1961 Marty Martinez, 1962 Tony Oliva, 1964 Ron Keller, 1969 Rick Dempsey, 1970 Geoff Zahn, 1977-80 Ron Washington, 1981-86 Steve Carlton, 1987-88 Karl Best, 1988 Randy St. Claire, 1989 Rick Aguilera, 1990-99 Sean Bergman, 2000 Casey Blake, 2000-02 Adam Johnson, 2003 Aaron Fultz, 2004 Luis Rodríguez, 2005-07 Philip Humber, 2008-09 Luke Hughes, 2010-12 Cole De Vries, 2012-13 Logan Darnell, 2014-15 Chris Gimenez, 2017 Matt Belisle, 2018

39

Lee Stange, 1961-63 Jim Nettles, 1970 Stan Perzanowski, 1978 Brad Havens, 1981 Gary Gaetti, 1981 Ron Davis, 1982-86 George Frazier, 1986 Dwight Lowry, 1988 Mike Dyer, 1989 David West, 1991-92 Steve Dunn, 1994-95 Damian Miller, 1997 Bob Tewksbury, 1998 Chad Moeller, 2000 Juan Rincón, 2001-08 R.A. Dickey, 2009 Anthony Slama, 2010-11 P.J. Walters, 2012-13 Danny Santana, 2014-17 Adam Wilk, 2017 Trevor Hildenberger, 2017-18

40

Ed Palmquist, 1961 Bill "Shorty" Pleis, 1961 Cotton Nash, 1970 Joe Nossek, 1976 (Coach) Sam Perlozzo, 1977 John Sutton, 1978 Kevin Stanfield, 1979 Jack Hobbs, 1981 Juan Berenguer, 1987-90 Steve Bedrosian, 1991 Marty Cordova, 1995-99 John Barnes, 2000-01 Rick Anderson, 2002-14 (Coach) Butch Davis, 2015-16 (Coach) Jeff Smith, 2017 (Coach) Bartolo Colón, 2017 Gregorio Petit, 2018

4

Gary Dotter, 1961 John Sevcik, 1965 Mike Pazik, 1975 Eddie Lyons, 1976 (Coach) Karl Kuehl, 1977-82 (Coach) Tom Kelly, 1983-86 (Coach) Tom Kelly, 1986 (Manager) Jeff Reardon, 1987-89 Richard Garces, 1990, 93 Rich Yett, 1990 Dave Stevens, 1994-97 Eric Milton, 1998-99 Michael Restovich, 2002-04 Chris Heintz, 2005-07 Bobby Korecky, 2008 Drew Butera, 2010-13 Scott Ullger, 2014 (Coach) Neil Allen, 2015-17 (Coach) Garvin Alston, 2018 (Coach)

42

Gerry Arrigo, 1961
Jim Manning, 1962
Buzz Stephen, 1968
Ralph Rowe, 1972-75 (Coach)
Don McMahon, 1976-77 (Coach)
Camilo Pascual, 1978-80 (Coach)
Billy Gardner, 1981-85 (Coach/Mgr.)
Dick Such, 1985-97 (Coach)
Butch Huskey, 2000
Mike Jackson, 2002
*Number retired throughout baseball in
honor of Jackie Robinson in 1997*

43

Al Schroll, 1961
Don Williams, 1963
Cal Ermer, 1967-68 (Manager)
Art Fowler, 1969 (Coach)
Frank Quilici, 1971-75 (Coach/Mgr.)
Jerry Zimmerman, 1976-80 (Coach)
Josmil Pinto, 2013-14
Mitch Garver, 2017
Addison Reed, 2018

44

Jim Roland, 1962, 64
Vern Morgan, 1969-75 (Coach)
Ken Landreaux, 1979-80
Mickey Hatcher, 1981
Jim Lemon, 1981-84 (Coach)
Ray Miller, 1985-86 (Manager)
Rick Renick, 1987-90 (Coach)
Chili Davis, 1991-92
Jim Deshaies, 1993-94
Jerald Clark, 1995
Dick Such, 1997-2001 (Coach)
David Lamb, 2002
Rob Bowen, 2003-04
Ramón Ortiz, 2007
Ryan Jorgenson, 2008
Bobby Keppel, 2009
Randy Flores, 2010
Chuck James, 2011
Matt Maloney, 2012
Myle Gibson, 2013-18

45

Ted Sadowski, 1962 Jim Holt, 1968 Johnny Goryl, 1969, 79-80 (Coach) Bob Rodgers, 1970-74 (Coach) Lee Stange, 1975 (Coach) Johnny Goryl, 1979-81 (Coach/Mgr.) Jim Shellenback, 1983 (Coach) Wayne Terwilliger, 1986-94 Terry Muhbolland, 2004-05 Scott Ullger, 1995-2004, 06-13 (Coach) Phil Hughes, 2014-18 Taylor Motter, 2018

46

Gerry Arrigo, 1962 George Case, 1968 (Coach) Charlie Silvera, 1969 (Coach) Mary Grissom, 1970-71 (Coach) Al Worthington, 1972-73 (Coach) Johnny Podres, 1981-85 (Coach) Joe Klink, 1987 Germán González, 1988-89 Scott Erickson, 1990 Terry Crowley, 1991-98 (Coach) Bob Wells, 1999-2002 Alex Prieto, 2003 Terry Mulholland, 2004 Scott Ullger, 2004-05 (Coach) Joe Vavra, 2006-17 (Coach) Bobby Wilson, 2018 Chris Gimenez, 2018

47

Georges Maranda, 1962
Sandy Valdespino, 1965
Early Wynn, 1967-69 (Coach)
Sherry Robertson, 1970 (Coach)
Gary Wayne, 1989-90, 92
Jack Morris, 1991
Bret Merriman, 1993-94
Rich Robertson, 1995-97
Corey Koskie, 1998-2004
Francisco Liriano, 2005-12
Ricky Nolasco, 2014-16
Craig Breslow, 2017
Dietrich Enns, 2017

48

Joe McCabe, 1964
Johnny Goryl, 1968 (Coach)
Eric Soderholm, 1971
Bill Singer, 1976
Mike Smithson, 1984-87
Jim Winn, 1988
Jerry White, 1989, 95 (Coach)
Gary Wayne, 1991
Larry Casian, 1992-94
Carl Pavano, 2009-12
Lester Oliveros, 2014
Torii Hunter, 1997-07, 15

49

Bud Bloomfield, 1964 Bob Miller, 1968-69 Bill Hands, 1974 Allan Anderson, 1986-91 Luis Quinones, 1992 Mike Hartley, 1993 Dan Perkins, 1999 Kyle Lohse, 2001-06 Jason Miller, 2007 Craig Breslow, 2008-09 Jeff Manship, 2009-12 Vance Worley, 2013 Tommy Milone, 2014 Kevin Jepsen, 2015-16 Adalberto Mejia, 2016-18

50

David West, 1989-90 Matt Lawton, 1995-2001 Kevin Frederick, 2002 Jesse Orosco, 2003 Joe Beimel, 2004 Garrett Jones, 2007 José Mijares, 2008-11 Casey Fien, 2012-16 Neil Ramirez, 2016 Jason Wheeler, 2017 Chris Heston, 2017 Aaron Stegers, 2017-18 51

Cookie Lavagetto, 1961 (Manager) George Strickland, 1962 (Coach) Hal Naragon, 1963-66 (Coach) Dave Engle, 1981 Greg Booker, 1989 Carl Willis, 1991-95 Scott Watkins, 1995 Mike Milchin, 1996 Brent Brede, 1996-97 Doug Mientkiewicz, 1998 Rob Radlosky, 1999 Matt Kinney, 2000, 02 Carlos Pulido, 2003-04 Corky Miller, 2005 Julio DePaula, 2007 Brian Fuentes, 2010 Anthony Swarzak, 2009, 11-14 Alex Meyer, 2015-16 Alex Wimmers, 2016-17 Johnny Field, 2018

52

Ed Lopat, 1961 (Coach)
Ed FitzGerald, 1962-64 (Coach)
Jim Lemon, 1965-67 (Coach)
Lenny Webster, 1989-90
Mauro Gozzo, 1992
Derek Lee, 1993
Kevin Campbell, 1994-95
Scott Klingenbeck, 1995-96
Shane Bowers, 1997
Danny Mota, 2000
Tony Fiore, 2001-03
Carlos Silva, 2004-07
Brian Duensing, 2009-15
Byung Ho Park, 2016
Zack Littell, 2018

53

Floyd Baker, 1961-64 (Coach) Johnny Sain, 1965-66 (Coach) Charlie Lea, 1989 Mark Guthrie, 1989-95 Benj Sampson, 1998 Joe Mays, 1999-2000 Mike Duvall, 2001-02 Nick Blackburn, 2007-12 Gene Glynn, 2013 (Coach) Kris Johnson, 2014 Pat Light, 2016 Hector Santiago, 2017 David Hale, 2018 Kohl Stewart, 2018

54

Sam Mele, 1961 (Coach)
Gordon Maltzberger, 1962-64
(Coach)
Tim Drummond, 1989-90
Keith Garagozzo, 1994
Mo Sanford, 1995
Jason Ryan, 1999-2000
Mike Ryan, 2002-03
Phil Dumatrait, 2011
Eric Fryer, 2013
Matt Guerrier, 2004-10, 14
Erivin Santana, 2015-18

55

Clyde McCullough, 1961 (Coach) Danny Thompson, 1970 Paul Sorrento, 1989-90 Oscar Muñoz, 1995 Mark Redman, 1999-2001 Mike Fetters, 2003 Mike Redmond, 2005-09 Clay Condrey, 2010 Matt Capps, 2010-12 Chris Colabello, 2013 Neal Cotts, 2015 Taylor Rogers, 2016-18

56

Terry Jorgensen, 1989 José Parra, 1995-2016, 2014. Davidson, 1999 Brad Thomas, 2001, 03-04 Travis Bowyer, 2005 Carmen Cali, 2007 Randy Ruiz, 2008 Rob Delaney, 2010 Dusty Hughes, 2011 Caleb Thielbar, 2013-15 Tyler Duffey, 2015-17 Fermando Rodney, 2018

57

Tippy Martinez, 1988 John Smiley, 1992 Greg Brummett, 1993 Vince Horsman, 1995 Scott Aldred, 1996-97 Gary Rath, 1999 Johan Santana, 2000-07 Kyle Waldrop, 2011-12 Ryan Pressly, 2013-18

58

Bill Whitby, 1964 Chip Hale, 1989 Denny Neagle, 1991 Erik Schullstrom, 1994-95 Héctor Carrasco, 1998-2001 Todd Sears, 2002-03 Seth Greisinger, 2004 José G. Morales, 2007, 09 Clay Condrey, 2010 Scott Diamond, 2011-13 A.J. Achter, 2014-15 Fernando Abad, 2016 Andrew Albers, 2016 Justin Haley, 2017 Tim Melville, 2017 Gabriel Moya, 2017-18

59

Tom Edens, 1991-92 Mike Maksudian, 1993 Brad Radke, 1995 Erik Bennett, 1996 Travis Miller, 1996 Chris Latham, 1997 Jack Oressend, 2000-01 Todd Jones, 2001 Micheal Nakamura, 2003 Dave Gassner, 2005 Kevin Slowey, 2007-11 Esmerling Vásquez, 2012 Michael Tonkin, 2013-17 Stephen Gonsalves, 2018

60

Glen Perkins, 2006-07 Brian Bass, 2008 Sean Henn, 2009 Jon Rauch, 2009-10 Jeff Gray, 2012 Pedro Hernández, 2013 J.T. Chargois, 2016 Jake Cave, 2018 61

Tommy Watkins, 2007 Liván Hernández, 2008 Kevin Mulvey, 2009 Matt Fox, 2010 Eric Hacker, 2011 Jared Burton, 2012-14 Ryan O'Rourke, 2015-16 Tyler Kinley, 2018 Chase De Jong, 2018

66

Al Newman, 2002-05 (Coach) Joel Lepel, 2006 (Coach) Liam Hendriks, 2011-13 J.R. Graham, 2015-16 Buddy Boshers, 2016-17 Andrew Vasquez, 2018

63

Armando Gabino, 2009 Joe Benson, 2011 Andrew Albers, 2013 Yohan Pino, 2014 Rudy Hernández, 2015-18 (Coach)

64

Bill Springman, 2000 (Coach) Eric Rasmussen, 2009 (Coach) Chris Parmelee, 2011 Tyler Robertson, 2013 Shairon Martis, 2013 Aaron Thompson, 2014–15 Pat Dean, 2016 Randy Rosario, 2017 Willians Astudillo, 2018

65 Trevor May, 2014-18

66

Hector Santiago, 2016 Nik Turley, 2017 Juan Graterol, 2018

67

Luis Perdomo, 2012 Max Kepler, 2015 Alan Busenitz, 2017-18

68

Phil Roof, 2000, 11 (Coach) Matt Magill, 2018

71Joe Roa, 2004

72Pat Neshek, 2006

76

Felíx Jorge, 2017

Tony Batista, 2006 Fernando Romero, 2018

99

Logan Morrison, 2018

UKY KELUKUS

			NS IKAULS –	- 1361-60	17	
NO.	DATE	CLUB	RECEIVED	POS.	TRADED	POS.
1	6-1-61	Kansas City	Bill Tuttle	of	Reno Bertoia Paul Giel	3b
2	6-1-61	Milwaukee	Billy Martin	2b	Billy Consolo	
2	6-1-61 6-14-61	New York-AL	Danny McDevitt	p	Billy Gardner	ss 2b
4	1-30-62	Cincinnati	Jerry Zimmerman	C	Dan Dobbek	of
5	4-2-62	Cleveland	Vic Power	1b	Pedro Ramos	p
	5-29-62	Los Angeles-AL	Dick Stigman Jim Donohue	p	Don Lee	
7	8-20-62	Cleveland	Rubén Gómez	p	Jackie Collum	D n
	0 20 02	Oleveland	Nubon domoz		Georges Maranda	p p
8	5-2-63	Cleveland	Jim Perry	p.	Jack Kralick	p
9	6-11-64	Los Angeles-AL	Frank Kostro	of	Lenny Green	of
10	6-15-64	Cleveland	Jim Grant	p	Vic Power George Banks	1b 3b
10	0-13-04	Gievelaliu	Jilli Gialit		Lee Stange	p
11	10-15-64	Washington	Ken Retzer	C	Joe McCabe	
12 13	12-4-64	Cincinnati	César Tovar		Gerry Arrigo	
13	4-6-66	Boston	Russ Nixon Chuck Schilling	c 2b	Jose Calero Dick Stigman	1b
14	12-2-66	California	Dean Chance	p	Pete Cimino	<u>р</u> р
0101		obnantikon z tve	Jackie Hernandez	SS	Jimmie Hall	of
					Don Mincher	1b
15	12-3-66	Washington	Ron Kline	P	Bernie Allen	2b
16	11-28-67	Lee Angelee MI	Bob Miller		Camilo Pascual Jim Grant	p
16	11-28-07	Los Angeles-NL	Ron Perranoski	p p	Zoilo Versalles	p ss
			John Roseboro	C	Zuilo versalies	33
17	12-2-67	Pittsburgh	Bob Oliver	1b	Ron Kline	p
18	11-21-68	Cincinnati	Leo Cardenas	SS	Jim Merritt	p
19	7-4-69	Chicago-AL	Cotton Nash	1 <u>b</u>	Jerry Crider	р 3b
20 21	7-8-69 12-12-69	Seattle Cleveland	Darrell Brandon Luis Tiant	р р	Ron Clark Dean Chance	
21	12-12-03	Gievelaliu	Stan Williams	D	Bob Miller	p D
					Graig Nettles Ted Uhlaender	p 3b
					Ted Ühlaender	of
22	3-21-70	Washington	Brant Alyea	of	Joe Grzenda	p
23	10-20-70	St. Louis	Sal Campisi	n	Charley Walters Herman Hill	p of
23	10-20-70	St. Louis	Jim Kennedy	Q 22	Bob Wissler	of
24	3-29-71	Detroit	Mike Adams	ss of	Bill Zepp	D
			Art Clifford	р		
25 26	7-8-71 9-1-71	Milwaukee	Phil Roof	C	Paul Ratliff	C
26	9-1-/1	St. Louis	Dan Ford Fred Rico	p of	Stan Williams	р
27	10-22-71	Los Angeles-NL	Bob Darwin	of	Paul Powell	of
28	11-30-71	California	Dave LaRoche	D	Leo Cardenas	SS
29 30	12-3-71	Cincinnati	Wayne Granger	р	Tom Hall	p
30	4-7-72	Cincinnati	Greg Garrett	p	Pete Hamm	
31 32	10-31-72 11-29-72	New York-AL St. Louis	Dan Walton John Cumberland		Rick Dempsey Wayne Granger	C n
JL	11 23 72	Ot. Louis	Larry Hisle	of		
33	11-30-72	Philadelphia	Joe Lis	1b	César Tovar	of
			Ken Reynolds	p		
34	11 20 70	OL: NI	Ken Sanders	p	Dave LaRoche	
34	11-30-72	Chicago-NL	Joe Decker Bill Hands	p p	Dave Lakocne	p
			Bob Maneely	p D		
35	3-27-73	Detroit	Danny Fife	p	Jim Perry	р
36	3-28-73	Milwaukee	Mike Ferraro	3b	Ken Reynolds	p
37	10-27-73	Kansas City	Tom Burgmeier		Ken Gill Charlie Manuel	p
38 39	10-27-73 12-6-73	Los Angeles-NL Chicago-NL		OTC	George Mitterwald	of
40	5-4-74	New York-AL	Mike Pazik		Dick Woodson	c
41	8-19-74	Oakland	Pat Bourque	1b	Jim Holt	1b
42	10-23-74	Oakland	Dan Ford	of	Pat Bourque	1b
			Dennis Myers	p		
43 44	6-14-75 10-24-75	Milwaukee Philadelphia	John Briggs	of	Bob Darwin Sergio Ferrer	of
45	12-23-75	Los Angeles-NL	Larry Cox Bob Randall	c 2b	Danny Walton	ss of
46	6-1-76	Texas	Mike Cubbage	3b	Bert Blyleven	p
			Jim Gideon	р	Danny Thompson	SS
			Bill Singer	p		
47	12 / 70	California	Roy Smalley	SS	Dan Ford	of
47	12-4-78	Calliullia	Danny Goodwin Ron Jackson	_ c 1b		01
48	12-8-78	New York-NL	Jerry Koosman	р	Greg Field	p
					Jesse Orosco	p
49	2-3-79	California	Dave Engle	C	Rod Carew	1b
			Paul Hartzell Brad Havens	p		
			Ken Landreaux	p of		
50	2-12-79 4-2-79	Boston	Dave Coleman	of	Larry Wolfe	3b
51		Chicago-AL	John Verhoeven	p	John Sutton	

		1 1 1 1	ND IKAUCD -	1201-61		
<u>NO.</u>	DATE	CLUB	RECEIVED	POS.	TRADED	POS.
52 53	12-6-79 12-6-79	Philadelphia	Pete Mackanin Tom Chism	2b	Paul Thormodsgard Dan Graham	p 3b
54	12-8-80	Baltimore San Diego	Chuck Baker	1b	Dave Edwards	of
55	12-12-80	Seattle	Byron McLaughlin	SS P	Willie Norwood	of
56	3-30-81	Los Angeles-NL	Mickey Hatcher	of	Ken Landreaux	of
			Matt Reeves	p		
in municipal			Kelly Snider	1b		
57	8-22-81	Detroit	Tim Corcoran	1b	Ron Jackson	1b
58	8-30-81	Chicago-AL	Randy Johnson	of	Jerry Koosman	p
			Ivan Mesa	SS		
59	12-28-81	Toronto	Kevin Flannery	р 1b	Hosken Powell	of
60	1-7-82	Los Angeles-NL	Greg Wells Bobby Castillo		Scotti Madison	01 C
00	1-7-02	LUS Aligeles-IVL	Bobby Mitchell	p of	Paul Voigt	
61	4-10-82	New York-AL	Paul Boris	D	Gary Serum	<u>p</u>
	1 10 02	HOW TOTAL TIE	Ron Davis	p	Roy Smalley	SS
			Greg Gagne	SS	The state of the s	
62	5-11-82	California	Tom Brunansky	of	Doug Corbett	р
			Mike Walters	р	Rob Wilfong	2b
63	5-12-82	New York-AL	Pete Filson	p	Roger Erickson	p
			Larry Milbourne	2b	Butch Wynegar	C
	7.0.00		John Pacella		Larry Milbourne	2b
64	7-2-82	Cleveland	Larry Littleton	of	Larry Milbourne	Zb
65 66	11-1-82	Texas Toronto	Len Whitehouse Dave Baker	p	John Pacella	
67	12-10-82 1-7-83	Houston	Rick Lysander	3D	Don Cooper Bob Veselic	
68	3-25-83	Detroit	Stine Poole	p	Sal Butera	p
69	3-28-83	Los Angeles-NL	Tack Wilson	of	Ivan Mesa	C SS
70	6-21-83	Chicago-AL	Rusty Kuntz	nf	Mike Sodders	3b
71	12-5-83	Detroit	Larry Pashnick	p	Rusty Kuntz	of
72	12-7-83	Texas	John Butcher		Gary Ward	of
			Mike Smithson	p		
			Sam Sorce	C		
73	8-19-84	St. Louis	Chris Speier		Jay Pettibone	p
74	8-29-84	Seattle	Pat Putnam	1b	Carson Carroll	2b
75	12-7-84	San Diego	Floyd Chiffer	p	Ray Smith	C
76 77	1-9-85	Montreal	Mike Stenhouse		Jack O'Connor	p 1b
11	2-19-85	Chicago-AL	Roy Smalley	SS	Randy Johnson	
70	2 07 05		W 15		Ron Scheer	of of
78 79	3-27-85 8-1-85	Baltimore Cleveland	Mark Brown Bert Blyleven	P	Brad Havens	p
79	0-1-00	Gleveranu	Dert Diylevell	р	Jay Bell Curt Wardle	SS
					Jim Weaver	p of
					Richard Yett	
80	12-12-85	Boston	Charlie Mitchell	n	Mike Stenhouse	p of
81	1-7-86	Cleveland	Ramon Romero		Bryan Oelkers	p
			Roy Smith	p	Ken Schrom	p
82	1-16-86	Detroit	Chris Pittaro	2b	Dave Engle	C
			Alex Sanchez	of		
83	1-16-86	New York-NL	Billy Beane	of	Pat Crosby	of
			Joe Klink	p	Tim Teufel	2b
0.4	4 20 00		Bill Latham	р	B. 1 F1	
84	4-30-86	Chicago-AL	Juan Agosto	р	Pete Filson	p
0 E	5-20-86	Oakland	Kurt Walker Keith Atherton	P	Eric Broersma	
85 86	6-20-86	Cleveland	Neal Heaton	p	John Butcher	
00	0-20-00	Olevelanu	Kevin Trudeau	n n	Joini Dutchei	
87	8-13-86	Chicago-NL	Ray Fontenot	P	Dewayne Coleman	p
	0 10 00	Olliougo HE	George Frazier	p p	Ron Davis	p
			Julius McDougal	SS		
88	2-3-87	Montreal	Tom Nieto	С	Al Cardwood	p
			Jeff Reardon	p	Neal Heaton	p
					Yorkis Perez	p
					Jeff Reed	C
89	2-20-87	Montreal	Al Newman	2b	Mike Shade	D
90	3-31-87	San Francisco	David Blakley	p	Jose Dominguez	P
			Dan Gladden	of	Bryan Hickerson	p
01	6-6-87	New York-AL	Joe Niekro	n	Ray Velasquez	p
91	6-23-87	Philadelphia	Dan Schatzeder	р	Mark Salas Danny Clay	<u>C</u>
32	0-23-07	rilliaueipilia		þ	Tom Schwarz	р 3b
93	7-31-87	Cleveland	A	р	Jeff Perry	
94	8-31-87	Boston	Don Baylor		Enrique Rios	p p
95	2-5-88	Philadelphia		p		
96	2-5-88 2-24-88	Detroit	Doug Baker	SS	Julius McDougal	SS
97	3-24-88	Detroit	Balvino Galvez	p	Billy Beane	of
98	4-22-88	St. Louis	Tom Herr	2b	Iom Brunansky	of
99	8-28-88	Baltimore	Jim Dwyer	of	Doug Kline	D
100	10-24-88	Philadelphia	Shane Rawley	р	Eric Bullock	of
					Tom Herr	2b
101	11 2 00	0-14	Mile Cool		Tom Nieto	C
101	11-3-88	California	Mike Cook	p	Bert Blyleven	p
1001186			Paul Sorrento	1b	Kevin Trudeau	p
990			Rob Wassenaar	D		

URY RECURUS

			ND IKAULD -	- 1361-50		
NO.	DATE	CLUB	RECEIVED	POS.	TRADED	POS.
102 103	12-4-88 12-7-88	Houston New York-NL	Todd McClure Wally Backman	p 2b	Mark Portugal Jeff Bumgarner	<u>D</u>
103	12-7-00	New TOLK-INL	Mike Santiago	20 P	Steve Gasser	p p
			mine ountiage		Toby Nivens	p
104	3-20-89	New York-AL	Steve Shields	p	Balvino Galvez	p. 2b
105	3-21-89	Houston	Ramon Cedeno	of	Steve Lombardozzi	2b
106	3-26-89	Cleveland	Mica Lewis Carmelo Castillo	2b of	Keith Atherton	n
107	6-29-89	San Diego	Greg Booker	р	Fred Toliver	D D
108	7-31-89	New York-NL	Rick Aguilera	p	Loy McBride	of
			Tim Drummond	p	Frank Viola	p
			Jack Savage	P		
			Kevin Tapani David West	p		
109	8-28-89	Montreal	Alonzo Powell	of	Jim Dwyer	of
110	1-12-90	Montreal	Jim Dwyer	of	lim Davine	p
111	4-4-90	Pittsburgh	Orlando Lind	p	Mike Pomeranz	р
112	4-12-90	Texas	Junior Ortiz Fred Manrique	c 2b	Jeff Satzinger	
113	5-30-90	San Francisco	Ed Gustafson	D	Francisco Oliveras	p P
114	7-27-90	Toronto	Nelson Liriano	p 2b	John Candelaria	p
			Pedro Muñoz	of		
115	12-5-90	San Francisco	Steve Bedrosian	p	Johnny Ard	p
116	3-17-92	Pittsburgh	John Smiley	p	Jimmy Williams Midre Cummings	p of
	3-17-32	Tittabuigii			Denny Neagle	D
117	3-28-92	Cleveland	Curt Leskanic	p	Paul Sorrento	
			Oscar Muñoz	pp.		
118 119	8-31-92	Montreal	Darren Reed	of	Bill Krueger	p
120	11-18-92 12-5-92	New York-NL Philadelphia	Pat Howell Mike Hartley	of P	Darren Reed David West	of n
121	3-26-93	Colorado	Brett Merriman	PD	Rob Wassenaar	p p
					Gary Wayne	
122	8-15-93	Baltimore	Erik Schullstrom	p	Mike Pagliarulo	
123	8-28-93	San Francisco	Greg Brummett Andres Duncan	p if	Jim Deshaies	p
			Andres Dulicali Aaron Fultz	p		
124	11-24-93	Chicago-NL	Dave Stevens	р	Willie Banks	р
			Matt Walbeck	Ċ		
125	3-14-94	Montreal	Cash		Lenny Webster	С
126 127	8-31-94 6-8-95	Cleveland Cincinnati	Cash John Courtright	n	Dave Winfield Dave McCarty	dh 1b
128	7-6-95	Boston	J.J. Johnson	of	Rick Aguilera	b 10
		20000	Frank Rodriguez	р.	This is a second	
129	7-7-95	Baltimore	Kimera Bartee	of	Scott Erickson	р
130	7 21 05		Scott Klingenbeck Ron Coomer	р 3b	M1. O16-::-	
130	7-31-95	Los Angeles-NL	Greg Hansell	D D	Mark Guthrie Kevin Tapani	p p
			Chris Latham	of	neviii iapaiii	
			José Parra	Р		
131	8-26-96	Boston	Brian Looney	p	Pat Mahomes	p
132 133	8-29-96 4-8-97	Seattle Cincinnati	David Ortiz Cash	10	Dave Hollins Scott Klingenbeck	3b
134	8-14-97	Atlanta	Mark Lewis	of	Greg Colbrunn	р 1b
135	8-21-97	Seattle	Joe Mays	p	Roberto Kelly	of
			Jeromy Palki	pp		of
136 137	8-30-97 9-5-97	Milwaukee Atlanta	Michael Fieldbinder Steve Hacker	р 1b	Darrin Jackson Greg Myers	
138	12-12-97	New York-NL	Alex Ochoa	of	Rich Becker	c of
139	2-6-98	New York-AL	Brian Buchanan	of	Chuck Knoblauch	2b
			Cristian Guzmán	SS		
			Eric Milton	р		
140	7-31-98	Boston	Danny Mota John Barnes	p of	Greg Swindell	n
140	7-31-30	DOSTOIL	Matt Kinney	n Ul	Orlando Merced	p of
				p		
141	8-25-98	Chicago-NL		р 3b	Mike Morgan	p
142	11-16-98	New York-AL	Allen Butler	3b,	Dan Naulty	
143 144	12-14-98 3-31-99	Milwaukee Chicago-NL	Darrell Nicholas Cash	01	Alex Ochoa Dan Serafini	01
145	5-21-99	Chicago-NL	Kyle Lohse	D	Rick Aguilera	P.
			Jason Ryan Josh Dimmick	p	Scott Downs	p
146	8-3-99	Houston	Josh Dimmick	C	George Williams	C
147 148	12-7-99	Colorado Florida	Scott Randall	p	Chris Latham Jared Camp	of
140	12-13-99		Johan Santana Cash	р		р
149	7-16-00	Colorado	Todd Sears	1b	Butch Huskey	of
			0 1		Todd Walker Midre Cummings	
150	8-31-00	Boston	Cash Hector De Los Santos	SS	Midre Cummings	of
151 152	9-10-00 3-28-01	Boston Arizona	Lew Ford Hanley Frias	of if	Héctor Carrasco Chad Moeller	<u>p</u>
153	7-28-01	Detroit	Todd Jones	!! D	Mark Redman	<u>U</u>
154	7-30-01	New York-NL	Rick Reed		Matt Lawton	
						227

		I WIND		_ 1301_CN		300
<u>NO.</u>	DATE	CLUB	RECEIVED	POS.	TRADED	POS.
155 156	7-12-02 11-15-02	San Diego Milwaukee	Jason Bartlett Matt Yeatman	SS	Brian Buchanan Matt Kinney	of
130	11-13-02		Gerard Oakes	P P	Javier Valentin	p
157	7-16-03	Toronto	Gerard Oakes Shannon Stewart	of	Bobby Kielty	c of
			Dave Gassner	lhp		
158	8-31-03	New York-AL	Jesse Orosco	lhp	Juan Padilla	rhp
159 160	9-9-03 11-14-03	San Diego	Alex Garcia	<u>i</u> f	Todd Sears	1b
160	11-14-03	San Francisco	Joe Nathan Boof Bonser	rhp rhp	A.J. Pierzynski Cash	С
			Francisco Liriano			
161	12-3-03	Philadelphia	Carlos Silva	rhp	Eric Milton	lhp
			Nick Punto	if		
			Bobby Korecky			
162	12-15-03	San Francisco	J.T. Thomas		Dustan Mohr	of
163 164	4-21-04 7-31-04	Boston Chicago-NL	Cash Justin Jones	lhp 2b	Brad Thomas Doug Mientkiewicz	lhp 1b
165	7-11-05	Seattle	Bret Boone	2b	PTBNL	
			Cash			
166	12-2-05	Florida	Luis Castillo	2b	Travis Bowyer	rhp
167	12-9-05		MI: 0-1:11	if	Scott Tyler	rhp
168	6-15-06	Los Angeles-AL Cincinnati	Alexi Casilla Brandon Roberts		J.C. Romero	QIII
169	7-31-06	Cincinnati	Zach Ward		Juan Castro Kyle Lohse	rhp
170	8-31-06	Chicago-NL	Phil Nevin	1b/dh	Adam Harben	rhp
171	7-30-07	New York-NL	Drew Butera	C	Luis Castillo	rhp 2b
348			Dustin Martin	of		
172 173	8-15-07 11-21-07	Colorado Chicago-NL	Matt Macri	3b	Ramón Ortiz Doug Deeds	
174	11-21-07	Tampa Bay	Craig Monroe Delmon Young	of of	Matt Garza	of rhp
1/4	11 20 07	lampa bay	Brendan Harris	if	Jason Bartlett	if
			Jason Pridie	of	Eduardo Morlan	rhp
175	2-2-08	New York-NL	Carlos Gómez	of	Johan Santana	lhp
			Philip Humber	rhp		
			Kevin Mulvey Deolis Guerra	rhp rhp		
176	8-25-08	Texas	Eddie Guardado	lhp	Mark Hamburger	rhp
177	7-31-09	Oakland	Orlando Cabrera	SS	Tyler Ladendorf	if
178	8-7-09	Cleveland	Carl Pavano	rhp	PTBNL (Yohan Pino)	rhp
179	8-28-09	Arizona	Jon Rauch	rhp	Kevin Mulvey	rhp
180	11-9-09	Milwaukee	J.J. Hardy		Cash Carlos Gómez	of
181	12-10-09	Boston	PTBNL (Chris Province)	ss rhp	Boof Bonser	rhp
182	7-29-10	Washington	Matt Capps	rhp	Wilson Ramos	C
183	8-27-10	Los Angeles-AL	Brian Fuentes	lhp	PTBNL (Loek Van Mil)	rhp
184	12-9-10	Baltimore	Jim Hoey	rhp	J.J. Hardy	SS
			Brett Jacobson	rhp	Brendan Harris	if
185	12-16-10	Colorado	Paul Bargas	lhp	Brendan Harris Cash Jose Morales Billy Bullock	C
186	3-28-11	Atlanta	Scott Diamond	lhp	Billy Bullock	rhp
187	8-15-11	Detroit	Cole Nelson	lhp	Delmon Young	of
100	0.05.11	01 1 1	PTBNL (Lester Oliveros)	rhp	l' Ti	
188	8-25-11 12-6-11	Cleveland	Cash PTBNL (Daniel Turpen)	rhn	Jim Thome Kevin Slowey	
189 190	7-28-12	Colorado Chicago-AL	Eduardo Escobar	rhp if	Francisco Liriano	rhp Ihp
	, 20 12	omougo ne	Pedro Hernandez	lhp		
191	8-5-12	Boston	Jeremias Pineda	of	Danny Valencia	if
192	11-29-12	Washington	Alex Meyer	rhp	Denard Span	of
193	12-6-12	Philadelphia	Vance Worley	rhp	Ben Revere	of
194	7-31-13	Los Angeles-NL	Trevor May PTBNL (Miguel Sulbaran)	rhp Ihp	Drew Butera	r
195	8-11-13	Kansas City	Cash or PTBNL		Jamey Carroll	if
195 196	8-31-13	Pittsburgh	Alex Presley	of	Justin Morneau	if
			PTBNL (Duke Welker)	rhp		
197 198	11-19-13	Pittsburgh	Kris Johnson	lhp	Duke Welker	rhp
198	12-18-13	Atlanta Pittsburgh	Sean Gilmartin Cash	lhp	Ryan Doumit Vance Worley	rhp
200	3-25-14 4-7-14 7-24-14	New York-AL	Eduardo Nuñez	if	Miguel Sulbaran	lhp
201	7-24-14	Seattle	Eduardo Nuñez Stephen Pryor	rhp	Kendrys Morales	1b/dh
202	7-31-14	Oakland	lommy Milone	lhp	Sam Fuld	of
203	8-9-14	Los Angeles-NL	PTBNL or Cash	rhp	Kevin Correia	rhp
204 205	8-11-14 7-31-15	Kansas City Tampa Bay	Jason Adam Kevin Jepsen	rhp rhp	Josh Willingham	
200	7-31-13				Alexis Tapia Chih Wei-Hu	rhp rhp
206	8-22-15	Milwaukee	Neal Cotts	lhp	PTBNL or Cash	
207	11-10-15	Arizona	Daniel Palka	of/1b	Chris Herrmann	c/of
208	11-10-15 11-11-15	New York-AL	John Ryan Murphy	C	Aaron Hicks	of
209	5-14-16	New York-AL	Cash		J.R. Graham	rhp
210 211	6-24-16 7-28-16	Tampa Bay San Francisco	Cash Adalberto Mejía	lhp	Oswaldo Arcia Eduardo Nuñez	
212	7-28-16 8-1-16	Poeton	Pat Light	rhp	Fernando Abad	if Ihp
	8-1-16	Los Angeles-AL	Pat Light Héctor Santiago	Iha	Ricky Nolasco	rhn
213	8-1-10	LUS MIIGUIUS ML	Hector Santiago	lhp	MICKY MUIASCU	rhp

			MO INVOLO	IOOI R	UIU	
NO.	DATE	CLUB	RECEIVED	POS.	TRADED	POS.
214	12-6-17	Seattle	David Banuelos	C	International Bonus Pool Mone	
215	12-7-17	Los Angeles-AL	Jacob Pearson	of	International Bonus Pool Mone	
216	12-8-16	San Diego	Justin Haley (& PTBNL or ca	ash) rhp	Miguel Díaz	rhp rhp if/of
217	2-9-17	Pittsburgh	Cash		Pat Light	rhp
218	5-8-17	Atlanta	Kevin Chapman	rhp	Danny Santana	
219	7-23-17	Toronto	Cash		Nick Tepesch	rhp
220	7-24-17	Atlanta	Jaime García	lhp	Huascar Ynoa	rhp
			Anthony Recker	C		
			Cash			
221	7-27-17	Arizona	Gabriel Moya	lhp	John Ryan Murphy	C
222	7-30-17	New York-AL	Dietrich Enns	lhp	Jaime García	lhp
			Zack Littell	rhp		
			Cash			
223	7-31-17	Washington	Tyler Watson	lhp	Brandon Kintzler	rhp
224	2-18-18	Tampa Bay	Jake Odorizzi	rhp	Jermaine Palacios	if
225	3-16-18	New York-AL	Jake Cave	of	Luis Gil	rhp
226	5-27-18	San Diego	Janigson Villalobos	С	Phil Hughes	rhp
227	7-27-18	Arizona	Jhoan Duran	rhp	Eduardo Escobar	if
			Gabriel Maciel	of		
			Ernie De la Trinidad	of		
228	7-27-18	Houston	Jorge Alcala	rhp	Ryan Pressly	rhp
33000			Gilberto Celestino	of		
229	7-30-18	Seattle	Chase De Jong	rhp	Zach Duke	lhp
			Ryan Costello	if		
230	7-30-18	New York-AL	Tyler Austin	1b/dh	Lance Lynn	rhp
			Luis Rijo	rhp		
231	7-31-18	Los Angeles-NL	Logan Forsythe	2b	Brian Dozier	2b
		A STATE OF THE STA	Luke Raley	of		
			Devin Smeltzer	lhp		
232	8-9-18	Oakland	Dakota Chalmers	rhp	Fernando Rodney	rhp
233	1-15-19	Los Angeles-AL	Daniel Ozoria	if	John Curtiss	rhp
200		Loo / Iligo.co / IL	Dunior Ozoria		John Gartiss	

TRADES TEAM LAST TRADE 6 Baltimore 12/9/10 Jim Hoey, Brett Jacobson J.J. Hardy, Brendan Harris, 13 Boston 8/11/16 Pat Light Fernando Abad 7 Chicago 7/28/12 Eduardo Escobar, Pedro Hernandez Francisco Liriano 15 Cleveland 8/25/11 Cash Jim Thome 10 Detroit 8/15/11 Cole Nelson, Lester Oliveros Delmon Young 5 Houston 7/27/18 Jorge Alcala, Gilberto Celestino Ryan Pressly 4 Kansas City 8/11/14 Jason Adam Josh Willingham John Curtiss 16 New York 7/30/18 Tyler Austin, Luis Rijo Lance Lynn 7 Oakland 8/9/18 Dakota Chalmers Fernando Rodney 9 Seattle 7/30/18 Chase De Jong, Ryan Costello Zach Duke 4 Tampa Bay 2/18/18 Jake Odorizzi Jermaine Palacios 8 Texas 8/25/08 Eddie Guardado Mark Hamburger Nick Tepesch Nick Tepesch Nick Tepesch 11 Chicago 8/30/18 Chris Gimenez Bobby Wilson 9 Cincinnati 7/24/17 Jaime García, Anthony Recker, Cash Huascar Ynoa 11 Chicago 8/30/18 Chris Gimenez Bobby Wilson 6 Colorado 12/6/11 PTBNL (Daniel Turpen) Kevin Slowey Trays Milwaukee 8/21/15 Neal Cotts					
TRADES TEAM LAST TRADE 6 Baltimore 12/9/10 Jim Hoey, Brett Jacobson J.J. Hardy, Brendan Harris, 13 Boston 8/1/16 Pat Light Fernando Abad 7 Chicago 7/28/12 Eduardo Escobar, Pedro Hernandez Francisco Liriano 15 Cleveland 8/25/11 Cash Jim Thome 10 Detroit 8/15/11 Cole Nelson, Lester Oliveros Delmon Young 5 Houston 7/27/18 Jorge Alcala, Gilberto Celestino Ryan Pressly 4 Kansas City 8/11/14 Jason Adam Josh Willingham 13 Los Angeles 1/15/19 Daniel Ozoria John Curtiss 16 New York 7/30/18 Tyler Austin, Luis Rijo Lance Lynn 7 Oakland 8/9/18 Dakota Chalmers Fernando Rodney 9 Seattle 7/30/18 Chase De Jong, Ryan Costello Zach Duke 4 Tampa Bay 2/18/18 Jake Odorizzi Jermaine Palacios 8 Texas 8/25/08 Eddie Guardado Mark Hamburger 5 Toronto 7/23/17 Cash Nick Tepesch TRADES TEAM LAST TRADE OBTAINED TRADED Eduardo Mark Hamburger Nick Tepesch National Trade Sach Wilson 9 Cincinnati 7/24/17 Jaime García, Anthony Recker, Cash Huascar Ynoa 11 Chicago 8/30/18 Chris Gimenez Bobby Wilson 9 Cincinnati 7/31/06 Zach Ward Kyle Lohse 6 Colorado 12/6/11 PTBNL (Daniel Turpen) Kevin Slowey . Travis Bowyer, Scott Tyler 11 Los Angeles 7/31/18 Logan Forsythe, Luke Raley, Devin Smeltzer PTBNL				LAST TRADE WITH	
6 Baltimore 12/9/10 Jim Hoey, Brett Jacobson J.J. Hardy, Brendan Harris, 13 Boston 8/1/16 Pat Light Fernando Abad 7 Chicago 7/28/12 Eduardo Escobar, Pedro Hernandez Francisco Liriano 15 Cleveland 8/25/11 Cash Jim Thome 10 Detroit 8/15/11 Cole Nelson, Lester Oliveros Delmon Young 5 Houston 7/27/18 Jorge Alcala, Gilberto Celestino Ryan Pressly 4 Kansas City 8/11/14 Jason Adam Josh Willingham John Curtiss 16 New York 7/30/18 Tyler Austin, Luis Rijo Lance Lynn Parando Rodney 9 Seattle 7/30/18 Dakota Chalmers Fernando Rodney 9 Seattle 7/30/18 Chase De Jong, Ryan Costello Zach Duke 4 Tampa Bay 2/18/18 Jake Odorizzi Jermaine Palacios 8 Texas 8/25/08 Eddie Guardado Mark Hamburger 5 Toronto 7/23/17 Cash Nick Tepesch Nick Tepesch Nick Tepesch 11 Chicago 8/30/18 Chris Gimenez Bobby Wilson 9 Cincinnati 7/31/06 Zach Ward Kyle Lohse 6 Colorado 12/6/11 PTBNL (Daniel Turpen) Kevin Slowey Travis Broyer, Scott Tyler 11 Los Angeles 7/31/18 Logan Forsythe, Luke Raley, Devin Smeltzer PTBNL					
13 Boston 8/1/16 Pat Light Fernando Abad 7 Chicago 7/28/12 Eduardo Escobar, Pedro Hernandez Francisco Liriano 15 Cleveland 8/25/11 Cash Jim Thome 10 Detroit 8/15/11 Cole Nelson, Lester Oliveros Delmon Young 5 Houston 7/27/18 Jorge Alcala, Gilberto Celestino Ryan Pressly 4 Kansas City 8/11/14 Jason Adam Josh Willingham 13 Los Angeles 1/15/19 Daniel Ozoria John Curtiss 16 New York 7/30/18 Tyler Austin, Luis Rijo Lance Lynn 7 Oakland 8/9/18 Dakota Chalmers Fernando Rodney 9 Seattle 7/30/18 Chase De Jong, Ryan Costello Zach Duke 4 Tampa Bay 2/18/18 Jake Odorizzi Jermaine Palacios 8 Texas 8/25/08 Eddie Guardado Mark Hamburger 5 Toronto 7/23/17 Cash Nick Tepesch NATIONAL LEAGUE TRADES TEAM LAST TRADE OBTAINED 5 Arizona 7/27/18 Jhoan Duran, Maciel Gabriel, Ernie De la Trinidad Eduardo Escobar 11 Chicago 8/30/18 Chris Gimenez Bobby Wilson 9 Cincinnati 7/31/06 Zach Ward Kyle Lohse 6 Colorado 12/6/11 PTBNL (Daniel Turpen) Kevin Slowey 11 Los Angeles 7/31/18 Logan Forsythe, Luke Raley, Devin Smeltzer Brian Dozier 9 Milwaukee 8/21/15 Neal Cotts					
7 Chicago 7/28/12 Eduardo Escobar, Pedro Hernandez Francisco Liriano 15 Cleveland 8/25/11 Cash Jim Thome 10 Detroit 8/15/11 Cole Nelson, Lester Oliveros Delmon Young 5 Houston 7/27/18 Jorge Alcala, Gilberto Celestino Ryan Pressty 4 Kansas City 8/11/14 Jason Adam Josh Willingham 13 Los Angeles 1/15/19 Daniel Ozoria John Curtiss 16 New York 7/30/18 Tyler Austin, Luis Rijo Lance Lynn 7 Oakland 8/9/18 Dakota Chalmers Fernando Rodney 9 Seattle 7/30/18 Chase De Jong, Ryan Costello Zach Duke 4 Tampa Bay 2/18/18 Jake Odorizzi Jermaine Palacios 8 Texas 8/25/08 Eddie Guardado Mark Hamburger 5 Toronto 7/23/17 Cash Nick Tepesch NATIONAL LEAGUE TRADES TEAM LAST TRADE OBTAINED 5 Arizona 7/27/18 Jhoan Duran, Maciel Gabriel, Ernie De la Trinidad Eduardo Escobar 11 Chicago 8/30/18 Chris Gimenez Bobby Wilson 9 Cincinnati 7/31/06 Zach Ward Kyle Lohse 6 Colorado 12/6/11 PTBNL (Daniel Turpen) Kevin Slowey 11 Los Angeles 7/31/18 Logan Forsythe, Luke Raley, Devin Smeltzer Brian Dozier 9 Milwaukee 8/21/15 Neal Cotts	11107				J.J. Hardy, Brendan Harris, cash
15	I THE REST OF THE PARTY OF THE				
10 Detroit 8/15/11 Cole Nelson, Lester Oliveros Delmon Young 5 Houston 7/27/18 Jorge Alcala, Gilberto Celestino Ryan Pressly 4 Kansas City 8/11/14 Jason Adam Josh Willingham 13 Los Angeles 1/15/19 Daniel Ozoria John Curtiss 16 New York 7/30/18 Tyler Austin, Luis Rijo Lance Lynn 7 Oakland 8/9/18 Dakota Chalmers Fernando Rodney 9 Seattle 7/30/18 Chase De Jong, Ryan Costello Zach Duke 4 Tampa Bay 2/18/18 Jake Odorizzi Jermaine Palacios 8 Texas 8/25/08 Eddie Guardado Mark Hamburger 5 Toronto 7/23/17 Cash Nick Tepesch NATIONAL LEAGUE TRADES TEAM LAST TRADE OBTAINED TRADE 5 Arizona 7/27/18 Jhoan Duran, Maciel Gabriel, Ernie De la Trinidad Eduardo Escobar 11 Chicago 8/30/18 Chris Gimenez Bobby Wilson 9 Cincinnati 7/31/06 Zach Ward Kyle Lohse 6 Colorado 12/6/11 PTBNL (Daniel Turpen) Kevin Slowey 11 Los Angeles 7/31/18 Logan Forsythe, Luke Raley, Devin Smeltzer Brian Dozier 9 Milwaukee 8/21/15 Neal Cotts		Chicago	7/28/12	Eduardo Escobar, Pedro Hernandez	Francisco Liriano
5 Houston 7/27/18 Jorge Alcala, Gilberto Celestino Ryan Pressly 4 Kansas City 8/11/14 Jason Adam Josh Willingham 13 Los Angeles 1/15/19 Daniel Ozoria John Curtiss 16 New York 7/30/18 Tyler Austin, Luis Rijo Lance Lynn 7 Oakland 8/9/18 Dakota Chalmers Fernando Rodney 9 Seattle 7/30/18 Chase De Jong, Ryan Costello Zach Duke 4 Tampa Bay 2/18/18 Jake Odorizzi Jermaine Palacios 8 Texas 8/25/08 Eddie Guardado Mark Hamburger 5 Toronto 7/23/17 Cash Nick Tepesch NATIONAL LEAGUE TRADES TEAM LAST TRADE OBTAINED 5 Arizona 7/27/18 Jhoan Duran, Maciel Gabriel, Ernie De la Trinidad Eduardo Escobar 5 Atlanta 7/24/17 Jaime García, Anthony Recker, Cash Huascar Ynoa 11 Chicago 8/30/18 Chris Gimenez Bobby Wilson 9 Cincinnati 7/31/06 Zach Ward Kyle Lohse 6 Colorado 12/6/11 PTBNL (Daniel Turpen) Kevin Slowey 11 Los Angeles 7/31/18 Logan Forsythe, Luke Raley, Devin Smeltzer Brian Dozier 9 Milwaukee 8/21/15 Neal Cotts		Cleveland	8/25/11		Jim Thome
4 Kansas City 8/11/14 Jason Adam Josh Willingham 13 Los Angeles 1/15/19 Daniel Ozoria John Curtiss 16 New York 7/30/18 Tyler Austin, Luis Rijo Lance Lynn 7 Oakland 8/9/18 Dakota Chalmers Fernando Rodney 9 Seattle 7/30/18 Chase De Jong, Ryan Costello Zach Duke 4 Tampa Bay 2/18/18 Jake Odorizzi Jermaine Palacios 8 Texas 8/25/08 Eddie Guardado Mark Hamburger 5 Toronto 7/23/17 Cash Nick Tepesch NATIONAL LEAGUE TRADES TEAM LAST TRADE OBTAINED 5 Arizona 7/27/18 Jhoan Duran, Maciel Gabriel, Ernie De la Trinidad Eduardo Escobar 5 Atlanta 7/24/17 Jaime García, Anthony Recker, Cash Huascar Ynoa 11 Chicago 8/30/18 Chris Gimenez Bobby Wilson 9 Cincinnati 7/31/06 Zach Ward Kyle Lohse 6 Colorado 12/6/11 PTBNL (Daniel Turpen) Kevin Slowey 11 Los Angeles 7/31/18 Logan Forsythe, Luke Raley, Devin Smeltzer Brian Dozier 9 Milwaukee 8/21/15 Neal Cotts	10	Detroit	8/15/11	Cole Nelson, Lester Oliveros	Delmon Young
13	5	Houston	7/27/18	Jorge Alcala, Gilberto Celestino	Ryan Pressly
16	4	Kansas City	8/11/14	Jason Adam	Josh Willingham
7 Oakland 8/9/18 Dakota Chalmers Fernando Rodney 9 Seattle 7/30/18 Chase De Jong, Ryan Costello Zach Duke 4 Tampa Bay 2/18/18 Jake Odorizzi Jermaine Palacios 8 Texas 8/25/08 Eddie Guardado Mark Hamburger 5 Toronto 7/23/17 Cash Nick Tepesch NATIONAL LEAGUE TRADES TEAM LAST TRADE OBTAINED TRADED 5 Arizona 7/27/18 Jhoan Duran, Maciel Gabriel, Ernie De la Trinidad Eduardo Escobar 11 Chicago 8/30/18 Chris Gimenez Bobby Wilson 9 Cincinnati 7/31/06 Zach Ward Kyle Lohse 6 Colorado 12/6/11 PTBNL (Daniel Turpen) Kevin Slowey 11 Los Angeles 7/31/18 Logan Forsythe, Luke Raley, Devin Smeltzer Brian Dozier 9 Milwaukee 8/21/15 Neal Cotts	13	Los Angeles	1/15/19	Daniel Ozoria	John Curtiss
9 Seattle 7/30/18 Chase De Jong, Ryan Costello Zach Duke 4 Tampa Bay 2/18/18 Jake Odorizzi Jermaine Palacios 8 Texas 8/25/08 Eddie Guardado Mark Hamburger 5 Toronto 7/23/17 Cash Nick Tepesch NATIONAL LEAGUE TRADES TEAM LAST TRADE OBTAINED TRADED 5 Arizona 7/27/18 Jhoan Duran, Maciel Gabriel, Ernie De la Trinidad Eduardo Escobar 5 Atlanta 7/24/17 Jaime García, Anthony Recker, Cash Huascar Ynoa 11 Chicago 8/30/18 Chris Gimenez Bobby Wilson 9 Cincinnati 7/31/06 Zach Ward Kyle Lohse 6 Colorado 12/6/11 PTBNL (Daniel Turpen) Kevin Slowey 2 Miami 12/2/05 Luis Castillo Travis Bowyer, Scott Tyler 11 Los Angeles 7/31/18 Logan Forsythe, Luke Raley, Devin Smeltzer Brian Dozier 9 Milwaukee 8/21/15 Neal Cotts	16	New York	7/30/18	Tyler Austin, Luis Rijo	Lance Lynn
4 Tampa Bay 2/18/18 Jake Odorizzi Jermaine Palacios 8 Texas 8/25/08 Eddie Guardado Mark Hamburger 5 Toronto 7/23/17 Cash Nick Tepesch NATIONAL LEAGUE TRADES TEAM LAST TRADE OBTAINED 5 Arizona 7/27/18 Jhoan Duran, Maciel Gabriel, Ernie De la Trinidad Eduardo Escobar 11 Chicago 8/30/18 Chris Gimenez Bobby Wilson 9 Cincinnati 7/31/06 Zach Ward Kyle Lohse 6 Colorado 12/6/11 PTBNL (Daniel Turpen) Kevin Slowey 2 Miami 12/2/05 Luis Castillo Travis Bowyer, Scott Tyler 11 Los Angeles 7/31/18 Logan Forsythe, Luke Raley, Devin Smeltzer Brian Dozier 9 Milwaukee 8/21/15 Neal Cotts	7	Oakland	8/9/18	Dakota Chalmers	Fernando Rodney
8 Texas 8/25/08 Eddie Guardado Mark Hamburger 5 Toronto 7/23/17 Cash Nick Tepesch NATIONAL LEAGUE TRADES TEAM LAST TRADE OBTAINED 5 Arizona 7/27/18 Jhoan Duran, Maciel Gabriel, Ernie De la Trinidad Eduardo Escobar 11 Chicago 8/30/18 Chris Gimenez Bobby Wilson 11 Chicago 8/30/18 Chris Gimenez Bobby Wilson 9 Cincinnati 7/31/06 Zach Ward Kyle Lohse 6 Colorado 12/6/11 PTBNL (Daniel Turpen) Kevin Slowey 2 Miami 12/2/05 Luis Castillo Travis Bowyer, Scott Tyler 11 Los Angeles 7/31/18 Logan Forsythe, Luke Raley, Devin Smeltzer Brian Dozier 9 Milwaukee 8/21/15 Neal Cotts	9	Seattle	7/30/18	Chase De Jong, Ryan Costello	Zach Duke
NATIONAL LEAGUE TRADES TEAM LAST TRADE OBTAINED 5 Arizona 7/27/18 Jhoan Duran, Maciel Gabriel, Ernie De la Trinidad Eduardo Escobar 11 Chicago 8/30/18 Chris Gimenez Bobby Wilson 9 Cincinnati 7/31/06 Zach Ward Kyle Lohse 6 Colorado 12/6/11 PTBNL (Daniel Turpen) Kevin Slowey 2 Miami 12/2/05 Luis Castillo Travis Bowyer, Scott Tyler 11 Los Angeles 7/31/18 Logan Forsythe, Luke Raley, Devin Smeltzer Brian Dozier 9 Milwaukee 8/21/15 Neal Cotts	4	Tampa Bay	2/18/18	Jake Odorizzi	Jermaine Palacios
NATIONAL LEAGUE TRADES TEAM LAST TRADE OBTAINED 5 Arizona 7/27/18 Jhoan Duran, Maciel Gabriel, Ernie De la Trinidad Eduardo Escobar 5 Atlanta 7/24/17 Jaime García, Anthony Recker, Cash Huascar Ynoa 11 Chicago 8/30/18 Chris Gimenez Bobby Wilson 9 Cincinnati 7/31/06 Zach Ward Kyle Lohse 6 Colorado 12/6/11 PTBNL (Daniel Turpen) Kevin Slowey 2 Miami 12/2/05 Luis Castillo Travis Bowyer, Scott Tyler 11 Los Angeles 7/31/18 Logan Forsythe, Luke Raley, Devin Smeltzer Brian Dozier 9 Milwaukee 8/21/15 Neal Cotts	8	Texas	8/25/08	Eddie Guardado	Mark Hamburger
TRADES TEAM LAST TRADE OBTAINED TRADED 5 Arizona 7/27/18 Jhoan Duran, Maciel Gabriel, Ernie De la Trinidad Eduardo Escobar 5 Atlanta 7/24/17 Jaime García, Anthony Recker, Cash Huascar Ynoa 11 Chicago 8/30/18 Chris Gimenez Bobby Wilson 9 Cincinnati 7/31/06 Zach Ward Kyle Lohse 6 Colorado 12/6/11 PTBNL (Daniel Turpen) Kevin Slowey 2 Miami 12/2/05 Luis Castillo Travis Bowyer, Scott Tyler 11 Los Angeles 7/31/18 Logan Forsythe, Luke Raley, Devin Smeltzer Brian Dozier 9 Milwaukee 8/21/15 Neal Cotts PTBNL	5	Toronto	7/23/17	Cash	Nick Tepesch
5 Arizona 7/27/18 Jhoan Duran, Maciel Gabriel, Ernie De la Trinidad Eduardo Escobar 5 Atlanta 7/24/17 Jaime García, Anthony Recker, Cash Huascar Ynoa 11 Chicago 8/30/18 Chris Gimenez Bobby Wilson 9 Cincinnati 7/31/06 Zach Ward Kyle Lohse 6 Colorado 12/6/11 PTBNL (Daniel Turpen) Kevin Slowey 2 Miami 12/2/05 Luis Castillo Travis Bowyer, Scott Tyler 11 Los Angeles 7/31/18 Logan Forsythe, Luke Raley, Devin Smeltzer Brian Dozier 9 Milwaukee 8/21/15 Neal Cotts				NATIONAL LEAGUE	
5 Atlanta 7/24/17 Jaime García, Anthony Recker, Cash Huascar Ynoa 11 Chicago 8/30/18 Chris Gimenez Bobby Wilson 9 Cincinnati 7/31/06 Zach Ward Kyle Lohse 6 Colorado 12/6/11 PTBNL (Daniel Turpen) Kevin Slowey 2 Miami 12/2/05 Luis Castillo Travis Bowyer, Scott Tyler 11 Los Angeles 7/31/18 Logan Forsythe, Luke Raley, Devin Smeltzer Brian Dozier 9 Milwaukee 8/21/15 Neal Cotts	TRADES	TEAM	LAST TRADE	OBTAINED	TRADED
11 Chicago 8/30/18 Chris Gimenez Bobby Wilson 9 Cincinnati 7/31/06 Zach Ward Kyle Lohse 6 Colorado 12/6/11 PTBNL (Daniel Turpen) Kevin Slowey 2 Miami 12/2/05 Luis Castillo Travis Bowyer, Scott Tyler 11 Los Angeles 7/31/18 Logan Forsythe, Luke Raley, Devin Smeltzer Brian Dozier 9 Milwaukee 8/21/15 Neal Cotts PTBNL	5	Arizona	7/27/18	Jhoan Duran, Maciel Gabriel, Ernie De la Trinidad	Eduardo Escobar
11 Chicago 8/30/18 Chris Gimenez Bobby Wilson 9 Cincinnati 7/31/06 Zach Ward Kyle Lohse 6 Colorado 12/6/11 PTBNL (Daniel Turpen) Kevin Slowey 2 Miami 12/2/05 Luis Castillo Travis Bowyer, Scott Tyler 11 Los Angeles 7/31/18 Logan Forsythe, Luke Raley, Devin Smeltzer Brian Dozier 9 Milwaukee 8/21/15 Neal Cotts PTBNL	5	Atlanta	7/24/17	Jaime García, Anthony Recker, Cash	Huascar Ynoa
9 Cincinnati 7/31/06 Zach Ward Kyle Lohse 6 Colorado 12/6/11 PTBNL (Daniel Turpen) Kevin Slowey 2 Miami 12/2/05 Luis Castillo Travis Bowyer, Scott Tyler 11 Los Angeles 7/31/18 Logan Forsythe, Luke Raley, Devin Smeltzer Brian Dozier 9 Milwaukee 8/21/15 Neal Cotts PTBNL	11	Chicago	8/30/18		Bobby Wilson
6 Colorado 12/6/11 PTBNL (Daniel Turpen) Kévin Slowey 2 Miami 12/2/05 Luis Castillo Travis Bowyer, Scott Tyler 11 Los Angeles 7/31/18 Logan Forsythe, Luke Raley, Devin Smeltzer Brian Dozier 9 Milwaukee 8/21/15 Neal Cotts PTBNL				Zach Ward	
2 Miami 12/2/05 Luis Castillo Travis Bowyer, Scott Tyler 11 Los Angeles 7/31/18 Logan Forsythe, Luke Raley, Devin Smeltzer Brian Dozier 9 Milwaukee 8/21/15 Neal Cotts PTBNL	6	Colorado	12/6/11	PTBNL (Daniel Turpen)	
11 Los Angeles 7/31/18 Logan Forsythe, Luke Raley, Devin Smeltzer Brian Dozier 9 Milwaukee 8/21/15 Neal Cotts PTBNL	2	Miami	12/2/05		
9 Milwaukee 8/21/15 Neal Cotts PTBNL	- 11	Los Angeles	7/31/18	Logan Forsythe, Luke Raley, Devin Smeltzer	
그렇다 뭐 보다가 하게 되었다. 그 사람들이 모시면 하게 되었다. 그리고 하네가 다른 사람들이 아이를 하게 되었다. 그리고 하는데 그렇다는데 그렇다는데 그렇다.			8/21/15		PTBNL
9 New York 2/2/08 Carlos Gómez, Phil Humber, Johan Santana	9	New York	2/2/08	Carlos Gómez, Phil Humber,	Johan Santana
Kevin Mulvey, Deolis Guerra			001 E 60000 E0		
9 Philadelphia 12/6/12 Vance Worley, Trevor May Ben Revere	9	Philadelphia	12/6/12		Ben Revere
7 Pittsburgh 2/9/17 Cash Pat Light			2/9/17		Pat Light
5 St. Louis 4/22/88 Tom Herr Tom Brunansky					
7 San Diego 5/27/18 Janigson Villalobos Phil Hughes, Cash		San Diego		Janigson Villalobos	
7 San Francisco 7/28/16 Adalberto Meiía Eduardo Nuñez					
10 Washington 7/31/17 Tyler Watson Brandon Kintzler	Company of the last of the las				

TWINS ANNUAL AWARDS

CALVIN R. GRIFFITH AWARD — MOST VALUABLE TWIN

(First Twins Owner)

	(First Initial Online)						
1961	Harmon Killebrew	1981	Doug Corbett	2001	Doug Mientkiewicz		
1962	Vic Power	1982	Gary Ward	2002	Torii Hunter		
1963	Earl Battey	1983	John Castino	2003	Shannon Stewart		
1964	Tony Oliva	1984	Kent Hrbek	2004	Johan Santana		
1965	*Zoilo Versalles	1985	Kirby Puckett		Johan Santana		
1966	Harmon Killebrew	1986	Kirby Puckett	2006	*Justin Morneau		
1967	Harmon Killebrew	1987	Jeff Reardon	2007	Torii Hunter		
1968	César Tovar	1988	Kirby Puckett	2008	Justin Morneau		
1969	*Harmon Killebrew	1989	Kirby Puckett		*Joe Mauer		
1970	Harmon Killebrew	1990	Brian Harper		Joe Mauer		
1971	Leo Cardenas	1991	Jack Morris	2011	Michael Cuddyer		
1972	Rod Carew	1992	Kirby Puckett	2012	Josh Willingham		
1973	Rod Carew	1993	Brian Harper	2013	Joe Mauer		
1974	Rod Carew	1994	Kirby Puckett	2014	Phil Hughes		
1975	Rod Carew	1995	Chuck Knoblauch	2015	Miguel Sanó		
1976	Rod Carew	1996	Chuck Knoblauch	2016	Brian Dozier		
1977	*Rod Carew	1997	Brad Radke	2017	Brian Dozier		
1978	Roy Smalley	1998	Matt Lawton	2018	Eddie Rosario		
1979	Roy Smalley	1999	Brad Radke	(* — also America	in League MVP)		
	John Castino	2000	Matt Lawton				
According to the description to	T O'L' - OL L C LL - DDW	A A					

Award voted on by the Twin Cities Chapter of the BBWAA

JOSEPH W. HAYNES AWARD — TWINS PITCHER OF THE YEAR

		(Former Twins	Executive Vice-President)		
1962	Camilo Pascual	1982	Bobby Castillo	2002	Eddie Guardado
	Bill Dailey		Ken Schrom		Johan Santana
	Al Worthington		Frank Viola		*Johan Santana
1965	Jim Grant	1985	Ron Davis	2005	Johan Santana
1966	Jim Kaat	1986	Bert Blyleven	2006	*Johan Santana
1967	Dean Chance		Frank Viola		Johan Santana
1968	Dean Chance	1988	*Frank Viola	2008	Joe Nathan
1969	Jim Perry	1989	Allan Anderson	2009	Joe Nathan
	*Jim Perry	1990	Rick Aguilera	2010	Carl Pavano
	Bert Blyleven	1991	Jack Morris		Glen Perkins
1972	Jim Kaat	1992	John Smiley	2012	Scott Diamond
1973	Bert Blyleven	1993	Rick Aguilera	2013	Glen Perkins
	Bill Campbell	1994	Kevin Tapani	2014	Phil Hughes
1975	Jim Hughes	1995	Brad Radke	2015	Kyle Gibson
	Bill Campbell	1996	Frank Rodriguez		Ervin Santana
1977	Dave Goltz		Brad Radke	2017	Ervin Santana
	Mike Marshall	1998	Mike Trombley	2018	José Berríos
1979	Jerry Koosman	1999	Brad Radke	(* — also American	League Cy Young)
1980	Doug Corbett	2000	Eric Milton		
1981	Doug Corbett		Joe Mays		

Award voted on by the Twin Cities Chapter of the BBWAA

BILL BONI AWARD — TWINS OUTSTANDING ROOKIE

(Former St. Paul Dispatch-Pioneer Press Executive Sports Editor)

1962Bernie Allen		2000
1963 Jimmie Hal	1982Kent Hrbek	2001Luis Rivas
1964*Tony Oliva	1983 Darrell Brown	2002Bobby Kielty
1965Sandy Valdespino	1984Kirby Puckett	2003Lew Ford
1966César Tovai	1985Mark Salas	2004
1967*Rod Carew	1986Steve Lombardozzi	2005Jesse Crain
1968	1987Les Straker	2006Francisco Liriano
1969George Mitterwald		2007 Matt Garza
1970 Bert Blyleven	1989Gary Wayne	2008 Denard Span
1971Steve Braun	1990Kevin Tapani	2009Jose Mijares
1972Bob Darwin	1991*Chuck Knoblauch	2010Danny Valencia
1973Jerry Terrel	1992Mike Trombley	2011Ben Revere
1974Craig Kusick	1993Pat Meares	2012Scott Diamond
1975Dan Ford	1994 Matt Walbeck	2013Caleb Thielbar
1976 Butch Wynegar	1995*Marty Cordova	2014Danny Santana
1977Paul Thormodsgard	1996Ron Coomer	2015Miguel Sanó
1978Roger Erickson	1997 None Awarded	2016Max Kepler
1979*John Castino	1998Eric Milton	2017Trevor Hildenberger
1980 Doug Corbett		2018
Award voted on by the Twin Cities Chapter of the BE	(* — also American League Rookie of the Year)	

JIM KAAT AWARD — DEFENSIVE PLAYER OF THE YEAR

(Former Twins Pitcher)				
2012	Ben Revere	2015	Eddie Rosario	2017Byron Buxton
2013	Pedro Florimon	2016	Byron Buxton	2018Max Kepler
2014	Rrian Dozier	Award voted on by the Tw	in Cities Chanter of the RRWAA	

TWINS ANNUAL AWARDS

CHARLES O. JOHNSON AWARD — MOST IMPROVED TWIN

(Former Minneapolis Star and Tribune Sports Editor)

	1000 Com. Word	2001
1963 Lee Stange	1982Gary Ward	
1964Jim Kaat	1983Mickey Hatcher	2002LaTroy Hawkins
1965	1984Frank Viola	2003Johan Santana
1966Jim Kaat	1985Ron Davis	2004Juan Rincón
1967Ted Uhlaender	1986 Gary Gaetti	2005Carlos Silva
1968Ted Uhlaender	1987 Greg Gagne	2006Michael Cuddyer
1969Rod Carew	1988Allan Anderson	2007Carlos Silva
1970	1989Brian Harper	2008 Alexi Casilla
1971	1990	2009Michael Cuddyer
1972	1991Shane Mack	2010 Delmon Young
1973Jim Holt	1992 Mark Guthrie	2011Glen Perkins
1974Glenn Borgmann	1993Larry Casian	2012 Ben Revere
1975Phil Roof	1994 Chuck Knoblauch	2013Brian Dozier
1976Lyman Bostock	1995Pedro Muñoz	2014 Eduardo Escobar
1977	1996 Rich Becker	2015Aaron Hicks
1978Roy Smalley	1997 Brad Radke	2016Brian Dozier
1979Rob Wilfong	1998Todd Walker	2017Byron Buxton
1980John Castino	1999Eric Milton	2018Kyle Gibson
1981 Sal Butera	2000 Cristian Guzmán	
Award voted on by the Twin Cities Chapter of the BBW	AA .	

SHERRY ROBERTSON AWARD — TWINS OUTSTANDING FARM SYSTEM POSITION PLAYER*

Former Twins Farm Director)

		(i di lilei	IWIIIS I AI III DII GGLOI)		
1970	Mark Wiley	1987	Mike Dyer	2004	Jason Kubel
1971	Steve Brye	1988	Pete Delkus	2005	David Winfree
1972	Tom Smithson	1989	Paul Sorrento	2006	Alexi Casilla
1973	Craig Kusick	1990	Denny Neagle	2007	Brian Buscher
1974	Butch Wynegar	1991	Pat Mahomes	2008	Ben Revere
1975	Steve Luebber		Marty Cordova		Ben Revere
1976	Dan Graham		LaTroy Hawkins		Joe Benson
	Greg Field		LaTroy Hawkins		Brian Dozier
	Steve Douglas		Javier Valentín		Oswaldo Arcia
	Steve Green		Todd Walker		Byron Buxton
	Bob Konopa		David Ortiz		Kennys Vargas
	Kent Hrbek		Doug Mientkiewicz		Max Kepler
	Jeff Reed		Michael Restovich	2016	Zack Granite
	Tim Teufel		John Barnes		Mitch Garver
	Curt Wardle		Michael Cuddyer	2018	Alex Kirilloff
	Mark Davidson		Lew Ford		
1986	Gene Larkin	2003	Joe Mauer		

JIM RANTZ AWARD — TWINS OUTSTANDING FARM SYSTEM PITCHER*

(Former Twins Director of Minor Leagues)

2002	J.D. Durbin	2008 Anthony Slama	2014José Berríos
	Jesse Crain	2009	2015José Berríos
2004	Scott Baker	2010Kyle Gibson	2016Stephen Gonsalves
2005	Francisco Liriano	2011Liam Hendriks	2017Aaron Slegers
2006	Matt Garza	2012 B.J. Hermsen	2018Lewis Thorpe
2007	Kevin Slowev	2013Andrew Albers	

^{*} the Twins presented two awards beginning in 2002 to distinguish between position players (Sherry Robertson Award) and pitchers.

DICK SIEBERT AWARD — UPPER MIDWEST PLAYER OF THE YEAR

(Former University of Minnesota Baseball Coach)

	(Former diliversity of milities da baseball doach)				
1962	Dick Stigman, MIN	1981	Jack Morris, DET	2000	Darin Erstad, ANA
1963	John Blanchard, NYY	1982	Paul Molitor, MIL	2001	Aaron Sele, SEA
1964	Bob Johnson, BAL		Mike Boddicker, BAL	2002	Jarrod Washburn, ANA
1965	Jerry Kindall, MIN	1984	Kent Hrbek, MIN	2003	Jim Brower, SF
1966	Rick Reichardt, CAL	1985	Dave Winfield, NYY	2004	Keith Foulke, BOS
1967	Lee Stange, BOS	1986	Jack Morris, DET	2005	Travis Hafner, CLE
1968	Jerry Koosman, NYM	1987	Paul Molitor, MIL	2006	Joe Mauer, MIN
1969	Jerry Koosman, NYM		Dave Winfield, NYY	2007	Pat Neshek, MIN
1970	Jerry Koosman, NYM	1989	Terry Steinbach, OAK	2008	Joe Mauer, MIN
1971	Dick Green, OAK	1990	Mike Boddicker, BOS		Joe Mauer, MIN
1972	Denis Menke, CIN	1991	Jack Morris, MIN	2010	Joe Mauer, MIN
	John Hiller, DET	1992	Dave Winfield, MIN	2011	Jeremy Hellickson, TB
1974	Dave Winfield, SD	1993	Paul Molitor, TOR	2012	Joe Mauer, MIN
1975	Dave Goltz, MIN	1994	Paul Molitor, TOR	2013	Jordan Zimmermann, WAS
	Tom Poquette, KC	1995	Dan Wilson, SEA	2014	Pat Neshek, STL
1977	Tom Johnson, MIN		Paul Molitor, MIN	2015	Tony Watson, PIT
1978	Paul Molitor, MIL	1997	Denny Neagle, ATL	2016	Brad Hand, SD
1979	Dave Winfield, SD	1998	Rick Helling, TEX	2017	Joe Mauer, MIN
1980Paul	Molitor, MIL & Jack Morris, DET	1999	Rick Helling, TEX	2018	Joe Mauer, MIN

Award voted on by the Twin Cities Chapter of the BBWAA

TWINS ANNUAL AWARDS

CARL R. POHLAD AWARD — OUTSTANDING COMMUNITY SERVICE

(Late Twins Owner)

Established in 1993, the Carl R. Pohlad Award is named after the late Twins owner who always felt the need to return something to his community. Voted on by the Twins Community Fund Board of Directors, the award recognizes a Twins player whose work and dedication on behalf of the ball club benefit communities throughout the Upper Midwest.

1993	Brian Harper
1994	Kent Hrbek
1995	Kirby Puckett
1996	Paul Molitor
1997	Rick Aguilera
1998	Terry Steinbach
1999	Ron Coomer
2000	Denny Hocking
2001	Corev Koskie

2002	Brad Radke
2003	Doug Mientkiewicz
2004	Torii Hunter
2005	Ron Gardenhire
2006	Michael Cuddyer
2007	Johan Santana
2008	Joe Mauer
2009	Justin Morneau
2010	Jesse Crain

2011	Carl Pavano
2012	Denard Span
2013	Glen Perkins
2014	Brian Duensing
2015	Brian Dozier
2016	Eduardo Escobar
2017	Kyle Gibson
2018	José Berríos

MIKE AUGUSTIN AWARD "MEDIA GOOD GUY" AWARD

(Former Pioneer Press Sports Writer)

	,
	Torii Hunter
2007	Torii Hunter
2008	Joe Nathan
2009	Denard Span
2010	Michael Cuddyer
2011	Michael Cuddyer
2012	Glen Perkins
	Brian Dozier
	Ron Gardenhire
	Torii Hunter
2016	Terry Ryan
2017	Chris Gimenez
2018	Kyle Gibson

Award voted on by the Twin Cities Chapter of the BBWAA

HERB CARNEAL AWARD LIFETIME ACHIEVEMENT AWARD

(Former Twins Broadcaster)

2006	Herb Carneal
2007	Tom Mee
2008	Carl Pohlad
2009	Jerry Bell
2010	Bert Blyleven
2011	John Gordon
2012	Jim Rantz
2013	Tony Oliva
2014	none awarded
2015	Tom Kelly
2016	Rod Carew
2017	Rick Stelmaszek
2018	Jack Morris
Award voted on by the Diar	mond Awards Committee

TERRY RYAN AWARD
PLAY BALL! MINNESOTA
(Twins Executive VP/General Manager)

 2006.
 John Wilkens

 2007.
 Bill Peterson

 2008.
 Tink Larson

 2009.
 Jim Peck

 2010.
 Ed Lippert

 2011.
 Dale Welter

 2012.
 Jim Berbee

 2013.
 Steve Winfield

 2014.
 Larry Gallagher

 2015.
 Craig Anderson

 2016.
 Kim Niederluczke

 2017.
 Jim Petresen

 2018.
 Paul Karst

Award voted on by the Diamond Awards Committee

BOB ALLISON AWARD LEADERSHIP AWARD

(Former Twins Outfielder)

2005	Mike Redmond
2006	Brad Radke
2007	Mike Redmond
	Justin Morneau
2009	Michael Cuddyer
2010	Michael Cuddyer
	Michael Cuddyer
2012	Justin Morneau
	Justin Morneau
2014	Kurt Suzuki
2015	Torii Hunter
2016	Brian Dozier
2017	Brian Dozier
2018	Joe Mauer

Award voted on by the Twin Cities Chapter of the BBWAA

KIRBY PUCKETT AWARD ALUMNI COMMUNITY SERVICE

(Former Twins Outfielder)

Harmon Killebrew	2006
Tony Oliva	2007
Kent Hrbek	2008
Rod Carew	2009
Bert Blyleven	2010
Terry Steinbach	
Roy Smalley	2012
Frank Quilici	2013
Jim Kaat	2014
Julio Becquer	2015
Jim "Mudcat" Grant	
Tim Laudner	2017
Corey Koskie	2018

Award voted on by the Twins Community Fund Board of Directors

riva.			
MOST YEARS PLAYED AT A POSITION			
C	Joe Mauer	2004-13 (10)	
1B	Kent Hrbek		
2B	Rod Carew	1967-69, 71-75 (8)	
SS	Greg Gagne	1985-92 (8)	
3B	Gary Gaetti	1982-90 (9)	
		1984-95 (12)	
OF	Torii Hunter		
OF	Tony Oliva	1964-71 (8)	
OF	Bob Allison	1961-63, 65-69 (8)	

TWINS AWARDS AND HONORS

MVP/PLAYER OF THE YEAR

1965 AL MVP	Zoilo Versalles
1965 TSN AL Player of the Year	Tony Oliva
1969 AL MVP	Harmon Killebrew
1969 TSN AL Player of the Year	Harmon Killebrew
1970 TSN AL Player of the Year	Harmon Killebrew
1971 TSN AL Player of the Year	Tony Oliva
1975 Joe Cronin Award/AL Player of the Year	Rod Carew
1977 AL MVP	Rod Carew
1977 TSN MLB Player of the Year	Rod Carew
2006 AL MVP	Justin Morneau
2006 Baseball America MLB Player of the Year	Johan Santana
2009 AL MVP	Joe Mauer
AV VAINA MURA PRANTA	

CY YOUNG AWARD/PITCHER OF THE YEAR

1965 TSN AL Pitcher of the Year	Jim Grant
1966 TSN AL Pitcher of the Year	Jim Kaat
1970 AL Cy Young Award	Jim Perry
1988 AL Cy Young Award	Frank Viola
1988 TSN AL Pitcher of the Year	Frank Viola
2004 AL Cy Young Award	Johan Santana
2004 TSN AL Pitcher of the Year	Johan Santana
2006 AL Cy Young Award	Johan Santana

ROOKIE OF THE YEAR

1964 AL Rookie of the Year	Tony Oliva
1964 TSN AL Rookie Player of the Year	Tony Oliva
1967 AL Rookie of the Year	Rod Carew
1967 TSN AL Rookie Player of the Year	Rod Carew
1970 TSN AL Rookie Pitcher of the Year.	Bert Blyleven
1976 TSN AL Rookie Player of the Year	Butch Wynegar
1979 AL Co-Rookie of the Year	John Castino with Alfredo Griffin
1991 AL Rookie of the Year	Chuck Knoblauch
1991 TSN AL Rookie Player of the Year	Chuck Knoblauch
1995 AL Rookie of the Year	Marty Cordova

ROBERTO CLEMENTE AWARD

1977 Rod Carew

1994 Dave Winfield

1996 Kirby Puckett

BRANCH RICKEY AWARD - COMMUNITY SERVICE

1993 Kirby Puckett

1998 Paul Molitor

ROBERT O. FISHEL PUBLIC RELATIONS AWARD

1988 Tom Mee

DONALD DAVIDSON TRAVELING SECRETARY OF THE YEAR AWARD

2000 Remzi Kiratli

ORGANIZATION OF THE YEAR AWARD

2000 Topps

2002 Baseball America

2002 USA Today

2004 Baseball America

TOPPS LONG & MERITORIOUS SERVICE AWARD

1984 George Brophy

1997 Jim Rantz

CHIEF BENDER AWARD - SCOUT OF THE YEAR

2008 Jim Rantz

2011 Mike Radcliff

MANAGER OF THE YEAR

1965 TSN Major League Manager of the Year	Sam Mele
1965 AP AL Manager of the Year	Sam Mele
1965 UPI AL Manager of the Year	Sam Mele
1987 UPI AL Manager of the Year	Tom Kelly
1991 TSN AL Manager of the Year	Tom Kelly
1991 UPI AL Manager of the Year	Tom Kelly
1991 AL Manager of the Year	Tom Kelly
2004 TSN AL Manager of the Year Ron Gardenhire with	Buck Showalter
2008 Baseball America AL Manager of the Year	. Ron Gardenhire
2010 TSN AL Manager of the Year	. Ron Gardenhire
2010 AL Manager of the Year	. Ron Gardenhire
2015 TSN AL Manager of the Year	Paul Molitor
2017 AL Manager of the Year	Paul Molitor

EXECUTIVE OF THE YEAR

1965 TSN Executive of the Year	Calvin Griffith
1991 TSN Executive of the Year	Andy MacPhail
2002 TSN Executive of the Year	Terry Ryan
2004 Baseball America's MLB Executive of the Year	Terry Ryan
2006 TSN Executive of the Year	Terry Ryan

ROLAIDS RELIEF MAN AWARD/ FIREMAN OF THE YEAR

1969 TSN AL Fireman of the Year	Ron Perranoski
1970 TSN AL Fireman of the Year	
1976 TSN AL Fireman of the Year	Bill Campbell
1976 Rolaids Relief Man Award	Bill Campbell
1979 TSN co-AL Fireman of the Year	Mike Marshall with Jim Kern
1987 TSN co-AL Fireman of the Year	Jeff Reardon with Dave Righetti
2009 Rolaids Relief Man Award Joe	Nathan (tied with Mariano Rivera)

COMEBACK PLAYER OF THE YEAR

1967 AP American League	Dean Chance
1979 UPI American League	Jerry Koosman
1991 TSN American League	Jack Morris
2010 Al Comehack Player of the Year	Francisco Liriano

BASEBALL AMERICA MINOR LEAGUE PLAYER OF THE YEAR

2003 Joe Mauer

2013 Byron Buxton

USA TODAY MINOR LEAGUE PLAYER OF THE YEAR

2005 Francisco Liriano Matt Garza

EDGAR MARTÍNEZ AWARD - OUTSTANDING DH

1991 Chili Davis

1996 Paul Molitor

JOE CRONIN AWARD - AL ACHIEVEMENT

1975 Rod Carew 1993 Dave Winfield

MARVIN MILLER "MAN OF THE YEAR"

1998 Paul Molitor

2007 Torii Hunter

WILSON DEFENSIVE PLAYER OF THE YEAR

2017 Byron Buxton

TWINS AWARDS AND HONORS

AMERICAN LEAGUE PLAYER OF THE MONTH

071
-87)
lief)
182)
139)
SLG)
2 R)
RBI)
1 R)
RBI)
RBI)
RBI)
BP)
SLG)
SLG)
SLG)

THE SPORTING NEWS/LOUISVILLE SILVER SLUGGER AWARD

	Jim Kaat, p	1969	Jim Kaat, p
	Vic Power, 1b	1970	Jim Kaat, p
1963	Jim Kaat, p	1971	Jim Kaat, p
	Vic Power, 1b	1972	Jim Kaat, p
	Zoilo Versalles, ss	1973	Jim Kaat, p
1964	Jim Kaat, p	1986	Gary Gaetti, 3b
1965	Jim Kaat, p	1300	Kirby Puckett, cf
1303	Zoilo Versalles, ss	1987	Gary Gaetti, 3b
1966	Jim Kaat, p	130/	Kirby Puckett, cf
1300			Kirby Fuckett, Ci
	Tony Oliva, rf		
			AMERICAN LEAGUE
1974	April 30	Rill Campbell (20	.1 innings of scoreless relief)
			lliva (4 HR, 12 hits in 2 days)
1975			Rod Carew (.647)
1976	Sent 5	Rod Carew	(.467, 9 R, 5 RBI, stole home)
1979	May 6	Mike	Marshall (5 G, 3-0, 2 saves)
1373			Smalley (.462, 3 HR, 11 RBI)
1981			Roy Smalley (.476, 3 GW-RBI)
			00, 4 HR, 12 RBI, 1.080 SLG)
1302			Gary Ward (3 HR, 9 RBI)
1984			ner (.556, 5 2B, 28 TB, 6 RBI)
			1.50 ERA, 2 CG, 1 SHO, 16 K)
			uckett (.462, 4 HR, .962 SLG)
1300			it Hrbek (.480, 4 HR, 12 RBI)
			14 H, 2 HR, 8 RBI, .963 SLG)
1987			ord) Kirby Puckett (.577, 8 R)
			Irbek (.478, 4 2B, 1.174 SLG)
			Reardon (5 saves in 5 games)
			igne (.529, 1.176 SLG, 7 RBI)
			an Gladden (.566, 4 SB, 7 R)
1989			8 R, 4 HR, 10 RBI, .840 SLG)
1000			den (14 H, 10 R, 2 HR, 6 RBI)
			2 CG, 0.50 ERA, 11 K, 1 SHO)
			R, 3 HR, 13 RBI, 1.000 SLG)
1990			4 RBI, 1.188 SLG, .682 OBP)
			Puckett (.414, 3 HR, 10 RBI)
			6 R, 2 HR, 7 RBI, 1.053 SLG)
1993			(.522, 12 H, 7 R, 3 HR, 6 RBI)
			ne Mack (.400, 3 HR, 10 RBI)
			A, 15.2 IP, 1 ER, 14 K, 1 SHO)
1994			27 vs. MIL, 9.0 IP, 4 BB, 5 K)
			n 5 cons. games, May 16-20)
pylle			(.545, 6 R, 3 2B, 2 HR, 5 RBI)
1996			ollins (.615, 6 R, 2 HR, 5 RBI)
	July 7 Chuc	k Knoblauch (.536, 4	2B, 2 3B, 3 HR, 9 RBI, 3 SB)
1997			RA, 17.2 IP, 2 ER, 2 BB, 13 K)
			H, 8 R, 1.050 SLG, .783 OBP)
RIDO:		,, 10, 10	

AMERICAN LEAGUE PITCHER OF THE MONTH

1987	JulyFrank Viola (5-0, 2 CG, 1.88 ERA, 1 SHO, 48 IP)
1988	May Frank Viola (6-0, 1.53 ERA, 2 CG, 2 SHO, 47 IP, 39 K)
1991	MayScott Erickson (5-0, 1.36 ERA, 46.1 IP, 1 SHO)
1991	JuneJack Morris (6-0, 2 CG, 1 SHO)
1991	AugustKevin Tapani (5-0, 48 IP, 1 CG, 8-game win-streak)
1992	April Bill Krueger (4-0, 0.84 ERA, 32 IP, 18 H, 3 ER, 16 K, 1 SHO)
1992	June John Smiley (4-0, 1.34 ERA, 47 IP, 34 H, 8 BB, 35 K)
1993	JuneRick Aguilera (10 saves, 0.00 ERA, 13 IP, 39/42 batters retired)
1997	July (co-with Finley) Brad Radke (6-0, 1.57 ERA, 46 IP, 10 BB, 30 K)
2001	AprilBrad Radke (5-0, 2.23 ERA, 48.1 IP, 4 BB, 25 K)
2003	AugustJohan Santana (5-0, 1.07 ERA, 42.0 IP, 10 BB, 44 K)
2004	JulyJohan Santana (3-2, 1.17 ERA, 46.0 IP, 14 H, 61 K)
2004	AugustJohan Santana (6-0, 2.08 ERA, 43.1 IP, 7 BB, 52 K)
2004	SeptemberJohan Santana (5-0, 0.45 ERA, 40.0 IP, 7 BB, 52 K)
2006	JuneJohan Santana (5-0, 1.05 ERA, 43.0 IP, 24 H, 44 K)
2006	SeptemberJohan Santana (3-1, 1.78 ERA, 35.1 IP, 38 K)
2010	AprilFrancisco Liriano (3-0, 0.93 ERA, 29.0 IP, 27 K)

AMERICAN LEAGUE ROOKIE OF THE MONTH

2006	June	Francisco Liriano (4-1, 2.31, 35.0 IP, 35 K)
2006	July	Francisco Liriano (4-1, 1.51, 41.2 IP, 55 K)
2006	September	Boof Bonser (4-1, 2.63, 37.2 IP, 30 K)
2011	June	(co-with Weeks) Ben Revere (.294, 30 H, 14 R, 7 SB)
2015	August	Miguel Sanó (.278, 7 2B, 9 HR, 26 RBI, 1.006 OPS)

BOLD denotes AL Platinum Glove winner (since 2011)

RAWLINGS GOLD GLOVE AWARD WINNERS

1961	Earl Battey, c	1967	Jim Kaat, p	1988	Gary Gaetti, 3b	2005	Torii Hunter, cf
1962	Earl Battey, c	1968	Jim Kaat, p		Kirby Puckett, cf	2006	Torii Hunter, cf
	Jim Kaat, p	1969	Jim Kaat, p	1989	Gary Gaetti, 3b	2007	Torii Hunter, cf
	Vic Power, 1b	1970	Jim Kaat, p		Kirby Puckett, cf		Johan Santana, p
1963	Jim Kaat, p	1971	Jim Kaat, p	1991	Kirby Puckett, cf	2008	Joe Mauer, c
	Vic Power, 1b	1972	Jim Kaat, p	1992	Kirby Puckett, cf	2009	Joe Mauer, c
	Zoilo Versalles, ss	1973	Jim Kaat, p	1997	Chuck Knoblauch, 2b	2010	Joe Mauer, c
1964	Jim Kaat, p	1986	Gary Gaetti, 3b	2001	Torii Hunter, cf	2017	Byron Buxton, of
1965	Jim Kaat, p		Kirby Puckett, cf		Doug Mientkiewicz, 1b		Brian Dozier, 2b
	Zoilo Versalles, ss	1987	Gary Gaetti, 3b	2002	Torii Hunter, cf		

AMERICAN LEAGUE PLAYER OF THE WEEK

2003 Torii Hunter, cf 2004 Torii Hunter, cf

AYER	OF THE WEEK
2001	Sept. 12 Eric Milton (no-hitter, Sept. 11 vs. ANA, 9.0 IP, 2 BB, 13 K) July 8Matt Lawton (.586, 11 runs, 4 HR, 10 RBI) June 9Jacque Jones (.538, 14 hits, 10 RBI, 24 TB, .923 SLG, .571 OBP)
2003	May 11 Jacque Jones (.560, 14 hits, 10 R, 24 TB, .960 SLG, .560 OBP) June 22 (co-with Wells) Corey Koskie (.429, 10 R, 11 RBI, 25 TB, .893 SLG)
	May 16 (co-with Martinez) Joe Nathan (0.00 ERA, 4 saves, 4.0 IP, 5 K) June 20
2005	June 13. Torii Hunter (.381, 9 R, 3 HR, 5 RBI, 21 TB, 1.000 SLG, .458 0BP) July 5 Joe Nathan (0.00 ERA, 5 saves, 5.0 IP, 5 K) August 22 Lew Ford (.364, 7 R, 3 HR, 10 RBI, 21 TB, .636 SLG)
2006	June 5
2007	July 8
2008	Sept. 14Carlos Gómez (.333, 2 2B, 1 3B, 10 RBI)
2009	May 26
	July 6 Jim Thome (.400, 4 HR, 1 2B, 1 3B, 7 R, 1.150 SLG)
	May 9Francisco Liriano (no-hitter May 3 at CWS) August 22Jim Thome (600th career HR & 2-HR game, Aug. 15 at DET)
	April 9Josh Willingham (.455, 2B, 3 HR, 4 RBI in 6 games)
2014	April 6 (co-with J. Hamilton) Chris Colabello (.391, 4 2B, HR, 11 RBI, 4 R) August 24 Trevor Plouffe (.367, 5 2B, 2 HR, 10 RBI, 6 R in 7 G) August 24 Danny Santana (.378, 2 2B, 2 3B, HR, 6 RBI, 7 R in 8 G)
	May 31. Joe Mauer (.440, 7 R, 4 HR, 7 RBI) July 10
	April 30
2018	June 10 Eduardo Escobar (.462, 12 H, 6 2B, 3B, 2 HR, 8 RBI in 7 G)

TWINS AMERICAN LEAGUE LEADERS

BATTI	NG			ASES -	
	CHAMPION -		1964	Tony Oliva	
1964	Tony Oliva		1965	Zoilo Versalles	
1965	Tony Oliva		1988	Kirby Puckett	
1969	Rod Carew		1992	Kirby Puckett	31
1971	Tony Oliva		PITC	HING	
1972	Rod Carew			ninu	
1973	Rod Carew		WINS -	li 0	
1974	Rod Carew		1965	Jim Grant	
1975	Rod Carew		1966	Jim Kaat	
1977	Rod Carew		1970	Jim Perry	
1978	Rod Carew		1977	Dave Goltz	
1989	Kirby Puckett		1988	Frank Viola	
			1991	Scott Erickson	
2006	Joe Mauer		2006	Johan Santana	#*]
2008	Joe Mauer		FARMER	RUN AVERAGE	
2009	Joe Mauer	#.365	1988	Allan Anderson	2.1
IOME RU	NS -		2004	Johan Santana	
1962	Harmon Killebrew	48			
1963	Harmon Killebrew		2006	Johan Santana	#Z./
964	Harmon Killebrew		STRIKE	DUTS -	
1967	Harmon Killebrew		1961	Camilo Pascual	22
1969			1962	Camilo Pascual	
1303	Harmon Killebrew	#43	1963	Camilo Pascual	
RBI —			1985	Bert Blyleven %	
962	Harmon Killebrew	126	2004	Johan Santana	
1969	Harmon Killebrew				
1971	Harmon Killebrew		2005	Johan Santana	
1977	Larry Hisle		2006	Johan Santana	#24
1994	Kirby Puckett		SHUTOU	27	
1334			1961	Camilo Pascual	#*
HITS -			1962	Camilo Pascual	
1964	Tony Oliva	#217	1302	Jim Kaat	
1965	Tony Oliva		1965		
1966	Tony Oliva			Jim Grant	
1969	Tony Oliva		1973	Bert Blyleven	
1970	Tony Oliva		1985	Bert Blyleven %	
1971	César Tovar		1996	Rich Robertson	#'
1973	Rod Carew		2008	Kevin Slowey	
			2010	Carl Pavano	
1974	Rod Carew		2017	Ervin Santana	#*
1977	Rod Carew		OOMB!	TE GAMES	
1987	Kirby Puckett				
1988	Kirby Puckett	#234	1962	Camilo Pascual	
1989	Kirby Puckett	#215	1963	Camilo Pascual	
1992	Kirby Puckett	#210	1966	Jim Kaat	
1996	Paul Molitor	225	1967	Dean Chance	
			1985	Bert Blyleven %	#2
RUNS -			2010	Carl Pavano	,
1963	Bob Allison		2017	Ervin Santana	
1964	Tony Oliva		2018	José Berríos	
1965	Zoilo Versalles				
1977	Rod Carew	#128		S PITCHED -	S 500 Mill 1859 150
DOUBLES			1966	Jim Kaat	304.
		40	1967	Dean Chance	283.
1964	Tony Oliva		1985	Bert Blyleven %	#293
1965	Zoilo Versalles		1986	Bert Blyleven	271
1967	Tony Oliva		2006	Johan Santana	
1969	Tony Oliva				
1970	Tony Oliva		SAVES	Patients Technique	AND THE PARTY
	César Tovar	*36	1968	Al Worthington	1
1994	Chuck Knoblauch		1969	Ron Perranoski	
		The second of the second	1970	Ron Perranoski	3
RIPLES			1979	Mike Marshall	
1963	Zoilo Versalles		2002	Eddie Guardado	4
1964	Zoilo Versalles				
	Rich Rollins		GAMES	2012	
1965	Zoilo Versalles	*12	1976	Bill Campbell	
1970	César Tovar		1979	Mike Marshall	
1973	Rod Carew	*11	1981	Doug Corbett	
1977	Rod Carew		1996	Eddie Guardado	
1981	John Castino		1999	Bob Wells	#*7
1996	Chuck Knoblauch		2008	Matt Guerrier	
2000	Cristian Guzmán		2009	Matt Guerrier	
2001			2015	Kevin Jepsen %	
	Cristian Guzmán		2013	Ryan Pressly%	
2003	Cristian Guzmán			the second of th	
2009	Denard Span		WIN PE	RCENTAGE -	
2015	Eddie Rosario	#15	1962	Dick Stigman (12-5)	
			1965	Jim Grant (21-7)	
м	R lead * tip for Al load	% - nlayed for two teams	1966	Dave Roswell (12-5)	70
# — MI	_B lead * — tie for AL lead	% — played for two teams	1966	Dave Boswell (12-5)	
# — MI	_B lead * — tie for AL lead	% — played for two teams	1966 1976 1988	Dave Boswell (12-5)	



FRANCHISE RECORDS

1901-2018



The history of the Minnesota Twins franchise dates back to the year 1901 when, as the Washington Senators, they were born as one of the eight original franchises in the American League. The Senators played baseball in our nation's capital for 60 years, winning one World Championship and three American League pennants, while adding Hall of Fame players like Walter Johnson, Sam Rice and Goose Goslin to the rich history of America's game.

In 1961, owner Calvin Griffith moved the Senators from Washington, D.C. to Minnesota where a new chapter has been written, one more impressive than the first. In the 58 years

since, the Minnesota Twins have won two World Championships, three American League pennants and made 12 playoff appearances. It is here that players like Killebrew, Kaat, Carew, Blyleven, Hrbek, Puckett and Mauer have been able to weave their own names into history, not only for the franchise, but for the game.

The records and All-Time Top Ten Lists below recognize this shared history by including the statistics of the Washington Senators of 1901-60, as their history is our history, and any franchise history without them would be incomplete.

INDIVIDUAL SEASON RECORDS

[1901-2018]

Average	200 Carou 1077	0 101	
		Grand Slams	3, Allison, 1961
Games	+164, Tovar, 1967		Carew, 1976
Plate Appearances			Hrbek, 1985
At-Bats	691. Puckett. 1985		Puckett, 1992
Runs	140, Knoblauch, 1996		Hunter, 2007
Hits	239, Carew, 1977	RBI	140, Killebrew, 1969
Extra-Base Hits	84, Oliva, 1964	Walks	151, Yost, 1956
Total Bases	374, Oliva, 1964	Hit-by-Pitch	24, Elberfeld, 1911
Slugging Percentage		Strikeouts	178, Sanó, 2016
Singles		Fewest Strikeouts	9 (616 AB), Rice, 1929
Doubles	51, Vernon, 1946	Ground Into Double Play	28, Killebrew, 1970
Triples			28, Plouffe, 2015
	Guzmán, 2000	Fewest Ground Into Double Plays	1 (511 PA), Buxton, 2017
Home Runs, Right-Handed	49, Killebrew, 1964, 69	Sacrifice Hits	36, Hill, 1905
Home Runs, Left-Handed	34, Hrbek, 1987	Sacrifice Flies	16, Gandil, 1914
	Morneau, 2006	Consecutive Game Hit-Streak	
Home Runs, Rookie		Stolen Bases	88, Milan, 1912
Home Runs, Home		Caught Stealing	
Home Runs, Road	28, Killebrew, 1962	Stolen Base Percentage	96.7 (29-for-30), Buxton, 2017

	THE STATE OF THE S
ERA	+1.14 (371.2 ip), Johnson, 1913
Win Percentage	
Wins	
Relief Wins	17, Campbell, 1976
Losses	+26, Townsend, 1904
	Groom, 1909
Decisions	46, Johnson, 1914
Saves	47, Nathan, 2009
Games	+90, Marshall, 1979
Games Started	42, Kaat, 1965
	Johnson, 1910
	38, Johnson, 1910
Relief Appearances	*89, Marshall, 1979
Games Finished	#84, Marshall, 1979
Innings Pitched	373, Johnson, 1910
Hits	

144, DeShong, 1937 #50, Blyleven, 1986
#50 Rlyleven 1986
313, Johnson, 1910
146, Newsom, 1936
20, Johnson, 1923
21, Johnson, 1910
11. Johnson, 1913
+10, Johnson, 1909
+55.2, Johnson, 1913
+5, Johnson, 1913 and 19
4, Johnson, 1909 and 16
+16, Johnson, 1912
16, Felton, 1980-82
13, Felton, 1982

^{(# —} denotes major league record; + — denotes | league record; * — denotes tie for league record)

TEAM SEASON RECORDS

[1901-2018]

	IIIIOULI
Highest Win Percentage (99-53)	
Lowest Win Percentage (38-113)	
Most Consecutive Wins	17 in 1912
Most Consecutive Losses	
Most Games	+164 in 1967
Fewest Games	110 in 1981

MISCELI	ANEOUS -	
51 in 1933	Most Home Games	*84 in 1985
52 in 1904	Most Road Games	
17 in 1912	Most Night Games	
48 and 59		
64 in 1967	Most Players Used	54 in 2018
10 in 1981	Fewest Players Used	25 in 1908 and 1917

TEAM SEASON RECORDS

[1901-2018]

	BATTING AND	BASERUNNING -	
Highest Batting Average		Fewest Triples	24 in 200-
Lowest Batting Average		Most Home Runs	
Most At-Bats	5677 in 1969	Fewest Home Runs	4 in 191
Fewest At-Bats		Most Grand Slams	
Most Runs		Fewest Grand Slams	0 in 1968
Fewest Runs	+380 in 1909	Most Walks	690 in 1956
Most Hits		Fewest Walks	257 in 1903
Fewest Hits	1112 in 1909	Most Strikeouts	1430 in 2013
Most Extra-Base Hits	551 in 2002	Fewest Strikeouts	296 in 190
Fewest Extra-Base Hits	199 in 1909	Most Ground Into Double Plays	172 in 1996
Most Total Bases	2440 in 2003	Fewest Ground Into Double Plays	93 in 1965
Highest Slugging Percentage		Most Sacrifice Hits	142 in 1979
Lowest Slugging Percentage		Most Sacrifice Flies	72 in 2008
Most Singles	1209 in 1935	Most Left on Base	1305 in 1935
Fewest Singles		Fewest Left on Base	
Most Doubles		Most Stolen Bases	
Fewest Doubles	132 in 1908	Fewest Stolen Bases	32 in 1963
Most Triples		Consecutive Scoreless Inns.	+30 in 1964 and 78
	PITC	HING -	
Lowest ERA	2.14 in 1918	Most Home Runs Allowed	233 in 1996
Highest ERA	5.76 in 1995	Fewest Home Runs Allowed	10 in 1907 and 18
Most Wins	102 in 1965	Most Strikeouts	1191 in 2016
Fewest Wins		Fewest Strikeouts	300 in 190
Most Losses	113 in 1904	Most Walks	779 in 1949
Fewest Losses		Fewest Walks	284 in 190
Most Saves	58 in 1970	Most Complete Games	137 in 1904
Most Innings Pitched	1497.2 in 1969	Fewest Complete Games	1 in 2000
Fewest Innings Pitched		Most Shutouts Won	25 in 1914
Most Runs Allowed		Most Shutouts Lost	29 in 1909
Most Hits Allowed	1672 in 1935	Most 1-0 Games Won	#11 in 1914
Fewest Hits Allowed		Most 1-0 Games Lost	7 in 1915
	FIEL	DING	
Most Errors	323 in 1901	Lowest Fielding Percentage	
Fewest Errors	74 in 2002	Most Chances	6535 in 1913
Most Consecutive Errorless Games		Fewest Chances	5672 in 1953
Most Passed Balls		Most Putouts	4503 in 1969
Fewest Passed Balls		Fewest Putouts	3944 in 1900
Most Double Plays		Most Assists	2162 in 191
Fewest Double Plays		Fewest Assists	1422 in 2003
Highest Fielding Percentage			
(# major league record: * tie for maj	or league record; + — tie for league record)		

ALL-TIME TOP TEN

(1901-2018)

BATTING

1977

SINGLE SEASON

.388*

Rod Carew .

.379*	Goose Goslin	
.376	Ed Delahanty	1902
.365+	Joe Mauer	2009
.364*	Rod Carew	
.359	Cecil Travis	1941
.359	Rod Carew	1975
.356	Kirby Puckett	1988
.354	Goose Goslin	
.353*	Mickey Vernon	1946
164*	César TovarGAMES	
163	Harmon Killebrew	1967
163+	Justin Morneau	
162	Harmon Killebrew	
162	Harmon Killebrew	
162**	Roy Smalley	
162**	Gary Gaetti	
161	Tony Oliva	1964
161	César Tovar	
161	Kirby Puckett	
161	Kirby Puckett	1986

CAREER BATTING AVERAGE

Rod Carew	1967-78
Heinie Manush	1930-35
Sam Rice	1915-33
Goose Goslin	1921-30, 33, 38
Kirby Puckett	1984-95
John Stone	1934-38
Cecil Travis	1933-47
Shane Mack	1990-94
Joe Mauer	2004-18
Brian Harper	1988-93
GAMES	1054.74
Harmon Killebrew	1954-74
Sam Rice	1915-33
Joe Judge	1915-32
Clyde Milan	1907-22
Ossie Bluege	1922-39
Joe Mauer	2004-18
Mickey Vernon	1939-48, 50-55
Kirby Puckett	1984-95
Kent Hrbek	1981-94
Eddie Yost	
	Heinie Manush. Sam Rice. Goose Goslin Kirby Puckett. John Stone. Cecil Travis. Shane Mack. Joe Mauer. Brian Harper. GAMES Harmon Killebrew. Sam Rice.

SINGLE SEASON

CAREER

691*	Kirby Puckett	1985
680	Kirby Puckett	
672*	Tony Oliva	
668	Buddy Lewis	
666*	Zoilo Versalles	
660	Doc Cramer	
660	Paul Molitor	
559	Zoilo Versalles	
658	Heinie Manush	
657*	Kirby Puckett* and César Tovar	1971
140	Chuck Knoblauch	1996
28*	Rod Carew	1977
27	Joe Cronin	1930
26*	Zoilo Versalles	1970
122	Buddy Lewis	1938
21	Sam Rice	1930
21	Heinie Manush	1932
120	Buddy Myer	1932
20	César Tovar	1970
119	Kirby Puckett and Sam Rice	1929
2004	HITS —	1077
239*	Rod Carew	
234*	Kirby Puckett	
227	Sam Rice	
225*	Paul Molitor	
223	Kirby Puckett	
221*	Heinie Manush	
218*	Cecil Travis	
218*	Rod Carew	
217*	Tony Oliva	
216*	Sam Rice	1926
374*	Tony Oliva	1004
365	Kirby Puckett	
358*	Kirby Puckett	
351	Rod Carew	
336	Brian Dozier	
333	Kirby Puckett	
331	Roy Sievers	
331	Justin Morneau	
329	Goose Goslin	
328	Harmon Killebrew	
	DOUBLES	
51*	Mickey Vernon	1946
0	Stan Spence	
17	Justin Morneau	
16	Marty Cordova	
16	Delmon Young	
15	Joe Cronin	
5**	Zoilo Versalles	
15*	Kirby Puckett	
15*	Chuck Knoblauch	
15	Torii Hunter	
14	Joe Cronin	
14	Matt Lawton	2000
20*	Goose Goslin	1025
20*	Cristian Guzmán	2000
20" 19	Joe Cassidy	
19	Cecil Travis	10/1
18	Howie Shanks	
18**		
l8**	Goose Goslin	
18**	Sam Rice	
	Joe Cronin	
18	John Stone	
	GOOSE GOSTIA	1924
17 17*	Heinie Manush	1000

	AT-BATS —	
8934	Sam Rice	1915-33
7835	Harmon Killebrew	
7663	Joe Judge	
7359 7244	Kirby Puckett	
6930	Joe Mauer	
6930	Mickey Vernon	
6440	Ossie Bluege	
6301	Tony Oliva	
6235	Rod Carew	1967-78
1467	Sam Rice	1015 22
1258	Harmon Killebrew	
1154	Joe Judge	1915-32
1071	Kirby Puckett	
1037	Buddy Myer	
1018	Joe Mauer	
1004	Clyde Milan	
971	Eddie Yost	1944-58
956	Mickey Vernon	1939-48, 50-55
950		1907-76
2887	Sam Rice	1915_22
2304	Kirby Puckett	
2291	Joe Judge	
2123	Joe Mauer	
2100	Clyde Milan	1907-22
2085	Rod Carew	
2024	Harmon Killebrew	
1993	Mickey Vernon	
1917	Tony Oliva	
1828	Buddy Myer	
4026	Harmon Killebrew	1954_74
3830	Sam Rice	1915-33
3453	Kirby Puckett	
3239	Joe Judge	
3040	Joe Mauer	2004-18
3002	Tony Oliva	
2976	Kent Hrbek	1981-94
2963	Mickey Vernon	1939-48, 50-55
2792	Rod Carew	
2601	Clyde Milan	
478	Sam Rice	1915-33
428	Joe Mauer	2004-18
421	Joe Judge	1915-32
414	Kirby Puckett	1984-95
391	Mickey Vernon	
329	Tony Oliva	
312	Kent Hrbek	
305	Buddy Myer	
305 289	Rod Carew	
289	Justin Morneau	2003-13
100	TRIPLES —	
183	Sam Rice	1915-33
157	Joe Judge	1021 20 22 20
125 113	Goose Goslin	1921-30, 33, 38
108	Mickey Vernon	1939-48 50-55
105	Clyde Milan	1907-22
93	Buddy Lewis	1935-49
90	Rod Carew	
87	Howie Shanks	1912-22
78	Cecil Travis	1933-47

ALL-TIME TOP TEN

[1901-2018]

SINGLE SEASON

HOME RUNS — 49* Harmon Killebrew. 49* Harmon Killebrew. 1969 48* Harmon Killebrew......1962 46 45* 44** 42* 42** 42 41 Harmon Killebrew.......1970 -RUNS BATTED IN-140* 130 129* 129 Justin Morneau 126* Harmon Killebrew......1962 126 126 122 120 Eddie Yost 1956 151 Harmon Killebrew......1969 145* 141* Eddie Yost 1950 131 Eddie Yost... 131* Harmon Killebrew......1967 129* Eddie Yost 1952 128 126 123 114* ## STRIKEOUTS ### 2016 178 173 150 148 145 +Bobby Darwin 1972 142+ 142 Carlos Gómez 2008 141 Josh Willingham......2012 141 138 138 STOLEN BASES 1912 Clyde Milan 1913 1913 1913 88* 75* 63* 62 62 George Case 1943 61* 58 51*

	CAREER	
559	Harmon Killebrew	105// 7//
293	Kent Hrbek	
256	Bob Allison	
221	Justin Morneau	
220	Tony Oliva	
214	Torii Hunter	
207	Kirby Puckett	
201	Gary Gaetti	
180	Roy Sievers	
167	Brian Dozier	
	RUNS BATTED I	N -
1540	Harmon Killebrew	
1086	Kent Hrbek	
1085	Kirby Puckett	
1045	Sam Rice	
1026	Mickey Vernon	
1001	Joe Judge	
947	Tony Oliva	
931	Goose Goslin	
923 860	Joe Mauer	
860	Justin Morneau	
1505	Harmon Killebrew	
1274	Eddie Yost	1944-58
943	Joe Judge	1915-32
939	Joe Mauer	
864	Buddy Myer	1925-27, 29-41
838	Kent Hrbek	
795	Bob Allison	
735	Mickey Vernon	
723	Ossie Bluege	
685	Clyde Milan	
1629	Harmon Killebrew	1954-74
1034	Joe Mauer	
1033	Bob Allison	
975	Torii Hunter	
965	Kirby Puckett	
877	Gary Gaetti	
839	Justin Morneau	
830	Brian Dozier	
805	Michael Cuddyer	2001-11
798	Kent Hrbek	1981-94
	and the second second	
495	Clyde Milan	1907-22
346	Sam Rice	
321	George Case	
276	Chuck Knoblauch	1991-97
271	Rod Carew	
210	Joe Judge	
186	César Tovar	1965-72
177	11 ' 01 1	1010 00

PITCHING

177

166

SINGLE SEASON

49

	WINS -	The same of the sa
36*	Walter Johnson	1913
33	Walter Johnson	1912
28*	Walter Johnson	1914
27*	Walter Johnson	1915
26*	Alvin Crowder	1932
25	Walter Johnson	1910
25	Walter Johnson	1911
25*	Walter Johnson	1916
25*	Jim Kaat	1966
24	4x, last Frank Viola	1988

CAREER

Howie Shanks

22000	WINS -	A LIPICALE AND A
417	Walter Johnson	
190	Jim Kaat	1959-73
149	Bert Blyleven	1970-76, 85-88
148	Brad Radke	1995-06
145	Camilo Pascual	1954-66
128	Jim Perry	1963-72
118	Dutch Leonard	1938-46
117	Firpo Marberry	1923-32, 36
112	Frank Viola	1982-89
105	Case Patten	1901-08

SINGLE SEASON

CAREER

3500	LOSSES		3 <u> 3</u>	LOSSES -	
26*	Happy Townsend		279	Walter Johnson	
26*	Bob Groom		159	Jim Kaat	
25	Walter Johnson		141	Camilo Pascual	
23	Case Patten		139	Brad Radke	
23	Beany Jacobson		138	Bert Blyleven	
22	Bill Carrick		130	Sid Hudson	
22	Case Patten		127	Case Patten	
22	Al Orth	1903	125	Tom Hughes	1904-13
22	Case Patten	1905	112	Pedro Ramos	1955-61
21	Harry Harper	1919	103	Tom Zachary	1919-25, 27-28
	EARNED RUN AVERAGE			EARNED RUN AVE	RAGE
1.14*	Walter Johnson		2.16	Walter Johnson	
1.27*	Walter Johnson		2.64	Doc Ayers	
1.35	Walter Johnson		2.67	Dean Chance	
1.39*	Walter Johnson		2.69	Cy Falkenberg	
1.49*	Walter Johnson		2.75	Harry Harper	
1.55	Walter Johnson		2.76	Charlie Smith	
1.64	Walter Johnson		2.83	Bert Gallia	
1.69	Bill Burns		2.86	Joe Boehling	
1.72	Walter Johnson		3.02	Tom Hughes	
1.89	Walter Johnson	1916	3.04	Jim Merritt	1965-68
	GAMES			GAMES -	
90*	Mike Marshall		802	Walter Johnson	
83**	Eddie Guardado		648	Eddie Guardado	
81	J.C. Romero		490	Rick Aguilera	
79	Eddie Guardado		484	Jim Kaat	
79*	Matt Guerrier		470	Firpo Marberry	
78*	Bill Campbell	1976	460	Joe Nathan	
77	Mike Trombley	1998	432	Camilo Pascual	1954-66
77	Juan Rincon	2004	420	Matt Guerrier	2004-10, 14
76	Bob Wells	. 1999 and 2000	409	Glen Perkins	2006-17
76	Matt Guerrier	2008	386	Juan Rincon	2001-08
	GAMES STARTED -		5	GAMES STARTE	D —
42*	Walter Johnson		666	Walter Johnson	
42*	Jim Kaat		433	Jim Kaat	
41*	Jim Kaat		377	Brad Radke	
40	Buddy Groom		345	Bert Blyleven	
40*	Walter Johnson		331	Camilo Pascual	
40*	Jim Perry		259	Frank Viola	
40	Bert Blyleven		251	Dutch Leonard	
39**	Dean Chance	1967	249	Jim Perry	1963-72
39	Dean Chance		239	Sid Hudson	
39	Jim Perry	1971	237	Case Patten	1901-08
	COMPLETE GAMES		Pro Pares	COMPLETE GAM	ES-
38*	Walter Johnson		531	Walter Johnson	
37	Case Patten		206	Case Patten	
36	Al Orth		141	Bert Blyleven	
36*	Walter Johnson		139	Tom Hughes	
36*	Walter Johnson		133	Jim Kaat	
35*	Walter Johnson		130	Dutch Leonard	
34	Bill Carrick		119	Camilo Pascual	
34	Walter Johnson		112	Sid Hudson	
33	Case Patten		104	Bob Groom	1909-13
33*	Walter Johnson	1914	96	Jim Shaw	1913-21
11*	Walter Johnson	1010	110	Welter Johnson	
11*	Walter Johnson		110	Walter Johnson	
9*	Walter Johnson Bob Porterfield		31	Camilo Pascual	
0*		1953	29	Bert Blyleven	
9*		1072			1938-46
9*	Bert Blyleven		23	Dutch Leonard	
9* 8**	Bert BlylevenCamilo Pascual	1961	23	Jim Kaat	1959-73
9* 8** 8	Bert Blyleven Camilo Pascual Walter Johnson	1961	23 19	Jim Kaat Bob Porterfield	1959-73
9* 8** 8	Bert Blyleven Camilo Pascual Walter Johnson Walter Johnson	1961 1910 1917	23 19 17	Jim Kaat Bob Porterfield Case Patten	
9* 8** 8	Bert Blyleven. Camilo Pascual. Walter Johnson. Walter Johnson. Walter Johnson.	1961 1910 1917 1918	23 19 17 17	Jim Kaat	
9* 8** 8	Bert Blyleven Camilo Pascual Walter Johnson Walter Johnson	1961 1910 1917 1918	23 19 17	Jim Kaat Bob Porterfield Case Patten	


ALL-TIME TOP TEN

SINGLE SEASON

CAREER

	SINGLE SEASON			CAREER	
47	Joe NathanSAVES	2009	260	Joe NathanSAVES -	2004-11
45*	Eddie Guardado		254	Rick Aguilera	
44	Joe Nathan		120	Glen Perkins	
43	Joe Nathan		116	Eddie Guardado	
42	Jeff Reardon		108	Ron Davis	
42	Rick Aguilera		104	Jeff Reardon	
41	Rick Aguilera		96	Firpo Marberry	
41	Eddie Guardado		88	Al Worthington	
39	Joe Nathan		76	Ron Perranoski	
38	Rick Aguilera		54	Mike Marshall	
30			J4		
370.0*	Walter Johnson	1010	5923.0	INNINGS PITCH	ED-1007.07
				Walter Johnson	
371.2	Walter JohnsonWalter Johnson		3014.1	Jim Kaat Bert Blyleven	
371.0*			2566.2		
368.0	Walter Johnson		2465.0	Camilo Pascual	
357.2	Case Patten		2451.0	Brad Radke	
346.0*	Walter Johnson		2059.1	Case Patten	
336.2*	Walter Johnson		1899.1	Dutch Leonard	
328.0	Walter Johnson		1883.1	Jim Perry	
327.0*	Alvin Crowder		1819.1	Sid Hudson	
325.0	Walter Johnson		1776.0	Tom Hughes	1904-13
325.0	Bert Blyleven	1973			
	WALKS -	150	, <u>-</u>	WALKS -	
146	Bobo Newsom		1355	Walter Johnson	1907-27
143	Ken Chase		909	Camilo Pascual	
137	Jim Shaw	1914	729	Jim Kaat	1959-73
128	Eric Erickson	1920	720	Sid Hudson	1940-52
127	Jim Hughes	1975	694	Walt Masterson	
124	Jimmie Deshong	1937	688	Jim Shaw	
123	Jim Shaw	1917	674	Bert Blyleven	
122	Walt Masterson	1948	572	Bump Hadley	1926-31, 35
119	Joe Boehling	1915	568	Firpo Marberry	1923-32, 36
116*	Rich Robertson	1996	567	Tom Hughes	1904-13
	STRIKEOUTS			STRIKEOUTS	
313*	Walter Johnson	1910	3508	Walter Johnson	1907-27
303*	Walter Johnson		2035	Bert Blyleven	
265*	Johan Santana	2004	1885	Camilo Pascual	
258	Bert Blyleven		1851	Jim Kaat	
249	Bert Blyleven		1467	Brad Radke	1995-06
243*	Walter Johnson		1381	Johan Santana	2000-07
245	Johan Santana		1214	Frank Viola	
238*	Johan Santana		1025	Jim Perry	
235	Johan Santana		887	Dave Goltz	
234	Dean Chance		884	Tom Hughes	
50*	Bert BlylevenBert Blyleven	1986	326	Brad Radke	WED1995-06
46	Bert Blyleven		279	Jim Kaat	
43	Pedro Ramos		243	Bert Blyleven	
40**	Brad Radke		214	Camilo Pascual	
39*	Pedro Ramos		213	Frank Viola	
	Jim Perry		209	Pedro Ramos	
34×				Jim Perry	
		1958			
38	Pedro Ramos		166		1998-2003
38 38*	Pedro Ramos	2006	149	Eric Milton	
38 38* 37	Pedro Ramos	2006		Eric Milton	2000-07
38 38* 37	Pedro Ramos Carlos Silva Frank Viola Mike Smithson* and Eric Milton	2006	149 144	Eric Milton Johan Santana Chuck Stobbs and Kyle Lohse	2000-07 1953-61 and 2001-06
38 38* 37 35	Pedro Ramos Carlos Silva Frank Viola Mike Smithson* and Eric Milton		149 144 128	Eric Milton	2000-07 1953-61 and 2001-06
38 38* 37 35 .837*	Pedro Ramos Carlos Silva Frank Viola Mike Smithson* and Eric Milton		149 144 128	Eric Milton	2000-07 1953-61 and 2001-06 GE
38 38* 37 35 .837* .800*	Pedro Ramos Carlos Silva Frank Viola Mike Smithson* and Eric Milton		149 144 128 .717 .698	Eric Milton Johan Santana Chuck Stobbs and Kyle Lohse WIN PERCENTA Juan Berenguer (33-13) Dutch Reuther (30-13)	2000-07 1953-61 and 2001-06 GE
38 38* 37 35 .837* .800*	Pedro Ramos Carlos Silva Frank Viola Mike Smithson* and Eric Milton		.717 .698 .679	Eric Milton	
38 38* 37 35 .837* .800* .800 .800*	Pedro Ramos Carlos Silva Frank Viola. Mike Smithson* and Eric Milton		.717 .698 .679	Eric Milton Johan Santana Chuck Stobbs and Kyle Lohse WIN PERCENTA Juan Berenguer (30-13) Dutch Reuther (30-13) Stan Coveleski (36-17) Johan Santana (93-44)	2000-07 1953-61 and 2001-06 GE 1987-90 1925-26 1925-27 2000-07
38 38* 37 35 .837* .800* .800* .800*	Pedro Ramos Carlos Silva Frank Viola Mike Smithson* and Eric Milton		.717 .698 .679 .622	Eric Milton Johan Santana Chuck Stobbs and Kyle Lohse WIN PERCENTA Juan Berenguer (33-13) Dutch Reuther (30-13) Stan Coveleski (36-17) Johan Santana (93-44) Firpo Marberry (117-71)	2000-07 1953-61 and 2001-06 GE 1987-90 1925-26 1925-27 2000-07 1923-36
38 38* 37 35 837* .800* .800* .800* .800*	Pedro Ramos Carlos Silva Frank Viola Mike Smithson* and Eric Milton	2006 1986 84 and 2000/01 1913 1925 1931 2003 2006 1988	.717 .698 .679 .622 .611	Eric Milton Johan Santana Chuck Stobbs and Kyle Lohse WIN PERCENTA Juan Berenguer (33-13) Dutch Reuther (30-13) Stan Coveleski (36-17) Johan Santana (93-44) Firpo Marberry (117-71) Jesse Crain (33-21)	2000-07 1953-61 and 2001-06 GE
38 38* 37 335 837* 800* 800* 800* 800* 774*	Pedro Ramos Carlos Silva Frank Viola. Mike Smithson* and Eric Milton		.717 .698 .679 .679 .622 .611	Eric Milton Johan Santana Chuck Stobbs and Kyle Lohse WIN PERCENTA Juan Berenguer (33-13) Dutch Reuther (30-13) Stan Coveleski (36-17) Johan Santana (93-44) Firpo Marberry (117-71) Jesse Crain (33-21) Bill Campbell (32-21)	2000-07 1953-61 and 2001-06 GE 1987-90 1925-26 1925-27 2000-07 1923-36 2004-10 1973-76
838 388 377 35 837* 800* 800* 800* 800* 774* 773* 769	Pedro Ramos Carlos Silva Frank Viola Mike Smithson* and Eric Milton	2006 1986 84 and 2000/01 1913 1925 1931 2003 2006 1988 1976 1969	.717 .698 .679 .679 .622 .611 .604	Eric Milton Johan Santana Chuck Stobbs and Kyle Lohse WIN PERCENTA Juan Berenguer (33-13) Dutch Reuther (30-13) Stan Coveleski (36-17) Johan Santana (93-44) Firpo Marberry (117-71) Jesse Crain (33-21) Bill Campbell (32-21) Sam Jones (50-33)	2000-07 1953-61 and 2001-06 GE 1987-90 1925-27 2000-07 1923-36 2004-10 1973-76
38 38* 37 35 .837* .800* .800* .800* .800* .774* .773* .769 .769	Pedro Ramos Carlos Silva Frank Viola Mike Smithson* and Eric Milton	2006 1986 84 and 2000/01 1913 1925 1931 2003 2006 1988 1976 1969 2004	149 144 128 717 .698 .679 .622 .611 .604 .602 .599	Eric Milton Johan Santana Chuck Stobbs and Kyle Lohse WIN PERCENTA Juan Berenguer (33-13) Dutch Reuther (30-13) Stan Coveleski (36-17) Johan Santana (93-44) Firpo Marberry (117-71) Jesse Crain (33-21) Bill Campbell (32-21) Sam Jones (50-33) Walter Johnson (417-279)	2000-07 2000-07 2000-07 2000-07 2000-07 2000-07 2000-07 2004-10 2004-10 1973-76 1928-31
39* 38 38* 37 35 	Pedro Ramos Carlos Silva Frank Viola Mike Smithson* and Eric Milton	2006 1986 84 and 2000/01 1913 1925 1931 2003 2006 1988 1976 1969 2004	.717 .698 .679 .679 .622 .611 .604	Eric Milton Johan Santana Chuck Stobbs and Kyle Lohse WIN PERCENTA Juan Berenguer (33-13) Dutch Reuther (30-13) Stan Coveleski (36-17) Johan Santana (93-44) Firpo Marberry (117-71) Jesse Crain (33-21) Bill Campbell (32-21) Sam Jones (50-33)	2000-07

* led league; ** tied for league lead; + led major leagues bold indicates still active with Twins; Career batting based on 2000 at-bats; Season pitching records based on 120 innings pitched; Career pitching records based on 500 innings pitched; Career win percentage determined by at least 25 wins





YEAR TO YEAR



TWINS YEARLY STANDINGS

YEAR 1961	WON 25	LOST 41	TIED 0	PCT. .379	POS. 9	GA/GB -17.5	MANAGER Lavagetto	ATTENDANCE
1301	45	49	1	.479		17.5	Mele	
	70	90	1	.438	7	-38.0	Combined	1,256,723
1962	91	71	1	.562	2	-5.0	Mele	1,433,116
1963	91	70	0	.565	3	-13.0	Mele	1,406,652
1964	79	83	1	.488	T-6	-20.0	Mele	1,207,514
1965		60	0	.630	1	+7.0	Mele	1,463,268
1966		73	0	.549	2	-9.0	Mele	1,259,374
1967		25	0	.500	6	-6.0	Mele	
	66	46	2	.589	and Con		Ermer	
	91	71	2	.562	T-2	-1.0	Combined	1,483,547
1968		83	0	.488	7	-24.0	Ermer	1,143,257
1969		65	0	.599	1	+9.0	Martin	1,349,327
1970		64	0	.605	1	+9.0	Rigney	1,261,887
1971		86	0	.463	5	-26.5	Rigney	940,858
1972		34	0	.514	3	-9.5	Rigney	
	41 77	43	0	.488	3	15.5	Quilici	707 001
1973		77 81	0	.500		-15.5 -13.0	Combined	797,901
		80	1	.500 .506	3	-8.0	Quilici	907,499
1974 1975		83	0	.478	4	-20.5	Quilici Quilici	662,401 737,156
1976		77	0	.525	3	-5.0	Mauch	715,394
1977		77	0	.523	4	-17.5	Mauch	1,162,727
1978		89	0	.451	4	-17.3	Mauch	787,878
1979		80	0	.506	4	-6.0	Mauch	1,070,521
1980		71	0	.432	4	-26.5	Mauch	1,070,021
1000	23	13	0	.639		20.0	Goryl	
	77	84	Ö	.478	3	-19.5	Combined	769,206
1981 (1)	11	25	ĺ	.306	6	-11.5	Goryl	700,200
2002 (1)	6	14	0	.300	Element		Gardner	
	17	39	1	.304	7	-18.0	Combined	
1981 (2)		29	Ō	.453	4	-6.0	Gardner	469,206
1982		102	0	.370	7	-33.0	Gardner	921,186
1983		92	0	.432	T-5	-29.0	Gardner	858,939
1984		81	0	.500	T-2	-3.0	Gardner	1,598,692
1985		35	0	.436	6	-7.5	Gardner	
	50	50	0	.500			Miller	
	77	85	0	.475	T-4	-14.0	Combined	1,651,814
1986	59	80	0	.425	7	-21.5	Miller	40 15 16 10
	12	11	0	.522			Kelly	
	71	91	0	.438	6	-21.0	Combined	1,255,453
1987	85	77	0	.525	1	+2.0	Kelly	2,081,976
1988		71	0	.562	2	-13.0	Kelly	3,030,672
1989		82	0	.494	5	-19.0	Kelly	2,277,438
1990		88	0	.457	7	-29.0	Kelly	1,751,584
1991		67	0	.586	1	+8.0	Kelly	2,293,842
1992		72	0	.555	2	-6.0	Kelly	2,482,428
1993		91	0	.438	T-5	-23.0	Kelly	2,048,673
1994		60	0	.469	4	-14.0	Kelly	1,398,565
1995		88	0	.389	5	-44.0	Kelly	1,057,667
1996		84	0	.481	4	-21.5	Kelly	1,437,352
1997		94	0	.420	4	-18.5	Kelly	1,411,064
1998		92	0	.432	4	-19.0	Kelly	1,165,980
1999 2000		97	1	.394	5	-33.0	Kelly	1,202,829
		93	0	.426	5	-26.0	Kelly	1,059,715
2001		77 67	0	.525	2	-6.0	Kelly	1,782,926
2003		72	0	.584 .556	1	+13.5 +4.0	Gardenhire Gardenhire	1,924,473 1,946,011
2004		70	0	.568	1	+4.0	Gardenhire	
2005		79	0	.512	3	-16.0	Gardenhire	1,911,418
2006		66	0	.593		+1.0		2,304,243 2,285,018
2007		83	0	.488	1 3	-17.0	Gardenhire Gardenhire	
2008		75	0	.540	2	-17.0	Gardenhire	2,296,383 2,302,431
2009		76	0	.534	1	+1.0	Gardenhire	2,416,237
2010		68	0	.580	1	+6.0	Gardenhire	3,223,640
2011		99	0	.389	5	-32.0	Gardenhire	3,168,107
2012		96	0	.407	5	-22.0	Gardenhire	2,776,354
2013		96	0	.407	4	-27.0	Gardenhire	2,477,644
2014		92	0	.432	5	-20.0	Gardenhire	2,250,606
2015		79	0	.512	2	-12.0	Molitor	2,220,054
2016		103	0	.364	5	-35.5	Molitor	1,963,912
		100						
	85	77	0	.525	2 (WC)	-170	Molitor	2 051 279
2017		77 84	0	.525 .481	2 (WC) 2	-17.0 -13.0	Molitor Molitor	2,051,279 1,959,197

TWINS SEASON OPENER INFORMATION SEASON OPENER RECORD: 25-33

DATE	OPPONENT	W/L SCORE	WINNING PITCHER	LOSING PITCHER	ATTENDANCE
4-11-61	at New York	W 6-0	Ramos	Ford	14,607
4-10-62	at Kansas City	L 2-4	Rakow	Kralick	21,012 22,091
4-9-63	Cleveland	L 4-5 W 7-6 W 5-4	Grant	Pascual	22,091
4-14-64 4-12-65	at Cleveland New York	W 7-6 W 5-4 W 2-1	Perry Fosnow	Walker Ramos	25,617 15,388
4-12-00 4-12-00	Kansas City	W 3-4 W 2-1	Grant	Hunter	21,658
4-12-66 4-11-67	at Baltimore	L 2-1 L 3-6	Drabowsky	Kaat	39,812
4-10-68	at Washington	W 2 0	Chance	Pascual	32,012
4-8-69	at Washington at Kansas City	W 2-0 L 3-4	Drabowsky	Grzenda	32,063 17,688
4-7-70	at Chicago	W 12-0	Perry	John	11,473
4-7-70 4-6-71	Milwaukee	2-7 L 3-4	Pattin	Perry	18.823
4-15-72	at Oakland	L 3-4	Locker	Perry LaRoche	18,823 9,912
4-6-73	at Oakland	W 8-3	Blyleven	Hunter	38 207
4-5-74	at Kansas City	W 6-4	Campbell	McDaniel	31,781 28,787 28,947
4-5-74 4-8-75 4-9-76	at Texas	W 11-4	Blyleven	Jenkins	28,787
4-9-76	at Texas	L 1-2 1 4-7	Perry	Campbell	28,947
4-9-77	at Oakland	L 4-7	Torrez	Schueler	12,562
4-5-78	at Seattle	L 2-3 W 5-3 W 9-7	Abbott	Goltz Langford McCatty	45,235
4-6-79 4-10-80	at Oakland	W 5-3	Goltz	Langford	10,387 24,415
4-10-80 4-9-81	at Oakland Oakland	L 9-7	Corbett Norris	Micharty	42,658
4-9-81 4-6-82	Seattle	L 1-5 I 7-11		Koosman	42,000
4-5-83	Detroit		Bannister Morris	Redfern Havens	52,279 30,961
4-3-84	Detroit	1-8	Morris	Williams	34,381
4-9-85	at California	W 6-2	Viola	Witt	35,244
4-8-86	at Oakland	W 3-2	Viola	Codiroli	44.726
4-7-87	Oakland	W 5-4	Frazier	Codiroli Krueger	43,548
4-8-86 4-7-87 4-5-88	at New York	0-8	Rhoden	Viola	55.802
4-4-89	New York	2-4	John	Viola	52.394
4-9-90 4-9-91	at Oakland	L 3-8 L 2-7 W 4-2	Stewart Stewart	Anderson	48,219 44,373
4-9-91	at Oakland	L 2-7	Stewart	Morris	44,373
4-6-92	at Milwaukee	W 4-2	Willis	Nunez	52,470
4-6-93 4-5-94	Chicago California	L 5-10	McDowell	Tapani	51,617
4-5-94	California	L 2-8	Langston	Tapani	41,012
4-26-95 4-1-96	at Boston	L 0-9 W 8-6	Sele	Erickson	32,980
4-1-96	Detroit	W 8-6	Radke	Lira	30,185
4-1-97 4-1-98	Detroit at Toronto	W 7-5 L 2-3	Naulty Clemens	Miceli	43,216 41,387
4-1-96 4-6-99	Toronto	W 6-1	Radke	Tewksbury	45,601
4-6-99 4-3-00	Tampa Bay	W 0-1 L 0-7	Trachsel	Hentgen Radke	43,830
4 3 01	at Detroit	W 3-2	Radke	Weaver	40,104
4-3-01 4-1-02	at Kansas City	W 3-2 W 8-6	Romero	Bailey	40.60
3-31-03	at Detroit	W 3-1	Radke	Maroth	40,427
4-5-04	Cleveland	W 7-4	Rincon	Durbin	49 584
4-4-05	at Seattle	Ĺ 1-5	Moyer	Radke	46.249
4-4-06	at Toronto	L 3-6	Halladay	Santana	46,249 50,449
4-2-07 3-31-08	Baltimore	W 7-4	Santana	Bedard	48 711
3-31-08	Los Angeles - Al	W 3-2 L 1-6	Hernandez	Weaver	49 596
4-6-09	Seattle	L 1-6	Hernandez	Liriano	48,514
4-5-10	at Los Angeles - AL	Ī. 3-6	Weaver	Baker	43,504
4-1-11	at Toronto	L 3-13	Romero	Pavano	47,984 46,773
4-6-12	at Baltimore Detroit	L 2-4	Arrieta	Pavano	46,773
4-1-13 3-31-14	Detroit	Ţ Ž-4	Verlander	Worley	38,282
	at Chicago-AL	L 3-5	Sale	Nolasco	37,422 45.030
4-6-15 4-4-16	at Detroit at Baltimore	L 0-4 L 2-3	Price	Hughes	45,030 45,785
4-4-16 4-3-17	vs. Kansas City	L 2-3 W 7-1	Britton Santana	Jepsen Strahm	45,785 39,615
4-3-17 3-29-18	at Baltimore	VV /-1	Salifalia	Rodney	45,469

	SINGLE-DATE ATTENDANCE REC	ORDS IN MINNESOTA BY EAC	H CLUB
CLUB	TOP ATTENDANCE	DAY/NIGHT	DAT
Arizona	31,497	Night Night	Sunday, June 22, 200
Atlanta	40,001	Night	Friday, June 11, 201
Baltimore	52,284	Night	Friday, July 22, 198
Boston	44,091	Night Night Night Night Night Night	Tuesday, July 5, 198
Chicago-AL	51,617 42,304	Night	Tuesday, April 6, 199
Chicago-NL	42,304	Night	Saturday, June 24, 200
Cincinnati	35,034	Night	Friday, July 6, 200
Cleveland	49,653	Night	Saturday, April 29, 198
Colorado	40,814	Night	Wednesday, June 16, 201
Detroit	54,088	Day Day	Tuesday, October 6, 200
Houston Kansas City	39,659	Day	Sunday, June 21, 200
Kansas City	53,106	Day	Sunday, Sept. 27, 198
LUS MITRETES-ML	32.023	Night	Saturday, Oct. 1, 198
Los Angeles-NL	39,775	Night	Tuesday, June 28, 201
Miami	29,448	Day	Sunday, June 9, 200
Milwaukee	52,293	Night Night	Saturday, July 9, 198
New York-AL	52,394	Night	Tuesday, April 4, 198
New York-NL	30,913 52,008	Day Night	Monday, August 19, 201 Saturday, June 4, 198
Dakland	52,008	Night	Saturday, June 4, 198
Philadelphia	32,622	Night	Tuesday, June 12, 201
Pittsburgh	37,273	Day	Wednesday, July 29, 201
San Diego	28,852	Night Day Night Night Night	Wednesday, July 29, 201 Tuesday, September 12, 201
San Francisco	25,613	Night	weullesuay, Julie 13, 200
St. Louis	35,002	Night	Saturday, June 27, 199
Seattle	52,279	Night	Tuesday, April 6, 198
Tampa Bay	43,830	Night	Monday, April 3, 200
Texas	53,031	Night Night	Friday, April 10, 199
Toronto	53,067	Night	Friday, April 8, 198
Washington	24,793	Day	Thursday, June 19, 200

OPENING DAY LINEUPS 1961-1984

Weralles S. Green CF Green CF Rollins Green CF Power 18 Power 18 Millebrew 15 Allison Millebrew	1961		1962	O DAI LII	1963		1964	
Green	at New York		at Kansas City				at Cleveland	Pos.
Milebrow 18	Versalles		Green	CF	Green	CF	Rollins	3E
Allison F	Green	CF	Power	1B	Power	1B	Oliva	R
Milston	Killebrew	1B	Killebrew	LF	Killebrew	LF	Allison	11
Sate	emon	LF	Allison	RF	Allison	RF	Hall	CI
Service Serv	Allison	RF	Battey	C	Allen	2B	Killebrew	LF
	Battey	C		2B	Battey		Battey	(
			Versalles	SS				SS
Ramps	Gardner							2B
Mar. Mele Mgr. Mele Mgr. Mele Mgr. Mele Mgr. Mele Mgr. Mele Mgr.								P
1960								Mgr.
vs. New York Pos. vs. Kansas City Pos. at Battimore Pos. at Washington P Versalles SS Versalles SS Towar CF Rodins 38 Carew Rindall 28 Valdespino LF Rollins 38 Carew Bolliva RF Killebrew 18 Killebrew 18 Killebrew Hall CF Carew 28 Roseboro Hall CF Carew 28 Roseboro Hallion LF Battey C Battey C Hennandez Zimmeman C Allen 29 Versalles SS Uhlaender Kosta P Grant P Kata P Chance Ermer Allender 1898 1970 1972 1972 1972 1972 1972 1898 1970 1974 1972 1972 1972 1972 1972 1972 1972	Luvugotto	mg.	more.	mg.	mole	mg.	INICIO	mg.
Versalles SS Versalles SS Tovar CF Tovar	1965		1966		1967		1968	
Versalles SS Versalles SS Toyar CF Toyar	vs. New York	Pos.	vs. Kansas City	Pos.	at Baltimore	Pos.	at Washington	Pos.
Kindall 28							Tovar	3B
Relinins 3B	Kindall		Valdespino			3B	Carew	2B
Diliva								RF
Millebrew 18								1B
Mail								LF
Allson								C
Trimmerman C								SS
Mart P								CF
1969								. P
at Kanasa City Pos. at Chicago Pos. vs. Milwaukee Pos. at Oakland P Dovar Carew 2B Carew 2B Carew 2B Thompson Oliva RF Killebrew 3B Oliva RF Carew 2B Thompson Killebrew 3B Oliva RF Killebrew 3B Killebrew Killebrew 3B Oliva RF Killebrew 3B Killebrew Reses 1B Alyaa LF Reses 1B Darwin Reses 1B Alyaa LF Reses 1B Darwin Reses 1B Alexan Alexan SS Solderholm SS Solderholm Kosebor C Cadenas SS Millewald C Reof Balai Perry P Perry P Perry P Blyeen Rigney Mg Balai Al fansas City <td< td=""><td>iviele</td><td>Mgr.</td><td>Mele</td><td>Mgr.</td><td>Mele</td><td>Mgr.</td><td>Ermer</td><td>Mgr.</td></td<>	iviele	Mgr.	Mele	Mgr.	Mele	Mgr.	Ermer	Mgr.
at Kansas City Pos. at Chicago Pos. vs. Milwauke Pos. at Oakland P Tomor Defension Carew 2B Carew 2B Carew 2B Thompson Oliva RF Killebrew 3B Oliva RF Killebrew 3B Killebrew Resea 1B Oliva RF Killebrew 3B Killebrew Resea 1B Oliva RF Killebrew 3B Killebrew Restee 1B Oliva RF Killebrew 3B Killebrew Resea 1B Alyaa LF Resea 1B Darwin Resea 1B Alyaa LF Resea 1B Darwin Hall P Perry Perry P Perry P Byeen Hall P Perry P Perry P Perry P Byeen 1873 3 3 18 Alfanzas <t< td=""><td>1000</td><td></td><td>1070</td><td></td><td>1071</td><td></td><td>1072</td><td></td></t<>	1000		1070		1071		1072	
Towar		Pos		Poc		Poc		Poo
Carew 2B								Pos.
Oliva								RF
Killebrew 3B								SS
Mettles								2B
Reese 1B Reese 1B Alpea LF Brye Cardenas SS Mitterwald C Cardenas SS Soderhofm Roseboro C Cardenas SS Mitterwald C Rof Hall P Perry P Perry P Byleven Hall P Pos. at Teas P Byleven P Davin RF Oliva DB Lare Braun H								1B
Cardenas SS	Nettles		Alyea				Darwin	CF
Roseboro C Cardenas SS Mitterwald C Roof Hall P Perry P Perry P Blyeen Martin Mgr. Rigney Mgr. Rigney Mgr. Rigney M 1973 1976 at Garew 28 at Kansas City Pos. at Texas Pos. at Texas P Garew 28 Carew 28 Bostock CF Ford Ford D Carew 28 Carew 28 Bostock CF Ford D Carew 28 Carew 28 Bostock CF Ford Braun B Darwin RF Hisle LF Braun Braun B Darwin RF Hisle LF Braun B Morbinegar Millebrew DH Bostock LIS B Morbinegar Millebrew DH Bostock LIS Braun B McKay Millebrew DH McKay	Reese	1B	Reese	1B		LF	Brye	LF
Hall	Cardenas	SS	Mitterwald	C	Cardenas	SS	Soderholm	3B
	Roseboro	C	Cardenas	SS	Mitterwald	C	Roof	C
1973	Hall	Р	Perry	P	Perry	P	Blyleven	P
1973	Martin	Mgr.		Mgr.	Rigney	Mgr.		Mgr.
at Oakland Pos. at Kansas City Pos. at Texas Pos. at Texas P Carew 2B Carew B Bunder B Carew Bunder Bunder </td <td></td> <td></td> <td></td> <td></td> <td></td> <td></td> <td></td> <td></td>								
Hisle	1973		1974		1975		1976	
Carew 2B Carew 2B Bostock CF Ford Darwin RF Hisle CF Hisle LF Braun Oliva DH Lis 1B Darwin RF Hisle Braun 3B Darwin RF Oliva DH Bostock Lis 1B Killebrew DH Soderholm 3B Wynegar Thompson SS Braun LF Braun 1B McKay Thompson SS Braun LF Braun 1B McKay Holt LF Terrell 3B Borgmann C Thompson Blyleven P Blyleven P Blyleven P Blyleven P Multicrici Mgr. Quilici Mgr. Quilici Mgr. Mauch M 1977 1978 1979 1980 at Oakland PS 1980 Cuilici Mgr. Mauch <td< td=""><td>at Oakland</td><td>Pos.</td><td>at Kansas City</td><td>Pos.</td><td>at Texas</td><td>Pos.</td><td>at Texas</td><td>Pos.</td></td<>	at Oakland	Pos.	at Kansas City	Pos.	at Texas	Pos.	at Texas	Pos.
Darwin RF Hisle CF Hisle LF Braum Oliva DH Lis 1B Darwin RF Hisle Braun 3B Darwin RF Oliva DH Bostock Lis 1B Killebrew DH Soderholm 3B Wynegar Thompson SS Braun LF Braun 1B McKay Mitterwald C Hundley C Thompson SS Terrell Holt LF Terrell 3B Borgmann C Thompson Blyleven P Blyleven P Blyleven Ouilici Mgr. Quilici Mgr. Quilici Mgr. Mauch N 1977 1978 1978 1979 1980 1979 1980 1979 1980 1980 1979 1980 1980 1980 1980 1980 1980 1980 198	Hisle	CF	Ferrer	SS	Carew	2B	Carew	1B
Oliva DH Lis 1B Darwin RF Hisle Braun 3B Darwin RF Oliva DH Bostock Lis 1B Killebrew DH Soderholm 3B Wynegar Thompson SS Braun LF Braun 1B McKay Mitterwald C Hundley C Thompson SS Terrell Holt LF Ierrell 3B Borgmann C Thompson Blyleven P Blyleven P Blyleven P Blyleven Quilici Mgr. Quilici Mgr. Mauch N 1977 1978 1978 1980 at Oakland Pos. Smalley Smalley	Carew	2B	Carew	2B	Bostock	CF	Ford	RF
Braun 3B Darwin RF Oliva DH Bostock Lis 1B Killebrew DH Soderholm 3B Wynegar Thompson SS Braun LF Braun 1B McKay Mitterwald C Hundley C Thompson SS Terrell Holt LF Terrell 3B Borgmann C Thompson Blyleven P Blyleven P Blyleven P Blyleven Quilici Mgr. Quilici Mgr. Quilici Mgr. Mauch M 1977 1978 1978 1980 1980 1980 1980 1980 1980 1980 198	Darwin	RF	Hisle	CF	Hisle	LF	Braun	DH
Braun 3B Darwin RF Oliva DH Bostock Lis 1B Killebrew DH Soderholm 3B Wynegar Thompson SS Braun LF Braun 1B McKay Mitterwald C Hundley C Thompson SS Terrell Holt LF Terrell 3B Borgmann C Thompson Blyleven P Blyleven P Blyleven P Blyleven Quilici Mgr. Quilici Mgr. Quilici Mgr. Mauch M 1977 1978 1978 1980 1980 1980 1980 1980 1980 1980 198	Oliva	DH	Lis	1B	Darwin	RF	Hisle	LF
Lis 1B Killebrew DH Soderholm 3B Wynegar Thompson SS Braun LF Braun 1B Mckay Mitterwald C Hundley C Thompson SS Terrell Holt LF Terrell 3B Borgmann C Thompson Blyleven P Blyleven P Blyleven P Blyleven P Blyleven P Blyleven P Blyleven Mgr. Quilici Mgr. Quilici Mgr. Mauch Mgr. Quilici Mgr. Quilici Mgr. Mauch Mgr.								CF
Thompson SS								C
Mitterwald C Hundley C Thompson SS Terrell Holt LF Terrell 3B Borgmann C Thompson Blyleven P Blylev								3B
Holt LF Terrell 3B Borgmann C Thompson Blyleven P Blyleven D Blyle								2B
Blyleven P Blyleven P Blyleven P Blyleven P Blyleven Quilici Mgr. Quilici Mgr. Quilici Mgr. Mgr. Mauch Ms. 1977 1978 1978 1978 1978 1978 1979 1979 1970								SS
1977								
1977								P
at Oakland Pos. Ubbage 3B Cubbage Smalley SS Smalley Smalley Smalley SS Smalley Smalley SS Smalley All Ams DH Castino Codwin Pos Smalley All Ams DH Castino Codwin For Powell Castino All Ams DH Castino All Ams DH Castino All Ams DH Castino All Ams DH Castino All Ams	Quilici	Wgr.	Quilici	Wigi.	Quilici	wgr.	Maucii	Mgr.
at Oakland Pos. Ubbage 3B Cubbage Smalley SS Smalley Smalley Smalley SS Smalley Smalley SS Smalley All Ams DH Castino Codwin Pos Smalley All Ams DH Castino Codwin For Powell Castino All Ams DH Castino All Ams DH Castino All Ams DH Castino All Ams DH Castino All Ams	1077		1079		1070		1000	
Wynegar C Powell RF Cubbage 3B Cubbage Smalley SS Smalley SS Wilfong Carew 1B Landreaux LF Smalley Bostock CF Adams DH Jackson 1B Landreaux Hisle LF Wynegar C Adams DH Goodwin Ford RF Ford CF Wynegar C Sofield RF Ford CF Wynegar C Sofield RF Wynegar Cubbage 3B Norwood LF Norwood CF Powell Raandall 2B Castino Goltz P Wynegar Castino Goltz P Woosman Mauch Mgr. Mgr. <		Doc		Doo		Doo		Pos.
Smalley SS Smalley SS Milfong Carew 1B Carew 1B Landreaux LF Smalley Bostock CF Adams DH Jackson 1B Landreaux Hisle LF Wynegar C Adams DH Goodwin Ford RF Ford CF Wynegar C Sofield Kusick DH Cubbage 3B Sofield RF Wynegar Cubbage 3B Norwood LF Norwood CF Powell Randall 2B Wilfong 2B Wilfong 2B Castino Goltz P Goltz P Koosman Mauch Mgr. Mauch Mgr. Mauch Mgr. Mauch M 1981 1982 1983 1984 vs. Oakland Pos. vs. Detroit Pos.								1B
Carew 1B Carew 1B Landreaux LF Smalley Bostock CF Adams DH Jackson 1B Landreaux Hisie LF Wynegar C Adams DH Goodwin Ford RF Ford CF Wynegar C Sofield Kusick DH Cubbage 3B Sofield RF Wynegar Cubbage 3B Norwood CF Powell Powell RR Wynegar C Sofield RF Wynegar C Sofield RF Wynegar Co Sotton B Castino B Restrin Mac <td< td=""><td></td><td></td><td></td><td></td><td></td><td></td><td></td><td>2B</td></td<>								2B
Bostock CF Adams DH Jackson 1B Landreaux Hisie LF Wynegar C Adams DH Goodwin Ford RF Ford CF Wynegar C Sofield Kusick DH Cubbage 3B Sofield RF Wynegar Cubbage 3B Norwood LF Norwood CF Powell Randall 2B Wilfong 2B Wilfong 2B Castino Goltz P Goltz P Koosman Mauch Mgr. Mgr. Mauch Mgr. Mgr. Mauch Mgr. Mgr. Mgr. Mgr. Mgr. Mgr. Mgr. Mgr								
Hisle LF Wynegar C Adams DH Goodwin Ford RF Ford CF Wynegar C Sofield Kusick DH Cubbage 38 Sofield RF Wynegar C Wynegar C Wynegar C Wynegar C Wynegar C C Sofield RF Cubbage 38 Norwood LF Norwood CF Powell Randall 2B Wilfong 2B Wilfong 2B Castino Goltz P Goltz P Goltz P Koosman Mauch Mgr. Mauch Mgr. Mauch Mgr. Mauch Mgr. Mauch Ngr. Mauch								SS
Ford RF Ford CF Wynegar C Sofield Kusick DH Cubbage 3B Sofield RF Wynegar Cubbage 3B Norwood CF Powell Randall 2B Wilfong 2B Wilfong 2B Castino Goltz P Goltz P Goltz P Koosman Mauch Mgr. Mauch Mgr. Mauch Mgr. Mauch Mgr. Mauch 1981 1982 1983 1984 vs. Oakland Pos. vs. Seattle Pos. vs. Detroit Pos. vs. Detroit P Powell RF Eisenreich CF Eisenreich CF Eisenreich Wilfong 2B Ward DH Castino 2B Teufel Castino 3B Engle RF Ward LF Hrbek Smalley SS Smalley SS Hrbek 1B Brunansky Adams DH Hrbek 1B Brunansky RF Gaetti 3B Gaetti Hatcher 1B Wynegar C Bush DH Hatcher Johnston CF Wilfong 2B Laudner C Smith C Hatcher LF Faedo SS Faedo Koosman P Redfern P Havens P								LF
Kusick DH Cubbage 3B Sofield RF Wynegar Cubbage 3B Norwood LF Norwood CF Powell Randall 2B Wilfong 2B Wilfong 2B Castino Goltz P Goltz P Koosman Mauch Mgr. Mauch Mgr. Mauch Mgr. Mauch Mgr. Mauch Ngr. Ngr. Ngr. Ngr. Ngr. Ngr. Ngr. Ngr.								DH
Cubbage 3B Norwood LF Norwood CF Powell Randall 2B Wilfong 2B Castino Goltz P Goltz P Koosman Mauch Mgr. Mauch Mgr. Mauch Mgr. 1981 1982 1983 1984 vs. Detroit Pos. vs. Detroit Pos. vs. Detroit Pos. vs. Detroit Pos. Powell RF Eisenreich CF Eisenreich								CF
Randall 2B Wilfong 2B Wilfong 2B Castino Goltz P Goltz P Koosman Mauch Mgr. Mauch Mgr. Mauch M 1981 1982 1983 1984 Vs. Detroit Pos. Vs. Detroit P Koosman P Rediet Description Description CF Eisenreich CF Eisenreich CF Eisenreich CF Eisenreich Description CF Eisenreich Description Description CF Eisenreich Description Description Description Description Description <td></td> <td></td> <td>Cubbage</td> <td></td> <td>Sofield</td> <td></td> <td></td> <td>C</td>			Cubbage		Sofield			C
Goltz P Goltz P Goltz P Goltz P Koosman Mauch Mgr. Mgr. Mgr. Mgr. Mgr. Mgr. Mgr. Mgr.			Norwood		Norwood		Powell	RF
Mauch Mgr. Mach Mgr. Mgr. Mauch Mgr. Mgr. <t< td=""><td>Randall</td><td>2B</td><td>Wilfong</td><td>2B</td><td>Wilfong</td><td>2B</td><td>Castino</td><td>3B</td></t<>	Randall	2B	Wilfong	2B	Wilfong	2B	Castino	3B
1981 1982 1983 1984 vs. Oakland Pos. vs. Seattle Pos. vs. Detroit Pos. vs. Detroit P Powell RF Eisenreich CF Eisenreich CF Eisenreich CF Eisenreich CP Hrbek LF Bush Bruansky FF Bush Brunansky FF Bush Hrbek LB Brunansky FF Bush Geatti Beatti Bactit Bush Geatti Hatcher LB Bush Geatti Bush DH Hatcher Laudne	Goltz	P	Goltz	P	Goltz	P	Koosman	P
1981 1982 1983 1984 vs. Oakland Pos. vs. Seattle Pos. vs. Detroit Pos. vs. Detroit P Powell RF Eisenreich CF Eisenreich CF Eisenreich CF Eisenreich CP Hrbek LF Bush Bruansky FF Bush Brunansky FF Bush Hrbek LB Brunansky FF Bush Geatti Beatti Bactit Bush Geatti Hatcher LB Bush Geatti Bush DH Hatcher Laudne	Mauch	Mgr.	Mauch	Mgr.	Mauch	Mgr.	Mauch	Mgr.
vs. Oakland Pos. vs. Detroit Pos. vs. Detroit Pos. Powell RF Eisenreich CF Eisenreich CF Eisenreich Wilfong 2B Ward DH Castino 2B Teufel Castino 3B Engle RF Ward LF Hrbek Smalley SS Smalley SS Hrbek 1B Brunansky Adams DH Hrbek 1B Brunansky RF Bush Ward LF Gaetti 3B Gaetti 3B Gaetti Hatcher 1B Wynegar C Bush DH Hatcher Johnston CF Wiltong 2B Laudner C Laudner Smith C Hatcher LF Faedo SS Faedo Koosman P Redfern P Havens P Williams								11.8
Powell RF Eisenreich CF Eisenreich CF Eisenreich Wilfong 2B Ward DH Castino 2B Teufel Castino 3B Engle RF Ward LF Hrbek Smalley SS Smalley SS Hrbek 1B Brunansky Adams DH Hrbek 1B Brunansky RF Bush Ward LF Gaetti 3B Gaetti 3B Gaetti Hatcher 1B Wynegar C Bush DH Hatcher Johnston CF Wiltong 2B Laudner C Laudner Smith C Hatcher LF Faedo SS Faedo Koosman P Redfern P Havens P Williams								
Powell RF Eisenreich CF Eisenreich CF Eisenreich Wilfong 2B Ward DH Castino 2B Teufel Castino 3B Engle RF Ward LF Hrbek Smalley SS Smalley SS Hrbek 1B Brunansky Adams DH Hrbek 1B Brunansky RF Bush Ward LF Gaetti 3B Gaetti 3B Gaetti Hatcher 1B Wynegar C Bush DH Hatcher Johnston CF Wiltong 2B Laudner C Laudner Smith C Hatcher LF Faedo SS Faedo Koosman P Redfern P Havens P Williams								Pos.
Wilfong 2B Ward DH Castino 2B Teufel Castino 3B Engle RF Ward LF Hrbek Smalley SS Smalley SS Hrbek 1B Brunansky Adams DH Hrbek 1B Brunansky RF Bush Ward LF Gaetti 3B Gaetti 3B Gaetti Hatcher 1B Wynegar C Bush DH Hatcher Johnston CF Wiffong 2B Laudner C Laudner Smith C Hatcher LF Faedo SS Faedo Koosman P Redfern P Havens P Williams								CF
Castino 3B Engle RF Ward LF Hrbek Smalley SS Smalley SS Hrbek 1B Brunansky Adams DH Hrbek 1B Brunansky RF Bush Ward LF Gaetti 3B Gaetti 3B Gaetti Hatcher 1B Wynegar C Bush DH Hatcher Johnston CF Wilfong 2B Laudner C Laudner Smith C Hatcher LF Faedo SS Faedo Koosman P Redfern P Havens P Williams	Wilfong	2B	Ward	DH	Castino	2B	Teufel	2B
Smalley SS Smalley SS Hrbek 1B Brunansky RF Bush Adams DH Hrbek 1B Brunansky RF Bush Ward LF Gaetti 3B Gaetti Hatcher 1B Wynegar C Bush DH Hatcher Johnston CF Wilfong 2B Laudner C Laudner Smith C Hatcher LF Faedo SS Faedo Koosman P Redfern P Havens P Williams								1B
Adams DH Hrbek 1B Brunansky RF Bush ' Ward LF Gaetti 3B Gaetti 3B Gaetti Hatcher 1B Wynegar C Bush DH Hatcher Johnston CF Wilfong 2B Laudner C Laudner Smith C Hatcher LF Faedo SS Faedo Koosman P Redfern P Havens P Williams								RF
Ward LF Gaetti 3B Gaetti Hatcher 1B Wynegar C Bush DH Hatcher Johnston CF Wilfong 2B Laudner C Laudner Smith C Hatcher LF Faedo SS Faedo Koosman P Redfern P Havens P Williams								DH
Hatcher 1B Wynegar C Bush DH Hatcher Johnston CF Wilfong 2B Laudner C Laudner Smith C Hatcher LF Faedo SS Faedo Koosman P Redfern P Havens P Williams								3B
Johnston CF Wilfong 2B Laudner C Laudner Smith C Hatcher LF Faedo SS Faedo Koosman P Redfern P Havens P Williams								LF
Smith C Hatcher LF Faedo SS Faedo Koosman P Redfern P Havens P Williams								C
Koosman P Redfern P Havens P Williams								
								SS
GOLVI MEL GARDER MEL GARDER MEL GARDER MEL GARDER MEL								P
durino and a second a second and a second a second and a second and a second and a	Goryl	Mgr.	Gardner	Mgr.	Gardner	Mgr.	Gardner	Mgr.

OPENING DAY LINEUPS 1985-2008

1985	To see the	1986		1987		1988	
at California	Pos.	at Oakland	Pos.	vs. Oakland	Pos.	at New York	Po
Puckett	CF	Puckett	CF	Gladden	DH	Gladden	
latcher	LF 10	Hatcher	LF 1D	Lombardozzi	2B	Gagne	(
Irbek	1B SS	Hrbek	1B RF	Puckett Gaetti	CF 3B	Puckett Hrbek	1
malley Trunansky	RF	Brunansky Salas	C	Hrbek	1B	Gaetti	3
tenhouse	DH	Gaetti	3B	Brunansky	RF	Bush	Č
aetti	3B	Smalley	DH	Davidson	LF	Brunansky	Ī
eufel	2B	Gagne	SS	Gagne	SS	Nieto	
audner	C	Lombardozzi	2B	Nieto	C	Lombardozzi	2
iola .	P	Viola	P	Blyleven	P	Viola	
ardner	Mgr.	Miller	Mgr.	Kelly	Mgr.	Kelly	Mg
989	Dag	1990	Dan	1991	Dan	1992	De
s. New York ladden	Pos.	at Oakland Gladden	Pos. LF	at Oakland Gladden	Pos.	at Milwaukee Mack	Po
ackman	2B	Bush	RF	Knoblauch	2B	Knoblauch	2
uckett	CF	Puckett	CF	Puckett	RF	Puckett	(
aetti	3B	Hrbek	1B	Hrbek	1B	Davis	[
rbek	1B	Gaetti	3B	Davis	DH	Harper	
audner	C	Harper	C	Harper	C	Larkin	
astillo	RF	Larkin	DH	Pagliarulo	3B	Munoz	
arkin	DH	Gagne	SS	Mack	CF	Leius	
agne	SS	Newman	2B	Gagne	SS	Gagne	30
iola	P P	Anderson	P	Morris	P	Erickson	7.16
elly	Mgr.	Kelly	Mgr.	Kelly	Mgr.	Kelly	M
	mgi.		mgi.		mgi.		IVI
993		1994	Service Control	1995		1996	100
s. Chicago	Pos.	vs. California	Pos.	at Boston	Pos.	vs. Detroit	Po
noblauch	2B	Becker	CF	Knoblauch	2B	Knoblauch	183
lack	LF	Knoblauch	2B	Cole	CF	Becker	
uckett	CF	Puckett	RF	Puckett	RF	Molitor	I
rbek	1B	Winfield	DH	Munoz	DH	Cordova	
infield	DH	Munoz	LF	Maas	1B	Myers	
lunoz	RF	Hrbek	1B	Cordova	LF	Hollins	
arper	C	Walbeck	С	Leius	3B	Stahoviak	1
agliarulo	3B	Leius	3B	Meares	SS	Meares	
eius	SS	Meares	SS	Walbeck	C	Lawton	
apani	P P	Tapani	P	Erickson	P	Radke	
elly	Mgr.	Kelly	Mgr.	Kelly	Mgr.	Kelly	Mg
997		1998		1999		2000	
s. Detroit	Pos.	at Toronto	Pos.	vs. Toronto	Pos.	vs. Tampa Bay	Po:
noblauch	2B	Nixon	CF	Hunter	CF	Walker	2
ecker	CF	Gates	2B	Allen	LF	Guzman	
olitor	DH	Molitor	DH	Walker	2B	Lawton	
ordova	LF	Merced	1B	Coomer	3B	Huskey	. [
awton	RF	Cordova	LF	Lawton	RF	Koskie	3
teinbach	C	Lawton	RF	Cordova	DH	Coomer	
tahoviak	1B	Coomer	3B	Mientkiewicz	1B	Jones	
leares	SS	Steinbach	C	Steinbach	C	LeCroy	
alker	3B	Meares	SS	Guzman	SS	Hunter	200
adke	P	Tewksbury	P	Radke	P	Radke	
elly	Mgr.	Kelly	Mgr.	Valle.	Mgr.		
001				Kelly		Kelly	M
		2002					M
	Pns	2002 at Kansas City		2003		2004	
Detroit	Pos.	at Kansas City	Pos.	2003 at Detroit	Pos.	2004 vs. Cleveland	Po
Detroit uzman	SS	at Kansas City Jones	Pos. LF	2003 at Detroit Jones	Pos.	2004 vs. Cleveland Stewart	Po
Detroit uzman ivas	SS 2B	at Kansas City Jones Guzman	Pos. LF SS	2003 at Detroit Jones Guzman	Pos. LF SS	2004 vs. Cleveland Stewart Rivas	Po
Detroit uzman ivas awton	SS 2B RF	at Kansas City Jones Guzman Mientkiewicz	Pos. LF SS 1B	2003 at Detroit Jones Guzman Hunter	Pos. LF SS CF	2004 vs. Cleveland Stewart Rivas Mientkiewicz	Po
Detroit uzman ivas awton oskie	SS 2B RF 3B	at Kansas City Jones Guzman Mientkiewicz Ortiz	Pos. LF SS 1B DH	2003 at Detroit Jones Guzman Hunter LeCroy	Pos. LF SS CF DH	2004 vs. Cleveland Stewart Rivas Mientkiewicz Koskie	Po
Detroit uzman ivas awton oskie rtiz	SS 2B RF 3B DH	at Kansas City Jones Guzman Mientkiewicz Ortiz Hunter	Pos. LF SS 1B DH CF	at Detroit Jones Guzman Hunter LeCroy Cuddyer	Pos. LF SS CF DH 3B	2004 vs. Cleveland Stewart Rivas Mientkiewicz Koskie Hunter	Po
t Detroit uzman ivas awton oskie rtiz unter	SS 2B RF 3B DH CF	at Kansas City Jones Guzman Mientkiewicz Ortiz Hunter Koskie	Pos. LF SS 1B DH CF 3B	at Detroit Jones Guzman Hunter LeCroy Cuddyer Mientkiewicz	Pos. LF SS CF DH 3B 1B	2004 vs. Cleveland Stewart Rivas Mientkiewicz Koskie Hunter Jones	Po
t Detroit uzman ivas awton oskie rtiz unter ones	SS 2B RF 3B DH CF LF	at Kansas City Jones Guzman Mientkiewicz Ortiz Hunter Koskie Buchanan	Pos. LF SS 1B DH CF 3B RF	at Detroit Jones Guzman Hunter LeCroy Cuddyer Mientkiewicz Mohr	Pos. LF SS CF DH 3B 1B RF	2004 vs. Cleveland Stewart Rivas Mientkiewicz Koskie Hunter Jones LeCroy	Po
t Detroit uzman ivas awton oskie rtiz unter ones	SS 2B RF 3B DH CF LF 1B	at Kansas City Jones Guzman Mientkiewicz Ortiz Hunter Koskie Buchanan Pierzynski	Pos. LF SS 1B DH CF 3B RF	at Detroit Jones Guzman Hunter LeCroy Cuddyer Mientkiewicz Mohr Pierzynski	Pos. LF SS CF DH 3B 1B RF C	2004 vs. Cleveland Stewart Rivas Mientkiewicz Koskie Hunter Jones LeCroy Mauer	Po
Detroit uzman ivas awton oskie rtiz unter ones ientkiewicz ierzynski	SS 2B RF 3B DH CF LF 1B C	at Kansas City Jones Guzman Mientkiewicz Ortiz Hunter Koskie Buchanan Pierzynski Rivas	Pos. LF SS 1B DH CF 3B RF C 2B	at Detroit Jones Guzman Hunter LeCroy Cuddyer Mientkiewicz Mohr Pierzynski Rivas	Pos. LF SS CF DH 3B 1B RF C 2B	vs. Cleveland Stewart Rivas Mientkiewicz Koskie Hunter Jones LeCroy Mauer Guzman	Po
t Detroit uzman ivas awton oskie rtiz unter ones lientkiewicz ierzynski adke	SS 2B RF 3B DH CF LF 1B C	at Kansas City Jones Guzman Mientkiewicz Ortiz Hunter Koskie Buchanan Pierzynski Rivas Radke	Pos. LF SS 1B DH CF 3B RF C C 2B	at Detroit Jones Guzman Hunter LeCroy Cuddyer Mientkiewicz Mohr Pierzynski Rivas Radke	Pos. LF SS CF DH 3B 1B RF C 2B P	2004 vs. Cleveland Stewart Rivas Mientkiewicz Koskie Hunter Jones LeCroy Mauer Guzman Radke	Po
E Detroit uzman ivas swoton oskie rtiz unter nes ientkiewicz erzynski adke	SS 2B RF 3B DH CF LF 1B C	at Kansas City Jones Guzman Mientkiewicz Ortiz Hunter Koskie Buchanan Pierzynski Rivas Radke Gardenhire	Pos. LF SS 1B DH CF 3B RF C 2B	at Detroit Jones Guzman Hunter LeCroy Cuddyer Mientkiewicz Mohr Pierzynski Rivas Radke Gardenhire	Pos. LF SS CF DH 3B 1B RF C 2B	vs. Cleveland Stewart Rivas Mientkiewicz Koskie Hunter Jones LeCroy Mauer Guzman Radke Gardenhire	Po
E Detroit Uzman ivas awton sskie rtiz unter nes ientkiewicz erzynski adke elly 005	SS 2B RF 3B DH CF LF 1B C P Mgr.	at Kansas City Jones Guzman Mientkiewicz Ortiz Hunter Koskie Buchanan Pierzynski Rivas Radke Gardenhire	Pos. LF SS 1B CF 3B RF C C 2B Mgr.	at Detroit Jones Guzman Hunter LeCroy Cuddyer Mientkiewicz Mohr Pierzynski Rivas Radke Gardenhire	Pos. LF SS CF DH 3B 1B RF C 2B P	ys. Cleveland Stewart Rivas Mientkiewicz Koskie Hunter Jones LeCroy Mauer Guzman Radke Gardenhire	Po
Detroit uzman vas who n skie rtiz unter nes ientkiewicz erzynski adke elly 005 Seattle	SS 2B RF 3B DH CF LF 1B C P Mgr.	at Kansas City Jones Guzman Mientkiewicz Ortiz Hunter Koskie Buchanan Pierzynski Rivas Radke Gardenhire 2006 at Toronto	Pos. LF SS 1B DH CF 3B RF C 2B P Mgr.	at Detroit Jones Guzman Hunter LeCroy Cuddyer Mientkiewicz Mohr Pierzynski Rivas Radke Gardenhire 2007 vs. Baltimore	Pos. LF SS CF DH 3B 1B RF C 2B P Mgr.	ys. Cleveland Stewart Rivas Mientkiewicz Koskie Hunter Jones LeCroy Mauer Guzman Radke Gardenhire 2008 ys. Los Angeles-	Po M M
E Detroit Uzman ivas sawton oskie rtiz unter unes ientkiewicz erzynski adke elly D05 i Seattle tewart	SS 2B RF 3B OH CF LF 1B C P Mgr. Pos. LF	at Kansas City Jones Guzman Mientkiewicz Ortiz Hunter Koskie Buchanan Pierzynski Rivas Radke Gardenhire 2006 at Toronto Stewart	Pos. LF SS 1B DH CF 3B RF C 2B P Mgr.	at Detroit Jones Guzman Hunter LeCroy Cuddyer Mientkiewicz Mohr Pierzynski Rivas Radke Gardenhire 2007 vs. Baltimore Castillo	Pos. LF SS CF DH 3B 1B RF C 2B P Mgr.	2004 vs. Cleveland Stewart Rivas Mientkiewicz Koskie Hunter Jones LeCroy Mauer Guzman Radke Gardenhire 2008 vs. Los Angeles- Gomez	Po M M
E Detroit Uzman ivas switon sskie triz unter ientkiewicz ierzynski adke elly DOS S Seattle tewart artlett	SS 2B RF 3B DH CF 1B C P Mgr. Pos. LF SS	at Kansas City Jones Guzman Mientkiewicz Ortiz Hunter Koskie Buchanan Pierzynski Rivas Radke Gardenhire 2006 at Toronto Stewart Castillo	Pos. LF SS 1B CF 3B RF C C 2B P Mgr. Pos. LF 2B	at Detroit Jones Guzman Hunter LeCroy Cuddyer Mientkiewicz Mohr Pierzynski Rivas Radke Gardenhire 2007 vs. Baltimore Castillo Punto	Pos. LF SS CF DH 3B 1B RF C 2B P Mgr. Pos. 2B 3B	2004 vs. Cleveland Stewart Rivas Mientkiewicz Koskie Hunter Jones LeCroy Mauer Guzman Radke Gardenhire 2008 vs. Los Angeles- Gomez Mauer	Po : M MAL Po
Detroit Lizman Vivas Was Word Lizman John Lizman Lizma	SS 2B RF 3B OH CF LF 1B C P Mgr. Pos. LF SS C	at Kansas City Jones Guzman Mientkiewicz Ortiz Hunter Koskie Buchanan Pierzynski Rivas Radke Gardenhire 2006 at Toronto Stewart Castillo Mauer	Pos. LF SS 1B CF 3B RF C C 2B P Mgr. Pos. LF 2B C	at Detroit Jones Guzman Hunter LeCroy Cuddyer Mientkiewicz Mohr Pierzynski Rivas Radke Gardenhire 2007 vs. Baltimore Castillo Punto Mauer	Pos. LF SS CF DH 3B 1B RF C 2B P Mgr. Pos. 2B 3B C	ys. Cleveland Stewart Rivas Mientkiewicz Koskie Hunter Jones LeCroy Mauer Guzman Radke Gardenhire 2008 vs. Los Angeles- Gomez Mauer Cuddyer	M MAL Po
Detroit Lizman vivas awton sskie rtiz unter nes ientkiewicz erzynski adke elly 5005 5 Seattle tewart auter orneau	SS 2B RF 3B DH CF LF 1B C C P Mgr. Pos. LF SS C C 1B	at Kansas City Jones Guzman Mientkiewicz Ortiz Hunter Koskie Buchanan Pierzynski Rivas Radke Gardenhire 2006 at Toronto Stewart Castillo Mauer White	Pos. LF SS 1B DH CF 3B RF C 2B P Mgr. Pos. LF 2B C DH	at Detroit Jones Guzman Hunter LeCroy Cuddyer Mientkiewicz Mohr Pierzynski Rivas Radke Gardenhire 2007 vs. Baltimore Castillo Punto Mauer Cuddyer	Pos. LF SS CF DH 3B 1B RF C 2B P Mgr. Pos. 2B 3B C RF	2004 vs. Cleveland Stewart Rivas Mientkiewicz Koskie Hunter Jones LeCroy Mauer Guzman Radke Gardenhire 2008 vs. Los Angeles- Gomez Mauer Cuddyer Morneau	M MAL Po
Detroit Jurnan Vas Was Word Detroit Jurnan Vas Was Wood Detroit Jurnan Jurnan Detroit Jurnan	SS 2B RF 3B DH CF 1B C P Mgr. LF SS C 1B CF	at Kansas City Jones Guzman Mientkiewicz Ortiz Hunter Koskie Buchanan Pierzynski Rivas Radke Gardenhire 2006 at Toronto Stewart Castillo Mauer White Hunter	Pos. LF SS 1B CF 3B RF C C 2B P Mgr. Pos. LF 2B C D H CF	at Detroit Jones Guzman Hunter LeCroy Cuddyer Mientkiewicz Mohr Pierzynski Rivas Radke Gardenhire 2007 vs. Baltimore Castillo Punto Mauer Cuddyer	Pos. LF SS CF DH 3B 1B RF C 2B P Mgr. Pos. 2B 3B C C RF IB	ys. Cleveland Stewart Rivas Mientkiewicz Koskie Hunter Jones LeCroy Mauer Guzman Radke Gardenhire 2008 ys. Los Angeles- Gomez Mauer Cuddyer Morneau	M MAL Po
t Detroit uzman ivas awton oskie rtiiz unter ones lientkiewicz ierzynski adke elly 005 1 Seattle tewart artlett auer orneau unter	SS 2B RF 3B OH CF LF 1B C P Mgr. Pos. LF SS C 1B CF RF	at Kansas City Jones Guzman Mientkiewicz Ortiz Hunter Koskie Buchanan Pierzynski Rivas Radke Gardenhire 2006 at Toronto Stewart Castillo Mauer White	Pos. LF SS 1B CF 3B RF C 2B P Mgr. Pos. LF 2B C DH CF 1B	at Detroit Jones Guzman Hunter LeCroy Cuddyer Mientkiewicz Mohr Pierzynski Rivas Radke Gardenhire 2007 vs. Baltimore Castillo Punto Mauer Cuddyer	Pos. LF SS CF DH 3B 1B RF C 2B P Mgr. Pos. 2B 3B C RF 1B C C FF C C C C C C C C C C C C C C C C	ys. Cleveland Stewart Rivas Mientkiewicz Koskie Hunter Jones LeCroy Mauer Guzman Radke Gardenhire 2008 vs. Los Angeles- Gomez Mauer Cuddyer Morneau Young Monroe	Po : : : : : : :
t Detroit uzman ivas awton oskie rtiiz unter ones lientkiewicz ierzynski adke elly 005 1 Seattle tewart artlett auer orneau unter	SS 2B RF 3B DH CF 1B C P Mgr. LF SS C 1B CF	at Kansas City Jones Guzman Mientkiewicz Ortiz Hunter Koskie Buchanan Pierzynski Rivas Radke Gardenhire 2006 at Toronto Stewart Castillo Mauer White Hunter	Pos. LF SS 1B CF 3B RF C C 2B P Mgr. Pos. LF 2B C D H CF	at Detroit Jones Guzman Hunter LeCroy Cuddyer Mientkiewicz Mohr Pierzynski Rivas Radke Gardenhire 2007 vs. Baltimore Castillo Punto Mauer Cuddyer Morneau Hunter White	Pos. LF SS CF DH 3B 1B RF C 2B P Mgr. Pos. 2B 3B C C RF IB	ys. Cleveland Stewart Rivas Mientkiewicz Koskie Hunter Jones LeCroy Mauer Guzman Radke Gardenhire 2008 ys. Los Angeles- Gomez Mauer Cuddyer Morneau	Po M M I
to Detroit tizman rivas rivas askie ritriz unnter nones lientkiewicz eierzynski adke elly 005 t Seattle tewart arariett flauer florneau unnter ones ord duddyer	SS 2B RF 3B OH CF LF 1B C P Mgr. Pos. LF SS C 1B CF RF	at Kansas City Jones Guzman Mientkiewicz Ortiz Hunter Koskie Buchanan Pierzynski Rivas Radke Gardenhire 2006 at Toronto Stewart Castillo Mauer White Hunter Morneau	Pos. LF SS 1B CF 3B RF C 2B P Mgr. Pos. LF 2B C DH CF 1B	at Detroit Jones Guzman Hunter LeCroy Cuddyer Mientkiewicz Mohr Pierzynski Rivas Radke Gardenhire 2007 vs. Baltimore Castillo Punto Mauer Cuddyer Morneau Hunter	Pos. LF SS CF DH 3B 1B RF C 2B P Mgr. Pos. 2B 3B C RF 1B C C FF C C C C C C C C C C C C C C C C	ys. Cleveland Stewart Rivas Mientkiewicz Koskie Hunter Jones LeCroy Mauer Guzman Radke Gardenhire 2008 vs. Los Angeles- Gomez Mauer Cuddyer Morneau Young Monroe	Po
t Detroit uzman ivias awton oskie ritiz unter ones lientkiewicz ierzynski elly 005 1 Seattle tewart artlett lauer loomeau unter ones ord uddyer	SS 2B RF 3B CF LF 1B C C P Mgr. Pos. LF SS C 1B CF RF CF DH	at Kansas City Jones Guzman Mientkiewicz Ortiz Hunter Koskie Buchanan Pierzynski Rivas Radke Gardenhire 2006 at Toronto Stewart Castillo Mauer White Hunter Morneau Batista	Pos. LF SS 1B DH CF 3B RF C 2B P Mgr. Pos. LF 2B C DH CF 1B 3B RF SS	at Detroit Jones Guzman Hunter LeCroy Cuddyer Mientkiewicz Mohr Pierzynski Rivas Radke Gardenhire 2007 vs. Baltimore Castillo Punto Mauer Cuddyer Morneau Hunter White	Pos. LF SS CF DH 3B 1B RF C 2B P Mgr. Pos. 2B 3B C RF 1B C C F LF DH SS	2004 vs. Cleveland Stewart Rivas Mientkiewicz Koskie Hunter Jones LeCroy Mauer Guzman Radke Gardenhire 2008 vs. Los Angeles- Gomez Mauer Cuddyer Morneau Young Monroe Lamb	Po
t Detroit uzman ivias awton oskie ritriz uunter ones lientkiewicz ierzynski adke elly 005 t Seattle tewart artlett dauer formeau uunter ones ord	SS 2B RF 3B CF LF 1B C C P Mgr. Pos. LF C 1B C C P SS C C 1B C F D H 3B	at Kansas City Jones Guzman Mientkiewicz Ortiz Hunter Koskie Buchanan Pierzynski Rivas Radke Gardenhire 2006 at Toronto Stewart Castillo Mauer White Hunter Morneau Batista Kubel	Pos. LF SS 1B CF 3B RF C 2B P Mgr. Pos. LF 2B C DH CF 1B 3B RF	at Detroit Jones Guzman Hunter LeCroy Cuddyer Mientkiewicz Mohr Pierzynski Rivas Radke Gardenhire 2007 vs. Baltimore Castillo Punto Mauer Cuddyer Morneau Hunter White Cirillo	Pos. LF SS CF DH 3B 1B RF C 2B P Mgr. Pos. 2B 3B C F F B C C F F B C C C F C C C C C C	ys. Cleveland Stewart Rivas Mientkiewicz Koskie Hunter Jones LeCroy Mauer Guzman Radke Gardenhire 2008 ys. Los Angeles- Gomez Mauer Cuddyer Morneau Young Monroe Lamb Harris	Mg

OPENING DAY LINEUPS 2009-2018

2009		2010		2011		2012		2013	
Seattle	Pos.	at Los Angeles-AL	Pos.	at Toronto	Pos.	at Baltimore	Pos.	Detroit	Pos.
Span	LF	Span	CF	Span	CF	Span	CF	Hicks	CF
Casilla	2B	Hudson	2B	Nishioka	2B	Carroll	SS	Mauer	C
Cuddyer	RF	Mauer	C	Mauer	C	Mauer	C	Willingham	LF
Morneau	1B	Morneau	1B	Morneau	1B	Morneau	DH	Morneau	1B
Kubel	DH	Cuddyer	RF	Young	LF	Willingham	LF	Doumit	DH
Crede	3B	Kubel	DH	Cuddyer	RF	Doumit	RF	Plouffe	3B
Gomez	CF	Young	LF	Kubel	DH	Valencia	3B	Parmelee	RF
Redmond	C	Hardy	SS	Valencia	3B	Parmelee	1B	Dozier	2B
Punto	SS	Punto	3B	Casilla	SS	Casilla	2B	Florimon	SS
Liriano	Р	Baker	P	Pavano	P	Pavano	P	Worley	P
Gardenhire	Mgr.	Gardenhire	Mgr.	Gardenhire	Mgr.	Gardenhire	Mgr.	Gardenhire	Mgr.
2014		2015		2016		2017		2018	
at Chicago-AL	Pos.	at Detroit	Pos.	at Baltimore	Pos.	Kansas City	Pos.	at Baltimore	Pos.
Dozier	2B	D. Santana	SS	Dozier	2B	Dozier	2B	Dozier	2B
Suzuki	C	Dozier	2B	Mauer	1B	Grossman	DH	Mauer	1B
Mauer	1B	Mauer	1B	Sanó	RF	Buxton	CF	Sanó	3B
Willingham	LF	Hunter	RF	Plouffe	3B	Mauer	1B	Rosario	LF
Colabello	DH	Vargas	DH	Rosario	LF	Sanó	3B	Morrison	DH
Plouffe	3B	Plouffe	3B	Park	DH	Castro	C	Escobar	SS
Arcia	RF	Arcia	LF	Escobar	SS	Polanco	SS	Kepler	RF
Hicks	CF	Suzuki	C	Suzuki	C	Kepler	RF	Buxton	CF
Florimon	SS	Schafer	CF	Buxton	CF	Rosario	LF	Castro	C
Nolasco	P	Hughes	P	E. Santana	P	E. Santana	P	Odorizzi	P
Gardenhire	Mgr.	Molitor	Mgr.	Molitor	Mgr.	Molitor	Mgr.	Molitor	Mgr.

OPENING DAY INFORMATION

Earliest: March 29, 2018 at BAL

Latest: April 26, 1995 at BOS

Largest crowd: 55,802, April 5, 1988 at NYY Smallest crowd: 9,912, April 15, 1972 at OAK

Coldest Temperature: 33 degrees, April 14, 1962 vs. LAA

Twins Opening Day Opponents Through the Years:

Oakland-12, Detroit-8, Baltimore-5, Toronto-5, New York-AL-4, Los Angeles-AL-4, Chicago-AL-3, Cleveland-3, Kansas City-5, Seattle-3, Milwaukee-2, Texas-2, Boston-1, Tampa Bay-1, Washington-1

TWINS ALL-TIME OPENING DAY STARTING PITCHERS

.,		
Year	Opp.	Pitcher (Line)
1961	at NYY	Pedro Ramos (W, 9.0 IP, 3 H, 0 R, 0 ER, 1 BB, 5 K)
1962	at KC	Jack Kralick (L, 6.0 IP, 5 H, 4 R, 4 ER, 0 BB, 3 K)
1963	CLE	Camilo Pascual (L, 7.0 IP, 6 H, 5 R, 5 ER, 2 BB, 3 K)
1964	at CLE	Camilo Pascual (ND, 3.0 IP, 7 H, 5 R, 5 ER, 2 BB, K)
1965	NYY	Jim Kaat (ND, 9.0 IP, 5 H, 4 R, 4 ER, 1 BB, 2 K)
1966	KC	Mudcat Grant (W, 9.0 IP, 6 H, 1 R, 1 ER, 2 BB, 1 K)
1967	at BAL	Jim Kaat (L, 4.0 IP, 4 H, 4 R, 4 ER, 1 BB, 3 K)
1968	at WAS	Dean Chance (W, 9.0 IP, 4 H, 0 R, 0 ER, 0 BB, 8 K)
1969	at KC	Tom Hall (ND, 5.2 IP, 9 H, 3 R, 1 ER, 0 BB, 2 K)
1970	at CWS	Jim Perry (W, 9.0 IP, 6 H, 0 R, 0 ER, 4 BB, 6 K)
1971	MIL	Jim Perry (L, 4.2 IP, 7 H, 3 R, 3 ER, 3 BB, 1 K)
1972	at OAK	Bert Blyleven (ND, 6.0 IP, 5 H, 2 R, 2 ER, 1 BB, 1 K)
1973	at OAK	Bert Blyleven (W, 9.0 IP, 10 H, 3 R, 2 ER, 2 BB, 7 K)
1974	at KC	Bert Blyleven (ND, 9.0 IP, 9 H, 4 R, 3 ER, 3 BB, 6 K)
1975	at TEX	Bert Blyleven (W, 6.1 IP, 6 H, 4 R, 4 ER, 4 BB, 8 K)
1976	at TEX	Bert Blyleven (ND, 9.0 IP, 6 H, 1 R, 1 ER, 0 BB, 8 K)
1977	at OAK	Dave Goltz (ND, 4.1 IP, 5 H, 4 R, 3 ER, 4 BB, 3 K)
1978	at SEA	Dave Goltz (W, 8.0 IP, 9 H, 3 R, 3 ER, 2 BB, 6 K)
1979	at OAK	Dave Goltz (W, 8.1 IP, 8 H, 3 R, 3 ER, 1 BB, 3 K)
1980	at OAK	Jerry Koosman (ND, 6.2 IP, 7 H, 4 R, 4 ER, 1 BB, 4 K)
1981	OAK	Jerry Koosman (L, 7.1 IP, 8 H, 4 R, 4 ER, 4 BB, 3 K)
1982	SEA	Pete Redfern (L, 5.0 IP, 6 H, 5 R, 5 ER, 1 BB, 2 K)
1983	DET	Brad Havens (L, 1.1 IP, 7 H, 8 R, 8 ER, 3 BB, 2 K)
1984	DET	Al Williams (ND, 6.1 IP, 8 H, 6 R, 6 ER, 2 BB, 2 K)
1985	at CAL	Frank Viola (W, 7.2 IP, 4 H, 2 R, 2 ER, 3 BB, 2 K)
1986	at OAK	Frank Viola (W, 7.0 IP, 7 H, 2 R, 2 ER, 3 BB, 2 K)
1987	OAK	Bert Blyleven (ND, 8.0 IP, 4 H, 4 R, 4 ER, 3 BB, 6 K)
1988	at NYY	Frank Viola (L, 5.0 IP, 8 H, 6 R, 6 ER, 1 BB, 6 K)
1989	NYY	Frank Viola (L, 6.0 IP, 8 H, 3 R, 3 ER, 4 BB, 1 K)
1990	at OAK	Allan Anderson (L, 4.0 IP, 7 H, 5 R, 4 ER, 3 BB, 1 K)
1991	at OAK	Jack Morris (L, 4.2 IP, 8 H, 7 R, 3 ER, 5 BB, 4 K)
1992	at MIL	Scott Erickson (ND, 6.0 IP, 5 H, 2 R, 2 ER, 2 BB, 1 K)
1993	CWS	Kevin Tapani (L, 3.1 IP, 8 H, 9 R, 8 ER, 1 BB, 2 K)
1994	CAL	Kevin Tapani (L, 3.2 IP, 10 H, 7 R, 7 ER, 3 BB, 1 K)
1995	at BOS	Scott Erickson (L, 4.2 IP, 7 H, 2 R, 1 ER, 2 BB, 3 K)
1996	DET	Brad Radke (W, 6.0 IP, 5 H, 1 R, 1 ER, 2 BB, 8 K)
1997	DET	Brad Radke (ND, 5.0 IP, 7 H, 5 R, 5 ER, 2 BB, 4 K)

Year	Opp.	Pitcher (Line)
1998	at TOR	Bob Tewksbury (L, 6.0 IP, 5 H, 3 R, 3 ER, 2 BB, 2 K)
1999	TOR	Brad Radke (W. 7.0 IP. 8 H. 1 R. 1 ER. 1 BB. 5 K)
2000	TB	Brad Radke (L, 5.0 IP, 9 H, 6 R, 6 ER, 0 BB, 4 K)
2001	at DET	Brad Radke (W, 8.0 IP, 6 H, 1 R, 1 ER, 1 BB, 2 K)
2002	at KC	Brad Radke (ND. 4.1 IP. 8 H. 6 R. 5 ER. 0 BB. 2 K)
2003	at DET	Brad Radke (W, 6.2 IP, 3 H, 1 R, 1 ER, 1 BB, 3 K)
2004	CLE	Brad Radke (ND, 6.0 IP, 11 H, 4 R, 2 ER, 0 BB, 3 K)
2005	at SEA	Brad Radke (L. 7.0 IP. 5 H. 5 R. 4 ER. 0 BB. 5 K)
2006	at TOR	Johan Santana (L, 5.2 IP, 10 H, 4 R, 4 ER, 1 BB, 3 K
2007	BAL	Johan Santana (W, 6.0 IP, 7 H, 4 R, 4 ER, 2 BB, 6 K)
2008	LAA	Livan Hernandez (W, 7.0 IP, 7 H, 2 R, 2 ER, 0 BB, K)
2009	SEA	Francisco Liriano (L, 7.0 IP, 4 H, 4 R, 4 ER, 0 BB, 3 K)
2010	at LAA	Scott Baker (L, 4.2 IP, 5 H, 4 R, 4 ER, 3 BB, 3 K)
2011	at TOR	Carl Pavano (L, 4.0 IP, 6 H, 8 R, 7 ER, 2 BB, 3 K)
2012	at BAL	Carl Pavano (L, 7.0 IP, 5 H, 4 R, 4 ER, 2 BB, 1 K)
2013	DET	Vance Worley (L, 6.0 IP, 8 H, 3 R, 3 ER, 1 BB, 3 K)
2014	at CWS	Ricky Nolasco (L, 6.0 IP, 10 H, 5 R, 5 ER, 2 BB, 4 K)
2015	at DET	Phil Hughes (L, 6.0 IP, 8 H, 4 R, 4 ER, 1 BB, 6 K)
2016	at BAL	Ervin Santana (ND, 2.0 IP, 2 H, 0 R, 2 BB, 3 K)
2017	KC	Ervin Santana (W, 7.0 IP, 2 H, 1 ER, 2 BB, 3 K)
2018	at BAL	Jake Odorizzi (ND, 6.0 IP, 2 H, 0 ER, 2 BB, 7 K)
9011116		5, \$20 B B B B B B B B B B B B B B B B B B B

TWINS MOST OPENING DAY STARTS

Player	Starts
Mauer	14
Killebrew	
Carew	12
Hrbek	
Puckett	11
Oliva	10
Pitcher	Starts
Radke	9
Blyleven	6
Vióla	4
Goltz	
9 nitchers tied	

YEAR-BY-YEAR TEAM STATISTICS

Mine (Oak is \$1.)		CHUSS		1961	TWI	NS ST	ATISTI	:5	000000	COUNTR	0000000	0110000	Maria Maria	100000	(0)100
atting: (9th in A.L.) LAYER		AVG	G	AB	R	н	ТВ	2B	3B	HR	RBI	BB	SO	SB	GD
llison		.245	159	556	83	136	250	21	3	29	105	103	100	2	1
ltobelli rrigo		.221	41	95 2	10 0	21	34	2	1	3	14	13	14	0	
attey		.302	133	460	70	139	216	24	1	17	55	53	65	3	1
ecquer		.238	57	84	13	20	40	1	2	5	18	2	12	0	
ertoia onsolo		.212	35 11	104 6	17	22 0	27 0	2		1	8	20 0	12	0	
ueto		.000	4	5 125	0 1	0	0	Ö	Ö	Ö	Ö	1	î	0	
obbek		.168	72		12 0	21 0	38 0	3	1	4	14 0	13	18 0	1	
otter ardner		.235	45	153	13	36	48	0		i	11	0 11	14	0	
iel		.500	45 5	2	0	1	1	0	0	0	0	0	1	0	
reen enry		.285	156 20	600 28	92	171	240 4	28 0	7.	9	50	81	50	17	
acobs		.250	4	8	0	2	2	0			0	0	2		
aat		.238	33 150	63	10	15	20	3	1	0	1	4	13	0	
illebrew ralick		.288	33	541 86	94	156 13	328 16	20 0		46	6	107	109 14	1	
ee		.069	15 129	29 423	8 2 57 11	109	2 179	0	0	Ō	2	0	12	0	
emon		.258	129 47	423 112	57	109 19	179 45	26	1	14	52 19	44	98 31	1	1
epcio lartin		.246	108	374	44	92	135	15		6	36	8 13	42	1	
lcDevitt		.000	4	4	1	0	0	0	Ö	Ö	0	0	4	0	
lincher		.188	35 6	101	18	19 0	41	5	1	5	11	22	12	0	
loore aragon		.302	57	4 139	0 10	42	0 52	2	1	2	11	4	8	0	
almquist		.000	2	3	1	0	0	0	0	0	0	0	0	0	
ascual eis		.165	33	85 9	4	14	17	3	0	0	4	5	15	0	
amos		.172	9 37	93	8	16	26	1	0	3	11	2	42	0	
ollins		.294	13	17	3	5	6	1	0	0	3	2	2	0	
adowski chroll		.000	6	6 18	0	0	0	1	0	0	3	2	2 4	0	
nyder		.000	3	5	0	0	0	0	. 0	Ō	0	0	i	0	
tange		.000	1	1	0	0	0	0	0	0	0	0	1	0	
tobbs uttle		.375 .246	6 137	8 370	38	91	124	12	0	0	38	1	2 //1	0	
aldivielso		.195	76	149	15	91 29	37	5	0	ĭ	9	8	18	i i	1
alo		.156	33	32	0	5	7	2	0	0	4	3	3	0	
ersalles hisenant		.280	129 10	510	65	143	199 0	25 0	5		53	25	61	16	
DTALS	8.8.	.250	161	5417	707	1353	2149	215	40	167	665	597	840	47	14
itching: (7th in A.L.)															
LAYER	W	1	ERA	G	GS	CG	SHO	SV	IP	н	R	ER	HR	ВВ	S
rrigo	0	1	10.24	7	2	0	0		9.2	9	12	11	0	10	
ecquer	0	0	27.00		0	0	0		1.0	4	3	3	0	1	
ruckbauer ueto	1	0	INF 8.18		5	0	0		0.0 21.1	27	3 24	17	7	10	
otter	Ö	Ö	9.00	2	0	Ö	Ö	······	6.0	6	6	6	Ó	4	
iel	1	0	9.78 3.90	12	0 29	0	0		19.1	24 187	27 105	21	6	17	1
aat ralick	13	1/	3.61	36 33	33	<u>°</u>	<u>1</u>		242.0	257	101	87 97	21	82 64	12 13
ee .	3	6	3.52	37	10	4	0	· · · · · · · · · · · · · · · · · · ·	115.0	93	49	45	12	35	- 6
cDevitt oore	1	0	2.36 3.67	16	1	0	0		26.2 56.1	20	11 23	7 23 22	1	19 38	1
almquist	············i	1	9.70	46 9	2	0	0		21.1	49 33	23	22		13	i
ascual	15	16	3.46	35 37	33	15	8		252.1	205	114	97 31	26	100	22
leis amos	4	20	4.95 3.95	37 42	34	0	0		56.1 264.1	59 265	35 134	31 116	39	34 79	17
anios adowski	0	2	6.82	15	1	0	0		33.0	49	29	25	6	11	
chroll	4	4	5.22	11	8	2	0		50.0	49 53	36	25 29	5	11 27 10	
tange tobbs	1	0	2.92 7.46		0	0	0		12.1 44.2	15 56	6 37	4	1	10 15	
DTALS	70	90	4.28	161	J	49	14	W 2 7	1432.1	1415	778	681	163	570	91
		7713	- 7			3 %	STATE		100	The S	537			1 19	
				1968	! TWI	NS 51	ATISTI	CS _							
atting: (3rd in A.L.)	WILE R			8.8.	n. 19.00		Market .	1100			8				988
AYER		AVG	G	AB	R	н	TB	2B	3B	HR	RBI	ВВ	SO	SB	GE
len		.269	159	573	79 102	154	231	27 24	7	12	64 102	62	82 115	0	
lison		.266	149 1	519 0	102	138	265	24 0	8	29 0	102	84	115 0	8	
rigo anks		.252	63	103	0	0 26	0 42	0	2	4	0 15	0 21	0 27	0	
ittey		.280	148	522	22 58	146	205	20	3	11	15 57	21 57	48	0	
onikowski		.148	29	27	3	4	4	0	0	0	0	1	15	0	
Illum inohue		.000	8	4 2 5	0 0	0	0 0	0	0	0	1	0		0	
omez		.000	6	5	0	0	0	0	0	0	0	1	1	0	
oryl		192	37	26 619	6 97	5 168	13 249	0 33		2 14	2	2	6 36	0	
een		.271	158 48	619 100	97	168 18	249 26	33	3	14	63 10	88	36 40	8	
at		.243	155	552	85	134	301	21	·····	48	126	106	142	1	1
liebrew		.243 .202	39 9	89	7	18	25	1	Ô	2	4	4	27	0	
ralick		.211	9	19	2	4	4	0	. 0	0	1	1	7	0	
illebrew ralick ee		170	10												
ralick ee emon		.176	12	17	1	3	6	0	0		5	3	4		
ralick se emon lanning laranda		.176 .000 .250	12 5 32	16	0 0	0	0 6	0 0 2	0 0 0	0 0	0 1	0 1	0 6	0	
alick e emon anning		.176	12 5 32 37 86	17 1 16 18 121	1 0 0 13 20	0	0	0	0 0 0 1		0 1 3 29	0 1 3	0 6 4	0 0 0	

Batting: (3rd in A.L.)	APPENDING TO A STATE OF													
PLAYER	AVG	G	AB	R	н	ТВ	2B	3B	HR	RBI	ВВ	SO	SB	G
laragon	.229	24	35	1	8	9	- 1	0	0	3	3	1	0	350
liva	.444	9	9	3	4	5	1	0	0	3	3	2	0	
ascual	.268	34	97	9	26	36	4	0	2	19	6	8	0	
eis	.286	21	14	1	4	4	0	0	0	1	1	5	0	
ower	.290	144	611	80	177	257	28	2	16	63	22	35 0	7	
oland		1	0	0	186	0	0	0	0 16	0	22 0 75	0	0	
ollins	.298	159	624	96	186	267	23	5	16	96	75	62	3	
adowski	.500	. 19	4 10	1	2	2	0	0	0	0	0	1	. 0	
nyder	.100	19 12 44		1	1	1	0	0	0	1	0	1	0	
tange	.059	44	17	1	1	1	. 0	0	0	0	1	9	0	
tigman	.044	40	45	2	2	2	0	0	0	2	2	22	0	
ullivan	.000	21	4	1	0	0	0	0	0	0	1	0	0	
uttle	.211	110	123	21	26	35	4		1	13	19	14	1	
ersalles		160 34	568	69 8	137	212	18	3	17	67	37	/1	5	
												5		
OTALS Pitching: (6th in A.L.)	.260	163	5561	798	17 1445	21 2293	215 215	39 39	185	758 D	649	825	33	
OTALS Pitching: (6th in A.L.) PLAYER	.260 W L	163 ERA		798 GS	1445 CG	2293 SHO	215 SV	39 IP	185 H	R	649 ER	825 HR		
OTALS Pitching: (6th in A.L.) LAYER rrigo	.260	163 ERA 18.00	5561 G 1	798 GS 0	1445 CG 0	2293 SHO 0	215	39 IP 1.0	185 H 3	R 3	649 ER 2	825 HR 0	33 BB	
OTALS Pitching: (6th in A.L.) **LAYER **rigo **onikowski	.260 W L 0 0 5 7	163 ERA 18.00 3.88	5561 6 1 30	798 GS 0 13	1445 CG 0 3	2293 SHO 0	215 SV 0 1	39 IP 1.0	185 H 3 95	R 3	649 ER 2 43	825 HR	33 BB 1 38	
OTALS Pitching: (6th in A.L.) LAYER rrigo conikowski ollum	.260 W L 0 0 5 7 0 2	163 ERA 18.00 3.88 11.15	5561 6 1 30 8	798 GS 0	1445 CG 0 3 0	2293 SHO 0 0	215 SV	39 IP 1.0 99.2 15.1	185 H 3 95	R 3 47 22	ER 2 43 19	825 HR 0	33 BB 1 38 11	
ummerman OTALS Pittching: (6th in A.L.) LAYER Irrigo Oornkowski Collum Oonobue	.260 W L 0 0 5 7	163 ERA 18.00 3.88 11.15 6.97	5561 6 1 30 8 6	798 6S 0 13 3	0 3 0 0 1	2293 SHO 0 0 0 0	215 SV 0 1 0	39 IP 1.0 99.2 15.1 10.1	185 H 3 95 29 12	R 3 47 22 8	ER 2 43 19 8	825 HR 0 6 1 2	33 BB 1 38 11 6	
OTALS Pitching: (6th in A.L.) LAYER rrigo onikowski olium onohue omez	.260 W L 0 0 0 5 7 0 2 0 1 1 1	ERA 18.00 3.88 11.15 6.97 4.66	5561 6 1 30 8 6 6	798 6S 0 13 3	0 3 0 0 1	2293 SHO 0 0 0 0 0	215 SV 0 1 0	39 IP 1.0 99.2 15.1 10.1 19.1	185 H 3 95 29 12 17	R 3 47 22 8	ER 2 43 19 8 10	825 HR 0 6 1 2	33 BB 1 38 11 6	
OTALS Pitching: (6th in A.L.) LAYER rrigo onikowski olollum onohue omez aat	.260 W L 0 0 0 5 7 0 2 0 1 1 1	ERA 18.00 3.88 11.15 6.97 4.66 3.14	5561 6 1 30 8 6 6	798 6S 0 13 3	1445 CG 0 3 0	2293 SHO 0 0 0 0	215 SV 0 1 0 1 0 0	1P 1.0 99.2 15.1 10.1 19.1 269.0	185 H .3 .95 .29 .12 .17 .243	R 3 47 22 8 11 106	ER 2 43 19 8 10 94	825 HR 0 6 1 2 3 23	33 BB 1 38 11 6	
OTALS Pitching: (6th in A.L.) LAYER rrigo onikwski ollum onohue omez aat	.260 W L 0 0 0 5 7 0 2 0 1 1 1 1 18 14 12 11	ERA 18.00 3.88 11.15 6.97 4.66 3.14 3.86	5561 6 1 30 8 6 6 39 39	798 0 13 3 1 2 35 37	0 3 0 0 1	2293 SHO 0 0 0 0 0	215 SV 0 1 0 1 0 0	39 IP 1.0 99.2 15.1 10.1 19.1	185 H 3 95 29 12 17 243 239	R 3 47 22 8 11 106	ER 2 43 19 8 10 94 104	825 HR 0. 6. 1. 2. 3. 23. 30.	33 BB 1 38 11 6 11 75 61	
OTALS Pitching: (6th in A.L.) LAYER Irigo onikowski olium onohue omez aat ralick ee	.260 W L 0 0 0 5 7 0 2 0 1 1 1 1 18 14 12 11	ERA 18.00 3.88 11.15 6.97 4.66 3.14	5561 6 1 30 8 6 6 39 39 9	798 6S 0 13 3	0 3 0 0 1	2293 SHO 0 0 0 0 0 0 1	215 SV 0 1 0 1 0 0	39 IP 1.0 99.2 15.1 10.1 19.1 269.0 242.2 52.0 7.0	185 H 3 95 29 12 17 243 239	R 3 47 22 8 11 106 121 27	ER 2 43 19 8 10 94 104 26 4	825 HR 0 6 1 2 3 23	33 BB 1 38 11 6	
OTALS Pitching: (6th in A.L.) LAYER rrigo onikwski ollum onohue omez aat	.260 W L 0 0 0 5 7 0 2 0 1 1 1 1 18 14 12 11 3 3 3	ERA 18.00 3.88 11.15 6.97 4.66 3.14 3.86 4.50 5.14 4.46	5561 6 1 30 8 6 6 6 39 39 9 5 32	798 0 13 3 1 2 35 37	CG 0 0 3 0 1 16 7	2293 SHO 0 0 0 0 0 0 5 1	215 SV 0 1 0 1 0 0 0	39 IP 1.0 99.2 15.1 10.1 19.1 269.0 242.2 52.0 7.0 72.2	185 H 3 95 29 12 17 243 239 51 14 69	R 3 47 22 8 11 106 121 27 10 43	ER 2. 43. 19 8 10. 94 104 266 4 36	825 HR 0 6 1 2 3 23 30 8 0 11	33 BB 1 38 11 6 11 75 61 24 1	
OTALS Pitching: (6th in A.L.) LAYER rrigo onkowski ollum onobue omez aat ralick ee Anning faranda foore		163 ERA 18.00 3.88 11.15 6.97 4.66 4.66 4.50 5.14 4.46 4.473	5561 6 1 30 8 6 6 39 39 9 5 32 49	798 0. 13. 3. 1. 2. 35. 37. 9. 1. 4. 0.	0 3 0 0 1 16 7 1 0 0	2293 SHO 0 0 0 0 0 0 1 0 0	\$\begin{array}{c} \text{SV} & \text{0} & \text{0} & \text{0} & \text{1} & \text{0} & \te	39 IP 1.0 99.2 15.1 10.1 19.1 269.0 242.2 52.0 7.0 72.2 64.2	185 H 3 95 29 12 17 243 239 51 14 69 55	R 3 47. 22 8 11 106 121 27 10 43 35	ER 2. 43. 19 8 10. 94 104 266 4 36	825 HR 0 6 1 2 3 23 30 8 0 11 8	33 BB 1 38 11 6 11 75 61 24 1 35 30	
OTALS Vitching: (6th in A.L.) LAVER Irrigo onnikowski olilum onohue omez aari ralick ee flaming flaranda floore oore	.260 W L 0.00 0.00 5.70 0.1 18.14 12.11 13.3 0.00 1.3 8.3 3.20 11	ERA 18.00 3.88 11.15 6.97 4.66 3.11 3.86 4.50 5.14 4.46 4.73 3.32	5561 6 1 30 8 6 6 39 9 5 32 49 34	798 0 13 3 1 2 35 37 9 1 4 0 33	1445 CG 0 3 0 1 16 7 1 0 0 0 1 18	2293 SHO 0 0 0 0 0 0 1 0 0 0 0 0 0 0 0 0 0 0 0 0	\$\begin{array}{c} \text{SV} & \text{0} & \\ \text{1} & \text{0} & \\ \text{1} & \text{0} & \\ \text{0} & \text{0} & \text{0} & \\ \text{0} & \text{0} & \\ \text{0} & \text{0} & \text{0} & \text{0} & \\ \text{0} & \text{0} & \text{0} & \text{0} & \\ \text{0} & \text{0} & \text{0} & \text{0} & \\ \text{0} & \text{0} & \text{0} & \text{0} & \\ \text{0} & \text{0} & \text{0} &	39 IP 1.0 99.2 15.1 10.1 19.1 269.0 242.2 52.0 7.0 72.2 64.2 257.2	185 H 3 95 29 12 17 243 239 51 14 69 55 236	R 3 47 22 8 11 106 121 27 10 43 35	ER 2 43 19 8 10 94 104 26 4 36 34 95	825 HR 0 6 1 2 3 23 30 8 0 11	33 BB 1 38 11 6 11 75 61 24 1 35 30 59	
OTALS Pitching: (6th in A.L.) LAVER ritgo omkowski ollum onohue omez aaat ralick ee elanning faranda boore ascual	## L 0 0 0 0 5 7 7 0 0 1 1 1 1 1 1 2 11 1 3 3 3 3 0 0 0 1 1 5 5 7 1 7 2 0 1	163 ERA 18.00 3.88 11.15 6.97 4.66 3.14 3.86 4.50 5.14 4.46 4.73 3.32 4.440	5561 6 1 30 8 6 6 39 39 9 5 32 49	798 6S 0 13 3 1 2 35 37 9 1 4 4 0 33 33 4	CG 0 3 3 0 0 0 1 1 1 0 0 0 0 0 0 0 0 0 0 0	2293 SHO 0 0 0 0 0 0 0 0 0 0 5 1 0 0 0 0 5 5 0 0 0 0	\$\begin{array}{c} \text{SV} & \text{0} & \text{0} & \text{1} & \text{0} & \text{1} & \text{0} & \te	39 IP 1.0 99.2 15.1 10.1 19.1 269.0 7.0 72.2 64.2 257.2 45.0	185 H 3 95 29 12 17 243 239 51 14 69 55	R 3 47 22 8 11 106 121 27 10 43 35 100 27	ER 2 43 19 8 8 10 94 104 26 4 36 34 95 22	825 HR 0 6 1 2 3 23 30 8 0 11 8 25 7	33 BB 1 38 11 75 61 24 1 35 30 59 14	
OTALS Vitching: (6th in A.L.) LAYER rige onnikowski oldium onohue omez aari ralick ee faming faranda foore sacual	.260 W L 0.00 0.00 5.70 0.1 18.14 12.11 13.3 0.00 1.3 8.3 3.20 11	ERA 18.00 3.88 11.15 6.97 4.66 3.14 3.86 4.50 5.14 4.43 3.32 4.40 0.00	5561 6 1 30 8 6 6 6 9 39 9 5 32 49 34 21	798 0 0 13 3 1 2 35 37 9 1 4 0 33 4	1445 CG 0 3 0 0 1 16 7 1 0 0 0 18 0 0	2293 SHO 0 0 0 0 0 0 0 0 0 0 0 0 0 0 0 0 0 0 0	\$\begin{array}{cccccccccccccccccccccccccccccccccccc	10 10 99.2 15.1 10.1 269.0 242.2 52.0 7.0 72.2 64.2 257.2 45.0 2.0	185 H 3 95 29 12 17 243 239 51 14 69 55 236 46	R 3 47 22 8 11 106 121 27 10 43 35 100 27	ER 2 43 19 8 8 10 94 104 26 4 36 34 95 22	825 HR 0 6 1 2 3 23 30 0 11 8 7 0 0	33 BB 1 38 11 6 11 75 61 1 24 1 35 30 59 14 0	
OTALS itching: (6th in A.L.) LAYER rrigo onkowski ollum onohue ome aat ralick ee aanning aranda obore ascual eleis oland addowski	## L 0 0 0 0 5 7 7 0 0 1 1 1 1 1 1 2 11 1 3 3 3 3 0 0 0 1 1 5 5 7 1 7 2 0 1	ERA 18.00 3.88 11.15 6.97 4.66 3.14 3.86 4.50 5.14 4.46 4.73 3.32 4.40 0.00 5.003	5561 6 1 30 8 6 6 6 9 39 9 5 32 49 34 21	798 6S 0 13 3 1 2 35 37 9 1 4 0 33 4 0 0 0	CG 0 3 3 0 0 0 1 1 1 0 0 0 0 0 0 0 0 0 0 0	\$\frac{\text{SHO}}{0}\$ \[\begin{array}{c} 0 & 0 & 0 \\ 0 & 0 \\ 0 & 0 \\ 0 & 0 &	215 SV 0 1 0 0 0 0 0 0 0 0 0 0 0 0 0	39 IP 1.0 99.2 15.1 10.1 19.1 269.0 242.2 52.0 7.0 242.2 52.0 7.0 64.2 257.2 45.0 20.0 33.0	185 H 3 95 29 12 17 243 239 51 14 69 55 236 46 137	R 3 47 22 8 11 106 121 27 10 43 35 100 27	ER 2 43 19 8 8 10 94 104 26 4 36 34 95 22	825 HR 0 6 1 2 3 30 8 8 0 11 11 8 25 7 7 0 6 6 1 2 3 3 3 6 6 7 7 8 8 8 8 9 9 9 9 9 9 9 9 9 9 9 9 9	33 BB 1 38 11 6 11 75 61 1 24 1 35 30 59 14 0	
OTALS itching: (6th in A.L.) LAYER rige onikowski. ollum onohue omer aat ralick ee. eaming aranda bore soscual leis oland adowski	.260 W L 0 0 0 5 7 7 0 2 0 1 1 1 18 14 13 14 13 0 0 1 1 3 0 0 1 2 0 1 1 3 0 0 1 1 2 5 0 1 1 4 3 4 3 4 4 3	163 ERA 18.00 3.88 11.15 6.97 4.66 3.14 3.86 4.50 5.14 4.46 4.73 3.32 4.40 0.00 5.03 4.45	5561 6 1 30 8 6 6 6 9 39 9 5 32 49 34 21	798 6S 0 13 3 1 2 35 37 9 1 4 0 0 33 4 0 0 6	1445 CG 0 3 3 0 1 16 7 1 0 0 0 18 0 0 18 10 1 1 1 1 1 1 1 1 1	2293 SHO 0 0 0 0 0 0 0 0 0 0 5 1 0 0 0 0 0 0 0	215 SV 0 1 0 0 0 0 0 0 0 0 0 0 0 0 0	39 IP 1.0 99.2 15.1 10.1 19.1 19.1 269.0 7.0 7.0 72.2 64.2 257.2 257.2 45.0 2.0 33.0 95.0	185 H 3 95 29 12 17 243 239 51 14 69 55 236 46 1 37 98	R 3 47 22 8 11 106 121 27 10 43 35 100 27 0 19 19 10 10 10 10 10 10 10 10 10 10	ER 2 43 19 8 104 26 4 36 34 95 22 0 19 47	825 HR 0 6 1 2 3 30 8 0 1 1 8 2 7 7 0 6 1 1 2 3 3 3 0 8 0 0 0 0 0 0 0 0 0 0 0 0 0	33 BB 1 38 11 6 11 75 61 24 1 30 59 14 0 11 30 30 30 30 30 30 30 30 30 30	
OTALS Pitching: (6th in A.L.) LAYER ryigo onikowski olium onohue omez aaat ralick ee danning daranda looge asscual letis oland adowski lange tigman	.260 W L 0.00 5 7 0.20 0.1 1.1 1.8 14 1.2 11 3 3 3 0 0 1 1.3 2.0 11 2.5 0 0 11 2.5	163 ERA 18.00 3.88 11.15 6.97 4.66 3.14 3.86 4.50 4.73 3.32 4.40 0.00 5.03 4.45 3.66	5561 6 1 30 8 6 6 6 9 39 9 5 32 49 34 21	798 GS 0 13 3 1 2 35 37 9 1 4 0 0 0 0 15 15	1445 0 0 3 3 0 0 1 16 7 7 1 0 0 0 0 1 18 0 0 0 0 0 0 0 0 0 0 0 0 0	2293 SHO 0 0 0 0 0 0 1 0 0 5 1 0 0 0 0 0 0 0 0	215 SV 0 1 0 0 0 0 0 0 0 0 0 0 0 0 0	10 99.2 15.1 10.1 269.0 242.2 52.0 7.0 72.2 64.2 257.2 45.0 2.0 33.0 95.0	185 H 3 95 29 12 17 243 239 51 14 69 55 236 46 1 37 98 122	R 3 47. 22. 8 11. 106. 121. 27. 10. 43. 35. 100. 27. 0 19. 57. 60.	ER 2 43 19 8 10 94 104 26 4 36 34 95 22 0 19 47 58	825 HR 0 6 1 2 3 3 30 8 0 11 8 7 0 6 14 19	33 BB 38 11 6 11 75 61 24 1 35 30 59 14 0 11 39 64	
TTALS itching: (6th in A.L.) LAYER rigo onikowski olilum onohue omer and an	.260 W L 0 0 0 5 7 7 0 2 0 1 1 1 18 14 13 14 13 0 0 1 1 3 6 0 1 2 0 1 1 2 0 1 1 3 6 0 1 1 4 4 3 4 4 3	163 ERA 18.00 3.88 11.15 6.97 4.66 3.14 3.86 4.50 5.14 4.46 4.73 3.32 4.40 0.00 5.03 4.45	5561 6 1 30 8 6 6 39 9 5 32 49 34	798 6S 0 13 3 1 2 35 37 9 1 4 0 0 33 4 0 0 6	1445 CG 0 3 3 0 1 16 7 1 0 0 0 18 0 0 18 10 1 1 1 1 1 1 1 1 1	2293 SHO 0 0 0 0 0 0 0 0 0 0 5 1 0 0 0 0 0 0 0	215 SV 0 1 0 0 0 0 0 0 0 0 0 0 0 0 0	39 IP 1.0 99.2 15.1 10.1 19.1 19.1 269.0 7.0 7.0 72.2 64.2 257.2 257.2 45.0 2.0 33.0 95.0	185 H 3 95 29 12 17 243 239 51 14 69 55 236 46 1 37 98	R 3 47 22 8 11 106 121 27 10 43 35 100 27 0 19 19 10 10 10 10 10 10 10 10 10 10	ER 2 43 19 8 104 26 4 36 34 95 22 0 19 47	825 HR 0 6 1 2 3 30 8 0 1 1 8 2 7 7 0 6 1 1 2 3 3 3 0 8 0 0 0 0 0 0 0 0 0 0 0 0 0	33 BB 1 38 11 6 11 75 61 24 1 30 59 14 0 11 30 30 30 30 30 30 30 30 30 30	

			1000	3 I W	INJ J	TATISTI	եԾ -							
atting: (1st in A.L.)	E 4 (A)				200		1.00	Mar.				I Com	500	NE.
LAYER	AVG	G	AB	R	Н	TB	2B	3B	HR	RBI	BB	SO	SB	GI
llen	.240	139	421	52	101	150	20	1	9	43	38	52	0	() E
llison	.271	148	527	99	143	281	25 0	4	35	91	90	109	6	
rrigo	.000	5	4	0	0	0	0	0	0	0	0	1	0	
anks	.155	25	71	5	11	24	4	0	3	8	9	21	0	
attey	.285	147	508	64	145	242	17	1	26	84	61	75	0	
ecquer		1	0 21	1	0	0	0	0	0	. 0	0	0	0	
ailey	.238	66	21	2	5	8	0	0	1	4	2	0 10	0	
otter	.000	2		0	0	0	0	0	0	0	0		0	
ornieles	.167	- 11	0 6	1	1	3	0	1	0	1	0	3	0	
oryl	.287	64	150	29	43	81	5	3	9	24	15	0 3 29	0	
reen	.239	145	280		67	91	10	1	4	27	31	21	11	
all	.260	156	497	41 88	129	259	10 21	5	33	80	63	101	3	
aat	.131	36	61	2	8	12	1	0	1	8	2	19	3	
llebrew	.258	142	515	88	133	286	18	0	45	96	72	105	0	
ralick	.167	6	6		1	3	0	······j	Ö	0	2	3	0	
asher	.000	11	·····i	0	0	0	0		0	0		1	0	
emon	.118	7	17	0	2			0			1	·····		
incher	.258	82	225	41	58	117	0 8		0 17	42	30	51	0	
oore	.333	31	3	0	1		0	0	0	0	0	0	0	
liva	.429	7	7	0	3	3	0	0	0	1		0	0	
ascual	.250	33	92	9	23	30	5	········	Ŏ	12	3	15 12		
erry	.208	40	51	5	11	13		······ô			6	12	0	
leis	.125	36					0		0		3			
ost	.191	21	16 47	2	9	17	0			6		17		
ower	.270	21 138	541	65	146	17 208	28		2 10	52	22	11 17 24	0	
atliff	.190	10	21	2	140	8	1		10	3		7		
oggenburk	.143	36		0				ö					0	
oland	.000	10	15				0					6		
ollins	.307	136	531	75	163	226			16		36			
ebler	.133	130	231	75		236	23 0			61	30	59 5	2	
	.096	32	15 52	3		2 6		0	0					
ange	.107	33	84	3	5	10						14	0	
tigman ullivan		10	0	4	9	10	1	0	0	4	/	48	0	
uttle	.000	16	3		0			0				0		
				0	162	0	0	0	0	0	1	66	0	
ersalles ard	.261	159 9 35	621	74	162	249	31	13	10	54	33	bb	/	
ard ertz	.067	9	15 44	0		2 15	1	0	0	2		5	0	
	.136	35	44		6		0				6	5		
illiams		39	0	0	0	0	0	0	0	0	0	0	0	
immerman DTALS	.232 .255	39 161	56 5531	767	13 1408	14 2376	223	35	225	722	547	912	32	1



DID YOU Krow?

...the last Twin to hit a home run from the pitcher spot was Chris Gimenez, September 2, 2018 at Texas. Gimenez finished an 18-4 game on the mound homering in the ninth ining. The last Twins "actual pitcher" to hit a home run was Jim Kaat, June 11, 1972 at Cleveland.

				1963	TWI	NS ST	ATIST	ICS							
Pitching: (3rd in A.L.)		15	33.15	0 H	10015								Sein		
PLAYER	W	- 1	ERA	G	GS	CG	SHO	SV	IP	Н	R	ER	HR	BB	SC
Arrigo	1	2	2.81	5	1	0	0	0	15.2	12	5	- 5	2	4	13
)ailey	6	3	1.98	66	0	0	0	13	108.2	80	26	24	9	19	72
otter	0	0	0.00	2	0	0	0	0	2.0	0	0	0	0	0	2
ornieles		1	4.76	- 11	0	0	0	0	22.2	24	14	12	0	13	
aat ralick	10	10	4.20	31	27	7	1	. 0	178.1	195	96	83	24	38	105
ralick		4	3.81	5	5	1	1	0	25.2	28	16		2	8	13
asher	0	0	4.91	11	0	0	0	0	11.1	12	10	6	1	- 11	10
loore	1	3	6.92	31	1	0	0	0	38.2	50	34	30	8	17	202
ascual	21	9	2.46	31	31	18	3	0	248.1	205	76	68	21	81	202
erry	9	9	3.74	35	25	5	1	0	168.1	167	77	70	17	57	65
leis	6	2	4.37	36	4	1	0	0	68.0	67	37	33	10	. 16	37
oggenburk	2	4	2.16	36	2	0	0	4	50.0	47	26	12	3	22	24
oland	4	1	2.57	10	7	2	1	0	49.0	32	17	14	4	27	34
iebler	2	1	2.77	7	5	2	0	0	38.2	25	13	12	6	. 12	22
tange	12	5	2.62	32	20	7	2	0	164.2	145	53	48	21	43	100
tigman	15	15	3.25	33	33	15	3	0	241.0	210	90	87	32	81	193
ullivan Villiams	0	1	5.73	10	0	0	0	1	11.0	15	7	7		4	
	0	0	11.25	3	0	0	0	0	4.1	8	5	5	1	6	- 2
TOTALS	91	70	3.28	161		58	13	18	1446.1	1322	602	527	162	459	941

			1964 1	WINS!	STATISTI	CS					
atting: (4th in A.L.)	of the same of										
AYER en	AVG .214	G 74	AB 243	R 1		2B 3B 8 1	HR 6	RBI 20	BB 33	SO 30	SB 1
son	.214	149	492	90 14		27 4	32	86	92	99	10
go	.172	41	29	3		1 0	0	3	2	7	
nks	.000	····/j	1	0 (0 0	0	0	0	······	
ttev	.272	131	405	33 110	165	17 1	12	52	51	49	1
thea	.167	10	30	4		1 0	0	2	4	4	0
omfield	.143	7	7	1	1	0 0	0	0	0	0	0
swell	.222	4	9	1 2	2 2	0 0		1	0	2	0
ley		14	0	0 (0 0		0	0	0	0
ter		3	0	0 (0 0		0	0	0	0
cher		0	0 0	0 0 9 16 8 10 3 0 61 14) 0	0 0	0 0	. 0	0	0	0
now		7	0	0 (0	0 0	0	0	0	0	0
ryl	.140	58	114	9 16	20	0 2 2 0	0	1	10	25	1
nt	.167	39 26	60	8 10) 12) 0	2 0 0 0	0	3	2 4	18	0
en	.282	149	15 510	61 144		0 0 20 3	25	0 75	44	6 112	
II nry	.122	149		01 144		1 1		/5	44	17	5
it	.169	22 46	41 83	4 11 1	1 24	1 0	<u>2</u>	11	2 11	31	
ebrew	.270	158	577	95 156	316	i	49	····iii	93	135	
dall	.148	62	128	8 19		2 0		6	7	44	0
pstein	.000	33	2	8 19 0 () 24	0 0				44	
tro	.272	59	103	10 28		5 0	3	12	4	21	
Cabe	.158	14	19	1 3	3 3	0 0	0 23	2	0	8	0
icher	.237	120	287	45 68	157	12 4	23	56	27	51	
SON		2	0	0 (0 0	0	0	0	0	0
ssek	.000	7	1	1 (0	0 0	0	0	0	0	0
va	.323	161	672	109 217		43 9	32	94	34	68	12
scual	.181	36	94	3 17		7 0	0	8	8	9	0
TV	.154	41	13	0 2		0 0	0	1	0	4	0
İS	.250	41 47	4	2	1	0 0	0	0	1	2	0
wer	.222	19	45	6 10		2 0	0	1	1	3	0
ese	.000	10	7	0 (0	0 0	0	0	0	1	0
land	.148	30	27	2 4	4	0 0	0	0	0	11	0
llins	.270	148	596	87 16		25 10	12	68	53	80	2
ifflett	.000	10	4	0 (0 0		0	0	2	0
bler	.155	9	0	0 (0 0	0	0	0		0
yder	.155	26	71	3 1	16	2 0		9	4	11	0
ange	.040	14	25		1	0 0	0	2	5	14	0
gman	.101	32	69	2	7 9	2 0	0	0	2	34	0
salles	.259	160	659	94 17	1 284 7 9	33 10		64	42	88	14
ard	.226	12 4	31	0 (·····9	2 0 0 0		2	6	13	0
nitby	.063	41	16	2		0 0			0		
rthington nmerman	.200	63	120	6 2	27	3 0		12	10	1 2 15	
TALS	.252	163		737 1413		227 46		707	553	1019	46
tching: (5th in A.L.) AYER	W L	ERA 3.86	G 41	GS CC		SV IP 1 105.1	H 97	R 48	ER 45	HR 11	BB 45
swell	2 0	4.30	4	4 (0	0 23.1	21	11	11	4	12
iley	1 2	8.40	14	0 (0	0 15.1	23	16	14	3	18
tter	0 0	2.25	3	0 (0 4.1	3	2	1	1	3
cher	0 1	7.71	9	0 (0 7.1	16	6	6	2	4
snow	0 1	10.64	7	0 (23 1(0	0 10.2	13 162	13	13	3	8 36
int	11 9	2.82	26	23 10) 1	1 166.0		73	52	21	36
at	17 11	3.22	36	34 13		0 243.0	231	100	87	23	60
ppstein	0 4	1.96	33 2	0 (2 46.1	44	12	10	4	20
son	0 0	4.50	2	0 (0 2.0	1	1	1	1	1
scual	15 12	3.30	36	36 14		0 267.1	245	121	98	30	98
ту	6 3	3.46	42	1 (1 65.1	61	26 23	25	7	23
	4 1	3.88	47	0 (2 50.2	43	23	22	6	31
	2 6	4.12	30	13	0	2 94.1	76	48	43	12	55
and	0 2	4.50	10	0 (1 17.2	22	9	9		/
land				0 () 0	0 11.0	10	6	6	0010010	6
land ifflett bler	0 0	4.91	9		······································		70	45	40	4.0	
is land ifflett bler ange	0 0 3 6	4.73	14	11 2	0	0 79.2	78	45	42	13	19
land ifflett bler nge	0 0 3 6	4.73 4.03	14 32	11 2 29	1	0 79.2 0 190.0	160	94	85	31	19 70
and fflett bler	0 0 3 6	4.73	14	11 2	1 0	0 79.2					19 70 1 28

			1965	TWINS ST	ATISTIC	:5						
atting: (1st in A.L.)					200					- N V		18
<mark>AYER</mark> en		/G G 31 19	AB 39	R H 2 9	TB 11	2B	3B I	1R RBI 0 6		SO 8	SB 0	
ison ttey		33 135 97 131	438 394	71 102	195 161	14		23 78	73	114	10	
tey well		16 36	38	36 117 7 12	14	22 0	1	6 60 0 1	50 1	23	0	
ino		1 00 29	0 5	0 0	0 0	0	0	0 0 0 0	0 0	0 4	0	
now nt	.1	55 50	97	13 15	22	0 3	2	0 8	7	27	0	
t		85 148 47 56	522 93	81 149	242 30	25	4	20 86 1 9	51 3	27 79 29	14 2	
u ebrew	.20	69 113	401	6 23 78 108	201	16	1	25 75	72	69	0	••••
dall		96 125 00 56	342	41 67 0 0	99 0	12	1	6 36 0 0		97	2	
opstein co		36 23	55	3 13	20	4	0	1 6	1	15	0	••••
tro	.1	05 20	31 22	2 5		2	0	0 1 0 3	4 2		0	
rritt icher		51 128	346	1 3 43 87	176	17	3	22 65	49	5 14 73	j	
son		11 28 18 87	9 170	0 1 19 37		0	0	0 0 2 16	0	5 22	0	
sek ra		21 149	576	19 37	283	40	5	2 16 16 98	55	64	19	
scual	.2	00 27	60 53	7 12	19 12		0	2 8		8	0	
ry is		70 36 00 41	53	0 0	12	1	1	0 3	1	16	0	
lici	.2	08 56	149	16 31	38 3	5	1	0 7	15	33	1	
se genburk		86 14 00 12	73	0 2 1 0	3 0	1	0	0 0		2	0	
lins	.2	49 140	469	59 117	156	22	Î	5 32	37	54	4	
cik bler	0	63 12 00 7	16 1	0 0	2	1	0	0 0	1	5 1	0	
man	.1	33 33	15	0 2	3	1	0	0 0	0	7	0	
ar aender	.2	08 18 82 13	25 22	3 5 1 4	6 4	1	0	0 2	2 0	3	2	
despino	.2	61 108	245	38 64	79 308	8	2	1 22	20 41	28 122	7	
salles	.2	73 160 11 62	666 10	126 182 1 1	308	45 0	12 0	19 77 0 0	41	122	27 0	
thington imerman	.2	14 83	154	8 33	39	1	1	1 11	12	23	0	
ALS	.2		5488	774 1396	2187	257	42 1	50 711		969	92	Ţ
ching: (3rd in A.L.)												
YER	W	L ERA	G	GS CG	SHO	SV	IP 100.0	H R		HR	BB	
well iino	6 0	5 3.40 0 0.00	27 1	12 1 0 0	0	0	1.0	77 43 0 0	0	20	46 0	
now	3	3 4.40	29	0 0	0	1	46.2	33 29	23	7	25	
nt t	21 18	7 3.30 11 2.83	41 45	39 14 42 7	6 2		270.1 2 264.1 2	52 107 67 121	99 83	34 25	61	
pstein	9	3 2.25 4 3.16	56	0 0	0	3	76.1	59 22 68 29	19 27	8 11	31	
rritt son	5 0	4 3.16 4 4.09	16 28	3 0	0	2	76.2 54.2	68 29 57 29	27 25	11	20	
cual	9	3 3.35	27	27 5		0	156.0 1	26 67	58	12	63	
ry is	12 4	7 2.63 4 3.00	36 41	19 4 2 0	1 2 0	2	51.1	42 57 49 20	49 17	18	47 27	
ggenburk	<u> </u>	0 3.43	12	0 0	0	0	21.0	21 10 11 7	8		12	
bler gman	0	0 4.20 2 4.37	33	8 0	0	0 4	15.0 70.0	11 7 59 34	7	2	33	
thington	10	7 2.14	62	0 0	0	14	80.1	57 25	19	4	41	••••
ALS	102	60 3.14	162	32	12	31 1	457.1 12	78 600	508	166	503	
			1986	TWINS ST	ATISTI	`S				500		
tting: (3rd in A.L.)			1300	THE DITTE		70						
g. (viu III n.L.)										111	70 W	
	A	/G G	AB	R H	ТВ	2B	3B I	HR RBI	BB	SO	SB	
en.	.2.	38 101	319	34 76	TB 111	18	3B I	5 30	26	40	2	
n son	.2 .2 .2	38 101 20 70 55 115	AB 319 168 364	34 76 34 37 30 93	TB 111 69 119	2B 18 6	3B 1 1	5 30 8 19 4 34	26 30	40 34	2 6 4	
n son tey well	.2 .2 .2 .1	38 101 20 70 55 115 43 32	319 168 364 63	34 76 34 37 30 93 4 9	TB 111 69 119 10	18 6	3B I	5 30 8 19 4 34 0 3	26 30 43 0	40 34 30 18	2 6 4 0	
n son tey well iino	.2. .2. .2. .1. .0	38 101 20 70 55 115 43 32 00 35	319 168 364 63 6	34 76 34 37 30 93	TB 111 69 119 10 0	18 6	3B 1 1 1 1 0 0	5 30 8 19 4 34 0 3 0 0	26 30 43 0	40 34 30 18 4	2 6 4 0	
n son tey well ino rk	.2 .2 .2 .1 .0 .1.0	38 101 20 70 55 115 43 32 00 35 00 5	319 168 364 63 6 1 78	34 76 34 37 30 93 4 9 0 0 1 1 5 15	TB 111 69 119 10 0 1 1 20	18 6	1 1 1 0 0 0	5 30 8 19 4 34 0 3 0 0 0 1 0 10	26 30 43 0 1 0	40 34 30 18 4 0	2 6 4 0	
n son tey well ino rk nt	.2 .2 .2 .1 .0 .10 .10	38 101 20 70 55 115 43 32 00 35 00 5 92 35	319 168 364 63 6 1 78	34 76 34 37 30 93 4 9 0 0 1 1 5 15 52 85	TB 111 69 119 10 0 1 20 160	18 6	1 1 1 0 0 0	5 30 8 19 4 34 0 3 0 0 0 1 0 10 20 47	26 30 43 0 1 0 3 33	40 34 30 18 4 0 23 66	2 6 4 0 0 0 0	
n oon vel well ino k k nt	2 2 2 1 0 10 10 2 2 1	38 101 20 70 55 115 43 32 00 35 00 5 92 35 39 120 95 47	319 168 364 63 6 1 78 356 118	34 76 34 37 30 93 4 9 0 0 1 1 1 5 15 52 85 12 23 0 0	TB 111 69 119 10 0 1 20 160 33 0	18 6	1 1 0 0 0 0 0 4 1	5 30 8 19 4 34 0 3 0 0 0 1 0 10 20 47 2 13 0 0	26 30 43 0 1 0 3 33 5	40 34 30 18 4 0 23 66 41	2 6 4 0 0 0 0 1 0	
n oon vey well ino k k t t er er	2 2 2 2 2 2 1 1 1 1 1 1 1 1 1 1 1 1 1 1	38 101 20 70 55 115 43 32 00 35 00 5 92 35 39 120 95 47 00 3 81 162	319 168 364 63 6 1 78 356 118 1 569	34 76 34 37 30 93 4 9 0 0 1 1 5 15 52 85 12 23 0 0 89 160	TB 111 69 119 10 0 1 1 20 160 33 0 0 306	18 6	1 1 0 0 0 0 0 4 1	5 30 8 19 4 34 0 3 0 0 0 0 1 0 10 20 47 2 13 0 0 0	26 30 43 0 1 0 3 3 33 5 0	40 34 30 18 4 0 23 66 41 0	2 6 4 0 0 0 0 0 1 0 0	
n on ey well ino k t t t er brew bstein	2 2 2 2 2 1 1 0 0 10 10 10 10 10 10 10 10 10 10 1	38 101 20 70 555 115 43 32 00 35 00 5 32 35 32 35 20 35 47 30 3 47 00 3 1162 00 26 22 57	319 168 364 63 6 1 78 356 118 1 569 3 158	34 76 34 37 30 93 4 9 0 0 1 1 1 5 15 52 85 12 23 0 0	TB 111 69 119 10 0 1 20 160 33 0	18 6	1 1 0 0 0 0 0 4 1	5 30 8 19 4 34 0 3 0 0 0 1 0 10 20 47 2 13 0 0 0 0 20 2 10 20 3 110 0 0 20 3 20 47 2 13 2 13 2 13 3 110 2 13 3 12 3 13 4 13 5 14 6 15 7 15 7 15 7 15 7 15 7 15 7 15 7 15 7	26 30 43 0 1 0 3 3 33 5 0 103 0	40 34 30 18 4 0 23 66 41 0 98 3	2 6 4 0 0 0 0 1 0	
n oon eey well ino k k nt t er er er brew systein oo	2 2 2 2 3 1 1 0 0 1 1 0 0 1 1 0 1 1 1 1 1 1 1 1	38 101 20 70 55 115 43 32 00 35 00 5 92 35 93 120 95 47 00 3 81 162 00 26 00 26 00 26 00 35	319 168 364 63 6 1 78 356 118 1 569 3 158 39	34 76 34 37 30 93 4 9 0 0 0 1 1 1 5 15 52 85 12 23 0 0 0 89 160 0 0 11 35 2 4	TB 111 69 119 10 0 1 20 160 33 0 306 0 46	18 6 12 1 0 0 5 7 2 0 27 0 5	1 1 1 0 0 0 0 0 1 0 0 0 0 0 0 0 0 0 0 0	5 30 8 19 4 34 0 3 0 0 0 1 0 10 20 47 2 13 0 0 0 39 110 0 0 2 13 0 1	26 30 43 0 1 0 3 3 33 5 0 103 103	40 34 30 18 4 0 23 66 41 0 98 3 31	2 6 4 0 0 0 0 1 0 0 0	
n on ey well ino k t t t er er er prew pstein co	2 2 2 2 2 1 1 0 0 1 1 0 1 1 1 1 1 1 1 1	38 101 50 70 55 115 43 32 50 35 50 55 52 35 52 35 52 35 52 35 52 47 50 3 3 61 162 57 57 58 58 58 58 58 58 58 58 58 58 58 58 58	319 168 364 63 6 1 78 356 118 1 569 3 158 39 431 5	34 76 34 37 30 93 4 9 0 0 1 1 5 15 52 85 12 23 0 0 0 0 89 160 0 0 11 35 2 4 53 108	111 69 119 119 120 160 160 160 160 160 160 160 160 160 16	18 6	1 1 1 0 0 0 0 0 1 0 0 0 0 0 0 0 0 0 0 0	5 30 8 19 4 34 0 3 0 0 10 0 10 0 10 20 47 2 13 0 0 0 2 13 0 10 10 br>10 10 10 br>10 1	26 30 43 0 1 0 3 3 33 5 0 103 0 7 7 7	40 34 30 18 4 0 23 66 41 0 98 3 31 16 68	2. 6 4 0 0 0 0 0 0 0 0 0 0 0 0 0 0 0 0 0 0	
n on ey wel ino k k t t t c er sprew spstein c t ther er er d d d d d d d d d d d d d d d d	2 2 2 2 2 1 1 0 0 1 1 0 1 1 1 1 1 1 1 1	38 101 20 70 55 115 43 32 50 35 30 55 32 35 33 120 3 36 1 162 2 57 3 31 5 1 139 3 31 5 1 139 5 3 36 5 5 5 7	319 168 364 63 6 1 78 356 118 1 569 3 3 431 5 96	34 76 34 37 30 93 4 9 0 0 0 1 1 1 5 15 52 85 12 23 0 0 0 11 35 89 160 0 0 11 35 2 4 5 3 108 1 1 1 5 5 25	TB 111 69 119 10 0 1 20 160 333 0 0 46 5 180	18 6 12 1 0 0 0 5 7 7 2 2 0 0 5 1 1 30	1 1 1 0 0 0 0 4 4 1 0 1 0 0	5 30 8 19 4 34 0 3 3 3 0 0 0 1 1 0 0 1 0 0 0 0 0 0 0 0	26 30 43 0 0 1 0 3 3 3 5 0 0 103 7 7	40 34 30 18 4 0 23 66 41 0 98 3 31 16 68 0 13	2 6 4 0 0 0 0 1 0 0 0 0 0 0 0 0 0 0 0 0 0 0	
n on evel well inin k t er er bybrew pstein co ont theter er on on on on on on on on on on on on on	2 2 2 2 3 1 1 0 0 1 1 0 0 1 1 0 1 1 1 1 1 1 1 1	38 101 20 70 555 115 43 32 00 35 00 55 92 35 93 120 03 38 1 162 00 26 00 26 00 36 1 169 00 36 1 169 00 36 1 169 00 36 1 169 00 56 1 169 00 36 1 169 00 56 1 169 00 36 1 169 00 36 1 169 00 36 1 169 1 169	319 168 364 63 6 1 78 356 118 1 569 3 158 39 431 5 9	34 76 34 37 30 93 4 9 0 0 1 1 5 15 52 85 12 23 0 0 0 89 160 0 0 11 35 2 4 53 108 5 25 2 4 5 3 0 0 0 0 0 0 0 0 0 0 0 0 0 0 0	111 69 119 110 0 1 1 1 1 1 1 1 1 1 1 1 1 1 1	18 6 12 1 0 0 0 5 7 7 2 2 0 0 5 1 1 30	1 1 1 0 0 0 0 0 4 1 1 0 0 0 0 0 0 0 0 0	5 30 8 19 4 34 0 33 0 0 0 0 10 0 10 0 10 0 20 47 2 2 13 0 0 0 0 0 0 0 0 0 0 0 0 0 0 10 0 10	26 30 43 0 0 1 0 3 3 3 5 0 0 103 7 7	40 34 30 18 4 0 23 66 41 0 98 3 3 16 68 0	2. 6 4 0 0 0 0 0 0 0 0 0 0 0 0 0 0 0 0 0 0	
n on iey iey iey inn k k t t e e b b b o c o c o c o o o o o o o o o o o	2 2 2 2 3 3 3 3 3 0 0 0 0 0 0 0 0 0 0 0	38 101 20 70 55 115 43 32 50 0 55 50 0 55 50 0 55 50 0 55 50 0 55 50 0 55 50 0 35 50 0 36 50 0 36 50 0 36 50 0 36 50 0 36 50 0 36 50 0 36 50 0 36 50 0 36 50 0 36 50 0 36 50 0 36 50 0 36 50 0 51 50 0 36 50 0 51 50 0 36 50 0 51 50 0 36 50 0 51 50 0 56 50 0	319 168 364 63 6 1 78 356 118 118 15 59 3 3 5 5 9 431 5 6 0 0 0 0 0 0 0 0 0 0 0 0 0 0 0 0 0 0	34 76 34 37 30 93 4 99 0 0 0 1 1 1 5 15 52 85 12 23 0 0 0 89 160 0 0 11 35 2 4 5 15 2 4 5 15 3 99 191 0 0 0	18 111 69 119 10 0 1 1 1 1 1 1 1 1 1 1 1 1 1 1 1	18 6 12 1 0 0 0 5 7 7 2 2 0 0 5 1 1 30	1 1 1 0 0 0 0 0 4 1 1 0 0 0 0 0 0 0 0 0	5 30 30 8 19 4 34 4 34 4 34 7 0 3 10 10 10 10 10 10 10 10 10 10 10 10 10	26 30 43 0 1 1 0 0 3 3 3 3 5 0 103 0 7 7 7 7 8 9 9 9 9 9 9 9 9 9 9 9 9 9 9 9	40 34 30 18 4 0 23 66 41 0 98 3 31 16 68 0 0 13 0 72	2 6 4 0 0 0 0 0 0 0 0 0 0 0 0 0 0 0 0 0 0	
n on ey ey l in t t t t er brow systein o o o t t t t t f f f f f f f f f f f f	2 2 2 2 3 3 3 3 3 0 0 0 0 0 0 0 0 0 0 0	38 101 20 70 55 115 43 32 50 0 55 50 0 55 50 0 55 50 0 55 50 0 55 50 0 55 50 0 35 50 0 36 50 0 36 50 0 36 50 0 36 50 0 36 50 0 36 50 0 36 50 0 36 50 0 36 50 0 36 50 0 36 50 0 36 50 0 36 50 0 51 50 0 36 50 0 51 50 0 36 50 0 51 50 0 36 50 0 51 50 0 56 50 0	319 168 364 63 6 1 78 356 118 118 15 59 3 3 5 5 9 431 5 6 0 0 0 0 0 0 0 0 0 0 0 0 0 0 0 0 0 0	34 76 34 37 30 93 4 93 0 0 0 1 1 1 5 15 52 85 12 23 0 0 0 89 160 0 0 0 11 35 2 4 53 108 5 108 5 109 1 1 35 2 9 1 1 35 2 9 3 109 3 109	TB 111 69 119 10 0 1 20 160 33 0 306 0 55 180 29 312 0 9	18 6 12 1 0 0 0 5 7 7 2 2 0 0 5 1 1 30	1 1 1 0 0 0 0 0 4 1 1 0 0 0 0 0 0 0 0 0	5 30 30 8 19 4 34 4 34 4 34 4 34 4 34 4 34 4 34 4	26 30 43 0 0 1 0 3 3 3 3 3 3 5 0 0 103 0 0 7 7 4 4 5 6 7 7 7 7 7 7 7 7 7 7 7 7 7 7 7 7 7 7	40 34 30 18 4 0 23 66 41 0 98 3 31 16 68 0 0 13 0 72	2 6 4 0 0 0 0 0 0 0 0 0 0 0 0 0 0 0 0 0 0	
n non non non non non non non non non n	2 2 2 2 2 2 2 2 2 2 2 2 2 2 2 2 2 2 2	38 101 20 70 55 115 43 32 00 33 50 55 50 55 50 55 50 55 50 55 50 55 50 67 50 6	3.19 3.19 3.66 3.66 3.6 6 1 7.8 3.56 1.18 3.56 3.18 3.5 3.5 3.5 3.5 3.5 3.5 3.7 5.9 6.7 5.9 6.7 6.7 6.7 6.7 6.7 6.7 6.7 6.7 6.7 6.7	34 76 34 37 30 93 4 99 6 0 0 1 1 1 5 15 52 85 0 0 0 89 160 89 160 2 4 53 108 1 1 1 5 2 4 53 108 5 100 99 191 0 0 99 191 0 0 0 0 3 88 5 13	TB 111 69 119 120 120 120 120 120 120 120 120 120 120	18 6 12 1 0 0 0 5 7 7 2 2 0 0 5 1 1 30	1 1 1 0 0 0 0 0 4 1 1 0 0 0 0 0 0 0 0 0	5 30 30 4 34 34 4 34 4 34 4 34 4 34 4 34	26 30 43 0 1 0 3 3 3 5 0 0 7 7 4 4 58 0 0 0 10 0 7 7 7 9 9 9 9 9 9 9 9 9 9 9 9 9 9 9	40 34 30 18 4 0 23 66 41 0 98 31 16 68 0 13 0 13 0 15 16 16 16 16 16 16 16 16 16 16	2 6. 0 0 0 0 1 0 0 0 0 0 0 0 0 0 0 0 0 0 0	
n on sey sey sey sey sey sey sey sey sey sey	2 2 2 2 2 3 3 3 0 0 0 0 0 0 0 0 0 0 0 0	38 101 20 70 55 115 13 32 00 00 5 52 35 522 35 532 120 55 47 700 26 1162 10 26 10 33 11 10 10 3 11 10 10 3 11 10 10 3 11 10 10 3 11 10	319 364 53 66 17 78 356 118 559 3 158 96 0 622 2 37 59 0 2	34 76 34 37 30 93 4 9 4 9 6 1 1 0 1 1 5 15 52 85 12 23 0 0 0 11 35 12 23 0 0 0 11 35 2 44 53 108 53 108 53 108 53 108 53 108 53 108 55 13 0 0 0	TB 111 69 110 0 1 1 1 1 1 1 1 1 1 1 1 1 1 1 1 1	18 6 12 1 0 0 0 5 7 7 2 2 0 0 5 1 1 30	1 1 1 0 0 0 0 0 4 1 1 0 0 0 0 0 0 0 0 0	5 30 30 30 31 30 31 30 31 30 31 30 31 30 31 31 31 31 31 31 31 31 31 31 31 31 31	26 30 30 1 1 1 0 3 3 3 3 5 5 0 0 0 1 1 0 3 3 3 0 0 0 0 0 0 0 0 0 0 0	40 34 30 18 4 0 23 66 41 0 98 31 16 68 0 13 0 13 0 15 16 16 16 16 16 16 16 16 16 16	2 6 6 0 0 0 0 0 0 0 0 0 0 0 0 0 0 0 0 0	
n. soon tey. well inio k k nt t. et et ebbrew postein coo titt cher terewald 20 20 32 38 38 38 38 39 40 40 58 58 58 58 58 58 58 58 58 58 58 58 58	2 2 2 2 1 1 1 1 1 1 1 1 1 1 1 1 1 1 1 1	38 101 20 70 20 70 20 70 20 70 20 70 20 70 20 70 20 70 20 70 20 70 20 70 20 70 20 70 20 70 20 70 20 20 70 20 20 70	3.19 3.19 1.68 3.64 5.5 5.6 7.8 3.56 1.1 1.18 1.19 5.59 3.3 1.5 5.6 6.0 6.22 3.7 6.0 6.22 6.22 6.20 6.20 6.20 6.20 6.20	34 76 34 37 30 93 4 9 0 0 1 1 0 1 5 15 52 85 12 23 0 0 0 11 35 12 23 0 0 0 11 35 12 23 0 0 0 11 35 12 23 0 0 0 10 0 11 35 2 4 5 108 5 108 5 108 5 108 5 108 5 108 6 0 0 0 0 0 0 0 0 0 0 0 0	TB 111 69 119 110 0 0 1 1 1 1 1 1 1 1 1 1 1 1 1	18 6 12 1 0 0 0 5 7 7 2 2 0 0 5 1 1 30	1 1 1 0 0 0 0 0 4 1 1 0 0 0 0 0 0 0 0 0	5 30 30 30 19 4 34 34 34 34 34 34 34 34 34 34 34 34 3	26 33 33 33 50 103 0 7 4 58 0 7 0 0 103 0 7 7 4 5 0 0 0 0 0 0 0 0 0 0 0 0 0	40 34 30 18 4 4 0 0 23 66 41 0 98 31 16 60 0 13 0 0 13 15 16 16 16 17 17 18 18 18 18 18 18 18 18 18 18	2 6. 0 0 0 0 1 0 0 0 0 0 0 0 0 0 0 0 0 0 0	
n. son tey well well inio k t t er er bebrew gestein oo oo oo oo oo oo oo oo oo oo oo oo oo	2 2 2 2 3 1 0 0 1 1 0 2 2 2 2 2 2 2 2 2 2 2 2 2 2	38 101 20 70 20 70 20 70 20 70 20 70 20 70 20 70 20 70 20 70 20 70 20 70 20 70 20 70 20 70 20 70 20 20 70 20 20 70	3.19 3.19 3.66 3.66 6 1 78 3.56 1.118 1.118 1.12 3.35 3.56 3.59 4.31 3.59 4.31 3.59 4.31 5.59 6.0 0.0 0.0 0.0 0.0 0.0 0.0 0.0 0.0	34 76 34 37 30 93 4 99 0 0 0 1 1 1 5 15 52 85 12 23 89 60 0 0 0 0 0 1 35 1 1 35 2 4 1 1 1 5 5 25 0 0 0 0 0 0 0 0 0 0 0 0 0 0 0 0 0 0 0	18 111 11 19 119 10 0 0 0 160 160 180 180 112 0 0 0 0 0 0 0 0 0 0 0 0 0 0 0 0 0	18	1 1 1 0 0 0 0 0 0 0 0 0 0 0 0 0 0 0 0 0	5 30 30 30 30 30 30 30 30 30 30 30 30 30	26 33 33 33 50 103 0 7 4 58 0 7 0 0 103 0 7 7 4 5 0 0 0 0 0 0 0 0 0 0 0 0 0	40 34 36 41 66 41 68 33 31 16 68 68 0 13 0 13 0 18 18 18 18 18 18 18 18 18 18	2 6 4 0 0 0 0 0 0 0 0 0 0 0 0 0 0 0 0 0 0	
in in its provided in its prov	2 2 2 2 2 2 2 2 2 2 2 2 2 2 2 2 2 2 2	38 101 20 70 20 70 21 70 25 115 43 32 22 35 35 39 35 39 35 47 20 35 39 36 36 36 51 37 38 40 37 159 38 40 37 159 38 40 38 40 38 40 38 50 50 51 50 51 50 50 50	319 168 364 65 66 76 79 379 356 118 118 158 39 356 60 62 2 2 37 59 0 0 2 69 11	34 76 34 37 30 93 4 99 0 0 0 1 1 1 5 15 52 85 12 23 89 60 0 0 0 0 0 1 35 1 1 35 2 4 1 1 1 5 5 25 0 0 0 0 0 0 0 0 0 0 0 0 0 0 0 0 0 0 0	TB 111 69 119 110 0 1 1 1 1 1 1 1 1 1 1 1 1 1 1	18	1 1 1 0 0 0 0 0 0 0 0 0 0 0 0 0 0 0 0 0	5 30 30 30 30 30 30 30 30 30 30 30 30 30	26 30 43 0 1 1 0 3 3 3 5 5 0 7 4 4 58 0 0 7 4 4 5 8 0 0 7 4 0 0 7 4 0 0 0 0 7 4 0 0 0 0 0 0 0 0 0 0 0 0 0	40 30 18 4 0 0 30 18 4 4 0 0 98 3 3 16 68 68 68 68 68 68 68 69 72 10 10 10 10 10 10 10 10 10 10	2 6 6 0 0 0 0 0 0 0 0 0 0 0 0 0 0 0 0 0	
in son to so the sound of the s	2 2 2 2 1 1 0 0 1 1 1 1 1 1 1 1 1 1 1 1	38 101 20 70 20 70 20 70 20 70 31 32 32 35 35 36 37 36 37 37 38 38 38 38 38 38 38 38 38 38 38 38 38	319 168 364 63 65 65 79 356 118 118 118 569 39 431 56 0 622 2 2 37 59 0 0 2 629 11 4665	34 76 34 37 30 93 4 99 4 99 6 0 0 0 1 1 1 5 15 52 85 12 23 0 0 0 11 35 12 23 0 0 0 10 0 11 35 10 0 10 0 10 0 10 0 10 0 10 0 10 0 10	18 111 69 119 100 0 0 0 0 0 105 105 105 105	18	1 1 1 0 0 0 0 0 0 0 0 0 0 0 0 0 0 0 0 0	5 30 30 30 30 30 30 30 30 30 30 30 30 30	26 33 33 33 33 50 103 00 7 4 4 58 0 0 0 0 1 1 1 1 1 1 1 1 1 1 1 1 1	40 30 18 4 0 23 23 23 26 66 41 0 98 3 3 3 3 16 68 0 0 7 7 1 5 1 5 1 1 1 1 1 1 1 1 1 1 1 1 1	2 2 3 4 4 0 0 0 0 0 0 0 0 0 0 0 0 0 0 0 0 0	
VYER IN 1900 Son 197 Weel	2 2 2 2 3 3 3 3 3 3 3 3 3 3 3 3 3 3 3 3	38 101 20 70 31 15 35 115 36 22 37 36 38 100 3 5 32 35 39 120 30 31 31 162 22 57 30 3 31 31 162 22 57 30 3 31 31 162 22 57 30 3 31 31 162 22 57 30 3 31 30 3 31 30 3 31 30 3 31 30 3 31 30 3 31 30 3 3 31 30 3 3 31 30 3 3 31 30 3 3 31 30 3 3 3 3 3 3 3 3 3 3 3 3 3 3 3 3 3 3	3.19 3.19 1.58 3.64 5.5 6 1.78 3.56 1.118 1.118 1.15 3.3 3.5 3.6 3.3 3.9 4.31 3.5 9.6 0.0 6.22 2.7 3.7 0.0 0.0 0.0 0.0 0.0 0.0 0.0 0.0 0.0 0	34 76 34 37 30 93 4 9 0 0 0 1 1 1 5 15 52 85 12 23 0 0 0 11 35 12 23 0 0 0 11 35 12 1 1 55 15 52 85 10 0 0 0 0 0 0 0 0 0 0 0 3 3 8 5 13 0 0 0 0 0 0 3 3 8 5 13 0 0 0 0 0 0 0 0 0 3 3 8 5 13 0 0 0 0 0 0 0 0 0 3 3 8 5 13 0	18 111 69 110 10 0 0 160 160 160 160 160 160 160	18	1 1 1 0 0 0 0 0 0 0 0 0 0 0 0 0 0 0 0 0	5 30 30 8 8 19 1	26 30 43 1 1 0 3 3 3 3 5 5 0 0 0 7 7 4 4 5 8 0 0 7 7 0 0 1 0 0 0 0 0 0 0 0 0 0 0 0 0	40 34 30 18 4 0 23 66 41 10 98 3 3 31 11 68 68 60 13 10 10 10 10 10 10 10 10 10 10	2 2 3 4 4 0 0 0 0 0 0 0 0 0 0 0 0 0 0 0 0 0	
in son to so the sound of the s	2 2 2 2 2 2 2 2 2 2 2 2 2 2 2 2 2 2 2	38 101 20 70 20 70 20 70 313 32 35 35 35 36 37 38 38 38 38 38 38 38 38 38 38 38 38 38	319 168 364 63 65 65 79 356 118 118 118 569 39 431 56 0 622 2 2 37 59 0 0 2 629 11 4665	34 76 34 37 30 93 4 99 4 99 6 0 0 0 1 1 1 5 15 52 85 12 23 0 0 0 11 35 12 23 0 0 0 10 0 11 35 10 0 10 0 10 0 10 0 10 0 10 0 10 0 10	18 111 69 119 100 0 0 0 0 0 105 105 105 105	18	1 1 1 0 0 0 0 0 0 0 0 0 0 0 0 0 0 0 0 0	5 30 30 30 30 30 30 30 30 30 30 30 30 30	26 30 0 0 0 1 1 3 3 3 5 5 0 0 7 7 4 4 8 0 0 0 7 7 4 0 0 0 0 7 1 0 0 0 0 0 0 0 0 0 0 0 0 0 0	40 30 18 4 0 23 23 23 26 66 41 0 98 3 3 3 3 16 68 0 0 7 7 1 5 1 5 1 1 1 1 1 1 1 1 1 1 1 1 1	2 2 3 4 4 0 0 0 0 0 0 0 0 0 0 0 0 0 0 0 0 0	

				1966	TWI	NS ST	ATIST	ICS							
Pitching: (2nd in A.L.)	w		ERA	G	GS	CG	SHO	SV	IP	н	R	ER	HR	BB	S
Boswell	12	5	3.14	28	21	8	1	0	169.1	120	66	59	19	65	17
Cimino	2	5	2.91	35	0		0	3	64.2	53	27	21	Α	30	
Grant	13	13	3.25	35	35	10	3	0	249.0	248	104	90	23	49	11
aat	25	13	2.74	41	41	19	3	0	304.2	271	114	93	29	55	20
eller	0	0	5.40	2	0	0	0	0	5.1	7	4	3	1	1	
lippstein	1	1	3.38	26	0	0	0	3	40.0	35	15	15	2	20	2
Merritt	7	14	3.38	31	18	5	1	3	144.0	112	57	54	17	33	12
)llum	0	0	3.60	3	1	0	0	0	10.0	6	4	4	1	1	1
ascual	8	6	4.89	21	19	2	0	0	103.0	113	63	56	9	30	5
erry	11	7	2.54	33	25	8	1	. 0	184.0	149	61	52	17	53	12
leis	1	2	2.00	8	0	0	0	. 0	9.1	5	6	2	. 1	. 4	
oggenburk	1	2	6.00	. 12	0	0	0	1	12.1	14	8	8	4	10	
oland	0	0	0.00	1	0	0	0	0	2.0	0	0	0	0	0	
iebler	2	2	3.42	23	2	0	0	1	49.2	47	26	19	6	. 14	2
/orthington	6	3	2.47	65	0	0	0	- 11	91.1	66	26	25	6	27	9
TOTALS	89	73	3.13	162		52	- 11	22	1438.2	1246	581	501	139	392	101

			1967	7 TWI	NS ST	ATISTI	CS							
atting: (4th in A.L.)		# 10	355											
LAYER	AVG	G	AB	R	Н	ТВ	2B	3B	HR	RBI	BB	SO	SB	
lison	.258	153	496	73	128	233	21	6	24	75	74 13	114	6	885
attey	.165	48 10	109	6	18	23	3	1	0	8	13	24	0	
ond	.313	10	16	4	5	9	1	0	1	5	3	1	0	
oswell	.219	44	73	12	16	23	2	1	1	3	1	26	0	
arew	.292	137	514	66	150	210	22	7	8	51	37	91	5	
hance	.033	41	92 60	2	3 10	3	0	0	0	0	7	58	0	
lark	.167	20	60	7	10	21	3	1	2	- 11	4	9	0	
rant	.179	27 11	28	6	5	5	0	0	0	2	1	2	0	
ardy	.375		8	1	3	6	0	0	1	2	1	1	0	
ernandez	.143	29	28	1	4	4	0	0	0	3	0	6	0	
quierdo	.269	16 45	26 99	4	7	9	2	0	0	2	1	2	0	
ıat	.172	45	99	7	17	25	3	1	1	4	7	26	0	
lly	.000	8	1000	1	0 147	0	0	0	0	0	0	1	0	
llebrew	.269	163	547	105	147	305	24	1	44	113	131	111	1	
ine	.000	54 9	5	0	0	0	0	0	0	0	0	3	0	
SCO	.143		28	4	4	- 5	- 1	0	0	4	2	4	0	
stro	.323	32	31	4	10	10	0	0	0	2	3	2	0	
erritt	.135	37	74	4	10	13	3	0	0	2	7	33	0	
elson		1	0	0	0	0	0	0	0	0	0	0	0	
ettles	.333	3 74	3	0 16	1	2 51	1	0	. 0	0	0 18	0 29	0	- 60
xon	.235	74	170	16	40		6	1	1	0 22		29	0	
iva	.289	146	557	76	161	258	34	6	17	83	44	61	11	
lum	.200	21	5	0	1	1	0	0	0	0	0	- 1	0	
erry	.190	39	42	2	8	12	1	. 0	1	7	- 0	6	0	
uilici	.105	23 95	19	2	2	3	1	0	0	0	3	4	0	
eese	.248	95	101	13	25	42	5	0	4	20	8	17	0	
oland	.000	25 109	3	0	0	0	0	. 0	0	0	0	1	0	
ollins	.245	109	339	31	0 83	116	11	2	6	0 39	0 27	58	1	
ebler		2	0	0 98	0	0	0	0	0	0	0 46	0	0	
var	.267	164	649	98	173	237	32	7	6	47	46	51	0 19	
laender	.258	133	415	41	107	158	19	7	6	49	13	45	4	
ildespino	.165	99	97	9	16	21 164	2	0	1		5	22	3	
rsalles	.200	160	581	63	16 116	164	16	7	6	3 50	33	113	5	
orthington	.000	59	8	0	0	0	0	0	0	0	1	5	0	
mmerman	.167	104	234	0 13	39	45	3	0	1	0 12	22	49	0	
DTALS	.240	164	5458	671	1309	2014	216	48	131	619	512	976	55	

PLAYER	W	- 1	ERA	G	GS	CG	SHO	SV	IP	H	R	ER	HR	BB	SC
Boswell	14	12	3.27	37	32	11	3	0	222.2	162	84	81	14	107	204
Chance	20	14	2.73	41	39	18	5	1	283.2	244	109	86	17	68	220
Grant	5	6	4.74	27	14	2	0	0	95.1	121	56	50	10	17	50
Kaat	16	13	3.05	42	38	13	2	0	263.1	269	110	89	21	42	211
Kline	7	1	3.75	54	0	0	0	5	71.2	71	33	30	10	15	36
Merritt	13	7	2.53	37	28	11	4	0	227.2	196	72	64	21	30	161
Nelson	0	0	54.00	1	0	0	0	0	0.1	3	2	2	1	0	(
Ollom	0	1	5.40	21	2	0	0	0	35.0	33	24	21	4	11	17
Perry	8	7	3.02	37	11	3	2	0	130.2	123	51	44	8	50	94
Roland	0	1	3.00	25	0	0	0	2	35.2	33	12	12	3	17	16
Siebler	0	0	3.00	2	0	0	0	0	3.0	4	1	1	0	1	(
Worthington	8	9	2.84	59	0	0	0	16	92.0	77	36	29	6	38	81
TOTALS	91	71	3.14	164		58	18	24	1461.0	1336	590	509	115	396	1089

			1968	TWI	NS ST	ATISTII	CS							
Batting: (2nd in A.L.)	Sec. 1988		30.3						300			1.6		
PLAYER	AVG	G	AB	R	H	TB	2B	3B	HR	RBI	BB	SO	SB	GDI
Allison	.247	145	469	63	116	214	16	8	22	52	52	98	9	1
Boswell	.233	37	60	9	14	22	3	1	1	4	2	24	0	
Carew	.273	127	461	46	126	160	27	2	1	42	26	71	12	1
Chance	.054	43	93	0	5	5	0	0	0	3	3	63	0	
Clark	.185	104	227	14	42	52	5	1	1	13	16	44	3	
Hall	.000	11	9	2	0	0	0	0	0	0	0	0	0	
Hernandez	.176	83	199	13	35	44	3	0	2	17	9	52	5	
Holt	.208	70	106	9	22	26	2	1	0	8	4	20	0	
Kaat	.156	36	77	7	. 12	15	3	0	0	5	2	18	0	
Keller	.000	8	1	0	0	0	0	0	0	0	0	1	0	
Kelly	.114	12	35	2	4	9	2	0	1	2	3	10	0	
Killebrew	.210	100	295	40	62	124	7	2	17	40	70	70	0	1
Kostro	.241	63	108	. 9	26	32	4	. 1	0	9	6	20	0	
_ook	.246	59	118	7	29	33	4	0	0	9	20	24	0	
Merritt	.141	38	71	1	10	12	2	0	0	1	5	22	0	
Miller	.143	45	7	0	1	1	0	0	0	1	0	3	0	
Mitterwald	.206	- 11	34	. 1	7	8	1	0	0	1	3	8	0	

		1968	TWINS STA	TISTICS					onen		
atting: (2nd in A.L.) LAYER	AVG	G AB	R H	TB 2B	3B	HR	RBI	ВВ	SO	SB	G
orris ettles	.000 .224	3 3 22 76	1 0 13 17	0 0 36 2	1	0 5	0 8	0 7	20	00	
liva erranoski	.224 .289 .000	22 76 128 470 66 7	13 17 54 136 0 0	36 2 224 24 0 0		5 18 0	68 0	45 0	20 61 3	0 10 0	
erry	.143	32 42	4 6	13 1	0	2	5 22	2	12	0	
uilici eese	.245 .259	97 229 126 332	22 56 40 86	78 11 117 15	4	1	22	21 18	45 36	0	
enick	216	42 97	16 21	39 5	2	3	13	9	42	0	
oland ollins	.000 .241	29 8 93 203	0 0 14 49	0 0 72 5	0	6	30	10	34	0	
oseboro	.216	135 380	31 82	118 12	0	8	39 0	46	57	2	
tephen ovar	.000 .272	2 3 157 613	89 167	0 0 228 31	6	6	47	0 34	41	35	
hlaender	.283 .000	140 488	52 138	190 21	5	7	52	28	46	16	
orthington immerman	.000	54 7 24 45	0 0 3 5	0 0 6 1	0	0	0	0	5 10	0	
DTALS	.237	162 5373	562 1274	1878 207	41	105	522	445	966	98	
itching: (6th in A.L.)											
LAYER	W L 10 13	ERA G 3.32 34		SHO SV 2 0	IP 190.0	H 148	R 79	ER 70	HR 19	BB	W.
oswell hance	16 16	2.53 43	28 7 39 15	6 0	292.0	224	96	82	15	87 63	
all aat	2 1 14 12	2.40 8 2.94 30	4 0 29 9	0 0	29.2 208.0	27 192	15 78	8 68	1 16	12 40	
eller	0 1	2.81 7	1 0	0 0	16.0	18	6	5	2	4	
erritt iller	12 16 0 3	3.25 38 2.75 45	34 11 0 0	1 1	238.1	207 65	102 26	86 22	21	52 24	
orris	0 1	1.64 3	2 0	0 0	72.1 10.2	11	5	2	0	- 4	
erranoski erry	87 8 6	3.10 66 2.27 32	0 0 18 3	0 5	87.0 139.0	86 113	36	30 35	5	38 26	
oland	4 1	3.48 28	4 1	0 0	61.2	55	33	24	3	24	
tephen ovar	1 0 0	4.91 2 0.00 1	20 1 0	0 0	11.1	11 0	7	6	0	7	
orthington	4 5	2.72 54	0 0	0 17	76.1	67	26	23	0	32	
DTALS	79 83	2.89 162	46	14 26	1433.1	1224	546	461	92	414	18
		1969	TWINS STA	TIETICE					.021		
otting (fat in A.I.)		1909	AIC CNIWI	11911169			0.11			A 120 P	
atting: (1st in A.L.) LAYER	AVG	G AB	R H	TB 2B	3B	HR	RBI	ВВ	SO	SB	
llison	.228 .170	81 189	18 43	79 8		8	27	29	39	2	
oswell randon	.170	40 94 3 1	7 16 0 0	26 2 0 0	1	2 0	9	2	29	0	
ardenas	.280	160 578	67 162	224 24	4	10	70	66	96 72	5 19	
arew hance	.332	123 458 20 24	79 152 1 1	214 30 1 0		8 0	56 1	37	19	19	
lark	.125	5 8 21 9	0 1	1 0	0	0	0	2 0	0	0	
rider empsey	.444 .500	5 6	1 3	4 1	0	0	0	0	2	0	
rzenda	.000	38 5	1 0	0 0	0	0	0	2	3	0	
all ill	.186	32 43 16 2	5 8 4 0	0 0	0	0	0	4	14		
olt	.357	12 14	3 5 8 18	8 0	0	1	2 10	0	4	0	
aat Illebrew	.207 .276	43 87 162 555	8 18 106 153	32 8 324 20	2	49	140	145	20 84	8	
ostro	.000	2 2 83 164	0 0	0 0	0		0	0	1	0	
anuel iller	.207 .000	83 164 48 31	14 34 0 0	46 6 0 0	0	0 2 0	24	28	33 17	1	
itterwald	.257	69 187	18 48	71 8	0	5 0	13 0	17	47	0	
orris		3 0 6 9	0 2	0 0 2 0	0	0	0	0	0 2	0	
ash		96 225	27 50	84 9	2	7	26 101	32	2 47	1 10	
ash ettles	.222	150 007				24	101	45 2	66 14	10	
ettles liva	.309	153 637	97 197 1 2	316 39 2 0	0	0	1			0	
ettles liva erranoski erry	.309 .083 .172	153 637 75 24 47 93	1 2	2 0 21 3	0 1	0	1	3	24		
ettles liva erranoski	.309 .083	153 637 75 24 47 93 118 144 132 419	1 2 8 16 19 25 52 135	2 0 21 3 36 3 215 24	0 1 1 4		1 7 12 69	3 12 23	24 22 57	2 1	
ettles liva erranoski erry uilior eesse enick	309 083 172 174 322 245	153 637 75 24 47 93 118 144 132 419	1 2 8 16 19 25 52 135	2 0 21 3 36 3 215 24	0 1 1 4 0	0 2 16	69	23 12	57	2 1 0	
ettles liva erranoski erry uillici eese	309 083 172 174 322	153 637 75 24 47 93 118 144 132 419 71 139 115 361 37 47	1 2 8 16 19 25 52 135 21 34 33 95 2 9	2 0 21 3 36 3 215 24 52 3 116 12	0	0 2	69 17 32 2	23 12 39	57 32 44	2 1	
ettles Irva erry uillici eese enick oseboro schinski war	309 083 172 174 322 245 263 191 288	153 637 75 24 47 93 118 144 132 419 71 139 115 361 37 47 158 535	1 2 8 16 19 25 52 135 21 34 33 95 2 9 99 154	2 0 21 3 36 3 215 24 52 3 116 12 9 0 222 25	0 0 5	0 2 16 5 3 0	69 17 32 2	23 12 39 8 37	57 32 44 8 37	2 1 0 5 0 45	
ettles liva errandski erry uilde esse enick oseboro schinski war hiaender alters	309 083 172 174 322 245 263 1191 288 273	153 637 75 24 47 93 118 144 132 419 71 139 115 361 37 47	1 2 8 16 19 25 52 135 21 34 33 95 2 9	2 0 21 3 36 3 215 24 52 3 116 12	0 0 5	0 2 16 5 3	69 17 32	23 12 39 8	57 32 44 8	2 1 0 5	
attles Viva erranoski viv uinici esse esse enick esseboro schinisk var halender alters oodson	309 083 172 174 322 245 263 191 288 273	153 637 75 24 47 93 118 144 132 419 71 139 115 361 37 47 158 535 152 554 6 0	1 2 8 16 19 25 52 135 21 34 33 95 2 9 99 154 93 151 0 0 3 2	2 0 21 3 36 3 215 24 52 3 116 12 9 0 222 25	0 0 5 2 0	0 2 16 5 3 0 11 8 0	69 17 32 2	23 12 39 8 37	57 32 44 8 37	2 1 0 5 0 45	
attles Va rranspk rranspk rry va uilla sesse sesse sesbor seboro var lalender alters oodson oothington ppp	309 083 172 174 322 245 263 191 288 273 074 000	153 637 75 24 47 93 118 144 132 419 71 139 115 361 37 47 158 535 152 554 6 0 44 27 46 5	1 2 8 16 19 25 52 135 21 34 33 96 2 9 99 154 0 0 0 3 3 2 0 0 0 0 0	2 0 21 3 36 36 2 115 24 52 3 116 12 9 0 0 2222 25 197 18 0 0 0 2 0 0 0 0	0 0 5 2 0 0	0 2 16 5 3 0 11 8 0 0	69 17 32 2 52 62 0 0 0	23 12 39 8 37 44 0 2 0	57 32 44 8 37 52 0 16 4	2 1 0 5 0 45 15 0 0	
attles iva arranoski yrr y iulio esse esse sesbor ossebor ossebor alters oud alters oud oudon outhington ppp	309 083 172 174 222 245 263 191 288 273 074	153 637 75 24 47 93 118 144 132 419 71 139 115 361 37 47 158 535 152 554 6 0 44 27 46 5	1 2 8 16 19 25 52 135 21 34 33 95 2 9 99 154 99 151 0 0 3 2 0 0 0	2 0 21 3 36 3 215 24 52 3 116 12 9 0 222 25 197 18 0 0 0 0	0 0 5 2 0 0	0 2 16 5 3 0 11 8 0 0	69 17 32 2 52 62 0 0	23 12 39 8 37 44 0 2	57 32 44 8 37	2 1 0 5 0 45 15 0 0	
ettles liva arraneski arra esse esse enick esseboro schinisk war halender alters oodson orthington ppp TATALS itching: (3rd in A.L.)	309 083 172 174 322 245 263 101 288 273 074 000 000	153 637 75 24 47 93 118 144 132 419 71 139 115 361 157 47 158 535 152 554 6 0 44 27 46 5 4 1 162 5677	1 2 8 16 19 25 52 135 21 34 33 95 2 9 99 154 99 154 0 0 0 0 0 0 0 790 1520	2 0 21 3 36 3 215 24 52 3 116 12 9 9 0 222 25 197 8 0 0 0 0 0 0 0 0 2319 246	0 0 5 2 0 0 0 0	0 2 16 5 3 0 11 8 0 0 0	69 17 32 2 52 62 0 0 0 733	23 12 39 8 8 37 44 0 2 0	57 32 44 8 37 52 0 16 4 0	2 1 0 5 0 45 15 0 0 0	
ettles live errandski erra	309 083 172 174 322 245 263 191 288 273 074 000 000 288	153 637 75 24 47 93 118 144 132 419 71 139 115 361 37 47 158 535 152 554 6 0 44 27 46 5 4 1 162 5677	1 2 8 16 16 19 25 52 135 21 34 33 95 22 9 9 154 99 155 0 0 0 0 0 0 0 790 1520	2 0 21 33 36 33 215 24 52 316 12 9 0 0 222 25 197 18 0 0 0 0 0 0 2319 246	0 0 5 2 0 0 0 0 32	0 2 16 5 3 0 11 8 0 0 0	69 17 32 2 52 62 0 0 0 733	23 12 39 8 37 44 0 2 0 0 599	57 32 44 8 37 52 0 16 4 0 906	2 1 0 5 0 45 15 0 0 0 0	
ettles live errancekt erry uitlic eese eese enick eese enick eese esse enick eese esse enick eese esse enick eese enick eese einick eese eese enick eese eese enick eese eese einick eese eese einick eese eese einick eese eese eese eese eese eese eese ee	309 083 172 174 322 245 263 191 228 273 074 000 000 268	153 637 75 24 47 93 118 144 132 419 71 139 115 361 37 47 158 535 152 554 6 0 44 27 46 5 4 1 162 5677 ERA G 3.23 39 3.00 3	1 2 8 16 19 25 52 135 21 34 33 95 2 9 9 154 99 154 0 0 0 0 790 1520	2 0 21 3 36 3 215 24 52 3 116 12 9 0 2 222 25 197 18 0 0 0 0 0 2 0 2 0 2 24 8 0 2 24 8 0 2 24 8 0 8 0 8 0 9 0 9 0 9 0 9 0 9 0 9 0 9 0 9 0 9 0 9	0 0 5 2 0 0 0 0 32	0 2 16 5 5 3 0 0 11 8 8 0 0 0 0 0 163 H	69 17 32 2 52 62 0 0 0 733 R 105 3	23 12 39 8 8 37 44 0 2 0 0 599	57 32 44 8 37 52 0 16 4 0	2 1 0 5 0 45 15 0 0 0 115	
ettles liva erraneski erra	309 083 172 174 322 245 263 191 228 273 074 000 000 268	153 637 75 24 47 93 118 144 132 419 71 39 115 361 157 47 158 535 152 554 4 27 4 1 162 5677 ERA 6 3.23 39 3.00 3 797 70	1 2 8 16 19 25 52 134 33 95 99 154 93 151 0 0 0 790 1520 65 C6 38 10 0 0 0 0 155 15 1	2 0 2 0 2 1 0 2 1 0 1 0 1 0 1 0 1 0 1 0	0 0 5 2 0 0 0 0 32 P 2 2 0 0 32 32 88.1	0 2 16 5 5 3 3 0 0 11 8 8 0 0 0 0 0 163 H	69 17 32 2 52 62 0 0 0 733	23 12 39 8 8 37 44 0 2 0 0 599	57 32 44 8 37 52 0 16 4 0 906	2 1 0 5 0 45 15 0 0 0 115 BB 99 3 3	
ettles liva errandski erra	309 083 172 174 322 245 263 191 228 273 074 000 000 268	153 637 75 24 47 93 118 144 132 419 71 39 115 361 157 47 158 535 152 554 4 27 4 1 162 5677 ERA 6 3.23 39 3.00 3 797 70	1 2 8 16 19 25 52 134 33 95 99 154 93 151 0 0 0 790 1520 65 C6 38 10 0 0 0 0 155 15 1	2 0 21 3 36 3 56 3 215 24 215 24 216 12 22 25 25 2 3 9 0 222 25 25 2 3 9 0 0 0 0 0 2 0 2 319 246 SMO SV 0 0 0 0 0 0 0 0 0 0 0 0 0 0 0 0 0 0 0	0 0 5 2 0 0 0 0 32 P 256.1 3.1 88.1 28.2 48.2	0 2 16 5 3 0 0 11 1 8 8 0 0 0 0 163 H 215 5 76 31 52	69 17 32 2 52 62 0 0 0 733 R 105 3 39 15 23	23 12 39 8 8 37 44 0 0 0 599 ER 92 1 29 15 29	57 32 44 8 8 37 52 0 16 4 0 906 HR 18 1 6 3	2 1 0 5 0 45 15 0 0 0 115 8B 99 3 3 35 15	
ettles liva erraneski erra	309 083 172 174 322 245 263 191 288 273 074 000 000 268 W	153 637 75 24 47 93 118 144 118 144 118 149 115 361 15 55 15 554 6 0 4 4 27 4 1 162 5677 ERA 6 3 2.3 39 3.00 3 2.97 20 3.86 38 3.86 38 3.32 31	1 2 8 16 19 25 52 135 52 135 52 135 2 9 99 154 33 95 2 9 99 154 0 0 0 0 0 790 1520 6S C6 38 10 0 0 15 1 1 0 0 0 15 1	2 0 2 1 3 5 6 5 7 5 7 5 7 5 7 5 7 5 7 5 7 5 7 5 7	0 0 0 5 2 0 0 0 0 32 P 256.1 3.1 88.1 28.2 48.2 48.2	0 2 16 5 3 0 0 11 8 0 0 0 0 0 163 H H 215 5 76 31 5 5 129	69 17 32 2 52 62 0 0 0 733 R R 105 3 39 155 2 62 62 733	23 12 39 8 8 37 44 0 2 0 0 0 599 ER 92 1 29 15 21 52	57 32 44 8 37 52 0 16 4 0 906 HR 18 1 6 3 4	2 1 0 5 0 45 15 0 0 0 0 115 BB 99 3 3 35 15	
ettles liva errandski erra	309 083 172 174 322 245 263 191 228 273 074 000 000 268	153 637 75 24 47 93 118 144 132 419 77 139 17 139 17 139 158 535 152 554 6 0 44 27 46 5 4 1 162 5677 ERA 6 3.23 39 3.00 3 2.97 20 3.66 38 3.297 20 3.66 38 3.297 20 3.66 38 3.93 3.93 3 3.93 3.93 3 3.93 3.93 3 3.9	1 2 8 16 19 25 52 135 52 135 21 34 33 95 2 9 99 154 33 151 0 0 0 780 1520 CC 6 3 2 CC 6 38 10 0 0 0 15 1 1 0 0 0 0 15 1 1 1 1	2 0 2 1 3 5 6 5 7 5 7 6 7 6 7 6 7 6 7 6 7 6 7 6 7	0 0 5 2 0 0 0 32 IP 256,1 88,1 28,2 48,2 140,2 242,1 119,1	0 2 16 5 3 0 0 11 1 8 8 0 0 0 0 163 H 215 5 76 31 52	69 17 32 2 52 62 0 0 0 733 R 105 3 3 9 15 23 63 114 42	23 12 39 8 8 37 44 0 0 2 0 0 599 ER 92 1 29 15 21 52 94 40	57 32 44 8 8 37 52 0 16 4 0 906 HR 18 1 6 3	2 1 0 5 0 45 15 0 0 0 115 8B 99 3 3 35 15	
attles ivia arranesis ivia arranesis ivity arranesis ivity arranesis ivity arranesis ivity arranesis ivity arranesis illeria andon baneder arranesis itchings: (3rd in ALL) LVER LVER LVER LVER LVER LVER LVER LVER	309 083 3172 3174 322 245 263 191 288 273 000 000 288 W L 20 12 20 12 4 1 0 5 4 1 0 8 7 14 13 5 5 5 5	153 637 75 24 47 93 118 144 132 419 71 139 115 361 37 47 158 535 152 554 6 0 44 27 46 5 162 5677 ERA 6 3.23 39 3.00 3 2.97 20 4.66 21 3.86 38 3.32 31 3.50 40 3.03 48 5.40 3	1 2 8 16 19 25 52 135 21 34 34 33 95 2 99 154 33 3 95 2 0 0 0 0 0 0 0 0 0 0 0 0 0 0 0 0 0 0	2 0 21 3 36 3 52 3 52 3 116 12 222 25 1197 18 0 0 0 2319 246 SHO SV 0	0 0 5 2 0 0 0 32 1P 256.1 3.1 28.2 48.2 48.2 140.2 242.1 119.1	0 2 2 16 5 5 3 3 0 0 0 0 0 163 H 215 5 5 5 5 5 5 5 5 5 2 129 252 118 5	69 177 32 2 52 62 0 0 0 733 R 105 3 3 39 15 25 62 0 0 0 0 1 1 1 1 1 1 1 1 1 1 1 1 1 1 1	23 12 39 8 8 37 44 0 0 2 0 0 0 599 ER 29 15 21 52 94 40 3	57 32 44 8 37 52 0 16 4 0 906 HR 18 1 6 3 4	2 1 0 5 0 45 15 0 0 0 0 115 8B 99 3 3 35 15, 5 0 7 7 5 7 7 7 7 8 7 8 7 8 7 8 7 8 8 7 8 7	
ettles Viva verranoski viva verranoski vivy vivi visitic vesse vesse vesse vesse vesse verranoski var var var var var var var var var var	309 083 3172 3174 322 245 263 191 288 273 000 000 268 W L 20 12 20 12 20 12 4 1 0 5 4 1 0 8 7 14 13	153 637 75 24 47 93 118 144 132 419 77 139 17 139 17 139 158 535 152 554 6 0 44 27 46 5 4 1 162 5677 ERA 6 3.23 39 3.00 3 2.97 20 3.66 38 3.297 20 3.66 38 3.297 20 3.66 38 3.93 3.93 3 3.93 3.93 3 3.93 3.93 3 3.9	1 2 8 16 19 25 52 135 52 135 21 34 33 95 2 9 99 154 33 151 0 0 0 780 1520 CC 6 3 2 CC 6 38 10 0 0 0 15 1 1 0 0 0 0 15 1 1 1 1	2 0 2 1 3 5 6 5 7 5 7 6 7 6 7 6 7 6 7 6 7 6 7 6 7	0 0 5 2 0 0 0 32 IP 256,1 88,1 28,2 48,2 140,2 242,1 119,1	0 2 2 1 1 6 5 3 3 0 0 1 1 1 8 8 0 0 0 0 1 6 3 1 6 3 1 5 5 7 6 1 5 2 1 2 9 2 5 2 1 1 1 8	69 17 32 2 52 62 0 0 0 733 R 105 3 3 9 15 23 63 114 42	23 12 39 8 8 37 44 0 0 2 0 0 599 ER 92 1 29 15 21 52 94 40	57 32 44 8 37 52 0 16 4 0 906 HR 18 1 6 3 4	2 1 0 5 0 45 15 0 0 0 0 115 8B 99 3 3 5 15 15 15 15 15 15 15 15 15 15 15 15 1	

			19/0	IW	NS ST	ATTS I II	.5							
atting: (1st in A.L.)														
LAYER	AVG	G	AB	R	H	TB	2B	3B	HR	RBI	BB	SO	SB	G
llison	.208	47	72	15	15	23	5	0	1	7	14	20	1	
yea	.291	94	258	34	75	137	12	1	16	61	28	51	3	
arber	.000	19	2	0	0	0	0	0	16 0	0	0	0	0	
lyleven	.140	19 27	2 50	2	7	7	0	0	0	1	1	25	0	
oswell	.160	20 9	25	0	4	5	1	0	0	0	0	11	0	
rye	.182	9	11	1	2	3	1	0	0 0	2	2	4	0	88
ardenas	.247	160	588	67	145	220	34	4	11	65	42	101	2	
arew	.366	51	191	27	70	100	12	3	4	28	11	28	4	
empsey	.000	5	7	1	0	0	0	0	0	0	1	1	0	30
all	.182	53	44	4	0 8	8	0	0	0	1	0	9	0	
amm	.000	10	1	0	0	0	0	0	0	0	0	0	0	
aydel	.667	4	3	2	2	6	1	0	1	1	0	1	0	
ill	.091	27	22	8	2	2	0	0	0	0	0	6	0	83
olt	.266	142	319	37	85	109	9	3	3	40	17	32	3	
aat	.197	56	76	17	85 15	19	1	0	1	8	6	20	0	
llebrew	.271	157	527	96	143	19 288	20	1	41	113	128	84	0	
lanuel	.188	59	64	4	12	15	0	0	1	7	6	17	0	
lendoza	.188	16	16	2	3	3	0	0	0	2	0	1	0	
litterwald	.222	16 117	369	36	82	143	12	2	15	46	34	84	3	
ash	.250	4	4	1	1	1	0	0	0	2	1	1	0	
ettles	.250	13	20	3	5	5	0	0	0	0	1	5	0	
liva	.325	13 157	628	96	204	323	36	7	23	107	38	67	5	
erranoski	.042		24	0	1	1	0	0	0	0	0	15	0	
erry	.247	67 41	24 97	9	24	31	4	0	i	6	1	14	0	
uilici	.227	111	141	19	32	41	3	0	2	12	15	16	0	
atliff	.268		149	19	40	66	7	2	5	22	15	51	0	
eese	.261	69 153	501	63	131	186	15	5	10	56	48	70	5	
enick	.229	81	179	20	41	70	15 8	0	7	25	22	70 29	0	
hompson	.219	96	302	25		75	9	0	0	22	7	39	0	
ant	.406	18 24	32	7	66 13	75 17	4	0	0	4	1	6	1	
schinski	.196	24	46	6	9	12	0	0	1	2	9	6	0	
war	.300	161	650	120	195	287	36	13	10	54	52	47	30	
lilliams	.000	68		0	0	0	0	0	0	0	0	13	Ö	
loodson	.000	21	19 2	0	0	0	0	0	0	0	0	0	0	
ерр	.136	43	44	3	6	6	0	0	0	0	1	31	0	
OTALS	.262	162	5483	744	1438	2209	230	41	153	694	501	905	57	

Pitching: (2nd in A.L.)															
PLAYER	W	1	ERA	G	GS	CG	SHO	SV	IP.	H	R	ER	HR	BB	SO
Barber	0	0	4.67	18	0	0	0	2	27.1	26	14	14	1	18	14
Blyleven	10	9	3.18	27	25	5	1	0	164.0	143	66	58	17	47	135
Boswell	3	7	6.39	18	15	0	0	0	68.2	80	55	49	12	44	45
Hall	11	6	2.55	52	11	1	0	4	155.1	94	46	44	11	66	184
Hamm	0	2	5.63	10	0	0	0	0	16.1	17	10	10	3	7	3
Haydel	2	0	3.00	4	0	0	0	0	9.0	7	3	3	2	4	4
Kaat	14	10	3.56	45	34	4	1	0	230.1	244	110	91	26	58	120
Perranoski	7	8	2.43	67	0	0	0	34	111.0	108	38	30	7	42	55
Perry	24	12	3.03	40	40	13	4	0	278.2	258	112	94	20	57	168
Tiant	7	3	3.39	18	17	2	1	0	92.2	84	36	35	12	41	50
Williams	10	1	1.99	68	0	0	0	15	113.1	85	34	25	8	32	76
Woodson	1	2	3.77	21	0	0	0	1	30.2	29	18	13	2	19	22
Zepp	9	4	3.22	43	20	1	1	2	151.0	154	63	54	9	51	64
TOTALS	98	64	3.23	162		26	12	58	1448.1	1329	605	520	130	486	940

			1971	TWI	NS ST	ATISTI	CS							
Batting: (2nd in A.L.)			5180	in its		1 1		all de			20 D			
PLAYER	AVG	G	AB	R	Н	TB	2B	3B	HR	RBI	BE	S) SB	GDI
Alyea	.177	- 79	158	13	28	38	4	0	2	15	24	3	3 1	00/45
Barber	.000	6	5	0	0	0	0	0	0	((2 0	
Blyleven	.132	6 38	91	0	0 12	13 118	1			35	1	3	7 0	
Braun	.254	128	343	51	87	118	12	0 2	0 5	35	48	5) 8	
Brye	.224	28	107	10	24	34	1	0	3	11	7	1	5 3	,
Campisi		6	0	0	0	0	0	0	0	(() 0	
Cardenas	.264	153	554	59	146	233	25	4	18	75	51	6	3	10
Carew	.307	147	577	88	177	219	16	10		48		8	1 6	2:
Corbin	.206	52	34	3	7	7	0	10 0	2	2		1	7 0	
Dempsey	.308	6	13	2	4	5	1	0	0	C	1		1 0	
Gebhard		17	0	. 0	0	0	0	0	0		() 0	
Hall	.265		34	5	9	10	1	0	0		1		5 0	
Hamm	.273	13	11		3	4	1	0	0				5 0	
Havdel	.333	31	3	0	1	1	0	0	0				1 0	
Holt	.259	126	340	35	88	108	11	3	1	29	16	2	3 5	
Kaat	.161	49 13 31 126 54	93	6	15	18	3	0	0			2	5	
Killebrew	.254	147	500	61	127	232	19	1	28 0	119	114	9	3	2
Luebber	.053	19	19	0			0	0	0				7 0	
Manuel	.125	18	16	1	2	3		0	0					
Mitterwald	.250	125	388	38	97	151	13	1	13	44	39	10.		
Nettles	.250	70	168	38 17 73 0	42	67	5		13 6 22 0	24	19 25	2		
Oliva	.337	126	487	73	164	266	5 30 0	3	22	24 81	25	2	1 4	2
Perranoski	.000	36	3	0	0	0	0	0	0	(1 0	
Реггу	.185	40	92	10	17	17	0		0					
Powell	.161	40 20	31	7	5	8	0		·······i			1	2 0	
Ratliff	.159	21	44	3	7		1	0		É		1	7 0	
Reese	.219	21 120	329	3 40	72	14 116	8	3	2 10	39	20	1 3	7	
Renick	.222	27	45	4	10	15 25 17	2			8		1	0	
Roof	.241	31	87	6	21	25				6		1	3 0	
Soderholm	.156	21	87 64	9	21 10	17		Ö	······································			1	7 0	
Strickland	.000	2/	-00 1	0	10	0	0							
Thomas	.267	31 21 24 23	30		0 8	9		0	0				3 0	
Thompson	.263	18	57	10	15	17						1	3	
Tischinski	.130	48 21	23	0	2		2						0	
Tovar	.311	157	657	94	204	242	29	3		45	45	3		
Williams	.000	46	10	34	204	242	43							
TOTALS	.260	160	5414	654	1406	2013	197	31	116	618				

Pitching: (11th in A.L.) W L ERA 6 CS C6 SHO SV IP H R ER HR Barber 1 0 6.00 4 2 0 0 0 11.2 8 9 8 2 Bibleven 16 15 2.82 38 38 17 5 0 279.1 267 95 87 2 2 Carbins 0 0 4.50 6 0 0 0 4.1 5 2 2 1 Carbins 8 1 4.11 52 11 2 0 3 140.1 141 7 6.4 19 Gebbard 1 2 3.09 17 0 0 0 1.80 1.7 6 6 9 Hali 4 7 3.22 48 11 0 0 9 122.2 104							25	ATISTI	S ST	TWIN	1971				
Barber 1 0 6.00 4 2 0 0 1.12 8 9 8 2 Bellwieren 16 15 2.22 33 38 1.7 3 0 278.1 267 95 67 21 Campisi 0 0 4.50 5 0 0 0 1.11 1.27 2 1 Corbin 8 11 4.11 52 11 2 0 3 140.1 141 7 4 6 9 Heal 4 7 3.32 48 11 0 0 9 12.22 104 54 48 13 Hamm 2 4 6.75 13 8 1 0 0 9 12.22 104 54 48 13 Hamm 2 4 6.75 13 8 1 0 0 9 12.22 104	77100		ONE				100	25.1	E N	Nishe			Vo S	GIOTE.	Pitching: (11th in A.L.)
Byleven 16 15 2.82 38 38 17 5 0 278.1 267 95 67 21 Campis 0 0 4.50 6 0 0 0 0 4.1 5 2 2 1 1 2 67 0 95 67 21 Campis 0 0 0 4.50 6 0 0 0 0 0 4.1 5 2 2 1 1 4 64 19 Cebhard 1 2 3.00 17 0 0 0 0 18.0 17 6 6 0 0 4 14 18 18 18 18 18 18 18 18 18 18 18 18 18	BB	HR	ER	R	Н	IP	SV	SHO	CG	GS	G	ERA	143	W	PLAYER
Campis 0 0 4.50 6 0 0 0 4.1 5 2 2 1 Dorbin 8 11 41.1 52 11 2 0 3 140.1 141 7 6.4 19 Hell 4 7 3.22 48 11 0 0 9 12.2 104 54 48 13 Hamm 2 4 6.75 13 8 1 0 0 4.0 55 33 33 3 3 19 19 3 44 18 1 0 0 4.0 0 39 19 19 3 33 3 <t< td=""><td>13</td><td>2</td><td>8</td><td>9</td><td>8</td><td>11.2</td><td>0</td><td>0</td><td>0</td><td>2</td><td>4</td><td>6.00</td><td>0</td><td>1</td><td>Barber</td></t<>	13	2	8	9	8	11.2	0	0	0	2	4	6.00	0	1	Barber
Jampisi 0 0 4.50 6 0 0 0 4.1 5 2 2 1 Jorbin 8 1 4.11 52 1 2 0 3 140.1 141 74 64 19 Jehhard 1 2 3.00 17 0 0 0 18.0 17 6 6 0 Jall 4 7 5.32 48 1 0 0 18.0 17 6 6 0 Jaydel 4 2 4.28 31 0 0 0 14.0 55 33 33 7 Jaydel 4 2 4.28 31 0 0 0 40.0 55 33 33 7 Jewber 1 3 3 39 38 15 4 0 20.0 20 175 10 96 16 Jeb	59 2	21	87	95	267	278.1	0	5	17	38	38		15	16	Blyleven
Jorbin 8 11 4.11 52 11 2 0 3 140.1 141 74 64 19 Jebhard 1 2 3.00 17 0 0 0 18.18 0 5 3.3 3.7 5 6 0 148 13 13 14 3.2 48 11 0 0 9 1.25.2 104 54 48 13 13 14 3.2 38 1 0 0 40.0 33 19 19 3 3 32 39 38 15 4 0 260.1 275 104 96 16 10 19 3 3 37 3 39 38 1 0 0 260.1 275 104 96 16 10 10 10 10 10 13 19 19 3 12 10 0 0 10 10	4	1	2	2	5	4.1	0	0	0	0	6	4.50	0	0	Campisi
ial 4 7 3.32 48 11 0 0 9 1.29 1.04 54 48 1.3 Jamm 2 4 6.75 1.3 8 1 0 0 40.0 33 19 19 3 Jacat 1.3 1.4 3.32 39 38 15 4 0 260.1 275 104 96 16 Jeranoski 1 4 6.70 36 0 0 0 5 48.2 60 39 32 2 Verry 17 7 4.23 40 39 8 0 270.0 263 135 127 39 Trickland 1 0 1.45 24 0 0 0 31.1 20 14 5 2	70	19	64	74	141	140.1	3	0	2	11	52	4.11	11	8	Corbin
fall 4 7 3.32 48 11 0 0 9 129.2 104 54 48 13 aanm 2 4 6.75 13 8 1 0 0 40.0 55 33 3 7 aydel 4 2 4.28 31 0 0 0 1 40.0 33 19 19 3 acat 13 14 3.32 39 38 15 4 0 260.1 275 104 96 16 ember 2 5 5 31 81 2 0 0 0 5 42.2 80 39 42 38 7 erry 1 7 4.23 40 39 8 0 270.0 263 135 127 39 trickland 1 0 1.45 24 0 0 0 31.1 20 14 5 2	11	0	6	6	17	18.0	0	0	0	0	17		2	1	Gebhard
Jamm 2 4 6.75 13 8 1 0 0 44.0 55 33 33 7 supdel 4 2 42.8 31 0 0 0 1 40.0 33 19 19 3 sact 13 14 3.32 39 38 15 4 0 260.1 275 104 96 16 sebber 2 5 5.03 18 12 0 0 5 8.0 273 42 38 7 rerr 17 17 4.23 40 39 8 0 1.270 263 135 127 39 rery 17 7 4.23 40 39 8 0 1.270 263 135 127 39 rickland 1 0 1.45 2.4 0 0 0 0 1 31.1 20 1	58 1	13	48	54	104	129.2	9	0	0	11	48		7	4	lall
Gast 13 14 3.32 39 38 15 4 0 260.1 275 104 96 16 umbber 2 5 5.03 18 12 0 0 1 68.0 73 42 38 7 Ferranosti 1 4 6.70 36 0 0 0 5 42.2 60 39 32 2 Perry 17 7 4.23 40 39 8 0 1.270 263 135 127 39 Trickland 1 0 1.45 24 0 0 0 13.1 20 14 5 2	18	7	33	33		44.0	0	0	1	8		6.75	4	2	Hamm
uebber 2 5 503 18 12 0 0 1 68.0 73 42 38 7 verancisi 1 4 6.70 36 0 0 0 5 42.2 50 39 32 2 very 1 7 4.23 40 39 8 0 270.0 263 135 127 39 trickland 1 0 1.45 24 0 0 0 31.1 20 14 5 2	20	3		19	33		. 1	0	0	0	31	4.28	2	4	laydel
uebber 2 5 5.03 18 12 0 0 1 68.0 73 42 38 7 veranoski 1 4 6.70 36 0 0 0 5 42.2 60 39 32 2 very 17 17 4.23 40 39 8 0 270.0 263 135 127 39 trickland 1 0 1.45 24 0 0 0 31.1 20 14 5 2	47 1	16		104	275		0	4	15	38	39		14	13	(aat
Perry 17 17 4.23 40 39 8 0 1 270.0 263 135 127 39 Strickland 1 0 1.45 24 0 0 0 1 31.1 20 14 5 2	37	7					1	0	0	12	18		5	2	uebber
Perry 17 17 4.23 40 39 8 0 1 270.0 263 135 127 39 Strickland 1 0 1.45 24 0 0 0 1 31.1 20 14 5 2	28	2					5	0	0	0	36		4	1	Perranoski
Strickland 1 0 1.45 24 0 0 0 1 31.1 20 14 5 2	102 1	39	127	135	263	270.0	1	0	8	39	40	4.23	17	17	Perry
Milliams 4 5 4.15 46 1 0 0 4 78.0 63 44 36 7	18	2	5	14	20	31.1	1	0	0	0	24	1.45	0	50 55 1	Strickland
	44	7	36	44	63	78.0	4	0	0	1	46	4.15	5	4	Williams
TOTALS 74 86 3.81 160 43 9 25 1416.2 1384 670 600 139	529 8	139	600	670	1384	1416.2	25	9	43	55000	160	3.81	86	74	TOTALS

LAYER	AVG	G A	B R	Н	TB	2B	3B	HR	RBI	BB	SO	SB	234
lams	.333		6 0	2	2	0	0	0	0	0	1	0	
yleven	.160	3 39 9		15	17	2	0	0	6	2	36	0	
orgmann	.234	56 17	5 11	41	54	4	0	3	14	25	25	. 0	
raun	.289	121 40		41 116	143	21	0	2	14 50	25 45	25 38	4	
ye	.241	100 25	3 18	61	76	9	3	0	12	17	38	3	
arew	.318	142 53 34 4	5 61	170	203	21	6	0	51 2 80	43 2 38	60	12	
orbin	.082	34 4	9 1	4	5	1	0	0	2	2	19	0	
arwin	.267	145 51	3 48	137	227	20	2	22	80	38	145	2	
empsey	.200	25 4	0 0	8	9	1	0	0	0	6	8	0	
ebhard	7-1UE	13	0 0	0	0	0	0	0	0	1	0	0	
oltz	.103	15 2	9 0	3	3	0	0	0	1	2	17	0	
ranger	.200	63 1	0 0	2	3	1	0	0	0	0	5	0	
uth	.000	3	3 1	0	0	0	0	0	0	0	0	0	
lt	.444	10 2		12	16	1	0	1	6	0	1	0	
at	.289	24 4	5 3	13	22 195	3	0	2	4	1	16	0	
llebrew	.231	24 4 139 43 62 1	5 3 3 53 1 2	13 100	195	13	2	2 26	74	94	16 91	0 0	
Roche	.091	62 1	1 2	1	1	0	0	0	0	3	6	0	
iebber		2	0 0	0	0	0	0	0	0	0	0	0	Æ
anuel	.205	63 12	2 6	0 25 30	33	5	0	1	8	4	16	0	
itterwald	.184	6/ 16	3 12	30	39	4	1	1	8	9	37	0	
onzon	.273	55 5	5 13	15	16	1	0	0	5	- 8	12	1	
ettles	.204	102 23	5 28	48 9	69	5	2	4	15	32	52	4	30
iva	.321	10 2 35 7 132 19	8 1	9	10	1	0	0	1	2	5	0	
erry	.155	35 7	1 3	11	12	1	0	0	1	3	14	0	
ese	.218			43	65	3	2	5	26	25	27	0	
enick	.172	55 9	3 10	16	30	2	0	4	8	25 15	25	0	
oof	.205	61 14 93 28 25	6 16 7 28 3 0	30	52	11	1	3 13	12 39 2	6	27	0	
derholm	.188	93 28 25	7 28	54	103	10	0	13	39	19	48	3	
rickland	.333	25	3 0	1	1	0	0	0	2	1		0	
ompson	.276	144 57		158	204	22 20	6 6	4	48 31	34 39	57	3 21	
var	.265	141 54		145	183	20	6	2	31	39	39	21	
oodson	.080	36 8		7	7	0	0	0	2	2	38	0	90
ITALS	.244	154 523	4 537	1277	1800	182	31	93	506	478	905	53	

PLAYER	W	100	ERA	G	GS	CG	SHO	SV	IP.	H	R	ER	HR	BB	SO
Blyleven	17	17	2.73	39	38	11	3	0	287.1	247	93	87	22	69	228
Corbin	8	9	2.61	31	19	5	3	0	161.2	135	56	47	12	53	83
Gebhard	0	1	8.57	13	0	0	0	1	21.0	36	29	20	3	13	13
Goltz	3	3	2.67	15	11	2	0	1	91.0	75	30	27	5	26	38
Granger	4	6	3.00	63	0	0	0	19	89.2	83	42	30	7	28	45
(aat	10	2	2.07	15	15	5	0	0	113.1	94	36	26	6	20	64
aRoche	5	7	2.84	62	0	0	0	10	95.1	72	33	30	9	39	79
uebber	0	0	0.00	2	0	0	0	0	2.1	3	0	0	0	2	1
lorton	0	1	2.81	21	0	0	0	0	32.1	31	14	10	1	14	22
erry	13	16	3.34	35	35	5	2	0	217.2	191	93	81	14	60	85
trickland	3	1	2.50	25	0	0	0	3	36.0	28	16	10	7	19	30
Moodson	14	14	2.71	36	36	9	3	0	251.2	193	93	76	19	101	150
TOTALS	77	77	2.84	154	OVER	37	17	34	1399.1	1188	535	441	105	444	838

		TWINS WINNING STREAKS
GAMES	DATES	OPPOSITION
15	June 1-16, 1991	Kansas City 2, Baltimore 3, Cleveland 7, New York 3
12	September 19-October 3, 1980	Chicago 3, Texas 5, Kansas City 4
11	September 13-24, 2003	Cleveland 5, Chicago 3, Detroit 3
11	June 22-July 3, 2006	Houston 1, Chicago-NL 3, Los Angeles-NL 3, Milwaukee 3, Kansas City 1
10	May 19-30, 1963	Cleveland 1, Boston 3, Chicago 3, Washington 3
10	April 21-May 1, 1985	Oakland 5, Seattle 3, Detroit 2
10	June 17-27, 2008	Washington 3, Arizona 3, San Diego 3, Milwaukee 1
	July 2-10, 1965	Kansas City 3, Boston 4, New York 2
9	July 10-17, 1969	Kansas City 1, Seattle 4, Chicago 4
9	September 7-16, 2004	Baltimore 2, Detroit 4, Chicago 3
9 9 9 8 8	June 24-July 2, 1963	Baltimore 1, Detroit 4, Washington 3
8	June 28-July 5, 1967	Boston 1, Washington 3, New York 4
8	April 26-May 4, 1969	Chicago 4, Kansas City 2, Seattle 2
8	July 28-August 2, 1976	Texas 3. Oakland 5
8	July 2-9, 1978	Chicago 1, Milwaukee 3, Oakland 4
8	May 22-29, 1988	Texas 2, Kansas City 3, Detroit 3
8 8 8 8 8 8 8	June 11-20, 2006	Baltimore 1, Boston 3, Pittsburgh 3, Houston 1
8	July 14-21, 2006	Cleveland 3, Tampa Bay 4, Cleveland 1
8	July 24-August 1, 2010	Baltimore 2, Kansas City 3, Seattle 3
8	June 11-21, 2011	Texas 2, Chicago 2, San Diego 3, San Francisco 1
7	8x, last June 9-15, 1994	Chicago 4, Boston 3

Batting: (1st in Majors)			1973	ł TWI	NS SI	ATISTI	CS _							
				15000		10.8162			Nie.	nes.		3810		
LAYER	AVG	G	AB	R	Н	ТВ	2B	3B	HR	RBI	ВВ	SO	SB	G
dams	.212		66	21	14	25	2	0	3	6	17	18	2	
orgmann	.265	12	34 361	7	102	11	2 28	0	0	9	6	10	. 0	
raun	.283	115		46	102	158	28	5	. 6	42	74	48	4	
rye	.263	92	278	39	73	110	9	5	6	33	35	43	3	
arew	.350	149	580	98	203	273	30	11	6	62	62	55 137	41	
arwin	.252		560	69	141	219	20	2	18	90	46	13/	5	
isle	.272	143	545	88	148	230	25	б	15	64	64	128	11	
lolt aat	.297		441 0	52	131	195 0	25 0		11	58 0	29 0	43		
illebrew	.242	69	248	29	60	86	9		5	32	41	59		
usick	.242		48		12	14	9		3	32	41	9		
USICK IS	.245	103	253	<u>4</u>	62	102	1		9	25	28	66		
is litterwald	.259	125	432	50	112	175	15		16	64	39	111	3	
lonzon	.224		76	10	17	20	13.		0	4	11	111		
)liva	224	146	571	10 63	166	234	20		16	92	45	44		
eese	.174		23	7	4	10	1			3	6	6	0	
loof	.197	47	117	10	23	32	4	·····-		15	13	27	0	
oderholm	.297	35	111	22	33	47	7		······································	9	21	16	1	
errell	.265		438	43	116	138	15	2	1	32	21	56	13	
hompson	.225	99	347	29	78	98	13	2		36	16	41	1	
/alton	.177	99 37	96	29 13	17	98 32	1	······•	4	8	17	28	0	
DTALS	.270		5625	738	1521	2209	240	44	120	688	598	954	87	81
LAYER	W L	2.74	G 14	GS 0	CG 0	SHO 0	SV	23.1	H 13	R	ER	HR	BB 19	
	0 5	1 05	23		0	0	2		62	40	/			
ane	0 5 20 17	4.95 2.52	23	6	0	0	2	60.1	62	40 109	33	5	30	
ane lyleven	20 17		23 40	6 40	0 25	0 9	2 0	60.1 325.0	62 296	109	33 91 18	5 16	30 67	
ane lyleven ampbell	3 3	3.11	23 40 28	6	0 25 0	9	2 0 7 14	60.1 325.0 51.2	62 296 44	109 20	18	5 16 5 7	30 67 20	
ane lyleven ampbell orbin	3 3 8 5	3.11 3.04	23 40 28 51	6 40 2 7	0 25	9	2 0 7 14	60.1 325.0 51.2 148.1	62 296 44 124	109 20 58	18	5 7	30 67 20 60	
ane lyleven ampbell orbin ecker	3 3	3.11 3.04	23 40 28 51	6 40	0 25	9		60.1 325.0 51.2 148.1 170.1	62 296 44 124 167	109 20 58 87	18	5 7 12	30 67 20 60 88	
Jbury ane ampbell orbin ecker ife	3 3 8 5 10 10	3.11 3.04 4.19 4.33	23 40 28 51 29 10	6 40 2 7 24 7	0 25	9 0 0 3	0	60.1 325.0 51.2 148.1	62 296 44 124 167 54	109 20 58 87 26 68	18 50 79 25	5 7 12 2	30 67 20 60 88 29	
ane lyleven ampbell orbin ecker rie ioltz ands	3 3 8 5 10 10 3 2 6 4 7 10	3.11 3.04 4.19 4.33 5.27 3.49	23 40 28 51 29 10 32 39	6 40 2 7 24 7 10	0 25	9 0 0 3 0	0	60.1 325.0 51.2 148.1 170.1 51.2 106.1 142.0	62 296 44 124 167 54 138	109 20 58 87 26 68 69	18 50 79 25 62 55	5 7 12 2 11 14	30 67 20 60 88 29 32 41	
ane iyleven ampbell orbin ecker ife olitz ands aat	3 3 8 5 10 10 3 2 6 4 7 10 11 12	3.11 3.04 4.19 4.33 5.27 3.49 4.40	23 40 28 51 29 10 32 39 29	6 40 2 7 24 7 10 15 28	0 25	9 0 0 3 0	0	60.1 325.0 51.2 148.1 170.1 51.2 106.1 142.0 181.2	62 296 44 124 167 54 138 138	109 20 58 87 26 68 69	18 50 79 25 62 55 89	5 7 12 2 11	30 67 20 60 88 29 32 41 39	
ape Julyeven ampbell orbin eeker ife julyeven ands aat aat anders	3 3 8 5 10 10 3 2 6 4 7 10	3.11 3.04 4.19 4.33 5.27 3.49 4.40 6.13	23 40 28 51 29 10 32 39	6 40 2 7 24 7 10	0 25	9 0 0 3 0	0 0 1 2	60.1 325.0 51.2 148.1 170.1 51.2 106.1 142.0 181.2 44.1	62 296 44 124 167 54 138	109 20 58 87 26 68 69 101 31	18 50 79 25 62 55	5 7 12 2 11 14	30 67 20 60 88 29 32 41	
ane anpel ampbell orbin cecker ife altz ands aat andes trickland	3 3 3 8 5 10 10 10 3 2 6 4 7 10 11 12 2 4 6 0 1	3.11 3.04 4.19 4.33 5.27 3.49 4.40 6.13	23 40 28 51 29 10 32 39 29 27	6 40 2 7 24 7 10 15 28 0	0 25 0 1 6 1 1 3 7 0	9 0 0 3 0 0 1 2 0	0 0 1 2 0 8 0	60.1 325.0 51.2 148.1 170.1 51.2 106.1 142.0 181.2 44.1 5.1	62 296 44 124 167 54 138 138 206 53	109 20 58 87 26 68 69 101 31	18 50 79 25 62 55 89 30	5 7 12 2 11 14 26 4	30 67 20 60 88 29 32 41 39 21	
ane ybjeven ampbel orbin ecker fe oltz ands aat anders	3 3 8 5 10 10 3 2 6 4 7 10 11 12 2 4	3.11 3.04 4.19 4.33 5.27 3.49 4.40 6.13 12.60	23 40 28 51 29 10 32 39 29	6 40 2 7 24 7 10 15 28	0 25 0 1 6 1 1 3 7	9 0 0 3 0 0 1 2	0 0 1 2	60.1 325.0 51.2 148.1 170.1 51.2 106.1 142.0 181.2 44.1	62 296 44 124 167 54 138 138 206 53	109 20 58 87 26 68 69 101 31	18 50 79 25 62 55 89	5 7 12 2 11 14 26 4	30 67 20 60 88 29 32 41 39 21	

82	80	3.64	163	4	43	U	29	1455.1	1436	669	589	115	513	9:
		4.33		4	0	0	0	27.0	30	16	13			
2	0	0.00	4	0	. 0	0	1	7.0	4	1	0	0	0	
0	2	5.40	2	2	1	0	0		8	8	6	2	4	
4	5	4.46	35	10	0	0	3	115.1	130	57	57	9	25	
10	10	3.26	28	24	5	1	1	174.1	192	81	63	14	45	
0	0	16.20	4	0	0	0	0	4.2	10	11	9	0	4	
16	14	3.29	37	37	11	1	0	248.2	234	105	91	24	97	1
7	6	5.30		15	1	0	0	112.1	133	78	66	8	40	
8	7		63	0	0	0	19	120.1	109	37	35	4	55	
4	6	4.09	26	12	2	0				47	45	9	56	
······································	3		50			0	Δ					7		
17			37		19	3	0							2
8	9				Δ.	1	0	164.0	159	83			80	V.01
		FDA		00	00	CHO	CV	ID.			rn.	UD	DD.	
12 II A				673			190	37	111	632	520	791	74	1
	.250	97	264	25	66	86	6	1	4	25	22	29	i	
							4				11		3	
	276					182	18							
	106						10							
							10		12	3				
	239						/			20				
	222	122	333	28	/4	120		0			45		0	
	.193						2	0	0	3	4		0	
							11	0	0	16	14		0	
			510	68			20	7	19	79	48	112	12	
	.208	82	168	18	35	36	1	0	0	3	12	16	2	
	.281	24	57	67 12	16	20	13 0	2	0	0	8	6	3	
	W 8 8 17. 17. 4 8 7, 16 0 0 10 4 0	208 226 236 236 236 237 237 237 237 245 250 277 W L 8 9 17 17 17 5 3 4 6 4 6 16 14 0 0 0 10 10 4 5	208 82	208 82 168 22 168 226 144 510 254 79 197 193 32 88 222 122 333 239 76 201 201 202 24 41 202	208 82 168 18 28 286 143 510 68 284 79 197 24 133 32 88 2 22 122 333 28 229 76 201 36 36 36 36 36 36 36 3	208 82 168 18 35	208 82 168 18 35 36	208	208 82 168 18 35 36 1 0	208 82 168 18 35 36 1 0 0 226 143 510 68 146 237 20 7 19 254 79 197 24 50 61 11 0 0 193 32 88 2 7 19 2 0 0 272 127 333 28 74 120 7 0 13 239 76 201 36 48 81 7 1 8 195 24 41 5 8 8 0 0 0 285 127 459 43 131 190 16 2 13 196 44 97 10 19 26 1 0 2 276 44 464 63 128 182 18 3 10 276 41 464 63 128 182 18 3 10 245 116 229 43 56 72 4 6 0 259 57 264 25 66 86 6 1 4 277 163 5852 673 1530 2127 190 37 111 W	208	208	208 82 168 8 35 36 1 0 0 3 12 16	208 82 168 18 35 36 1 0 0 3 12 16 2 26 144 510 68 146 237 20 7 19 79 48 112 12 12 254 79 197 24 50 61 11 0 0 15 14 16 0 0 193 32 88 2 17 19 2 0 0 3 4 45 61 0 239 76 201 36 48 81 7 1 8 26 35 36 0 0 195 24 41 5 8 8 0 0 0 0 3 5 12 0 0 239 76 201 36 48 81 7 1 8 26 35 36 00 195 24 41 5 8 8 0 0 0 0 3 5 12 0 0 285 127 459 43 131 190 16 2 13 5 27 31 0 0 285 127 459 43 131 190 16 2 13 5 27 31 0 0 276 44 49 70 19 26 1 0 2 13 5 24 4 0 0 276 11 29 24 5 6 5 6 5 0 0 2 13 5 22 29 1 275 255



...that Kirby Puckett became the ninth player in major league history to go 4-for-4 in his first big league nine-inning game on May 8, 1984 at California.

			1975	TWI	IS ST	ATISTI	CS							
Batting: (2nd in A.L.)	AVI	G G	AB	R	Н	ТВ	2B	3B	HR	RBI	BB	SO	SB	GD
lbury	.00	0 1	1	0	0	0	0	0	0	0	0	1	0	u u
Borgmann	.20	7 125	352	34	73	98 135	15	2	2	33 29	47	59	0	1
iostock Iraun	.28:		369 453	52 70	104 137	135	21 18	5	0 11	45	28 66	42 55	2	
Briggs	23	1 87	264	44	61	95	10	2	7	39	60	41	6	
irye	.23 .25	2 86	246	41	62	95 104	9 13	ĩ	9	34	21	37		
lurgmeier	.00		0	0	0	0	0	0	0	0	0	0	2 0	
ampbell		0 1 9 143	535	0 89	192	0 266	0 24	0	0 14	0 80	0 64	40	0 35	1
Carew Darwin	.33	9 48	169	26	37	58	44	0	14	18	18	44	2	
errer	.24	7 32	81	14	20	25 191	3	1	0	2 59	30	11	3	1
ord	.28		440	72	123	191	21	1	15	59		79	6	1
Gomez Iisle	.13		72 255	7 37	10 80	10 126	0	0	0 11	5 51	4 27	12	0 17	
elly	.18	1 49	127		23	31	5		····-†	11	15	39 22	<u>1</u> /	
usick	.23	7 57	156	14	37	63	8	0	6	27	21	23	0	
undstedt	.10	7 18 6 33	28 125	2 8	32	3 44	0	0	0	1 16	4 6	5 14	0	
lcKay Iliva	.25		455	46	123	172	4	1	13	58	41		1	1
oepping	.13	5 14	37	0	123	6	1		0	30	5	45 7	0	
oof	.30:	5 14 2 63	126	18	38	61	2	ŏ	7	21 58	9	28	0	1
oderholm	.28	6 117	419	62	120	174	17	2	11		53	66	3	
errell		6 108	385	48	110	133	16	2		36	19 18	27	4	1
hompson Valton	.27		355 63	25 4	96 11	126 16	11	2	5	37	18 4	30 18	0	
OTALS	.27		5514	724	1497	2131	215	28	121	669	563	746	81	13
		3 100	1188		10300		011		June 1	1955	-81		TOO -	818
Pitching: (10th in A.L.)														
LAYER	W	L ERA	G	GS	CG	SHO	SV	IP	Н	R	ER	HR	BB	
lbury	6	7 4.53	32	15	2	0	1	135.0	115	82	68	16	97 15	7
ane	3	2.89	35	4	0	0	0	28.1	28	11	92	2	15	
lyleven	15 1 5	0 3.00 8 3.08	35 46	35 0	20 0	3	0 11	275.2 75.2	76	104 32	92 26	24	84 23	23
urgmeier utler	5	8 3.08 4 5.93	23	8	1	0	11	75.2 81.2	76 100	61	2b 54	12	35	4 5
ampbell	4	6 3.79	47	7	2	1	5	121.0	119	58	51	13	46	
orbin	5	7 5.10	18	11	3	0	0	89.2	105	59 25	51 25	13	38	4
ecker	1 14 1	3 8.65	10	7	15	0 1	0	26.1	25 235	25 112	25	2 18	36 72	12
oltz lughes	14 1· 16 1·	4 3.67 4 3.82	32 37	32 34	15 12	2	0	243.0 249.2	235	112 119	99 106	18 17	127	12
ohnson		4 3.62 2 4.15	18	34	12	2	3	38.2	40	23	18	4	21	= 1
azik	0	4 8.10	5	3	0	0	0	19.2	28	20	18	5	21 10	
Viley		3 6.00	15	3	1	0	2	38.2	50	30	26	4	13	
OTALS	76 8	3 4.05	159		57	7	22	1423.0	1381	736	640	137	617	84
	Olivery of the last	0.100	100	O WY		H0000	(Marin)	IDEO)	0100	3.00	Miles			
			1976	TWI	IS ST	ATISTI	CS							
Batting: (1st in A.L.)		18 VIII /	333	3344	113		- 50	1.5 A	W. Si	19 3	Sec.			
PLAYER	AVI		AB	R	H	TB	2B	3B	HR	RBI	BB	SO	SB	GD
ane	.24	. 1 6 24	0	0	0	0 22	0	0	0	0	0	0	0	
orgmann ostock	2/1	3 24	65 474	10 75	16 153	204	21	0		6 60	19 33	37	12	
			4/4	/5 73	120	204 147		9	4	61	67		12	1
rain	.32	3 128 8 122	417			14/	1/					43		
raun Brye		8 122 4 87	417 258	33	68	85	12 11		3 2	23	13	43 31	1	
raun rye arew	.32 .28 .26 .33	8 122 4 87 1 156	417 258 605	33 97	68 200	85 280	11	0 12	2 9	90	13 67	31 52	1 49	
raun rye arew ubbage	.32: .28: .26: .33 .26:	8 122 4 87 1 156 0 104	417 258 605 342	33 97 40	68 200 89	85 280 127	11	0 12 5	3	23 90 49	13 67 42	31 52 37	1	1
raun rye arew ubbage ord	32 28 26 33 26 26	8 122 4 87 1 156 0 104 7 145	417 258 605 342 514	33 97 40 87	68 200 89 137	85 280 127 235	11 29 19 24	0 12 5 7	3 20	23 90 49 86	13 67 42 36	31 52 37 118	1 17	1
raun rye arew ubbage ord oltz	32 28 26 33 26 26	8 122 4 87 1 156 0 104 7 145 1 1	417 258 605 342 514	33 97 40 87 0	68 200 89 137 0	85 280 127 235	11	0 12 5 7 0	3	23 90 49 86 0	13 67 42	31 52 37	1	
raun rye arew ubbage ord oltz omez	.32: .28: .26: .33 .26:	8 122 4 87 1 156 0 104 7 145 1 1 3 38	417 258 605 342 514	33 97 40 87	68 200 89 137	85 280 127 235 0 12 229	11 29 19 24	0 12 5 7 0 0	3 20 0	23 90 49 86	13 67 42 36 0	31 52 37 118 0	1 17	
raun grew ubbage ord oltz omez isie	32 28 26 33 26 26 26 19 27 27	8 122 4 87 1 156 0 104 7 145 1 1 3 38 2 155 9 109	417 258 605 342 514 0 57 581 266	33 97 40 87 0 5 81	68 200 89 137 0 11 158 69	85 280 127 235 0 12 229 115	11 29 19 24	0 12 5 7 0 0 5	3 20 0 0 14 11	23 90 49 86 0 3 96 36	13 67 42 36 0 3 56 35	31 52 37 118 0 3 93	1 17	
raun ye arew bage ord oltz ouez isie usick ckáy	32 28 26 33 26 26 26 19 27 27 25 25	8 122 4 87 1 156 0 104 7 145 1 1 3 38 2 155 9 109	417 258 605 342 514 0 57 581 266 138	33 97 40 87 0 5 81 33	68 200 89 137 0 11 158 69 28	85 280 127 235 0 12 229 115 30	11 29 19 24	0 12 5 7 0 0 5	3 20 0 0 14	23 90 49 86 0 3 96 36	13 67 42 36 0 3	31 52 37 118 0 3 93 44 27	1 17	
raun yye arew ubbage ord ottz omez sisle usick usick uiva	32 28 26 33 26 26 19 27 25 20 21	8 122 4 87 1 156 0 104 7 145 1 3 38 2 155 9 109 3 45 1 67	417 258 605 342 514 0 57 581 266 138	33 97 40 87 0 5 81 33 8	68 200 89 137 0 11 158 69 28 26	85 280 127 235 0 12 229 115 30	11 29 19 24 0 1 19 13 2 3	0 12 5 7 0 0 5 0	3 20 0 0 14 11	23 90 49 86 0 3 96 36 8	13 67 42 36 0 3 56 35 9	31 52 37 118 0 3 93 44 27	1 17 0 1 31 5 1	
raun ppe arew dubbage rid oltz omez sisle sisle sisle fixid fiva andall	32. 28. 26. 33. 26. 26. 19. 27. 25. 20. 21.	8 122 4 87 1 156 0 104 7 145 1 1 3 38 2 155 9 109 3 45 1 67	417 258 605 342 514 0 57 581 266 138 123 475	33 97 40 87 0 5 81 33 8 3 55	68 200 89 137 0 11 158 69 28 26	85 280 127 235 0 12 229 115 30 32	11 29 19 24 0 1 19 13 2 3 18	0 12 5 7 0 0 0 5 0	3 20 0 0 14 11 0	23 90 49 86 0 3 96 36 8 16 34	13 67 42 36 0 3 56 35	31 52 37 118 0 3 93 44 27 13 38	1 17 0 1 31 5 1 0	
riaun rice grew ubbage ord ord ord ord siste usisk kikay itsik usisk kikay andall oof	322 288 260 333 260 26 26 27 27 25 20 20 21 26 21 26 21 22	8 122 4 87 1 156 0 104 7 145 1 1 3 38 2 155 9 109 3 45 1 67	417 258 605 342 514 0 57 581 266 138 123 475	33 97 40 87 0 5 81 33 8 3 55	68 200 89 137 0 11 158 69 28 26 127	85 280 127 235 0 12 229 115 30 32 156 13	11 29 19 24 0 1 19 13 2 3 18	5 7 0 0 5 7 0 0 5 0 0 0	3 20 0 0 14 11	23 90 49 86 0 3 96 36 8 16 34	13 67 42 36 0 3 56 35 9 2 28 2	31 52 37 118 0 3 93 44 27 13 38	1 17 0 1 31 5 1 0	
riaun rice arew bage ord ord ord ord ord ord ord ord ord ord	322 288 266 333 266 26 27 27 27 25 20 21 21 21 21 21 22 21 22 22 24	8 122 4 87 1 156 0 104 7 145 1 3 38 2 155 9 109 3 45 1 67 7 153 7 18 1 103 6 89	417 258 605 342 514 0 57 581 266 138 123 475 46 384 171	33 97 40 87 0 5 81 33 8 3 55 1 46 29	68 200 89 137 0 11 158 69 28 26 127 10 104 42	85 280 127 235 0 12 229 115 30 32 156 13 132	11 29 19 24 0 1 19 13 2 3 18	3 0 12 5 7 0 0 0 5 0 0 0 4 0	3 20 0 0 14 11 0 1 0 2	23 90 49 86 0 3 96 36 8 16 34 4 36 8	13 67 42 36 0 3 56 35 9	31 52 37 118 0 3 93 44 27 13 38	1 17 0 1 31 5 1 0	
riaun ripe arew ubbage ord oltz omez isile ussick kcklay luya andall oof orrell oor	32 28 26 33 36 26 26 27 27 20 21 21 20 21 21 22 24 24	8 122 4 87 1 156 0 104 7 145 1 3 38 2 155 9 109 9 109 1 67 1 53 45 1 67 1 18 1 03 6 89 4 34	417 258 605 342 514 0 57 581 266 138 123 475 46 384 171	33 97 40 87 0 5 81 33 8 3 55 1 1 46 29 9	68 200 89 137 0 11 158 69 28 26 127 10 104 42 29	85 280 127 235 0 12 229 115 30 32 156 13 132 47	11 29 19 24 0 1 19 13 2 3 18 3 16 3 4	3 0 12 5 7 0 0 5 0 0 0 0 0 4 4	3 20 0 14 11 0 1 0 2 0	23 90 49 86 0 3 96 36 8 16 34 4 4 36 8	13 67 42 36 0 3 56 35 9 2 2 28 2 47 9	31 52 37 118 0 3 93 93 44 27 13 38 6 6 79 15	1 17 0 1 31 5 1 0 0 0 11]
raun ye arew bubage prd ord oltz omez issle ussck ckdy iva andall ood mailey merei	32.288	8 122 4 87 1 156 0 104 7 145 1 3 38 2 155 9 109 3 45 1 67 7 153 7 18 1 103 6 89 6 89 6 4 34 0 149	417 258 605 342 514 0 57 581 266 138 123 475 46 384 171 124	33 97 40 87 0 5 81 33 8 8 3 55 1 46 29 9	68 200 89 137 0 11 158 69 28 26 127 10 104 42 29 139	85 280 127 235 0 12 229 115 30 32 156 13 132 47 33	11 29 19 24 0 1 19 13 2 3 18 3 16 3 4 21	5 7 0 0 5 0 0 0 4 0 3 1	3 20 0 0 14 11 0 1 0 2 0 0	23 90 49 86 0 3 96 36 8 16 34 4 4 36 8 6	13 67 42 36 0 3 56 35 9 2 2 28 2 47 9 3	31 52 37 118 0 3 93 44 27 13 38 6 6 7 9 15	1 17 0 1 31 5 1 0 3 0 0 11 1 1	
raun ye arew bubage prd ord oltz omez issle ussck ckdy iva andall ood mailey merei	32 28 26 33 36 26 26 27 27 20 21 21 20 21 21 22 24 24	8 122 4 87 1 156 0 104 7 145 1 3 38 2 155 9 109 3 45 1 67 7 153 7 18 1 103 6 89 6 89 6 4 34 0 149	417 258 605 342 514 0 57 581 266 138 123 475 46 384 171	33 97 40 87 0 5 81 33 8 3 55 1 1 46 29 9	68 200 89 137 0 11 158 69 28 26 127 10 104 42 29	85 280 127 235 0 12 229 115 30 32 156 13 132 47	11 29 19 24 0 1 19 13 2 3 18 3 16 3 4	5 7 0 0 5 0 0 0 0 4 0 3	3 20 0 14 11 0 1 0 2 0	23 90 49 86 0 3 96 36 8 16 34 4 4 36 8	13 67 42 36 0 3 56 35 9 2 2 28 2 47 9	31 52 37 118 0 3 93 93 44 27 13 38 6 6 79 15	1 17 0 1 31 5 1 0 0 0 11	
riaun tipe sarew ubbage ord oltz ome tisle ussick tokky tive anadall oof malley errel hompson	32.288	8 122 4 87 1 156 0 104 7 145 1 3 38 2 155 9 109 3 45 1 67 7 153 7 18 1 103 6 89 6 89 6 4 34 0 149	417 258 605 342 514 0 57 581 266 138 123 475 46 384 171 124	33 97 40 87 0 5 81 33 8 8 3 55 1 46 29 9	68 200 89 137 0 11 158 69 28 26 127 10 104 42 29 139	85 280 127 235 0 12 229 115 30 32 156 13 132 47 33	11 29 19 24 0 1 19 13 2 3 18 3 16 3 4 21	5 7 0 0 5 0 0 0 4 0 3 1	3 20 0 0 14 11 0 1 0 2 0 0	23 90 49 86 0 3 96 36 8 16 34 4 4 36 8 6	13 67 42 36 0 3 56 35 9 2 2 28 2 47 9 3	31 52 37 118 0 3 93 44 27 13 38 6 6 7 9 15	1 17 0 1 31 5 1 0 3 0 0 11 1 1	
raun Tre Tre Tre Tre Tre Tre Tre Tre Tre Tre	32.288	8 122 4 87 1 156 0 104 7 145 3 1 8 2 155 9 109 3 3 45 1 67 7 153 1 103 6 89 4 34 0 149	417 258 605 342 514 0 57 581 266 138 123 475 46 384 171 124	33 97 40 87 0 5 81 33 8 8 3 55 1 46 29 9	68 200 89 137 0 11 158 69 28 26 127 10 104 42 29 139	85 280 127 235 0 12 229 115 30 32 156 13 132 47 33	11 29 19 24 0 1 19 13 2 3 18 3 16 3 4 21	5 7 0 0 5 0 0 0 4 0 3 1	3 20 0 0 14 11 0 1 0 2 0 0	23 90 49 86 0 3 96 36 8 16 34 4 4 36 8 6	13 67 42 36 0 3 3 56 3 35 9 2 2 47 9 3 79 5 5 9	31 52 37 118 0 3 93 44 27 13 38 6 6 7 9 15	1 17 0 1 31 5 1 0 0 0 0 11 1 0	12
raun ye arew bubbage ord ord ord ord ord ord ord ord ord ord	32 28 28 33 33 56 26 27 27 27 27 28 21 21 21 27 24 24 23 26 20 20 20 20 20 20 20 20 20 20 20 20 20	8 122 4 87 1 156 0 104 7 145 1 3 38 2 155 9 109 3 45 1 67 7 18 1 003 6 89 4 34 0 149 4 162	417 258 605 342 514 57 581 266 138 123 475 46 384 171 124 534	33 97 40 87 0 5 81 33 8 3 55 1 46 29 9 9 8 743	68 200 89 137 0 11 158 69 28 26 127 10 104 42 29 139 1526	85 280 127 235 0 12 229 115 30 32 156 13 132 47 33 194 2093	11 29 19 24 0 1 19 13 2 3 18 3 16 3 4 21 222	5 7 0 0 5 0 0 4 0 3 1 0 2 5	3 20 0 0 14 11 0 1 0 2 0 0 0 0 1 1 0 0 1 1 1 0 0 1 1 1 0 0 0 1 0 0 1 0	23 90 49 86 0 3 3 96 36 8 16 34 4 36 6 6 69	13 67 42 36 0 3 3 5 56 35 9 2 2 8 2 47 9 9 3 79	31 52 37 118 0 3 3 93 44 27 13 38 6 79 15 8 6 79	1 177 0 1 31 5 1 0 0 11 1 0 146	12
raun Tre Tre Tre Tre Tre Tre Tre Tre Tre Tre	32.288	8 122 4 87 1 156 0 104 7 145 3 3 38 2 155 9 3 45 1 67 7 18 1 67 7 18 1 67 7 18 1 67 7 18 1 67 7 18 1 67 1 67 1 67 1 67 1 67 1 67 1 67 1 67	417 258 605 342 514 0 57 581 266 138 123 475 46 384 171 124 534 5574	33 97 40 87 0 5 81 33 8 3 55 1 46 29 9 9 8 743	68 200 89 137 0 11 158 69 28 26 127 10 104 42 29 139	85 280 127 235 0 12 229 115 30 32 156 13 132 47 33 194 2093	11 29 19 24 0 1 19 13 2 3 18 3 16 3 3 2 2 2 2 2 2 2 2 2 2 2 2 4 2 2 2 3 3 2 2 2 2	5 7 0 0 5 0 0 0 4 4 0 3 1 0 2 2 5 5 1	3 20 0 0 14 11 1 1 2 0 2 0 0 10 81	23 90 49 86 0 3 3 96 36 8 16 34 4 4 6 6 9 6 9 8 8 8 7 8 8 8 8 8 8 8 8 8 8 8 8 8 8 8	13 677 42 36 0 3 56 35 9 2 2 28 27 47 9 3 79 550	31 522 37 118 0 3 3 93 44 27 13 3 8 6 79 15 8	1 17 0 1 31 31 5 5 1 1 0 0 3 3 0 0 11 1 1 1 46 888 84 39	1 1 1 1 12
riaun rope arew ubbage ord ord ord ord ord ord ord ord ord ord	32 28 28 33 33 56 26 27 27 27 27 28 21 21 21 27 24 24 23 26 20 20 20 20 20 20 20 20 20 20 20 20 20	8 122 4 87, 1 1 156, 1 104, 7 145, 1 3 18, 3 3 38, 2 2 155, 9 9 109, 3 3 45, 1 1 67, 1 7 153, 3 1 103, 4 1 103, 4 1 104, 1 1 104,	417, 258, 605, 342, 514, 514, 514, 514, 514, 514, 514, 514	33 97 40 87 0 5 81 33 8 8 3 55 1 46 29 9 5 8 743	68 200 89 137 0 11 158 69 28 26 127 10 104 42 29 139 1526	85 280 127 235 12 229 12 229 30 32 156 156 156 47 33 194 2093	11 29 19 24 0 1 19 13 2 3 18 3 18 3 4 21 222	5 7 0 0 0 0 0 0 0 0 0 2 5 1 0 0 0 0 0 0 0 0 0 0 0 0 0 0 0 0 0 0	3 20 0 0 14 11 1 0 1 1 0 0 1 1 0 1 1 0 1 1 0 1 1 1 1 0 1	23 90 49 86 0 3 3 96 36 8 16 34 4 4 36 8 6 6 9 6 9 9 8 8	13 67 42 36 0 3 56 35 2 2 8 2 47 9 5 5 5 5 7 9 5 5 7 9 5 7 9 5 5 7 9 9 7 9 9 9 9	31 52 37 118 0 3 3 93 44 27 13 38 6 6 7 9 15 8 63 714	1 177 0 0 1 1 31 1 0 0 0 0 0 0 1 1 1 0 0 1 1 4 6 1 1 4 6 1 1 1 1 1 1 1 1 1 1 1 1	12
raun Tre Tre Tre Tre Tre Tre Tre Tre Tre Tre	32 28 28 33 33 56 26 27 27 27 27 28 21 21 21 27 24 24 23 26 20 20 20 20 20 20 20 20 20 20 20 20 20	8 122 4 87, 1 156 0 004 7 145 3 38 2 155 9 109 3 45 1 67, 7 183 1 003 6 34 1 162 1 ERA 1 ERA 1 3.36 1 ERA 1 3.36	417 258 605 342 514 0 57 581 266 138 123 475 46 384 171 124 534 5574	33 97 40 87 0 5 81 33 8 3 3 5 5 5 5 5 29 9 5 8 7 4 6 29 9 5 8 7 7 8 8 8 8 7 8 8 8 8 8 8 8 8 8 8 8	68 200 89 137 0 11 158 69 28 127 100 104 42 29 1526 C66 0 1 4 0	85 280 127 235 0 12 229 115 30 32 156 13 132 47 33 194 2093	11 29 19 24 0 1 19 13 2 2 2 3 16 3 3 4 4 21 222 5 5 9 0 1 1 2 2 2 3 1 2 2 2 3 1 2 1 2 1 2 1 2 1	5 7 0 0 0 0 0 0 4 0 0 3 1 0 2 5 5 0 0 0 7 5 7 7 7 7 7 7 7 7 7 7 7 7 7	3 20 0 0 14 11 1 0 2 0 0 10 81 H	23 90 49 86 0 3 3 96 36 8 16 34 4 36 6 6 9 6 9 7 8 8 6 8 8 8 6 8 8 8 8 8 8 8 8 8 8 8 8	13 67 42 36 0 3 56 35 2 28 2 47 9 3 3 79 550	31 52 37 118 0 3 93 44 27 13 38 6 6 79 15 8 8 714	1 1 17 0 1 1 1 1 1 1 1 1 1 1 1 1 1 1 1 1	12
raun ye arew ubbage ord oltz onez sisie si	32 28 26 33 36 36 36 36 37 27 27 25 20 21 21 22 23 23 24 26 27 27 27 27 27 27 27 27 27 27 27 27 27	8 122 4 87, 1 1 156 0 164 7 145 3 18 3 18 3 18 2 155 9 109 3 45 1 1 67 7 7 153 7 1 103 6 89 4 34 0 149 4 162 L ERA 1 3,60 1 3,60 1 3,60 1 3,51 2 5,51 3 5,51 3 5,51 3 5,51 3 5,51 5 5 5 5 5 5 5 5 5 5 5 5 5 5 5 5 5 5 5	417 258 605 342 514 0 57 581 266 138 123 475 46 384 171 124 534 5574	33 97 40 87 0 5 81 33 8 3 55 1 46 29 9 58 743	68 200 89 137 0 111 158 69 26 127 100 104 42 29 139 1526 C6 0 1 4 0 0	85 280 127 235 12 229 115 30 32 156 13 132 47 33 194 2093 SHO 0 0	11 29 19 24 0 1 19 13 2 3 3 18 3 3 4 21 222 22 22 22 22 24 0 1 19 19 24 24 25 3 3 4 20 20 20 20 20 20 20 20 20 20 20 20 20	57 7 0 0 5 0 0 0 0 4 0 3 3 1 0 2 2 5 5 7 9 9 9 9 9 9 9 9 9 9 9 9 9 9 9 9 9	3 20 0 0 14 11 1 1 1 1 1 1 1 1 1 1 1 1 1 1	23 90 49 86 0 3 3 96 36 8 16 34 4 36 6 6 9 6 9 7 8 8 6 8 8 8 6 8 8 8 8 8 8 8 8 8 8 8 8	13 67 42 36 0 3 56 35 9 2 2 2 47 9 3 79 550 ER 2 45 33 33 32 56	31 52 37 118 0 3 3 93 44 27 13 38 6 6 7 9 15 8 63 714	1 17 0 1 1 1 1 1 1 1 1 1 1 1 1 1 1 1 1 1	12 2 5 6 7 7 7 11 11 11 11 11 11 11 11 11 11 11
raun Tre Tre Tre Tre Tre Tre Tre Tre Tre Tre	32 28 26 33 33 35 26 26 27 27 27 24 23 26 26 27 27 24 4 4 4 4 4 4 4 4 4 4	8 122 4 87, 1 156 0 004 7 145 3 38 2 155 9 109 3 45 1 67, 7 18 1 03 4 162 L ERA 1 240 1 62 1 54 1 67 1 51 1 67 1 67 1 68 1 7 68 1 7 68 1 7 68 1 7 68 1 7 68 1 7 7 8 8 1 8 7 8 1 8 7 8 1 8 7 8 1 8 7 8 1 8 7 8 1 8 7 8 1 8 7 8 1 8 7 8 1 8 7 8 1 8 7 8 8 1 8 7 8 1	417 258 605 342 514 0 57 581 266 138 123 475 46 384 171 124 534 5574 6 6 2 3 6 6 6 7 7 8 8 123 125 125 125 125 125 125 125 125	33 97 40 87 0 0 5 81 33 8 3 3 5 5 5 1 4 6 29 9 9 5 8 743 8 743 8 8 9 9 9 9 9 9 9 9 9 9 9 9 9 9 9 9 9	68 200 89 137 0 11 158 69 28 26 127 10 104 42 29 139 1526 C6 0 1 4 0 0 0	85 280 280 127 235 0 12 229 229 115 30 32 156 13 132 47 33 194 2093 SHO 0 0	11 29 19 19 10 13 13 18 3 16 3 3 16 21 222 222	5 7 0 0 0 0 0 0 4 0 0 3 1 0 2 5 5 1 0 0 7 9 7 9 9 9 9 9 9 9 9 9 9 9 9 9 9 9	3 20 0 0 14 11 1 0 2 2 0 0 10 81 H 5 1 1 1 1 1 1 1 1 1 1 1 1 1 1 1 1 1	23 29 49 86 0 0 3 3 96 8 16 3 4 4 4 3 6 6 9 6 9 6 9 8 1 8 7 8 8 8 8 8 8 8 8 8 8 8 8 8 8 8 8	13 67 42 36 0 3 56 56 35 9 2 2 47 9 550 ER 20 445 33 33 55 35 56 22 47 9 9 55 66 67 3 3 5 5 66 67 9 9 9 9 9 9 9 9 9 9 9 9 9 9 9 9 9	31 52 37 118 0 0 3 93 44 27 13 13 38 6 79 15 8 8 6 71 15 8 8 6 71 14	1 17 0 1 1 1 31 1 1 1 1 1 1 1 1 1 1 1 1 1 1	12 12 2 3 4 11 11
raun ye arew bubbage ord ord ord ord ord ord ord ord ord ord	32 28 26 33 36 36 36 36 37 27 27 25 20 21 21 22 24 24 24 25 26 27 27 27 27 24 24 24 24 26 27 27 27 27 27 27 27 27 27 27 27 27 27	8 122 4 87, 1 156 0 004 7 145 3 38 2 155 9 109 3 45 1 67, 7 183 1 67, 7 183 1 693 4 162 L ERA 4 162 L ERA 1 2,50 3 149 4 162 L ERA 4 34 4 162 4 162 4 162 4 163 6 17, 5,13 7 5,13 8 1,03 1 1,03	417 258 605 342 514 0 57 581 266 138 123 475 46 384 171 124 534 5574	33 37 40 87 0 5 81 33 8 8 3 3 55 1 46 29 5 5 8 7 8 8 8 8 8 8 8 8 8 8 8 8 8	68 200 89 137 0 11 158 69 28 26 127 10 104 42 29 139 1526 CG 0 1 4 0 0 0 13	85 280 127 235 12 225 115 30 32 156 13 132 47 33 194 2093 SHO 0 0	11 29 19 24 0 1 19 13 2 3 3 18 3 4 21 22 2 2 3 3 10 10 10 10 10 10 10 10 10 10 10 10 10	5 7 0 0 0 0 0 0 4 4 0 2 5 1 0 2 5 5 1 0 0 7 7 9 9 9 9 9 9 9 9 9 9 9 9 9 9 9 9	3 20 0 0 14 11 1 1 1 0 0 0 0 0 0 0 0 10 81 HH 5 1 1 1 1 1 1 1 1 1 1 1 1 1 1 1 1 1	23 29 49 86 0 3 96 8 16 36 8 16 36 8 16 6 6 9 6 9 6 7 8 8 16 8 16 8 16 8 16 8 16 16 16 16 16 16 16 16 16 16 16 16 16	13 67 42 36 0 3 56 56 9 2 2 2 2 47 9 9 3 79 550 ER 2 45 33 33 56 6 35 6 6 8 7 9 9 9 9 9 9 9 9 9 9 9 9 9 9 9 9 9 9	31 52 37 118 0 3 3 93 44 27 13 3 38 6 79 15 8 63 714 HR 0 6 6 3 3 714	1 17 0 1 1 1 1 1 1 1 1 1 1 1 1 1 1 1 1 1	1 1 1 1 1 2 2 2 2 2 2 3 4 4 4 1 1 1 1 3 3 1 3 1
raun Tye arew bubbage ord ord ord ord ord ord ord ord ord ord	32 28 26 33 36 66 66 27 27 25 26 20 21 21 24 24 23 24 24 24 25 26 27 27 27 27 27 27 27 27 27 27 27 27 27	8 122 4 87, 1 156 0 004 7 145 3 38 2 155 9 109 3 45 1 67, 7 183 1 67, 7 183 1 693 4 162 L ERA 4 162 L ERA 1 2,50 3 149 4 162 L ERA 4 34 4 162 4 162 4 162 4 163 6 17, 5,13 7 5,13 8 1,03 1 1,03	417, 258, 606, 342, 514, 0 0 57, 581, 266, 138, 123, 475, 46, 384, 171, 124, 534, 5574	33 37 40 87 0 5 81 33 88 3 3 55 1 46 29 5 88 743 88 88 9 58 10 10 10 10 10 10 10 10 10 10	68 200 89 137 0 11 158 69 28 26 127 10 104 42 29 139 1526 C6 0 1 4 0 0 0	85 280 280 127 235 0 12 229 229 115 30 32 156 13 132 47 33 194 2093 SHO 0 0	11 29 29 24 0 1 1 1 1 1 1 2 29 2 24 1 2 2 2 2 2 2 2 2 2 2 2 2 2 2 2 2	5 0 0 0 0 0 4 4 0 2 51 1 0 2 5 5 1 0 0 0 0 3 3 1 1 0 2 5 5 1 0 0 2 5 1 0 0 0 0 0 0 0 0 0 0 0 0 0 0 0 0 0 0	3 20 0 0 14 11 0 1 1 0 0 0 0 0 0 0 0 81 81	23 90 49 86 0 0 3 3 96 8 8 16 34 4 4 36 8 6 6 9 6 9 9 8 8 7 8 8 8 8 8 8 8 8 8 8 8 8 8 8 8	13 67 42 36 0 0 3 56 3 56 3 5 9 2 2 2 2 47 9 3 7 9 5 5 5 9 9 2 2 2 2 8 7 9 5 5 9 5 9 5 9 9 5 9 9 9 9 5 9 9 9 9	31 52 37 118 93 93 44 27 13 38 6 6 79 15 8 8 6 3 714 HR 0 0 3 3 115 8 3 7 115 8 8 7 9 115 8 8 8 115 8 8 8 10 8 10	1 177 0 131 31 5 0 0 0 0 0 111 1 0 146 88 88 24 39 39 35 5 29 29 6 6 6 6 7 7 8 8 8 8 8 8 8 8 8 8 9 8 9 8 8 8 8 9 8 8 8 8 8 8 9 8	1 1 1 1 1 1 1 1 1 1 2 2 2 2 2 2 3 1 1 1 3 3 1 3 3 3 3
raun rope arew bage ord ord ord ord ord ord ord ord ord ord	32 28 26 33 26 26 27 27 29 21 21 22 21 23 26 24 23 26 27 27 21 21 21 21 22 21 21 21 21 21 21 21 21	8 122 4 87, 1 156 0 004 7 145 3 38 2 38 9 109 3 45 1 167 7 183 1 603 6 89 4 34 4 162 L ERA 1 3,36 4 162 L ERA 4 34 4 162 L ERA 4 34 4 162 L ERA 4 34 4 34 6 89 7 18 8 82 8 9 109 9 109 1 67 7 18 8 9 109 1 67 7 18 8 9 109 1 67 1 67 1 68 1 7 18 1 8 10 1 8	417, 258, 605, 604, 604, 604, 604, 604, 604, 604, 604	33 37 97 40 87 0 5 81 81 33 8 8 3 5 5 1 46 29 9 5 8 7 43 8 7 9 9 9 9 9 9 9 9 9 9 9 9 9	\$\frac{68}{200}\$ \$\frac{89}{89}\$ \$\frac{137}{137}\$ \$\frac{1}{10}\$ \$\frac{1}{10}\$ \$\frac{42}{229}\$ \$\frac{25}{139}\$ \$\frac{1526}{1526}\$ \$\frac{1}{1}\$ \$\frac{4}{1}\$ \$\frac{1}{1}\$ \$	85 280 127 237 237 227 229 115 30 32 156 153 132 147 33 132 47 2093 SHO 0 0 0 0 0	11 2 29 19 24 4 10 11 11 11 11 11 11 11 11 11 11 11 11	5 0 0 0 0 0 4 0 3 3 1 0 2 51 1 0 1 0 2 5 5 1 1 0 1 1 0 2 5 5 5 7 1 1 1 1 1 1 1 1 1 1 1 1 1 1 1 1	3 20 0 14 11 11 0 1 1 2 0 0 10 81 H H 5 1 92 101 92 101 92 101 92 101 92 101 94 101 94 94 94 94 94 94 94 94 94 94 94 94 94	233 99 449 866 0 0 3 3 966 8 8 8 6 16 34 4 4 4 4 4 4 4 4 4 6 6 6 6 6 6 6 6 6 6 6 6 6	13 67 36 96 9 13 3 3 5 5 5 9 2 2 2 8 2 7 9 9 3 3 5 5 5 5 5 5 5 5 5 5 5 5 5 5 5 5	31 52 37 118 0 0 44 42 77 3 3 8 6 6 6 3 79 115 8 6 6 3 714 HR 0 6 6 3 7 19 19 19 19 19 19 19 19 19 19 19 19 19	1 1 17 0 1 1 1 1 1 1 1 1 1 1 1 1 1 1 1 1	1 1 1 1 1 1 1 1 1 1 1 1 1 1 1 1 1 1 1
riaun riye arew ubbage ord oltz ome isle ussick kckay livia andall ood ord malley errel bourpson yinegar ritching: (10th in A.L.) LAYER lbury ane lbury ane ugmeier ampbell eeker ooltz ughess hinbors hinbors livia ampbell eeker ooltz ughess hinbors livies livia ane livia ane livieses livia ane livieses livia ane livieses livia ane livieses livia ane livieses livia ane livieses livia ane livieses livia ane livieses livia ane livieses livia ane livieses livia ane livieses livia ane livieses livia ane livieses livia ane livieses livia ane livieses livia ane livieses livia ane livieses livia ane livia a	32 28 26 33 26 26 27 27 29 21 21 21 22 23 26 24 23 26 27 27 21 21 21 21 22 21 21 21 21 21 21 21 21	8 122 4 87, 1 156 0 004 7 145 3 38 2 38 9 109 3 45 1 167 7 183 1 603 6 89 4 34 4 162 L ERA 1 3,36 4 162 L ERA 4 34 4 162 L ERA 4 34 4 162 L ERA 4 34 4 34 6 89 7 18 8 82 8 9 109 9 109 1 67 7 18 8 9 109 1 67 7 18 8 9 109 1 67 1 67 1 68 1 7 18 1 8 10 1 8	417, 258, 606, 342, 258, 606, 342, 514, 0 0 57, 581, 266, 138, 123, 475, 46, 476, 476, 476, 476, 476, 476, 476,	33 37 40 87 0 5 81 33 83 35 55 14 46 29 9 58 743 68 68 743 68 68 743 68 743 743 744 745 745 745 745 745 745 745	68 200 89 137 0 11 158 69 28 26 127 104 42 29 1526 0 0 1 4 0 0 0 1 3	85 280 127 235 0 127 25 15 30 32 229 115 30 32 156 13 147 2093 31 47 2093	11 2 29 19 24 4 10 11 11 11 11 11 11 11 11 11 11 11 11	5 0 0 0 0 0 4 0 0 3 1 0 2 51 1 1 1 1 1 1 1 1 1 1 1 1 1	3 20 0 14 11 11 0 1 1 2 0 0 10 81 H H 5 1 92 101 92 101 92 101 92 101 92 101 94 101 94 94 94 94 94 94 94 94 94 94 94 94 94	233 99 449 866 0 0 3 3 966 8 8 8 6 16 34 4 4 4 4 4 4 4 4 4 6 6 6 6 6 6 6 6 6 6 6 6 6	13 56 67 67 68 68 69 9 9 22 22 47 9 550 ER 20 45 45 47 9 55 56 66 67 9 9 9 9 10 10 10 10 10 10 10 10 10 10	31 52 37 118 3 3 3 3 3 3 3 3 3 3 3 3 3 3 5 6 6 7 9 9 1 5 6 6 3 7 1 4 4 4 7 7 9 9 1 1 1 1 1 1 1 1 1 1 1 1 1 1 1 1	1 177 0 31 31 5 0 0 0 0 0 146 8BB 24 39 62 29 62 51 91 91 91	1 1 1 1 1 1 1 1 1 1 1 1 1 1 1 1 1 1 1
raun rope arew bage ord ord ord ord ord ord ord ord ord ord	32 28 26 33 26 26 27 27 29 21 21 21 22 23 26 24 23 26 27 27 21 21 21 21 22 21 21 21 21 21 21 21 21	8 122 4 87, 1 156 0 004 7 145 3 38 2 38 9 109 3 45 1 167 7 183 1 603 6 89 4 34 4 162 L ERA 1 3,36 4 162 L ERA 4 34 4 162 L ERA 4 34 4 162 L ERA 4 34 4 34 6 89 7 18 8 82 8 9 109 9 109 1 67 7 18 8 9 109 1 67 7 18 8 9 109 1 67 1 67 1 68 1 7 18 1 8 10 1 8	417, 258, 605, 604, 604, 604, 604, 604, 604, 604, 604	33 37 97 40 87 0 5 81 81 33 8 8 3 5 5 1 46 29 9 5 8 7 43 8 7 9 9 9 9 9 9 9 9 9 9 9 9 9	\$\frac{68}{200}\$ \$\frac{89}{89}\$ \$\frac{137}{137}\$ \$\frac{1}{10}\$ \$\frac{1}{10}\$ \$\frac{42}{229}\$ \$\frac{25}{139}\$ \$\frac{1526}{1526}\$ \$\frac{1}{1}\$ \$\frac{4}{1}\$ \$\frac{1}{1}\$ \$	85 280 127 237 237 227 229 115 30 32 156 153 132 147 33 132 47 2093 SHO 0 0 0 0 0	11 29 29 24 0 1 1 1 1 1 1 2 29 2 24 1 2 2 2 2 2 2 2 2 2 2 2 2 2 2 2 2	5 0 0 0 0 0 4 0 3 3 1 0 2 51 1 0 1 0 2 5 5 1 1 0 1 1 0 2 5 5 5 7 1 1 1 1 1 1 1 1 1 1 1 1 1 1 1 1	3 20 0 0 14 11 0 1 1 0 0 0 0 0 0 0 0 81 81	23 90 49 86 0 0 3 3 96 8 8 16 34 4 4 36 8 6 6 9 6 9 9 8 8 7 8 8 8 8 8 8 8 8 8 8 8 8 8 8 8	13 67 36 96 9 13 3 3 5 5 5 9 2 2 2 8 2 7 9 9 3 3 5 5 5 5 5 5 5 5 5 5 5 5 5 5 5 5	31 52 37 118 0 0 44 42 77 3 3 8 6 6 6 3 79 115 8 6 6 3 714 HR 0 6 6 3 7 19 19 19 19 19 19 19 19 19 19 19 19 19	1 1 17 0 1 1 1 1 1 1 1 1 1 1 1 1 1 1 1 1	1 1 1 1 1 1 1 1 1 1 2 2 2 2 2 2 3 1 1 1 3 3 1 3 3 3 3

		III SHOULD	1977		STATISTI			0.55	01/01/02/04		1000000000		
atting: (1st in Majors) AYER	AVG	G	AB	R	н тв	2B	3B	HR	RBI	ВВ	SO	SB	GDF
lams	.338	95 9 17	269	32	126	17	0	6	49	18	30	0	5
ass Orgmann	.105	9	19 43	0 12	2 2 1 18	0	0	0	0	0	5	0	
orgmann	.256	153	593	12 104 19		1		2	90	51	59	16	16
ostock ulling	156	15	32	10413	9 301	30	0	14	5	51	5	10	
arew	.156	15 155	616	128 23	5 6 19 351	38	16	14	100	69	5 55	23	6
niles	.264	108	261	31 6	9 96	16	1	3	36	23	17	0	
ibbage rd	.264 .267	129 144	417	60 1	0 163	16	5	9	55 60	37	49	1	4
	.267	144	453	66 12	1 193	25	7	11		41	79 0	6	12
oltz		2	0	0	0 0	0	0	0	0	0	0	0	0
omez	.246 .195	32 54	65 118	6 14	6 24 3 38	4	2		11 22	4	9 29	0	
orinski sle	.302	141	546	95 16	5 291	36		28	119	56	106	21	
sick	25/	115	268	34 (8 116	12		12	45	49	60	41	14
sick rwood	.254 .229	115	83	15	8 116 9 31	3	0	3	9	6	17	6	
lozzo	.292	10	24	6	7 11	0	2	0	0	2	3	0	(
ndall	.239 .231	103 150	306	36 93 1	'3 90 15 184	13	2	0	22 56	15	25 89	1	12
nalley		150	584	93 13	5 184	21	5	6	56	74	89	5	12
rrell	.224	93	214	32	8 57	6	0		20		21	10	1
lfong Ife	.246 .240	73 8	171 25	22	2 48 6 7				13		26	10	
negar	261	144	532	76 13	9 197	22	3	10	79	68	61	2	1
TALS	.282	161	5639	867 158		273	60	123	804	563	754	105	11
tching: (12th in A.L.) AYER	w	ERA	G	GS (OH2 a	SV	IP		R	ER	HR	RR	SI
ramoior	6 4	5.10	61	0	0 0	7	97.1				- mix	33	3
rgmeier tler	0 1	6.86	6	4	0 0		21.0	113 19	56 17	55 16	15 5	15	3
rrithers	0 1	7.07	7	0	0 0	0	14.1	16	13	11	2	6	
tz	20 11	3.36	39	39	9 2	0	303.0	284	129	- 113	23	91	18
ly	2 3	6.94	39 18	5	0 0	0	48.1	57	37	37	8	12	18 3
ghes	0 0	2.25	2	0	0 0	0	4.1	4	1	1	0	1	
nson, D	2 5	4.56	30	6	0 0	0	72.2	86	42	37	7	23	8
nson, T	16	3.12	71	0	0 0	15	146.2	152	57	51	11	47	8
ik		2.50	3	3	0		18.0	18	5	5	1	6	
Ifern	69	5.19 4.40	30 52	28	1 0	0	137.1 134.2	164 131	89 74	79 66	13	66	7 7
ueler		4.40	32	/	0	3	22.2	22	11	11	4	61 10	
um ellenhack	0 0	7 94	5	0	0 0	0	5.2	10	7	5	1	5	
rum ellenback ormodsgard	0 0 11 15	7.94 4.62	5 37	0 37	0 0 0 0 8 1	0	5.2 218.0	236	7 122	5 112	<u>1</u> 25	5 65	9
ellenback ormodsgard hn		7.94	5 37 34 161	37 32	0 0 8 1 7 1	0 0 25	5.2 218.0 198.0 1442.0	236 234 1 546	7 122 116 776	5 112 103 698	1 25 20 151	5 65 66 507	88 73 7
ellenback ormodsgard hn TALS	0 0 11 15 12 14	7.94 4.62 4.68	5 37 34 161	37 32	0 0 8 1 7 1	25	5.2 218.0 198.0	236 234	116	103	20	5 65 66	92 88 73
rum ellenback ormodsgard hn TALS atting: (6th in A.L.)	0 0 11 15 12 14 84 77	7.94 4.62 4.68 4.36	5 37 34 161 1978	37 32 37 TWINS	0 0 0 8 1 7 1 1 1 1 1 1 1 1 1 1 1 1 1 1 1 1 1	25 CS 28	5.2 218.0 198.0	236 234	116 776	103 698	20 151	5 65 66 507	94 88 737
ellenback modsgard hn TALS atting: (6th in A.L.) AVER ams	0 0 11 15 12 14 84 77	7.94 4.62 4.68 4.36	5 37 34 161 1978	37 32 37 TWINS	0 0 0 8 1 7 1 1 1 1 1 1 1 1 1 1 1 1 1 1 1 1 1	25 CS	5.2 218.0 198.0 1442.0	10 236 234 1546	116 776	103 698 BB 17	20 151	5 65 66 507	6DF
ellenback mindsgard in ALS tting: (6th in A.L.) EVER ums gmann	0 0 0 11 15 12 14 84 77 AVG 258 211	7.94 4.62 4.68 4.36	5 37 34 161 1978 AB 310 123	37 32 TWINS	0 0 8 1 7 1 195 4 STATISTI H TB 10 121 166 41	25 25 28 18 4	5.2 218.0 198.0 1442.0 3B	10 236 234 1546	116 776 RBI 35 15	103 698 BB 17 18	20 151 \$0 32 17	5 65 66 507	73 GD
ellenback modsgard in IALS tting: (6th in A.L.) VYER ams gmann ew	0 0 11 15 12 14 84 77 AVG 258 211 333	7,94 4,62 4,68 4.36 6 116 49 152	.5	37 32 TWINS R 27 8 16 85 18	0 0 8 1 7 1 15 4 STATISTI H TB 100 121 166 41 188 249	25 28 18 4 26	5.2 218.0 198.0 1442.0 3B 1 1	10 236 234 1546	116 776 RBI 35 15	103 698 BB 17 18 78	20 151 \$0 32 17 62	5 65 66 507	GDI 1
ellenback ymddsgard in ALS tting: (6th in A.L.) YYER ims gmann ew ew	0 0 11 15 12 14 84 77 AVG 258 211 333	7,94 4,62 4,68 4.36 6 116 49 152	5 37 34 161 1978 AB 310 123 564 198	37 32 TWINS R 27 8 16 85 18	0 0 8 1 7 1 15 4 STATISTI H TB 100 121 166 41 188 249	25 28 18 4 26	5.2 218.0 198.0 1442.0 3B	10 236 234 1546	116 776 RBI 35 15	8B 17 18 78 20	20 151 \$0 32 17 62 25	5 65 66 507	6D
illenback rmdosard in ALS tting: (6th in A.L.) YER ws genann genann ew les bage	0 0 0 11 15 12 14 84 77 84 77 84 77 84 258 211 3333 268 787	7,94 4,62 4,68 4,36 6 116 49 152 87 125	5 37 34 161 1978 AB 310 123 564 198 394	37 32 31 32 31 32 31 32 32 32 40 11	0 0 8 1 7 1 155 4 STATISTI H TB 10 121 166 41 188 249 33 688 1 158	25 28 18 4 26 12 12	5.2 218.0 198.0 1442.0 3B 1 1	10 236 234 1546	116 776 RBI 35 15	103 698 BB 17 18 78	20 151 \$0 32 17 62 25 44	5 65 66 507	6D 1
tting: (6th in A.L.) YER ams gmann ess gmann ess wards d d	0 0 0 11 15 14 84 77 84 77 84 77 85 258 221 258 268 268 269 269 269 269 269 269 269 269 269 269	7,94 4,62 4,68 4,36 6 116 49 152 87 125	5 37 34 161 1978 AB 310 123 564 198 394 44	37 32 TWINS R 27 16 85 10 22 40 1 7 78 11	0.0 0.8 1 7 1 1 1 1 1 1 1 1 1 1 1 1 1 1 1 1 1	25 28 18 4 26 12 12 12 3	5.2 218.0 198.0 1442.0 3B 1 1 1 1 0 7	10 236 234 1546	116 776 RBI 35 15 70 22 57 3	103 698 88 17 18 78 20 40	20 151 \$0 32 17 62 25 44 13	5 65 66 507	6D 1
lilenback modsgard in ALS tting: (6th in A.L.) ver uns gmann ew ew ess bage vards d	0 0 0 11 15 12 14 84 77 84 77 84 77 84 77 85 258 258 268 262 259 274 173	7,94 4,62 4,68 4,38 4,38 6 116 49 152 157 125 151 77	5 37 34 161 1978 310 123 1564 198 394 44, 592 191	37 32 TWINS R 27 16 85 10 22 40 1 7 78 11	0.0 0.8 1 7 1 1 1 1 1 1 1 1 1 1 1 1 1 1 1 1 1	25 28 18 4 26 12 12 3 36 3	5.2 218.0 198.0 1442.0 3B 1 1 1 1 0 7	10 236 234 1546	116 776 RBI 35 15 70 22 57 3 82 20	103 698 88 17 18 78 20 40 7 7 48 37	20 151 \$0 32 17 62 25 44 13 88 38	5 65 66 507	6D 1
llenback ymdsgard in ALS tting: (6th in A.L.) EVER IMMS IMMS IMMS IMMS IMMS IMMS IMMS IMM	0 0 0 11 15 12 14 84 77 84 77 85 258 250 254 255 273 313 313 313 313 313 313 313 313 313 3	7 94 4.62 4.68 4.36 4.36 116 49 152 87 125 151 77 77	5 37 34 161 1978 AB 310 123 564 198 394 44 592 191 242	37 32 TWINS R 27 6 16 85 16 22 40 1 78 16 23 23	0. 0. 0. 0. 0. 0. 0. 0. 0. 0. 0. 0. 0. 0	25 28 18 4 26 12 12 12 3 36 3 13	5.2 218.0 198.0 1442.0 3B 1 1 1 1 0 7	10 236 234 1546	RBI 35 15 70 22 57 3 82 2 20 38	103 698 88 17 18 78 20 40 7 7 7 48 37 20	20 151 \$0 32 17 62 25 44 13 88 38 38	5 65 66 507	6D 1 1 1 1 1 1 1 1 1 1 1 1 1 1 1 1 1 1 1
lienback modsgard in ALS tting: (6th in A.L.) YER ms gmann we ses boge ards jick ales wood	0 0 0 11 15 12 14 84 77 84 77 85 258 250 254 255 273 313 313 313 313 313 313 313 313 313 3	7 94 4.62 4.68 4.36 4.36 116 49 152 87 125 151 77 77	5 37 34 161 1978 AB 310 123 564 198 394 44 592 191 242	37 32 TWINS R 27 6 16 85 16 22 40 1 78 16 23 23	0. 0. 0. 0. 0. 0. 0. 0. 0. 0. 0. 0. 0. 0	25 28 18 4 26 12 12 12 12 13 36 31 13 22	5.2 218.0 198.0 1442.0 3B 1 1 1 1 0 7	10 236 234 1546	116 776 RBI 35 15 70 22 57 3 82 20 38 46	103 698 88 17 18 20 40 7 48 37 20 20 28	20 151 32 17 62 25 44 13 88 38 38 36 64	5 65 66 507	6D
lienback modsgard n ALS tting: (6th in A.L.) YER ms gmann ew ew ew ex ess bage ards ick alas wood	0 0 0 11 15 12 14 84 77 84 77 85 258 250 254 255 273 313 313 313 313 313 313 313 313 313 3	7 94 4.62 4.68 4.36 4.36 116 49 152 87 125 151 77 77	5 37 34 161 1978 310 123 564 198 394 44 44 4592 191 242 428 381	37 32 TWINS R 27 6 16 85 16 22 40 1 78 16 23 23	0. 0. 0. 0. 0. 0. 0. 0. 0. 0. 0. 0. 0. 0	25 28 18 4 26 12 3 36 3 36 3 22 20	5.2 218.0 198.0 1442.0 3B 1 1 1 1 0 7	10 236 234 1546	RBI 35 15 70 22 57 3 82 2 20 38	103 698 17 18 78 20 40 7 48 37 20 28 45	20 151 32 17 62 25 44 13 88 38 38 36 64	5 65 66 507	6D
lienback modsgard in ALS tting: (6th in A.L.) YER ms gmann ew ew ess bogg ards ick ales wood ell dall	0 0 0 11 15 12 14 84 77 84 77 84 77 84 77 84 77 84 77 85 86 86 721 131 333 268 82 82 274 173 314 255 247 727 727 727	7,94 4,62 4,68 4,36 116 49 152 15 15 15 15 17 77 101 125 121 119	5 37 34 161 1978 AB 310 123 564 198 44 592 428 381 330	37 32 32 31 47 WINS R 27 16 85 11 22 22 40 11 7 78 11 23 22 22 25 56 11 55 6	0 0 0 0 0 0 0 0 0 0 0 0 0 0 0 0 0 0 0	25 28 18 4 26 12 12 3 36 3 13 22 20 11	5.2 218.0 198.0 1442.0 3B 1 1 1 1 0 7	10 236 234 1546	116 776 RBI 35 15 70 22 57 3 82 20 38 46	103 698 88 17 18 78 20 40 7 7 20 28 37 20 28 48 37 20 24	20 151 \$0 32 17 62 25 44 13 88 38 35 64 31 22	5 65 66 507	6D 1
lienback modsgard n ALS tting: (6th in A.L.) YER ms gman ew ew es es bage ards di di di di di di di di di di di di di	0 0 0 11 15 12 14 84 77 84 77 84 77 84 77 84 77 84 77 85 86 86 721 131 333 268 82 82 274 173 314 255 247 727 727 727	7,94 4,62 4,68 4,36 116 49 152 87,125 115 127 101 129 121 119 101	5 37 34 161 1978 310 123 1264 198 394 44 4592 191 242 428 381 330 251	37 32 32 31 32 32 32 37 40 40 11 75 16 22 40 17 75 16 22 40 11 75 16 16 16 16 16 16 16 16 16 16 16 16 16	0 0 0 7 1 1 1 1 1 1 1 1 1 1 1 1 1 1 1 1	25 28 18 4 26 12 3 36 3 36 3 22 20	5.2 218.0 198.0 1442.0 3B 1 1 1 1 0 7	10 236 234 1546	116 776 RBI 35 15 70 22 57 3 82 20 38 46	103 698 88 17 18 78 20 40 7 7 20 28 37 20 28 48 37 20 24	20 151 \$0 32 17 62 25 44 13 88 38 38 36 64 31 22 47	5 65 66 507	6D 1
tting: (6th in A.L.) vver sms gmann eve eve sless bage dd d d d d disk sales	0 0 0 11 15 12 14 84 77 84 77 85 12 14 84 77 85 12 14 84 77 85 12 14 85 12 14 85 12 15 15 15 15 15 15 15 15 15 15 15 15 15	7,94 4,62 4,68 4,36 4,36 116 49 152 87 125 15 17 101 129 121 119 101 158 97	5 37 34 161 1978 AB 310 123 564 198 394 44 45 92 191 242 428 381 330 251 586	37 32 32 31 32 32 32 37 40 40 11 75 16 22 40 17 75 16 22 40 11 75 16 16 16 16 16 16 16 16 16 16 16 16 16	0 0 0 7 1 1 1 1 1 1 1 1 1 1 1 1 1 1 1 1	25 28 18 4 26 12 12 3 36 3 13 22 20 11	5.2 218.0 198.0 1442.0 3B 1 1 1 1 0 7	10 236 234 1546	116 776 RBI 35 15 70 22 57 3 82 20 38 46	103 698 88 17 18 78 20 40 77 48 37 20 28 45 24 35 24 35 24	20 151 \$0 32 17, 17, 22, 25, 44, 13, 38, 38, 36, 31, 22, 47, 70	5 65 66 507	6D 1
Illenback modsgard in ALS tting: (6th in A.L.) vver ws sgmann ev ev ev esss sbagg ard dick ales ales wood well dall era alley forg forg	0 0 0 11 15 12 14 84 77 84 77 85 86 87 82 87 82 87 87 87 87 87 87 87 87 87 87 87 87 87	7,94 4,62 4,68 4,36 4,36 116 49 152 87 125 15 17 101 129 121 119 101 158 97	5 37 34 161 1978 310 123 564 198 394 44 45 92 191 242 428 381 330 251 586 491 991 999	37 32 32 31 32 32 32 37 40 40 11 75 16 22 40 17 75 16 22 40 11 75 16 16 16 16 16 16 16 16 16 16 16 16 16	0 0 0 7 1 1 1 1 1 1 1 1 1 1 1 1 1 1 1 1	25 28 18 4 26 12 3 36 32 22 20 11 8 31 8	5.2 218.0 198.0 1442.0 3B 1 1 1 1 0 7	10 236 234 1546	116 778 RBI 35 15 70 22 57 3 82 20 20 38 46 31 21 23 77 11	103 698 17 18 20 40 7 40 7 40 21 22 28 45 24 35 85 85	20 151 32 17 62 25 44 13 88 38 35 64 31 22 47 70 27	5 65 66 507	6DD 1 1 1 1 1 1 1 1 1 1 1 1 1 1 1 1 1 1
lienback, modsgard in ALS tting: (6th in A.L.) yer ms gman gman ew es es bage arards 1 i. i.c. i.c. ales eel dall rara gliely ong fe eegar	0 0 0 11 15 12 14 84 77 84 77 85 12 14 84 77 85 12 14 84 77 85 12 12 12 12 12 12 12 12 12 12 12 12 12	7.94 4.62 4.62 4.68 4.36 116 4.9 4.9 4.9 4.9 152 87 125 125 125 125 121 119 101 158 28 28 28 28 28 28 28 28 28 28 28 28 28	5 37 34 161 1978 310 123 564 198 44 592 428 428 428 330 251 586 199 235 454 454	37 32 32 32 32 34 37 38 38 38 38 38 38 38 38 38 38	0 0 0 0 0 0 0 0 0 0 0 0 0 0 0 0 0 0 0	25 28 18 4 26 12 12 12 3 3 3 13 22 20 11 18 8 8 10 11 12 12 13 14 15 16 16 17 18 18 18 18 18 18 18 18 18 18	3B 1442.0 3B 1108.0 1442.0 3B 1 1 100.0 0 100.0 100.0 100.0 2 2 2 2 2 2 3 3 3 0 0 1 1 1 1 1 1 1 1 1 1 1 1 1 1 1	10 236 234 1546 1546 HR 7 7 3 3 5 1 1 1 1 1 1 1 2 8 8 3 3 0 0 3 1 9 1 9 1 9 1 9 1 9 1 9 1 9 1 9 1 9 1	116 776 RBI 35 15 70 22 57 20 38 82 20 38 46 31 21 21 23 77 11 25 45	103 698 17 18 20 40 37 28 45 24 35 85 19 36 47	20 151 32 17 62 25 44 13 88 88 35 64 31 22 47 70 27 27 27	\$\frac{5}{66}\$ \$\frac{5}{60}\$ \$\frac{507}{2}\$ \$\$ \$\frac{5}{2}\$ \$\$ \$\$ \$\$ \$\$ \$\$ \$\$ \$\$ \$\$ \$\$ \$\$ \$\$ \$\$ \$	GD 1
tting: (6th in A.L.) yer ms gman ew ess les bage dick cick ales eel dall eel dall era el ong fe eegar	0 0 0 11 15 12 14 84 77 84 77 85 86 87 82 87 82 87 87 87 87 87 87 87 87 87 87 87 87 87	7,94 4,62 4,68 4,36 4,36 116 49 152 87 125 15 17 101 129 121 119 101 158 97	5 37 34 161 1978 310 123 564 198 394 44 45 92 191 242 428 381 330 251 586 491 991 999	37 32 32 31 32 32 32 37 40 40 11 75 16 22 40 17 75 16 22 40 11 75 16 16 16 16 16 16 16 16 16 16 16 16 16	0 0 0 0 0 0 0 0 0 0 0 0 0 0 0 0 0 0 0	25 28 18 4 26 12 3 36 32 22 20 11 8 31 8	5.2 218.0 198.0 1442.0 3B 1 1 1 1 0 7	10 236 234 1546	116 778 RBI 35 15 70 22 57 3 82 20 20 38 46 31 21 23 77 11	103 698 17 18 20 40 7 40 7 40 21 22 28 45 24 35 85 85	20 151 32 17 62 25 44 13 88 38 35 64 31 22 47 70 27	5 65 66 507	6D 1 1 1 1 1 1 1 1 1 1 1 1 1 1 1 1 1 1 1
Illenback modsgard in ALS tting: (6th in A.L.) vver vver vver vver segmann ev vver sless bage di citick rales vards di di di di ete sless	0 0 0 11 15 12 14 84 77 84 77 85 12 14 84 77 85 12 14 84 77 85 12 12 12 12 12 12 12 12 12 12 12 12 12	7.94 4.62 4.62 4.68 4.36 116 4.9 4.9 4.9 4.9 152 87 125 125 125 125 121 119 101 158 28 28 28 28 28 28 28 28 28 28 28 28 28	5 37 34 161 1978 310 123 564 198 44 592 428 428 428 330 251 586 199 235 454 454	37 32 32 32 32 34 37 38 38 38 38 38 38 38 38 38 38	0 0 0 0 0 0 0 0 0 0 0 0 0 0 0 0 0 0 0	25 28 18 4 26 12 12 12 3 3 3 13 22 20 11 18 8 8 10 11 12 12 13 14 15 16 16 17 18 18 18 18 18 18 18 18 18 18	3B 1442.0 3B 1108.0 1442.0 3B 1 1 100.0 0 100.0 100.0 100.0 2 2 2 2 2 2 3 3 3 0 0 1 1 1 1 1 1 1 1 1 1 1 1 1 1 1	10 236 234 1546 1546 HR 7 7 3 3 5 1 1 1 1 1 1 1 2 8 8 3 3 0 0 3 1 9 1 9 1 9 1 9 1 9 1 9 1 9 1 9 1 9 1	116 776 RBI 35 15 70 22 57 20 38 82 20 38 46 31 21 21 23 77 11 25 45	103 698 17 18 20 40 37 28 45 24 35 85 19 36 47	20 151 32 17 62 25 44 13 88 88 35 64 31 22 47 70 27 27 27	\$\frac{5}{66}\$ \$\frac{5}{60}\$ \$\frac{507}{2}\$ \$\$ \$\frac{5}{2}\$ \$\$ \$\$ \$\$ \$\$ \$\$ \$\$ \$\$ \$\$ \$\$ \$\$ \$\$ \$\$ \$	6D 1 1 1 1 1 1 1 1 1 1 1 1 1 1 1 1 1 1 1
tting: (6th in A.L.) ver mis. gmann gmann ess gmann ess gmann ess dess dess dess dess dess dess des	0 0 0 11 15 12 14 84 77 84 77 85 12 14 84 77 85 12 14 84 77 85 12 14 85 12 15 15 12 15 15 12 15	7.94 4.62 4.68 4.88 4.36 116 49 152 152 151 151 177 101 125 121 119 101 101 101 102 102 103 104 105 105 105 105 105 105 105 105 105 105	55 37 34 161 1978 310 123 310 123 35 44 44 42 42 42 42 42 42 42 42 42 42 42	37 32 R 27 26 27 40 40 40 47 77 77 77 77 78 10 22 22 33 40 40 40 40 40 40 40 40 40 40 40 40 40	0 0 0 0 0 0 0 0 0 0 0 0 0 0 0 0 0 0 0	25 28 18 4 26 12 12 12 12 36 36 37 37 22 20 20 11 8 31 31 31 31 32 25 25 25 25 25 25 25 25 25 2	55.2 218.0 198.0 1442.0 38 38 38 1 1 1 1 0 0 0 0 0 10 10 10 10 10 10 10	10 236 234 1546 HR 7 7 3 3 5 5 1 1 1 1 1 1 1 2 2 8 8 3 3 0 0 1 1 1 4 1 1 1 1 1 1 1 1 1 1 1 1 1 1	RBI 35 15 70 22 27 20 38 46 46 46 45 45 45 621	103 698 88 17, 18 18, 78 20, 20 44, 40 49, 20 24, 45, 45, 45, 45, 45, 45, 45, 45, 45, 4	20 151 32 17 62 25 44 13 88 88 35 64 31 22 22 27 47 70 27 42 684	55 66 66 507 507 58 0 0 27 1 1 3 3 1 1 7 7 25 1 11 5 5 5 5 6 6 6 6 6 6 6 6 7 7 8 7 8 8 7 8 7 8 8 8 8	73 GD 1 1 1 1 1 1 1 1 1 1 1 1 1 1 1 1 1 1
Itting: (6th in A.L.) YER ms gmann ew ess bage rards 1 i. i. i. i. i. i. i. i. i.	0 0 0 1 1 1 1 2 1 1 1 1 1 1 1 1 1 1 1 1	7.94 4.62 4.68 4.36 4.36 116 49 152 87 125 151 77 101 129 121 119 101 121 119 121 131 148 158 158 158 158 158 158 158 158 158 15	55 37 34 161 1978 AB 310 122 564 198 394 44 42 428 381 242 242 428 330 251 358 454 558 558 558 558 559 559 559 559	37 32 32 33 34 35 36 37 37 37 37 37 37 37 37 37 37	0 0 0 0 0 0 0 0 0 0 0 0 0 0 0 0 0 0 0	25 28 18 18 4 26 12 12 12 20 3 3 3 3 4 2 2 2 2 2 2 2 2 2 2 2 2 2	5.2 218.0 198.0 1942.0 38 1 1 1 1 10 0 0 7 7 7 7 7 0 0 1 1 1 1 1	10 236 234 1546 HR 7 3 3 5 5 5 1 1 1 1 1 1 1 1 1 2 8 8 3 9 9 9 1 1 1 1 1 1 1 1 1 1 1 1 1 1 1 1	116 776 RBI 355 15 70 20 22 22 22 20 31 46 31 21 23 77 11 25 45 621	103 698 88 17 18 18 7 20 40 7 7 20 40 7 7 20 40 4 3 3 7 2 2 4 4 5 5 5 6 6 6 6 7 6 7 6 7 6 7 6 7 6 7 6 7	20 151 32 117 62 25 44 13 38 38 35 64 31 22 47 70 27 27 27 42 684	55 66 66 507 507 58 8 0 0 22 23 1 7 7 7 7 8 8 9 9 9 9	73 GD 1 1 1 1 13 13 SS 12
lienback, modsgard n ALS tting: (6th in A.L.) YER ms gmann we es bage ants acts cick cick cick cick cick cick cick cic	0 0 0 11 15 12 14 84 77 84 77 85 86 77 86 77 87 87 87 87 87 87 87 87 87 87 87 87	7.94 4.62 4.68 4.88 4.36 116 49 152 125 125 127 121 121 121 121 121 125 127 121 125 127 127 128 129 129 129 129 129 129 129 129 129 129	55 37 34 161 1978 AB 310 123 554 198 394 44 428 381 395 242 242 251 199 199 255 255 255 255 255 255 255 255 255 2	37 32 R 27 16 16 16 16 16 16 16 17 17 17 17 17 17 17 17 17 17 17 18 11 11 17 17 17 18 18 18 18 18 18 18 18 18 18 18 18 18	0 0 0 0 0 0 0 0 0 0 0 0 0 0 0 0 0 0 0	25 28 18 4 26 12 12 12 12 36 36 37 37 22 20 20 11 8 31 31 31 31 32 25 25 25 25 25 25 25 25 25 2	5.2 218.0 198.0 198.0 1442.0 38 1 1 1 1 0 0 0 7 7 0 0 0 10 2 2 3 3 0 0 1 1 4 4 7 1 1 1 1 1 1 1 1 1 1 1 1 1 1 1	10.0 10.0 10.0 10.0 10.0 10.0 10.0 10.0	RBI 355 770 776 82 22 25 346 45 45 621 R 2 2 7 7 7 7 7 7 7 7 7 7 7 7 7 7 7 7 7	103 698 17. 18. 20. 40. 40. 22. 44. 22. 45. 35. 19. 36. 47. 604	20 151 32 17 62 25 44 13 88 88 35 64 31 22 22 27 47 70 27 42 684	55 66 507 507 58 0 0 27 21 1 3 3 3 3 0 0 25 5 5 5 5 5 5 6 6 6 6 7 7 9 1 1 1 1 1 1 1 1 1 1 1 1 1 1 1 1 1	73 60 60 11 11 11 13 13 13
lienback, modsgard n n ALL) **Tting: (6th in ALL) **YER** **TS** *	0 0 0 1 1 1 1 2 1 1 1 1 1 1 1 1 1 1 1 1	7.94 4.62 4.68 4.88 4.36 116 49 152 125 125 127 121 121 121 121 121 125 127 121 125 127 127 128 129 129 129 129 129 129 129 129 129 129	55 37 34 161 1978 AB 310 123 564 198 394 44 44 429 330 251 330 251 454 558 454 558 454 558 454 558 454 558 454 558 457 457 457 457 457 457 457 457	37 32 32 33 34 35 36 37 37 37 37 37 37 37 37 37 37	0 0 0 0 0 0 0 0 0 0 0 0 0 0 0 0 0 0 0	25 28 18 18 4 26 12 12 12 20 3 3 3 3 4 2 2 2 2 2 2 2 2 2 2 2 2 2	5.2 218.0 198.0 198.0 1442.0 38 1 1 1 1 0 0 0 7 7 0 0 0 10 2 2 3 3 0 0 1 1 4 4 7 1 1 1 1 1 1 1 1 1 1 1 1 1 1 1	10.0 10.0 10.0 10.0 10.0 10.0 10.0 10.0	RBI 355 22 20 3 3 3 3 4 4 5 4 5 4 5 6 21 R R 129 72 10 10	103 698 17. 18. 20. 40. 40. 22. 44. 22. 45. 35. 19. 36. 47. 604	20 151 32 17 62 25 44 13 88 88 35 64 31 22 22 27 47 70 27 42 684	5	73 60 60 11 11 11 13 13 13
lienback, modsgard n ALS tting: (6th in ALL) YER ms gmann ms gmann ew es bage adds dell dell dell dell fe egar ALS ching: (10th in ALL) YER Nson Z Z z risien	0 0 0 11 15 12 14 84 77 84 77 85 86 77 86 77 87 87 87 87 87 87 87 87 87 87 87 87	7.94 4.62 4.62 4.68 4.36 116 49 152 125 125 125 127 127 129 129 121 129 121 121 121 121 125 125 125 125 125 125	55 53 34 161 197 E AB 310 123 123 123 124 124 124 124 124 124 125 126 127 128 129 129 129 129 129 129 129 129	37 32 R 27 16 16 16 16 16 16 16 17 17 17 17 17 17 17 17 17 17 17 18 11 11 17 17 17 18 18 18 18 18 18 18 18 18 18 18 18 18	0 0 0 0 0 0 0 0 0 0 0 0 0 0 0 0 0 0 0	25 28 18 18 4 26 12 12 12 20 3 3 3 3 4 2 2 2 2 2 2 2 2 2 2 2 2 2	5.2 218.0 198.0 1942.0 38 1 1 1 0 0 7 7 0 0 0 1 0 0 0 1 1 1 1 3 3 2 2 2 3 3 3 4 4 1 1 1 1 1 1 1 1 1 1 1 1 1 1 1	10.0 10.0 10.0 10.0 10.0 10.0 10.0 10.0	116 776 RBI 35 15 70 70 57 33 82 22 22 57 33 38 46 46 47 23 77 77 24 45 45 45 45 45 45 46 46 47 47 47 47 47 47 47 47 47 47 47 47 47	103 698 17 18 18 20 40 7 7 20 40 20 45 45 47 604 ER 117 61 10 14	20 151 32 17 62 25 44 13 88 88 35 64 31 22 22 27 47 70 27 42 684	\$\frac{5}{66}\$ \$\frac{6}{66}\$ \$\frac{6}{507}\$ \$\$ \$\frac{5}{6}\$ \$\frac{0}{6}\$ \$\frac{1}{6}\$ \$\frac{1}	73 GD GD 11 11 13 13
lienback, modsgard n ALS ttting: (6th in A.L.) YER ms smann w ess bage lick ales wood ell dall rea licy ong le le le ggar ALS ching: (10th in A.L.) YER Tison Y Son	0 0 0 11 15 12 14 84 77 84 77 85 86 77 86 77 87 87 87 87 87 87 87 87 87 87 87 87	7.94 4.62 4.62 4.68 4.36 116 49 152 157 125 151 177 101 125 129 19 19 19 19 19 18 18 18 19 19 19 19 19 19 19 19 19 19 19 19 19	55	37 32 R 27 16 16 16 16 16 16 16 17 17 17 17 17 17 17 17 17 17 17 18 11 11 17 17 17 18 18 18 18 18 18 18 18 18 18 18 18 18	0 0 0 0 0 0 0 0 0 0 0 0 0 0 0 0 0 0 0	25 28 18 18 4 26 12 12 12 20 3 3 3 3 4 2 2 2 2 2 2 2 2 2 2 2 2 2	5.2 218.0 198.0 1942.0 38 38 1 1 1 10 0 0 7 7 7 0 0 1 1 1 2 2 2 3 3 3 0 1 1 1 1 1 1 1 1 1 1 1 1 1 1 1 1	10.0 1.0 1.0 1.0 1.0 1.0 1.0 1.0 1.0 1.0	RBI 355 22 20 3 3 3 3 4 4 5 4 5 4 5 6 21 R R 129 72 10 10	103 698 888 177 18 18 78 78 200 200 448 48 49 40 47 20 20 28 45 47 47 46 46 604	20 151 32 17 62 25 44 13 88 88 35 64 31 22 22 27 47 70 27 42 684	5	73 GD GD 11 11 13 13
lienback, modsgard n ALS tting: (6th in A.L.) YER ms gmann we es bage ants acts color ick color	0 0 0 11 15 12 14 84 77 84 77 85 86 77 86 77 87 87 87 87 87 87 87 87 87 87 87 87	7.94 4.62 4.62 4.68 4.36 116 49 152 125 125 125 125 127 127 129 129 129 129 129 129 129 129 129 129	55 37 34 161 197E 28 310 198 394 44 592 242 242 242 242 488 330 356 454 556 454 552 255 454 556 454 556 457 566 566 457 566 457 566 457 566 457 567 568 457 568 568 568 568 568 568 568 568 568 568	37 32 R 27 16 16 16 16 16 16 16 17 17 17 17 17 17 17 17 17 17 17 18 11 11 17 17 17 18 18 18 18 18 18 18 18 18 18 18 18 18	0 0 0 0 0 0 0 0 0 0 0 0 0 0 0 0 0 0 0	25 28 18 18 4 26 12 12 12 20 3 3 3 3 4 2 2 2 2 2 2 2 2 2 2 2 2 2	5.2 218.0 198.0 198.0 198.0 198.0 198.0 198.0 198.0 198.0 198.0 1 1 1 1 1 1 1 1 1 1 1 1 1 1 1 1 1 1 1	10.0 1.0 1.0 1.0 1.0 1.0 1.0 1.0 1.0 1.0	116 776 RBI 35 15 70 70 57 33 82 22 22 57 33 38 46 46 47 23 77 77 24 45 45 45 45 45 45 46 46 47 47 47 47 47 47 47 47 47 47 47 47 47	103 698 88 17 18 18 18 20 40 47 7 40 40 43 45 45 45 45 47 604 61 61 61 61 61 61 61 61 61 61	20 151 32 17 62 25 44 13 88 88 35 64 31 22 22 27 47 70 27 42 684	\$\frac{5}{66}\$ \$\frac{6}{66}\$ \$\frac{6}{507}\$ \$\$ \$\frac{5}{6}\$ \$\frac{0}{6}\$ \$\frac{1}{6}\$ \$\frac{1}	73 GD GD 11 11 13 13
lienback, modsgard n ALS ttting: (6th in A.L.) YER ms smann w ss scandard ick ales ales wood ell dall ra alloy ong ee ee eggar ALS ching: (10th in A.L.) YER scandard y sy y y y y y y son son, D	0 0 0 11 15 12 14 84 77 84 77 85 86 77 86 77 87 87 87 87 87 87 87 87 87 87 87 87	7.94 4.62 4.68 4.88 4.36 116 49 152 125 125 125 121 151 101 168 92 125 125 121 119 101 168 88 135 125 125 125 125 125 125 125 125 125 12	55 34 161 197E 197E 197E 197E 197E 197E 197E 197	37 32 R 27 16 16 16 16 16 16 16 17 17 17 17 17 17 17 17 17 17 17 18 11 11 17 17 17 18 18 18 18 18 18 18 18 18 18 18 18 18	0 0 0 0 0 0 0 0 0 0 0 0 0 0 0 0 0 0 0	25 28 18 18 4 26 12 12 12 20 3 3 3 3 4 2 2 2 2 2 2 2 2 2 2 2 2 2	5.2 218.0 198.0 1942.0 38 38 1 1 1 10 0 0 7 7 7 0 0 1 1 1 2 2 2 3 3 3 0 1 1 1 1 1 1 1 1 1 1 1 1 1 1 1 1	10.0 10.0 10.0 10.0 10.0 10.0 10.0 10.0	116 776 RBI 35 15 70 70 57 33 82 22 22 57 33 38 46 46 47 23 77 77 24 45 45 45 45 45 45 46 46 47 47 47 47 47 47 47 47 47 47 47 47 47	103 698 88 17. 18. 18. 18. 19. 20. 40. 40. 40. 40. 40. 40. 40. 40. 40. 4	20 151 32 17 62 25 44 13 88 88 35 64 31 22 22 27 47 70 27 42 684	56 66 507 507 588 0 0 0 0 0 0 0 0 0 0 0 0 0 0 0 0 0 0 0	13 S S S S S S S S S S S S S S S S S S S
Itting: (6th in A.L.) YER ms gman ew ess bage rards 1 ick ales ales aley ong fe eggar ALS ching: (10th in A.L.) YER sson year year sson year year year sson year yea	0 0 0 0 11 15 12 14 84 77 84 77 84 77 85 86 8 258 258 258 251 313 32 86 8 26 8 26 8 26 8 274 77 8 314 255 250 250 274 3173 256 8 26 26 26 26 26 26 26 26 26 26 26 26 26	7.94 4.62 4.68 4.88 4.36 116 49 152 125 125 125 121 151 101 168 92 125 125 121 119 101 168 88 135 125 125 125 125 125 125 125 125 125 12	55 37 34 161 197 E 242 310 242 428 329 428 428 429 428 428 429 428 429 429 429 429 429 429 45 45 45 45 45 45 45 46 46 46 47 48 48 48 48 48 48 48 48 48 48 48 48 48	37 32 R 27 16 16 16 16 16 16 16 17 17 17 17 17 17 17 17 17 17 17 18 11 11 17 17 17 18 18 18 18 18 18 18 18 18 18 18 18 18	0 0 0 0 0 0 0 0 0 0 0 0 0 0 0 0 0 0 0	25 28 18 18 4 26 12 12 12 20 3 3 3 3 4 2 2 2 2 2 2 2 2 2 2 2 2 2	5.2 218.0 198.0 198.0 1442.0 38 1 1 1 1 1 0 0 0 7 7 2 2 3 3 3 0 1 1 4 7 1 1 1 1 1 1 1 1 1 1 1 1 1 1 1 1	10.0 10.0 10.0 10.0 10.0 10.0 10.0 10.0	116 776 881 35 15 70 22 25 20 20 33 34 46 46 46 21 21 22 45 45 45 45 45 45 45 45 45 45 45 45 45	103 698 88 17 18 18 19 20 20 24 45 45 47 604 ER 117 61 61 61 61 61 61 61 61 61 61	20 151 32 17 62 25 44 13 88 88 35 64 31 22 22 27 47 70 27 42 684	58 SB 0 0 0 27 1 1 1 1 1 5 5 5 5 5 6 6 7 1 1 1 1 1 1 1 1 1 1 1 1 1 1 1 1 1	73 60 11 11 13 13 13 2
lienback, mindsgard n ALS tting: (6th in A.L.) YER ms ms ms man w w ses bage ards - - - - - - - - - - - - -	0 0 0 0 11 15 12 14 84 77 84 77 84 77 85 86 8 258 258 258 251 313 32 86 8 26 8 26 8 26 8 274 77 8 314 255 250 250 274 3173 256 8 26 26 26 26 26 26 26 26 26 26 26 26 26	7.94 4.62 4.68 4.36 4.36 4.99 4.99 4.99 4.99 4.99 4.99 4.99 4.9	55 37 34 161 197 E 242 242 251 255 255 255 255 255 255 255 255 25	37 32 R 27 27 16 58 16 58 16 58 17 7 7 8 16 22 23 22 22 23 36 16 16 16 16 16 16 16 16 16 1	0 0 0 0 0 0 0 0 0 0 0 0 0 0 0 0 0 0 0	25 28 18 18 4 26 12 12 12 20 3 3 3 3 4 2 2 2 2 2 2 2 2 2 2 2 2 2	5.2 218.0 198.0 198.0 1442.0 38 1 1 1 1 1 0 0 0 7 7 2 2 3 3 3 0 1 1 4 7 1 1 1 1 1 1 1 1 1 1 1 1 1 1 1 1	10.0 1.0 1.0 1.0 1.0 1.0 1.0 1.0 1.0 1.0	116 776 R81 35 35 16 70 70 82 20 20 38 82 20 11 21 25 621 88 R R R R R 19 19 19 19 19 19 19 19 19 19 19 19 19	103 698 88 17 18 18 78 20 40 40 7 20 40 40 22 43 45 45 46 46 46 47 47 46 46 47 47 47 47 47 47 48 48 48 49 49 49 49 49 49 49 49 49 49 49 49 49	20 151 32 17 62 25 44 13 88 88 35 64 31 22 22 27 47 70 27 42 684	58 SB 0 0 0 27 1 3 3 1 1 7 7 7 3 3 0 0 1 1 1 1 1 1 1 1 1 1 1 1 1 1 1 1	73 60 61 11 11 13 13 13 14 15 16 17 17 18 18 18 18 18 18 18 18 18 18 18 18 18
lienback, modsgard n ALS tting: (6th in A.L.) YER ms. gmann ws. gmann ks. sobage ards lick ales wood ell ddall ra allely ong, fe e. e. e. e. e. e. e. e. e. f.	0 0 0 0 11 15 12 14 84 77 84 77 84 77 85 86 8 258 258 258 251 313 32 86 8 26 8 26 8 26 8 274 77 8 314 255 250 250 274 3173 256 8 26 26 26 26 26 26 26 26 26 26 26 26 26	7.94 4.62 4.62 4.68 4.36 6 6 116 49 152 152 15 151 77 101 152 121 119 101 158 92 93 135 162 ERA 3.96 2.49 3.96 7.50 3.60 7.50 5.45 5.41 6.30	55	37 32 R 27 16 16 16 16 16 16 16 16 16 17 17 17 17 17 17 17 17 17 17 18 11 11 17 17 17 18 18 18 18 18 18 18 18 18 18 18 18 18	0 0 0 0 0 0 0 0 0 0 0 0 0 0 0 0 0 0 0	25 28 18 18 4 26 12 12 12 20 3 3 3 3 4 2 2 2 2 2 2 2 2 2 2 2 2 2	5.2 218.0 198.0 198.0 1442.0 38 1 1 1 1 1 1 0 0 0 0 0 0 1 0 0 1 0 0 1	10.0 10.0 10.0 10.0 10.0 10.0 10.0 10.0	116 776 881 881 355 355 355 357 70 22 20 38 82 20 20 38 46 46 31 21 22 23 37 77 11 11 25 55 621	103 698 88 17, 18, 20, 40, 40, 40, 40, 40, 40, 40, 40, 40, 4	20 151 32 17 62 25 44 13 88 88 35 64 31 22 22 27 47 70 27 42 684	55 66 507 88 88 0 0 0 22 23 3 3 3 0 0 1 1 7 7 7 7 8 8 9 9 9 9 9 9 9 9 9 9 9 9 9 9	73 60 1 1 1 1 1 1 1 1 1 1 1 1 1 1 1 1 1 1
lienback, modsgard n ALS tting: (6th in ALL) YER ms ms ms ms mann w w es sbage ards ! ick ales les cood ell ell ddl rra illey ong te eggar ALS ching: (10th in ALL) YER sson yes sson yes sson yes sson yes sson yes sson yes sson sson, D	0 0 0 0 11 15 12 14 84 77 84 77 84 77 85 86 8 258 258 258 251 313 32 86 8 26 8 26 8 26 8 274 77 8 314 255 250 250 274 3173 256 8 264 224 225 267 267 8 16 15 15 10 0 1 1 1 1 1 1 1 1 1 1 1 1 1 1	7.94 4.68 4.36 4.86 4.36 4.86 4.36 4.99 4.99 4.99 4.99 4.99 4.99 4.99 4.9	55	37 32 R 27 27 16 58 16 58 16 22 23 40 17 78 10 23 23 22 25 66 10 65 10 25 26 27 28 36 16 36 36 40 11 23 36 40 40 40 40 40 40 40 40 40 40	0 0 0 0 0 0 0 0 0 0 0 0 0 0 0 0 0 0 0	25 28 18 18 4 26 12 12 12 20 3 3 3 3 4 2 2 2 2 2 2 2 2 2 2 2 2 2	5.2 218.0 198.0 198.0 1442.0 38 1 1 1 1 0 0 7 7 0 0 1 0 1 1 1 1 2 2 2 2 2 2 2 2 1 1 1 1	10.0 10.0 10.0 10.0 10.0 10.0 10.0 10.0	116 776 881 881 355 355 355 357 70 22 20 38 82 20 20 38 46 46 31 21 22 23 37 77 11 11 25 55 621	103 698 88 17, 18, 20, 40, 40, 40, 40, 40, 40, 40, 40, 40, 4	20 151 32 17 62 25 44 13 88 88 35 64 31 22 22 27 47 70 27 42 684	55 665 667 507 588 0 0 0 27 1 1 1 1 1 1 1 1 1 1 1 1 1 1 1 1 1 1 1	73 60 1 1 1 1 1 1 1 1 1 1 1 1 1 1 1 1 1 1
tting: (6th in A.L.) ver wins gmann wes sey sey sey sey sey sey sey	0 0 0 0 11 15 12 14 84 77 84 77 84 77 85 86 8 258 258 258 251 313 32 86 8 26 8 26 8 26 8 274 77 8 314 255 250 250 274 3173 256 8 264 224 225 267 267 8 16 15 15 10 0 1 1 1 1 1 1 1 1 1 1 1 1 1 1	7.94 4.62 4.62 4.68 4.36 6 116 19 15 15 15 15 15 15 17 101 102 125 121 119 101 158 98 135 162 ERA 3.96 2.49 2.49 3.96 2.49 3.50 7.50 7.50 7.50 7.50 7.50 7.50 7.50 7	55	37 32 TWINS R 27 55 56 56 77 77 78 78 78 78 78 78 78 78 78 78 78	0 0 0 0 0 0 0 0 0 0 0 0 0 0 0 0 0 0 0	25 28 18 18 26 19 27 28 28 29 20 30 30 31 32 20 20 31 30 31 31 32 22 25 30 30 31 30 31 30 31 30 31 30 31 30 31 30 31 30 31 30 31 30 31 30 31 30 31 30 31 30 31 30 31 30 31 30 31 30 31 30 31 30 30 30 30 30 30 30 30 30 30 30 30 30	5.2 218.0 198.0 198.0 1442.0 38 1 1 1 1 1 1 0 0 0 0 0 0 0 0 0 0 1 0 0 0 1	10.0 10.0 10.0 10.0 10.0 10.0 10.0 10.0	116 776 881 881 355 155 57 70 22 20 33 38 38 38 38 38 46 621 12 23 37 77 11 11 25 56 621 8 8 8 8 11 12 12 12 12 12 12 12 12 12 12 12 12	103 698 88 17, 18, 18, 20, 20, 40, 40, 40, 40, 40, 40, 40, 40, 40, 4	20 151 32 17 62 25 44 13 88 88 35 64 31 22 22 27 47 70 27 42 684	55 66 507 88 88 0 0 22 23 3 3 3 0 0 1 1 7 7 7 7 8 8 9 9 9 9 9 9 9 9 9 9 9 9 9 9	73 GD 1 1 1 1 1 1 1 1 1 1 1 1 1
lienback, modospard n ALS tting: (6th in A.L.) ver wis man ww wis signan ww wis signan dick ales wood dick ales wood fick ales fick fic	0 0 0 0 11 15 12 14 84 77 84 77 84 77 85 86 8 258 258 258 251 313 32 86 8 26 8 26 8 26 8 274 77 8 314 255 250 250 274 3173 256 8 264 224 225 267 267 8 16 15 15 10 0 1 1 1 1 1 1 1 1 1 1 1 1 1 1	7.94 4.62 4.62 4.68 4.36 6 6 116 49 152 87 125 151 177 101 125 125 121 119 101 128 88 135 162 ERA 3.96 2.49 7.50 3.50 4.50 4.50 5.45 5.21 6.23 3.94 4.11 3.48	55	37 32 R 27 16 16 16 16 22 23 24 27 28 10 23 36 11 36 12 23 36 16 36 16 22 22 23 36 36 16 36 36 16 37 38 38 38 38 38 38 38 38 38 38	0 0 0 0 0 0 0 0 0 0 0 0 0 0 0 0 0 0 0	25 28 18 18 4 26 27 28 3 3 3 3 3 3 3 3 3 3 3 3 3 3 3 3 3 3	5.2 218.0 198.0 1942.0 38 38 1 1 1 10 0 0 7 7 7 0 0 10 10 10 10 10 10 10 10 10 10 10 10	10.0 10.0 10.0 10.0 10.0 10.0 10.0 10.0	116 776 RBI 881 355 76 77 57 57 57 57 57 62 20 20 38 82 20 20 38 81 11 25 621 R 12 12 15 15 15 15 16 17 17 11 11 12 15 15 15 15 15 15 15 15 15 15 15 15 15	103 698 88 88 17 17 18 18 20 40 40 7 7 20 44 8 45 8 5 8 5 8 5 8 5 8 5 8 6 6 6 6 6 6 6 7 8 7 8 8 8 8 8 8 8 8 8	20 151 32 17 62 25 44 13 88 88 35 64 31 22 22 27 47 70 27 42 684	58 SB 0 0 0 27 1 3 3 1 7 7 3 3 0 0 1 5 5 5 5 5 1 1 999 SB 8 9 9 9 9 9 9 9 9 9 9 9 9 9 9 9 9 9 9	73 60 11 13 13 13 13 14 15 16 17 17 18 18 18 18 18 18 18 18 18 18 18 18 18
tting: (6th in A.L.) yer ms gman ew ess les bage dick cick ales eel dall eel dall era el ong fe eegar	0 0 0 0 11 15 12 14 84 77 84 77 84 77 85 86 8 258 258 258 251 313 32 86 8 26 8 26 8 26 8 274 77 8 314 255 250 250 274 3173 256 8 264 224 225 267 267 8 16 15 15 10 0 1 1 1 1 1 1 1 1 1 1 1 1 1 1	7.94 4.62 4.62 4.68 4.36 6 116 19 15 15 15 15 15 15 17 101 102 125 121 119 101 158 98 135 162 ERA 3.96 2.49 2.49 3.96 2.49 3.50 7.50 7.50 7.50 7.50 7.50 7.50 7.50 7	55	37 32 TWINS R 27 55 56 56 77 77 78 78 78 78 78 78 78 78 78 78 78	0 0 0 0 0 0 0 0 0 0 0 0 0 0 0 0 0 0 0	25 28 18 18 26 19 27 28 28 29 20 30 30 31 32 20 20 31 30 31 31 32 22 25 30 30 31 30 31 30 31 30 31 30 31 30 31 30 31 30 31 30 31 30 31 30 31 30 31 30 31 30 31 30 31 30 31 30 31 30 31 30 31 30 30 30 30 30 30 30 30 30 30 30 30 30	5.2 218.0 198.0 198.0 1442.0 38 1 1 1 1 1 1 0 0 0 0 0 0 0 0 0 0 1 0 0 0 1	10.0 10.0 10.0 10.0 10.0 10.0 10.0 10.0	116 776 881 881 355 155 57 70 22 20 33 38 38 38 38 38 46 621 12 23 37 77 11 11 25 56 621 8 8 8 8 11 12 12 12 12 12 12 12 12 12 12 12 12	103 698 88 17, 18, 18, 20, 20, 40, 40, 40, 40, 40, 40, 40, 40, 40, 4	20 151 32 17 62 25 44 13 88 88 35 64 31 22 22 27 47 70 27 42 684	55 66 507 88 88 0 0 22 23 3 3 3 0 0 1 1 7 7 7 7 8 8 9 9 9 9 9 9 9 9 9 9 9 9 9 9	6D 1 1 1 1 1 1 1 1 1 1 1 1 1 1 1 1 1 1 1

			1979	TWIN	S STAT	ISTIC	S							
atting: (5th in A.L.) LAYER	AV	G G	AB	R	н	ТВ	2B	3B	HR	RBI	ВВ	SO	SB	GI
dams	.30	1 119	326	34	98	137	13	1	8	50	25	27	2	
orgmann astino	.20	0 31 5 148	70 393	4 49	14 112	17 156	3	0	0	8 52	12 27	11 72	1	
ubbage	.27	6 94	243	26	67	85	10	ĭ	2	23	39	26	ĭ	
dwards	.24	9 96 9 58	229 159	42 22	57	89 79	8	0	8	35 27	24 11	45 23	6	
oodwin raham	.00	0 2	159	22	46 0	0			5 0	0	0	0		
ackson, D			0	0	0	0 250	0	0	0	0 68	0 51	0	0	
ackson, R usick	.27	1 159 1 24	583 54	85 8	158 13	250 26	40	5	14	68	51 3	59 11	3	
andreaux	.30	5 151	564	81	172	254	27	5	15	83	37	57	10	
lorales	.26	7 92	191	81 21	51	64	5	Î	2		14	57 27	0	
orwood owell	.24	8 96 3 104	270 338	32 49	67 99	104 128	13	3	6	30	20	51 25	9	
andall	.29 .24	6 80	199	25	49	56	7	0	2 0	36 14	33 15	17	2	
edfern	.28	1	0	0	0	0	0 13	0	0 2	0	0	0	0	
ivera malley		1 162	263 621	37 94	74 168	103 274	28	3	24	31 95	17 80	40 80	2	
ofield	.30	1 35	93	8	28	33	5	0	0	12	12	27	2	
ega 'ard	.00	0 4 6 10	7	0	0	0	0	0	0	0	0	2	0	
ilfong	.31	3 140	419	71	131	192	22	6	9	59	3 29	54	11	
lynegar	.27	0 149	504	74	136	177	20	0	7	57	74	36	2	10
DTALS	.27	8 162	5544	764	1544	2228	256	46	112	714	526	693	66	10
itching: (7th in A.L.)														
AYER	w	L ERA	G	GS	CG S	SHO	SV	IP	и н	R	ER	HR	BB	
ıcsik		2 4.36	31	0	0	0	0	65.2	61	39	32	6	29	
ett			9	0	0	0	0	12.2	16	7	7	1	6	
ckson Iton	31	0 5.63 0 0.00	24	21	0	0	0	123.0 2.0	154	86 0	77	17	48	
ltz	14 1	3 4.16	36	35	12	1	0	250.2	282	124	116	22	69	
rtzell	61	0 5.36	28	26	4	. 0	0	163.0	193	102	97	18	44	
lly ckson, D	4	0 7.50 4 4.30	6 24	0	1	0	0	6.1	10 89	36	5 33	0 5	3 26	
osman	20 1	3 3.38	37	36	10	0 0 2 0	0	263.2	268	108	99	19	83	
irshall	10 1	5 2.64	90	1	0	0	32	142.2	132	47	42 42	8	48	
dfern rum		3 3.50 3 6.61	40 20	b	0	0	0	108.1 64.0	106 93	45 47	42	8 10	35 20	
anfield		0 6.00	3	0	0	0	0	3.0	2	2	2	0	0	
ormodsgard												1	0	00
		0 9.00	1	0	0	0	0	1.0	3		1			
hn TALS	0 13 82 8	7 3.57	1 26 162	0 24 24 1 TWIN	31	0 6	33	1.0 169.0 1444.1	3 181 1590	1 74 725	67 663	13 128	41 452	1
atting: (9th in A.L.)	13 82 8	7 3.57 0 4.13	162 1980 AB	I TWIN	S STAT	O 6	33	169.0	3 181	725 RBI		128 S0	41	G
ntals atting: (9th in A.L.) AYER lams	13 82 8 AV 28	7 3.57 0 4.13	162 1980 AB 262	TWIN	4 31 S STAT H 75	0 6 1STID TB 108	0 33	169.0 1444.1	3 181 1590 HR 6	725 RBI 38	BB 15	\$0 26	41 452 SB 2	
hn TALS atting: (9th in A.L.) AVER ams	13 82 8 AV 28 27	7 3.57 0 4.13 G G 6 99 1 34	162 198[AB 262 85	TWIN	4 31 S STAT H 75	0 6 1STID TB 108 24	0 33	169.0 1444.1	3 181 1590 HR 6	725 RBI 38 2	BB 15 3	\$0 26 6	41 452 SB	
hn TALS atting: (9th in A.L.) AYER ams tera stino bibage	13 82 8 82 8 8 27 30 24	7 3.57 0 4.13 6 6 99 1 34 2 150 6 103	162 1980 AB 262 85 546 285	R 32 4 67 29	4 31 S STAT H 75 23 165 70	0 6 15T10 TB 108 24 235 103	0 33	169.0 1444.1	3 181 1590 HR 6 0 13 8	725 RBI 38 2 64 42	BB 15 3 29 23	\$0 26 6 67 37	41 452 SB 2	
hn Atting: (9th in A.L.) AYER ams Isla Isla Strine Strine Strine Wards	13 82 8 AV 28 27 33	7 3.57 0 4.13 6 6 99 1 34 2 150 6 103 0 81	162 198[AB 262 85 546 285 200	R 32 4 67 29 26	4 31 S STAT H 75 23 165 70 50	0 6 15TIC 108 108 24 235 103 67	0 33	169.0 1444.1	3 181 1590 HR 6 0 13 8	725 RBI 38 2 64 42 20	BB 15 3 29 23 12	\$0 26 6 67 37 51	\$B 2 0 7 0 2	
hn TALS atting: (9th in A.L.) AVER ams tera string bbage wards ckson	13 82 8 82 8 28 29 20 30 24 24	7 3.57 0 4.13 6 6 99 1 34 2 150 6 103 0 81	162 1980 AB 262 85 546 546 200 0	R 32 4 67 29	4 31 S STAT H 75 23 165 70	0 6 15T10 TB 108 24 235 103	0 33	169.0 1444.1	3 181 1590 HR 6 0 13 8	725 RBI 38 2 64 42 20	BB 15 3 29 23 12	\$0 26 6 67 37 51 0	\$B 2 0	
titing: (9th in A.L.) AVER ams ifera string bbage wards ckson edo odwin	13 82 8 82 8 8 27 30 24	7 3.57 0 4.13 G 6 6 99 1 34 1 34 1 50 6 103 0 81 0 5	162 198[AB 262 85 546 285 200 8 115	R 32. 4 67. 29 26 0 1 12	4 31 S STAT H 75 23 165 70 50 0 2 23 23	0 6 15TIC TB 108 24 235 103 67 0	0 33	169.0 1444.1	3 181 1590 HR 6 0 13 8 2	RBI 38 2 64 42 20 0 0 11	8B 15 3 29 23 12 0 0	\$0 26 6 67 37 51 0 0	\$B 2 0 7 0 0 0 0 0 0 0 0 0 0 0 0 0 0 0 0 0	
hn TALS ATEIN AYER ams tera stino bbage wards okson edo odwin kson, D	13 82 8 82 8 8 9 9 9 9 9 9 9 9 9 9 9 9 9 9 9 9 9 9	7 3.57 0 4.13 G 6 6 6 99 1 34 2 150 6 103 0 81 1 0 5 0 55	162 1980 AB 262 85 546 285 200 0 8 115 0	R 32 4 67 29 26 0	4 31 S STAT H 75 23 165 70 50 0	0 6 15TIC TB 108 24 235 103 67 0	0 33 28 11 1, 17, 9 0, 0,	169.0 1444.1	3 181 1590 HR 6 0 13 8 2	RBI 38 2 64 42 20 0 0	8B 15 3 29 23 12 0 0 17	\$0 26 6 67 37 51 0 0 32 0	\$B 2 0 0 0 0 0 0 0 0 0 0 0 0 0 0 0 0 0 0	
titing: (9th in A.L.) AVER ams tera biting bibage wards ckson edo odwin kson, D kson, D	13 82 8 82 8 92 22 93 93 94 92 94 92 96 96 96 96 96 96 96 96 96 96 96 96 96 9	7 3.57 0 4.13 6 6 99 1 34 2 150 0 81 0 5 0 55 1 31	162 1980 AB 262 85 546 285 200 8 115 0 396	R 32 4 67 29 26 0 1 1 12 0 48	4 31 S STAT H .75 .23 .165 .70 .50 .0 .2 .2 .2 .3 .0 .0 .0 .0 .0 .0 .0 .0 .0 .0 .0 .0 .0	0 6 1STIC 1B 108 24 235 103 67 0 3 3 11 0 155	0 33	169.0 1444.1	3 181 1590 HR 6 0 13 8 2	RBI 38 2 64 42 20 0 0 11	8B 15 3 29 23 12 0 0	\$0 26 6 67 37 51 0 0	\$B 2 0 7 0 0 0 0 0 0 0 0 0 0 0 0 0 0 0 0 0	
hn Atting: (9th in A.L.) AVER ams tera strine beige vards ckson edo dodwin kson, D kson, D miston	13 82 8 82 8 92 92 92 92 92 92 92 92 92 92 92 92 92 9	6 6 99 1 34 2 150 0 5 150 0 5 151 1 1 129 1 1 1 1 1 1 1 1 1 1 1 1 1 1 1	162 1980 AB 262 85 546 200 0 8 115 0 396 27 484	R 32. 4 67 29 26 0 1 12 0 48 3 3	4 31 S STAT H 75 23 165 70 0 0 2 23 0 105 5 105 5 105	0 6 15TIC TB 108 24 235 103 67 0 3 31 0 155	0 33 28 11 17 17 9 9 0 1 1 5 0 29	169.0 1444.1	3 181 1590 HR 6 0 13 8 2	725 RBI 38 2 64 42 20 0 0 11 0 42 1	BB 15 3 3 12 0 17 0 28 2 39 39	\$0 26 6 67 37 51 0 32 0 41 4 42	\$\frac{\sqrt{8}}{\sqrt{9}}\$\$ \$\frac{\sqrt{8}}{\sqrt{9}}\$\$ \$\frac{\sqrt{9}}{\sqrt{9}}\$\$ \$\frac{\sqrt{9}}	
titting: (9th in A.L.) AVER ams tera strino bbage wards ckson edo odwin kson, D kson, R miston ndreaux ckeanin	13 82 8 82 8 28 27 33 24 25 26 26 26 26 26 26 26 26 26 26 26 26 26	6 6 99 1 34 2 150 0 55 0 55 14 1 1 129 6 100 0 100 129 14 1 1 129 6 100 0 100 100 100 100 100 100 100 100	162 AB 262 85 546 285 200 0 8 8 115 0 396 27 484 319	R 32 4 67 29 26 1 12 20 48 3 566 31	4 31 S STAT H -75 23 165 -70 50 0 2 23 0 105 5 5 136 85	0 6 1STIC 1B 108 24 235 103 67 0 3 31 0 155 8 202 115	0 33 28 11 17 9 0 0 29 3 3 18	169.0 1444.1	3 181 1590 HR 6 0 0 13 8 8 2 2 0 0 0 0 0 0 1 0 0 0 0 0 0 0 0 0 0 0	RBI 38 2 64 42 20 0 0 0 11 11 0 42 1 6 6 6 6 6 6 7 1 1 1 1 1 1 1 1 1 1 1 1	8BB 15 3 29 23 12 0 17 0 28 2 3 39 14	\$0 26 6 67 37 51 0 0 32 0 41 4 4 4 33	\$\frac{\sqrt{8}}{\sqrt{9}}\$\$ \$\frac{\sqrt{8}}{2}\$\$ \$\frac{0}{7}\$\$ \$\frac{0}{2}\$\$ \$\frac{0}{0}\$\$ \$\frac{0}{0}\$ \$	
hn Atting: (9th in A.L.) AVER ams tera strine bhage veerds cockson ede down down kson, D kson, D kson, B inston drifeaux cckanin	13 82 8 82 8 92 92 92 92 92 92 92 92 92 92 92 92 92 9	6 6 99 1 34 2 150 0 55 0 55 14 1 1 129 6 100 0 100 129 14 1 1 129 6 100 0 100 100 100 100 100 100 100 100	162 1980 AB 262 85 546 285 200 8 8 115 0 0 396 27 484 319 241 73	R 32 4 67 29 26 0 1 1 12 0 12 0 13 36 31 36 6 6	4 31 S STAT 	0 6 18TIC 108 24 235 103 67 0 0 155 8 202 115 118	0 33 28 11 17 17 9 9 0 1 1 5 0 29	169.0 1444.1	3 181 1590 HR 6 0 13 8 2	725 RBI 38 2 64 42 20 0 11 0 42 1 62 35 36	8B 15 3 29 23 12 0 0 0 17 0 28 2 3 9 2 14 2 2	\$0 26 6 67 37 51 0 32 0 41 4 42	\$\frac{\sqrt{8}}{\sqrt{9}}\$ \$\frac{\sqrt{8}}{\sqrt{9}}\$ \$\frac{2}{\sqrt{9}}\$ \$\frac{0}{\sqrt{9}}\$ \$\frac{0}{	
titing: (9th in A.L.) VER ms tera strine bhage divin skson divin sson, D sson, D sson, D sson, C sson, C sson, C strine ckanin radies vwood	13 82 8 82 8 92 22 92 22 93 33 24 24 24 25 26 26 26 26 26 26 26 26 26 26 26 26 26	7 3.57 0 4.13 6 6 6 6 9 6 9 6 9 6 9 6 9 6 9 6	162 1980 AB 262 85 546 285 200 8 115 0 396 27 484 319 241 73 485	R 32 4 67 29 26 0 0 1 1 12 0 0 48 3 56 6 31 36 6 6 58	4 31 S STAT H 75 23 165 50 0 2 2 23 0 105 5 5 105 105 105 105 105 105 105 1	0 6 19 108 108 24 235 103 67 0 0 155 8 202 115 118 17 172	0 33 28 11 1, 17, 9 0, 1 5, 0 29, 3 23, 28, 18, 17	169.0 1444.1	#R 6 0 0 13 8 2 2 0 0 0 5 0 7 7 4 8 8 1 6 6	RBI 38 2 20 0 0 11 1 42 1 662 35 366 8 8	BB 15 3 29 23 12 0 0 17 0 28 28 2 2 39 14 22 3 3 3 2 3 2	\$0 26 6 6 7 37 51 0 0 32 2 41 4 4 4 4 4 4 4 4 4 4 4 4 4 4 4 4 4	\$B 2 0 0 0 0 0 0 0 0 0 0 0 0 0 0 0 0 0 0	
hn TALS atting: (9th in A.L.) AVER ams Hera string bbdage wards ckson edo odwin kson, D kson, D kson, D kson, B niston drieaux ckchami rales vewood	13 82 8 82 8 82 8 92 22 92 92 92 92 92 92 93 92 93 94 94 94 94 94 94 94 94 94 94 94 94 94	6 6 9 1 3 5 7 6 6 103 0 5 5 131 5 1 1 1 29 6 108 3 3 9 7 4 3 4 3 4 2 1 5 7 4 3 4 2 1 5 7 4 3 4 2 1 3 7 4 3 4 2 1 3 7 4 3 4 2 1 3 7 4 3 4 2 1 3 7 4 3 4 3 4 2 1 3 7 4 3 4 3 4 2 1 3 7 4 3 4 3 4 3 4 3 4 3 4 3 4 3 4 3 4 3	162 1980 AB 2662 85 546 285 280 0 0 396 115 27 484 319 241 73 485 15	R 32 4 67 29 26 0 1 1 12 0 48 3 3 1 36 6 5 5 8 2 2	4 31 S STAT H 75 23 165 50 0 2 2 23 0 105 5 5 105 105 105 105 105 105 105 1	0 6 1STIC TB 108 24 235 103 67 0 3 31 0 155 8 202 2115 118 177 172	0 33 28 11 1, 17, 9 0, 1 5, 0 29, 3 23, 28, 18, 17	169.0 1444.1	3 181 1590 HR 6 0 0 133 8 2 0 0 0 0 1 1 0 7 4 4 8 1	725 RBI 38 2 64 42 20 0 11 0 42 1 62 35 36 8 8 35 0	BB 15 3 29 23 12 0 0 17 0 28 2 2 39 14 22 3 3 3 3 3 12 2 3 14 22 3 14 22 3 1 1	\$0 26 6, 67 37, 51 0 0, 32 0, 41 4, 4 4, 23 33, 19 13 4, 6 6, 6 6, 67 37, 51 10 11 11 11 11 11 11 11 11 11 11 11 11	\$\frac{\sqrt{8}}{\sqrt{9}}\$ \$\frac{\sqrt{8}}{\sqrt{9}}\$ \$\frac{2}{\sqrt{9}}\$ \$\frac{0}{\sqrt{9}}\$ \$\frac{0}{	
ntting: (9th in A.L.) VER ms tera strine bage bage wards ckson do do do drine kson, R kson, R kson, R kson, R wards ckanin ratele wood well ddall	13 82 8 82 8 92 92 92 92 93 93 94 94 92 96 96 96 96 96 96 96 96 96 96 96 96 96 96 96 96 96 96 96 9	7 3.57 0 4.13 6 6 6 1 34 2 150 6 103 0 81 0 5 0 5 1 109 6 109 1 109 6 103 0 10 1 109 6 103 0 3 10 1 109 1 109	162 1980 AB 262 85 546 285 200 0 8 115 0 27 484 319 241 3485 15 113	R 32 4 4 67 67 67 29 26 0 1 12 2 0 4 8 3 31 36 6 6 6 58 2 13	4 31 S STAT H 75 23 165 50 0 2 2 23 0 105 5 5 105 105 105 105 105 105 105 1	0 6 1STIC TB 108 24 235 103 67 0 3 31 0 155 8 202 2115 118 177 172	0 33 28 11 1, 17, 9 0, 1 5, 0 29, 3 23, 28, 18, 17	169.0 1444.1	#R 6 0 0 13 8 2 2 0 0 0 5 0 7 7 4 8 8 1 6 6	725 RBI 38 38 2 64 42 20 0 0 11 0 42 1 62 35 62 36 8 8 35 0 10	BB 15 3 29 23 12 0 0 0 17 7 0 0 28 2 39 14 22 3 3 32 1 4	\$0 26 6 67 37, 51 0 0 0 41 42, 33 19 13 46 0 0 20	\$B 2 0 0 0 0 0 0 0 0 0 0 0 0 0 0 0 0 0 0	
hin TALLS atting: (9th in A.L.) AVER ams tera strino bbage wards ckson defo odwin kskon, R kson, R k	13 82 8 82 8 92 8 92 92 92 92 92 92 92 92 92 92 92 92 92 9	6 6 99 1 34 34 34 34 34 34 34 37 33 7 33 7 35 7 0 4 13	162 AB 262 85 546 285 200 0 396 27 484 319 241 319 241 315 113 486 47 47	R 32 4 4 67 29 26 0 1 12 0 48 33 36 56 58 52 13 644 552	4 31 S STAT H .755 .23 .1655 .700 .0 .0 .2 .23 .0 .0 .0 .105 .5 .5 .0 .0 .0 .0 .0 .0 .0 .0 .0 .0 .0 .0 .0	0 6 1 1 1 1 1 1 1 1 1 1 1 1 1 1 1 1 1 1	0 33 2B 11 1 1,17 9 0 0 0 1,1 1,5 0 0 29 3 3,2 23 11,7 27 17 17 29 17 17 17 17 17 17 17 17 17 17 17 17 17	169.0 1444.1	#R 6 0 0 13 8 2 2 0 0 0 5 0 7 7 4 8 8 1 6 6	725 RBI 38 2 64 42 0 0 0 11 11 62 35 36 8 8 35 0 10 63 49	BB 15 3 29 23 12 0 0 0 17 17 20 28 39 14 22 22 3 1 2 4 5 5 2 4	\$0 26 6, 67 37, 51 0 0, 32 0, 41 4, 4 4, 23 33, 19 13 4, 6 6, 6 6, 67 37, 51 10 11 11 11 11 11 11 11 11 11 11 11 11	\$B 2 0 0 0 0 0 0 0 0 0 0 0 0 0 0 0 0 0 0	
titing: (9th in A.L.) AVER ams tera strin bera bera defined consisten defined defin	13 82 8 82 8 82 8 82 8 82 82 82 82 82 82 8	6 6 99 1 34 34 34 34 34 34 34 37 33 7 33 7 35 7 0 4 13	162 AB 262 85 546 285 200 0 396 27 484 319 241 319 241 315 113 486 47 47	R 32 4 67 29 11 12 12 12 12 12 12 13 16 18 18 18 18 18 18 18 18 18 18 18 18 18	4 31 S STAT H .755 .23 .1655 .700 .0 .0 .2 .23 .0 .0 .0 .105 .5 .5 .0 .0 .0 .0 .0 .0 .0 .0 .0 .0 .0 .0 .0	0 6 1 1 1 1 1 1 1 1 1 1 1 1 1 1 1 1 1 1	0 33 33 28 11 1,7 9 9 0,1 1,5 0,0 29 1,5 0,0 2,7 1,7 2,7 1,7 1,7 1,7 2,7 1,7 1,7 1,7 1,7 1,7 1,7 1,7 1,7 1,7 1	169.0 1444.1	3. 3. 181 1590 HR 6. 0. 0. 13. 8. 2. 0. 0. 0. 13. 8. 0. 0. 0. 7. 4. 8. 1. 0. 0. 3. 12. 12.	725 RBI 38 2 64 42 20 0 11 0 42 1 62 35 36 8 8 0 0 0 63 49 4	888 15 3 29 23 12 0 0 17 0 28 2 2 3 9 14 22 3 3 14 22 3 4 4 4 5 4 5 6 6 7 1 7 1 8 1 8 1 8 1 8 1 8 1 8 1 8 1 8 1	\$0 26 6 67 37 51 0 0 32 0 41 4 4 4 4 4 4 4 2 3 3 19 3 19 6 6 6 7 7 8 1 1 1 1 1 1 1 1 1 1 1 1 1 1 1 1 1	\$B 2 0 0 0 0 0 0 0 0 0 0 0 0 0 0 0 0 0 0	
ntting: (9th in A.L.) VER ms tera strine bage bage wards ckson do do do do do do do do do	13 82 8 82 8 92 8 92 92 92 92 92 92 92 92 92 92 92 92 92 9	G 6 99 1 342 2 150 6 103 0 81 1 34 2 150 6 103 0 5 5 14 1 129 6 103 0 5 1 129 1 129	162 AB 262 85 546 285 200 0 0 8 115 0 396 27 484 319 241 73 485	R 32 4 4 67 29 26 0 1 12 0 48 33 36 56 58 52 13 644 552	4 31 5 STAT H .75 .75 .70 .00 .00 .00 .00 .00 .00 .00 .00 .00	0 6 1STIC TB 108 24 235 103 67 0 3 31 0 155 1155 118 177 172 4 4 41 197	0 33 2B 11 1 1,17 9 0 0 0 1,1 1,5 0 0 29 3 3,2 23 11,7 27 17 17 29 17 17 17 17 17 17 17 17 17 17 17 17 17	169.0 1444.1	3. 3. 181 1590 HR 6. 0. 0. 13. 8. 2. 0. 0. 0. 13. 8. 0. 0. 0. 7. 4. 8. 1. 0. 0. 3. 12. 12.	725 RBI 38 2 64 42 20 0 11 10 62 35 68 8 35 0 10 63 49 4 10	BB 15 3 29 23 12 0 0 0 17 17 20 28 39 14 22 22 3 1 2 4 5 5 2 4	\$0 26 6 67 37, 51 0 0 32 0 44 42 33 13 46 0 0 20 20 20 6 7 7 7 7 8 9 9 9 9 9 9 9 9 9 9 9 9 9 9 9	\$\frac{41}{452}\$ \$\$SB\$ \$2.00 0.00 0.00 0.00 0.00 0.00 0.00 0.	
titting: (9th in A.L.) AVER amms terra strino bage wards ckson edo odowin ckson, D kson, R miston midreaux ckchain rales well mid all ere a sa ga ga drid sa ga	13 82 8 8 8 8 8 8 8 8 8 8 8 8 8 8 8 8 8 8	G 6 99 1 342 150 6 6 99 1 342 150 6 103 0 81 1 0 55 1 129 6 103 0 55 1 129 1 1	1980 AB 262 85 546 285 200 0 0 0 115 0 27 484 319 241 73 485 113 486 417 30 410 416 411 416 416 486	R 322 4 4 677 299 266 0 1 12 12 0 0 488 3 31 36 6 6 588 22 13 36 6 6 588 22 13 36 6 6 58 2 13 36 6 6 58 52 13 36 6 6 58 52 13 36 6 6 6 58 52 13 36 6 6 6 6 6 6 6 6 6 6 6 6 6 6 6 6 6	4 31 S STAT H -75 -23 -70 -50 -0 -0 -2 -2 -2 -2 -2 -3 -0 -105 -136 -136 -136 -136 -136 -136 -136 -136	0 6 1 1 1 1 1 1 1 1 1 1 1 1 1 1 1 1 1 1	0 33 28 111 1 1 17 9 0 0 1 5 5 0 29 3 3 18 17 17 17 17 17 17 17 17 17 17 17 17 17	169.0 1444.1 38 2. 0 0 7 7 0 0 0 0 0 0 0 0 0 0 0 0 0 0 0	HR 6 6 0 13 13 8 8 8 2 0 0 1 1 0 0 5 5 0 0 7 7 4 4 8 8 1 1 6 6 0 0 3 3 12 9 9 0 0 1 1 8 8 5 5	725 R881 388 2 2 644 42 20 0 0 0 11 62 35 36 36 36 36 49 40 40 45 57 57	BB 15 15 23 29 22 23 30 14 4 4 4 4 3 3 3 3 4 3 3 3 3 3 3 3 3 3	\$0 26 6 6 6 7 51 51 0 0 0 0 4 4 4 4 4 4 2 2 2 6 6 6 7 7 1 5 1 3 7 2 5 2 6 6 7 7 8 7 8 7 8 7 8 8 7 8 7 8 8 7 8	\$\frac{41}{452}\$\$ \$\frac{\$\$SB\$}{2}\$\$ \$\frac{2}{0}\$\$ \$\frac{0}{0}\$\$ \$\frac{0}{2}\$\$ \$\frac{0}{2}\$\$ \$\frac{0}{0}\$\$ \$\frac{0}{0}\$\$ \$\frac{0}{0}\$\$ \$\frac{0}{0}\$\$ \$\frac{1}{14}\$\$ \$\frac{1}{10}\$\$ \$\frac{0}{10}\$\$ \$\frac{0}{3}\$\$ \$\frac{3}{4}\$\$ \$\frac{4}{1}\$\$ \$\frac{1}{3}\$\$ \$\frac{3}{3}\$\$ \$\frac{3}{3	
ttting: (9th in A.L.) VER ams tera strino bbage wards ckson edo dodwin kson, D kson, R mston ridreaux ckeaini rales well andal era aley weld indi	13 82 8 NA 28 29 29 20 20 20 20 20 20 20 20 20 20 20 20 20	G 6 99 1 342 150 6 6 99 1 342 150 6 103 0 81 1 0 55 1 129 6 103 0 55 1 129 1 1	162 AB 262 85 546 546 548 5285 200 8 115 115 27 484 485 151 113 486 486 416	R 322 4 4 677 299 266 0 1 12 12 0 0 488 3 31 36 6 6 588 22 13 36 6 6 588 22 13 36 6 6 58 2 13 36 6 6 58 52 13 36 6 6 58 52 13 36 6 6 6 58 52 13 36 6 6 6 6 6 6 6 6 6 6 6 6 6 6 6 6 6	4 31 5 STAT 75 23 165 70 50 50 0 0 105 5 123 23 165 70 50 105 105 125 127 127 127 127 127 127 127 127 127 127	0 6 1 1 1 1 1 1 1 1 1 1 1 1 1 1 1 1 1 1	0 33 33 35 28 11 1 1 1 1 1 7 9 9 9 0 0 0 29 3 3 3 1 1 1 1 1 1 1 1 1 1 1 1 1 1 1 1	169.0 1444.1	3 181 1590 HR 6 6 0 13 13 8 2 2 0 0 1 1 0 0 7 7 4 4 8 8 1 1 1 1 1 1 1 1 1 1 1 1 1 1 1 1	725 RBI 38 2 64 42 20 0 0 11 11 62 35 36 8 8 10 63 44 10 45	BB 15 3 29 12 0 0 17 7 0 28 2 3 39 14 4 65 65 65 24 3 3 3 3 3 4	\$0 26 6 6 6 6 7 37 5 1 0 0 0 32 4 4 4 2 33 1 33 1 1 3 1 3 4 6 6 6 6 7 7 7 8 7 8 8 8 8 8 8 8 8 8 8 8	\$\frac{41}{452}\$ \$\$SB\$ \$2.00 0.00 0.00 0.00 0.00 0.00 0.00 0.	
hn TALS atting: (9th in A.L.) AVER ams letra string bbage wards ckson edo odwin ckson, D ckson, D ckson, D ckson, D ckson o dedo odwin o	13 82 8 8 8 8 8 8 8 8 8 8 8 8 8 8 8 8 8 8	G 6 99 1 342 150 6 6 99 1 342 150 6 103 0 81 1 0 55 1 129 6 103 0 55 1 129 1 1	1980 AB 262 85 546 285 200 0 0 0 115 0 27 484 319 241 73 485 113 486 417 30 410 416 411 416 416 486	R 322 4 4 677 299 266 0 1 12 12 0 0 488 3 31 36 6 6 588 22 13 36 6 6 588 22 13 36 6 6 58 2 13 36 6 6 58 52 13 36 6 6 58 52 13 36 6 6 6 58 52 13 36 6 6 6 6 6 6 6 6 6 6 6 6 6 6 6 6 6	4 31 S STAT H -75 -23 -70 -50 -0 -0 -2 -2 -2 -2 -2 -3 -0 -105 -136 -136 -136 -136 -136 -136 -136 -136	0 6 1 1 1 1 1 1 1 1 1 1 1 1 1 1 1 1 1 1	0 33 28 111 1 1 17 9 0 0 1 5 5 0 29 3 3 18 17 17 17 17 17 17 17 17 17 17 17 17 17	169.0 1444.1 38 2. 0 0 7 7 0 0 0 0 0 0 0 0 0 0 0 0 0 0 0	HR 6 6 0 13 13 8 8 8 2 0 0 1 1 0 0 5 5 0 0 7 7 4 4 8 8 1 1 6 6 0 0 3 3 12 9 9 0 0 1 1 8 8 5 5	725 R881 388 2 2 644 42 20 0 0 0 11 62 35 36 36 36 36 49 40 40 45 57 57	BB 15 15 23 29 22 23 30 14 4 4 4 4 3 3 3 3 4 3 3 3 3 3 3 3 3 3	\$0 26 6 6 6 7 51 51 0 0 0 0 4 4 4 4 4 4 2 2 2 6 6 6 7 7 1 5 1 3 7 2 5 2 6 6 7 7 8 7 8 7 8 7 8 8 7 8 7 8 8 7 8	\$\frac{41}{452}\$\$ \$\frac{\$\$SB\$}{2}\$\$ \$\frac{2}{0}\$\$ \$\frac{0}{0}\$\$ \$\frac{0}{2}\$\$ \$\frac{0}{2}\$\$ \$\frac{0}{0}\$\$ \$\frac{0}{0}\$\$ \$\frac{0}{0}\$\$ \$\frac{0}{0}\$\$ \$\frac{1}{14}\$\$ \$\frac{1}{10}\$\$ \$\frac{0}{10}\$\$ \$\frac{0}{3}\$\$ \$\frac{3}{4}\$\$ \$\frac{4}{1}\$\$ \$\frac{1}{3}\$\$ \$\frac{3}{3}\$\$ \$\frac{3}{3	
atting: (9th in A.L.) AVER ams ams itera ams itera sisting bibege wards ckson edo odwin ckson, D ckson, D ckson, D ckson, D ckson, D ckson, D ckson, C chain inston indreaux eckanin rarales rywood weel indall were alially indel ield ga ard fifong megar TALS AVER	13 82 8 82 8 92 92 92 93 93 93 93 93 94 94 94 94 94 94 94 94 94 94 94 94 94	7 3.57 0 4.13 6 6 99 1 34 2 150 6 103 6 103 0 81 1 129 6 103 1 34 2 150 6 103 0 81 1 129 6 108 3 3 97 1 129 6 108 3 3 97 4 34 2 150 6 1 1 34 7 131 7 131 7 131 7 131 8 133 8 131 8 131 5 146 5 161	162 1980 AB 262 262 285 85 85 286 200 0 0 9 996 27 27 319 319 319 319 319 484 441 417 30 41 416 485 5530	R 322 4 4 677 299 266 0 1 1 12 12 12 12 13 14 8 15 56 56 58 2 2 13 14 55 2 3 11 15 5 670 68\$	4 31 S STAT 75 23 165 50 50 23 23 0 0 105 53 105 53 105 127 127 127 127 127 136 153 165 165 165 165 165 165 165 165 165 165	0 6 8 108 108 24 235 109 200 155 8 202 4 41 197 172 4 41 197 172 156 153 163 2109 8600	0 33 28 11 17 9 9 0 0 1 1 1 1 7 9 9 0 0 0 1 1 1 1 1 7 2 9 9 1 1 1 1 1 1 1 1 1 1 1 1 1 1 1 1 1	169.0 1444.1 38 2 0 0 0 0 0 0 0 0 0 0 0 0 0 0 0 0 0 0	HR 6 6 0 13 8 8 2 0 0 1 1 1 0 0 1 1 1 1 1 1 1 1 1 1 1 1	725 R881 38 2 2 20 0 0 42 42 42 42 42 42 42 42 42 42 42 42 42	BB 15 3 15 29 29 20 10 0 0 17 7 0 0 28 29 39 14 4 22 1 1 4 4 63 3 3 3 3 3 3 4 3 6 3 4 3 6 3 4 3 6 5 ER	\$0 26 6 6 6 7 51 51 0 0 0 0 4 4 4 4 4 4 2 2 2 6 6 6 7 7 1 5 1 3 7 2 5 2 6 6 7 7 8 7 8 7 8 7 8 8 7 8 7 8 8 7 8	\$\frac{41}{452}\$ \$\$\$SB\$ \$\frac{2}{2}\$ \$\frac{0}{7}\$ \$\frac{0}{0}\$ \$\frac{0}{1}\$ \$\frac{1}{1}\$ \$\frac{1}{1}\$ \$\frac{1}{1}\$ \$\frac{1}{1}\$ \$\frac{1}{1}\$ \$\frac{1}{3}\$ \$\frac{3}{3}\$ \$\frac{5}{62}\$ \$\$BB\$	
hn TALS Satting: (9th in A.L.) AVER ams teta strinc bbage wards ckson, bbage edo odwin Asson, B Asso	13 82 8 8 8 8 8 8 8 8 8 8 8 8 8 8 8 8 8 8	7 3.57 0 4.13 6 6 99 1 34 2 150 6 103 6 103 0 81 1 129 6 103 1 34 2 150 6 103 0 81 1 129 6 108 3 3 97 1 129 6 108 3 3 97 4 34 2 150 6 1 1 34 7 131 7 131 7 131 7 131 8 133 8 131 8 131 5 146 5 161	162 1980 AB 2672 2672 85 346 40 40 40 40 40 40 40 40 40 40 40 40 40	R 32 4 4 67 29 26 0 0 1 1 1 1 2 1 2 1 2 1 2 1 2 1 2 1 2 1	4 31 S STAT H 755 23 1655 700 500 22 23 00 105 156 185 73 127 127 127 127 127 127 127 127 127 127	0 6 1 1 1 1 1 1 1 1 1 1 1 1 1 1 1 1 1 1	0 33 33 28 11 1 7 9 9 9 0 0 29 1 15 5 0 2 23 3 3 2 3 1 18 1 17 7 7 2 4 4 18 18 10 6 6 6 6 16 16 16 16 17 17 17 17 17 17 17 17 17 17 17 17 17	169.0 1444.1 38 2 2 2 0 7 7 0 0 0 0 0 0 0 0 0 0 0 0 0 0	3 181 1590 HR 6 0 0 133 8 2 0 0 0 1 1 1 1 1 1 1 1 1 1 1 1 1 1 1 1	RBI 38 2 2 20 0 0 0 11 11 0 0 42 1 1 1 1 1 1 1 1 1 1 1 1 1 1 1 1 1 1	BBB 15 3 29 29 12 0 0 0 17 17 0 0 28 2 2 3 3 2 1 4 4 65 5 24 4 3 3 3 4 3 4 4 3 6 6 3 4 3 6 6 3	\$\frac{\$\scrt{\crt{\$\scrt{\$\scrt{\$\scrt{\$\scrt{\$\scrt{\$\scrt{\$\scrt{\$\scrt{\$\sin}}}}}}}}} \scrt{\scrt{\$\sin}}}}}}}}}}} \simetines \scrt{\$\scrt{\$\scrt{\$\scrt{	41 452 SB 2 0 0 0 0 0 0 0 0 1 1 0 0 0 0 0 0 0 0 0	
hn TALS atting: (9th in A.L.) AYER ams letra string bloage wards ckson edo odowin ckson, D ckson, D ckson, D ckson, D ckson, D ckson, B inston dideaux ckchamin rales well indial era alialley field gg art fifting fifting megar TALS tching: (7th in A.L.) AYER TOPO OPE OPE OPE OPE OPE OPE OPE OPE OPE	13 82 8 8 8 8 8 8 8 8 8 8 8 8 8 8 8 8 8 8	6 6 99 1 34-13 6 6 99 1 34-13 6 6 99 1 34-13 6 6 103 0 1 1 0 55 0 55 0 55 0 55 0 55 131 1 129 1 129 1 129 1 134 1 129 1 144 1 129 1 149 1 1 14	162 1980 AB AB AB AC AC AC AC AC AC AC AC AC AC AC AC AC	R 322 4 4 67 29 26 56 11 555 66 570 68 11 0 0 0 0	4 31 S STAT H -75 -23 -165 -70 -0 -0 -2 -2 -23 -0 -0 -105 -136 -136 -136 -135 -135 -135 -135 -135 -135 -135 -135	0 6 8 1 1 1 1 1 1 1 1 1 1 1 1 1 1 1 1 1 1	0 33 33 28 11 1 1,7 9 9 0 0 1,5 0 0 29 1,5 1,7 1,7 2,7 2,7 1,7 1,7 1,7 2,7 1,7 1,7 1,7 1,7 1,7 1,7 1,7 1,7 1,7 1	169.0 1444.1 38 2 2 0 7 7 0 0 0 0 0 0 0 0 0 0 0 0 0 0 0	3 181 1590 HR 6.0 0.133 8.8 2.2 0.0 1.1 0.0 5.5 0.0 7.7 4.4 8.8 1.6 6.6 0.0 1.7 9.0 1.8 9.0 1.8 9.0 9.0 9.0 9.0 9.0 9.0 9.0 9.0 9.0 9.0	R8I 38 38 2 2 20 20 0 0 0 0 42 42 42 42 42 42 42 42 42 42 42 42 42	BB 15 3 3 29 12 20 17 17 17 17 17 18 18 18 18 18 18 18 18 18 18 18 18 18	\$\frac{\$\scrt{s0}}{26}\$ \$\frac{26}{6}\$ \$\frac{6}{6}\$ \$\frac{6}{37}\$ \$\frac{37}{37}\$ \$\frac{31}{37}\$ \$\frac{3}{37}\$ \$\frac{3}{37}\$ \$\frac{3}{37}\$ \$\frac{3}{37}\$ \$\frac{3}{42}\$ \$\frac{42}{42}\$ \$\frac{42}{42}\$ \$\frac{42}{33}\$ \$\frac{33}{33}\$ \$\frac{33}{33}\$ \$\frac{33}{19}\$ \$\frac{33}{66}\$ \$\frac{6}{6}\$ \$\frac{6}{6}\$ \$\frac{6}{6}\$ \$\frac{6}{36}\$ \$\frac{7}{7}\$ \$\frac{7}{1}\$ \$\frac{7}{7}\$ \$7	41 452 SB 2 0 0 7 0 0 0 0 0 0 0 0 0 0 0 0 0	
atting: (9th in A.L.) AVER ams ams inera ams inera string: string dear dear dear dear dear dear dear dear	13 82 8 8 8 8 8 8 8 8 8 8 8 8 8 8 8 8 8 8	6 6 99 1 34-13 6 6 99 1 34-13 6 6 99 1 34-13 6 6 103 0 1 1 0 55 0 55 0 55 0 55 0 55 131 1 129 1 129 1 129 1 134 1 129 1 144 1 129 1 149 1 1 14	162 188	R 32 4 4 67 29 26 0 1 1 1 1 1 2 3 3 3 6 5 6 3 1 1 5 6 6 6 6 6 6 6 6 6 6 7 0 0 0 7 7	4 31 S STAT H 1 1 1 1 1 1 1 1 1 1 1 1 1 1 1 1 1 1	0 6 8 1 1 1 1 1 1 1 1 1 1 1 1 1 1 1 1 1 1	0 33 33 33 28 11 17 9 9 9 0 29 18 17 17 17 17 17 17 17 17 17 17 17 17 17	169.0 1444.1 38 2 2 0 0 0 1 1 1 0 0 0 0 0 0 0 0 0 0 0 0	3 181 1590 HR 6 0 0 133 8 2 2 0 0 0 1 1 0 0 1 1 3 3 3 1 2 9 9 1 1 1 1 1 1 1 1 1 1 1 1 1 1 1 1	R8I 38 38 2 2 64 42 20 0 0 0 111 0 12 62 63 5 35 35 35 35 35 49 4 4 10 45 57 634 R R	BB 155 253 252 252 252 252 252 252 252 252 2	\$0 26 6 6 6 6 70 7 7 1 1 3 13	41 452 SB 2 0 7 0 0 0 0 0 0 1 1 0 0 1 1 1 0 0 0 1 1 0 0 0 0 0 0 0 0 0 0 0 0 0	
hn TALS atting: (9th in A.L.) AVER ams Hera string Hera string Hera string Hera string Hera string Hera string Hera string Hera Hera Hera Hera Hera Hera Hera Hera	13 82 8 8 8 8 8 8 8 8 8 8 8 8 8 8 8 8 8 8	7 3.57 0 4.13 6 6 99 1 34 2 150 6 103 0 55 1 129 0 55 1 129 1	162 1980 AB AB AB AB AB AB AB AB AB AB AB AB AB	R 322 4 4 67 29 26 0 0 1 1 1 1 2 0 48 3 31 . 36 6 58 2 13 36 6 58 52 52 55 6 6 50 6 6 6 6 6 6 6 6 6 6 6 6 6 6 6	4 31 S STAT H 755 23 1655 700 500 22 23 00 105 156 185 73 127 127 127 127 127 127 127 127 127 127	0 6 8 1 1 1 1 1 1 1 1 1 1 1 1 1 1 1 1 1 1	0 33 33 33 28 11 17 9 9 9 0 29 18 17 17 17 17 17 17 17 17 17 17 17 17 17	169.0 1444.1 38 2 2 0 7 7 0 0 0 0 0 0 0 0 0 0 0 0 0 0 0	3 181 1590 HR 6 6 0 0 133 8 8 2 0 0 0 0 1 1 1 1 1 1 1 1 1 1 1 1 1 1 1	R8I 38 38 2 2 42 20 0 0 0 1 1 1 1 1 2 62 2 35 35 35 4 35 4 5 7 5 5 5 5 12 2 31 31 83 8 8 8 8 8 8 8 8 8 8 8 8 8 8 8	888 15 3 3 29 10 0 0 0 17 17 17 17 17 28 28 29 39 14 4 22 23 3 3 3 3 3 3 4 4 4 4 5 4 5 4 5 5 6 6 6 7 8 7 8 7 8 8 7 8 7 8 8 7 8 8 8 8	\$\begin{array}{c} \$\sc{\$0}\$ & \$26\$ & \$6\$ & \$6\$ & \$6\$ & \$6\$ & \$6\$ & \$7\$ & \$37\$ & \$51\$ & \$0\$ & \$0\$ & \$41\$ & \$42\$ & \$2\$ & \$0\$ & \$44\$ & \$42	\$\frac{41}{452}\$ \$\$\frac{\$\$\$SB}{2}\$ \$\$\frac{2}{0}\$ \$\$\frac{0}{0}\$ \$\$\frac{0}{0}\$ \$\$\frac{0}{0}\$ \$\$\frac{0}{0}\$ \$\$\frac{0}{0}\$ \$\$\frac{0}{0}\$ \$\$\frac{1}{0}\$	
titting: (9th in A.L.) AVER ams letera stitio budge verds kekson edo down kson, D kson, D kson, D kson, D kson, B lindia lindia rates verds ckenin rates tching: (7th in A.L.) AVER VOR VOR LINDIA VO	13 82 8 82 8 82 8 82 8 82 8 82 8 82 82 82	7 3.57 0 4.13 6 6 99. 1 34 2 150 6 103 0 81 0 55 1 1 29 6 108 3 1 1 29 6 108 3 1 1 29 6 108 3 1 34 4 34 2 137 1 1 29 6 108 7 131 7 121 7 121 7 121 7 125 1 146 5 161 1 129 1 146 1 146	162 AB AB 262 262 85 85 84 86 285 286 286 287 9 9 9 9 115 115 117 30 117 30 41 41 41 41 41 41 41 41 41 41 41 41 41	R 322 4 4 67 29 26 60 11 12 12 12 13 60 61 63 64 52 21 13 64 52 67 67 67 68 61 670	4 31 S STAT H 75 23 165 70 0 0 2 23 0 0 15 196 196 197 197 198 198 198 198 198 198 198 198 198 198	0 6 6 7 1 1 1 1 1 1 1 1 1 1 1 1 1 1 1 1 1	0 33 33 33 25 28 111 17 17 9 9 0 0 1 1 5 0 0 29 23 23 23 24 11 17 17 17 17 17 17 17 17 17 17 17 17	169.0 1444.1 3B 2 2 7 7 0 0 1 1 0 0 0 0 0 1 1 1 4 0 0 2 2 5 0 0 1 1 4 1 1 1 1 1 1 1 1 1 1 1 1 1 1 1	3 181 1590 HR 6 6 0 0 133 8 8 2 0 0 0 0 1 1 1 1 1 1 1 1 1 1 1 1 1 1 1	R8I 38 38 2 4 42 20 0 0 0 1 1 1 1 1 5 5 5 5 5 5 5 1 2 1 2 1 8 1 8 1 8 1 1 8 1 1 8	888 153 3 3 29 10 0 0 0 28 28 29 39 14 22 2 3 3 32 14 4 4 65 5 24 3 3 4 3 4 3 4 4 6 6 6 6 6 7 8 8 8 8 8 8 8 8 8 8 8 8 8 8	\$\frac{\$\scrt{s0}}{26}\$ \$\frac{26}{6}\$ \$\frac{6}{6}\$ \$\frac{6}{37}\$ \$\frac{37}{37}\$ \$\frac{31}{51}\$ \$\frac{3}{9}\$ \$\frac{3}{92}\$ \$\frac{3}{13}\$ \$\frac{44}{42}\$ \$\frac{42}{42}\$ \$\frac{2}{92}\$ \$\frac{6}{36}\$ \$\frac{6}{36}\$ \$\frac{6}{36}\$ \$\frac{6}{702}\$ HR HR 7 7 7 13 2 2 15 15	41 452 SB 2 0 0 0 0 0 0 0 0 0 0 0 0 0	
hn TALS atting: (9th in A.L.) AVER ams hera sisting hera sisting hobage weds kokson ded do down kson, D kson, D kson, D kson, D kson, B histon didreaux ckanin rarales revood weell doll floring negar ratif tching: (7th in A.L.) AVER opp opp sistin floring tching tch	13 82 8 8 8 8 8 8 8 8 8 8 8 8 8 8 8 8 8 8	G G G G G G G G G G G G G G G G G G G	162 1980 AB AB AB AB AB AB AB AB AB AB AB AB AB A	R 32. 4 4 57 29 26 0 0 1 1 1 2 0 34 3 1 1 55 5 5 5 5 5 5 5 5 5 5 5 5 5 5 5	## ## ## ## ## ## ## ## ## ## ## ## ##	0 6 1 1 1 1 1 1 1 1 1 1 1 1 1 1 1 1 1 1 1	0 33 33 33 28 111 1 1, 17 17 9 9 9 9 10 29 29 23 3 3 18 11 17 17 29 29 29 29 18 18 19 19 19 19 19 19 19 19 19 19 19 19 19	169.0 1444.1 38 2 0 0 7 7 0 0 0 1 1 0 0 2 2 0 1 1 0 1 1 1 0 1 1 1 1	HR 6 6 0 13 3 3 12 1 1 1 1 1 1 1 1	RBI 388 2 2 642 422 20 0 0 0 111 0 0 42 1 1 2 1 2 1 2 1 2 1 2 1 2 1 2 1 2 1	BB 155 222 22 22 22 22 22 22 22 22 22 22 22	\$\begin{array}{c} \$\sc{\$0}\$ & \$26\$ & \$6\$ &	41 452 SB 2 0 7 7 0 0 0 0 0 1 1 0 0 0 0 1 1 0 0 0 1 1 1 1 1 1 1 1 1 1 1 1 1	
hn TALS atting: (9th in A.L.) AVER ams itera ams itera string bbbage wards ckson edo odwin ckson, D ckson, D ckson, D ckson, D ckson, B andreaux ckanin vrales wwood well andreaux ckanin frong megar TALS teching: (7th in A.L.) AVER (you ccsuk chesit chesit ckson bbett ckson ckson b ckson chesit ckson ckson ckson chesit ckson csman csman	13 82 8 8 8 8 8 8 8 8 8 8 8 8 8 8 8 8 8 8	G G G G G G G G G G G G G G G G G G G	162 1980 AB 262 262 285 385 546 280 200 0 0 396 27 319 241 73 319 44 485 486 5530	R 322 4 4 677 299 26 60 11 12 10 10 10 10 10 10 10 10 10 10 10 10 10	### ### ### ### ### ### ### ### ### ##	0 6 6 7 1 1 1 1 1 1 1 1 1 1 1 1 1 1 1 1 1	0 33 33 33 33 33 33 33 33 34 35 35 36 37 37 37 37 37 37 37 37 37 37 37 37 37	169.0 38 2 0 7 7 0 0 0 0 0 0 11 12 2 2 3 46 IP 92.1 17.2 17.2 17.2 24.2 24.3 22.1	3 3 181 181 1590 HR 6 6 0 0 133 8 8 2 2 0 1 1 1 1 1 1 1 1 1 1 1 1 1 1 1 1 1	R8I 38 2 2 42 20 0 0 0 11 11 11 11 11 11 11 11 11 11 11	BB 15 3 3 29 12 20 17 17 17 17 18 18 18 18 18 18 18 18 18 18 18 18 18	\$\frac{\$\scrt{s0}}{26}\$ \$\frac{26}{6}\$ \$\frac{6}{6}\$ \$\frac{6}{6}\$ \$\frac{6}{37}\$ \$\frac{37}{37}\$ \$\frac{31}{51}\$ \$\frac{3}{2}\$ \$\frac{3}{44}\$ \$\frac{4}{42}\$ \$\frac{42}{42}\$ \$\frac{2}{33}\$ \$\frac{33}{19}\$ \$\frac{33}{19}\$ \$\frac{33}{6}\$ \$\frac{6}{61}\$ \$\frac{6}{36}\$ \$\frac{6}{702}\$ #R #R 7 1 7 1 1 7 1 2 2 2 2 2 4 4 4 4 4 4 4 4	41 452 SB 2 0 0 0 0 0 0 0 0 0 0 0 0 0	
atting: (9th in A.L.) AVER ams ans ans arter ams ans alter action belonge wards ckson edo odwin ckson, D ckson, D ckson, D ckson, D andreaux ackanin rarela arter flong megar arta flong megar arta flong megar arta flong megar arta flong megar arta flong megar arta flong megar tratis ackanin arter ackanin arter ackanin arter ackanin arter ackanin arter	13 82 8 8 8 8 8 8 8 8 8 8 8 8 8 8 8 8 8 8	G G G G G G G G G G G G G G G G G G G	162 1980 AB AB AB AB AB AB AB AB AB AB AB AB AB A	R 322 4 4 677 299 266 00 11 12 12 12 13 36 66 58 27 13 36 670 68 61 670 68 61 60 60	### ### ### ### ### ### ### ### ### ##	0 6 6 7 7 8 8 24 4 7 9 7 9 7 9 7 9 9 9 9 9 9 9 9 9 9 9	0 33 33 33 33 33 33 33 33 33 34 35 36 37 37 37 37 37 37 37 37 37 37 37 37 37	169.0 38 2 0 7 7 0 0 0 0 0 0 0 0 0 0	3 3 181 181 1590 HR 6 0 0 133 8 2 2 0 102 12 9 9 0 1 12 19 19 19 19 19 19 19 19 19 19 19 19 19	R8I 38 2 2 42 20 0 0 0 11 11 11 11 12 62 2 35 35 35 35 57 534 R R S 55 5 12 2 3 31 83 83 81 81 81 81 81 81 81 81 81 81 81 81 81	BB 15 3 3 29 12 20 17 17 17 17 18 18 18 18 18 18 18 18 18 18 18 18 18	\$\begin{array}{c} \$\sc{\$0}\$ & \$26\$ & \$6\$ &	41 452 SB 2 0 7 7 0 0 0 0 0 1 1 0 0 0 0 1 1 0 0 0 1 1 1 1 1 1 1 1 1 1 1 1 1	
hn TALS Setting: (9th in A.L.) AVER ams hera hera sistin bbage wards sckson bodyin skson, D kson, D kson, D kson, D kson, B hera hera hera hera hera hera hera hera	13 82 8 8 8 8 8 8 8 8 8 8 8 8 9 9 9 9 9 9	6 6 99 1 34 2 150 6 103 0 51 1 34 2 150 6 103 0 55 6 103 0 55 1 11 5 129 6 108 3 97 4 34 3 4 8 131 7 12 3 13 8 131 7 12 3 13 8 131 7 12 6 16 6 16 6 16 6 16 7 16 7 16 7 16 7 16	162 1980 AB AB AC 262 285 544 285 546 285 285 285 285 396 484 484 417 30 30 417 30 485 5530 C C C C C C C C C C C C C C C C C C	R 32. 4 67 29 26 0 0 1 1 1 2 0 0 0 0 0 0 0 0 0 0 0 0 0 0	## ## ## ## ## ## ## ## ## ## ## ## ##	0 6 6 7 1 1 1 1 1 1 1 1 1 1 1 1 1 1 1 1 1	0 33 33 33 33 33 33 31 11 1 1 1 1 1 1 1	169.0 1444.1 38 2.0 0.7 0.0 0.0 0.0 0.0 0.0 0.0 0.0 0.0 0	#R 6 6 0 133 8 8 9 0 0 0 1 1 8 8 1 1 6 0 0 0 0 7 7 4 4 8 8 1 1 6 0 0 0 0 1 1 8 8 5 5 9 9 0 0 1 1 8 8 5 5 9 9 1 1 6 1 6 1 6 1 6 1 6 1 6 1 6 1 6 1	RBI 38 38 2 2 64 2 20 0 0 0 11 1 1 1 1 1 1 1 1 1 1 1 1 1	BBB 15 3 3 29 12 10 0 0 28 8 15 15 15 16 16 16 16 16 16 16 16 16 16 16 16 16	\$\begin{array}{c} \$\sc{\$0}\$ & \$26\$ & \$6\$ &	\$\frac{\pmatrix}{41}\$ \$\frac{\pmatrix}{452}\$ \$\frac{\pmatrix}{2}\$ \$\frac	
hn TALS atting: (9th in A.L.) AVER ams hera sisting hera sisting hera sisting hobage wards okokon dedo downin kson, D kson, D kson, D kson, D kson, B histon didreaux ckanin rarales revood weell dall defen flong negar TALS tching: (7th in A.L.) AVER TOPO OSSIA COND TOPO OSSIA	13 82 8 8 8 8 8 8 8 8 8 8 8 8 9 9 9 9 9 9	G G G G G G G G G G G G G G G G G G G	162 1980 AB AB AB 2622 385 544 69285 200 0 0 8 8 8 115 0 0 396 6 117 77 485 15 15 10 10 10 77 78 78 78 78 78 78 78 78 78 78 78 78	R 322 4 4 677 299 266 00 11 12 12 12 13 36 66 58 27 13 36 670 68 61 670 68 61 60 60	### ### ### ### ### ### ### ### ### ##	0 6 6 7 7 8 8 24 4 7 9 7 9 7 9 7 9 9 9 9 9 9 9 9 9 9 9	0 33 33 33 33 33 33 33 33 33 34 35 36 37 37 37 37 37 37 37 37 37 37 37 37 37	169.0 38 2 0 7 7 0 0 0 0 0 0 0 0 0 0	3 3 181 181 1590 HR 6 0 0 133 8 2 2 0 102 12 9 9 0 1 12 19 19 19 19 19 19 19 19 19 19 19 19 19	R8I 38 2 2 42 20 0 0 0 11 11 11 11 12 62 2 35 35 35 35 57 534 R R S 55 5 12 2 3 31 83 83 81 81 81 81 81 81 81 81 81 81 81 81 81	BB 15 3 3 29 12 20 17 17 17 17 18 18 18 18 18 18 18 18 18 18 18 18 18	\$\begin{array}{c} \$\sc{\$0}\$ & \$26\$ & \$6\$ & \$6\$ & \$6\$ & \$6\$ & \$6\$ & \$7\$ &	41 452 SB 2 0 7 0 0 0 0 0 0 0 1 1 0 0 0 0 1 1 0 0 0 1 1 0 0 0 0 0 0 0 0 0 0 0 0 0	

				1981	I TWI	NS ST	ATISTI	CS							
atting: (13th in A.L.)			33 N		100011					Nie.	1000	ere er	Stille	1808	
LAYER		AVG	G	AB	R	н	ТВ	2B	3B	HR	RBI	ВВ	SO	SB	G
dams		209	72	220	13	46	62	10	0	2	24	20	26	0	No.
aker		182	40	66 167	6	12 40	18 49	0	3	0	6	1	8	0	
utera		240	62	167	13	40	49	7	1	0	18	22	14	0	
astino		268	101	381	41	102	151	13	9	6	36	18	52	Α	
orcoran		176	22	51	T±	9	12	3	0	0			7		
ngle		258	82	248	29	64	101	14	4		32	6 13	37	0	
igle iedo		195		41	45	8	10					13	3/		
			12		3			0			6			0	
ınderburk		200	8	15		3	4			0	2	2			
aetti		192	9	26	4	5	11	0	0	2	3	0	6	0	
oodwin		225	59	151	18	34	48	6	1	2	17	16	32	3	
atcher		255	99	377	36	96	132	23	2	3	37	15	. 29	3	
rbek		239	24	67	5	16	24 67	5	0	1	7	5	9	0	30
ckson, R		263	54	175	17	46	67	9	0	4	28	10	15	2	
hnston		125	7	16	2	2		0	0	0	0	2	5	0	
udner		163	14	43	4	7	2 15 73	2	0	2	5	3	17	0	
ackanin		231	77	225	21	52	73	7	1	4	18	7	17 40	1	
well		239	80	264	30	63	86	11			25	17	31	7	
nallev		263	56	167	24	44	7/	***************************************	······i		22	31	24		
nith		200	15			8	74 12				44		3		
				102	4		20	1				0			
ofield		176	41		9	18	20			0	5	8	22	5	
ard		264	85	295	42	78	106		6	5	29	28	48	5	
ashington		226	28	84	8	19	24	3		0	5	4	14	4	
ilfong		246	93	305	32	75 37	101	11	3	3	19 10	29 17	43	2	
ynegar		247	47	150	11	37	42	5	0	0			9	0	-2
TALS	MANAGEMENTS TO SE	240	110	3676	378	884	1244	147	36	47	359	275	497	34	100
itching: (13th in A.L.) LAYER	W	ı	ERA	G	GS	CG	SHO	SV	IP	Н	R	ER	HR	ВВ	
royo	7	10	3.94	23	19	2	0	- 0	128.1	144	66	56	- 11	34	
oper	1	5	4.27	27	2	0	0	0	58.2	61	33	28	9	32	
orbett	2	6	2.56	54	0	0	0	17	87.2	80	29	25	5	34	
ickson	3	8	3.86	14	14	1	0	0	91.1	93	48	39	7	31	
lton	0	0	54.00	1	0	0	0	0	1.1		6	6	1		
avens		6	3.58	14	0 12		1	0	78.0	4 76	33	31	6	2 24	
bbs	·····	0	3.00	4	0		ō	0	5.2	5	2		0	6	
ckson, D			4.36		5		0		32.2	35		16	······	19	
			4.21	14 19					94.1	98	16 49	44		34	
osman		9		19	13		1	5			49	44	8		
Connor	3	2	5.91	28	0	0	0	U	35.1	46	27	23	3	30	
dfern	9	8	4.06	24	23	3	0	0	141.2	140	70	64	12	52	
erhoeven	0	0	3.98	25 5	0	0	0	0	52.0	57	27	23	4	14	
eselic	1	1	3.13		0	0	0	0	22.2	22	8	8	1	12	
									4500	100	70			50	
illiams	6	10	4.08 3.98	23 110	22	4	0	22	150.0	160	72 486	68	79	52	

edfern erhoeven	0	0	4.06 3.98	24 25	23 0	Ō	0	0	141.2 52.0	140 57	70 27	64 23	12	52 14	
selic	1	1	3.13	5	0	0	0	0	22.2	22	8	8	1	12	
lliams TALS	6	10 68	4.08 3.98	23 110	22	13	0 6	22	150.0 979.2	160 1021	72 486	68 433	11 79	52 376	
IALS	41	00	3.90	110		13	0	22	9/9.2	1021	400	433	19	3/6	
				199:	TWI	NS ST	ATICTI	re							
				1301	3 UW	ווט טוו	VIIIII	63							
ntting: (10th in A.L.)															
AYER	- 53.8	AVG	G	AB	R	Н	TB	2B	3B	HR	RBI	BB	SO	SB	
unansky		.272	127	463	77	126	218	30	1	20	46	71	101	1	
sh		.244	55	119	13	29	49	6	1	4	13	8	28	0	
tera		.254	54 117	126 410	9	32	34 141	2	0	0	8	17 36	12	0	
istino		.303	34	99	48 10	99 30	42	6	6	6 2	37 9	11	51 13	2	
senreich Igle		.226	58	186	20	42	4Z		0	4	16	10	22		
edo		.243	90	255	16	62	65 79	8		3	22	16	22		
etti		.230	145	508	59	117	225	25			84	37	107		
tcher		.249	84	277	23		95	13		25 3 23	26	8	27	0	
bek		.301	140	532	59 23 82	69 160	258	13 21	4	23	92	54	80	3	
nson		.248	89	234	26	58	98	10	0	10	33	30	46	0	
udner		.255	93	306	37 9 48	78	120	19	1	7	33	34	74	0	
lbourne		.235	29	98	9	23	26	1	1	0	1	7	8	1	17.
tchell		.249	124	454	48	113	142		6		28	54	53	8	
nalley		.154	4	13	2	2	3	1	0	0	0	3	4	0	
nith		.217	9	23	1	5		0	1	0	1	l	3	0	
ga		.266	71 152	199 570	23 85	53 165	74 296	6	0	5 28	29 91	8	19 105	6	
ard ashington		289	119	451	48	122	166	33	/	28	39	37 14	79	13	
ells		.204	15	54	40	11	16				3	14	8		
ilfong		.160	25	81		13	1/			0	5	7	13		
ynegar		.209	25 24	86	9	18	14 25	4		······j···	8	10	12		••••
TALS		.257	162	5544	657	1427	2193	234	44	148	624	474	887	38	
tching: (14th in A.L.):														
AYER	W	- 1	ERA	G	GS	CG	SHO	SV	IP.	H-	R	ER	HR	BB	20
oyo	0	1	5.27	7	0	0	0	0	13.2	17	8	8	2	. 6	
ris	1	2	3.99	23	0	0	0	. 0	49.2	46	24	22 89	8	19	
stillo	13	11	3.66	40	25	6	1	0	218.2	194	96 12	89 12	26	85	
oper	0	1	9.53 5.32	6	1	0	0	0	22.0	14	12		0	11	
rbett vis		2	4.42	63	0		0	3	106.0	106	13 53	13	3	47	
vis ckson		3	4.42	03		9		22	40.2	56	20	52 22	16 6	12	
ton	4	13	4.99	48	6			3	117.1	99	29 71	65	18	76	
son	0	2	8.76	5	3	0	0	0	12.1	17	12	12		/0	
vens	10	14	4.31	33	32	4	ĭ	0	208.2	201	112	100	2	80	
kson	Ö	5	6.25	13	7	0	0	0	44.2	51	33	31	6	24	
tle	2	0	4.21	33	0	0	0	0	36.1	33 122	20	17	6	27	50
Connor	8	9	4.29	23	19	6	1	0	126.0		63	60	13	57	
cella	1	2	7.32	21 27	1	0	0	2	51.2	61	48	42	14	37	
dfern	5	11	6.58	27	. 13	2	0	0	94.1	122	74 77	69	16	51	
ola	4	10	5.21 4.22	22	22 26	3	1	0	126.0	152	77	73 72	22	38 55	
lliams						3		0	153.2	166			18		

			1983	I TWI	NS ST/	ATISTI	CS _							
Batting: (11th in A.L.)			1000		40 OI/	KI IO I I	8.0		(EV)		e n			on i
PLAYER	AVG	G	AB	R	Н	TB	2B	3B	HR	RBI	BB	SO	SB	GDI
Brown Brunansky	.272 .227	91 151	309 542	40 70	84 123	94 241	6 24	2 5	0 28	22 82	10 61	28 95	3	1
lush	.249 .277	124 142	373	43	93	156 227	24 30	3	11	56 57	34 62	51	. 0	····i
astino isenreich	.286	142 2 120	563 7	83 1	156 2	3	1	0	0	0	1	54 1	0	
ngle	.305	120	374	46	114	168 58	22	4	8	43	28	39 19	2 0	1
aedo aetti	.277 .245	51 157	173 584	16 81	48 143	242	30	3	21	18 78	4 54	121	7	1
agne	.111	10	27	2	3	4	1	0	0	3	0	6	0 2	
atcher rbek	.317	106 141	375 515	50 75	119 153	167 252	41	5	9 16	47 84	14 57	19 71	4	1
menez	.174	36	86	5	15	22	5	1	0	9	4	- 11	0	
untz aunder	.190 .185	31 62	100 168	13 20	19 31	31 58	3	0	6	5 18	12 15	28 49	0	
litchell	.230	59	152	26	35	46	4	2		15	28	21		
chrom mith	.224	1 59	0 152	0 11	0 34	0 39	0	0	0	08	0 10	0 12	0	
eufel	.308	59 21	78	11	24	42	7	i	3	6	2	8	Ô	
lllger Vard	.190 .278	35 157	79 623	8 76	15 173	19 274	3/	0	0 19		5 44	21 98	0 8	2
/ashington	.246	99	317	28	78	103	7	3	4	26	22	50	10	
filson OTALS	.250 .261	5 162	5601	709	1463	2248	280	41	141	671	0 467	802	0 44	15
UTALS	.201	102	3601	709	1403	2240	200	41	141	0/1	407	002	44	13
itching: (14th in A.L.)														
LAYER	W L	ERA	G 07	GS	CG	SHO	SV	1F0.1	H 170	R	ER	HR	BB	S
astillo avis	8 12 5 8	4.77 3.34	27 66	25 0	<u>3</u>	0	0 30	158.1 89.0	170 89	91 34	84 33	17 6	65 33	9
ilson	4 1	3.40	26	8	0	0	1	90.0	87	34	34	9	29	4
avens ewis	58 0 0	8.18 6.50	16 6	14	1	0	0	80.1 18.0	110 24	75 13	73 13	11 5	38	4
sander	5 12	3.38	61	4	1	1	3	125.0	132	63	47	8	43	5
'Connor	23	5.86	27	8	0	0	0	83.0	107	59 34	54 33	13	36	1
elkers ettibone	0 5	8.65 5.33	10 4	8	<u>U</u>	0	0	34.1 27.0	56 28	16	16	/	8	····i
chrom	15	3.71	33	28	6	1	0	196.1	196	92	81	14	80	
iola /alters		5.49 4.12	35 23	34	4	0	0	210.0 59.0	242 52	141 31	128 27	34 4	92 20	12
/hitehouse	7 1	4.15 4.14	60	0	0	0	2	73.2	70	34 105	34 89	- 6	44	4
lilliams	11 14	111	36	29			1	193.1	100	105	89	21		6
OTALS	70 92	4.66	162	23	20	5	39	1437.1	196 1559	822	745	163	580	74
	70 92				NS STA							163	580	74
Batting: (7th in A.L.) LAYER	AVG	4.66 G	162 1984 AB	l TWI	NS ST/	ATISTI TB	CS			822 RBI	745 BB	SO	580 SB	74 GDI
latting: (7th in A.L.) LAYER rown	AVG 273	4.66 G 95	162 1984 AB 260	TW R 36	NS ST/ H 71	ATISTI TB 89	CS	1437.1	1559 HR 1	RBI 19	745 BB 14	SO 16		GD
atting: (7th in A.L.) LAYER rown runansky	AVG 273 254	4.66 G 95 155	162 1984 AB 260 567	R 36 75	NS STA # 71 144	TB 89 261	CS	1437.1 3B	1559 HR	RBI 19 85	745 BB 14 57	\$0 16 94	SB	GD
LAYER TOWN TUPINASKY USh Sastino	AVG 273 254 222 444	4.66 95 155 113 8	162 1984 AB 260 567 311 27	TW R 36	NS ST/ H 71 144 69 12	TB 89 261 121 13	CS	1437.1 3B	1559 HR 1	RBI 19 85 43	745 BB 14	\$0 16 94 60 2	SB 4 4 1 1 0	GD
Catting: (7th in A.L.) LAYER rown TUMANSKY USH astino astino	AVG 2273 2544 2222 444 250	4.66 95 155 113 8	162 1984 AB 260 567 311 27 48	R 36	NS ST/ H 71 144 69	TB 89 261 121 13 17	CS	1437.1 3B	HR 1 32 11	RBI 19 85 43	745 BB 14 57 31	\$0 16 94 60 2	\$B 4 4 1 0	GD
tatting: (7th in A.L.) LAYER runansky ush asstino avid senerich	AVE 2733 254 222 444 225 250 219 266 266 266 266 266 266 266 266 266 26	4.66 95 155 113	162 1984 AB 260 567 311 27	R 36	NS ST/ H 71 144 69 12	TB 89 261 121 13	CS	1437.1 3B	HR 1 32 11	RBI 19 85 43	745 BB 14 57 31	\$0 16 94 60 2 11 4	SB 4 4 1 1 0	GD 1
Latting: (7th in A.L.) LAYER rumansky ussin estino estino estino ggle ended	XVE 273 273 254 254 254 254 255 250 279 266 250 250 250 250 250 279 279 279 279 279 279 279 279 279 279	4.66 6 95 155 113 8 33 12 109 16	162 1984 AB 260 567 311 27 48 48 32 391 52	R 36 75 46 5 1 1 56 6	NS STA # 71 144 69 12 12 12 7 104 13	TB 89 261 121 13 17 7 8 8 138 17	CS	1437.1 3B	HR 1 32 11	RBI 19 85 43 3 5 3 3 3 8 6	745 BB 14 57 31 5 7 2 26 4	\$0 16 94 60 2 2 11 4 22 3	\$B 4 4 1 0 0 2	GD 1
Fatting: (7th in A.L.) LAYER rown Trunansky uish asatino avuid isenreich ngle aedo	AVG 2.73 2.73 2.754 2.722 4.44 2.500 2.19 2.66 2.50 2.60 2.50	4.66 95 155 113 8 33 12 109 16 162	162 1984 AB 260 567 311 27 48 32 391	R 36 75 46 55 5 1 56 6 55	NS ST/ 71 144 69 12 7 104 13 154	TB 89 261 121 13 17 8 138 17 206	2B 9 21 17 1 1 20 1 29	1437.1 3B	HR 1 32 11	RBI 19 85 43 3 5 3 3 8 6 6 65	745 BB 14 57 31 5 7 26 4 44	\$0 16 94 60 2 11 4 22 3	SB 4 4 1 1 0 0 0 2 2 0 0 11	GD 1
Fatting: (7th in A.L.) LAYER Town rumansky ush astino avid ssenreich ngle eedo aetti agne	XVE 273 273 254 272 274 2750 279 279 279 279 279 279 279 279 279 279	6 95 155 133 33 129 16 162 2 2	162 1984 AB 260 567 311 27 48 32 391 52 588 1 29	R 36. 75. 46. 5. 5. 1. 56. 6. 55. 0. 0	H 71 144 69 12 7 104 13 154 0	TB 89 261 121 13 17 8 138 17 206 0	2B 9 21 17 1 2 1 20 1 20 29	1437.1 3B	HR 1 32 111 0 4 4 1 5 5 0 0 0 0	RBI 19 85 43 5 5 3 3 8 6 6 6 5 5 0 0 5 5	745 8B 14 57 31 5 2 26 4 44	\$0 16 94 60 2 11 4 22 3 81 0	SB 4 1 1 0 0 0 0 0 0 0 11 0 0 0 0 0 0 0 0	GD 1
atting: (7th in A.L.) LAYER runansky ush astino evivd senraich ngle eeto aetti agine art atcher	XVE 273 254 444 2550 265 265 260 2000 172 302	4.66 95 155 113 33 12 109 16 162 2 2 13 152	162 1984 260 567 311 27 48 32 391 52 588 1 29 576	R 366 55 0 61	NS ST/ 71 144 69 12 12 7 104 13 154 0 5	**************************************	2B 9 21 17 1 2 1 20 1 20 0 35	1437.1 3B	HR 1 32 11 0 0 4 1 5 5 0 0 5 5	RBI 19 85 43 3 5 5 6 6 65 0	745 BB 14 57 31 5 7 2 26 4 44 0 1 37	\$0 16 94 60 2 2 11 4 22 3 81 0 2	SB 4 4 1 0 0 0 2 2 0 0 11 0 0 0 11 0 0 0 0 0 0	GD
Latting: (7th in A.L.) LAYER rown runansky ush astino astino sericle figele geld aetti agne art atcher robek	### AVE ### AV	4.66 6 95 155 113 8 8 33 12 109 16 162 2 13 152 149 108	162 1984 AB 260 567 311 27 48 322 588 1 1 29 576 5596 298	R 36 75 46 55 11 56 6 6 55 0 0 0 61 80 28	H 71 144 69 12 7 104 13 154 0 5 174 60	**TB	2B 9 21 17 1 2 1 20 1 20 29	1437.1 3B	HR 1 32 11 0 0 4 1 5 5 0 0 0 5 5 27 0 0	RBI 19 85 43 3 3 3 6 65 0 5 5 69 107 19	745 88 14 57 31 5 2 26 44 40 0 11 37 65 15	\$0 16 94 60 2 2 11 4 22 3 8 1 0 2 2 3 4 3 4 3 4 3 4 3 4 3 4 3 4 3 4 3 3 4 3	SB 4 4 1 0 0 2 0 0 0 11 0 0 0 1 0 0 0 0 0 0 0	GD
Latting: (7th in A.L.) LAYER romansky ush senreich ngle sede setti agtin etti	XV6 2213 224 224 229 266 250 262 200 172 302 311 201 206	4.66 6 95 155 113 8 33 12 109 16 162 2 135 152 149 108 87	162 1984 260 567 311 27 48 32 391 52 588 1 299 576 559 298 262	R 36 75 46 5 5 1 56 6 50 0 61 80 28 31	H 71 144 69 12 7 104 13 154 0 5 174 174 60 54	TB 89 261 121 17 8 17 206 0 5 234 292 73 102	2B 9 21 17 1 20 1 29 0 35 31 11 16	1437.1 3B	HR 1	RBI 19. 85. 43. 5. 3. 6. 65. 0. 0. 107. 19. 35.	745 BB 14. 57 31. 5. 7. 2. 26 4. 44 0. 1. 37 65 15 18	\$0 16 94 60 2 11 4 4 22 3 81 0 2 2 34 87 34	SB 4 4 1 0 0 0 0 0 0 0 0 0 0 0 0 0 0 0 0 0	GD
atting: (7th in A.L.) LAYER rown runansky ush astino astino senreich ngige ede aser aster	### AVE ### AV	4.66 6 95 155 113 8 8 33 12 109 16 162 2 13 152 149 108	162 1984 260 567 311 27 48 32 391 52 58 1 29 576 559 298 268 269 27 48 147	R 36. 75. 46. 5. 5. 1. 56. 6. 55. 0. 0. 61. 80. 28. 31. 18	NS ST/ H 71 144 69 12 12 7 104 13 154 60 51 174 60 54 35	TB 89 261 121 13 13 138 138 17 206 0 5 234 292 73 102 45	2B 9 21 17 1 20 20 29 0 35 31	1437.1 3B	HR 1 32 11 0 0 4 1 5 5 0 0 0 5 5 27 0 0	RBI 19 85 43 3 3 3 6 65 0 5 5 69 107 19	745 88 14 57 31 5 2 26 44 40 0 11 37 65 15	\$0 16 94 60 2 11 4 222 3 81 0 2 2 3 34 87 34 87	SB 4 4 1 0 0 2 0 0 0 11 0 0 0 1 0 0 0 0 0 0 0	GD
Latting: (7th in A.L.) LAYER rown runansky ush astino syud ssenreich ngrie seede add add add add add add add add add	XVE 273 273 254 444 250 219 266 250 200 200 219 200 200 219 200 200 200 200 200 200 200 200 200 20	4.66 95 155 113 8 33 12 109 16 162 2 2 2 13 159 108 8 8 159 149 108 8 149 149 149 149 149 149 149 149	1984 AB 260 567 311 27 48 32 52 58 1 29 576 559 29 29 29 29 29 29 21 21 21 21 21 22 23 24 25 27 27 27 27 27 27 27 27 27 27	R 36. 75. 46. 55. 5. 6. 66. 555. 0. 661. 880. 28. 31. 18. 63. 1	NS ST/ H 71 144 69 12 12 7 104 13 154 154 174 60 35 165 3	TB 89 261 121 13 17 78 89 138 17 206 234 292 73 102 45 187 4	2B 9 21 17 1 20 1 29 0 35 31 11 16	1437.1 3B	#R 1 32 11 0 4 4 5 0 0 5 27 0 0 0 0 0 0 0 0 0 0 0 0	RBI 19 85 43 3 5 6 65 0 0 107 19 19 107	745 BB 14 57 31 7 2 2 6 4 44 0 0 1 37 65 15 15 6 6	\$0 16 94 60 2 111 4 22 3 81 0 0 2 34 87, 87, 87, 9 9	SB 4 4 4 1 1 0 0 0 0 0 1 1 0 0 0 0 1 1 4 0 0 0 0	6D 1 1 1 1 1 1 1 1 1 1 1 1 1 1 1 1 1 1 1
atting: (7th in A.L.) LAYER over the control of the	273 273 254 444 2250 266 250 262 200 1,172 302 301 201 201 208 228 208 209 309 309 309 309 309 309 309 309 309 3	4.66 95 155 133 8 333 12 109 166 162 23 149 108 87 59 128 144 18	162 1984 260 567 311 27 48 32 391 52 58 1 58 29 576 559 298 262 247 257 38 27 39 39 39 39 39 39 39 39 39 39	R 36 75 5 5 5 1 56 6 6 6 5 5 0 0 0 0 28 8 31 31 8 63 1 1 3	NS ST/ 71 144 69 12 12 7 104 13 154 0 0 5 174 174 60 54 35 166	TB 89 261 121 13 17 8 88 17 206 5 234 292 73 102 45 187	2B 9 21 17 1 2 2 1 29 0 0 35 31 11 16 8 12 13 13 14 15 16 16 16 16 16 16 16 16 16 16	1437.1 3B	HR 132 111 0 0 1 1 1 5 5 0 0 0 0 0 0 0 0 0 0 0	RBI 19 85 3 3 38 6 6 6 5 6 6 9 107 19 35 3 3 3 3 3 3 3 3 3 3 3 3 3 3 3 3 3 3	745 88 14 57 31 31 2 26 44 0 1 37 65 15 18 6 16 4 2	\$0 16 94 60 2 11 4 22 3 3 81 0 2 2 2 3 3 4 7 8 7 8 7 8 9 8 9 9 8 9 9 8 9 9 9 9 9 9	SB 4 4 1 1 0 0 0 0 0 0 1 1 4 0 0 0 0 0 0 0	GD
Latting: (7th in A.L.) LAYER rown runansky ush astino astino avid senreich ngle aedo aetti agrie art atcher rbek menez audner eieier uuckett utnam eed eed	273 273 254 222 244 239 219 266 250 262 200 1172 301 201 201 201 203 312 201 201 203 312 201 201 203 312 201 203 203 203 204 205 205 205 207 206 207 207 207 208 208 209 209 209 209 209 209 209 209 209 209	4.66 6 95 155 153 133 12 109 166 162 2 13 152 149 108 108 108 108 108 108 108 10	162 260 260 567 311 27 48 32 391 522 588 1 29 576 559 298 262 147 557 38 21 33 3568	R 36 36 36 37 35 36 36 36 36 36 36 36 36 36 36 36 36 36	NS ST/ 71 144 69 12 12 17 104 13 154 0 0 5 174 60 54 174 60 54 174 60 54 174 60 54 174 60 54 174 60 60 60 60 60 60 60 60 60 60	**TB**********************************	28 9 21 17 17 22 1 1 220 0 0 35 31 1 16 8 8 2 1 1 3 3 0 0 3 3 0 3 0 3 0 0 0 0 0 0 0 0	1437.1 3B	HR 1 32 111 0 0 0 0 0 0 0 0 0 0 144	RBI 19 85. 43. 3. 5. 3. 86. 66. 65. 0. 5. 69. 107. 19. 19. 13. 31. 41. 41. 41. 41. 41. 41. 41. 41. 41. 4	745 BB 14 57 31 52 64 44 44 65 16 16 16 16 16 16 16 16 16 16 17 18 18 18 18 18 18 18 18 18 18 18 18 18	\$0 16 94 60 2 111 1 222 3 3 8 1 1 0 2 2 2 3 3 4 8 7 3 4 8 7 8 9 9 9 9 9 9 9 9 9 9 9 9 9 9 9 9 9	SB 4 4 4 1 1 0 0 0 0 0 1 1 0 0 0 0 1 1 4 0 0 0 0	GD 1 1 1 1 1 1 1 1 1 1 1 1 1 1 1 1 1 1 1
atting: (7th in A.L.) LAYER OWN OWN TUNIANSKY USS USS SENTERICH RIP SENTERICH S	### AVE ### AV	4.66 95 155 113 8 33 12 109 16 16 2 2 13 152 149 108 87 59 128 144 14 18 18 18 18 18 18 18 18 18 18 18 18 18	162 1984 AB 260 567 311 27 48 32 391 52 58 8 8 197 298 298 298 298 298 298 298 298	R 366 5 55 5 6 6 6 6 3 3 1 1 8 6 3 2 2 7 6 6 2 2 5 2 5 2 5	NS ST/ 71 144 69 12 7 104 13 154 0 5 174 174 60 54 35 165 3 3 3 7 149 174 174 174 174 175 176 177 177 177 177 177 177 177	TB 89 261 121 13 13 17 7 8 8138 138 138 206 0 0 5 234 292 73 102 45 187 4 6 7 27 288	28 9 9 21 17 17 17 17 17 17 17 17 17 17 17 17 17	38 38 0 1 0 0 0 1 0 0 0 5 3 1 0 0 0 0 0 0 0 0 0 0 0 0 0 0 0 0 0 0	#R 1 32 111 0 0 1 0 1 1 1 1 1 1 1 1 1 1 1 1 1	RBI 19 8 85 43 3 3 88 6 6 65 5 69 107 119 35 3 4 4 1 1 6 61 61 23 23 23 23	745 BB 14 14 57 7 2 26 4 4 4 4 0 0 15 15 16 16 16 16 16 16 16 16 16 16	\$0 16 94 60 2 2 11 14 22 3 81 0 0 2 3 3 81 0 2 3 4 7 8 9 8 1 0 0 0 0 0 0 0 0 0 0 0 0 0 0 0 0 0 0	\$\begin{array}{cccccccccccccccccccccccccccccccccccc	GD 1
Fatting: (7th in A.L.) LAYER TOWN TURNANSY USS SINGLE SENTICH	273 273 254 222 244 239 219 266 250 262 200 1172 301 201 201 201 203 312 201 201 203 312 201 201 203 312 201 203 203 203 204 205 205 205 207 206 207 207 207 208 208 209 209 209 209 209 209 209 209 209 209	4.66 6 95 155 153 133 12 109 166 162 2 13 152 149 108 108 108 108 108 108 108 10	162 260 260 567 311 27 48 32 391 522 588 1 29 576 559 298 262 147 557 38 21 33 3568	R 36 36 36 37 35 36 36 36 36 36 36 36 36 36 36 36 36 36	NS ST/ 71 144 69 12 12 17 104 13 154 0 0 5 174 60 54 174 60 54 174 60 54 174 60 54 174 60 54 174 60 60 60 60 60 60 60 60 60 60	**TB**********************************	28 9 21 17 17 22 1 1 220 0 0 35 31 1 16 8 8 2 1 1 3 3 0 0 3 3 0 3 0 3 0 0 0 0 0 0 0 0	1437.1 3B	HR 1 32 111 0 0 0 0 0 0 0 0 0 0 144	RBI 19 85. 43. 3. 5. 3. 86. 66. 65. 0. 5. 69. 107. 19. 19. 13. 31. 41. 41. 41. 41. 41. 41. 41. 41. 41. 4	745 BB 14 57 31 52 64 44 44 65 16 16 16 16 16 16 16 16 16 16 17 18 18 18 18 18 18 18 18 18 18 18 18 18	\$0 16 94 60 2 111 1 222 3 3 8 1 1 0 2 2 2 3 3 4 8 7 3 4 8 7 8 9 9 9 9 9 9 9 9 9 9 9 9 9 9 9 9 9	SB 4 4 1 1 0 0 0 0 0 0 1 1 4 0 0 0 0 0 0 0	GD 1 1 1 1 1 1 1 1 1 1 1 1 1 1 1 1 1 1 1
atting: (7th in A.L.) LAYER TOWN TUNIANSY USH astino asti	### AVE ### AV	4.66 9.5 155 155 113 8 8 33 12 2 166 162 2 13 18 108 108 12 149 12 149 18 18 12 15 17 88 162	162 AB 260 567 511 27 48 391 582 48 19 576 576 576 578 298 208 2147 557 578 213 33 568 217 5562	R R 366 75 46 5 5 5 5 6 6 6 6 6 6 13 3 3 1 1 3 2 6 76 6 6 6 6 75 76 76 76 76 76 76 76 76 76 76 76 76 76	NS ST/ H 71 144 69 12 12 12 12 7 104 13 154 0 0 174 174 35 165 4 35 163 37 144 144 154 169 174 174 174 174 174 174 174 174	TB 89 92 261 121 13 138 137 206 0 5 234 299 45 15 6 6 7 7 227 227 45 88 82 2140	28 9 21 17 1 1 2 2 2 1 1 2 2 9 0 0 0 0 35 5 31 1 1 1 1 6 6 8 2 2 2 1 3 3 0 0 1 1 259	38 33 3 0 0 1 1 0 0 0 0 0 0 0 0 0 0 0 0 0	HR	RBI 19 85 43 3 3 3 8 65 65 69 107 35 31 4 4 1 1 6 6 1 6 6 5 6 6 6 6 6 6 6 6 6 6 6 6	745 888 14, 57, 31 5 7 7 2 26 4 44 0 0 1 1 15 15 18 6 6 6 6 6 6 4 4 4 437	\$0 16 60 2 2 2 11 4 4 8 8 3 4 8 8 7 9 9 9 9 9 9 9 9 9 9 9 9 9 9 9 9 9	\$\frac{58}{4} \\ 4 \\ 1 \\ 0 \\ 0 \\ 0 \\ 0 \\ 0 \\ 0 \\ 0	GD 1
LAYER LAYER TUPING TO THE INC. LAYER TUPING TO THE INC. LAYER LAYER LAYER TOWN LAYER	## AVE ##	4.66 6 95 155 155 113 8 8 109 166 162 2 13 159 149 108 88 162 ERA 3.44	162 198	R 366 5 55 5 6 6 6 6 3 3 1 1 8 6 3 2 2 7 6 6 2 2 5 2 5 2 5	NS ST/ 71 144 69 12 7 104 13 154 0 5 174 174 60 54 35 165 3 3 3 7 149 174 174 174 174 175 176 177 177 177 177 177 177 177	TB 89 261 121 13 13 17 7 8 8138 138 138 206 0 0 5 234 292 73 102 45 187 4 6 7 27 288	28 9 9 21 17 17 17 17 17 17 17 17 17 17 17 17 17	38 3 3 3 0 0 0 0 0 0 0 0 0 0 0 0 0 0 0 0	HR 1 2 32 32 32 32 32 32 32 32 32 32 32 32 3	RBI 19 19 85 43 43 85 66 65 69 107 19 13 31 1 1 6 6 23 856 R	745 BBB 14 57 31 31 52 26 44 44 41 37 37 65 15 16 66 44 437	\$0 16 6 99 4 60 60 60 60 60 60 60 60 60 60 60 60 60	SB 4 4 4 1 1 0 0 0 0 0 1 1 1 0 0 0 0 0 0 1 1 1 1 1 3 3 3 5 5 5 5 5 5 5 5 5 5 5 5	GD 1 1 1 1 1 1 1 1 1 1 1 1 1 1 1 1 1 1 1
LAYER LAYER TUPING TO THE INC. LAYER TUPING TO THE INC. LAYER LAYE	### AVE 273 254 222 444 226 250 256 256 256 250 302 301 206 228 228 228 229 444 225 231 201 206 228 228 228 228 228 228 228	4.66 6 95 155 113 8 33 12 109 166 162 2 2 13 152 149 108 87 159 128 14 18 12 157 88 162 ERA 3.44 1.78	182	R 36 36 35 35 36 36 36 36 36 36 36 36 36 36 36 36 36	NS ST// H 144 149 12 12 12 12 12 13 154 154 174 174 174 174 175 165 3 3 174 149 149 148 147 147 168	TB 89 9261 121 13 15 16 16 16 16 16 16 16 16 16 16 16 16 16	2B 9 9 1 17 2 1 1 2 2 1 1 2 2 1 1 1 1 1 1 1 1	38 3 3 3 0 1 1 0 0 0 0 1 1 1 1 1 1 1 1 1 1	HR 1 2 32 32 32 32 32 32 32 32 32 32 32 32 3	RBI 19 85 5 6 6 6 6 6 9 107 19 35 6 6 6 6 6 6 6 6 7 10 7 19 35 6 6 6 6 6 6 6 6 6 6 6 6 6 6 6 6 6 6	745 BBB 14 57 7 2 2 2 6 6 1 1 3 3 3 6 6 6 6 6 6 6 6 6 6 6 6 6	\$0 16 6 99 4 60 60 60 60 60 60 60 60 60 60 60 60 60	SB 4 4 4 1 1 0 0 0 0 1 1 1 0 0 0 0 0 1 1 1 1	GD 1 1 1 1 1 1 1 1 1 1 1 1 1 1 1 1 1 1 1
LAYER LAYER TOWN TUNIANSAY USA SENTECH SENT	### AVE ### AV	4.66 6 95 155 113 33 33 109 162 2 13 152 149 108 87 159 128 14 18 18 162 ERA 3.44 1.78 8.53	162 198 AB	R 36 36 35 35 36 36 36 36 36 36 36 36 36 36 36 36 36	NS ST/ H 71 144 169 12 7 7 194 13 15 15 15 15 16 17 17 17 17 17 17 17 17 17 17	TB 89 9261 121 13 15 16 16 16 16 16 16 16 16 16 16 16 16 16	28 99 21 17 17 1 1 2 2 1 1 2 2 1 1 2 2 1 1 2 2 1 1 2 2 1 1 2 2 1 1 2 2 1 1 2 2 1	38 38 3 3 0 0 1 1 1 1 1 1 1 1 1 1 1 1 1 1 1 1	HR 1 2 32 32 32 32 32 32 32 32 32 32 32 32 3	RBI 19 43 43 3 3 5 5 6 6 6 5 6 5 6 6 9 107 1 1 1 1 1 1 6 6 1 2 2 6 3 6 6 6 6 6 6 6 6 6 6 6 6 6 6 6 6	745 BBB 14 57 7 2 2 2 2 6 4 4 4 4 3 1 5 6 6 6 6 6 6 6 4 4 7 7 8 6 6 6 6 6 6 6 6 6 6 6 6 6 6 6 6 6	\$0 16 94 60 60 2 2 11 4 2 22 2 3 3 8 8 7 3 4 8 7 3 4 8 7 7 7 7 7 7 7 7 7 7 7 7 7 7 7 7 7 7	SB 4 4 4 1 0 0 0 2 0 0 11 1 0 0 0 11 1 0 3 3 8 8 8 8 8 8 8 8 8 8 8 8 8 8 8 8 8	GD 1 1 1 1 1 1 1 1 1 1 1 1 3 1 3 8 8 8 8 8
atting: (7th in A.L.) LAYER TOWN TURINASY USS ASSENCE SENTECH SE	### AVG 273 273 254 272 273 275 27	4.66 6 95 155 113 33 33 109 16 162 2 13 152 149 108 87 159 128 18 18 162 ERA 3.44 1.78 8.53 4.55 4.10	162 198 AB	R 36 36 36 36 36 36 36 36 36 36 36 36 36	NS ST/ H 71 144 142 12 7 7 19 19 15 15 15 15 16 17 17 17 17 17 17 17 17 17 17	TB 88 89 266 1 1 2 1 1 1 2 2 2 2 2 2 2 2 2 2 2 2	28 28 21 17 1 1 2 20 20 29 29 1 1	38 38 3 3 3 3 3 3 3 3 3 3 3 3 3 3 3 3 3	HR 1 2 32 32 11 1 559 1 1 1 1 1 1 1 1 1 1 1 1 1 1 1	RBI 19 2 3 8 8 6 6 5 6 6 9 10 7 19 3 3 1 3 3 3 8 6 6 6 5 6 6 9 7 6 6 6 9 7 6 6 6 9 7 6 6 6 9 7 6 6 6 9 7 6 6 6 9 7 6 6 6 9 7 7 6 6 6 9 9 8 9 8 7 7 6 6 6 4 4 4 6 6 6 6 6 6 6 6 6 6 6 6	745 888 14, 57, 51, 51, 52, 22, 26, 44, 00, 11, 33, 66, 15, 18, 66, 18, 18, 18, 18, 18, 18, 18, 18, 18, 18	\$0 16 94 66 60 2 2 11 4 2 22 2 3 3 8 8 1 8 3 4 9 3 4 8 7 2 2 2 2 2 3 3 3 8 6 7 8 7 8 7 8 7 8 7 8 7 8 7 8 7 8 7 8	SB 4 4 4 4 1 1 0 0 0 0 0 0 0 0 0 0 0 0 0 0	GD GD 1 1 1 1 1 1 1 1 1 1 1 1 1 1 1 1 1
atting: (7th in A.L.) LAYER rown runansky ush astino astino astino astino gie senreich gie senreich gie seto aetti atcher robe wenez uudner eleier uukett duham eed eed sashigton TTALS itching: (4th in A.L.) LAYER ucketr uskett sashigton under eeleier suchetr sashigton under eeleier suchetr sashigton under eeleier suchetr sashigton under eeleier suchetr sashigton under eeleier suchetr sashigton under eeleier suchetr sashigton under eeleier suchetr sashigton under eeleier suchetr sashigton under eeleier suchetr sashigton under eeleier suchetr sashigton under eeleier suchetr sashigton under eeleier suchetr sashigton under eeleier suchetr sashigton under eeleier suchetr sashigton under eeleier suchetr sashigton under eeleier sashigton under	### L 13 13 11 2 1 1 0 7 11 6 4 3 3	4.66 6 95 155 113 8 33 12 109 16 162 2 2 149 108 87 128 148 128 148 128 148 148 148 148 159 159 159 159 159 159 159 159 159 159	162 198 AB	R 8 36 6 75 46 5 5 5 5 6 6 6 6 80 0 0 6 6 1 1 8 2 8 8 3 1 1 8 2 2 5 6 6 73 3 4 4 2 2 0 0 7 7 15	NS ST/ H 144 144 169 12 7 104 154 154 174 174 174 174 174 174 185 185 185 186 1473	TB 89 261 121 13 14 15 16 16 16 16 16 16 16 16 16 16 16 16 16	28 9 9 9 9 1 17 17 17 12 12 12 12 12 12 12 12 12 12 12 12 12	38 38 3 3 0 0 1 1 0 0 0 0 0 0 0 0 0 0 0 0 0 0	HR 1 32 32 32 32 32 32 32	RBI 19 19 19 19 19 19 19 19 19 19 19 19 19	745 888 14, 57, 51, 51, 52, 22, 26, 44, 00, 11, 33, 66, 15, 18, 66, 18, 18, 18, 18, 18, 18, 18, 18, 18, 18	\$0 16 94 16 99 17 16 16 16 16 16 16 16 16 16 16 16 16 16	SB 4 4 4 4 1 1 0 0 0 0 0 0 0 0 0 0 0 0 0 0	GD GD 1 1 1 1 1 1 1 1 1 1 1 1 1 1 1 1 1
atting: (7th in A.L.) LAYER rown runansky ush astino astino astino astino ged senreich ngle senreich ged senreich ged setti atcher atcher uckett uthatm eed eed peier suffice sashington TTALS itching: (4th in A.L.) LAYER utcher astilio umstock avis son odge sander Connor	### AVG 273 273 254 272 273 275 27	4.66 6 95 155 113 8 33 12 109 16 162 2 2 149 108 87 128 149 128 148 127 157 88 162 149 149 149 149 157 157 157 157 157 157 157 157 157 157	162 198 AB	R 36 36 36 36 36 36 36 36 36 36 36 36 36	NS ST/ 11 144 144 169 12 12 7 104 154 154 174 174 174 174 174 185 185 185 185 185 185 185 185	TB 89 261 121 13 15 16 16 16 16 16 16 16 16 16 16 16 16 16	28 9 9 9 1 1 1 2 2 1 2 2 1 2 2 1 2 2 2 2 2	38 38 3 3 0 0 1 1 0 0 0 0 0 0 0 0 0 0 0 0 0 0	HR 1 32 32 32 32 32 32 32	RBI 19 19 25 25 25 25 25 25 25 25 25 25 25 25 25	745 888 14 14 55 51 31 16 55 52 26 44 00 17 37 65 15 18 6 6 6 4 4 437 ER 86 6 4 4 5 6 6 6 4 6 7 6 6 6 6 6 6 6 6 6 6 6 6 6 6	\$0 16.944 60.60 2 2.111 11.133 8 81 8 7 3 3 4 87 7 7 3 3 1 12.2 2 2 1 11.135 1 12.135 1 12.135 1 12.135 1 13.135 1 14.135 1 14.13	\$8 4 4 4 4 1 0 0 0 0 0 0 0 0 0 0 0 0 0 0 0	6D 6D 1 1 1 1 1 1 1 1 1 1 1 1 1 1 1 1 1
atting: (7th in A.L.) LAYER own unansky ush sstino sstino service gele edo edo edo edo edo edo edo edo edo ed	### AVE 273 254 222 444 225 250 219 266 250 260 2	4.66 6 95 155 113 3 3 12 109 166 162 13 152 149 108 87 149 108 87 17 88 162 ERA 3,44 1,77 8,53 4,55 4,10 4,77 3,49 1,93 3,55 3,55	162 198 AB	TWI R 366 55 55 56 66 55 56 66 67 31 18 68 68 67 31 18 68 67 31 18 67 67 67 67 67 67 67 6	NS ST/ H 71 144 144 169 12 12 7 7 194 13 15 15 15 174 174 174 174 174 174 174 174 174 174	TB 89 261 121 13 15 16 16 16 16 16 16 16 16 16 16 16 16 16	2B 9 9 21 1 1 2 20 1 2 20 1 2 20 1 2 20 1 2 20 1 2 20 1 2 20 2 2 2 2	38 38 3 3 3 3 3 3 3 3 3 3 3 3 3 3 3 3 3	HR 1 2 2 2 2 2 2 2 2 2	RBI 19 19 25 25 25 25 25 25 25 25 25 25 25 25 25	745 888 14 14 55 51 31 15 52 26 44 00 17 37 65 15 16 44 437 ER 86 6 44 22 2 1 1 5 5 4 4 1 1 1 1 1 1 1 1 1 1 1 1 1 1	\$0 16.944 60.60 2 2.111 11.133 8 81 8 7 3 3 4 87 7 7 3 3 1 12.2 2 2 1 11.135 1 12.135 1 12.135 1 12.135 1 13.135 1 14.135 1 14.13	SB 4 4 4 1 0 0 0 0 0 0 1 11 1 0 0 0 1 1 1 1	6D 6D 1 1 1 1 1 1 1 1 1 1 1 1 1 1 1 1 1
atting: (7th in A.L.) LAYER OWN TOWN TOWN TOWN TOWN SET TOWN SET TOWN TOWN	### AVE ###	4.66 6 95 155 113 8 33 12 109 16 162 2 2 149 108 87 198 108 87 198 128 148 128 148 148 148 148 159 157 88 162 149 148 148 148 159 157 157 157 157 157 157 157 157 157 157	182	R R 356 5 5 5 5 5 5 5 5 5 5 5 5 5 5 5 5 5 5	NS ST/ H 71 144 144 169 12 12 7 7 194 13 15 15 15 174 174 174 174 174 174 174 174 174 174	TB 89 99 266 112 137 145 145 145 145 145 145 145 145 145 145	28 9 21 1 1 2 2 1 1 2 2 0 1 1 2 2 9 2 1 1 1 2 2 0 1 2 1 2 2 1 1 2 2 9 2 2 2 1 1 1 2 2 9 2 2 2 1 1 1 2 2 5 9 2 2 2 2 2 2 2 2 2 2 2 2 2 2 2 2 2 2 2 2	38 38 3 3 3 3 3 3 3 4 5 5 5 5 5 5 5 5 5 5 5 5	HR	RBI 19. 19. 19. 19. 19. 19. 19. 19. 19. 19.	745 888 144 145 57 57 57 22 26 44 0 1 33 65 66 66 67 42 23 34 437	\$0 16.944 60.60 2 2.111 11.133 8 81 8 7 3 3 4 87 7 7 3 3 1 12.2 2 2 1 11.135 1 12.135 1 12.135 1 12.135 1 13.135 1 14.135 1 14.13	SB 4 4 4 4 1 1 0 0 0 0 0 0 1 1 1 1 1 1 1 1	6D 11 1 1 1 1 1 1 1 1 1 1 1 1 1 1 1 1 1
atting: (7th in A.L.) LAVER rown runansky ush astino astino astino astino ged senreich ngde, ged ded ded ded ded ded ded ded ded ded	### AVE ###	4.66 6 95 155 113 8 33 12 109 16 162 2 2 149 108 87 198 108 87 198 128 148 128 148 148 148 148 159 157 88 162 149 148 148 148 159 157 157 157 157 157 157 157 157 157 157	162 198 AB	R 8 356 55 55 0 0 0 0 0 0 0 0 0 0 0 0 0 0 0 0	NS ST/ H 144 144 144 154 154 154 154 174 174 174 174 174 174 185 185 187 187 187 187 187 187 187 187 187 187	TB 88 89 266 1 12 1 17 8 18 138 1 17 17 17 18 138 1 17 17 18 138 1 17 17 18 138 1 17 18 18 18 18 18 18 18 18 18 18 18 18 18	28 9 9 21 1 7 1 7 1 1 7 2 1 1 2 1 2 1 2 1 2 1	38 38 3 3 3 3 3 3 3 3 3 3 3 3 3 3 3 3 3	HR 1 2 2 2 2 2 2 2 2 2	RBI 19 9 8 5 5 5 6 6 9 9 8 7 7 6 6 4 4 4 5 5 6 5 9 9 8 2 2 3 1 1 1 9 7 5 5 113	745 888 14 14 55 7 7 2 2 66 4 44 44 37 665 15 16 66 4 4 43 7 665 66 42 2 1 1 1 1 1 1 1 1 1 1 1 1 1 1 1 1 1	\$0 16 6 94 8 18 18 12 2 11 11 14 14 13 3 15 5 55 5 28	SB 4 4 4 1 0 0 0 0 0 0 11 1 0 0 0 0 1 1 3 39 8B 8B 8B 8B 8B 8B 8B 8B 8B 8B 8B 8B 8B	GD 1 1 1 1 1 1 1 1 1 1 1 1 1 1 1 1 1 1 1
LAYER LAYER TUPING	### A Table 1	4.66 6 95 155 113 3 33 12 108 16 162 13 152 108 149 108 17 18 18 12 157 18 16 162 17 18 18 19 19 19 19 19 19 19 19 19 19 19 19 19	162 1984 AB	R 8 36 5 5 5 5 5 6 73 8 6 8 6 8 3 4 4 2 5 5 6 73 1 5 5 6 73 1 5 5 6 73 1 5 6 73 1 5 75 7 7 7 7 7 7 7 7 7 7 7 7 7 7 7 7	NS ST// 1144 144 169 12 12 12 12 12 12 12 13 154 154 154 174 174 174 165 53 3 3 174 174 174 174 66 8 8 1473	TB 89 266 122 13 15 16 18 18 18 18 18 18 18 18 18 18 18 18 18	28 9 9 21 1 7 2 9 1 1 1 1 2 1 2 1 2 1 2 1 2 1 2 1 2 1	38 38 38 39 39 39 39 39 39 39 39 39 39 39 39 39	HR 1 3 3 3 3 3 3 3 3 3	RBI 19	745 888 14 14 55 57 72 26 26 16 17 30 11 17 37 37 44 44 44 44 44 44 44 44 44 44 45 46 47 48 86 86 86 86 86 87 87 88 86 87 88 88 88 88 88 88 88 88 88 88 88 88	\$0 16 94 16 94 17 18 18 18 18 18 18 18 18 18 18 18 18 18	SB 4 4 4 1 0 0 0 0 0 1 1 1 1 1 3 3 8 8 8 8 8 8 8 8 8 8 8 8 8	6D 1 1 1 1 1 1 1 1 1 1 1 1 1 1 1 1 1 1 1
Latting: (7th in A.L.) LAVER rown runansky ussh asstino asstino service servic	### AVE 273 273 254 222 444 250 219 266 250 300 300 302 311 201 206 238 296 307 313 111 2	4.66 9.5 155 155 113 8 8 33 109 166 162 2 13 159 149 108 18 18 12 157 18 18 162 ERA 4 1,78 8 162 ERA 4,77 3,49 1,93 3,52 4,47 3,68 3,21 3,72 4,55	162 1984 AB	R 8 356 55 5 5 0 0 0 6 1 1 1 1 2 2 5 6 7 3 4 4 2 2 0 0 0 0 1 5 5 6 0 0 0 0 0 0 0 0 0 0 0 0 0 0 0 0 0	NS ST/ H 144 144 144 154 154 154 154 174 174 174 174 174 174 174 174 174 17	TB 89 99 266 121 13 13 13 13 13 13 13 13 13 13 13 13 13	28 9 9 21 1 7 1 7 1 1 7 2 1 1 2 1 2 1 2 1 2 1	38 38 3 3 0 0 1 1 0 0 0 0 0 0 0 0 0 0 0 0 0 0	HR 1 32 32 31 33 32 34 35 36 36 36 36 36 36 36	RBI 19	745 888 14 14 55 57 72 26 26 16 17 30 11 17 37 37 44 44 44 44 44 44 44 44 44 44 45 46 47 48 86 86 86 86 86 87 87 88 86 87 88 88 88 88 88 88 88 88 88 88 88 88	\$0 16 94 16 94 17 18 18 18 18 18 18 18 18 18 18 18 18 18	SB 4 4 4 1 0 0 0 0 0 0 11 1 0 0 0 0 1 1 339 8BB 8BB 8BB 8BB 8BB 8BB 4 41 41 54 41 54 41 54 773	6D 1 1 1 1 1 1 1 1 1 1 1 1 1 1 1 1 1 1 1
OTALS Satting: (7th in A.L.) LAVER Frown From From From From From From From From	### A Table 1	4.66 6 95 155 113 3 33 12 108 16 162 13 152 108 149 108 17 18 18 12 157 18 16 162 17 18 18 19 19 19 19 19 19 19 19 19 19 19 19 19	162 198 AB	R 8 36 5 5 5 5 5 6 73 8 6 8 6 8 3 4 4 2 5 5 6 73 1 5 5 6 73 1 5 5 6 73 1 5 6 73 1 5 75 7 7 7 7 7 7 7 7 7 7 7 7 7 7 7 7	NS ST// 1144 144 169 12 12 12 12 12 12 12 13 154 154 154 174 174 174 165 53 3 3 174 174 174 174 66 8 8 1473	TB 89 266 122 13 15 16 18 18 18 18 18 18 18 18 18 18 18 18 18	28 9 9 211 17 17 17 17 17 17 17 17 17 17 17 17 1	38 38 38 39 39 39 39 39 39 39 39 39 39 39 39 39	HR	RBI 19 9 8 5 5 5 6 6 9 9 8 7 7 6 6 4 4 4 5 5 6 5 9 9 8 2 2 3 1 1 1 9 7 5 5 113	745 888 14 14 57 77 22 26 44 44 43 65 15 15 16 44 43 76 65 44 43 76 65 66 42 66 42 66 66 68 68 68 69 99	\$0 16 6 94 8 18 18 12 2 11 11 14 14 13 3 15 5 55 5 28	SB 4 4 4 1 0 0 0 0 0 0 1 1 1 0 0 0 0 0 0 0	

atting: (6th in A.L.) AYER	AVG													
AYER unansky	AVG					0.00000000		ST RE				8411		
	242	G	AB	71	Н	TB	2B	3B	HR	RBI	BB	SO	SB	G
		157	567		137	254	28	4	27	90	71	86	5	
sh	.239	97 70	234 172	26 28	56 44	105 77	13	3	10	35 25	24	30	3	
gle	.263	32	57	40	15	17	8			25	21	<u>40</u>	2	
pinoza	.314	23	70		15 22 138	37								
iderburk etti	.246	160	560		120	229	31		20	13	5 37	12	12	
gne	.225	114	293	37	66	93	15	0	40	23	20	12 89 57	0 13 10	
gne icher	.282	116	444	46	125	162	28		4	49	16	22	10	
ichei iek	202	158	593	78	165	263	31		21	93	67	23 87		
ıdner	.238	72	164	16	39	65	5		7	19	12	45		
nbardozzi	.370	28	54	10	20	26				6	6	6	3	
indiduzzi	.260	71	104	15	20 27	36	6		······j···	8	18		j	
ckett	.288	161	691	80	199	266	29	13	4	74	41	12 87	21	
ed	.200	7	10	2	2	2	0	0	0	0		3	51	
as	.300	120	360		108	165	20	5	9	41	0 18	37	0	
alley	.258	129	388	51 57	100	156	20	0	12	45	60	65	0	
nhouse	.223	81	179		40		5	0	5		29	18	1	
ifel	.260	138	434	23 58	113	60 173	24	3	10	21 50	48	70	4	
shington	.274	70	135	24	37	- 54	6	4	1	14	8	15	5	
TALS	.264	162	5509	705	1453	2240	282	41	141	678	502	779	68	
tching: (11th in A.L.) Ayer	W L	ERA	G	GS	CG	SHO	SV	IP	Н	R	ER	HR	ВВ	
leven	8 5	3.00	14 6 5	14	9	1	0	114.0	101	45	38	9	26	
wn	0 0	6.89	6	0	0	0	0	15.2	21 20	13 13	12 12	12		
tţ	22	3.81	5	2	0	0	0	28.1	20	13			/	
cher	1114	4.98	34 57	33	8	2	0	207.2	239	125	115	24	43	
vis	26.	3.48	5/	0	0	0	25	64.2	55 56	28 27	25		35	
emia	4		39	0		0	2	61.2			26	/	21	
on ve	45.	3.67	40 13	6		0	2	95.2 19.0	93 28	42 16	39 13	13	30	
ve witter	23.	6.75	13			0	0	9.1	20	10	13		13	
		6.05				0	3	61.0	72			4	22	
ander tugal		5.55	35	1 4		o	3	24.1	24	43 16	41 15		22	
rom	u 12	4.99	20	26	6			160.2	164	95	89	3 28	14 59	
ithson	15 14	4.34	37	37	0	3	0	257.0	264	134	124	25	72	
2	18 14	4.09	35 6 29 37 36 35	36			0	250.2	262	136	114	26		
rdle	1 3	5.51	35	0	0	0		49.0	49	32	30	9	28	
	0 0	11.05	5	0	0	0		7.1	12	9	9	Α	2	
						ŏ	0	0.1						
itehouse	0 0	27.00	1 1 1		0									

rown	0 (6	89 6			0	0	15.2	21	13	12	1		
urtt	2 2		81 5				0	28.1	20	13 13	12			• • • • •
utcher	11 14		98 34	4			0	207.2	239	125	115	24	43	• • • •
itoner		44.	48 57	33	0			207.2	239	125	115	24	35	
ivis							25	64.2	55	28 27 42	25			
femia	4 4		79 39	0	0	0	2	61.2	56	21	26	/	21	
son	4 .		67 40	6	1	0	2	95.2	93	42	39 13 7	13	30	
owe	2 3		16 13 75 7	0	0	0	0	19.0	28	16	13	1	7	
awitter	0 (6.	75 7	2	0	0	0	9.1	7	7	7	2	13	
sander	0 2		05 35	1	0	0	3	61.0	72 24	43	41 15	3	22	
ortugal	· · · · · · · · · · · · · · · · · · ·	5	55 6	Δ	0	0	0	24.1	24	16	15	3	14	
chrom	9 12		99 29	26	6	0	0	160.2	164	95	89	28	59	
	15 14		34 37	37	8	3	0		264	134	124	20	78	• • • •
mithson		4	34 37					257.0	204	134	124	25 26	/0	
ola	18 14	4.	09 36	36		0	0	250.2	262	136	114		68	
ardle	1 3		51 35	0		0	1	49.0	49	32	30	9	28	
hitehouse	0 (11.	.05 5	0	0	0	1	7.1	12	9	9	4	2	
ett	0 (27.	00 1	1	0	0	- 0	0.1	1	1	1	0	2	
DTALS	77 85	4.	48 162	100	41	7	34	1426.1	1468	782	710	164	462	3
							840							ġ,
			198	6 TW	INS S	TATISTI	CS							
atting: (7th in A.L.) LAYER	AVE		a AB	R	н	ТВ	2B	3B	HR	RBI	ВВ	SO	SB	à
nderson			1 0	0	0	0	0	0	0	0	0	0	0	922
eane	913	01		20	20	54	6	0	3					
unaneky	.213 .256	80	7 593	20 69	39 152	251	28			15 75	11 53	54 98	2 12	
runansky		15/		09	102	231			23 7	/3		63	12	
JSN	.269	130		50		150	19			45	39	63		
avid	.200)	5 5	0	1	1	0	0	0	0	0	2	0	
avidson	.118		68	5	8	11	3	0	0	2	6	22	2	
spinoza	.214	37	7 42	4	9	10		0	0	1	1	10	0	
ntenot	.000) 1	1	0	0	0	1	0	0	0	0	1	0	
ietti	.287	157	7 596	91	171	309	34	······································	34	108	52	108	14	
igne	.250			63	118	188	22	6	12	54	30	108	12	
				03	118			p	12	34				
atcher	.278	115	317	40 85	88 147	116	13	3	3 29	32	19	26	2	
rbek	.267			85		263	27	1	29	91	71	81	2	
udner	.244	76		21	47	87	10	0	10	29	24	56	1	
mbardozzi	.227	156	453	53	103	157	20	5	8	33	52 0	76	3	
ttaro	099	11	21	0	2	2 365	0	0	0	0	0	8	0	100
ıckett	.328	161	680	119	223	365	37	6	31	96	34	99	20	
eed	.236			13	39	53	6			9	16	19		• • • •
alas	.233	0		28	60	99		·····	2	33	18	32		
alas	.233	91	258			99		4.		33				
anchez	.125		3 16	1	2	2	0	0	0	1	1	8	0	
nalley	.246	143	3 459	59	113	201	20	4	20	57	68	80	1	
ashington	.257	48	3 74	15	19	34	3	0	4	11	3	21	1	
oods	.321		3 28	5	9	16	1	0	2	8	3	5		
DTALS	.261			741	1446	2369	257	39	196	700	501	977	81	+
	20	102	. 3331	/41	1440	2303	231	33	130	700	301	311		
itching: (14th in A.L.) LAYER	w i		RA G	GS	CG	SHO	SV	IP	Н.	R	ER	HR	ВВ	
osto	1 2		85 17	1	0	0	1	20.1	43	25	20	1	. 14	
derson	3 6	5.	55 21	10		0	0	84.1	106	54 37	52 34	11	30	
herton	5 8		75 47	0		0	10	81.2	82	37	34	9	35	
yleven	17 14		01 36	36	16	3	0	271.2	262	134	121	50	58	
ırtt	0 (50 3	0		0	0	2.0 70.0				1	3	
itcher	0	6	30 16	10	1	0	0	70.0	7 82	7 50	7 49	11	3	
avis	2		08 36	0	ñ	0	2	38.2	55	42	39	7	29	
SON			68 4	0		0	2	6.1	12	4	4		2	• • • •
		·····		0			0	16.1	13	19	18			
			92 15			<u>V</u>	0	10.1	4/	19	10			
ntenot	Contract of the Contract of th		39 15	0	0	0	ь	26.2	23	13	13	2	16	
ntenot azier		3	98 21	17	3	0	1	124.1	128	60	55 25 13	18	47	
ntenot azier aton	4			0	0	0	. 1	58.1	57	29	25	7	16	
ntenot azier aton ckson	4 0	3.	86 28			0	0	16.0	24	14	13	1	6	
ntenot azier aton ckson	0 0	3.	31 7	2	0	U								
ntenot azier eaton ckson tham	4 0 0	3. 7.	31 7	2	0	U	2		54	28	22	4		
ontenot azier paton ockson stham sstore		3. 7. 4.	31 7 01 33	2 1	0 0		2	49.1	54 112	28	22	4	24	
ntenot azier aaton ckson tham store vrtugal	6 10	3. 7. 4. 0 4.	31 7 01 33 31 27	1 15	0 0 3	0	2	49.1 112.2	54 112	28 56	22 54	. 10	24 50	
ntenot azier azien ckson tham store vitugal nith	6 10 0 2	3. 7. 4. 1 4.	31 7 01 33 31 27 97 5	1 15 0			2 1 0	49.1 112.2 10.1	54 112 13	28 56 8	22 54 8	10 1	24 50 5	
ntenot azier azier azien ckson tham stslore urtugal nith	6 10 0 2 13 14	3. 7. 4. 1 4. 2 6.	31 7 01 33 31 27 97 5	1 15 0	0 0 3 0 8	0	2 1 0	49.1 112.2 10.1 198.0	54 112 13 234	28 56 8 8	22 54 8 105	10 1	24 50 5	
ntenot azier azien ckson tham store vitugal nith	6 10 0 2	3. 7. 4. 4. 2. 6. 4. 3. 4. 3. 4.	31 7 01 33 31 27 97 5	1 15		0	2 1 0 0 0	49.1 112.2 10.1	54 112 13	28 56 8	22 54 8	. 10	24 50	

		1987	TWINS S	TATISTICS							
atting: (10th in A.L.)	OF THE ST										
AYER aylor	.286	G AB 20 49	8 H 3 14	TB 15	2B 3B 1 0	HR 0	RBI 6	BB 5	SO 12	SB 0	G
ane unansky	.267 .259	12 15 155 532	1 4 83 138	6 260	2 0	32	1 85	0 74	6 104	0 11	
ish	.253	122 293	46 74	121	10 2	11	46	43	49	10	
ıtera ıvidson	.171 .267	51 111 102 150	7 19 32 40	27 49	5 0		12 14	<u>7</u>	16 26	0	
netti	.257	154 584	95 150	283	36 2	31	109	37	92	10	
igne adden	.265	137 437 121 438	68 116 69 109	188 158	28 7	10 8	40 38	25 38	84 72	6	
bek	.285	143 477	85 136	260	20 1	34	90	84	60	5	
rkin udner	.266 .191	85 233 113 288	23 62 30 55	89 112	11 2	4 16	28	25 23	31 80		
mbardozzi	.238	136 432	51 103	152	19 3	8	38	33	66	5	
wman eto		110 307 41 105	44 68 7 21	93 33	15 5	0	29 12	34 8	27 24	15 0	
ttaro	.333	14 12	6 4	4	0 0	0	0	1	0	1	
ckett las	.332	157 624 22 45	96 207 8 17	333 28	32 5 2 0	28	99 9	32 5	91	12	
nalley	.275	110 309	32 85	127	16 1	8	34	36	52	2	
TALS	.261	162 5441	786 1422	2338 2	58 35	196	733	523	898	113	101
tching: (10th in A.L.)											
AYER	W L	ERA G	GS CG	SHO S	/ IP	н	R	ER	HR	BB	
derson	1 0	10.95 4	2 0	0	12.1	20 81	15	15 40	3 10	10 30	
ierton renguer	7 5	4.54 59 3.94 47	0 0	0	2 79.1 4 112.0	81 100	46 51	40 49	10 10	30 47	1
tiger	i 0	5.40 3	1 0	0	8.1	- 11	5	5	2 46	0	
even Iton	15 12	4.01 37 6.70 9	378		0 267.0 0 43.0	249 54	132 35	119 32	46	101 23	
zier	5 5	4.98 54	0 0	0	2 81.1	77 37	49 18	45 17	9	51	
k .	0 1	6.65 12	0 0 18 0		23.0	37	18		4	11 45	
kro mann	1 0	6.26 19 8.44 6	0 0	0	5.1	115 3	76 5	67 5	11 0	7	
ugal	1 3	7.77 13	7 0	0	0 44.0	3 58	40	5 38	0 13	24	
ordon natzeder	8 3 1	4.48 63 6.39 30	1 0	0 3	1 80.1 0 43.2	70 64	41 37	40 31	14	28 18	
th	1 0	4.96 7	1 Ö	0	16.1	64 20	10	9	8 3 17	6	
ithson aker	4 7 8 10	5.94 21	20 0 26 1		0 109.0 0 154.1	126 150	76	72	17	38	
a a	17 10	4.37 31 2.90 36	36 7	1	251.2	230	79 91	75 81	24 29	59 66	
ALS	85 77	4.63 162	16	4 3	9 1427.1	1465	806	734	210	564	
AYER ker	.000	G AB	1 0	TB 0	2B 3B 0 0	HR 0	RBI 0	BB	SO 5	SB 0	G
unansky Hock	.184	14 49 16 17	3 5	13 5	0 0	1	6 3	/	<u>11</u>	<u>†</u>	
sh	.261	136 394	51 103	171	20 3	14	51	58	49	8	
ristensen vidson	.263 .217	23 38 100 106	5 10 22 23	14 33	7 0	0	5 10	3 10	5 20	0	
yer	.293	20 41	6 12	19	1 0	2	15	13	8	Ö	
etti gne	.301 .236	133 468 149 461	66 141 70 109	258 183	29 2 20 6	28 14	88 48	36 27	85 110	7 15	
dden	.269	141 576	91 155	232	32 6	11	62	46	74	28	
per	.295 .263	60 166	15 49 42 80	71 99	11 1	3	20	10	12	0	
		86 304	42 00					40			
	.312	143 510	75 159	265	16 0 31 0	1 25	20 21 76	40 67	47	10 0	
ek kin	.312 .267	143 510 149 505	75 159 56 135	265 193	31 0 30 2	1 25 8	76	67 68	47 54 55	0 3	
ek kin Idner	.312 .267 .251	149 505 117 375	56 135 38 94	265 193 153	31 0 30 2 18 1	1 25 8 13 3	76 70 54	67 68 36	47 54 55 89	0	
ek kin dher ibardozzi rry	.312 .267 .251 .209 .000	149 505 117 375 103 287	56 135 38 94 34 60 0 0	265 193 153 88	31 0 30 2 18 1 15 2 0 0	8 13	76 70 54 27 0	67 68 36 35 0	47 54 55	0 3 0 2 0	
ek kin dner blardozzi ITV ses	.312 .267 .251 .209 .000 .316	149 505 117 375 103 287 6 7 105 206	56 135 38 94 34 60 0 0 33 65	265 193 153 88 0	31 0 30 2 18 1 15 2	8 13 3	76 70 54 27 0 12	67 68 36 35 0	47 54 55 89 48 2 21	0 3 0 2	
ek kin dder nbardozzi vyy ses ses vman	312 267 251 209 000 316 223 067	149 505 117 375 103 287 6 7 105 206 105 260 24 60	56 135 38 94 34 60 0 0 33 65 35 58 1 4	265 193 153 88 0 87 65	31 0 30 2 18 1 15 2 0 0 10 3 7 0 0 0	8 13 3 0 2 0	76 70 54 27 0 12	67 68 36 35 0 15 29	47 54 55 89 48 2 21 34	0 3 0 2 0 11 12	
ek kin idner obardozzi vry eses vrnan to kett	312 267 251 209 000 316 223 067 356	149 505 117 375 103 287 6 7 105 206 105 260 24 60 158 657	56 135 38 94 34 60 0 0 33 65 35 58	265 193 153 88 0 87 65	31 0 30 2 18 1 15 2 0 0 10 3 7 0	8 13 3 0 2 0	76 70 54 27 0	67 68 36 35 0	47 54 55 89 48 2 21 34	0 3 0 2 0 11 12	
ek din diner Bardozzi 77 es es o o kett ë	312 267 251 209 000 316 223 067 356 188	149 505 117 375 103 287 6 7 105 206 105 260 24 60	56 135 38 94 34 60 0 0 33 65 35 58 1 4 109 234	265 193 153 88 0 87 65 4 358	31 0 30 2 18 1 15 2 0 0 10 3 7 0 0 0 42 5	8 13 3 0 2 0	76 70 54 27 0 12 19 0	67 68 36 35 0 15 29	47 54 55 89 48 2 21 34	0 3 0 2 0 11 12 0 6	
ek kikin diner übarduzi vry ses ses vivian to to kett ekett	312 267 251 209 000 316 223 067 356 188	149 505 117 375 103 287 6 7 105 206 105 260 24 60 158 657 12 16	56 135 38 94 34 60 0 0 33 65 35 58 1 4 109 234 1 3	265 193 153 88 0 87 65 4 358	31 0 30 2 18 1 15 2 0 0 10 3 7 0 0 0 42 5 0 0	8 13 3 0 2 0 0 0 24	76 70 54 27 0 12 19 0 121	67 68 36 35 0 15 29 1 23	47 54 55 89 48 2 21 34 17 83	0 3 0 2 0 11 12 0 6	
ek kkin diner ibardozi 77/ 555 555 Winan to kett # # Kals Ching: (6th in A.L.)	312 267 251 209 000 316 223 067 356 188	149 505 117 375 103 287 6 7 105 206 105 260 24 60 158 657 12 16	56 135 38 94 34 60 0 0 33 65 35 58 1 4 109 234 1 3	265 193 153 88 0 87 65 4 358	31 0 30 2 18 1 15 2 0 0 10 3 7 0 0 42 5 0 0 94 31	8 13 3 0 2 0 0 0 24	76 70 54 27 0 12 19 0 121	67 68 36 35 0 15 29 1 23	47 54 55 89 48 2 21 34 17 83	0 3 0 2 0 11 12 0 6	
ek kin dner bibarduzzi ry ses ses man to to to to kett ee aLS chings (6th in A.L.) Yers	312 267 251 209 000 316 223 067 356 188 274	149 505 117 375 103 287 6 7 105 206 105 260 24 60 158 657 12 16 162 5510	56 135 38 94 34 60 0 0 0 33 65 35 58 1 4 109 234 1 3 759 1508	265 193 153 88 0 87 65 4 358 6 2317 4	31 0 30 2 18 1 15 2 0 0 0 10 3 7 0 0 0 0 42 5 0 0 0 1994 31	8 13 3 0 2 0 0 24 1 151	76 70 54 27 0 12 19 0 121 2 710	67 68 36 35 0 15 29 1 23 1 528	47 54 55 89 48 2 21 34 17 83 2 832	0 3 0 2 0 11 12 0 6 0 107	
ek kin dder dder bardozzi vy sss sss sss to to ket ket ve ALS ching: (6th in A.L.) tyER lerson	312 267 251 209 000 316, 223 067 356 188 274	149 505 117 375 103 287 6 7 105 206 105 260 24 60 158 657 12 16 162 5510	56 135 38 94 34 60 0 0 33 65 35 58 1 4 109 234 1 3 759 1508	265 193 153 88 0 87 65 4 358 6 2317 4	31 0 30 2 18 1 15 2 0 0 0 10 3 7 0 0 42 5 0 0 0 42 5 0 0 0 42 5 0 0 0 42 5 0 0 0 42 5 0 0 0 43 1	8 13 3 0 2 0 0 24 1 151	76 70 54 27 0 12 19 0 121 2 710	67 68 36 35 0 15 29 1 23 1 528	47 54 55 89 48 2 21 34 17 83 2 832	0 3 0 2 0 11 12 0 6 0 107	
ek kin dder bardozzi ry ses ses ses to to to ket ching: (6th in A.L.) YYER lerson erson enguer tt	312 257 257 259 209 209 209 209 209 209 209 209 209 20	149 505 117 375 103 287 6 7 105 206 105 260 105 260 124 60 158 657 12 16 162 5510 ERA G 2.45 30 3.41 49 3.96 57 6,000 11	56 135 38 94 34 60 0 0 0 33 655 35 58 1 4 1 09 234 1 3 759 1508	265 193 153 88 0 87 65 4 358 6 2317 2317 4	31 0 30 2 18 1 15 2 0 0 0 10 3 7 0 0 0 0 42 5 0 0 0 42 5 0 0 0 94 31 V IP 0 202.1 3 74.0 2 100.0 0 12.0	8 13 3 0 2 0 0 24 1 1 151	76 70 54 27 0 12 19 0 121 2 710 R 70 29 44	67 68 36 35 0 15 29 1 23 1 528 ER 55 28	47 54 55 89 48 2 21 34 17 83 2 832 832 HR 14 10 7	0 3 0 2 2 0 11 12 0 6 0 107	
sek kin udner ubardozi vyv sses sses wman to co kekt ve fALS cching: (6th in A.L.) vyr erton erton enguer	312 267 267 267 267 267 267 267 267 267 26	149 505 117 375 103 287 6 7 105 206 105 206 105 266 105 256 105 250 158 657 12 16 162 5510 ERA 6 2.45 30 3.41 49 3.36 57 6.00 11 5.43 33	56. 135. 38. 94. 60 0 0 0 33. 65. 35. 58. 1 4. 109. 234. 1 3. 759. 1508. 6S. C6. 30. 3. 0 0. 0 0. 0 0. 33. 3.	265 193 153 88 0 87 65 4 358 6 2317 2317 4	31 0 2 3 0 2 2 18 1 15 2 18 1 15 2 2 10 0 0 0 0 10 10 2 10 10 10 10 10 10 10 10 10 10 10 10 10	8 13 3 0 2 0 24 1 151 H 199 65 74 15 240	76 70 54 27 0 12 19 0 121 2 710 R 70 29 44 9 128	67 68 36 35 0 15 29 1 23 1 528 ER 55 28 44 44	47 54 55 89 48 2 21 34 17 83 2 832 HR 14 10 7	0 3 0 2 0 11 12 0 6 0 107	
sek kin ddner ddner hardozzi vry sses wran to ket ket ket ket ket ket ket ket ket ket	3.12 267 267 261 200 000 3.16 3.16 223 067 3.36 1.88 2.74 W L 1.6 9 7 5 8 1 0 0 0 0 1 17 0 0 1 17	149 505 117 375 103 287 105 206 105 206 105 260 105 26 105 26 105 25 10 158 657 12 16 162 5510 ERA G 2.45 30 3.41 49 3.96 57 6.00 11	56. 135. 38. 94. 60 0 0 0 33. 65 35. 58. 1 4. 109. 234. 1 3. 759. 1508. 68. C6. 30. 3. 0. 0. 0. 0. 0. 0. 0. 0. 0. 0. 0. 0. 0.	265 265 293 255 265 265 265 265 265 265 265 265 265	31 0 31 0 31 0 32 18 11 35 2 36 0 30 0 30 0 30 0 30 0 30 0 30 0 30 0	8 13 3 0 2 0 0 24 1 151 H 199 65 74 15 240 0 0	76 70 54 27 0 12 19 0 121 2 710 R 70 29 44 9 128 19 0	67 68 36 35 0 15 29 1 23 1 528 ER 55 28 44 8 125 18	47 54 55 89 48 2 21 34 17 83 2 832 HR 14 10 7	0 3 0 0 2 0 11 12 0 6 0 107	
ek kin daret bardozzi (Y) 285 285 285 285 285 285 285 285 285 285	3.12 267 251 209 000 316 325 225 365 188 274 W L 16 9 7 5 8 4 0 0 10 17 0 1	149 505 107 117 375 103 287 7 105 206 105 260 105 24 60 158 657 12 16 162 5510 106 24 50 107 12 16 162 5510 107 107 107 107 107 107 107 107 107 1	56 135 38 94 60 38 94 60 3 0 0 0 33 65 35 58 1 4 109 234 1 1 3 3 759 1508 GS C6 30 0 0 0 0 0 0 0 0 0 0 0 0 0 0 0 0 0 0	265 265 265 265 265 265 265 265 265 265	31 0 330 2 18 1 15 2 18 0 0 0 0 0 0 0 0 0 0 0 0 0 0 0 0 0 0 0	8 13 3 0 2 2 0 0 24 1 151 H 199 65 74 20 20 20	76 70 54 27 0 12 19 0 121 2 710 R 70 29 44 9 128 19 0 8	67 68 36 35 0 15 29 1 23 1 528 ER 555 28 44 44 125 18 0 8	47 54 55 89 48 2 21 34 17 83 2 832 832 HR 14 10 7 1 2 1	0 3 0 2 0 1 112 0 6 6 0 107	
sek kin dher hardozzi vry ses ses vry ses to lice kett ve triALS tching: (6th in A.L.) VER Jerson erson erson erson erson erson erson enguer ti ti tion dden uzalez	3.12 267 267 261 200 000 3.16 3.16 223 067 3.36 1.88 2.74 W L 1.6 9 7 5 8 1 0 0 0 0 1 17 0 0 1 17	149 505 117 375 103 287 105 206 105 206 105 260 105 26 105 26 105 25 10 158 657 12 16 162 5510 ERA G 2.45 30 3.41 49 3.96 57 6.00 11	56. 135. 38. 94. 60 0 0 0 33. 65 35. 58. 1 4. 109. 234. 1 3. 759. 1508. 68. C6. 30. 3. 0. 0. 0. 0. 0. 0. 0. 0. 0. 0. 0. 0. 0.	265 193 153 88 8 8 8 6 6 5 4 335 6 2317 4 SH0 S 1 0 0 0 0 0 0 0	31 0 33 2 2 18 1 15 2 18 1 15 5 2 10 0 10 3 7 0 0 0 42 5 0 0 94 31	8 13 3 0 2 0 0 24 1 151 H 199 65 74 15 240 0 0	76 70 54 27 0 12 19 0 121 2 710 R R 70 29 44 49 128 19 0 8 79	67 68 36 35 0 0 15 29 1 23 1 528 ER ES 28 44 8 8 125 18 0 0	47 54 55 89 48 2 21 34 17 83 2 832 HR 14 10 7	0 3 0 0 2 0 11 12 0 6 0 107	
ek kkin dder dder inbardezzi vy ses ses wiman to c kett e Ching: (6th in A.L.) VER lerson erson	3.12 267 267 261 200 000 3.16 3.16 223 067 3.36 1.88 2.74 W L 1.6 9 7 5 8 1 0 0 0 0 1 17 0 0 1 17	149 505 117 375 103 287 105 206 27 105 260 24 60 158 657 12 16 162 5510 FRA G G 2.45 3.06 11.6 11.6 11.6 11.6 11.6 11.6 11.6 1	56 135 38 94 60 0 0 0 33 65 1 1 4 109 234 1 3 759 1508 6S C6 30 30 3 0 0 0 0 0 0 0 0 0 0 0 0 0 0 0 0	265 193 153 153 88 8 8 8 7 65 4 3358 6 2317 2 SH0 S 1 0 0 0 0 0 0 0 0 0 0	31 0 30 2 18 1 18 1 19 2 10 0 0 10 3 7 0 10 0 10 3 7 0 10 0 10 3 7 0 10 0 10 0 10 0 10 0 10 0 10 0 10 0	8 13 3 0 0 0 0 0 0 0 0 0 0 0 0 0 0 0 0 0	76 70 54 27 0 12 19 0 121 2 710 R R 70 29 44 49 128 19 0 8 79	67 68 36 35 0 15 29 1 1 528 ER 55 28 44 8 8 0 0 8 8	47 54 55 89 48 2 21 34 17 83 2 832 832 HR 14 10 7 1 2 1	0 3 0 0 2 0 11 12 0 6 6 0 107	
sek kin dider dider hardozzi VIV ses ses wman to to to to to to to to to to to to to	3.12 267 267 261 200 000 3.16 3.16 223 067 3.36 1.88 2.74 W L 1.6 9 7 5 8 1 0 0 0 0 1 17 0 0 1 17	149 505 117 375 103 287 7 105 206 105 260 105 260 105 24 60 158 657 12 16 162 5510 ERA G G 245 10 105 2510 10	56 135 38 94 60 0 0 0 0 33 65 35 58 10 23 109 234 1 1 3 759 1508 6S C6 30 3 0 0 0 0 0 0 0 0 0 0 0 0 0 0 0 0 0	265 193 153 153 88 8 8 8 7 65 4 3358 6 2317 2 SH0 S 1 0 0 0 0 0 0 0 0 0 0	31 0 30 2 18 1 15 2 18 1 15 2 10 0 0 0 17 0 0 18 1 19 2 19 3 7 10 0 0 0 10 1 10 20 11 2 10 0 10 0 10 0	8 13 3 0 0 0 0 0 0 0 0 0 0 0 0 0 0 0 0 0	76 70 54 27 0 12 19 0 121 2 710 R 70 29 44 9 128 19 0 8 79 9 8 8	67 68 36 35 0 15 29 1 23 1 528 ER 55, 28 44 8 125 18 0 0 8 70	47 547 555 89 48 2 21 34 17 83 2 832 832 HR 14 10 7 1 21 21 21 4 9 9 9 9 9 9 9 9 9 9 9 9 9 9 9 9 9 9	0 3 0 0 2 0 11 12 0 6 0 107 8BB 37 22 61 7 5 5 6 0 8 7 9 9 9 9 9 9 9 9 9 9 9 9 9 9 9 9 9 9	
ek kin inder	3.12 267 267 261 200 000 3.16 3.16 223 067 3.36 1.88 2.74 W L 1.6 9 7 5 8 1 0 0 0 0 1 17 0 0 1 17	149 505 117 375 103 287 105 206 27 105 260 24 657 158 857 12 16 162 5510 FRA 6 2.45 3.06 11.6 2.5 10 11.6 11.6 11.6 11.6 11.6 11.6 11.6 1	56 135 38 94 60 0 0 0 33 65 35 58 109 234 1 1 3 759 1508 6S C6 30 3 0 0 0 0 0 0 0 0 0 0 0 0 0 0 0 0 0	265 193 153 88 0 87 65 4 358 6 358 6 1 1 1 0 0 0 0 0 0 0 0 0 0 0 0 0 0 0 0	31 0 30 2 18 1 15 2 18 1 15 2 18 1 15 2 18 1 16 2 17 0 0 0 0 0 17 0 0 0 0 0 17 0 0 0 0 0 0 0 0 0 0 0 0 0 0 0 0 0 0 0	8 13 13 0 2 2 24 1 151 H 199 65 74 15, 240 0 0 0 0 0 1 1 151 151 151 1	76 70 54 27 0 12 19 0 121 2 710 R 70 29 44 9 128 128 19 0 8 79 9	67 68 36 35 0 15 29 1 23 1 528 ER 55 28 44 8 125 128 128 128 128 128 128 128 128 128 128	47 54 55 89 48 2 21 34 17 83 2 832 832 HR 14 10 7 1 2 1	0 3 0 0 2 0 11 12 0 6 0 107 107 8BB 37 22 61 7 51 51 50 8 8 9 9 9 9 9 9 9 9 9 9 9 9 9 9 9 9 9	
sek kkin dder dder hardozzi vry ses ses ses ses ses to lo to kett to lo to kett to lo to	3.12 267 267 261 200 000 3.16 3.16 223 067 3.36 1.88 2.74 W L 1.6 9 7 5 8 1 0 0 0 0 1 17 0 0 1 17	149 505 117 375 103 287 105 206 27 105 260 24 657 158 857 12 16 162 5510 FRA 6 2.45 3.06 11.6 2.5 10 11.6 11.6 11.6 11.6 11.6 11.6 11.6 1	56 135 38 94 60 0 0 0 33 65 1 4 1 3 3 759 1508 6S C6 30 3 3 0 0 0 1 0 0 33 75 0	265 193 153 88 0 8 8 6 6 5 4 4 3388 6 2317 4 SH0 S 1 0 0 0 0 0 0 0 0 0 0 0 0 0 0 0 0 0 0	31 0 30 2 18 1 18 1 19 2 10 0 0 10 3 7 0 42 5 0 0 0 42 5 0 0 0 42 5 0 0 0 42 5 0 0 0 42 5 0 0 0 42 5 0 0 0 42 5 0 0 0 42 5 0 0 0 42 5 0 0 0 42 5 0 0 0 42 5 0 0 0 42 5 0 0 0 42 5 0 0 0 42 5 0 0 0 42 5 0 0 0 43 1 45 1 45 1 45 1 45 1 45 1 45 1 45 1 45	8 13 3 0 2 2 24 1 151 H 199 65 74 20 0 0 20 24 1 151 8 8 8 8 8 8 8 8 8 8 8 8 8	76 70 54 27 0 12 19 0 121 2 710 R 70 29 44 9 128 119 0 8 79 8 79 8 8 8 79 8 8 8 79 8 8 8 79 8 8 8 79 8 8 8 79 8 8 8 79 8 8 8 79 8 8 8 79 8 8 8 79 8 8 8 79 8 8 8 79 8 8 8 79 8 8 8 79 8 8 8 79 8 8 8 79 8 8 8 79 8 8 8 79 8 8 8 79 8 8 8 79 8 8 8 8	67 68 36 35 35 15 29 1 23 1 528 ER 555 28 8 44 8 125 18 8 8 8 8 8 8 8 8 8 9 9 9 9 9 9 9 9 9	47 54 55 89 48 48 2 21 11 6 6 11 12 11 12 11 12 11 11 12 11 11	0 3 0 0 11 12 0 0 107 8BB 37 27 61 51 51 50 4 9 9 9 9	
T ekek kin didner hibardozzi VYV SSS SSS SSS SSS SSS SSS SSS SSS SSS	3.12 267 267 261 200 000 3.16 3.16 223 067 3.36 1.88 2.74 W L 1.6 9 7 5 8 1 0 0 0 0 1 17 0 0 1 17	149 505 117 375 103 287 6 7 7 105 206 105 260 24 60 6162 5510 ERA	56 135 38 94 60 0 0 0 33 65 1 4 109 234 1 3 759 1508 6S C6 30 3 0 0 0 0 0 0 0 0 0 0 0 0 0 0 0 0 0	265 193 153 88 88 97 65 4 338 6 2317 2 SH0 S 1 0 0 0 0 0 0 0 0 0 0 0 0 0 0 0 0 0 0	31. 0 30. 2 i8 1 i5 2 i8 0 0 0 0 0 10 3 7 0 0 0 0 0 0 994 31 V IP 0 2021 0 22 1000 0 12.0 0 12.0 0 12.0 0 12.1 0 12.1 0 12.1 0 12.1 0 12.1 0 12.1 0 12.1 0 12.1 0 12.1 0 13.1	8 13 3 0 2 2 0 24 1 151 H 199 65 74 15 20 0 20 15 8 8 8 16 66 68 8 8 29 8 8 8 8 8 8 8 8 8 8 8 8 8	76 70 70 70 70 70 70 70 70 70 70 70 70 70	67, 688 36 35 36 36 36 37 36 38 36 37 36 38 37 37 37 37 37 37 37 37 37 37 37 37 37	47 54 55 89 48 2 21 17 83 4 17 7 83 2 832 832 HR 14 10 7 7 11 12 12 13 4 4 4 13 14 15 16 16 16 16 16 16 16 16 16 16	0 3 3 0 0 2 0 11, 12 2 0 6 0 0 107	1
sek kkin dder dder hardozzi vry ses ses ses ses ses to lo to kett to lo to kett to lo to	3.12 267 267 261 200 000 3.16 3.16 223 067 3.36 1.88 2.74 W L 1.6 9 7 5 8 1 0 0 0 0 1 17 0 0 1 17	149 505 117 375 103 287 105 206 27 105 260 24 657 158 857 12 16 162 5510 FRA 6 2.45 3.06 11.6 2.5 10 11.6 11.6 11.6 11.6 11.6 11.6 11.6 1	56 135 38 94 60 0 0 0 33 65 1 4 1 3 3 759 1508 6S C6 30 3 3 0 0 0 1 0 0 33 75 0	265 193 153 153 88 8 8 8 7 65 4 335 6 2317 2 SH0 S 1 0 0 0 0 0 0 0 0 0 0 0 0 0 0 0 0 0 0	31 0 30 2 18 1 18 1 19 2 10 0 0 10 3 7 0 42 5 0 0 0 42 5 0 0 0 42 5 0 0 0 42 5 0 0 0 42 5 0 0 0 42 5 0 0 0 42 5 0 0 0 42 5 0 0 0 42 5 0 0 0 42 5 0 0 0 42 5 0 0 0 42 5 0 0 0 42 5 0 0 0 42 5 0 0 0 42 5 0 0 0 43 1 45 1 45 1 45 1 45 1 45 1 45 1 45 1 45	8 13 3 0 2 2 24 1 151 H 199 65 74 20 0 0 20 24 1 151 8 8 8 8 8 8 8 8 8 8 8 8 8	76 70 54 27 0 12 19 0 121 2 710 R 70 29 44 9 128 119 0 8 79 8 79 8 8 8 79 8 8 8 79 8 8 8 79 8 8 8 79 8 8 8 79 8 8 8 79 8 8 8 79 8 8 8 79 8 8 8 79 8 8 8 79 8 8 8 79 8 8 8 79 8 8 8 79 8 8 8 79 8 8 8 79 8 8 8 79 8 8 8 79 8 8 8 79 8 8 8 79 8 8 8 8	67 68 36 35 35 15 29 1 23 1 528 ER 555 28 8 44 8 125 18 8 8 8 8 8 8 8 8 8 9 9 9 9 9 9 9 9 9	47 54 55 89 48 48 2 21 11 6 6 11 12 11 12 11 12 11 11 12 11 11	0 3 0 0 11 12 0 0 107 8BB 37 27 61 51 51 50 4 9 9 9 9	

		316.71	COUNTY STATE	IJU	1 11111	0 01/	TISTI	. J		3.75	ner serv	1000			entrary.
Batting: (2nd in Majors)															
LAYER		AVG	G	AB	R	H	TB	2B	3B	HR	RBI	BB	SO	SB	GE
nderson ackman		.000	07	200	0	0	0	0 9	0	0	0 26	<u>0</u>		0	
aker		.231	87 43	299 78	33 17	69 23	85 30				40	92	45 18		
ush		.263	141	391	60	103	170	17	·····	1/1	54	48	73	5	1
astillo		.257		218	23		99	13	3	8	33	15		ĭ	
lwver		.316	94 88	225	34	56 71	99 91	11	0	3	23	28	40 23 87		
aetti		.251	130	498	63	125	201	11	4	19	23 75	25	87	6	
lagne		.272	149	460	69	125	195	29	7	9	48	17	80	- 11	
ladden		.295	121	461	69	136	189	23	3	8	46	23	53	23	
ale		.209	28	67	6	14	17	3	0	0	4	1	6	0	
arper		.325	126	385	43	125	173	24	0	8	57	13	16	2	1
Irbek		.272	109	375	59	102	194	17	0	25	84	53	35	3	
orgensen		.174	10	23	1	4	5	1	0	0	2	4	5	0	
arkin		.267	136	446	61	119	164	25	1	6	46	54 25	57 65	5	
audner		.222	100	239	24	53	84	- 11	1	6	27			1	
lercado		.105	19	38	1	4	4	0	0	0	1	4	4	1	
loses		.281	129	242	33	68	89	12	3	1	31	19	23	14	
ewman		.253	141	446	62	113	135	18	2	0	38	59	46	25	
lson		.500	3	2	0	1	1	0	0	0	0	. 0	0	0	
uckett		.339	159	635	75	215	295	45	4	9	85	41	59	11	
odriguez		.455	6	11 21	2	5		2	0	0	0	0		0	
orrento oliver		.238	14		2	5	5	0	0	0	1	5	4	0	
				0	0	0	0	0	0	0	0	0	0	0	
	,	200	1.4	20					0						
Vebster OTALS		.300 .276	14	5581	740	6 1542	8 2241	2 278	3 5	117	691	478	743	111	12
ebster DTALS itching: (12th in A.L.) LAYER	W	.276 L	162 ERA	5581 G	740 GS	1542 CG	2241 SHO	SV	35 IP	117 H	R	478 ER	HR	111 BB	ş
lebster OTALS 'itching: (12th in A.L.) LAYER guilera	W 3	.276 <u>L</u> 5	162 ERA 3.21	5581 G 11	740 GS 11	1542	2241	SV 0	35 IP 75.2	117 H 71	R 32	478 ER 27	HR 5	8B 17	5
lebster OTALS Vitching: (12th in A.L.) LAYER guilera nderson		.276 L 5	162 ERA 3.21 3.80	5581 G 11	740 GS 11 33	1542 CG	2241 SHO	SV 0 0	35 IP 75.2 196.2	117 H 71 214	R 32	478 ER 27 83	HR 5	8B 17	5
lebster OTALS Vitching: (12th in A.L.) LAYER guilera nderson erenguer		.276 <u>L</u> 5	162 ERA 3.21 3.80 3.48	5581 6 11 33 56	740 6S 11 33 0	1542 CG	2241 SHO	SV 0 0 3	35 IP 75.2 196.2 106.0	117 H 71 214 96	R 32 97 44	478 ER 27 83 41	HR	111 BB 17 53	5
lebster OTALS itching: (12th in A.L.) LAYER guilera nderson erenguer ooker		.276 L 5	162 ERA 3.21 3.80 3.48 4.15	5581 6 11 33 56 6	740 GS 11 33	1542 CG	2241 SHO	SV 0 0	35 IP 75.2 196.2 106.0 8.2	117 H 71 214 96	8 32 97 44 4	478 ER 27 83 41 4	HR 5	8B 17	5
lebster UTALS itching: (12th in A.L.) LAYER guilera nderson erenguer ooker		.276 L 5	ERA 3.21 3.80 3.48 4.15 5.06	5581 6 11 33 56 6 15	740 6S 11 33 0	1542 CG	2241 SHO	SV 0 0 3	35 IP 75.2 196.2 106.0 8.2 21.1	117 H 71 214 96 11	8 32 97 44 4	478 ER 27 83 41	HR 5	111 BB 17 53 47 2 17	5
ebster DTALS Itching: (12th in A.L.) LAYER gullera nderson erernguer sooker ook		.276 L 5	ERA 3.21 3.80 3.48 4.15 5.06 3.86	5581 6 11 33 56 6 15 8	740 6S 11 33 0	1542 CG	2241 SHO	SV 0 0 3	35 IP 75.2 196.2 106.0 8.2 21.1 16.1	117 H 71 214 96 11	8 32 97 44 4	478 ER 27 83 41 4	HR 5	111 BB 17 53 47 2 17 8	5
ebster DTALS Itching: (12th in A.L.) LAYER guilera dderson erenguer ooker ook rummond yer		.276 L 5	ERA 3.21 3.80 3.48 4.15 5.06 3.86 4.82	5581 6 11 33 56 6 15	740 6S 11 33 0	1542 CG	2241 SHO	SV 0 0 3	35 IP 75.2 196.2 106.0 8.2 21.1 16.1 71.0	117 H 71 214 96 11 22 16 74	8 32 97 44 4	478 ER 27 83 41 4	HR 5	111 BB 17 53 47 2 17	5
ebster JTALS JTALS JTALS juliera nderson obler ooker ook ook jummend ger g		.276 L 5	ERA 3.21 3.80 3.48 4.15 5.06 3.86 4.82 9.00	5581 6 11 33 56 6 15 8 16 1	740 6S 11 33 0	1542 CG	2241 SHO	SV 0 0 3	35 IP 75.2 196.2 106.0 8.2 21.1 16.1 71.0	117 H 71 214 96 11 22 16 74	8 32 97 44 4	478 ER 27 83 41 4 12 7 38 1	HR 5	111 BB 17 53 47 2 17 8	5
ebster Tritching: (12th in A.L.) LAYER gullera orderson erenguer ooker ook rummond yer ladden nozalez		.276 L 5	ERA 3.21 3.80 3.48 4.15 5.06 3.86 4.82 9.00 4.66	5581 6 11 33 56 6 15 8 16 1	740 6S 11 33 0	1542 CG	2241 SHO	SV 0 0 3	35 IP 75.2 196.2 106.0 8.2 21.1 16.1 71.0 1.0 29.0	H 71 214 96 11 22 16 74 2	R 32 97 44 4 12 7 43 117	478 ER 27 83 41 4 12 7 38 11 15	HR 5	111 BB 17 53 47 2 17 8 37 1	5
hebster OTALS		.276 L 5	ERA 3.21 3.80 3.48 4.15 5.06 3.86 4.82 9.00 4.66 4.55	5581 6 11 33 56 6 15 8 16 1	740 6S 11 33 0	1542 CG	2241 SHO	SV 0 0 3	35 IP 75.2 196.2 106.0 8.2 21.1 16.1 71.0 1.0 29.0 57.1	# 71 214 96 11 22 16 74 2 32 66	R 32 97 44 4 12 7 43 1 17 32	ER 27. 83. 41. 4 12. 7. 38. 15. 29	HR 5	111 BB 17 53 47 2 17 8	\$ ()
webster OTALS 'Itching: (12th in A.L.) LAYER guilera nderson erenguer cooker ooker Itching to the the the the the the the the the the		.276 L 5	ERA 3.21 3.80 3.48 4.15 5.06 3.86 4.82 9.00 4.66 4.55 0.00	5581 6 11 33 56 6 15 8 16 1 2 13 1	740 6S 11 33 0 0 0 12 0 0 88 0 0	1542 CG	2241 SHO	SV 0 0 0 0 0 0 0 0 0 0 0 0 0 0 0 0 0 0 0	35 IP 75.2 196.2 106.0 8.2 21.1 16.1 71.0 1.0 29.0 57.1 1.0	# 71 214 96 11 22 16 74 2 32 666 0	R 32 97 44 4 12 7 43 1 17 32	### 478 ### 27 ### 83 ### 41 ### 12 ### 7 ### 38 ### 15 ### 29 ### 0	HR 5	111 BBB 17 53 47 2 17 8 8 87 1 11 11	\$ () () () () () () () () () (
ebster TTALS T		.276 L 5	ERA 3.21 3.80 3.48 4.15 5.06 3.86 4.82 9.00 4.66 4.55 0.00 4.53	5581 6 11 33 56 6 15 8 16 1 22 13 1	740 6S 111 33 0 0 0 12 0 0 8 0 8	1542 CG	2241 SHO	SV 0 0 0 3 3 0 0 0 0 0 0 0 0 0 0 0 0 0 0	35 IP 75.2 196.2 106.0 8.2 21.1 16.1 71.0 1.0 29.0 57.1 1.0 55.2	H 71 214 96 11 22 16 74 2 32 66 0 64	R 32 97 44 4 12 7 43 1 17 32 0 28	ER 27 83 41 12 7 88 1 1 15 29 0 28	HR 5	111 BBB 17 53 47 2 17 8 8 87 1 11 11	\$ () () () () () () () () () (
ebster TTALS TTALS TTALS TATER Buillera nderson erenguer ooker ooker roummond erer erer stander turner stander stande		.276 L 5	162 ERA 3.21 3.80 3.48 4.15 5.06 3.86 4.82 9.00 4.66 4.55 0.00 4.53 5.21	5581 6 11 33 56 6 15 8 16 1 22 13 1 12 27	740 68 11 33 0 0 0 12 0 0 8 8 0 25	1542 CG	2241 SHO	SV 0 0 0 0 0 0 0 0 0 0 0 0 0 0 0 0 0 0 0	35 IP 75.2 196.2 106.0 8.2 21.1 16.1 71.0 1.0 29.0 57.1 1.0 55.2 145.0	# 71 214 96 116 74 2 32 66 66 64 167	R 32.97 44.4 4.12 7 43.1 17.32 0.28	ER 27 83 41 4 12 7 7 38 15 29 0 0 28 84	HR 5 15 11 1 1 0 0 2 2 0 2 7 7 0 8 8 19	8BB 17 53 47 2 17 8 37 1 11 21 1 15 60 60	
ebster JTALS J		.276 L 5	ERA 3.21 3.80 3.48 4.15 5.06 3.86 4.82 9.00 4.66 4.55 0.00 4.53	5581 6 11 33 56 6 15 8 16 1 22 13 1 12 27 65 11	740 6S 111 33 0 0 0 12 0 0 8 0 8	1542 CG	2241 SHO	SV 0 0 0 3 3 0 0 0 0 0 0 0 0 0 0 0 0 0 0	35 IP 75.2 196.2 106.0 8.2 21.1 16.1 71.0 1.0 57.1 1.0 55.2 145.0 73.0 17.1	# H 71 96 11 12 14 15 16 16 17 17 18 17 18 18 18 18 18 18 18 18 18 18 18 18 18	R 32 97 44 12 7 43 1 17 32 0 28 89 33 31	ER 27 83 41 4 12 7 7 38 15 29 0 0 28 84	HR 5 15 11 1 1 0 2 0 2 7 0 8	111 BB 17 53 47 2 17 8 37 1 11 21 15 60 12	
ebster TTALS TTALS TATE QUIIIera dedesson erenguer ooker		.276 L 5	8.21 3.80 3.48 4.15 5.06 4.82 9.00 4.65 0.00 4.53 5.21 4.07 7.79	5581 6 11 33 56 6 15 8 16 1 22 13 1 12 27 65 11	740 6S 111 33 0 0 0 0 0 0 0 0 0 88 25 0 0 0 0 0 0 0 0 0 0 0 0 0 0 0 0 0 0	1542 CG	2241 SHO	SV 0 0 0 0 0 1 0 0 0 0 0 0 0 0 0 0 0 0 0	35 IP 75.2 196.2 106.0 8.2 21.1 16.1 71.0 1.0 57.1 1.0 55.2 145.0 73.0 17.1	# 71 214 96 116 74 2 32 66 66 64 167	R 32.97 44.4 4.12 7 43.1 17.32 0.28	ER 27 83 41 12 7 7 38 11 15 29 0 28 84 33 15	HR 5 15 11 1 1 0 0 2 2 0 2 7 7 0 8 8 19	111 BB 17 53 47 2 17 8 37 1 11 21 15 60 12	
ebster JTALS J		.276 L 5	3.21 3.80 3.48 4.15 5.06 3.86 4.82 0.00 4.66 4.55 0.00 4.77 7.79 3.92	5581 6 11 33 56 6 15 8 16 1 22 13 1 12 27	740 6S 111 33. 0 0 0 12 0 0 88 255	1542 CG	2241 SHO	SV 0 0 0 0 0 1 0 0 0 0 0 0 0 0 0 0 0 0 0	35 IP 75.2 196.2 106.0 8.2 21.1 16.1 71.0 1.0 29.0 57.1 1.0 55.2 145.0 73.0 17.1 172.1	## 71 214 96 11 22 16 74 2 32 66 6 6 6 4 167 68 28 180	R 32, 97, 44 44, 12, 7, 43 1, 17, 32, 0, 28, 89, 33, 18, 82, 21, 13	ER 27 83 41 4 12 7 7 38 15 29 0 0 28 84	HR 5 15 15 11 1 1 1 0 0 2 2 0 0 8 8 19 19 8 8 3	8BB 17 53 47 2 17 8 37 1 11 21 1 15 60 60	
ebster JALS Tachings (12th in A.L.) LAVER guillera oderson oerson ooke ook ook erenguer ook ook turnmond er er subdefan moracle uthrie ooses iveras wavey aardon mith c.Claire c.Claire		.276 L 5	ERA 3.21 3.80 3.48 4.15 5.06 3.86 4.82 9.00 4.66 4.53 5.21 7.79 3.92 5.24 3.86	5581 6 11. 33. 56. 6. 8. 16. 12. 22. 13. 1. 1. 12. 27. 65. 61. 13. 14. 15. 16. 17. 17. 18. 18. 18. 18. 18. 18. 18. 18	740 6S 111 33 0 0 0 0 0 0 0 0 0 88 25 0 0 0 0 0 0 0 0 0 0 0 0 0 0 0 0 0 0	1542 CG	2241 SHO	SV 0 0 0 0 0 1 0 0 0 0 0 0 0 0 0 0 0 0 0	35 IP 75.2 196.2 106.0 8.2 21.1 16.1 71.0 29.0 57.1 1.0 55.2 145.0 73.0 17.1 172.1 32.2	# 71 214 966 11 22 16 66 60 64 167 68 180 190 34	R 32 97 44 12 7 7 43 1 1 17 32 0 28 89 33 18 82 13	### 478 ER 27. 83. 41. 12. 7. 38. 1. 15. 29. 28. 84. 33. 31. 55. 75. 13. 14.	HR 5 15 15 11 1 1 1 0 0 2 2 0 0 8 8 19 19 8 8 3	111 BB 17 53 47 2 17 8 37 11 11 12 1 15 16 10 12 16 16 17 18 18 19 10 10 10 10 10 10 10 10 10 10	
hebster Tritching: (12th in A.L.) LAYER guilera olderson ooker ook rummond yer ladden ooraelez uthrie ooses loveras weer weer mith C. Claire apani		.276 L 5	ERA 3.21 3.80 3.48 4.15 5.06 3.86 4.82 9.00 4.66 4.53 5.21 7.79 3.92 5.24 3.86	5581 6 11. 33. 56. 6. 8. 16. 12. 22. 13. 1. 1. 12. 27. 65. 61. 13. 14. 15. 16. 17. 17. 18. 18. 18. 18. 18. 18. 18. 18	740 6S 111 33 0 0 0 0 0 0 0 0 0 88 25 0 0 0 0 0 0 0 0 0 0 0 0 0 0 0 0 0 0	1542 CG	2241 SHO	SV 0 0 0 0 0 1 0 0 0 0 0 0 0 0 0 0 0 0 0	35 IP 75.2 196.2 106.0 8.2 21.1 16.1 71.0 29.0 57.1 1.0 55.2 145.0 73.0 17.1 172.1 32.2	## 71 214 96 116 74 22 32 66 66 64 167 68 28 180 19 34 34 34 34 34 34 34 34 34 34 34 34 34	R 32 97 44 12 7 7 43 1 1 17 32 0 28 89 33 18 82 13	### 478 ER 27. 83. 41. 12. 7. 38. 1. 15. 29. 28. 84. 33. 31. 55. 75. 13. 14.	HR 5 15 15 11 1 1 1 0 0 2 2 0 0 8 8 19 19 8 8 3	111 BBB 117 533 47 17 2 17 37 1 11 15 60 12 60 15 10 10 10 10 10 10 10 10 10 10	
bebster OTALS 'Itchings (12th in A.L.) WAFE guillera nderson, erenguer ooke ook rummond yer bedden oorsale uthrie ooss liveras wally wally mith c. Claire apani liver		.276 L 5	ERA 3.21 3.80 4.15 5.06 4.82 9.00 4.66 4.55 0.00 4.53 5.21 3.86 7.76 3.86 7.76 6.0	5581 6 11 33 56 6 15 8 16 1 22 27 65 11 32 27 65 11 12 27 65 11 12 13 14 56 16 10 10 10 10 10 10 10 10 10 10	740 6S 111 33 0 0 0 0 0 0 0 0 0 88 25 0 0 0 0 0 0 0 0 0 0 0 0 0 0 0 0 0 0	1542 CG	2241 SHO	SV 0 0 0 0 0 1 0 0 0 0 0 0 0 0 0 0 0 0 0	35 IP 75.2 196.2 106.0 8.2 21.1 16.1 71.0 1.0 57.1 1.0 55.2 145.0 73.0 172.1 172.1 22.1 32.2 29.0 12.0	## 71 214 96 116 74 22 32 66 66 64 167 68 28 180 19 34 34 34 34 34 34 34 34 34 34 34 34 34	R 32 97 44 4 12 7 7 43 1 17 32 0 28 89 33 18 82 13 15 26 88	### 478 ER 27 83 41 12 7 7 15 15 15 15 15 15	HR 5 15 15 11 1 1 1 0 0 2 2 0 0 8 8 19 19 8 8 3	111 BBB 117 533 47 17 2 17 37 1 11 15 60 12 60 15 10 10 10 10 10 10 10 10 10 10	
Vebster OTALS OTALS LAYER guilera underson underson underson veerenguer oooker vook rummond yeer ladden onoralez uthrie doses liver as aweley eardon hields mith t, Claire apani		.276 L 5	3.21 3.80 3.48 4.15 5.06 4.82 9.00 4.55 0.00 4.53 5.21 4.07 7.79 3.92 5.24 3.86	\$581 \$\frac{6}{3}\$ \$\frac{11}{3}\$ \$\frac{3}{5}\$ \$\frac{6}{6}\$ \$\frac{1}{6}\$ \$\frac{1}{1}\$ \$\frac{1}{2}\$ \$\frac{12}{22}\$ \$\frac{12}{12}\$ \$\frac{12}{12}\$ \$\frac{12}{12}\$ \$\frac{1}{12}\$ \$\	740 6S 111 33 0 0 0 0 0 0 0 0 0 88 25 0 0 0 0 0 0 0 0 0 0 0 0 0 0 0 0 0 0	1542 CG	2241 SHO	SV 0 0 0 0 0 1 0 0 0 0 0 0 0 0 0 0 0 0 0	35 IP 75.2 196.2 106.0 8.2 21.1 16.1 71.0 1.0 29.0 55.2 145.0 17.1 172.1 22.1 22.1 22.1 23.1 24.1 25.1 25.1 25.1 25.1 25.2 25.1 25.2 25	## 71 214 96 116 74 22 32 66 66 64 167 68 28 180 19 34 34 34 34 34 34 34 34 34 34 34 34 34	R 32 97 44 4 12 7 43 1 17 32 0 28 89 33 18 82 15 26 88	### 478 ### 27 ### 83 ### 12 ### 12 ### 15 ### 15 ### 29 ### 20 ### 33 ### 34 ### 3	HR 5 15 15 11 1 1 1 0 0 2 2 0 0 8 8 19 19 8 8 3	BBB 177 533 533 54 4 7 2 2 2 177 1 1 1 1 1 1 1 1 1 1 1 1 1 1	
vebster OTALS Vitching: (12th in A.L.) LAVER guilera nderson erenguer cooker cook rummond yer ladden norzalez uthre loses savley eardon hields mith t, Claire apani oliver unnell oliver		L 5	ERA 3.21 3.80 3.48 4.15 5.06 3.86 4.82 4.66 4.53 5.21 4.07 7.79 5.24 3.86 6.0 3.76 6.0 3.79 3.30	\$581\$ \$\begin{array}{c} \textbf{G} \\ 11 \\ 33 \\ 35 \\ 6 \\ 65 \\ 13 \\ 22 \\ 27 \\ 65 \\ 11 \\ 12 \\ 27 \\ 65 \\ 11 \\ 12 \\ 27 \\ 65 \\ 11 \\ 12 \\ 27 \\ 65 \\ 10 \\ 26 \\ 66 \\ 60 \end{array}\$	740 6S 111 333 0 0 0 0 12 0 0 0 0 0 0 0 0 0 0 0 0 0 0	1542 CG	2241 SHO	SV 0 0 0 0 0 1 0 0 0 0 0 0 0 0 0 0 0 0 0	35 IP 75.2 196.2 106.0 8.2 21.1 16.1 71.0 1.0 57.1 1.0 55.2 145.0 73.0 172.1 172.1 22.1 32.2 29.0 12.0	# 71 214 966 11 22 16 66 60 64 167 68 180 190 34	R 32. 97 44. 12 7 43. 1 17. 32. 0 28. 89. 33. 18. 2 13. 15. 26. 8	### 478 ### 27 ### 83 ### 4 ### 12 ### 15 ### 29 ### 29 ### 29 ### 33 ### 33 ### 33 ### 33 ### 34 ### 35 ### 35 ### 35 ### 35 ### 35 ### 35 ### 35 ### 35 ### 35 ### 35 ### 35 ### 35 ### 35 ### 35 ### 35 ### 35 ### 35 ### 36	HR 5 15 15 11 1 1 1 0 0 2 2 0 0 8 8 19 19 8 8 3	88B 177 533 47 47 22 3 17 17 1 1 1 1 1 1 1 1 1 1 1 1 1 1 1 1	
Webster OTALS Pitching: (12th in A.L.) PLAYER Iguilera Inderson Gerenguer Gooker Gook Trummond Over Iladden Gooses July Gook Iladden Gooses July Gook Iladden Gooses July Gook Iladden Gooses July Gook Iladden Gooses July Gook Iladden Gooses July Gook Iladden Gooses July Gook Iladden Gooses July Gook Iladden Gooses July Gook Iladden Gooses July Gook Iladden Gooses July Gook Iladden Gook Iladden Gook Iladden July Gook Iladden July Gook Iladden July Gook July Gook July July July July July July July July		L 5 10 3 0 7 0 2 4 0 4 1 1 6 0 4 1 1 6 0 2 4 1 1 6 1 6 1 6 1 6 1 6 1 6 1 6 1 6 1 6	ERA 3.21 3.80 3.48 4.15 5.06 4.82 9.00 4.66 4.55 0.00 4.53 5.21 4.07 7.79 3.92 5.24 6.0 3.79	\$581 \$\frac{6}{3}\$ \$\frac{11}{3}\$ \$\frac{3}{5}\$ \$\frac{6}{6}\$ \$\frac{1}{6}\$ \$\frac{1}{1}\$ \$\frac{1}{2}\$ \$\frac{12}{22}\$ \$\frac{12}{12}\$ \$\frac{12}{12}\$ \$\frac{12}{12}\$ \$\frac{1}{12}\$ \$\	740 68 111 33 0 0 0 0 12 10 0 0 0 0 0 0 0 0 0 0 0 0 0	1542 CG	2241 SHO	SV 0 0 0 0 0 0 0 0 0 0 0 0 0 0 0 0 0 0 0	35 IP 75.2 196.2 106.0 8.2 21.1 16.1 71.0 1.0 57.1 1.0 57.1 1.0 1.7 1.0 1.0 1.0 1.0 1.0 1.0 1.0 1.0	# 71 214 96 96 91 92 92 92 92 92 92 92 92 92 92 92 92 92	R 32 97 44 4 12 7 43 1 17 32 0 28 89 33 18 82 15 26 88	### 478 ### 27 ### 83 ### 12 ### 12 ### 15 ### 15 ### 29 ### 20 ### 33 ### 34 ### 3	HR 5 15 15 11 1 1 1 0 0 2 2 0 0 8 8 19 19 8 8 3	BBB 177 533 533 54 4 7 2 2 2 177 1 1 1 1 1 1 1 1 1 1 1 1 1 1	\$ \$ \$ \$ \$ \$ \$ \$ \$ \$ \$ \$ \$ \$ \$ \$ \$ \$ \$

			1990	I TWI	NS ST	ATISTI	CS								
Batting: (4th in A.L.)															
PLAYER	AVG	G	AB	R	Н	TB	2B	3B	HR	RBI	BB	SO	SB	GDI	
Baker	.000	3	1	0	0	0	- 0	0	0	0	0	0	0	-51	
Bush	.243	73	181	17	44	70	8	0	6	18	21	27	0	- 2	
Castillo	.219	64	137	11	30	34	4	0	0	12	3	23	0		
Dwyer	.190	37	63	7	12	15	0	0	1	5	12	7	0	2	
Gaetti	.229	154	577	61	132	217	27	5	16	85	36	101	6	22	
Gagne	.235	138	388	38	91	140	22	3	7	38	24	76	8		
Gladden	.275	136	534	64	147	201	27	6	5	40	26	67	25	17	
Hale	.000	1	2	0	0	0	0	0	0	2	0	1	0	(
Harper Hrbek	294	134	479	61	141	207	42 26	3	6	54	19	27	3	20	
Hrbek	.287	143	492	61	141	233		0	22	79	69	45	5	17	
_arkin	.269	119	401	46	108	157	26	4	5	42	42	55	5	(
eius	.240	14	25	4	6	10	1	0	1	4	2	2	0		
iriano	.254	53	185	30	47	66	5	7	0	13	22	24	5	3	
Mack	.326	125	313	50	102	144	10	4	8	44	29	69	13	7	
Manrique	.237	69	228	. 22	54	79	10	0	5	29	4	35	2	8	
Moses	.221	115	172	26	38	46	3	1	1	14	19	19	2	4	
Munoz	.271	22	85	13	23	29	4	1	0	5	2	16	3	3	
Newman	.242	144	388	43	94	108	14	0	0	30	33	34	13		
Ortiz	.335	71	170	18	57	66	7	1	0	18	12	16	0	- 4	
Puckett	.298	146	551	82	164	246	40	3	12	80	57	73	5	15	
Sorrento	.207	41	121	11	25	46	4	1	5	13	12	31	1	3	
Webster	.333	2	6	1	2	3	1	0	0	0	001	1	0	(
PIATOT	265	162	5499	999	1458	2117	281	39	100	625	445	749	96	148	

DID YOU Know?

...that in 1976, Twins pitcher Bill Campbell went 17-5 with a 3.00 ERA and 20 saves in 78 relief appearances. He became the second player in major league history to win and save at least 15 games in a season since saves became an official statistic in 1969 (Dodger's Mike Marshall won 15 and saved 21 in 1974). Campbell's 17 victories tied the American League record for wins in relief. In 1977, Twins reliever Tom Johnson became the third player in major league history to win and save at least 15 games. He finished the season 16-7 with a 3.12 ERA and 15 saves in 71 relief appearances.

			1990	TWINS	STATIST	ICS						
ching: (11th in A.L.)												
YER ott	0 5	5.97	G 7	GS C 7	G SHO 0 0	SV 0	IP H 34.2 37	24	ER 23	HR 0	8B 28	
illera	5 3	2.76	56	0	0 0	32	65.1 55	27	20	5	19	
erson	7 18	4.53	31	31	5 1	0 1	88.2 214	106	95	20	39	
enguer	8 5	3.41	51	0	0 0	0 1	00.1 85	43	38	9	58	
delaria		3.39	34 5		0 0 0 0	4	58.1 55 22.1 26	23	22	9	9	
ian mmond	2	4.35	35		0 0		91.0 104	46	44	2	36	
kson	8 4	2.87	19	17	1 0		13.0 104	49	36	9	51	
ces	0 0	1.59	5	0	0 0	2	5.2 4	2	1	ö	4	••••
hrie	7 9	3.79	24	21	3 1	0 1	44.2 154	65	61	8	39	
ch	2 5	3.20	55	0	0 0		81.2 84	31	29	2	21	
es	0 0	13.50	2	0	0 0	0	2.0 5	3	3	0	2	
age	0 2	8.31	17	0	0 0		26.0 37	26	24	3	11	
th,	5 10	4.81	32	23 28	11	0 1	53.1 191	91	82 72	20	47	
ani ne	12 8	4.07	28	0	1		59.1 164 38.2 38	75 19	18	12 5	29 13	
t	7 9	5 10		27	2 0		46.1 142	88	83	21	78	••••
	0 0	5.10 2.08	29 4		0 0	0	4.1 6	2	1	1	1	
ALS	74 88	4.12	162	1	3 13	43 14	35.2 1509	729	658	134	489	138
		19	1001	TWINE	TATIOT	e e			ollass	To the		3
tting: (1st in Majors)	11600 . 3		1991	TWINS !	IAIISI	LS			A 5 4		بالافج	
YER	AVG	G	AB	R	н тв	2B	3B HR	RBI	BB	SO	SB	
vn	.216	38	37		8 8	0	0 0	0	2	8	7	
h	.303	93	165	21 5	0 80	10	1 6	23	24	25 2	0	
tillo	.167	9	12	0	2 4	0	1 0	0	0		0	
is	.277	153	534	84 14		34	1 29	93	95	117	5	
ne	.265	139	408	52 10 65 11	8 161	23	3 8	42	26	72		
lden oer	.247	126 123	461 441	65 11 54 13		14	9 6 1 10	52 69	36 14	60 22	15	
oer ek		132	441	72 13		20	1 20	89	67	48	<u>1</u>	
blauch		151	565	78 15	9 198	24	6 1	50	67 59	40	25	• • • • •
iin	.286	98	255	34 7		14	1 2	19	30	21	2	
S	.286	109	199	35 5	7 83	7	2 5	20	30	35	5	
k	.310	143	442	79 13	7 234	27	8 18	74	34	79	13	
10Z	.283	51	138	15 3		7	1 7	26	9	31	3	
man	.191	118	246	25 4 9 2	7 52	5	0 0	19	23	21	4	
Z liorulo	.209	61 121	134	9 2 38 10	8 35 2 140	5 20	1 0	11	15 21	12	0	
liarulo kett	.279 .319	152	365 611			29	0 6 6 15	36		55 79		
rento	.255	26	47	92 19 6 1		29	0 4	89 13	31 4	78 11	11	••••
oster	.294	18	34	6 1 7 1	0 20	······į	0 3	8	6	10		
ALS	.280	162	5556	776 155		270	42 140	733	526	747	107	
ching: (3rd in A.L.)												
YER	W L	ERA	G	GS C	G SHO	SV	IP H	R	ER	HR	BB	
ott	3 1	4.75	15		0 0		47.1 38	27		5	36	
illera	4 5	2.35	63	0	0 0		69.0 44	20	25 18	3	30	
erson	5 11	4.96	29		2 0	0 1	34.1 148	82	74	24	42	
iks	1 1	5.71	5 56		0 0	0	17.1 21 77.1 70	15	11	1	12	
rosian	5 3	4.42	56		0 0		77.1 70	42	38	11	35	
ian	0 0 2 2	7.36	15		0 0 0 0		18.1 28 33.0 34	16	15	4	/	
ns kson	20 8	4.09 3.18	8 32	32	5 3		33.0 34 04.0 189	15 80	15 72	13	10 71	
hrie	7 5	4.32	41	12	ň		98.0 116	52	47	11	41	
ch	1 2	3.61	50		0 0		67.1 82	28	27	3	14	•••
ris	18 12	3.43	35	35 1	0 2		46.2 226	107	94	18	92	•••
gle	0 1	4.05	7		0 0	0	20.0 28	9	9	3	7	
ani	16 9	2.99	34		4 1		44.0 225	84	81	23	40	
me	1 0	5.11			0 0		12.1 11	7	7	1	4	
t is	8 3	4.54 2.63	15 40		0 0		71.1 66 89.0 76	37	36 26	13 4	28 19	
ALS	95 67	3.69	162	2			49.1 1402	652	595	139	488	ő
		000000000000000000000000000000000000000	1992	TWINS	STATIST	ICS	navellovine					
ting: (1st in Majors) YER	AVG	G	AB	R	н тв	2B	3B HR	RBI	BB	SO	SB	8
0	.143	8	14		2 3	1	0 0	2	0	4	0	
vn	.067	35	15	8	1 1	0	0 0	0	2	4	2	
ett	.250	56	76	71		4	0 0	2	6	12	6	
h is	.214	100 138	182	14 3 63 12	9 55 8 195	<u>8</u>	<u>1</u> 2 2 12	22	11	37 76		
ne	.246	146	439	53 10		23	0 7	39	19	83	6	
ner Der	.307	140	502	58 15		25	0 9	73	26	22	0	
	.294	25	51	7 1	5 18	3	0 0	2	5	6	Ö	
ek	.244	112	394	52 9	6 161	20	0 15	58	71	56	5	
ensen	.310	22 155	58	5 1	8 19	1	0 0	5	3	11	1	
blauch	.297	155	600			19	6 2	56	88	60	34	
in	.246	115	337	38 8		18	1 6	42	28	43		
S	.249 .315	129 156	409 600	50 10 101 18		18 31	222 6 16	35	34 64	61	6	
	.315	127	418	101 18 44 11		16	6 16 3 12	75 71	17	106 90	26	
k		42	105	10 2		1b 4	0 0	/1	1/	90 17	4	
:k 10Z	200				2	0		0	·····	·····*//		•••
k ioz liarulo	.200	7	6									
k 102 Harulo KS	.200 .333 .329	7 160	639	104 21		38	4 19	110	44	97	17	13
k 107 Ilarulo Ks Kett 100es	.333 .329 .200	7 160 3	639 5	104 21	0 313 1 1				0	0	17 0	
ik jooz jiarulo ks kett nones oulet	.333 .329 .200 .190	7 160 3 73	639 5 137	104 21 0 15 2	0 313 1 1 6 38	38	4 19 0 0 1 1	110 1 16		0 26	3	
k 107 Diarulo KS Kett 100es	.333 .329 .200	7 160 3	639 5	104 21 0 15 2	0 313 1 1 6 38 6 8	38	4 19 0 0	110 1	0	0		

				1992	TWI	NS ST	ATIST	ICS							
Pitching: (3rd in A.L.)			33.0		2815			3.21						1100	
PLAYER	W	- 1	ERA	G	GS	CG	SHO	SV	IP.	H	R	ER	HR	BB	S
Abbott	0	0	3.27	6	0	0	0	0	11.0	12	4	- 4	1	5	. 1
guilera	2	6	2.84	64	0	0	0	41	66.2	60	28	21	7	17	5
anks	4	4	5.70	16	12	0	0	0	71.0	80	46	45	6	37	3
asian	1	0	2.70	6	0	0	0	0	6.2	7	2	2	0	1	
dens	6	3	2.83	52	0	0	0	3	76.1	65	26	24	1	36	5
rickson	13	12	3.40	32	32	5	3	0	212.0	197	86	80	18	83	10
0ZZO	0	0	27.00	2	0	0	0	0	1.2	7	5	5	2	0	
luthrie	2	3	2.88	54	0	- 0	0	5	75.0	59	27	24	7	23	7
ipper	3	3	4.42	25	0	0	0	0	38.2	40	23	19	8	14	2
rueger	10	6	4.30	27	27	2	2	0	161.1	166	82	77	18	46	8
lahomes	3	4	5.04	14	13	0	0	0	69.2	73	41	39	5	37	4
miley	16	9	3.21	34	34	5	2	0	241.0	205	93	86	. 17	65	16
ipani	16	11	3.97	34	34	4	1	0	220.0	226	103	97	17	48	13
rombley	3	2	3.30	10	7	0	0	0	46.1	43	20	17	5	17	3
/ayne		3	2.63	41	. 0	0	0	0	48.0	46	. 18	14	2	19	2
lest	1		6.99	9	3	0	0	0	28.1	32	24	22	3	20	1
/illis	7	3	2.72	59	0	0	0	1	79.1	73	25	24	4	- 11	4
TOTALS	90	72	3.70	162		16	13	50	1453.0	1391	653	598	121	479	92

				1993	I TWI	NS ST	ATISTI	CS							
Batting: (8th in A.L.)	010				316										
PLAYER	a control for or	AVG	G	AB	R	H	TB	2B	3B	HR	RBI	BB	SO	SB	GE
Becker		.286	3	7	3	2	4	2	0	0	0	5	4	1	
Brito		.241	27	54	8	13	27	2	0	4	9	1	20	0	
Bruett		.250	17	20	2	5	7	2	0	0	1	1	4	0	
Bush		.156	35	45	1	7	9 79	2	0	0	3	7	13	0	
lale		.333	69	186	25 52	62 161	79	6	1	3	27	18	17	2	330
larper		.304	147	530	52	161	225	26	1	12	73	29	29	1	1
locking		.139	15	36	7	5	6	1	0	0	0	6	8	1	
Irbek		.242	123	392	60	95	183	11	1	25	83	71	57	4	1
orgensen		.224	59	152	15	34	44	7	0	1	12	10	21	55.1	
noblauch		.277	153	602	82	167	208	27	4	2	41	65	44	29	
arkin		.264	56	144	17	38	50	7			19	21	16	0	
ee		.152	15	33	3	5	6	1	0	0	4	1	4	0	
.eius		.167	10	18	Δ	3	3	Ô		0			Δ		
Mack		.276	128	503	66	139	207	30	4	10	61	41	76	15	
				12	66 2 36	2	3	1	0	0		Α	2	0	
Maksudian McCarty		.167 .214	<u>5</u> 98	350	36	<u>2</u> 75	100	15	2	2	2 21 33	19	80	2	1
Meares		.251	111	346	33	87	107	14	3	Õ	22		52	A	
Munoz		.233	104	326	34	76	128	11	·······	13	38	25	97		
Pagliarulo		.292	83	253	31	74	107	16	·····	3	23	25 18	34	6	
Parks		.200	7	20	31		10/	0			43	10	2		
uckett		296	156	622		184	295	39	3	22	90	47	93	V	
Reboulet		258	109	240	89 33	62	73	8		44	89 15	35	37	2	1
Stahoviak		.193	20	57	33	02	15				13	33	22		
Nehster Vehster				106	1	11		4			1				
venster Vinfield		.198	49 143	547	14	148	26 242	27	2	21	8	11	8		
										21	76	45	106	2	
TOTALS		.264	162	5601	693	1480	2158	261	27	121	642	493	850	83	15
Pitching: (13th in A.L.) PLAYER	W		ERA	G	GS	CG	SHO	SV	IP	н	R	ER	HR	BB	
Aguilera	4	3	3.11	65	0	0	0	34	72.1	60	25	25	9	14	·
	4	3	0.11	03	U	U	U	04	14.1	00	23	23	J	14	

ritting. (10th in A.L.)	
PLAYER	
Aguilera	

FLATER	W		ERM	u	นง	UU	SHU	21	IF.	. п	n n	ER	пп	DD	30
Aguilera	4	3	3.11	65	0	0	0	34	72.1	60	25	25	9	14	59
Banks	- 11	12	4.04	31	30	0	0	0	171.1	186	91	77	17	78	138
Brummett	2	1	5.74	5	5	0	0	0	26.2	29	17	17	3	15	10
Casian	5	3	3.02	54	0	0	0	- 1	56.2	59	23	19	1	14	31
Deshaies	11	13	4.41	27	27	1	0	0	167.1	159	85	82	24	51	80
Erickson	8	19	5.19	34	34	1	0	0	218.2	266	138	126	17	71	116
Garces	0	0	0.00	3	0	0	0	0	4.0	4	2	0	0	2	3
Guardado	3	8	6.18	19	16	0	0	0	94.2	123	68	65	13	36	46
Guthrie	2	1	4.71	22	0	0	0	0	21.0	20	11	11	2	16	15
Hartley	1	2	4.00	53	0	0	0	1	81.0	86	38	36	4	36	57
Mahomes	1	5	7.71	12	5	0	0	0	37.1	47	34	32	8	16	23
Merriman	1	1	9.67	19	0	0	0	0	27.0	36	29	29	3	23	14
fapani	12	15	4.43	36	35	3	1	0	225.2	243	123	111	21	57	150
rombley	6	6	4.88	44	10	0	0	2	114.1	131	72	62	15	41	85
lsamis	1	2	6.19	41	0	0	0	- 1	68.1	86	51	47	9	27	30
Willis	3	0	3.10	53	0	0	0	5	58.0	56	23	20	2	17	44
TOTALS	71	91	4.71	162	100	- 5	3	44	1444.1	1591	830	756	148	514	901

			199	4 TW	INS S	TATIST	TICS							
Batting: (5th in A.L.)		5 X 5	6 8 1			Anna Car	Tool '			10,187		77.5	1600	
PLAYER	AVG	G	AB	R	Н	TB	2B	3E	HR.	RBI	BB	SO	SB	GDP
Becker	.265	- 28	98	12	26	32	3	(1	8	13	25	6	- 2
Cole	.296	105	345	68	102	139	15		4	23	44	60	29	3
Dunn	.229	14	35	2	8	13	5	(0	4	1	12	0	1
Hale	.263	67	118	13	31	43	9	() 1	11	16	14	0	2
Hocking	.323	11	31	3	10	13	3	(0	2	0	4	2	1
Hrbek	.270	81	274	34	74	115		() 10	53	37	28	0	8
Knoblauch	.312	109	445	85	139	205	45		5 5	51	41	56	35	13
Leius	.246		350	57	86	146	16		14	49	37	58	2	9
Mack	.333	81	303	55	101	171	21		15	61	32	51	4	11
Mahomes	.000	22	0	1	0	0	0) (0	0	0	0	0	0
McCarty	.260	44	131	21	34	49	8		1	12	7	32	2	3
Meares	.266		229	29	61	81	12	1	2	24	14	50	5	3
Munoz	.295	75	244	35	72	124	15		11	36	19	67	0	4
Parks	.191	31	89	6	17	26	6		1	9	4	20	0	2
Puckett	.317	108	439	79	139	237	32		3 20	112	28	47	6	11
Reboulet	.259	74	189	28	49	71	11		3	23	18	23	0	6
Walbeck	.204	97	338	31	69	96	12		5	35	17	37	1	7
Winfield	.252	77	294	35	74	125	15			43	31	51	2	7
TOTALS	.276	113	3952	594	1092	1686	239	23	103	556	359	635	94	93

				1994	TWI	NS ST	ATIST	ICS							
Pitching: (28th in Majors)		Wo s						300		JE I	2003	O A		100	0.1
PLAYER	W	1.3	ERA	G	GS	CG	SHO	SV	IP	Н	R	ER	HR	BB	SO
Aguilera	1	4	3.63	44	0	0	0	23	44.2	57	23	18	7	10	46
Campbell	1	0	2.92	14	0	0	0	0	24.2	20	8	8	2	5	15
Casian	1	3	7.08	33	0	0	0	1	40.2	57	34	32	11	12	18
Deshaies	6	12	7.39	25	25	0	0	0	130.1	170	109	107	30	54	78
rickson	8	11	5.44	23	23	2	1	0	144.0	173	95	87	15	59	104
Garagozzo Garagozzo	0	0	9.64	7	0	0	0	0	9.1	9	10	10	3	13	3
Guardado	0	2	8.47	4	4	0	0	0	17.0	26	16	16	3	4	8
	4	2	6.14	50	2	0	0	. 1	51.1	65	43	35	8	18	38
lahomes	9	5	4.73	21	21	0	0	0	120.0	121	68	63	22	62	53
lerriman	0	1	6.35	15	0	0	0	0	17.0	18	13	12	0	14	10
ulido	3	7	5.98	19	14	0	0	. 0	84.1	87	57	56	17	40	32
chullstrom	0	0	2.77	9	0	0	0	1	13.0	13	7	4	0	5	13
tevens	5	2	6.80	24	0	0	0	0	45.0	55	35	34	6	23	24
apani	- 11	. 7	4.62	24	24	4	1	0	156.0	181	86	80	13	39	91
rombley	2	0	6.33	24	0	0	0	0	48.1	56	36	34	10	18	32
lillis	2	4	5.92	49	0	0	0	3	59.1	89	48	39	6	12	37
TOTALS	53	60	5.68	113	WAT	6	4	29	1005.0	1197	688	634	153	388	602

1995 TWINS STATISTICS															
atting: (4th in A.L.)			- 8 8	9-II	1,50	Sec.	1000	or year	88.	94	000			-	All y
LAYER		WG				н тв	2B	3B	HR	RE	BI B	В	SO	SB	G
ecker		237 10	06 3	92 4	15 9	3 116	15	1	2	3	3 3	14	95	8	0.01
rito		200	5	5	1	1 4	0	0	1		1	0	3	0	
lark		339	5 36 1	09	1 17 3	7 60	0	3	3	1	5	2	11	3	
ole		342 2	28	79 1	10 2 15 2	7 37	3	2	1	1	4	8	15	1	
oomer		257	37 1	01	15 2	6 46	3	1		1		9	11	0	
ordova		77 13	37 5	12 8	31 14	2 249	27	4	24	8	4 5	2	111	20	
ınn		000	5 9 1	6	0 10 2	0 0	0	0	(0 8 1	1	3	0	
ale		262 (9 1	03	0 2	7 37	4	0	2	1	8 1	1	20	0	
ocking		200	9	25	4	5 9	0	2	(2	2	- 1	
gram		125 333 13	4	8	0	1 1	0		11		1	2 8	1	0	
oblauch		33 13	36 5	38 10	7 17		34	8	11		3 7	8	95	46	
wton		317	21	60 1	1 1	9 28 2 130	4		1	1	2	7	11	1	
ius		47 1		72 5	1 9	2 130	16		4	4	5 4	9	54	2	
aas				57	11 1 51 9 5 1		4	0			5	7	11	0	
asteller		237	71 1	98 2	21 4	7 68	12		3			8	19	1	
cCarty		18 2 69 1	25	55	10 1	2 17	3				4	5	18 68	0	
eares		269 1	16 3	90	7 10	5 168	19	4	12	4	9 1	5		10	
erullo		82		95	19 5 15 11 33 16	5 74	14		- 1	2	7 1 8 1	4	27	0	
unoz, P		301 10)4 3	76 4	15 11	3 184	17 39	0	18	5	8 1	9	86	. 0	
ickett		314 13	37 5	38 8	33 16		39	0	23	9	9 5	6	89	3	
aabe		14	6 37 2	14	4 39 6 28 7	3 3	0	0	(1	1	0	0	
eboulet		92 8	37 2	16 3	39 6	3 86	11 19	0	4	2	3 2 3 3	7	34	1	
ahoviak		266	94 2										61	5	
			74	63 2	28 7		19				J				
albeck ITALS		257 1 279 1	15 3	93	10 10	1 124	18 270	1	1	4	4 2	5	71	105	
albeck ITALS itching: (28th in Majors)		257 1: 2 79 1 4	15 3 14 50	93 4 05 7 (10 10 13 139	1 124 8 2096	18 270	34	120	66	4 2 2 47	1	916	105	
albeck ITALS itching: (28th in Majors) LAYER Uullera		257 1: 279 14	15 3 14 50 ERA 2.52	93 2 05 70 G (0 22	10 10 03 139 6S C	1 124 8 2096 G SHO	18	1 34 IP 25.0	120 120	66	4 2 2 47 R E	5	71 916 HR		
albeck ITALS itching: (28th in Majors) LAYER LUIIera Impbell		257 1: 279 14	15 3 14 50 ERA 2.52 4.66	93 2 05 70 G (0 22	10 10 03 139 6S C	1 124 8 2096 G SHO	18 270 SV 12	1 34 IP 25.0 9.2	120 120	66	4 2 2 47 R E 7	1 1 R 7 5	71 916 HR	105 BB 6	
albeck TALS tching: (28th in Majors) AYER uilera impbell ckson	W 1	257 1 279 14 L 1 0	ERA 2,52 4,66 5,95	93 70 70 70 6 0 0 0 0 0 0 0 0 0 0 0 0 0 0	33 139 3 139 3 0 0 0 15	1 124 8 2096 G SHO	18 270 SV 12 0	1 34 IP 25.0	1 120 H	66	4 2 2 47 R E 7 5 5 5 5 5 5 5 5 5 5 5 5 5 5 5 5 5 5	1 1 7 5	71 916 HR 2 0	105 BB 6 5 32	
albeck TALS tching: (28th in Majors) AYER willera impbell ckson arardado	W 1	257 1 279 14 L 1 0 6 9	ERA 2.52 4.66 5.95	93 70 70 70 8 93 93 93 93 93 93 93 93 93 93 93 93 93	33 139 3 139 3 0 0 0 15	1 124 8 2096 G SHO	18 270 SV 12	1 34 1P 25.0 9.2 87.2 91.1	1 120 H	66	4 2 2 47 R E 7 5 5 5 5 5 5 5 5 5 5 5 5 5 5 5 5 5 5	1 1 7 5	71 916 HR	105 BB 6 5 32 45	
albeck TALS TALS AVER uilera mpbell ckson ardado thrie	W 1	257 1 279 14 L 1 0 6 9 3	ERA 2.52 4.66 5.95 5.12 4.46	93 70 70 70 8 93 93 93 93 93 93 93 93 93 93 93 93 93	10 10 13 139 28 C 0 0 0 15 5 0	1 124 8 2096 G SHO 0 0 0 0 0 0 0 0 0 0 0	18 270 SV 12 0 0	1 34 1 25.0 9.2 87.2 91.1 42.1	1 120 H 20 8 102 99 47	66	4 2 2 47 R E 7 5 5 5 5 5 5 5 5 5 5 5 5 5 5 5 5 5 5	1 1 7 5	71 916 HR 2 0 11 13	105 BB 6 5 32 45	
albeck TTALS TICHING: (28th in Majors) AVER Unilera Impbell Cickson Iardado Ithrie Itris	W 1	257 1. 279 14 L 1 0 6 9 3 5	ERA 2.52 4.66 5.95 5.12 4.46 8.82	93 70 70 70 6 0 0 0 0 0 0 0 0 0 0 0 0 0 0	10 10 13 139 28 C 0 0 0 15 5 0	1 124 8 2096 G SHO 0 0 0 0 0 0 0 0 0 0 0 0 0	18 270 SV 12 0 0 2 0	1 34 IP 25.0 9.2 87.2 91.1 42.1 32.2	1 120 H 20 8 102 99 47 50	66 66 6 6 5	4 2 47 R E 7. 5 1 5 4 5 2 2 5 3	75 82	71 916 HR 2 0 11 13 5	105 BB 6 5 32 45 16 16	
albeck TALS TALS TALS TACHING: (28th in Majors) AYER Juliera Juniphell Junip	W 1	257 1. 279 14 L 1 0 6 9 3 5 3	ERA 2.52 4.66 5.95 5.12 4.46 8.82 8.67	93 4 05 70 6 (22 6 15 51 36 7 6	10 10 13 139 3S C 0 0 15 5 0 6 6	1 124 8 2096 0 0 0 0 0 0 0 0 0 0 0 0 0 0 0	18 270 SV 12 0 0 2 0 0	IP 25.0 9.2 87.2 91.1 42.1 32.2 27.0	1 120 H 20 8 102 99 47 50	66 66 6 6 5	4 2 47 R E 7. 5 1 5 4 5 2 2 5 3	75 82	71 916 HR 2 0 11 13	105 BB 6 5 32 45	
albeck ITALS ITALS ITALS ITALS AVER UUllera ampbell cickson aurdado utthrie arris wwkins sysman	W 1	L 1 0 6 9 3 5 5 3 0 0	ERA 2.52 4.66 5.95 5.12 4.46 8.82 8.67 7.00	93 4 05 70 6 0 22 6 15 5 16 7 6 6	33 139 3 139 3 0 0 0 0 5 5 0 0 6 6 6 0 0 0 0 0 0 0 0 0	1 124 8 2096 G SHO 0 0 0 0 0 0 0 0 0 0 0 0 0 0 0 0 0	18 270 SV 12 0 0 2 0 0	IP 25.0 9.2 87.2 91.1 42.1 32.2 27.0 9.0	120 120 20 8 102 102 99 47 50	66 66 6 6 5	4 2 47 R E 7. 5 1 5 4 5 2 2 5 3	7 7 5 8 8 2 2 1 1 2 2 2 6 7 7	71 916 HR 2 0 11 13 5 5 3	105 BB 6 5 32 45 16 16 12 4	
ulbeck TALS TALS TATER AVER JUIETA JUIETA AUTOR W 1	L 1 0 6 9 3 5 5 3 0 2	ERA 50 ERA 5.52 4.66 5.95 5.12 4.46 8.82 8.867 7.700	93 4 95 70 70 10 10 10 10 10 10 10 10 10 10 10 10 10	10 10 10 139 139 139 139 139 139 139 139 139 139	1 124 8 2096 G SHO 0 0 0 0 0 0 0 0 0 0 1 0 0 0 0 0	18 270 SV 12 0 0 0 0 0 0 0 0 0 0 0 0 0 0 0 0 0 0	IP 25.0 9.2 87.2 91.1 42.1 32.2 27.0 9.0 48.1	120 120 120 102 102 103 47 50 399 122	4 4 66 66 66 66 66 66 66 66 66 66 66 66	R E 7 7 5 1 5 4 5 2 2 2 5 3 9 2 8 8 4 4	7 5 8 2 1 1 2 2 6 7 6 6	71 916 HR 2 0 11 13 5 5 3 2	105 BB 6 5 32 45 16 16 12 4 24		
ulbeck TALS TALS TALS AYER Ullera mpbell ckson ardado thrine rris wwkins sman ngenbeck hobmes	W 1	L 1 1 0 6 9 3 5 3 5 3 0 2 10	ERA 50 ERA 50 4.66 5.95 5.12 4.46 8.82 8.67 7.00 8.57	93 2 05 70 6 (15 1 36 7 6 6 18 47	10 10 10 10 13 139 139 139 139 139 139 139 139 139	1 124 8 2096 0 0 0 0 0 0 0 0 0 0 0 0 0 0 0 0 0 0 0	18 270 SV 12 0 0 0 0 0 0 0 0 3	I 1 34 250 250 250 9.2 87.2 91.1 42.1 32.2 27.0 9.0 48.1 94.2	120 120 120 102 102 99 47 50 39 122 66	66 66 66 5 2 3 3 2	4 2 47 R E 7 5 1 5 4 5 2 2 2 5 3 9 2 8 8 4 4 6	7 5 8 2 1	71 916 HR 2 0 11 13 5 5 3 2 16 22	105 BB 6 5 32 45 16 16 12 4 24 47	
ulbeck TALS TALS TATER Ullera mynbell cksen ardado thrhe rris wwins rsman genbeck homes inog, 0	W 1	L 1 0 6 9 3 5 3 0 2 10 10	ERA 2.52 4.66 5.95 5.12 4.46 8.82 8.67 7.00 8.57 5.60 7.66 6.00 8.57 6.60	93 4 05 70 6 (222 6 51 36 7 6 6 18 47	10 10 10 13 139 139 139 139 139 139 139 139 139	1 124 8 2096 0 0 0 0 0 0 0 0 0 0 0 0 0 0 0 0 0 0 0	18 270 SV 12 0 0 0 0 0 0 0 0 3	I 1 34 IP 25.0 9.2 9.1 42.1 32.2 27.0 9.0 48.1 94.2 35.1	120 120 120 102 102 99 47 50 39 122 66	66 66 66 5 2 3 3 2	4 2 47 R E 7 7 5 1 5 4 5 2 2 2 5 3 9 2 8 4 4 6 8 4 8 8	R 7 7 5 8 2 2 1 1 2 2 6 6 7 7 6 6 7 7 2 2	71 916 HR 2 0 11 13 5 5 3 2	105 BB 6 5 32 45 16 16 12 4 24 47	
albeck TTALS TTALS AVER JUIETA JUIE	W 1	L 1 0 6 9 3 3 0 2 10 10 10 10 10 10 10 10 10 10 10 10 10	ERA 2.52 4.66 5.55 5.12 4.46 8.82 8.67 7.00 8.57 6.37 6.50 7.59	93 2 05 70 6 [222 6 15 51 36 7 6 6 6 18 47 10	33 139 35 C 0 0 0 0 5 5 5 0 6 6 6 0 0 4 7 7 3 3 2 2	1 124 8 2096 0 0 0 0 0 0 0 0 0 0 0 0 0 0 0 0 0 0 0	18 270 SV 12 0 0 0 0 0 0 0 0 0 0 0 0 0 0 0 0 0 0	I 1 34 250 9.2 87.2 91.1 42.1 32.2 27.0 9.0 48.1 94.2 35.1, 61.2	120 120 20 20 20 20 39 47 50 39 12 12 66 66 68	4 66 66 6 6 6 6 6 6 6 6 6 6 6 6 6 6 6 6	4 2 4 7 4 7 4 7 4 7 7 7 7 5 1 5 4 5 2 2 2 5 9 2 8 8 4 4 6 6 8 2 9 5 5 9 5 5 9 5 5 9 5 5 9 5 5 9 5 5 9 5 5 9 5 5 9 5 5 9 5 5 9 5 5 9 5 5 9 5 5 9 5 5 9 5 5 9 5 5 5 9 5 5 9 5 5 5 9 5 5 9 5 5 9 5 5 9 5 5 9 5 5 9 5 5 9 5 5 9 5 5 9 5 5 9 5 5 9 5 5 9 5 5 9 5 5 9 5 5 9 5 5 9 5 5 9 5 5 9 5 5 9 5 9 5 5 9 5 9 5 5 9 5 9 5 5 9 5 5 9 5 5 9 9 5 5 9 9 5 5 5 9 9 5 5 5 9 9 5 5 9 9 5 5 5 9 9 5 5 9 9 5 5 9 9 5 5 9 9 5 5 9 9 5 5 9 9 5 5 9 9 5 5 9 9 5 5 9 9 5 5 9 9 5 5 9 9 5 5 9 9 5 5 9 9 5 5 9 9 5 5 9 9 5 5 9 9 5 5 9 9 5 5 9 9 9 5 5 9 9 5 5 9 9 5 5 9 9 9 5 5 9 9 5 5 9 9 9 5 5 9 9 9 5 5 9 9 9 5 5 9 9 9 5 5 9 9 9 5 5 9 9 9 5 5 9 9 9 5 5 9 9 9 5 5 9 9 9 5 9 9 9 5 5 9 9 9 5 9 9 9 5 9 9 9 9 5 9 9 9 9 9 9 5 9	R 7 7 5 8 2 2 1 1 2 2 6 6 7 7 2 2 2 2 2	71 916 HR 2 0 11 13 5 5 2 16 22 6	105 BB 6 5 32 45 16 16 12 4 24 47 17	
ulbeck TALS TALS TATER Ullera mynbell ckson ardado thine rris wwins rsman genbeck homes nonz, Q rra dde	W 1	L 1. 1. 0 6. 9 33 5 5 3 0 2 10 1 1 5 14	ERA 2.52 4.66 5.55 5.12 4.46 8.82 8.67 7.00 8.57 6.37 6.50 7.59	93 2 05 70 6 [222 6 15 51 36 7 6 6 6 18 47 10	10 10 10 10 13 139 139 139 139 139 139 139 139 139	1 1248 2096 SHO 0 0 0 0 0 0 0 0 0 0 0 0 0 0 0 0 0 0 0	18 270 SV 12 0 0 0 0 0 0 0 0 0 0 0 0 0 0 0 0 0 0	I 1 34 IP 25.0 9.2 87.2 91.1 42.1 32.2 27.0 9.0 48.1 94.2 35.1 61.2 181.0	120 120 20 20 102 99 97 47 47 50 39 12 100 100 100 100 100 100 100 100 100	4 66 66 65 22 22 24 4 7 7 5 5 5 11	4 2 4 7 4 7 4 7 4 7 7 7 7 7 7 7 7 7 7 7	R 7 7 5 8 2 2 1 1 2 2 6 6 7 7 2 2 2 2 7 7	71 916 HR 2 0 11 13 5 5 3 2 16 22 6 11 32	105 BB 6 5 32 45 16 12 4 24 27 47 77 22 47	
albeck TTALS TTALS TACHING: (28th in Majors) AYER guilera mybell ckskon ardado thine tris wwins rris wwins rsman ingenbeck homes noo, 0 trea dike bestson	W 1 0 0 4 4 4 5 5 0 0 0 0 0 0 0 0 0 0 0 0 0	L 1 0 6 9 3 3 0 2 2 10 11 1 1 5 1 1 4 1 0 0	ERA 2.52 4.66 5.595 5.12 4.46 8.82 8.867 7.00 8.57 5.56 6.37 5.56 6.32 3.88 3.88 3.88 3.88 3.88 3.88 3.88 3	93 70 70 70 70 70 70 70 70 70 70 70 70 70	10 10 10 139 1399 1399 1399 1399 1399 13	1 124 8 2096 6 SHO 0	18 270 SV 12 0 0 0 0 0 0 0 0 0 0 0 0 0 0 0 0 0 0	I 1 34 IP 25.0 9.2 87.2 91.1 32.2 27.0 9.0 9.0 9.4 2.1 94.2 35.1 61.2 181.0 51.2	120 120 20 8 99 95 56 39 12 100 40 40 40 41 41 41 41 41 41 41 41 41 41 41 41 41	4 66 66 66 66 66 66 66 66 66 66 66 66 66	4 2 4 7 4 7 4 7 4 7 7 7 7 7 7 7 7 7 7 7	R 7 7 5 8 2 2 1 1 2 2 6 6 7 7 2 2 2 2 7 7	71 916 HR 2 0 11 13 5 5 3 2 16 22 16 11 32 4	105 BB 6 55 32 45 16 12 4 47 17 24 47 27 31	
ulbeek TALS TALS Leching: (28th in Majors) AYER ullera mybell ckson ardadu thrie rris wwins ssman angenbeek homes none, O rra dke bertson driguez	W 1 0 0 4 4 5 5 0 0 0 0 4 4 2 2 1 1 1 2 2 5 5	L 1 0 6 6 9 3 3 0 2 2 10 11 5 14 0 0 6 6 14 0 0 0 0 0 0 0 0 0 0 0 0 0 0 0 0 0 0	ERA 2.52 4.66 5.95 5.12 4.46 8.82 8.67 7.59 5.32 3.38 3.5 5.38	93 70 70 70 70 70 70 70 70 70 70 70 70 70	10 10 10 13 139 139 139 139 139 139 139 139 139	1	18 270 SV 12 0 0 0 0 0 0 0 0 0 0 0 0 0 0 0 0 0 0	I 1 34 IP 25.0 9.2 87.2 97.1 42.1 32.2 27.0 9.0 48.1 94.2 181.0 51.2 90.1	120 120 220 8 102 99 95 39 12 13 14 40 40 40 48 83 199 48	4 4 66 66 66 66 66 66 66 66 66 66 66 66	R E 77	R 7 7 5 8 2 2 1 2 2 6 6 7 7 2 2 2 2 4 4	71 916 HR 2 0 11 13 5 5 3 2 16 22 6 11 32	105 BBB 6 5 32 45 16 12 4 47 17 22 47 31 47	
albeck TTALS TTALS TACHING: (28th in Majors) AYER uilera impbell ckckson ardado thine tris wikins rris wikins rsman ngenbeck alonnes noor, O trea debetson driguez inflord	W 1 0 0 4 4 4 5 5 0 0 0 0 0 1 1 1 1 1 1 2 5 5 0 0 0	L 1 0 6 6 9 3 3 0 0 1 1 1 1 1 1 1 1 1 1 1 1 1 1 1 1	ERA 2.52 4.66 5.595 5.12 4.46 8.82 8.67 7.00 8.857 5.50 5.50 5.50 5.50 5.50 5.50 6.60 7.759 5.32 8.85 5.30 6.60 7.50 7.50 7.50 7.50 7.50 7.50 7.50 7.5	93	10 10 10 13 139 139 139 139 139 139 139 139 139	1 1248 2096 6 SHO 0 1 0 0 0 0 0 0 0 0 1 0 0 1 0 0 1 0 0 1 0	18 270 SV 12 0 0 0 0 0 0 0 0 0 0 0 0 0 0 0 0 0 0	I 1 34 IP 25.0 9.2 87.2 97.1 42.1 32.2 27.0 9.0 9.0 48.1 94.2 35.1 61.2 181.0 51.2	120 120 120 120 120 100 100 100	4 66 66 66 66 66 66 66 66 66 66 66 66 66	R E 7 7 5 1 5 2 2 2 5 3 9 2 9 8 2 9 5 2 10 8 8 2 9 5 2 10 8 8 2 4 4 5 1 1 1 1 1	R 7 7 7 5 5 5 6 6 7 7 2 2 2 7 7 2 4 4 1	71 916 	105 BB 6 5 32 45 16 16 12 4 47 17 22 47 31 47 47 47 17 16	
ulbeek TALS TALS Locking: (28th in Majors) AYER ullera mybell ckson ardado thrie rife wkins ssman genbeek homes none, O rra dke bertson driguez enford hullstrom	W 1 0 4 4 5 5 5 0 0 0 0 0	L 1 0 0 0 0 0 0 0 0 0 0 0 0 0 0 0 0 0 0	ERA 2, 50 ERA 2, 52 4, 66 6, 95 5, 12 4, 44 6, 8, 82 8, 67 7, 00 8, 57 5, 37 6, 60 7, 59 5, 32 5, 38 5, 38 5, 38 5, 38 6, 88	93	10 10 10 13 139 139 139 139 139 139 139 139 139	1 124 8 2096 0	18 270 SV 12 0 0 0 0 0 0 0 0 0 0 0 0 0 0 0 0 0 0	I 1 34 IP 25.0 9.2 97.2 97.2 97.0 9.0 98.2 99.1 161.2 181.0 90.1 181.0 90.1 181.0 90.1	120 120 120 120 120 120 120 120 120 120	4 66 66 66 66 66 66 66 66 66 66 66 66 66	R E 7	R 7 7 5 8 2 2 1 2 2 2 7 7 2 2 4 4 1 1 6 6	71 916 	105 BB 6 5 32 45 16 16 12 4 24 47 17 22 47 31 47 6 6 16 16 17 17 17 21 21 21 21 21 21 21 21 21 21	
ulbeck TALS TALS TACHING: (28th in Majors) AYER uilera mybell ckson ardado thine rris wwkins sman ggenBeck homes norz, 0 rra cke cke che driguez driguez driguez driguez driguez driguez endred hullstrom	W 1 0 4 4 5 5 0 0 0 0 0 4 4 2 1 1 1 1 1 1 1 1 1 1 1 1 1 1 1 1 1	L 1. 1. 0. 0. 0. 0. 0. 0. 0. 0. 0. 0. 0. 0. 0.	ERA 2.52 4.66 5.95 5.12 4.46 6.8.82 8.67 7.00 8.67 7.00 8.65 5.32 3.83 5.30 5.30 5.30 5.30 5.30 5.30 5.30 5.3	93	10 10 10 13 139 139 139 139 139 139 139 139 139	1 124 8 2096 0 SHO 0 0 0 0 0 0 0 0 0 0 0 0 0 0 0 0 0 0 0	18 270 SV 12 0 0 0 0 0 0 0 0 0 0 0 10 0 0 0 0 0 0	I 1 34 IP 25.0 25.0 91.1 32.2 91.1 32.2 27.0 94.1 35.1 35.1 35.1 36.1 36.2 47.0 65.2	120 120 8 8 102 99 44 102 100 40 48 83 199 16 66 66 66 66	4 4 66 66 66 66 66 66 66 66 66 66 66 66	R E 7.7.5.1 55.4 55.2 2.2 2.2 2.8 8 4.4 66.8 2.2 2.1 1.0 1.0 1.0 1.0 1.0 1.0 1.0 1.0 1.0 1	R 7 7 5 8 8 2 2 1 1 2 2 2 2 7 7 2 2 4 4 1 1 6 6 7 7 7 7 7 7 7 7 7 7 7 7 7 7 7 7	71 916 HR 2 0 11 13 5 5 3 2 16 22 6 11 32 4 8 7 8 14	105 BB 6 5 32 45 16 12 47 17 24 47 17 31 47 31 47 22 22 22 23 23 23 24 24 24 24 24 24 24 24 24 24	
albeek TALS TALS TALS TALS TALS TALS TALS TALS	W 1 0 4 4 5 5 5 0 0 0 0 0 0	L 1 0 0 6 0 0 4 111	ERA 2.52 4.66 5.95 5.12 4.46 8.82 8.82 8.67 7.00 8.57 6.60 7.59 5.32 8.83 5.38 5.38 5.38 5.39 6.89	93	10 10 10 13 139 139 139 139 139 139 139 139 139	1 124 8 2036 6 SHO 0	18 270 SV 12 0	I 1 34 IP 25.0 25.0 87.2 91.1 42.1 32.2 27.0 9.0 48.1 94.2 181.0 51.2 47.0 65.2 182.2 182.3	H 120	4 66 66 66 65 22 33 22 55 11 1 26 66 13 3 3 4 4 7 7	R E 7.7. 1 5.5 4 5.5 3 3 9 2 100 8 8 4 4 6 6 8 5 2 2 100 8 8 2 9 5 5 1 1 1 1 1 1 1 1 1 1 1 1 1 1 1 1 1	R R 7 7 5 8 8 2 2 1 1 2 2 6 6 7 7 7 7 7 7 7 7 7 7 7 7 7 7 7 7	71 916 HR 2 0 111 113 5 5 5 16 22 6 6 11 11 13 3 2 4 4 8 7 8 7 8 8 7 8 8 8 9 10 10 10 10 10 10 10 10 10 10	105 BBB 6 6 5 5 32 45 16 16 12 4 4 24 4 7 17 22 2 47 17 16 22 2 32 34 34 34 34 34 34 34 34 34 34 34 34 34	
albeck TTALS TACHING: (28th in Majors) AYER JUNIERA JU	W 1 0 4 4 5 5 0 0 0 0 4 4 2 1 1 1 1 1 1 2 2 5 5 0 0 0 5 5 6 4 4 4	L 1 0 0 6 9 3 3 0 0 2 10 11 5 14 0 0 0 0 4 11 1 8 8	ERA 2.52 4.66 5.95 6.07 4.92 6.662	93	10 10 10 13 139 139 139 139 139 139 139 139 139	1 1248 2096 G SHO 0 0 0 0 0 0 0 0 0 1 0 0 0 0	18 270 3V 12 0 0 0 0 0 0 0 0 0 0 0 0 0 0 0 0 0 0	IP 25.0 25.0 25.0 25.0 25.0 25.0 25.0 25.0	120 120 20 20 95 102 95 102 102 103 104 44 44 48 93 104 105 105 105 105 105 105 105 105	4 4 66 66 66 66 66 66 66 66 66 66 66 66	R E 7 7 7 7 7 7 7 7 7 7 7 7 7 7 7 7 7 7	R 7 7 5 5 8 8 2 2 2 2 2 2 2 7 7 2 2 2 2 4 4 1 1 6 6 7 7 3 3 3 1 1	71 916 HR 2 0 11 13 5 5 3 2 16 22 6 11 32 4 8 7 8 14	105 BB 6 5 32 45 16 12 47 17 24 47 17 31 47 31 47 22 22 22 23 23 23 24 24 24 24 24 24 24 24 24 24	
albeek TALS TALS TALS TALS TALS TALS TALS TALS	W 1 0 4 4 5 5 0 0 0 0 0 4 4 2 1 1 1 1 1 1 1 1 1 1 1 1 1 1 1 1 1	L L 1 0 6 6 9 3 5 5 0 0 2 10 10 10 10 10 10 10 10 10 10	ERA 2.52 4.66 5.95 6.07 4.92 6.662	93	10 10 10 13 139 139 139 139 139 139 139 139 139	1 124 8 2036 6 SHO 0	18 270 SV 12 0	I 1 34 IP 25.0 25.0 87.2 91.1 42.1 32.2 27.0 9.0 48.1 94.2 181.0 51.2 47.0 65.2 182.2 182.3	1 120	4 4 666 666 6 6 5 5 5 2 2 2 2 2 2 2 2 2 2 2 2 2 2 2	R E 7 7 7 7 7 7 7 7 7 7 7 7 7 7 7 7 7 7	R R 7 7 5 8 8 2 2 1 1 2 2 6 6 7 7 7 7 7 7 7 7 7 7 7 7 7 7 7 7	71 916 HR 2 0 111 113 5 5 5 16 22 6 6 11 11 13 3 2 4 4 8 7 8 7 8 8 7 8 8 8 9 10 10 10 10 10 10 10 10 10 10	105 BBB 6 6 5 5 32 45 16 16 12 4 4 24 4 7 17 22 2 47 17 16 22 2 32 34 34 34 34 34 34 34 34 34 34 34 34 34	

TEN-OR-MORE YEARS WITH TWINS PLAYER YEARS PLAYER YEARS										
PLAYER	YEARS	PLAYER	YEARS							
Joe Mauer	15 (2004-18)	Rick Aguilera	11 (1989-99)							
Tony Oliva	15 (1962-76)	Bert Blyleven	11 (1970-76, 85-88)							
Harmon Killebrew	14 (1961-74)	Denny Hocking	11 (1993-03)							
Kent Hrbek	14 (1981-94)	Justin Morneau	11 (2003-13)							
Jim Kaat	13 (1961-73)	Michael Cuddyer	11 (2001-11)							
Glen Perkins	12 (2006-17)	Bob Allison	10 (1961-70)							
Randy Bush	12 (1982-93)	Greg Gagne	10 (1983-92)							
Rod Carew	12 (1967-78)	Gary Gaetti	10 (1981-90)							
Torii Hunter	12 (1997-2007, 15)	Jim Perry	10 (1963-72)							
Kirby Puckett	12 (1984-95)	Rich Reese	10 (1964-73)							
Brad Radke	12 (1995-06)	Roy Smalley	10 (1976-82, 85-87)							
Eddie Guardado	12 (1993-03, 08)									

hatting: (3rd in A.L.) LAYER CAYER rede coomer ordova urant ale cocking collins elb noblauch awton ears bolltor yers uinlan aabe eboulet alahowak	291 14 300 6 296 6 309 14 210 8 276 8 197 4 242 323 9 341 15 258 7 267 16	0 20, 5 233, 5 569, 0 81, 5 87, 9 127, 1 422, 8 322	92 153 2 6 34 69 97 176 15 17 8 24	TB 228 8 119 272	2B 31 0	3B HR 4 12 1 0	RBI	BB 68	SO SI	B GDP 9 14
rede comer cordova urrant ale cocking clivin collins ely noblauch awton eares bolitor byers uunlan aabe	300 9 9 9 9 9 9 9 9 9 9 9 9 9 9 9 9 9 9	0 20, 5 233, 5 569, 0 81, 5 87, 9 127, 1 422, 8 322	2 6 34 69 97 176 15 17 8 24	8 119 272				68		9 14
oomer ordova urant ale ocking oldins ely noblauch awavon eares louiter yers uunlan aabe	296 9 309 14 210 4 276 8 197 4 242 12 323 9 341 15 258 7 267 15	95 233 15 569 10 81 15 87 19 127 11 422 18 322	34 69 97 176 15 17 8 24	119 272	12		71	1	118 1	A 1
ordova urant ele scking lilin lilin lilin lily obblauch wyton aares olitor yers juildan aabe	309 14 210 4 276 8 1197 4 242 12 323 9 341 15 258 1 267 15 341 16	15 569 10 81 35 87 19 127 21 422 98 322	97 176 15 17 8 24			1 12	41	17	24	3 10
lle cking cking lilins	.197 4 242 12 323 9 341 15 258 7 267 15 341 16	85 87 19 127 21 422 98 322	15 17 8 24		46	1 16	111	53	96 1	1 18
cking Illins Ily Ily wrton ares Illior ers inlan abe	.197 4 242 12 323 9 341 15 258 7 267 15 341 16	19 127 21 422 98 322	8 24	20	3	0 0	5	10	15	32
illins oblauch wton aranes olitor jers inidan aabe boulet	.242. 12 .323. 9 .341. 15 .258. 7 .267. 15 .341. 16	21 422 98 322	16 25	32 34	6	0 1	16 10	10 8	6 24	3 3
oblauch wton arares Jiltor ers Jinlan abe boulet	.323 9 .341 15 .258 7 .267 15 .341 16		71 102	167	26	0 13	53	71	102	6 9 0 17
wton ares littor ers inlan abe boulet	.258 7 .267 15 .341 16		41 104	147	17	4 6	47	71 23	53 10	
aares Jilitor Pers Jinlan Jabe Boulet	.341 16	578		299 92	35	14 13 1 6	72 42	98	74 4: 28	
olitor rers inlan ialbe boulet	.341 16	9 252 52 517	34 65 66 138	202	26	7 8	67	28 17	90	46. 9 19
inlan labe boulet	286 9	660	99 225	309	41	8 9	113	56	72 1	8 21
aabe Boulet		329	37 94	140	22	36	47	19	.52	0 11
boulet	.000 .222	4 6	0 0 0 2	0 2	0	0 0	0	0	3	0 0 0 0
ahoviak			20 52	61	9	0 0	23	25	34	4 10
	.222 10 .284 13	80 405	72 115	190	30	3 13	61	59	114	3 9
ilbeck ilker	.223 6 .256 2	3 215 25 82	25 48 8 21	64 27	10 6	0 2	24 6	9 4	.34 .13	3 6 2 4
TALS	.288 16			2413		17 118	812		958 143	
			0.7							
ching: (12th in A.L.)										
YER	W	ERA G		SHO		IP H	R	ER	HR BI	B SO
iilera red		5.42 19 5.09 25		0	0 111 0 122		69 73	67 69	20 2	
rea inett		7.90 24	0 0	0	1 27		24	24	7 1	6 13
ardado	6 5 5	5.25 83	0 0	Ö	4 73	.2 61	45	43	12 33	3 74
nsell	3 0 5	5.69 50	0 0	0	3 74	.1 83	48	47	14 3	1 46
vkins	.11	3.20 7. 7.85 10	6 0	0	0 26	.1 .42	24 28	24		9 24 0 15
genbeck iomes	· · · · · · · · · · · · · · · · · · ·	7.85 10 7.20 20		0	0 28 0 45	.2 42 .0 63	28 38	25 36	5 10 10 2	0 15 7 30
nomes chin		7.20 20 3.31 26	0 0	0	0 45	.2 31	21	20	6 1	
ler	1 2	9.23 7	7 0	0	0 26		29	27	7	9 15
ulty	3 2 3	3.79 49	0 0	0	4 57	.0 43	26	24	5 3	5 56
rra		5.04 27	50	0	0 70	.0 88	48 125	47	15 2 40 5	7 50
dke	11 16 4	1.46 35	35 3	0	0 232 0 186	.0 231 .1 197	125	115	40 5	7 148 6 114
berton driguez	13 14	5.12 36 5.05 38		3 n	0 186 2 206		113 129	106 116	22 110 27 70	
uriguez rafini	0 1 10	0.05 38 1	1 0	0		.1 7	129	110	1	2 1
evens	3 3 4	1.66 49		0	11 58	.0 58	31	30	12 2	5 29 5 57
ombley		3.01 43		0	6 68		24	23	2 2	5 57
OTALS	78 84 5	5.28 162	13	5	31 1439	.2 1561	900	844	233 58	1 959
Batting: (3rd in A.L.)		G AB		TB		BB HR	RBI	BB	SO SI	
ecker rede	.264 13 .274 6	32 443 51 190	61 117 25 52	175 74	22	3 10	45 21	62 21	130 1 38	74 7 i
olbrunn	281 7	0 217	24 61	90	14	0 5	26	8	38	7
oomer	.298 14	10 523	63 156	229	30	2 13	85	22	91	4 11
ordova	.246 10	378	44 93	164	18	4 15	51	30	92	5 13
cking	.257 11	5 253	28 65	91	12	4 2	25	18	51	3 <u>6</u> 0 0
inter ckson	.254 4	1 0 19 130	0 0 19 33	0 46	0	1 3	0 21	0	21	0 <u>0</u> 2 2
lly	.287 7	5 247	39 71 117 178	109	19	2 5	37	17	50	
oblauch	.287 7 .291 15	6 611		251	26	10 9	58	84	84 62	7 4 2 11
tham	.182 1	5 22	4 4	5	1	0 0	1	0	8 (0 0
wton eares	.248 14 .276 13			191 180	29 23	3 14 3 10	60 60	76 18	81	// 7 9
ller,D	.273 2	25 66	5 18	25	1	0 2	13	2	12	0 2
litor	.305 13	5 538	63 164	234	32	4 10	89	45	73 1	1 8
ers	.267 6	2 165	24 44	72	11	1 5	28	16	29 () 4
IZ haviak	.327 1	5 49 1 275		22 110	3	0 1 10	6 33	24	19 73	J 1
hoviak inbach	.229 9 .248 12	275	33 63 60 111	176	27	1 12	33 54	35	106	5/ 6 14
entin	.286	4 7	1 2	2	0	0 0	0	0	3 (0 0
WILLIAM TO THE PARTY OF THE PAR	.237 5	2 156	15 37	55	7	1 3	16		30	7 5
ilker			0 2	2	0	0 0	- 1	0		0 1
ker :hers	.111 16	5634	772 1522	2303	305	10 132	730	495 1	121 15	1 117
ker :hers	.111 16 .270 16									
ker hers ALS							R	rn.	HR BI	
ılker chers TALS tching: (12th in A.L.) AYER	.270 16 W L	ERA G		SHO		IP H		ER		B SO
lker chers TALS tching: (12th in A.L.) AYER uilera	.270 16 W L 5 4 3	3.82 61	0 0	0	26 68	.1 65	29	29	9 2	8 SO 2 68
lker chers TALS tching: (12th in A.L.) AVER uiltera tred	.270 16 W L 5 4 3 2 10 7	3.82 61 7.68 17	0 0 15 0		26 68 0 77	.1 65 .1 102	29 66	29 66	9 2	2 68 8 33
ulker. chers TALS tching: (12th in A.L.) AYER uilera tred	.270 16 W L 5 4 3 2 10 7	3.82 61 7.68 17	0 0 15 0	0	26 68 0 77 0 19	.1 65 .1 102	29 66	29 66 17	9 2	2 68 8 33
liker chers TALS tching: (12th in A.L.) AVER uileta tred wers ardado	.270 16 W L 5. 4. 3 2. 10. 7 0. 3. 8 0. 4. 3	3.82 61 7.68 17 3.05 5 3.91 69	0 0 15 0 5 0 0 0	0	26 68 0 77 0 19 1 46	.1 65 .1 102 .0 27 .0 45	29 66 20 23	29 66 17 20	9 2: 20 2: 2 1	2 68 8 33 8 7 7 54
lier - Ching: (12th in A.L.) - VER - Ulleta - red - red - vers - wris	.270 16 W L 5 4 5 2 10 7 0 3 8 0 4 6 12	3.82 61 7.68 17 3.05 5 3.91 69 5.84 20 2.46 6	0 0 15 0 5 0 0 0 20 0 2 0	0 0 0 0	26 68 0 77 0 19 1 46 0 103 0 13	.1 65 .1 102 .0 27 .0 45 .1 134 .0 23	29 66 20 23 71	29 66 17 20 67	9 2: 20 2: 2 7 1 19 4	2 68 8 33 8 7 7 54
liver Library Chings: (12th in A.L.) LYER LIBRARY LYER LIBRARY LYER LYE	270 16 W L 5 4 5 2 10 7 0 3 0 4 6 6 12 5 0 0 12	3.82 61 7.68 17 3.05 5 3.91 69 5.84 20 2.46 6 7.63 13	0 0 15 0 5 0 0 0 20 0 2 0 7 0	0 0 0 0 0	26 68 0 77 0 19 1 46 0 103 0 13 0 48	.1 65 .1 102 .0 27 .0 45 .1 134 .0 23 .1 64	29 66 20 23 71 18 49	29 66 17 20 67 18 41	9 2: 20 2: 7 1: 19 4: 4 8 2:	2 68 8 33 8 7 7 54
liver. hers hers iALS cohing: (12th in A.L.) vver uilder red vers	270 16 W L 5 4 5 2 10 7 0 3 8 0 4 6 12 6 0 0 1 1 1 5 1	3.82 61 7.68 17 3.05 5 3.91 69 5.84 20 2.46 6 7.63 13 5.87 29	0 0 15 0 5 0 0 0 20 0 7 0 0 0	0 0 0 0 0 0	26 68 0 77 0 19 1 46 0 103 0 13 0 48 1 30	.1 65 .1 102 .0 27 .0 45 .1 134 .0 23 .1 64 .2 29	29 66 20 23 71 18 49 20	29 66 17 20 67 18 41 20	9 2: 20 2: 7 1: 19 4: 4 8 2: 8 1:	2 68 8 33 8 7 7 54
ker khrs ALS ching: (12th in A.L.) VYER uilera red vers vridado vkins us us us us us us us us us	.270 16 W L 5 4 5 0 3 8 0 4 6 12 5 0 0 0 12 1 5 1 1 5 1 1 0 0 18	3.82 61 7.68 17 3.05 5 3.91 69 5.84 20 2.46 6 7.63 13 5.87 29 3.36 11	0 0 15 0 5 0 0 0 0 0 0 0 0 0 0 0 0 0 0 0	0 0 0 0 0	26 68 0 77 0 19 1 46 0 103 0 13 0 48 1 30 0 8	.1 65 .1 102 .0 27 .0 45 .1 134 .0 23 .1 64 .2 29 .1 19	29 66 20 23 71 18 49 20	29 66 17 20 67 18 41 20	9 2: 20 2: 2 7 1. 19 4 4 8 2: 8 1: 0 1	2 68 8 33 8 7 7 54
ker hers ALS ching: (12th in A.L.) VER leiga ed ed ess. dradado kins IS kins IS m, T	.270 16 W L 5 4 5 2 10 7 0 3 6 1 12 6 1 1 5 1 1 5 1 1 0 0 8	3.82 61 7.68 17 3.05 5 3.91 69 5.84 20 2.46 6 7.63 13 5.87 29 3.36 11 3.87 35	0 0 0 15 0 0 5 0 0 0 0 0 0 0 0 0 0 0 0 0	0 0 0 0 0 0	26 68 0 77 0 19 1 46 0 103 0 13 0 48 1 30 0 8 0 239	.1 65 .1 102 .0 27 .0 45 .1 134 .0 23 .1 64 .2 29 .1 19 .2 238	29 66 20 23 71 18 49 20 17	29 66 17 20 67 18 41 20 17	9 2: 20 2: 7 1. 19 4 4 . 8 2: 8 1: 0 1. 28 44	2 68 8 33 8 7 7 54 7 58 9 9 3 26 0 23 1 6 8 174
eer hers ALS ching: (12th in A.L.) YER elera ed ed ers rdade kins is ert fy y n	270 16 W L 5 4 5 2 10 7 0 3 8 0 4 6 6 12 5 1 5 1 1 5 1 1 0 0 12 20 10 3	3.82 61 7.68 17 3.05 5 3.91 69 5.84 20 2.46 6, 7.63 13 3.87 29 3.36 11 3.87 35 4.58 42	0 0 15 0 0 0 0 0 20 0 7 0 0 0 0 0 0 0	0 0 0 0 0 0	26 68 0 77 0 19 1 46 0 103 0 13 0 48 1 30 0 8 0 239 0 74	.1 65 .1 102 .0 27 .0 45 .1 134 .0 23 .1 64 .2 29 .1 19 .2 238 .2 87	29 66 20 23 71 18 49 20 17 114	29 66 17 20 67 18 41 20 17 103 38	9 22 20 24 7 1 19 4 4 3 8 2 8 1 0 1 28 44 11 22	2 68 8 33 8 7 7 54 7 58 8 9 3 26 0 23 1 6 8 174 8 44 0 69
ker hers ALS ching: (12th in A.L.) YER elera eld ers res rdade kkins is, erf, ly, m ke heie ertson	270 16 W L 2 10 2 2 10 3 4 5 5 6 12 5 1 5 1 5 1 5 1 5 1 5 1 5 1 5 1 5 1	3.82 61 68 17 3.05 5 5.84 20 2.46 6 6.3 13 8.87 29 3.36 11 3.87 35 4.58 42 5.69 31	0 0 0 15 0 0 0 0 0 0 0 0 0 0 0 0 0 0 0 0	0 0 0 0 0 0 0 0 0	26 68 0 77 0 19 1 46 0 103 0 13 0 48 1 30 0 8 0 239	.1 65 .1 102 .0 27 .0 45 .1 134 .0 23 .1 64 .2 29 .1 19 .2 238 .2 87 .0 169	29 66 20 23 71 18 49 20 17	29 66 17 20 67 18 41 20 17	9 2: 20 2: 2 1 7 11 19 4 4 8 2: 8 1: 0 1. 28 44 11 2: 19 7:	2 68 8 33 8 7 7 54 7 58 8 9 3 26 0 23 1 6 8 174 8 44 0 69
ker hers ALS ching: (12th in A.L.) VER ed ed ed ed ers rrlado frido	## L	3.82 61 6.68 17 3.05 5 3.91 69 5.84 20 2.46 6 7.63 13 3.87 29 3.36 11 3.87 35 4.58 42 4.56 9 31 4.62 43 3.42 6	0 0 0 15 0 0 0 0 0 0 0 0 0 0 0 0 0 0 0 0	0 0 0 0 0 0 0 0 0 0 0 0 0	26 68 0 77 0 19 1 46 0 103 0 13 0 48 1 30 0 8 0 239 0 74 0 147 0 142 0 26	.1 65 .1 102 .0 27 .0 45 .1 134 .0 23 .1 64 .2 29 .1 19 .2 238 .2 87 .0 169 .0 169 .1 147 .1 147 .1 127	29 66 20 23 71 18 49 20 17 114 41 105 82	29 66 17 20 67 18 41 20 17 103 38 93 73 10	9 22 20 21 2 4 7 1 119 4 4 8 2 8 11 0 1. 28 4 11 21 19 71	2 68 8 7 7 54 7 58 9 3 3 26 0 23 1 6 8 174 8 44 9 665 1 15
licer chings: (12th in A.L.) YER illera eed eed vers viriables illera i	270 16 W L 5 4 2 10 0 0 3 0 4 6 12 1 1 5 1 1 5 1 0 0 0 1 1 20 0 0 2 3 8 8 12 3 8 12 3 8 6 2 2 1 1	3.82 61 6.68 17 3.05 5 3.91 69 5.84 20 2.46 6 7.63 13 3.87 29 3.36 11 3.87 35 4.58 42 4.56 9 31 4.62 43 3.42 6	0 0 0 15 0 0 0 0 0 0 0 0 0 0 0 0 0 0 0 0	0 0 0 0 0 0 0 0 0 0 0 0 0 0 0 0 0 0 0	26 68 0 77 0 19 1 46 0 103 0 13 0 48 1 30 0 8 0 239 0 74 0 147 0 142 0 26	.1 65 .1 102 .0 27 .0 45 .1 134 .0 23 .1 64 .2 29 .1 19 .2 238 .2 87 .0 169 .0 169 .1 147 .1 147 .1 127	29 66 20 23 71 18 49 20 17 114 41 105 82 11	29 66 17 20 67 18 41 20 17 103 38 93 73 10 23	9 22 20 21 2 4 7 1 119 4 4 8 2 8 11 0 1. 28 4 11 21 19 71	2 68 8 7 7 54 7 58 7 58 9 3 26 0 23 1 6 8 174 8 174 8 44 0 65 1 15
liver. Iching: (12th in A.L.) VER Uildra Ged. Wes. Ardado Wes. Ardado Wes. Mer.	## L	3.82 61 6.68 17 3.05 5 3.91 69 5.84 20 2.46 6 7.63 13 3.87 29 3.36 11 3.87 35 4.58 42 4.56 9 31 4.62 43 3.42 6	0 0 0 15 0 0 0 0 0 0 0 0 0 0 0 0 0 0 0 0	0 0 0 0 0 0 0 0 0 0 0 0 0 0 0 0 0 0 0	26 68 0 77 0 19 1 46 0 103 0 48 1 30 0 239 0 74 0 142 0 26 0 26 1 115	.1 65 .1 102 .0 27 .0 45 .1 134 .1 23 .1 64 .2 29 .1 19 .2 238 .2 87 .1 19 .2 238 .2 87 .1 147 .1 27 .1 147 .1 27 .0 45 .1 134 .1 147 .1 147 .1 27 .1 147 .1 27 .1 12 27 .1 147 .1 12 27 .1 147 .1 12 27 .1 147 .1 147 .1 147 .1 127 .1 147 .1 147	29 66 20 23 71 18 49 20 17 114 41 105 82 11 23 46	29 66 17 20 67 18 41 20 17 103 38 93 73 10 23 46	9 22 20 21 2 4 7 1 119 4 4 8 2 8 11 0 1. 28 4 11 21 19 71	2 68 8 7 7 54 7 58 7 58 9 3 26 0 23 1 6 8 174 8 174 8 44 0 65 1 15
ulker chers TALS tching: (12th in A.L.) AYER ullera tred	270 16 W L 5 4 5 2 10 0 0 4 6 12 0 0 0 1 1 1 1 1 0 0 0 1 2 1 1 1 1 0 0 0 1 2 1 3 3 6 2 1 3 6 2 1 1 3 7 4 4 8 8 13 4	8.82 61 6.68 17 8.91 69 6.84 20 6.46 6 6.63 13 6.87 29 3.36 11 8.87 35 6.58 42 6.69 31 6.69 31 6.62 43 3.42 6 9 6	0 0 0 15 0 0 0 0 0 0 0 0 0 0 0 0 0 0 0 0	0 0 0 0 0 0 0 0 0 0 0 0 0 0 0 0 0 0 0	26 68 0 77 0 19 1 46 0 103 0 13 0 48 1 30 0 8 0 239 0 74 0 147 0 142 0 26	.1 65 .1 102 .0 27 .0 45 .1 134 .1 64 .2 29 .2 29 .2 29 .2 29 .2 238 .2 287 .0 169 .1 147 .1 27 .0 41 .2 200 .2 200	29 66 20 23 71 18 49 20 17 114 41 105 82 11	29 66 17 20 67 18 41 20 17 103 38 93 73 10 23	9 22 20 21 2 4 7 1 119 4 4 8 2 8 11 0 1. 28 4 11 2 19 7 12 6 11 1	2 68 33 3 8 7 7 54 6 7 5 8 8 9 3 3 26 3 1 1 1 1 1 1 1 1 1 1 1 1 1 1 1 1 1 1

1996 TWINS STATISTICS

Batting: (9th in A.L.)				1998	TW	NS ST	ATISTI	CS							
		You s			RISI		4800	8,6		ile III		(a) (A)		100	Ø.
		AVG	G	AB	R	Н	TB	2B	3B	HR	RBI	BB	SO	SB	GD
comer cordova		.276	137 119	529 438	54 52	146 111	215 165	22	1	15 10	72 69	18 50	72 103	2	2
ates		.249	107	333	31	83	107	15	Ō	3	42	36	46	3	
ocking		.202	110	198	32	40	57	6	1	3	15	16	44	2	
unter oskie		.138	6 11	17 29	0	4	5 7	0	0	1	2 2	2	6 10		
atham		.160	34	94	14	15	19	1	0	1	5	13	36	4	
awton leares		278	152 149	557 543	91 56	155 141	266 200	36 26	6	21	77 70	86 24	64 86	16	1
lerced		.289	63	204	22	59	86	12	0	5	33	17	29	·····	•••••
lientkiewicz		.200	8	25 502		5	6 192	1	0	0	2	4	3	1	
lolitor ixon		.281	126 110	502 448	75 71	141 133	192 154	29 6	5	4	69 20	45 44	41 56	9	1
ichoa	• • • • • • • • • • • • • • • • • • • •	.257	94	249	35	64	88	14	2	2	25	10	35 72	6	
Irtiz		.277	86	278	47	77	124	20	0	9	46	39		1	
ierzynski have		.300	19	10 40	1	3 10	3 16	0	0	0	1 5	3	2 10	0	
tahoviak		.105	9	19	ĺ	2	5	0	Ö	i	1	0	7	Ô	
teinbach		.242	124	422	45	102	173	25	2	14	54	38	89	0	1
alentin Valker		198	55 143	162 528	11 84	32 167	50 250	41		3 12	<u>18</u> 62	11 47	30 65	0 19	1
itchers		.313	162	16	1	5	5	0	0	0	1	0	9	0	
OTALS	200	.266	162	5641	734	1499	2193	285	32	115	691	506	915	112	15
itching: (8th in A.L.)															
'ICOING: (810 IN A.L.) 'LAYER	w	100	ERA	G	GS	CG	SHO	SV	IP	Н	R	ER	HR	ВВ	S
guilera	- W - 4	9	4.24	68	0	0	0 SHU	38	74.1	75	35	35 -	HK 8	15	5
aptist	0	Ĭ	5.67	13	0	0	0	0	27.0	34	18	35 17	5	11	1
arrasco	4	2	4.38	63	0	0	0	1	61.2	75	30	30	4	31	. 4
uardado awkins	3 7	14	4.52 5.25	79 33	33	0	0	0	65.2 190.1	66 227	34 126	33 111	10 27	28 61	10
iller	0	2	3.86	14	0	0	0	0	23.1	25	10	10	0	- 11	2
ilton	8	14	5.64	32	32	1	0	0	172.1	195	113	108	25 13	70 24	10
organ aulty	4	2	3.49 4.94	18 19	1/	0	0	0	98.0 23.2	108 25	41 16	38 13	13	10	5 1
adke	12	14	4.30	32	32	5	1	0	213.2	238	109	102	23	43	14
tchie	0	0	5.63	15	0	0	0	0	24.0	30	17	15	1	9	2
odriguez ampson	4	6 0	6.56 1.56	20	11	0	0	0	70.0 17.1	88 10	58	51	6 n	30	6 1
erafini	7	4	6.48	5 28	2 9	0	0	0	75.0	95	3 58	3 54	0 10	6 29	- 4
windell	3	3	3.66	52	0	0	0	2	66.1	67	27	27	10	18	4
ewksbury rombley	6	13	4.79 3.63	26 77	25	1	0	0	148.1 96.2	174 90	82 41	79 39	19 16	20 41	6
OTALS	70	92	4.75	162		7	8	42	1447.2	1622	818	764	180	457	95
		AVG .277	137	481	R 69	H 133	TB 190	2B 21	3B	HR 10	RBI 46	BB 37	SO 89	SB 14	GDI
llen oomer ordova ummings avidson		.277 .263 .285 .263 .136 .255	137 127 124 16 12 110	481 467 425 38 22 306	69 53 62 1 3 40	H 133 123 121 10 3 78		2B 21 25 28 0 0 13		HR 10 16 14 1 0	RBI 46 65 70 9 3	37 30 48 3 0 34	89 69 96 7 4	14 2 13 2 2 2	1 2
llen oomer oordova ummings avidson aiates uuzman		.277 .263 .285 .263 .136 .255 .226	137 127 124 16 12 110 131	481 467 425 38 22 306 420	69 53 62 1 3 40 47	133 123 121 10 3 78 95	190 198 197 13 3 104 116	21 25 28 0 0 13 12		10 16 14 1 0	46 65 70 9 3 38 26	37 30 48 3 0 34 22	89 69 96 7 4 56 90	14 2 13 2 2 2 1	1 2
llen oomer oordeva ummings avidson ates uzman ooking		.277 .263 .285 .263 .136 .255 .226	137 127 124 16 12 110 131 136	481 467 425 38 22 306	69 53 62 1 3 40 47	133 123 121 10 3 78 95 103	190 198 197 13 3 104 116 146	21 25 28 0 0		10 16 14 1 0	46 65 70 9 3 38 26 41	37 30 48 3 0 34 22 22	89 69 96 7 4 56 90	14 2 13 2 2 1 9	1 1 2 2
llen conner ordrova ummings awidson ates uzman ceking unter nes		.277 .263 .285 .263 .136 .255 .226 .267 .255 .289	137 127 124 16 12 110 131 136 135 95	481 467 425 38 22 306 420 386 384 322	69 53 62 1 3 40 47 47 52 54	133 123 121 10 3 78 95 103 98 93	190 198 197 13 3 104 116 146 146	21 25 28 0 0 13 12 18 17 24		10 16 14 1 0	46 65 70 9 3 38 26 41 35 44	37 30 48 3 0 34 22 22 26 17	89 69 96 7 4 56 90 54 72 63	14 2 13 2 2 2 1	1 1 2 2
len popmer prelova prelova prelovation etes prelovation prelovatio		277 263 285 263 136 255 226 267 255 289 310	137 127 124 16 12 110 131 136 135 95	481 467 425 38 22 306 420 386 384 322 342	69 53 62 1 3 40 47 47 52 54 42	133 123 121 10 3 78 95 103 98 93 106	190 198 197 13 3 104 116 146 146 148	21 25 28 0 0 13 12 18 17 24 21		10 16 14 1 0 3 1 7 9 9	46 65 70 9 3 38 26 41 35 44 58	37 30 48 3 0 34 22 22 26 17 40	89 69 96 7 4 56 90 54 72 63	14 2 13 2 2 1 9 11 10 3	1 1 2 2
llen oomer ordova ummings avidson ales uzuman oeking umter unes sskie stham		277 263 285 263 136 255 226 267 255 289 310 091 259	137 127 124 16 12 110 131 136 135 95	481 467 425 38 22 306 420 386 384 322	69 53 62 1 3 40 47 47 52 54	133 123 121 10 3 78 95 103 98 93	190 198 197 13 3 104 116 146 146 148 160 2	21 25 28 0 0 13 12 18 17 24		10 16 14 1 0	46 65 70 9 3 38 26 41 35 44 58 3	37 30 48 3 0 34 22 22 26 17	89 69 96 7 4 56 90 54 72	14 2 13 2 2 1 9 11 10	1 1 2 2
llen oorder ordeva ummings avidson ates uzuman ooking under enes sakie stham awdon enetkiewicz		277 263 285 263 136 255 226 267 255 289 310 091 259 229	137 127 124 16 12 110 131 136 135 95 117 14 118	481 467 425 38 22 306 420 386 384 322 22 406 327	69. 53. 62. 1. 3. 40. 47. 52. 54. 42. 1. 58. 34.	133 123 121 10 3 78 95 103 98 93 106 2 105 75	190 198 197 13 3 104 116 146 148 160 2 144 108	21 25 28 0 0 13 12 18 17 24 21 0 18 21		10 16 14 1 0 3 1 7 9 9 11 0 7	46 65 70 9 3 38 26 41 35 44 58 3 54 32	37 30 48 3 0 34 22 22 26 17 40 0 57	89 69 96 7 4 56 90 54 72 63 72 13 42 51	14 2 13 2 2 1 9 11 10 3 3 4 0 26	1 1 2 1 1 1 1 1 1 1 1 1 1 1 1 1 1 1 1 1
llen oonmer ordova ummings vordson eles uzman ooking uinter enes siskie stham withou		277 263 285 263 136 255 226 267 255 289 310 091 259 229	137 127 124 16 12 110 131 136 135 95 117 14	481 467 425 38 22 306 420 386 384 322 22 406 327	69. 53. 62. 1. 3. 40. 47. 47. 52. 54. 42. 1. 58. 34. 1.	133 123 121 10 3 78 95 103 98 93 106 2 2 105 75	190 198 197 13 3 104 116 146 148 160 2 144 108	21 25 28 0 0 13 12 18 17 24 21 0		10 16 14 1 0 3 1 7 9 9	46 65 70 9 3 38 26 41 35 44 58 3 3 54 32	37 30 48 3 0 34 22 22 26 17 40 0	89 69 96 7 4 56 90 54 72 63 72 13 42 51 12	14 2 13 2 2 2 1 1 9 11 10 3 4 0 0 1	1 1 2 1 1 1 1 1 1 1 1 1 1 1 1 1 1 1 1 1
llen oomer ordova ummings volkson eles uzman ocking unter nees soskie atham who lientkiewicz rtiz tiz tiz tiz tetnybak		277 263 285 263 136 255 226 267 255 289 310 091 259 229 000 273 284	137 127 124 16 16 12 110 131 135 95 117 14 118 118 10 9	481 467 425 388 22 306 420 386 384 322 406 327 20 22 338	69 53 62 1 3 40 47 47 52 54 42 1 58 34 1 3 3 3 3 3 3 3 40 47 47 52 54 42 13 58 58 58 58 58 58 58 58 58 58	133 123 121 10 3 78 95 103 98 93 106 2 105 75 0 6	190 198 197 13 3 104 116 146 148 160 2 144 108 0 8	21 25 28 0 0 13 12 12 18 17 24 21 0 18 21 0 2 18 21 16		10 16 14 1 0 3 1 7 9 9 11 0 0 7	46 65 70 9 3 38 26 41 35 44 58 3 54 32 0	37. 30. 48. 3. 0. 34. 22. 26. 17. 40. 0. 57. 43. 1. 38.	89 69 96 7 4 56 90 54 72 63 72 13 42 51 12 4	14 2 13 2 2 1 9 11 10 3 4 4 0 26 1	1 1 2 2 2 2 1 1 1 1 1 1 1 1 1 1 1 1 1 1
llen oorder oordova ummings evolkon ates stes uzman ooking unter ones ooskie atham atham atham iteritiewicz rtiz teirypski teiribach alantin		277 263 285 263 265 265 226 267 255 289 310 091 259 229 000 273 284 248	137 127 124 16 16 12 110 131 136 135 95 117 14 118 10 9	481 467 425 38 22 306 420 386 384 322 342 22 20 20 20 327 20 22 338 327 20 327 20 328 328 348 329 349 349 349 349 349 349 349 34	69 53 62 1 3 40 47 47 52 54 4 1 58 34 1 3 3 3 3 40 2 2 2 2 2 3 3 3 3 3 3 3 3 3 4 3 3 3 3 4 3 3 3 3	133 123 121 10 3 78 95 103 98 93 106 2 2 105 75 0 6 96	190 198 197 13 3 104 116 146 146 148 160 2 144 108 108 108 108 108 108 108 108 108 108	21 25 28 0 0 13 12 18 17 24 21 0 18 21 0 2 18 21 0		10 16 14 1 1 0 3 1 7 9 9 11 0 7 2 0 0 4 5	46 65 70 9 3 38 26 41 35 44 58 3 54 32 0 3 42 28	37 30 48 3 3 0 34 22 26 17 40 0 57 43 5 1 38 22	89 69 96 7 4 56 90 54 72 63 72 63 72 13 42 51 12 42 54	14 2 13 2 2 1 9 11 10 3 3 4 0 26 1 0	1 1 2 1 1 1 1 1 1 1 1 1 1 1 1 1 1 1 1 1
llen conner crotova ummings windson ales uzman ockling umter mes sakie stham wwton ientkiewicz ctiz erzynski elenbach		277 263 285 263 136 255 226 267 255 289 310 091 091 229 000 273 284 248 279	137 127 127 126 16 12 110 131 136 135 95 95 117 14 118 10 9	481 467 425 38 22 306 420 386 384 322 342 22 406 327 20 22 338 328 327 320 321 321 322 333 342 342 342 343 344 345 346 347 347 347 347 347 347 347 347	69 53 62 1 3 40 47 47 47 52 54 42 1 58 34 1 3 3 3 5 2 6 2 6 2 6 2 6 2 6 6 6 7 6 7 7 8 7 8 8 8 8 8 8 8 8 8 8 8	133 123 121 10 3 78 95 103 98 93 106 2 105 75 0 6	190 198 197 13 3 104 116 146 148 160 2 144 108 0 8	21 25 28 0 0 13 12 18 17 24 21 0 0 21 18 18 21 0 3 3 3 3 3 3 3 3 3 3 3 3 3 3 3 3 3 3		10 16 14 1 0 3 1 7 9 9 9 11 0 0 0 0 0 0 0 0 0 0 0 0 0 0 0	46 65 70 9 3 38 26 41 58 3 54 58 3 2 0 3 42 2 44 58 44 58 44 54 54 54 54 54 54 54 54 54 54 54 54	37 30 48 33 0 34 22 22 22 26 17 40 0 57 43 5 1 1 3 3 5 2 5 1 5 1 5 1 5 1 5 1 5 1 5 1 5 1 5 1	89 69 96 7 4 56 90 54 72 63 72 13 42 51 12 4 54 54 38	14 2 13 2 2 1 9 11 10 3 4 0 26 1 0 0 0	1 1 2 2 1 1 1 1 1 1 1 1 1 1 1 1 1 1 1 1
llen oonder ordova ummings avidson ates uzuran ooking unter nes sskie atham avidon eentklewicz tiz tiz eerynski eenthach alker tichers		277 263 285 263 265 265 226 267 255 289 310 091 259 229 000 273 284 248	137 127 124 16 16 12 110 131 136 135 95 117 14 118 10 9	481 467 425 38 22 306 420 386 384 322 342 22 20 20 20 327 20 22 338 327 20 327 20 328 328 348 329 349 349 349 349 349 349 349 34	69 53 62 1 3 40 47 47 52 54 4 1 58 34 1 3 3 3 3 40 2 2 2 2 2 3 3 3 3 3 3 3 3 3 4 3 3 3 3 4 3 3 3 3	133 123 121 10 3 78 95 103 98 93 106 2 2 105 75 0 6 96	190 198 197 13 3 104 116 146 146 148 160 2 144 108 108 108 108 108 108 108 108 108 108	21 25 28 0 0 13 12 18 17 24 21 0 18 21 0 2 18 21 0	3 3 0 0 0 2 2 2 2 2 2 0 0 0 0 0 0 0 0 0	10 16 14 1 1 0 3 1 7 9 9 11 0 7 2 0 0 4 5	46 65 70 9 3 38 26 41 35 44 58 3 54 32 0 3 42 28	37 30 48 3 3 0 34 22 26 17 40 0 57 43 5 1 38 22	89 69 96 7 4 56 90 54 72 63 72 63 72 13 42 51 12 42 54	14 2 13 2 2 1 9 11 10 3 3 4 0 26 1 0	1 1 2 2 1 1 1 1 1 1 1 1 1 1 1 1 1 1 1 1
llen oonder ordova ummings avidson ales uzuman ooking uinter nes soskie atham man entkiewiz rtiz rergnski eienbach aleertii alker tothers		277 263 285 263 136 255 226 267 255 289 310 091 259 000 273 284 244 248 279 056	137 127 127 126 16 12 110 131 136 135 95 117 14 118 118 10 9	481 467 425 38 22 306 420 386 384 322 22 406 327 20 22 338 218 218	69 53 62 1 3 40 47 47 52 54 42 1 58 3 3 3 3 5 2 6 2 0 0 0 0 0 0 0 0 0 0 0 0 0 0 0 0 0	133 123 121 10 3 78 95 103 98 93 105 75 0 6 96 54 148	190 198 197 13 3 104 116 146 148 160 2 2 14 108 0 8 132 83 211	21 25 28 0 0 13 12 12 17 24 21 0 0 18 21 0 0 2 13 13 17 24 21 18 21 21 21 21 21 21 21 21 21 21 21 21 21	3 3 0 0 2 2 3 3 2 2 2 0 0 0 0 4 1 1	10 16 14 1 0 3 3 1 7 9 9 9 11 0 7 2 0 0 4 5 5	46 65 70 9 3 38 26 41 35 44 54 32 3 42 28 42 28	37 30 48 3 3 0 34 22 22 22 17 40 0 57 43 5 1 38 22 38 22 38 39 40 30 30 30 30 30 30 30 30 30 30 30 30 30	89 69 96 7 4 56 90 54 72 63 72 72 63 13 42 51 12 4 4 54 39 83	14 2 13 2 2 2 1 9 11 10 3 4 4 0 26 1 0 0 2 2 1 0 0 0 1 1 0 0 0 0 0 0 0 0 0	1 1 2 2 2 2 2 2 2 2 2 2 2 2 2 2 2 2 2 2
llen oonder ordova ummings avidson ates uzuran ooking unter nes sskie stham wwton lentklewicz tiz eerynski leinbach aleker tichers otraks itching; (9th in A.L.)		277 263 285 263 136 255 226 267 255 289 310 091 259 000 273 284 244 248 279 056	137 127 124 16 12 110 131 136 95 117 14 118 118 10 9 101 78 143 161	481 467 425 38 22 306 420 386 420 384 322 22 406 327 20 22 338 218 218 531 18	69 53 62 1 3 40 47 47 52 54 42 1 58 34 1 3 3 3 3 5 6 2 6 6 6 6 6 6 6 6 6 6 6 6 6 6 6 6 6	133 123 121 10 3 78 95 103 98 93 106 75 75 6 96 94 148 148	190 198 197 13 3 3 104 116 146 146 146 146 108 0 0 8 132 83 211 2110	21 25 28 0 0 13 12 18 17 24 21 0 18 21 0 2 16 12 37 0 28 28 28 29 20 20 20 20 20 20 20 20 20 20	3 1 3 0 0 2 2 2 2 2 2 2 0 0 0 0 4 4 1 4 0 0 3 3 3 0 0 0 0 0 0 0 0 0 0 0 0 0 0	10 16 14 1 0 3 3 1 7 9 9 9 11 0 7 2 2 0 0 4 4 6	46 65 70 9 3 3 3 8 26 41 35 44 58 3 54 3 54 3 2 0 3 3 4 4 1 6 6 6 6 6 6 6 6 6 6 6 6 6 6 6 6 6	37 30 48 3 0 34 22 22 22 26 17 40 0 57 43 5 1 1 3 3 5 4 3 5 5 1 7 7 7 8 7 8 7 8 7 8 7 8 7 8 7 8 7 8 7	89 699 96 7 4 56 90 54 72 63 72 63 72 51 11 11 12 4 54 54 59 83 83 8	14 2 2 2 2 1 9 11 10 3 4 4 0 26 1 0 0 26 1 1 0 1 1 1 0 1 1 1 0 0 1 1 1 1 0 1	1 1 2 2 2 1 1 1 1 1 1 1 1 1 1 1 1 1 1 1
llen comer critical ummings awidson ales uzman coking uzman coking unter nes sskie sthan awton inentkiewicz rtiz terzynski teinbach aleieri tohers TOTALS itching: (9th in A.L.) LAYER	W	277 263 285 263 136 255 226 267 255 289 310 091 259 000 273 284 244 248 279 056	137 127 124 16 12 110 131 135 95 117 14 118 10 9 101 78 143 161 161	481 467 425 38 22 306 420 386 420 384 322 342 22 22 22 338 406 327 20 21 22 338 406 327 20 20 20 20 20 20 20 20 20 20	69 53 62 1 3 40 47 47 47 54 42 1 1 3 3 3 5 2 2 2 0 686	133 123 121 10 3 78 98 98 93 106 2 105 75 0 6 6 96 96 96 96	190 198 197 13 3 3 104 116 146 146 148 160 2 144 108 8 132 83 211 2110	21 25 28 0 0 13 12 18 17 21 0 18 21 0 18 21 0 18 21 0 18 21 0 0 18 18 17 21 0 18 18 18 19 10 10 10 10 10 10 10 10 10 10	3 1 3 0 0 2 2 2 2 2 2 2 0 0 0 0 0 0 0 0 0 0	10 16 14 1 0 3 3 1 7 7 9 9 9 11 0 0 7 7 2 0 0 4 5 5 6 0 1 0 0 1 0 0 0 0 0 0 0 0 0 0 0 0 0 0	46 65 70 9 3 38 26 41 35 44 58 3 3 2 0 0 42 2 2 8 46 0 6	37 30 48 3 0 34 22 22 26 17 40 0 57 43 57 43 57 43 57 43 57 43 57 57 43 57 57 57 57 57 57 57 57 57 57 57 57 57	89 699 96 7 4 56 90 54 72 63 72 13 42 51 12 4 39 83 83 8 978	14 2 13 13 2 2 1 1 9 11 10 3 4 0 0 26 1 0 0 118 0 118	1 1 2 2 1 1 1 1 1 1 1 1 1 1 1 1 1 1 1 1
llen oonder ordova ummings avidson ates uzuran ooking uuran ooking o	W 3 2	277 263 285 263 136 255 226 267 255 289 310 091 259 000 273 284 244 248 279 056	137 127 124 16 12 110 131 136 135 95 117 14 118 10 9 101 78 143 161 161 161 161 17 143 161 161 17 18 18 18 19 19 19 19 19 19 19 19 19 19	481 467 425 38 22 306 420 386 420 384 322 342 22 22 22 338 406 327 20 21 22 338 406 327 20 20 20 20 20 20 20 20 20 20	69 53 62 1 3 40 47 47 52 54 42 1 58 34 1 3 3 3 3 5 6 2 6 6 6 6 6 6 6 6 6 6 6 6 6 6 6 6 6	133 123 121 10 3 78 95 103 98 93 106 75 75 6 96 94 148 148	190 198 197 13 3 104 116 146 148 160 2 2 2 4 4 108 0 8 8 132 2 11 2 110 2 110 2 110 3	21 25 28 0 0 13 12 18 17 24 21 0 18 21 0 2 16 12 37 0 28 28 28 29 20 20 20 20 20 20 20 20 20 20	3 1 3 0 0 2 2 2 2 2 2 2 0 0 0 0 4 4 1 4 0 0 3 3 3 0 0 0 0 0 0 0 0 0 0 0 0 0 0	10 166 14 1 1 0 3 3 1 7 7 9 9 11 0 0 7 7 2 2 0 0 0 7 7 0 0 0 0 0 0 0 0 0	46 655 770 9 3 38 26 41 58 35 44 58 3 3 54 32 0 2 2 8 46 0 6 6 41 7 8 8 8 8 8 8 8 8 8 8 8 8 8 8 8 8 8 8	37 30 48 3 0 34 22 22 22 26 17 40 57 43 3 8 22 52 3 50 50 60 60 60 60 60 60 60 60 60 60 60 60 60	89 699 96 7 4 56 90 54 72 63 72 63 72 51 11 11 12 4 54 54 59 83 83 8	14 2 2 2 2 1 9 11 10 3 4 4 0 26 1 0 0 26 1 1 0 1 1 1 0 1 1 1 0 0 1 1 1 1 0 1	1 1 1 1 1 1 1 1 1 1 1 1 1 1 1 1 1 1 1
len popmer pridova pri	2 2	277 263 285 263 263 316 255 226 267 267 269 310 991 229 000 273 284 244 248 268 268 273 279 006 268 268 269 273 273 279 279 279 279 279 279 279 279 279 279	137 127 124 16 16 12 110 131 136 135 95 117 14 118 118 10 9 101 78 143 161 161 161	481 467 425 38 22 306 420 384 322 342 22 406 327 20 22 218 531 18 5495	69 53 62 1 3 40 47 47 47 52 52 54 1 3 3 3 5 2 2 6 6 6 8 6 8 6 8 6 6 6 6 6 6 6 6 6 6	133 123 121 10 3 3 78 95 103 98 93 106 2 105 75 76 96 96 96 148 148 148 1450	190 198 198 197 13 3 104 116 146 146 148 160 2 144 108 8 132 83 211 2110	21 255 288 0 0 0 0 133 122 188 21 0 0 188 21 1 0 2 2 2 3 37 0 0 2 85 5 V	3 3 0 0 2 2 3 2 2 2 2 2 2 0 0 0 0 0 0 0	10 166 14 1 1 3 3 1 7 9 9 9 1 10 0 7 7 2 2 0 0 0 4 5 6 0 105	46 655 770 9 3 38 26 41 41 35 44 35 54 42 28 46 0 643	37 30 48 34 22 22 22 26 17 40 57 47 40 57 57 13 8 22 52 52 52 53 50 50 50 50 50 50 50 50 50 50 50 50 50	89 699 96 7 4 4 56 90 54 572 13 42 112 4 39 83 83 8 978	14 2 2 13 13 2 2 1 9 11 10 3 3 4 0 26 0 0 11 10 10 10 10 10 10 10 10 10 10 10	1 1 1 1 1 1 1 1 1 1 1 1 1 1 1 1 1 1 1
llen oonder ordova ummings avidson ates uzman ocking uzman ocking unter nes soskie than witton mes soskie than witton errynski teinbach aleker tichers OTALS itching: (9th in A.L.) LAYER guilera arrasco uardado	W 3 2 2 2 10 10 10 10 10 10 10 10 10 10 10 10 10	227 263 285 263 263 263 263 263 265 266 267 275 289 310 310 310 310 310 310 310 310	137 127 124 16 12 110 131 136 135 95 117 14 118 118 10 9 101 161 161	481 467 425 38 22 306 420 384 322 342 222 342 406 327 20 22 338 531 18 5495 6 17 39 63 33 84 84 84 85 86 86 86 86 86 86 86 86 86 86	69 53 62 1 1 3 40 47 7 52 54 42 1 1 3 3 3 5 2 2 2 0 0 6 8 6 8 8 9 9 9 9 9 9 9 9 9 9 9 9 9 9 9	133 123 121 10 10 95 103 98 93 106 2 105 75 0 6 96 54 148 1 1450	190 198 197 13 3 104 116 146 146 148 160 2 144 108 0 8 8 3 211 2110	21 255 288 0 0 0 13 3 12 2 18 8 177 0 2 2 16 12 2 37 7 0 2 285	3 3 0 0 2 2 2 2 2 2 2 2 2 2 2 2 3 3 3 3	10 16 14 1 0 3 1 7 7 9 9 9 9 11 0 0 0 4 5 6 0 10 10 10 10 10 10 10 10 10	46 65 70 9 3 38 26 41 35 44 58 3 3 42 2 2 8 46 0 6 43 8 8 8 8 8 8 8 8 8 8 8 8 8 8 8 8 8 8	37 30 0 48 33 44 22 22 22 22 22 26 0 0 0 5 5 7 4 3 8 5 2 2 2 5 3 5 5 6 7 7 7 8 7 8 7 8 7 8 7 8 7 8 7 8 7 8 7	89 69 96 7 7 4 4 56 90 63 72 13 42 4 51 12 4 54 54 72 33 83 83 83 84 978	14 2 2 13 13 2 2 2 1 9 11 10 3 3 4 0 0 26 6 1 0 118 BB 2 18 25 660	1 1 1 1 1 1 1 1 1 1 1 1 1 1 1 1 1 1 1
llen oonmer ordova urminigs verdova urminigs verdova ales uzman ooking urman ooking unter nes soskie stham wavon lentkiewicz rtiz er gynski teinbach elentin elentin elentin titz greynski teinbach titz greynski teinbach titz greynski teinbach uters titz greynski teinbach uters titz greynski teinbach uters tuz urdova	2 2	277 263 285 263 285 263 285 263 136 226 226 227 227 229 229 229 229 229 229 248 248 248 248 248 1 1 3 3 5 1 10	137 127 124 16 16 12 110 131 136 135 95 117 14 118 118 10 9 101 78 143 161 161 161	481 467 425 38 22 306 420 386 384 322 22 342 22 20 20 20 20 20 20 20 20 388 384 324 325 342 22 342 342 342 342 342 342	69 53 62 1 1 3 40 47,7 52 54 4 42 1 1 1 3 3 3 3 3 5 2 2 2 0 0 6 8 6 6 6 6 7 6 7 6 7 6 7 6 7 6 7 6 8 6 8	133 123 121 10 10 95 103 98 93 106 2 105 75 0 6 96 54 148 1 1450	190 198 198 197 13 3 104 116 146 146 148 160 2 144 108 8 132 83 211 2110	215 226 288 0 0 0 0 133 122 188 21 17 24 21 16 6 12 37 0 0 2 2 37 0 0 2 8 8 8 9 9 9 9 9 9 9 9 9 9 9 9 9 9 9 9	3 0 0 0 2 3 3 2 2 2 2 2 0 0 0 0 3 3 3 3	10 16 14 11 0 3 3 1 7 9 11 0 0 0 4 5 6 0 105	46 65 70 9 3 38 26 41 35 44 58 3 3 42 2 2 8 46 0 6 43 8 8 8 8 8 8 8 8 8 8 8 8 8 8 8 8 8 8	37 30 0 34 48 34 42 22 26 17 40 0 0 55 1 1 2 2 2 2 2 5 5 5 5 5 5 5 5 5 5 5	89 69 69 7 4 56 90 54 72 13 42 51 12 4 54 54 72 13 83 83 83 83 83 83 83 83 83 83 83 83 84 978	14 2 2 13 13 2 2 2 9 11 10 10 0 0 0 0 0 0 18 0 18 0 118 BB 2 18 2 5 6 0 2 6	1 1 2 2 2 2 2 2 2 2 2 2 2 2 2 2 2 2 2 2
llen oonder ordova unminigs vordova unminigs vordova unminigs vordova ules ules ules ules ules ules ules ules	2 2	277 263 285 263 285 263 285 263 136 226 226 227 227 229 229 229 229 229 229 248 248 248 248 248 1 1 3 3 5 1 10	137 127 124 16 16 12 110 131 136 135 95 117 14 118 118 10 9 101 78 143 161 161 161	481, 467, 425, 38, 425, 386, 420, 306, 420, 386, 384, 420, 342, 240, 342, 240, 367, 367, 367, 367, 367, 367, 367, 367	689 533 622 1133 3340 407 477 552 422 423 442 425 625 0 0 0 0 0 0 0 0 0 0 0 0 0 0 0 0 0 0 0	133 123 121 10 10 95 103 98 93 106 2 105 75 0 6 96 54 148 1 1450	190 198 197 13 3 104 116 146 146 148 160 2 144 108 0 8 8 3 211 2110	215 28 30 0 0 0 0 0 0 0 0 0 0 0 0 0 0 0	3 3 0 0 2 3 3 2 2 2 2 0 0 0 3 3 0 0 0 0 0 0 0 0 0 0 0 0 0	10 16 14 1 1 0 0 3 1 7 7 9 9 11 0 0 0 0 7 7 2 2 0 0 0 0 0 1 1 1 1 1 1 1 1 1 1 1 1 1	46 65 70 9 3 3 3 3 2 2 4 4 4 4 4 4 5 8 3 5 4 2 6 0 0 0 0 0 0 0 0 0 0 0 0 0 0 0 0 0 0	37 30 30 48 3 3 94 42 22 22 26 17 57 57 57 57 3 8 3 5 50 0 0 0 5 7 7 7 7 8 8 8 8 8 8 8 8 8 8 8 8 8 8 8	89	14 2 2 13 2 2 1 1 10 3 3 4 4 0 0 0 0 0 0 118 BB BB 2 25 1 1 1 1 1 0 1 0 1 0 1 0 1 0 1 0 1 0 1 0	1 1 1 1 1 1 1 1 1 1 1 1 1 1 1 1 1 1 1
llen oonmer ordova ummings avidson ates uzman ocking uzman ocking unter nes sskie atham avidon avidon	2 2	2277 263 285 263 263 264 265 265 265 267 265 267 267 267 267 267 267 267 267 267 267	137 127 127 124 16 12 110 131 136 135 95 14 118 10 118 10 118 10 118 118 1	481 467 475 475 475 475 475 475 475 475 475 47	689 533 622 11 33 40 47 522 54 42 11 33 35 58 686 686	133 123 121 10 10 95 103 98 93 106 2 105 75 0 6 96 54 148 1 1450	190 198 198 197 13 104 116 146 148 160 160 160 188 132 182 183 221 2110 2110	21 25 28 28 28 37 24 24 21 21 2 2 2 2 2 2 2 2 2 2 2 2 2 2	3 3 3 0 0 2 3 3 2 2 2 0 0 0 0 0 3 3 0 2 2 2 0 0 0 0	10 16 14 1 1 1 1 1 1 1 1 1 1 1 1 1 1 1 1 1	46 65 70 9 3 3 3 3 8 4 4 4 4 4 4 4 4 2 2 2 8 6 6 6 9 9 0 0 0 0 0 0 0 0 0 0 0 0 0 0 0	37 30 48 48 3 3 3 4 2 2 2 2 2 2 6 5 5 7 1 7 1 7 4 9 4 9 4 9 1 1 1 1 2 2 2 2 2 3 3 5 5 2 2 2 2 2 2 2 2 2 2 2	89 69 99 4 4 55 56 52 7 7 7 7 7 7 7 7 7 7 7 7 7 7 7 7 7 7	114 2 13 2 2 1 13 2 2 1 10 10 0 0 26 1 11 10 0 0 26 118 8 8 8 8 2 118 25 56 67 16 66 63	1 1 2 2 1 1 1 1 1 1 1 1 1 1 1 1 1 1 1 1
llen opomer ordova urminigs vordova urminigs vordova ales ales uzman ocking uinter nes soskie stham who inter ines soskie stham who inentkiewicz ttt; erzynski leinbach alentin alker tichers TTALS ittching: (9th in A.L.) LAYER guilera arrasco uardado awkins necoln ays alier iller iller iller	2 2	2277 263 285 263 285 263 265 265 265 295 295 296 200 200 200 200 200 200 200 200 200 20	137 127 124 16 16 12 12 110 131 135 135 135 135 135 141 118 118 10 10 119 118 118 118 161 161 161	481 467 425 388 425 426 426 427 427 427 427 427 427 427 427 427 427	689 533 622 1 1 3 3 40 0 47 47 47 47 47 47 47 52 2 2 2 2 2 2 2 2 2 2 2 2 2 2 2 2 2 2	133 123 121 10 10 95 103 98 93 106 2 105 75 0 6 96 54 148 1 1450	190 198 198 197 13 104 116 146 146 148 160 2 2 144 108 0 8 3 2 11 2 110 2 110 3 8 3 9 110 110 110 110 110 110 110 110 110 1	21 25 28 28 28 28 28 28 28 28 28 28 28 28 28	3 3 0 0 2 2 2 2 2 2 2 2 2 2 2 3 3 0 0 0 0	10 16 14 1 1 0 0 3 3 1 1 7 7 9 9 9 11 1 0 0 0 0 0 0 0 0 0 0 0 0 0 0	46 655 70 9 3 3 3 8 26 26 41 35 5 4 4 4 4 4 4 4 4 5 5 4 6 0 0 0 0 0 0 0 0 0 0 0 0 0 0 0 0 0 0	37 30 48 3 3 0 0 34 22 22 26 26 17 40 0 0 57 43 3 5 5 2 2 2 5 5 5 2 2 2 5 5 5 5 5 5 5	883 69 96 7 4 56 56 63 63 63 63 63 63 63 63 63 6	14 2 2 2 2 1 13 2 2 2 1 10 0 0 0 0 0 0 0 0 0 0 0 0 0 0 0 0 0	1 1 2 2 3 1 1 1 1 1 1 1 1 1 1 1 1 1 1 1
llen oonder ordova ummings vividson ates uzman ooking uzman ooking unter nes sskie stham awton leentklewicz tiz eerynski teinbach alelentin alker titchers TTALS itching: (9th in A.L.) LAVER uurdado awkins ncoln awkins ncoln avkins ncoln avkins liller titchings uurdado awkins ncoln avs	2 2 10 3 6 2 7 1 12	277 263 285 263 285 263 285 263 136 226 226 227 227 229 229 229 229 229 229 248 248 248 248 248 1 1 3 3 5 1 10	137 127 124 16 16 110 110 131 135 135 135 135 135 135 137 141 118 118 118 119 100 78 143 143 143 143 143 144 143 144 144 145 145 145 145 145 145 145 145	481 482 467 425 388 425 426 426 426 426 426 426 426 426 426 426	689 533 622 11 33 40 47 522 54 42 11 33 35 58 686 686	133 123 121 10 10 95 103 98 93 106 2 105 75 0 6 96 54 148 1 1450	190 198 198 197 13 104 116 146 146 148 160 2 2 144 108 0 8 3 211 2110 SHO 0 0 0 0 0 0 0 0 0 0 0 0 0 0 0 0 0 0 0	21 25 28 28 28 28 37 20 20 20 20 20 20 20 20 20 20 20 20 20	3 3 0 0 0 0 2 2 2 2 2 2 0 0 0 0 0 0 2 2 2 2 2 0	100 101 101 101 101 101 101 101 101 101	465 665 70 9 9 3 3 3 8 8 26 4 4 1 5 8 8 5 8 3 3 2 2 0 3 3 2 2 6 4 6 0 0 6 4 1 2 2 8 2 8 2 8 1 2	37, 30, 30, 31, 31, 32, 33, 34, 48, 33, 34, 48, 49, 49, 49, 49, 49, 49, 49, 49, 49, 49	89 69 99 4 4 55 56 52 7 7 7 7 7 7 7 7 7 7 7 7 7 7 7 7 7 7	114 2 2 13 2 2 1 1 2 2 1 1 2 2 1 1 2 2 1 1 2 2 1 1 2 2 1 1 2 2 1 1 2 1 2 1 1 2 1 2 1 1 2 1 2 1 1 2 1 2 1 1 2 1 2 1 1 2 1 2 1 2 1 1 2 1 2 1 1 2 1 2 1 1 2 1	1 1 2 2 3 1 1 1 1 1 1 1 1 1 1 1 1 1 1 1
len goomer yerdova yer	2 2	277 268 263 263 263 263 265 265 265 266 267 267 267 267 268 27 289 310 310 310 310 310 310 310 310 310 310	137 127 124 16 16 17 110 131 131 131 131 135 135 135 137 143 118 118 118 118 118 118 118 118 119 101 119 101 110 101 101 101 101 101	481 482 467 425 426 426 426 426 426 426 426 426 426 426	689 533 622 1 1 3 3 40 0 47 47 47 47 47 47 47 52 2 2 2 2 2 2 2 2 2 2 2 2 2 2 2 2 2 2	133 122 121 10 10 10 3 8 8 95 95 103 99 99 106 6 105 75 0 0 11 1450 0 0 0 0 0 0 0 0 0 0 0 0 0 0 0 0 0 0	190 198 198 197 13 3 104 116 146 146 148 160 2 2 144 108 0 0 0 0 0 0 0 0 0 0 0 0 0 0 0 0 0 0	21 25 28 0 0 0 133 12 21 18 17 7 24 21 10 0 2 2 2 16 13 12 2 14 15 17 0 0 18 18 2 14 17 17 10 10 10 10 10 10 10 10 10 10 10 10 10	3 3 0 0 0 2 2 2 2 2 2 2 0 0 0 0 0 3 3 2 2 2 2	100 16 16 17 17 17 17 17 17 17 17 17 17 17 17 17	46.66.66.70.99.33.38.86.26.44.45.58.33.42.20.30.33.42.28.46.60.643.33.29.99.11.11.69.99.99.12.6	37 30 38 48 3 3 44 40 22 22 22 22 26 17 40 0 0 57 43 43 44 40 55 57 57 57 57 57 57 57 57 57	893 69 99 4 4 56 56 56 57 72 72 13 4 4 4 4 5 5 12 12 12 13 14 15 16 16 17 17 17 17 18 18 18 18 18 18 18 18 18 18	14 2 2 2 2 1 13 2 2 2 1 10 0 0 0 0 0 0 0 0 0 0 0 0 0 0 0 0 0	1 1 1 1 1 1 1 1 1 1 1 1 1 1 1 1 1 1 1
len opponer ordova with the state of the sta	2 2 10 3 6 2 7 1 12 0 0	277 263 265 265 265 265 265 265 265 265 265 265	137 127 124 16 16 110 110 131 135 135 135 135 135 135 135 137 141 118 118 118 118 118 118 119 100 101 143 161 161 161 161 161 161 161 161 161 16	481 482 467 425 388 425 426 426 426 426 426 426 426 426 426 426	689 533 622 1 1 3 3 40 0 47 47 47 47 47 47 47 52 2 2 2 2 2 2 2 2 2 2 2 2 2 2 2 2 2 2	133 123 121 101 100 108 188 95 95 95 103 98 98 98 93 106 2 105 105 105 105 105 105 105 105 105 105	190 198 198 197 13 3 104 116 146 146 148 160 2 2 144 108 0 0 0 0 0 0 0 0 0 0 0 0 0 0 0 0 0 0	21 25 28 28 28 28 28 28 28 28 28 28 28 28 28	3 3 0 0 0 0 2 2 2 2 2 0 0 0 0 0 0 2 2 2 2 3 3 0 0 0 0 0 0 0 0 0 0 0 0 0	100 16 14 17 17 18 18 18 18 18 18 18 18 18 18 18 18 18	465 656 676 9 9 9 3 3 3 3 8 8 6 4 1 1 1 1 1 1 1 1 1 1 1 1 1 1 1 1 1 1	37 38 38 38 48 48 34 34 43 44 45 55 50 57 57 57 58 58 58 58 58 58 58 58 58 58	89 96 96 96 97 97 97 97 97 97 97 97 97 97 97 97 97	114 2 2 13 3 2 2 1 9 9 111 10 0 0 0 0 0 0 0 0 0 118 118 118 11	1 1 1 1 1 1 1 1 1 1 1 1 1 1 1 1 1 1 1
len opponer side of the control of t	2 2 10 3 6 2 7 1 12	277 268 263 263 263 263 265 265 265 266 267 267 267 267 268 27 289 310 310 310 329 300 300 300 300 300 300 300 300 300 30	137 127 124 16 16 17 110 131 131 131 131 135 135 135 137 143 118 118 118 118 118 118 118 118 119 101 119 101 110 101 101 101 101 101	481, 482, 467, 467, 467, 467, 467, 467, 467, 467	689 533 622 1 1 3 3 40 0 47 47 47 47 47 47 47 52 2 2 2 2 2 2 2 2 2 2 2 2 2 2 2 2 2 2	133 122 121 10 10 10 3 8 8 95 95 103 99 99 106 6 105 75 0 0 11 1450 0 0 0 0 0 0 0 0 0 0 0 0 0 0 0 0 0 0	190 198 198 197 13 104 116 146 146 148 160 2 2 144 108 0 8 3 211 2110 SHO 0 0 0 0 0 0 0 0 0 0 0 0 0 0 0 0 0 0 0	21 25 28 0 0 0 133 12 21 18 17 7 24 21 10 0 2 2 2 16 13 12 2 14 15 17 0 0 18 18 2 14 17 17 10 10 10 10 10 10 10 10 10 10 10 10 10	3 3 0 0 0 2 2 2 2 2 2 2 0 0 0 0 0 3 3 2 2 2 2	100 16 16 17 17 17 17 17 17 17 17 17 17 17 17 17	46.66.66.70.99.33.38.86.26.44.45.58.33.42.20.30.33.42.28.46.60.643.33.29.99.11.11.69.99.99.12.6	37 30 38 48 3 3 44 40 22 22 22 22 26 17 40 0 0 57 43 43 44 40 55 57 57 57 57 57 57 57 57 57	893 69 99 4 4 56 56 56 57 72 72 13 4 4 4 4 5 5 12 12 12 13 14 15 16 16 17 17 17 17 18 18 18 18 18 18 18 18 18 18	114 2 2 13 2 2 1 1 2 2 1 1 2 2 1 1 2 2 1 1 2 2 1 1 2 2 1 1 2 2 1 1 2 1 2 1 1 2 1 2 1 1 2 1 2 1 1 2 1 2 1 1 2 1 2 1 1 2 1 2 1 2 1 1 2 1 2 1 1 2 1 2 1 1 2 1	1 1 2 2 1 1 1 1 1 1 1 1 1 1 1 1 1 1 1 1
llen oonmer ordova unmings avidsun ates uzman oeking unter oeking unter oeking unter oeking unter oeking unter ones osokie atham awton lientkiewicz ttiz verzynski teinbach aleker ittiz verzynski teinbach aleker titz deltrin alker titz aufado awkins nincoln alvis tiller tillon eerkins advis advis addis ampson	2 2 10 3 6 2 7 1 12 0 0	277 265 265 265 265 265 265 265 265 275 289 299 200 091 273 2844 279 284 1 1 3 5 14 1 1 1 0 0 4 4 2	137 127 124 16 16 110 110 131 131 135 95 95 117 14 118 118 118 118 118 118 118 118 161 161	481 482 467 467 467 467 467 467 467 467 467 467	689 533 622 1 1 3 3 40 0 47 47 47 47 47 47 47 52 2 2 2 2 2 2 2 2 2 2 2 2 2 2 2 2 2 2	133 123 121 120 100 100 3 3 3 4 5 5 5 100 9 6 6 9 6 6 9 6 14 14450 CB 0 0 0 0 0 0 0 0 0 0 0 0 0 0 0 0	190 198 198 198 197 13 3 104 116 146 148 160 2 2 144 108 8 8 132 211 2110 SH0 0 0 0 0 0 0 0 0 0 0 0 0 0 0 0 0 0	21 25 28 0 0 0 13 3 12 2 18 8 17 2 2 14 2 11 0 0 0 0 13 2 2 18 2 14 2 14 2 15 0 0 0 0 0 0 0 0 0 0 0 0 0 0 0 0 0 0	3 3 0 0 0 2 2 2 2 2 2 2 2 2 2 2 3 3 3 3 3 3 3 3 3 3 3 3 3	100 16 16 16 16 16 16 16 16 16 16 16 16 16 1	465 565 565 565 567 59 9 3 3 38 8 26 44 44 44 32 42 43 44 32 44 43 44 32 44 44 32 44 44 32 44 44 32 44 44 44 32 44 44 44 44 44 44 44 44 44 4	37 30 30 30 34 34 34 34 34 40 00 00 00 00 00 00 00 00 0	88) 969 96 97 4 4 5 5 6 5 6 7 7 7 7 13 2 7 7 7 13 2 7 7 12 1 1 2 1 1 1 1 1 1 1 1 1 1 1 1	114 2 2 133 2 2 2 1 1 2 2 2 1 1 1 1 1 1 1 1	1 1 1 1 1 1 1 1 1 1 1 1 1 1 1 1 1 1 1
LAYER	2 2 10 3 6 2 7 1 12 0 0	277 268 263 263 263 263 263 265 265 266 267 267 267 268 310 269 200 200 200 201 244 248 248 248 248 248 211 11 11 11 11 0 0	137 127 124 126 110 110 131 135 135 135 135 135 135 137 141 118 118 118 119 10 10 10 110 10 110 110 110 110 110	481, 482, 467, 467, 467, 467, 467, 467, 467, 467	689 533 622 1 1 3 3 40 0 47 47 47 47 47 47 47 52 2 2 2 2 2 2 2 2 2 2 2 2 2 2 2 2 2 2	133 123 121 100 100 100 100 100 100 100 100 100	190 198 198 198 197 13 13 104 116 146 148 160 2 2 144 108 0 8 8 132 8 3 2 11 2 110 0 0 0 0 0 0 0 0 0 0 0 0 0 0	21 25 28 8 0 0 0 0 133 3 122 188 187 244 211 0 0 0 188 187 29 187	3 3 0 0 0 0 2 2 2 2 2 2 2 0 0 0 0 0 0 0	100 16 16 17 17 17 18 18 18 18 18 18 18 18 18 18 18 18 18	466 565 70 9 9 38 38 36 41 41 41 43 44 44 44 44 44 44 44 44 44	37 38 38 39 48 48 30 48 30 48 30 49 40 40 50 50 50 50 50 50 50 50 50 5	89 9 9 69 9 9 6 9 9 6 9 9 6 9 9 6 9 9 6 9 9 6 9 9 6 9 9 6 9 9 9 6 9 9 6 9 9 6 9 9 6 9	114 2 2 133 2 2 2 2 2 2 2 2 2 2 2 2 2 2 2 2	1 1 1 1 1 1 1 1 1 1 1 1 1 1 1 1 1 1 1

LAYER	AVG	G	AB	R	н	2B	3B	HR	RBI	SH	SF	НВ	BB	SO	SE	3 0	S	E
len	.300	15	50	2	15	3	0	0	7	0	1	1	3	14	. ()	2	0 .
doin	.125	15	32	4	4	1	0	1	5	0	0	0	8	10	()	0	1
arnes	.351	- 11	37	5	13	4	0	0	2	0	0	2	2	6	()	1	0 .
ake	.188	7	16	1	3	2	0	0	1	0	1	1	3	7)	0	0 .
uchanan	.232 .269 .270	30	82	10	19	3	0	1	8	0	2	1	8	22)	2	0 .
nizaro	.269	102	346	43	93	21	1	7	40	0	0	1	24	57	4		2	6 5 .
omer	.270	140	544	64	147	29	1	16	82	0	5	4	36	50	2)	0	5 .
ımmings	.276	77	181	28	50	10	0	4	22	. 1	0	3	11	25)	0	0 .
ızman	.247	156	631	89	156	25	20	8	54	7	. 4	2	46	101	28			22
cking	.298	134	373	52	111	24	4	4	47	7	5	0	48	. 77	7	7	5	0 22 5
inter	.280	99	336	44	94	. 14	7	5	44	0	2	2	18	68	4		3	3
skey	.223	64	215	22	48	13	0	5	27	0	3	2	25	49)	2	3
nsen	.209	52	139	16	29	7	1	3	14	1	0	0	24	36	()	1	3 3 2
nes skie	.300	154	523 474	66 79	149 142	26 32	5	19	76	1	0	0	26	111 104	7	7	5	2
		146					4	9	76 65	1	3	4	77		5		4	2 12 5
wton	.305	156	561	84	171	44	2	13	88	0	5	7	91	63	23	3	7	5
croy	.174	56	167	18	29	10	. 0	5	17	. 1	3	2	17	38)	0	4
axwell	.243	64	111	14	27	6	0	1	11	0	3	1	9	32	2)	1	4 6 0 6 1
ientkiewicz	.429	3	14	0	6	0	0	0	4	0	1	0	0	0	()	0	0 .
eller	.211	48 130	128	13	27	3	1	1	9	1	. 1	0	9	33			0	6
tiz	.282		415	59	117	36	1	10	63	0	6	0	57	81			0	1
erzynski	.307	33	88	12	27	5	1	2	11	0	. 1	2	5	14			0	0
vas alker	.310	16	58	8	18	4	1	0	6	2	2	0	2	4	2	2	0	1 4
alker	.234	23	77	14	18	1	0	2	8	0	3	0	7	10	3	3	0	4
tchers	.176	162	17	1	3	2	0	0	0	2	0	0	0	9				14 .
TALS	.270	162	5615	748	1516	325	49	116	711	24	51	35	556	1021	90) 4	5 1	02 .

2000 TWING STATISTICS

Pitching: (11th in A.L.)																			
PLAYER	W	- 1	ERA	G	GS	CG	SH	SV	IP.	Н	R	ER	HR	НВ	BB	SO	WP	BK	BAA
Bergman	4	5	9.66	15	14	0	0	0	68.0	111	76	73	18	2	33	35	2	0	.374
Carrasco	4	3	4.25	61	0	0	0	1	72.0	75	38	34	6	3	33	57	14	0	.271
Cressend	0	0	5.27	11	0	0	0	0	13.2	20	8	8	0	0	6	6	0	0	.364
Guardado	7	4	3.94	70	0	0	0	9	61.2	55	27	27	14	1	25	52	1	1	.238
Hawkins	2	5	3.39	66	0	0	0	14	87.2	85	34	33	7	1	32	59	6	0	.256
Kinney	2	2	5.10	8	8	0	0	0	42.1	41	26	24	7	0	25	24	4	0	.261
Lincoln	0	3	10.89	8	4	0	. 0	0	20.2	36	25	25	10	2	13	15	1	0	.383
Mays	7	15	5.56	31	28	2	1	0	160.1	193	105	99	20	2	67	102	11	0	.299
Miller	2	3	3.90	67	0	0	0	1	67.0	83	35	29	4	1	32	62	2	0	.297
Milton	13	10	4.86	33	33	0	0	0	200.0	205	123	108	35	7	44	160	- 5	0	.260
Mota	0	0	8.44	4	0	0	0	0	5.1	10	5	5	1	0	1	3	1	0	.370
Radke	12	16	4.45	34	34	4	- 1	0	226.2	261	119	112	27	5	51	141	5	0	.286
Redman	12	9	4.76	32	24	0	0	0	151.1	168	81	80	22	3	45	117	6	0	.281
Romero	2	7	7.02	12	11	0	0	0	57.2	72	51	45	8	1	30	50	2	1	.312
Ryan	0	1	7.62	16	1	0	0	0	26.0	37	24	22	8	1	10	19	2	0	.330
Santana	2	3	6.49	30	5	0	0	0	86.0	102	64	62	11	2	54	64	5	2	.302
Wells	0	7	3.65	76	0	0	0	10	86.1	80	39	35	14	4	15	76	1	0	.247
TOTALS	69	93	5.14	162	8300	6	4	35	1432.2	1634	880	819	212	35	516	1042	68	4	.287

					2001	TWIN	IS 51	All	ille	j								
Batting: (4th in A.L.)	- 300		13.8	100	1	SE.		sound)	olix	318		QUIT-				Sono	27.37	
PLAYER	AVG	G	AB	R	H	2B	3B	HR	RBI	SH	SF	HB	BB	SO	SB	CS	E	OB
Allen	.263	57	175	20	46	13	2	4	20	0	1	0	19	37	1	2	2	.33
Barnes	.048	7	21	1	1	0	- 0	0	0	0	0	1	1	3	0	0	2	.13
Blake	.318	10	22	1	7	1	0	0	2	0	0	0	3	8	1	0	1	.40
Buchanan	.274	69	197	28	54	12	0	10	32	0	1	2	19	58	1	1	2	.34
Cuddyer	.222	8	18	1	4	2	0	0	1	0	0	0	2	6	1	0	1	.30
Guzman	.302	118	493	80	149	28	14	10	51	8	0	5	21	78	25	8	21	.33
locking	.251	112	327	34	82	16	2	3	25	4	1	2	29	67	6	1	5	.31
lunter	.261	148	564	82	147	32	5	27	92	1	1	8	29	125	9	6	4	.30
ones	.276	149	475	57	131	25	0	14	49	2	0	. 3	39	92	12	9	. 5	.33
ielty	.250	37	104	8	26	8	0	2	14	0	5	1	8	25	3	0	3	.29
oskie	276	153	562	100	155	37	2	26	103	0	7	12	68	118	27	6	15	.36
awton	.293	103	376	71	110	25	0	10	51	0	2	3	63	46	19	6	4	.39
eCroy	.425	15	40	6	17	5	0	3	12	0	1	1	0	8	0	1	0	.42
laxwell	.191	39	68	4	13	4	0	1	10	1	0	0	9	23	2	0	2	.28
lcCracken	.219	24	64	7	14	2	2	0	3	1	0	0	5	13	0	1	0	.27
lientkiewicz	.306	151	543	77	166	39	1	15	74	0	7	9	67	92	2	6	4	.38
lohr	.235	20	51	6	12	2	0	0	4	0	1	0	5	17	1	1	0	. 29
rtiz	.234	89	303	46	71	17	1	18	48	1	2	1	40	68	1	0	0	.32
ierzynski	.289	114	381	51	110	33	2	7	55	1	3	4	16	57	1	7	10	.32
rince	219	64	196	19	43	4	1	7	23	0	1	6	12	39	3	1	- 0	28
ivas	.266	153	563	70	150	21	6	7	47	5	5	6	40	99	31	11	15	.31
itchers	.353	19	17	2	6	2	0	0	1	1	0	0	0	4	0	0	1	.35
TOTALS	.272	162	5560	771	1514	328	38	164	717	25	38	64	495	1083	146	67	96	.33

SAVES RULE

Credit a pitcher with a save when he meets all three of the following conditions:

- (1) He is the finishing pitcher in a game won by his club; and
- (2) He is not the winning pitcher; and
- (3) He qualifies under one of the following conditions:
 (a) He enters the game with a lead of no more than three runs and pitches for at least one inning; or
 (b) He enters the game with the potential tying run either on base, at bat or on deck; or
- (c) He pitches effectively for at least three innings.

No more than one save may be credited in each game.

It is considered a 'blown save' when a pitcher who has entered a game in a save situation departs with the save situation no longer in effect because he has given up the lead. If the save situation still exists when he leaves the game, he is not charged with a save opportunity. And, if he has not given up the lead when he leaves the game, even though the save situation may no longer exist, he is not charged with a save opportunity.

						5	001	TW	INS ST	<u>atisti</u>	CS								
Pitching: (7th in A PLAYER	.L.) W		L ERA	G	GS	CG	SH	SV	IP	н	R	ER	HR	НВ	ВВ	SO	WP	BK	BA
Balfour	0		0 13.50		0.0	00	J 1	0	2.2	3	<u> </u>	4	2	0	3	2	0	0	.333
			3 4.64				0	1		77	40		2	0	30				
Carrasco Cressend			2 3.67	56				i.	73.2 56.1	50	40	38 23			16	70			27
			0 7.71	44				0	4.2		24	43	0		10	40			.36
Duvall			1 5.68					0	6.1		4	4			4	4			.20
iore			1 3.51		0		0	12	66.2	5	4	4	<u>.</u>	0		67			19
uardado				67						47	27	26			23		4		
lawkins			5 5.96					28	51.1	59	34	34	3		39	36	/.		.29
ohnson			2 8.28		4	0	0	0	25.0	32	25	23	b	5	13	1/		0	32
ones	1		0 3.26		0	0	0		19.1	27	8	/	3	0	/	15	0	0	.33
ohse	4		7 5.68		16	0	0	0	90.1	102	60	57	16	8	29	64	5	. 0	.28
lays	17	1		34	34	4	2	0	233.2	205	87	82	25	5	64	123	. 11	0	.23
liller	1		4 4.81	45	. 0	0	0	0	48.2	54	30	26	. 5	1	20	30	. 1	0	.28
Milton	15	2000	7 4.32	35	34	2	1	0	220.2	222	109	106	35	5	61	157	2	0	.25
Radke	15	- 1	1 3.94	33	33	6	2	0	226.0	235	105	99	24	10	26	137	4	1	.27
Redman	2		4 4.22	9	9	0	0	0	49.0	57	26	23	6	0	19	29	6	0	.28
Reed	4		6 5.19	12	12	0	0	0	67.2	92	45	39	12	4	14	43	1	0	.32
Rincon	0		0 6.35	4	0	- 0	0	0	5.2	7	5	4	1	0	5	4	0	0	.31
omero	1		4 6.23	14	11	0	0	0	65.0	71	48	45	10	1	24	39	1	0	.27
antana	1		0 4.74	15	4	0	0	0	43.2	50	25	23	6	3	16	28	3	0	.29
homas	0		2 9.37	5	5	0	0	0	16.1	20	17	17	6	1	14	6	2	0	.30
Vells	8		5 5.11	65	0	0	0	2	68.2	72	39	39	12	10	18	49	0	0	.27
2 IATO	85	7		162		12	9	45	1441 1	1494	766	723	192	56	445	965	58	2	261

incon omero	0	0	6.35	4 14	0	0		5.2 65.0	71	5 48	45 45	10	0	5 24	4		0
intana	·····		4.74	15		0		43.2	50	25	23	6	3	16	28		0
omas		2			5	0		16.1	20	17	17			14	6		0
ells	8		9.37 5.11	5 65			2	68.2	20 72	17 39	39	6 12	10	18	49	2	0
TALS	85		4.51	162	- 0		3 45	1441.1	1494	766	723	192	56	445	965		2
IALS	03	- 11	4.31	102		12	9 40	1441.1	1434	700	123	132	30	443	303	30	2
						2002	TWI	NS ST	TIET	re							
					_	GUUE	IWI	וונ נא	MISH	LJ	SEE LEVEL IN			-			
atting: (5th in A.L.	.)		2000				1000	112300			2011	01050					E
AYER	50.401000	AVG	G	AB	R	H	2B	3B	HR RI		SF	HB	BB	\$0	SB	CS	E
ake		.200	9	20	2 19 14	4	1	0	0	1 0	0	0	2	7	. 0	0	2
chanan		.252	44	135	. 19	34 24 29	5	1		15 0	0	2	6	33 22	2		0
nizaro		.214	38	112	14	24	8	1		1 1	2	1	10	22	0	1	3
ddyer		.259	41	112	12	29	7	0		13 1	1	1	8	30	2	0	1
zman		.273	148	623	80	170	31	6	9 5	9 8	6	2	17	79	12	13	12
icking		.250	102	623 260	28	65	13	0		5 4	5	1	24	44	0	2	12 10
inter		.289	148	561	89	162	37	4		94 0	3	5	35	118	23	8	3
1es		.300	149	577	96	173	37	2	29 9 27 8 12 4	35 4	6	2	37	129	6	7	5
eltv		.291	112	289	49	84	14	3	12	16 0	2	5	52	66	4	1	0
skie		.267	140	490	71	131	37	3		9 0	5	9	72	127	10	11	12
mb		.100	7	10			0	0		0 0	0			2		0	0
croy		.260	63	181	0 19	47	11	········	7	7 0			13	38			ý
		.261	143	467	60	122			10	64 0				69			·
entkiewicz					00		29 23	1			/	0	74				J
hr		.269	120	383	55 .0	103	23	2	.124	15 2	0	1	31	86	b	5	4
orris		.000	4 125	/	0	0	0	U	0	0 0	0	U	0	1	0	U	U
tiz		.272	125	412	52	112	32	1	20 7	75 0	8	3	43	87	1		1
erzynski		.300	130	440	54	132	31	6	6 4	19 2	3	11	13	61	1	2	3
ince		.224	51 8	125	14	28	7	1	4 1	16 3	2	4	14	26	. 1	3	1
estovich		.308	8	13	3	4	0	0	1	1 0	0	0	1	4	1	0	0
vas		.256	93 7	316	46	81	23	4	4 3	35 8	0	3	19	51	9	4	5
an		.091	7	11	3	1	0	0	0	0 0	0	0	0	2	0	0	0
ars		.333	7	12	2	4	2	0	0	0 0	0	0	0	1	0	0	0
ilentin		.500	4	4	0	2	0	0	0	0 0	0	0	0	0	0	0	0
tchers		.227	161	22		5				řř	0		·····j	6			8
TALS		.272	161	5582	768	1518	348		167 73	31 34	52	56	472	1089	79		74
		.212	101	3302	700	1310	340	30	107 75	34	32	30	412	1003	13	02 1	-
tching: (6th in A.I																	
AYER	W	L	ERA	G	GS	CG SI	l SV	IP	Н	R	ER	HR	HB	BB	50		BK
essend	0		5.91	23	0		0	32.0	40	25	21	6		19	22		0
re	10		3.16	48	2	0		91.0 11.2	74 13	32 13	32 13	10	5	43	55	2	0
derick	0	0	10.03	8	0	0		11.2	13	13	13	3	0	10	5	2	0
ardado	1	3	2.93	68	0	0		67.2	53	22	22	9	1	18	70	0	0
wkins	6	0	2.13	65	0	0		80.1	63	23	19	- 5	0	15	63	5	0
kson	2	3	3.27	58	0	0	0	55.0	59	20	20	5	4	13	29	2	0
ney	2	7	4.64	14	12	0	0 0	66.0	78	39	34	13	1	33 70	29 45	5	0
150	13	8	4.23	32	31	1	0	180.2	181	92	85	26	9	70	124	8	0
IVS	Δ	8	5.38	32 17	17	1	0	95.1	113	92 60	85 57	14	2	25	38	6	0
ler			4.50	5	0	0	0	4.0	5	2	2	0	0	2	3		0
lton	13	0	4.84	20	20	2	1 0	171.0	173	96	92	24	3	30	121	Λ	ň
dke	9	3	4.72	29 21 33	29 21	5	1 0	118.1	124	64	92 62	12		30 20 26	62	4	0
		********	3.78	21	32		0	188.0	192	89	79	32		20	121		· · · · · ·
ed	15			33	32	4			192	93	/9	34	0	20	21	1	.1
ncon	0	2	6.28	10	3	0		28.2	44	23	20	5		9	21	2	Ų
driguez	0	1	14.73	4	0	0 !		3.2	8	6	6	0	0	4	1	0	U
	9	2	1.89	81	0	0		81.0	62	17	17	3	4	36	76	9	0
mero						0	1	108.1	8/1	41	36	7	1	49	137	15	2
mero ntana		6	2.99	21	14												
mero ntana ombley	0	1	15.75	27 5	0	0	0 (4.0	84 10	7	36 7	2	0	1	3	0	Ō
mero ntana		1	2.99 15.75 5.90	27 5 48		0			10 78	7 41	38 662	2	0				2 0 0

PITCHER	DATE	OPPONENT	OPPOSING PITCHER	RESULT
Vic Albury	7-12-75	at New York-AL	Pat Dobson	Strikeout
Bill Campbell	7-12-75	at New York-AL	Pat Dobson	Strikeout
Ray Fontenot	8-24-86	Toronto	Tom Henke	Strikeout
Allan Anderson#	6-13-89	Seattle	Jerry Reed	Strikeout
Matt Garza	7-6-07	at Chicago-AL	Gavin Floyd	Strikeout, Groundout, Sac-Bunt
Bobby Korecky	5-19-08	Texas	Frank Francisco	Single
Kevin Correia#	8-2-13	Houston	Dallas Keuchel	Sacrifice Bunt

				i	2003	TWINS	i 51 <i>1</i>	MSTIL	:5								
atting: (3rd in A.I		TE DE	. 80														
LAYER	AVG	G	AB	R	Н	2B	3B	HR RBI	SH	SF	HB	BB	SO	SB	CS	E	01
owen	.100	7	10	0	1	0	0	0 1	0	1	0	0	4	. 0	0	1	.0.
uddyer	.245	34 30	102	. 14	25 24	1	3	4 8		0	0	12	19		1	1	.3 .4
ord	.329	30	73	16	24			3 15		0	l	8	9	2	0	3	4
omez	.251	53	175	14	44	9	3	1 15		1.	0	7.	13	2	1	3	.2
uzman	.268	141	534	. 78	143	15	14	3 53	12	4	5	30	79	18	9	11	.3
ocking	.239	69	188	22	45	10		3 22	3	3	0	15	37	0	1	3	.2
unter	.250	154	581	83	145	31	4	26 102	0	6	5	50	106	6	7.	4	.3
ines	.304	136	517	76	157	33 13	1	16 69 9 32	1	5	4	21	105	. 13	1	5	.3
ielty	.252	75	238	40	60		0	9 32	0	1	3	42	56	6	2	2	.3
oskie	.292	131	469	76	137	29	2	14 69		9	7	77	113	11	5	9	.3
ecroy	.287	106	345	39	99	19	0	17 64	0	0	4	25 74	82	. 0	1	3	.3
lientkiewicz	.300	138	487	67	146	38	1	11 65		6	5	. 74	55	4	1	4	.3
lohr	.250	111	348	50	87	22	0	10 36		3	1	33	106	5	2	6	.3
lorneau	.226	40	106	14 63	24 152	4	0	4 16	0	0	0	9	30	0	. 0	1	.2
ierzynski	.312	137	487	63	152	35	3	11 74	2	5	15	24	55	3	. 1	6	.3
rieto	.091	7	11	1	1	0	0	0 0	0	0	0	0	4	0	0	0	.0
rince	.200	19	40 53	5	8 15	2	0	2 5	2	0	2	5	7	. 1	. 0	0	.3
estovich	.283	20	53	10	15	3	2	0 4	0	0	1	10	12	0	0	0	.4
livas	.259	134	475	69	123	16	9	8 43		3	5	30	65	17	7	10	.3
yan	.393	27	61	13	24	7	0	5 13	0	1	0	6	12	2	1	0	.4
ears	.246	23	65	7	16	2	0	2 11	0	1	-1	7	15	0	0	1	.3
tewart	.322	65	270	43	87	22	0	6 38	2	3	4	25	36	3	4	1	.3
itchers	.200	162	20	1	4	0	0	0 0	5	0	0	2	7	0	0	13	.2
OTALS	.277	162	5655	801	1567	318	45	155 755	42	52	63	512	1027	94	44	74	
AVED		EDA	C	22	US SU	CV	ID	u u	D	ED	шр	UD	DD.	n2	W	D DK	200
	W L 0 1	5.40	10	GS 0	CG SH 0 0	SV 1	IP 15.0	H 21	10	ER 9	HR 6	HB	BB 4	SO 7	W		B 3
aldwin	0 1 1 0		10 17			1	IP 15.0 26.0	21	10		HR 6	HB 0	8B 4 14				.3
aldwin alfour		5.40	10 17		0 0	SV 1 0	15.0	21	10	9 12 0		0	4	7		0 0	.3.
PLAYER Baldwin Balfour etters iore		5.40 4.15 0.00	10 17	0 1	0 0	1 0	15.0 26.0	21 23 2 32	10	9 12 0 22		0	4 14 1	7 30 1		0 0 0 0	.3 .2 .1
aldwin alfour etters iore		5.40 4.15 0.00 5.50	10 17	0 1 0	0 0 0 0 0 0	1 0 0 0	15.0 26.0 6.0 36.0	21 23 2 32	10	9 12 0 22		0	4 14 1 21	7 30 1 23		0 0 0 0 0 0 3 0	.3 .2 .1 .2
aldwin alfour etters iore wardado		5.40 4.15 0.00 5.50 2.89	10 17 5 21 66	0 1 0	0 0 0 0 0 0 0 0	1 0	15.0 26.0 6.0	21 23 2 32 50	10 12 0 25 22	9 12 0 22 21		0	4 14 1 21 14	7 30 1 23 60		0 0 0 0 0 0	.3 .2 .1 .2 .2
aldwin alfour etters lore uardado lawkins		5.40 4.15 0.00 5.50	10 17	0 1 0 0	0 0 0 0 0 0 0 0	1 0 0 0 41	15.0 26.0 6.0 36.0 65.1	21 23 2 32	10 12 0 25 22 20	9 12 0 22		0	4 14 1 21	7 30 1 23		0 0 0 0 0 0 3 0 5 0	.3 .2 .1 .2 .2 .2 .2
aldwin alfour etters iore uuardado lawkins ohnson		5.40 4.15 0.00 5.50 2.89 1.86 47.25	10 17 5 21 66 74	0 1 0 0 0 0	0 0 0 0 0 0 0 0	1 0 0 0 41 2	15.0 26.0 6.0 36.0 65.1 77.1 1.1	21 23 2 32 32 50 69 8	10 12 0 25 22 20 8	9 12 0 22 21 16 7	6 4 0 5 7 4	0	4 14 1 21 14 15 1	7 30 1 23 60 75		0 0 0 0 0 0 3 0 5 0	.3 .2 .1 .2 .2 .2
aldwin alfour etters iore uardado awkins bhnson obse	0 1 1 0 0 0 1 1 3 5 9 3 0 1 14 11	5.40 4.15 0.00 5.50 2.89 1.86 47.25 4.61	10 17 5 21 66 74 2	0 1 0 0 0 0 0	0 0 0 0 0 0 0 0 0 0 0 0 0 0 0 0 2 1	1 0 0 0 41 2 0	15.0 26.0 6.0 36.0 65.1 77.1 1.1 201.0	21 23 2 32 50 69 8 211	10 12 0 25 22 20 8	9 12 0 22 21 16 7	6 4 0 5 7 4 1 28	0	4 14 1 21 14 15 1 45	7 30 1 23 60 75 0	1	0 0 0 0 3 0 5 0 5 0 1 0	.3 2 .1 .2 .2 .2 .6 .2
aldwin alfour etters iore uardado lawkins ohnson ohse		5.40 4.15 0.00 5.50 2.89 1.86 47.25 4.61 6.30	10 17 5 21 66 74 2 33 31	0 1 0 0 0 0 0 0 33	0 0 0 0 0 0 0 0	1 0 0 0 41 2	15.0 26.0 6.0 36.0 65.1 77.1 1.1 201.0	21 23 2 32 50 69 8 211	10 12 0 25 22 20 8	9 12 0 22 21 16 7	6 4 0 5 7 4	0	4 14 1 21 14 15 1	7 30 1 23 60 75	1	0 0 0 0 0 0 3 0 5 0 5 0 1 0 0 1	.3 .2 .1 .2 .2 .2 .2 .6 .2 .3
aldwin alfour etters iore uardado awkins shinson ohsse lays	0 1 1 0 0 0 1 1 3 5 9 3 0 1 14 11	5.40 4.15 0.00 5.50 2.89 1.86 47.25 4.61 6.30 2.65	10 17 5 21 66 74 2	0 1 0 0 0 0 0	0 0 0 0 0 0 0 0 0 0 0 0 0 0 0 0 0 0 0	1 0 0 0 41 2 0 0	15.0 26.0 6.0 36.0 65.1 77.1 1.1 201.0	21 23 2 32 50 69 8 211	10 12 0 25 22 20 8	9 12 0 22 21 16 7 103 91	6 4 0 5 7 4 1 28	0	4 14 1 21 14 15 1 45	7 30 1 23 60 75 0	1	0 0 0 0 3 0 5 0 5 0 1 0	3 2 1 2 2 2 2 6 6 2 3 3
aldwin alfour etters ore uardado awkins ohnson ohse lays litton akamura	0 1 1 0 0 0 1 1 3 5 9 3 0 1 14 11	5.40 4.15 0.00 5.50 2.89 1.86 47.25 4.61 6.30 2.65 7.82	10 17 5 21 66 74 2 33 31 3	0 1 0 0 0 0 0 0 33 21	0 0 0 0 0 0 0 0 0 0 0 0 0 0 0 0 0 0 0	1 0 0 0 41 2 0 0 0	15.0 26.0 6.0 36.0 65.1 77.1 1.1 201.0 130.0 17.0	21 23 2 32 50 69 8 211 159 15	10 12 0 25 22 20 8 107 92 5	9 12 0 22 21 16 7 103 91 5	6 4 0 5 7 4 1 28	0	4 14 1 21 14 15 1 45 39 1 2	7 30 1 23 60 75 0 130 50 7	1	0 0 0 0 0 0 3 0 5 0 5 0 1 0 0 1 3 0	.3 .2 .1 .2 .2 .2 .2 .2 .3 .3
aldwin alfour alfour titlers ore uardado awkins hnson hse ays iiton akamura rosco	0 1 1 0 0 0 1 1 3 5 9 3 0 1 14 11	5.40 4.15 0.00 5.50 2.89 1.86 47.25 4.61 6.30 2.65 7.82 5.79	10 17 5 21 66 74 2 33 31	0 1 0 0 0 0 0 0 33 21 3	0 0 0 0 0 0 0 0 0 0 0 0 0 0 0 0 0 0 0	1 0 0 0 41 2 0 0	15.0 26.0 6.0 36.0 65.1 77.1 1.1 201.0 130.0 17.0	21 23 2 32 50 69 8 211 159 15	10 12 0 25 22 20 8 107 92 5 11	9 12 0 22 21 16 7 103 91	6 4 0 5 7 4 1 28	0	4 14 1 21 14 15 1 45 39 1 2	7 30 1 23 60 75 0 130 50 7 14	1	0 0 0 0 0 3 0 5 0 5 0 1 0 1 3 0 0 0 0 0	.3 .2 .1 .2 .2 .2 .2 .3 .3 .3
aldwin alfour alfour stters ore uardado awkins hinson shee airs idto akamura cosco uildo	0 1 1 0 0 0 0 0 1 1 1 3 5 9 3 0 1 1 44 11 8 8 1 1 0 0 0 0	5.40 4.15 0.00 5.50 2.89 1.86 47.25 4.61 6.30 2.65 7.82 5.79 4.02	10 17 5 21 66 74 2 33 31 3 12 8	0 1 0 0 0 0 0 0 0 33 21 3 0	0 0 0 0 0 0 0 0 0 0 0 0 0 0 0 2 1 0 0 0 0 0 0	1 0 0 0 41 2 0 0 0 0	15.0 26.0 6.0 36.0 65.1 77.1 1.1 201.0 130.0 17.0 12.2 4.2 15.2	21 23 2 32 50 69 8 211 159 15 20 4	10 12 0 25 22 20 8 107 92 5 11	9 12 0 22 21 16 7 103 91 5 11	6 4 4 0 0 5 7 7 4 1 28 21 2 4 0 0 0 0	0	4 14 1 21 14 15 1 45 39 1 1 2 5	7 30 1 23 60 75 0 130 50 7 14 3	1	0 0 0 0 0 0 0 0 0 0 0 0 0 0 0 0 0 0 0	3 2 1 2 2 2 2 6 2 3 3 2 2 2 2 2 2 2 2 2 2 2 2
aldwin alfour alfour titlers ore uardado awkins hinson bise ays iiton akamura rosco	0 1 1 0 0 0 0 0 1 1 1 3 5 9 3 9 3 0 1 1 1 4 11 8 8 8 1 0 0 0 0	5.40 4.15 0.00 5.50 2.89 1.86 47.25 4.61 6.30 2.65 7.82 5.79 4.02 4.49	10 17 5 21 66 74 2 33 31 3 12 8 7	0 1 0 0 0 0 0 0 0 33 21 3 0 0	0 0 0 0 0 0 0 0 0 0 0 0 0 0 0 2 1 0 0 0 0 0 0	1 0 0 0 41 2 0 0 0 0 0	15.0 26.0 6.0 36.0 65.1 77.1 1.1 201.0 130.0 17.0 12.2 4.2 15.2 212.1	21 23 2 32 50 69 8 211 159 15 20 4 15	10 12 0 25 22 20 8 107 92 5 11 3 9	9 12 0 22 21 16 7 103 91 5 11 3 7	6 4 4 0 0 5 7 7 4 1 1 28 21 2 4 0 0 0 32	0	4 14 1 21 14 15 1 45 39 1 2 5 3 3 2 8	7 30 1 23 60 75 0 130 50 7 14 3 6	1	0 0 0 0 0 0 0 0 0 0 0 0 0 0 0 0 0 0 0	3 2 1 2 2 2 6 2 3 3 2 2 2 2 2 2 2 2 2 2 2 2 2
aldwin altour attour attour attour attour aurdado awkins awkins awkins aws aws aws aws altiton akamura rosco ulido adke eeed	0 1 1 0 0 0 0 1 1 1 3 5 9 3 3 0 1 1 14 11 8 8 8 1 0 0 0 0 0 0 1 1 1 1 1 0 1 0 1 0 1 0 1	5.40 4.15 0.00 5.50 2.89 1.86 47.25 4.61 6.30 2.65 7.82 5.79 4.02 4.49 5.07	10 17 5 21 66 74 2 33 31 3 12 8 7	0 1 0 0 0 0 0 0 33 21 3 0 0 1 1 33 21	0 0 0 0 0 0 0 0 0 0 0 0 0 0 0 2 1 0 0 0 0 0 0 0 0 0 3 1 2 1	1 0 0 0 41 2 0 0 0 0 0 1 0 0	15.0 26.0 6.0 36.0 65.1 77.1 1.1 201.0 130.0 12.2 4.2 15.2 212.1 135.0	21 23 2 32 50 69 8 211 159 15 20 4 15 242	10 12 0 25 22 20 8 107 92 5 11 3 9	9 12 0 22 21 16 7 103 91 5 11 3 7	6 4 0 0 5 7 7 4 1 1 28 21 2 4 0 0 0 32 21 21	0	4 14 1 21 14 15 1 45 39 1 2 5 3 3 2 8	7 30 1 23 60 75 0 130 50 7 14 3 6 120	1	0 0 0 0 0 0 0 0 0 0 0 0 0 0 0 0 0 0 0	3 2 1 2 2 2 6 2 3 3 2 2 2 2 2 2 2 2 2 2 2 2 2
aldwin aldwin alfour tetters ore uuardado awkins hinson obse alays liitin akamura rosco uuidd adke	0 1 1 0 0 0 0 0 1 1 1 3 5 9 3 1 1 1 1 4 11 8 8 8 1 0 0 0 0 0 1 1 1 1 1 4 10 6 12 5 5 6	5,40 4,15 0,00 5,50 2,89 1,86 4,61 6,30 2,65 7,82 5,79 4,02 4,49 5,07 3,68	10 17 5 21 66 74 2 33 31 3 12 8 7 7 33 27	0 1 0 0 0 0 0 0 33 21 3 0 0 1 1 33 21	0 0 0 0 1 2 1 0 0 0	1 0 0 0 0 0 0 0 0 0 0 0 0 0 0 0 0 0 0 0	15.0 26.0 6.0 36.0 65.1 77.1 1.1 201.0 130.0 17.0 12.2 4.2 15.2 212.1 135.0 85.2	21 23 2 32 50 69 8 211 159 20 4 15 242 155 74	10 12 0 25 22 20 8 107 92 5 11 3 9 111 80 38	9 12 0 22 21 16 7 103 91 5 11 13 7	6 4 0 0 5 7 7 4 1 1 28 21 2 4 0 0 0 32 21 5	0	4 14 1 21 14 15 1 45 39 2 5 3 3 2 2 2 3 3 3 3 3 3 3 3 3 3 3 3 3	7 30 1 23 60 75 0 130 50 7 14 3 6 120 71 63	1	0 0 0 0 0 0 0 0 0 0 0 0 0 0 0 0 0 0 0	3 2 1 2 2 2 6 6 2 3 3 2 2 2 2 2 2 2 2 2 2 2 2
aldwin aldwin alfur ttters ore auardado awkins hhison hiso ays ays augur audur addur addur awkins hhison aldur aidur addur addur addur addur addur addur addur addur addur	0 1 1 0 0 0 0 0 1 1 1 3 5 5 9 3 0 1 1 4 11 8 8 8 1 0 0 0 1 1 1 0 1 1 0 1 1 0 1 1 0 1	5.40 4.15 0.00 5.50 1.86 47.25 4.61 6.30 2.65 7.82 5.79 4.02 4.49 5.07 3.68 4.57	10 17 5 21 66 74 2 33 31 12 8 7 33 27 58	0 1 0 0 0 0 0 0 0 0 0 0 0 0 0 0 0 0 0 0	0 0	1 0 0 0 41 2 0 0 0 0 0 0 0 0 0 0 0 0 0 0 0 0 0 0	15.0 26.0 6.0 36.0 65.1 77.1 1.1 201.0 130.0 17.0 12.2 4.2 15.2 135.0 85.2 195.0	21 23 2 32 50 69 8 211 159 20 4 15 242 155 242 242 27	10 12 0 25 22 20 8 107 92 5 11 3 9 111 80 38 108	9 12 0 22 21 16 7 103 91 5 11 3 7 106 75 99	6 4 0 0 5 7 7 4 1 1 28 21 2 4 0 0 0 32 21 21	0 0 1 3 0 1 0 5 4 0 1 1 0 5 4 1 0 5 4 1 1 0 1 1 1 1 1 1 1 1 1 1 1 1 1 1 1 1	4 14 1 121 14 15 1 1 45 39 1 2 2 2 3 3 2 2 3 3 3 3 3 3 3 3 3 3 3 3	7 30 1 23 60 75 0 130 50 7 14 3 3 6 120 71 63	1	0 0 0 0 0 0 0 0 0 0 0 0 0 0 0 0 0 0 0	3 2 1 2 2 2 2 3 3 2 2 2 2 2 2 2 2 2 2 2
aldwin aldwin alfour cer cer cer cer cer cer cer cer cer ce	0 1 1 0 0 0 0 0 1 1 1 3 5 9 3 1 1 1 1 4 11 8 8 8 1 0 0 0 0 0 1 1 1 1 1 4 10 6 12 5 5 6	5.40 4.15 0.00 5.50 2.89 1.86 47.25 4.61 6.30 2.65 7.82 5.79 4.02 4.49 5.07 3.68 4.57 5.00	10 17 5 21 66 74 2 33 31 3 1 12 8 7 33 27 33 27	0 1 0 0 0 0 0 0 0 0 0 0 0 0 0 0 0 0 0 0	0 0	1 0 0 0 41 2 0 0 0 0 0 0 1 0 0 0 0 0 0 0 0 0 0 0	15.0 26.0 6.0 36.0 65.1 77.1 1.1 201.0 130.0 17.0 12.2 4.2 15.2 212.1 135.0 63.0	21 23 2 32 50 69 8 211 159 15 20 4 15 242 155 74 227	10 12 0 25 22 20 8 107 92 5 11 3 9 111 80 38 108	9 12 0 22 21 16 7 103 91 5 11 13 7 106 76 35 99 35	6 4 0 0 5 7 7 4 1 1 28 21 2 4 0 0 0 32 21 5	0 0 1 3 0 1 0 5 4 0 1 1 0 5 4 1 1 0 5 4 1 1 0 5 4 1 1 1 6 1 1 1 1 1 1 1 1 1 1 1 1 1 1 1	4 14 1, 21 14 15 1, 45 39 1 2 2 5 3 3 28 29 38 5 5	77 30 1 23 60 75 130 50 7 14 3 6 120 7 130	1	0 0 0 0 0 0 0 0 0 0 0 0 0 0 0 0 0 0 0	3 2 2 2 2 2 2 3 3 2 2 2 2 2 2 2 2 2 2 2
aldwin aldwin altitur tetters ore uardado awkins hhisp hisp akamura rosco ulido adke eed incon ogers omero antana	0 1 1 1 1 1 1 1 1 1 1 1 1 1 1 1 1 1 1 1	5.40 4 15 0.00 5.50 2.89 1.86 47.25 4.61 5.79 4.02 5.79 4.02 5.07 3.68 4.49 5.07 3.68 4.50 3.07	10 17 55 21 66 74 2 33 3 12 8 7 7 3 3 3 27 58 33 27	0 1 0 0 0 0 0 0 0 0 0 0 0 0 0 0 0 0 0 0	0 0 0 0 0 0 0 0 0 0 0 0 0 0 0 0 0 0 0	1 0 0 0 41 2 0 0 0 0 0 0 0 0 0 0 0 0 0 0 0 0 0 0	15.0 26.0 6.0 36.0 65.1 77.1 1.1 201.0 130.0 17.2 4.2 15.2 212.1 135.0 85.2 195.0 863.0 158.1	21 23 2 32 50 69 8 211 159 15 20 4 15 24 215 74 227 66 127	10 12 0 25 22 20 8 107 92 5 11 3 9 111 80 38 108 37 56	9 12 0 22 21 16 7 103 91 5 11 3 7 7 106 76 35 99 99 99 99 90 90 90 90 90 90 90 90 90	6 4 0 0 5 7 7 4 1 1 28 21 2 4 0 0 0 32 21 5	0 1 3 3 0 1 0 5 5 4 0 1 1 0 5 5 5 4 1 1 0 5 5 4 1 1 1 1 1 1 1 1 1 1 1 1 1 1 1 1 1	4 14 11 21 14 15 39 1 2 2 5 3 3 2 8 2 8 3 9 3 9	7 30 1 23 60 75 130 50 7 14 3 6 120 71 6 120 763 1166	j	0 0 0 0 0 0 0 0 0 0 0 0 0 0 0 0 0 0 0	3 2 2 2 2 3 3 3 3 2 2 2 2 2 2 2 2 2 2 2
aldwin aldwin alfour etters ore userade userade awkins hhisen hhisen hase fals ilition akamura arises uuide adde eed incon ogers omero antana homas	0 1 0 0 0 0 0 0 1 1 1 3 5 9 3 0 1 1 14 11 8 1 0 0 0 0 1 1 1 14 10 6 12 5 6 12 5 7 8 2 0 12 3 0 1 1	5.40 4.15 0.00 5.50 2.89 1.86 47.25 4.61 6.30 2.65 7.82 5.79 4.02 4.49 5.07 3.68 4.57 5.00	10 17 5 21 66 74 2 33 31 3 12 8 7 33 27 58 33 73 34 34 35 37 37 38 37 38 37 38 38 38 38 38 38 38 38 38 38 38 38 38	0 1 0 0 0 0 0 0 0 0 0 0 0 0 0 0 0 0 0 0	0 0 0 0 0 0 0 0 0 0 0 0 0 0 0 0 0 0 0	1 0 0 0 41 2 0 0 0 0 0 0 0 0 0 0 0 0 0 0 0 0 0 0	15.0 26.0 36.0 65.1 77.1 1.1 201.0 130.0 17.0 12.2 15.2 212.1 135.0 85.2 195.0 158.1 4.2	21 23 2 32 50 69 8 211 159 15 20 4 15 242 155 74 227 66	10 12 0 25 22 20 8 107 92 5 111 80 38 108 37 56 4	9 12 0 22 21 16 7 103 91 5 11 3 7 106 76 35 99 35 99 35 4	6 4 0 5 7 4 1 28 21 2 2 4 0 0 32 21 5 2 2 2 2 1 2 2 7 7 7 7 7 7 7 7 7 7 7 7 7	0 1 3 3 0 1 0 5 5 4 0 1 1 0 5 5 5 4 1 1 0 5 5 4 1 1 1 1 1 1 1 1 1 1 1 1 1 1 1 1 1	4 14 1 121 14 15 39 1 2 5 3 3 28 29 29 38 5 50 47	77 30 1 23 60 75 0 130 50 7 14 63 63 116 63 116 50 2]	0 0 0 0 0 0 0 0 0 0 0 0 0 0 0 0 0 0 0	3 2 2 2 2 3 3 3 2 2 2 2 2 2 2 2 2 2 2 2
aldwin aldwin alfour cetters ore uurdado uurdado awkins hhnson ohse lays iliton akamura orsso uulida adke eed incon ogers omero antana	0 1 1 1 1 1 1 1 1 1 1 1 1 1 1 1 1 1 1 1	5.40 4 15 0.00 5.50 2.89 1.86 47.25 4.61 5.79 4.02 5.79 4.02 5.07 3.68 4.49 5.07 3.68 4.50 3.07	10 17 55 21 66 74 2 33 3 12 8 7 7 3 3 3 27 58 33 27	0 1 0 0 0 0 0 0 0 0 0 0 0 0 0 0 0 0 0 0	0 0 0 0 0 0 0 0 0 0 0 0 0 0 0 0 0 0 0	1 0 0 0 41 2 0 0 0 0 0 0 0 0 0 0 0 0 0 0 0 0 0 0	15.0 26.0 6.0 36.0 65.1 77.1 1.1 201.0 130.0 17.2 4.2 15.2 212.1 135.0 85.2 195.0 863.0 158.1	21 23 2 32 50 69 8 211 159 15 20 4 15 24 215 74 227 66 127	10 12 0 25 22 20 8 107 92 5 11 3 9 111 80 38 108 37 56	9 12 0 22 21 16 7 103 91 5 11 3 7 7 106 76 35 99 99 99 99 90 90 90 90 90 90 90 90 90	6 4 0 0 5 7 7 4 1 1 28 21 2 4 0 0 0 32 21 5	0 1 3 3 0 1 0 5 5 4 0 1 1 0 5 5 5 4 1 1 0 5 5 4 1 1 1 1 1 1 1 1 1 1 1 1 1 1 1 1 1	4 14 11 21 14 15 39 1 2 2 5 3 3 2 8 2 8 3 9 3 9	7 30 1 23 60 75 130 50 7 14 3 6 120 71 6 120 763 1166	j	0 0 0 0 0 0 0 0 0 0 0 0 0 0 0 0 0 0 0	3 2 2 2 2 3 3 3 2 2 2 2 2 2 2 2 2 2 2 3 3 3 3 3 3 2 2 2 2 2 2 3
aldwin aldwin alfour cetters ore uurdado uurdado awkins hhnson ohse lays iliton akamura orsso uulida adke eed incon ogers omero antana	0 1 0 0 0 0 0 0 1 1 1 3 5 9 3 0 1 1 14 11 8 1 0 0 0 0 1 1 1 14 10 6 12 5 6 12 5 7 8 2 0 12 3 0 1 1	5.40 4.15 0.00 5.50 2.89 1.86 47.25 4.61 6.30 2.65 7.82 5.79 4.02 4.49 5.07 3.68 4.57 5.00	10 17 5 21 66 74 2 33 31 3 12 8 7 33 27 58 33 73 34 34 35 37 37 38 37 38 37 38 38 38 38 38 38 38 38 38 38 38 38 38	0 1 0 0 0 0 0 33 21 3 0 0 0 1 1 3 21 0 0 0 0 1 0 0 3 3 1 1 0 0 0 0 0 0 0 0	0 0 0 0 0 0 0 0 0 0 0 0 0 0 0 0 0 0 0	1 0 0 0 0 0 0 0 0 0 0 0 0 0 0 0 0 0 0 0	15.0 26.0 6.0 6.0 65.1 77.1 1.1 201.0 17.0 12.2 4.2 15.2 212.1 135.0 85.2 195.0 85.2 195.0 158.1 4.2 462.0	21 23 2 32 50 69 8 211 155 20 4 15 242 155 74 227 66 127 6	10 12 0 25 22 20 8 107 92 5 11 3 9 111 80 38 108 38 108 4 758	9 12 0 22 21 16 7 103 91 5 11 3 7 106 76 35 99 35 99 35 4	6 4 0 5 7 4 1 28 21 2 2 4 0 0 32 21 5 2 2 2 2 1 2 2 7 7 7 7 7 7 7 7 7 7 7 7 7	0 1 3 3 0 1 0 5 5 4 0 1 1 0 5 5 5 4 1 1 0 5 5 4 1 1 1 1 1 1 1 1 1 1 1 1 1 1 1 1 1	4 14 1 121 14 15 39 1 2 5 3 3 28 29 29 38 5 50 47	77 30 1 23 60 75 0 130 50 7 14 63 63 116 63 116 50 2]	0 0 0 0 0 0 0 0 0 0 0 0 0 0 0 0 0 0 0	3 2 2 2 2 2 3 3 3 2 2 2 2 2 2 2 2 2 2 2
aldwin aldwin altiour etters ore usuardad awkins hhison ohse lays filition akamura rosco uliidd adke eed inincon ogers ometo ometo ometo ometo omtana	0 1 1 0 0 0 0 0 1 1 1 3 5 9 3 0 1 1 14 11 14 10 6 12 5 6 6 12 5 6 6 12 5 7 8 8 9 7 7 9 3 0 1 1 9 3 0 1 1 9 9 3 0 1 1 9 9 3 0	5.40 4.15 0.00 5.50 2.89 1.86 47.25 4.61 6.30 2.65 7.82 5.79 4.02 4.49 5.07 3.68 4.57 5.00	10 17 5 21 66 74 2 33 31 3 12 8 7 33 27 58 33 73 34 34 35 37 37 38 37 38 37 38 38 38 38 38 38 38 38 38 38 38 38 38	0 1 0 0 0 0 0 33 21 3 0 0 0 1 1 3 21 0 0 0 0 1 0 0 3 3 1 1 0 0 0 0 0 0 0 0	0 0 0 0 0 0 0 0 0 0 0 0 0 0 0 0 0 0 0	1 0 0 0 41 2 0 0 0 0 0 0 0 0 0 0 0 0 0 0 0 0 0 0	15.0 26.0 6.0 6.0 65.1 77.1 1.1 201.0 17.0 12.2 4.2 15.2 212.1 135.0 85.2 195.0 85.2 195.0 158.1 4.2 462.0	21 23 2 32 50 69 8 211 155 20 4 15 242 155 74 227 66 127 6	10 12 0 25 22 20 8 107 92 5 11 3 9 111 80 38 108 38 108 4 758	9 12 0 22 21 16 7 103 91 5 11 3 7 106 76 35 99 35 99 35 4	6 4 0 5 7 4 1 28 21 2 2 4 0 0 32 21 5 2 2 2 2 1 2 2 7 7 7 7 7 7 7 7 7 7 7 7 7	0 1 3 3 0 1 0 5 5 4 0 1 1 0 5 5 5 4 1 1 0 5 5 4 1 1 1 1 1 1 1 1 1 1 1 1 1 1 1 1 1	4 14 1 121 14 15 39 1 2 5 3 3 28 29 29 38 5 50 47	77 30 1 23 60 75 0 130 50 7 14 63 63 116 63 116 50 2]	0 0 0 0 0 0 0 0 0 0 0 0 0 0 0 0 0 0 0	3 2 2 2 2 3 3 3 2 2 2 2 2 2 2 2 2 2 2 3 3 3 3 3 3 2 2 2 2 2 2 3
aldwin aldiour etters ore eurododo awkins hinson ohse leys litton akamura rossco uulid adake eeed inicon oogers oomero amtana homaas DTALS	0 1 1 0 0 0 0 0 0 0 0 0 0 0 0 0 0 0 0 0	5.40 4.15 0.00 5.50 2.89 1.86 47.25 4.61 6.30 2.65 7.82 5.79 4.02 4.49 5.77 5.00 3.07 7.71 4.41	10 17 5 21 66 74 2 33 3 12 8 7 7 33 3 3 3 3 3 3 45 3 3 162	0 1 0 0 0 0 0 0 0 0 0 0 0 0 0 0 0 0 0 0	0 0 0 0 0 0 0 0 0 0 0 0 0 0 0 0 0 0 0	1 0 0 0 0 0 0 0 0 0 0 0 0 0 0 0 0 0 0 0	15.0 26.0 36.0 65.1 77.1 11.2 201.0 130.0 12.2 4.2 15.2 12.2 11.3 135.0 85.2 195.0 158.1 4.2 462.0	21 23 2 2 32 50 69 8 211 159 15 20 4 15 242 242 227 66 1526	10 12 0 25 22 20 8 8 107 92 5 11 3 8 9 108 38 108 37 56 4	9 12 2 2 2 2 1 166 7 7 103 91 1 1 1 1 1 1 1 1 1 1 1 1 1 1 1 1 1 1	6 4 4 0 0 5 5 7 7 7 4 4 1 1 2 2 2 2 2 1 1 2 2 2 2 1 1 7 7 1 1 187	0 0 1 3 0 1 1 0 0 5 4 4 0 1 1 1 0 0 1 1 0 0 1 1 1 0 0 1 1 1 0 0 1 1 0	4 14 1 21 14 15 15 39 1 1 2 2 2 2 3 3 39 38 28 29 38 50 42 42 47 47 47 47 47 47 47 47 47 47 47 47 47	77 300 10 23 60 75 0 130 50 71 14 3 3 6 6 120 120 15 5 9 16 9 9 19 19 19 19 19 19 19 19 19 19 19 19	6	0 0 0 0 0 0 0 0 0 0 0 0 0 0 0 0 0 0 0	33 2 11 22 2 2 2 3 3 3 2 2 2 2 2 2 2 2 2
aldwin aldwin alfour core core core core core core core cor	0 1 1 1 1 1 1 1 1 1 1 1 1 1 1 1 1 1 1 1	5.40 4.15 0.00 5.50 2.89 1.86 47.25 4.61 6.30 2.65 7.82 4.49 9.507 3.68 4.57 7.500 3.07 7.71 4.41	10 17 5 21 66 74 2 33 31 3 12 2 7 5 8 7 7 5 8 7 7 5 8 7 7 4 5 5 7 4 7 5 7 7 7 7 7 7 7 7 7 7 7	0 1 0 0 0 0 0 0 0 0 33 21 3 3 21 1 0 0 0 0 0 0 0 0 0 0 0 0 0 0 0 0 0	0 0 0 0 0 0 0 0 0 0 0 0 0 0 0 0 0 0 0	1 0 0 0 0 0 0 0 0 0 0 0 0 0 0 0 0 0 0 0	15.0 26.0 36.0 65.1 77.1 11.201.0 130.0 117.0 112.2 4.2 4.2 212.1 135.0 195.0 63.0 158.1 4.2 462.0	21 23 2 32 32 50 69 8 8 211 159 15 20 4 15 22 24 22 155 74 227 6 127 6	10 12 0 25 22 22 20 8 8 107 9 5 111 80 37 108 37 758	9 9 122 0 22 22 21 166 7 7 103 91 11 3 7 7 7 106 6 76 5 54 4 4 7 16 SF	6 4 4 0 0 5 5 7 7 7 4 4 2 8 8 21 2 2 1 2 2 2 7 2 1 7 1 1 187	0 0 0 0 0 0 0 0 0 0 0 0 0 0 0 0 0 0 0	4 14 1. 21 14 15 15 15 2 2 5 39 2 5 39 2 2 2 45 39 2 45 39 45 39 45 45 45 45 45 45 45 45 45 45 45 45 45	77 300 123 600 75 50 73 66 1200 71 63 1166 2 997	6.	0 0 0 0 0 0 0 0 0 0 0 0 0 0 0 0 0 0 0	33 2 11 2 2 2 2 2 3 3 3 2 2 2 2 2 2 2 2
aldwin aldwin alfour etters ore userade userade awkins hhisen hhisen hase fals ilition akamura arises uuide adde eed incon ogers omero antana homas	0 1 1 0 0 0 0 0 0 0 0 0 0 0 0 0 0 0 0 0	5.40 4.15 0.00 5.50 2.89 1.86 47.25 4.61 6.30 2.65 7.82 5.79 4.02 4.49 5.77 5.00 3.07 7.71 4.41	10 17 5 21 66 74 2 33 3 12 8 7 7 33 3 3 3 3 3 3 45 3 3 162	0 1 0 0 0 0 0 0 0 0 0 0 0 0 0 0 0 0 0 0	0 0 0 0 0 0 0 0 0 0 0 0 0 0 0 0 0 0 0	1 0 0 0 0 0 0 0 0 0 0 0 0 0 0 0 0 0 0 0	15.0 26.0 36.0 65.1 77.1 11.2 201.0 130.0 12.2 4.2 15.2 12.2 11.3 135.0 85.2 195.0 158.1 4.2 462.0	21 23 2 2 32 50 69 8 211 159 15 20 4 15 242 242 227 66 1526	10 12 0 25 22 20 8 8 107 92 5 11 3 8 9 108 38 108 37 56 4	9 12 2 2 2 2 1 166 7 7 103 91 1 1 1 1 1 1 1 1 1 1 1 1 1 1 1 1 1 1	6 4 4 0 0 5 5 7 7 7 4 4 1 1 2 2 2 2 2 1 1 2 2 2 2 1 1 7 7 1 1 187	0 0 1 3 0 1 1 0 0 5 4 4 0 1 1 1 0 0 1 1 0 0 1 1 1 0 0 1 1 1 0 0 1 1 0	4 14 1 21 14 15 15 39 1 1 2 2 2 2 3 3 39 38 28 29 38 50 42 42 47 47 47 47 47 47 47 47 47 47 47 47 47	77 300 10 23 60 75 0 130 50 71 14 3 3 6 6 120 120 15 5 9 16 9 9 19 19 19 19 19 19 19 19 19 19 19 19	6	0 0 0 0 0 0 0 0 0 0 0 0 0 0 0 0 0 0 0	3 2 2 2 2 3 3 3 2 2 2 2 2 2 2 2 2 2 2 2

Batting: (11th in A.L)																	
LAYER	AVG	G	AB	R	H	2B	3B	HR	RBI	SH	SF	HB	BB	SO	SB	CS	E	01
artlett	.083	8	12	2	1	0	0	0	1	1	0	0	1	1	2	0	2	.1
lanco	.206	114	315	36	65	19	1	10	37	11	3	3	21	56	0	3	7	.2
orders	.286	19	42	3	12	4	0	0	5	1	0	1	0	10	2	0	3	.3
owen	111	17	27	1	3	0	0	1	2	1	0	0	4	10	0	0	1	.2
uddyer	.263	115	339	49	89	22	1	12	45	2	- 1	3	37	74	5	5	10	.3
ord	299	154	569	89	170	31	4	15	72	2	7	13	67	75	20	2	4	.3
uzman	.274	145	576	84	158	31	4	8	46	13	4	1	30	64	10	5	12	.3
unter	.271	138	520	79	141	37	0	23	81	0	2	7	40	101	21	7	4	.3
ones	.254	151	555	69	141	22	1	24	80	2	1	10	40	117	13	10	2	.3
skie	.251	118	422	68	106	24	2	25	71	0	5	12	49	103	9	3	11	.3
ıbel	.300	23	60	10	18	2	0	2	7	0	1	0	6	9	1	1	0	.3
Croy	.269	88	264	25	71	14	0	9	39	0	2	5	16	60	0	0	5	.3
auer	.308	35 78	107	18	33	8	1	6	17	0	3	1	11	14	1	0	2	3
ientkiewicz	.246	78	284	34	70	18	0	5	25	2	1	3	38	38	2	2	4	.3
orneau	.271	74	280	39	76	17	0	19	58	0	2	2	28	54	0	0	3	3
orneau fferman	.256	77	172	22	44	14	2	2	22	1	0	0	29	31	1	1	3	.3
jeda	.339	30	59	16	20	1	0	2	7	2	1	0	10	3	1	1	2	.4
ieto	.250	16	32	4	8	1	0	1	4	0	1	0	3	9	0	1	0	3
ınto	.253	38	91	17	23	0	0	2	12	0	0	0	12	19	6	0	1	.3
estovich	.255	29	47	9	12	3	0	2	6	0	0	0	4	10	0	0	0	.3
vas	.256	109	336	44	86	19	5	10	34	5	3	1	13	53	15	1	3	.2
an	239	36	71	9	17	2	1	0	7	0	0	0	4	16	1	1	1	2
ewart	.304	92	378	46	115	17	2	11	47	1	3	1	47	44	6	3	3	.3
ffee	.273	17	44	7	12	4	0	2	8	0	0	1	3	3	0	0	1	.3
tchers	.143	162	21	0	3	0	0	0	2	2	0	0	0	8	0	0	17	.1
OTALS	.266	162	5623	780	1494	310	24	191	735	46	40	64	513	982	116	46	101	.3



DID YOU Skrow?

...that Rich Rollins, Zoilo Versalles, Tony Oliva, Don Mincher and Harmon Killebrew each homered in the 7th inning, June 9, 1966 vs. Kansas City. The five home runs in an inning are an American League record. However it has happened a total of five times in MLB history.

YER	W	L	ERA	G	GS	CG	SH	SV	IP.	H	R	ER	HR	HB	BB	SO	WP	BK	BA
four	4	1	4.35	36	0	0	0	0	39.1	35	19	19	4	2	21	42	3	0	.23
nel	0	0	43.20	3	0	0	0	0	1.2	8	8	8	1	0	2	2	0	0	.61
in	3	0	2.00	22	0	0	0	0	27.0	17	6	6	2	1	12	14	1	0	.17
bin	0	1	7.36	4	1	0	0	0	7.1	12	6	6	0	0	6	6	1	0	.38
Z	3	3	5.04	55	0	0	0	1	50.0	50	28	28	5	1	23	37	3	0	.26
singer	2	5	6.18	12	9	0	0	0	51.0	68	40	35	12	2	15	36	1	0	.31
rrier	0	1	5.68	9	2	0	0	0	19.0	22	13	12	5	1	6	- 11	0	0	.29
se	9	. 13	5.34	35	34	1	1	0	194.0	240	128	115	. 28	7	76	111	6	0	.30
holland	5	9	5.18	39	15	0	0	0	123.1	163	76	71	17	5	33	60	2	0	.32
han	1	2	1.62	73	0	0	0	44	72.1	48	14	13	3	2	23	89	5	0	.18
do	0	0	8.74	6	0	. 0	0	0	11.1	16	13	11	2	1	4	9	0	0	.30
ke	11	8	3.48	34	34	1	1	0	219.2	229	92	85	23	6	26	143	2	0	.21
con	11	6	2.63	77	0	0	0	2	82.0	52	27	24	5	2	32	106	2	0	.18
	2	3	4.50	48	0	0	0	0	70.0	84	38	35	9	5	24	47	1	0	.29
1ero	7	4	3.51	74	0	0	0	1	74.1	61	32	29	4	5	38	69	5	0	.2:
tana	20	6	2.61	34	34	1	1	0	228.0	156	70	66	24	9	54	265	7	0	19
a	14	. 8	4.21	33	33	- 1	1	0	203.0	255	100	95		5	35	76	5	. 1	.31
mas	0	0	16.88	3	0	0	0	0	2.2	7	5	5	0	0	1	0	1	0	.50
a	14		4.21	33	33	1 0	1 0 9	0	203.0	255 7	100	95	23	5	35	76		5 1 45	1 0

					2005	TWI	is s'	TATI	STIC!	5								
Batting: (13th in A.L.)	ER AVG G AB R H 2B 3B HR RBI SH SF HB BB SO SB CS E OBP																	
PLAYER	AVG	G	AB	R	H	2B	3B	HR	RBI	SH	SF	HB	BB	SO	SB	CS	E	OB
bernathy	.239	24	67	5	16	1	0	1	6	3	1	- 1	7	9	2	0	2	.31
Bartlett	.241	74	224	33	- 54	10	1	3	16	2	1	4	21	37	4	0	7	.31
Boone	.170	14	53	3	9	0	0	0	3	0	0	1	4	13	0	0	2	.24
astro	.257	97	272	27	70	18	1	. 5	33	9	2	0	9	39	0	1	9	.27
uddyer	.263 .264	126	422	55	111	25	3	12	42	1	3	3	41	93	3	4	15	.33
ord	.264	147	522	70	138	30	- 4	7	53	2	5	16	45	85	13	6	6	.33
leintz	.200	8	25	1	5	3	0	0	2	0	0	0	1	6	0	0	0	.23
lunter	.269	98	372	63	100	24	1	14	56	0	4	6	34	65	23	7	3	.33
ones	.249	142	523	74	130	22	4	23	73	2	4	5	51	120	13	4	4	.31
eCroy	.260	101	304	33	79	- 5	0	17	50	0	1	4	41	85	0	0	3	.35
lauer	.294	131	489	61	144	26	2	9	55	0	3	1	61	64	13	1	5	.37
filler	.000	5	12	0	0	0	0	0	0	0	0	0	0	2	0	0	0	.00
lorneau	.239	141	490	62	117	23	4	22	79	0	5	4	44	94	0	2	8	.30
unto	.239	112	394	45	94	18	4	4	26	7	2	0	36	86	13	- 8	9	.30
Redmond	.311	45	148	17	46	9	0	1	26	2	0	3	6	14	0	0	0	.35
Rivas	.257	59	136	21	35	3	1	- 1	12	0	1	2	9	17	4	0	2	.31
Rodriguez	.269	79	175	21	47	10	2	2	20	6	3	1	18	23	2	2	3	.33 .28 .32
yan	.231	57	117	7	27	5	.0	2	13	4	1	0	9	22	1	2	0	.28
tewart	.274	132	551	69	151	27	3	10	56	1	5	8	34	73	7	5	4	.32
iffee	.207	54	150	9	31	8	1	1	15	0	1	0	8	15	1	0	6	.24
yner	.321	18	56	8	18	1	1	0	5	0	0	0	4	4	2	0	0	.36
Villiams	.425	13	40	3	17	1	0	0	3	1	0	0	2	7	1	2	2	.45
OTALS	.259	162	5564	688	1441	269	32	134	644	42	42	59	485	978	102	44	102	.32

PLAYER	W	- 1	ERA	G	GS	CG	SH	SV	IP.	Н	R	ER	HR	HB	BB	SO	WP	BK	BAA
Baker	3	3	3.35	10	9	0	0	0	53.2	48	21	20	5	0	14	32	0	0	.241
Bowyer	0	1	5.59	8	0	0	0	0	9.2	10	6	- 6	3	1	3	12	1	0	.270
Crain	12	5	2.71	75	0	0	0	1	79.2	61	28	24	6	5	29	25	2	0	.219
Gassner	1	0	5.87	2	2	0	0	0	7.2	9	7	5	1	0	1	2	0	0	.281
Guerrier	0	3	3.39	43	0	0	0	0	71.2	71	29	27	6	3	24	46	3	0	.259
iriano	1	2	5.70	6	4	0	0	0	23.2	19	15	15	. 4	0	7	33	0	0	.221
ohse	9	13	4.18	31	30	0	0	0	178.2	211	85	83	22	9	44	86	4	1	.299
Mays	6	10	5.65	31	26	1	1	0	156.0	203	109	98	23	3	41	59	- 4	0	.318
Mulholland	0	2	4.27	49	0	. 0	0	. 0	59.0	61	30	28	6	2	. 17	18	3	. 1	.276
Vathan	7	4	2.70	69	0	0	0	43	70.0	46	22	21	5	0	22	94	2	0	.183
Radke	9	12	4.04	31	31	3	1	0	200.2	214	98	90	33	7	23	117	2	0	.272
Rincon	6	6	2.45	75	. 0	. 0	0	0	77.0	63	26	21	2	3	30	84	5	1	.224
Romero	4	3	3.47	68	0	0	0	0	57.0	50	26	22	6	6	39	48	1	1	.235
Santana	16	7	2.87	33	33	3	2	0	231.2	180	77	74	22	1	45	238	8	0	.210
Silva	9	8	3.44	27	27	2	0	0	188.1	212	83	72	25	3	9	71	0	0	.290
TOTALS	83	79	3.71	162	162	9	8	44	1464.1	1458	662	604	169	43	348	965	35	4	.261

					9008	TWIN	IS S	TATI	STICS	i								
Batting: (1st in A.L.)		878					ñ.s	881	1000	18	9	- 111						
PLAYER	AVG	G	AB	R	H	2B	3B	HR	RBI	SH	SF	HB	BB	SO	SB	CS	E	OB
Bartlett	.309	99	333	44	103	18	2	2	32	1	5	11	22	46	10	5	13	.36
asilla	.250	9	4	1	1	0	0	0	0	0	0	0	2	1	0	0	0	.50
astillo	.296	142	584	84	173	22	6	3	49	9	2	1	56	58	25	11	6	.35
Cuddyer	.284	150	557	102	158	41	5	24	109	0	6	10	62	130	6	0	5	.36
ord	.226	104	234	40	53	6	1	4	18	1	0	4	16	43	9	1	2	.28
leintz	.000	2	1	0	0	0	0	0	0	0	0	0	0	0	0	0	0	.00
unter	.278	147	557	86	155	21	2	31	98	0	4	5	45	108	12	6	4	.33
ubel	.241	73	220	23	53	8	0	8	26	2	1	0	12	45	2	0	2	.27
lauer	.347	140	521	86	181	36	4	13	84	0	7	1	79	54	8	3	4	.42
lorneau	.321	157	592	97	190	37	1	34	130	0	11	5	53	93	3	3	8	.37
levin	.190	16	42	2	8	1	0	. 1	4	1	. 1	0	10	15	0	0	0	.34
unto	.290	135	459	73	133	21	7	1	45	10	7	1	47	68	17	5	13	.35
abe	.286	24	49	8	14	1	0	3	7	0	0	0	2	- 11	0	1	2	.31
edmond	.341	47	179	20	61	13	0	. 0	23	1	2	4	4	18	0	0	0	.36
odriguez	.235	59	115	- 11	27	4	0	2	6	2	1	0	14	16	0	0	2	.31
tewart	.293	44	174	21	51	5	1	2	21	0	1	1	14	19	3	1	1	.34
ffee	.244	20	45	4	11	1	0	2	6	0	0	0	4	8	0	1	2	.30
/ner	.312	62	218	29	68	5	2	0	18	0	2	1	11	18	4	2	. 1	.34
/hite	.246	99	337	32	83	17	1	7	38	0	3	4		54	1	1	0	.27
itchers	.105	162	19	1	2	0	0	0	1	3	0	0	1	10	0	0	6	.15
OTALS	.287	162	5602	801	1608	275	34	143	754	31	55	50	490	872	101	42	84	.34

						20	06	TWI	NS ST	ATISTI	CS								
Pitching: (2nd in A.L.)			E.F.										Nie.	3.0					
PITCHER	W	- 1	ERA	G	GS	CG	SH	SV	IP.	Н	R	ER	HR	HB	BB	SO	WP	BK	BAA
Baker	5	8	6.37	16	16	0	0	0	83.1	114	63	59	17	3	16	62	0	0	.324
Bonser	7	6	4.22	18	18	0	0	0	100.1	104	50	47	18	1	24	84	2	0	.267
Crain	4	5	3.52	68	0	0	0	1	76.2	79	31	30	6	2	18	60	1	0	.262
Eyre	1	0	5.31	42	0	0	0	0	59.1	75	36	35	8	6	22	26	4	0	.309
Garza	3	6	5.76	10	9	0	0	0	50.0	62	33	32	6	0	23	38	1	0	.301
Guerrier	1	0	3.36	39	1	0	0	1	69.2	78	29	26	9	0	21	37	6	0	.287
iriano	12	3	2.16	28	16	0	0	1	121.0	89	31	29	9	1	32	144	9	1	.205
Lohse	2	5	7.07	22	8	0	0	0	63.2	80	50	50	8	6	25	46	. 1	1	.308
Vathan	7	0	1.58	64	. 0	0	0	36	68.1	38	12	. 12	3	1	16	95	3	0	.158
Veshek	4	2	2.19	32	. 0	0	0	0	37.0	23	9	9	6	0	6	53	0	0	.176
Perkins	0	0	1.59	4	0	0	0	0	5.2	3	1	1	0	0	0	6	0	0	.150
Radke	12	9	4.32	28	28	0	0	0	162.1	197	87	78	24	1	32	83	2	0	.307
Reyes	5	0	0.89	66	0	0	0	0	50.2	35	8	5	3	0	15	49	4	0	.197
Rincon	3	. 1	2.91	75	0	0	0	1	74.1	76	30	24	2	3	24	65	2	0	.270
Santana	19	6	2.77	34	34	1	0	0	233.2	186	79	72	24	4	47	245	4	1	.216
Silva	11	15	5.94	36	31	0	0	0	180.1	246	130	119	38	7	32	70	1	0	.324
Smith	0	0	12.00	1	1	0	0	0	3.0	- 5	- 4	4	1	1	3	1	0	0	.357
TOTALS	96	66	3.95	162	VEN!	- 1	6	40	1439.1	1490	683	632	182	36	356	1164	40	3	.267

						2007	TWI	NS SI	TATIST	ICS							
atting: (9th in A.	1)		51111	(6.00)								000 III		503405			
AYER	AV	/G	G	AB	R	Н	2B	3B	HR R	BI SH	SF	НВ	BB	SO	SB	CS	E
aker	.00		24	6	0	0	0	0	0	0 0	0	0	0	1	0	0	2
artlett	.26	35	140	510	75	135	20	7	5	43 0	2	8	50	73	23	3	26
onser	.00	00	31	3	0	0	0	0	0	0 2	0	0	0	1	- 0	0	3
ischer	.24		33	82	8	20	1	0	2	10 1	1	0	10	16	1	0	4
asilla	.22		56	189	15	42	5	1	0	9 5	1	0	9	29 13	- 11	1	10
rillo	.26	ŝ1	50	153	18 87	40	9	2	2	21 3	2	1	15 64	13	2	0	3
iddyer	.27	/6	144	547	87	151	28	5	16	81 0	5	7	64	107	5	0	4
rd	.23		55	116	13	27	6	0	3	14 0	0	3	11	24	3	1	1
ırza	.00		16	2 56	0	0	0	0	0	0 1	0	0	0	1	0	0	2
eintz	.25	50	24		0	14	0	0	0	7 2	0	0	3	12	0	0	0
ınter	.28	37	160	600	94	172	45	1		07 0	5	5	40	101	18	9	2
nes	.20		31	77	7	16	2	1	2	5 0	1	0	6	20	1	1	1
ibel	.27		128	418	49	114	31	2		65 1	5	1	41	79	5	0	2
croy	.15	50	7	20	1	3	1	0	0	0 0	0	0	0	4	0	0	1
achado	.00)0	0	0	0	0	0	0	0	0 0	0	0	0	0	0	0	0
auer	.29		109	406	62	119	27	3	7	60 2	3	3	57	51	7	1	1
Donald	.10		4	10	0	1	. 0	0	0	0 0	0	0	1	3	0	0	0
orales	1.00		1	3	1	3	1	0	0	0 0	0	0	0	0	0	0	0 1
orneau	.27		157	590	84	160	31	3		11 0	9	5	64	91	1	1	5
into	.21		150	472	53	99	18	4	1	25 6	3	0	55	90	16	6	13
ibe	.19		14	31 272	2	6	0 13	0	0	2 0	0	0	0	7	0	0	0
edmond	.29	34	82		23	80	13	0	1	38 0	3	5	18	23	0	0	0
odriguez	.21	19	68	155	18	34	5	1	2	12 2	2	2	12	14	1	0	4
intana	.28	36	33	7	2	2	1	1	0	1 0	0	0	1	0	0	0	0
lva	.00		33	4	0	0	0	0	0	0 2	0	0	0	1	0	0	0
ner	.28	36	114	304	42	87	14	2	1	22 2	1	5	16	26	8	3	1
atkins	.35	57	9 38	28	2	10	0	0	0	0 0	0	0	4	4	1	0	0
hite	.17			109	. 8	19	4	0		20 0	1	3	6	19	0	0	0
TALS	.26	64	162	5522	718	1460	273	36	118 6	71 34	45	48	512	839	112	30	95
itching: (4th in A	A.L.)																
TCHER	W	1	ERA	G	GS	CG SI		IP	Н	R	ER	HR	НВ	BB	SO	WP	BK
ker	9	9	4.26	24	23	2	1 0	143.2	162	70	68	15	5	29	102	0	0
ackburn	0	2	7.71	6	0	0		11.2	19	12	10	2	0	2	8	0	0
inser	8	12	5.10	31	30	0	0 0	173	199	108	98	27	5	65	136	3	1
li	0	1	4.71	24	0	0		21.0	22 19	11	11	2	2	16	14	2	0
ain	1	2	5.51	18	0	0	0 0	16.1	19	16	10	4	1	4	10	0	1
paula	0	1	8.55	16	0	0		20.0	30	20	19	5	3	10	8	0	0
ırza	5	7	3.69	16	15	0		83.0	96	44	34	8	4	32	67	4	0
ierrier	2	4	2.35	73	0	0		88.0	96 71 7	23	23	9	5	21	68	6	0
ller	0	0	18.00	4	0	0		4.0		8 15 25	8	2	0	3	2	. 0	0
ithan	4	2	1.88	68	0	0		71.2	54	15	15	4	1	19	77	3	0
shek	7	2	2.94	74 19	0	0		70.1	44	25	23	7	2	27	74	2	0
rkins	0	0	3.14	19	0	0		28.2	23	10	10	2	2	12	20	2	0
nson	2	5	6.93	7	7	0		37.2	54 34	31	29	7	3	17	23 21	0	0
1100	2	1	3.99	50	0	0	0 0	29.1	34	14	13	1	2	21	21	4	0
yes	3	3	5.13	63	0	0	0 0	59.2	65	38	34	9	3	28	49	4	0
ncon								219.0	183	88	81	33	4	52	235	7	4
ncon intana	15	13	3.33	33	33	1	1 0			. 00	0.1	33	4	JZ.	233	1	1
eyes incon antana Iva	13	13 14	4.19	33	33	2	1 0	202.0	229	99	94	20	4	36	89	4	- i
ncon intana	15 13 4	13 14 1	3.33 4.19 4.73	33 33 13	33 33 11	2 0	1 0			99	94	20 16	4 4	36 11	89 47	4 3	1

		TWINS WITH 100-I	PLUS RB	I SEASONS	
NO.	PLAYER	TOTAL (YEAR)	NO.	PLAYER	TOTAL (YEAR)
8	Harmon Killebrew	122 (1961); 126 (62); 111 (64);	1	Larry Hisle	119 (1977)
		110 (66); 113 (67); 140 (69); 113 (70); 119 (71)	1 2	Kent Hrbek	107 (1984)
4	Justin Morneau	130 (2006); 111 (07); 129 (08); 100 (09)	1	Paul Molitor	113 (1996)
3	Kirby Puckett	121 (1988); 110 (92); 112 (94)	1	Marty Cordova	111 (1996)
2	Bob Allison	105 (1961): 102 (62)	1	Corey Koskie	103 (2001)
2	Tony Oliva	101 (1969); 107 (70)	- 1	Michael Cuddyer	109 (2006)
2	Gary Gaetti	108 (1986); 109 (87)	1	Jason Kubel	103 (2009)
2	Torii Hunter	102 (2003): 107 (07)	1	Delmon Young	112 (2010)
1	Rod Carew	100 (1977)	1	Josh Willingham	110 (2012)

			8008	TWINS	STATIS	TICS								
	D. W.				8 30	100		18		3.8	W			1000
AVG	G	AB	R H					HB	BB	SO				E
										1				0
294	70	218	29 64				7		19	42				10
			58 108				6	2				7		12
.250	4	8	0 2	2 (0	1 (0 (0	0	2		0	0	0
.249	71		30 62	13 4	3) 0	5	25			5	1	2
.213					2		44	1				0	0	7
258		5//	/9 149 57 115		······································		2	/			3	3	11	8
500	23			0 (í	1	0	0	93			i	0	1
.000	2	1	0 0	0 () 0	0 (0	0	0	0		0	0	0
1.000	16	1	0 1	0 (0	0 (0 0	0	0	0		Ö	0	0 1
.272			74 126	22	20		7	0	47			0	1	3
.233	81		20 55	12	1		8	0	17			0	.1	4
324				1	1		1 11							
) 0					1	1	0
.300		623	97 187	47	23	129 (10	3	76			Ŏ	i	4
.000	26	3	0 0	0 (0	0	. 0	0	0	3		0	0	1
.000	10		3 0	0 (0 0	0	0	0	1	1	333	0	0	1
			43 96	19 4	2	28	22	0	32		1	5	6	10
287				6 (0	12 (11	2	5			0	.0	0
250	22		13 1/		1	/			b					1
294	93		70 102	16	6	Δ7	2	Δ	50	60		8	7	4
	41	113	18 32	6	3 0		1	0	7	19		7	· · · · · · ·	6
.290	152	575	80 167	28	1 10	69	5	7	35	105	1	4	5	8
.279	163	5641 8	29 1572	298 49	111	791 52	72	36	529	979	10	2	42 11	08
W L	ERA 3.45		28 0 0		2.1 161	R 66	ER 66	HR 20	HB 3	BB 42	1	SO	WP 6	0 0
3 4		44			3.1 84	42	37		3	22		32	4	0
													2	0
		4/			5.1 139	8/	/8			1/1		37	b	·
	3 59					29	25			24		50	7	0
1 1		9	0 0 0					1	0				0	0
6 9	5.19	76	0 0 0		5.1 84	47	44	12	0	37		59	2	0
	5.48	23	23 2 0				85	18	1	29		54	2	1
10 8						6	6	4	1	- 5				
0 0	4.63	5	0 0 0	0 1	1.2 11		0					. 6	0	·
0 0 2 0	4.63 4.58	5 16	0 0 0	0 1	7.2 19	9	33	2	0	32		6	0	0
10 8 0 0 2 0 6 4 0 1	4.63 4.58 3.91	5 16 14	0 0 0 14 0 0	0 1	7.2 19 5.0 74	9 40	9 33 1	2 7 0	0 1 0	8 32 0		67	0 0 3	0
10 8 0 0 2 0 6 4 0 1 1 2	4.63 4.58 3.91 0.87 1.33	5 16 14 10 68	0 0 0 14 0 0 0 0 0 0 0 0	0 1: 0 7(0 1)	7.2 19 5.0 74 0.1 3 7.2 43	9 40 1 13	9 33 1 10	2 7 0	0 1 0 2	8 32 0 18		6 67 5 74	0 3 1 2	
0 0 2 0 6 4 0 1 1 2 0 1	4.63 4.58 3.91 0.87 1.33 4.73	5 16 14 10 68 15	0 0 0 14 0 0 0 0 0 0 0 0 0 0 0	0 1 0 7 0 1 39 6 0 1	7.2 19 5.0 74 0.1 3 7.2 43 3.1 12	9 40 1 13 7	1 10 7	2 7 0 5 2	0 1 0 2 0	0 18 4		6 67 5 74 15	0 0 3 1 2 0	0
10 8 0 0 2 0 6 4 0 1 1 2 0 1 12 4	4.63 4.58 3.91 0.87 1.33 4.73 4.41	5 16 14 10 68 15	0 0 0 14 0 0 0 0 0 0 0 0 0 0 0 26 0 0	0 1: 0 7: 0 1: 39 6: 0 1: 0 15	7.2 19 5.0 74 5.1 3 7.2 43 3.1 12 1.0 183	9 40 1 13 7 81	1 10 7 74	2 7 0 5 2 25	0 1 0 2 0	0 18 4 39		6 67 5 74 15 74	0 0 3 1 2 0	0 0 0 1
10 8 0 0 2 0 6 4 0 1 1 2 0 1 12 4 3 0	4.63 4.58 3.91 0.87 1.33 4.73 4.41 2.33	5 16 14 10 68 15 26 75	0 0 0 14 0 0 0 0 0 0 0 0 0 0 0 26 0 0	0 1: 0 7: 0 1: 39 6: 0 1: 0 15: 0 4:	7.2 19 5.0 74 5.1 3 7.2 43 3.1 12 1.0 183 5.1 40	9 40 1 13 7 81 12	1 10 7 74 12	2 7 0 5 2 25 4	0 1 0 2 0 3 2	0 18 4 39 15		6 67 5 74 15 74 39		0 0 0 1
2 2	4.63 4.58 3.91 0.87 1.33 4.73 4.41 2.33 6.11	5 16 14 10 68 15 26 75	0 0 0 0 14 0 0 0 0 0 0 0 0 0 0 0 0 0 0 0	0 1 0 7 0 1 39 6 0 1 0 15 0 4 0 2	7.2 19 5.0 74 5.1 3 7.2 43 3.1 12 1.0 183 5.1 40 3.0 33	9 40 1 13 7 81 12 21	1 10 7 74 12 19	2 7 0 5 2 25 4	0 1 0 2 0 3 2 2	0 18 4 39 15		6 67 5 74 15 74 39 20	0 3 1 2 0 2 5	0 0 0 1 0
2 2 12 11	4.63 4.58 3.91 0.87 1.33 4.73 4.41 2.33 6.11 3.99	5 16 14 10 68 15 26 75 24	0 0 0 0 0 14 0 0 0 0 0 0 0 0 0 0 0 0 0 0	0 1: 0 7: 0 1: 39 6: 0 1: 0 15: 0 4: 0 2: 0 16:	7.2 19 6.0 74 9.1 3 7.2 43 8.1 12 1.0 183 6.1 40 8.0 33 9.1 161	9 40 1 13 7 81 12	1 10 7 74 12 19 71	2 7 0 5 2 25 4 5 22	0 1 0 2 0 3 2 2 2 4	0 18 4 39 15		6 67 5 74 15 74 39 20	2 5 3	0 0 0 1
2 2	4.63 4.58 3.91 0.87 1.33 4.73 4.41 2.33 6.11	5 16 14 10 68 15 26 75	0 0 0 0 0 14 0 0 0 0 0 0 0 0 0 0 0 0 0 0	0 1 0 7 0 1 39 6 0 1 0 15 0 4 0 2	7.2 19 6.0 74 9.1 3 7.2 43 8.1 12 1.0 183 6.1 40 8.0 33 9.1 161	9 40 1 13 7 81 12 21 74	1 10 7 74 12 19	2 7 0 5 2 25 4 5 22 183	0 1 0 2 0 3 2 2 2 4	0 18 4 39 15 16 24		6 67 5 74 15 74 39 20		0 0 0 1 0 0
2 2 12 11	4.63 4.58 3.91 0.87 1.33 4.73 4.41 2.33 6.11 3.99	5 16 14 10 68 15 26 75 24	0 0 0 14 0 0 0 0 0 0 0 0 0 0 0 26 0 0 0 0 0 27 3 2 5 10	0 1 0 7 0 11 39 6 0 1: 0 15 0 4 0 2: 0 16 42 145	7.2 19 5.0 74 5.1 3 7.2 43 3.1 12 1.0 183 6.1 40 3.0 33 5.1 161 9.0 1568	9 40 1 13 7 81 12 21 74 745	1 10 7 74 12 19 71			0 18 4 39 15 16 24		6 67 5 74 15 74 39 20	2 5 3	0 0 0 1 0 0
2 2 12 11	4.63 4.58 3.91 0.87 1.33 4.73 4.41 2.33 6.11 3.99	5 16 14 10 68 15 26 75 24	0 0 0 14 0 0 0 0 0 0 0 0 0 0 0 26 0 0 0 0 0 27 3 2 5 10	0 1: 0 7: 0 1: 39 6: 0 1: 0 15: 0 4: 0 2: 0 16:	7.2 19 5.0 74 5.1 3 7.2 43 3.1 12 1.0 183 6.1 40 3.0 33 5.1 161 9.0 1568	9 40 1 13 7 81 12 21 74 745	1 10 7 74 12 19 71			0 18 4 39 15 16 24		6 67 5 74 15 74 39 20	2 5 3	0 0 0 1 0 0
2 2 12 11	4.63 4.58 3.91 0.87 1.33 4.73 4.41 2.33 6.11 3.99	5 16 14 10 68 15 26 75 24	0 0 0 14 0 0 0 0 0 0 0 0 0 0 0 26 0 0 0 0 0 27 3 2 5 10	0 1 0 7 0 11 39 6 0 1: 0 15 0 4 0 2: 0 16 42 145	7.2 19 5.0 74 5.1 3 7.2 43 3.1 12 1.0 183 6.1 40 3.0 33 5.1 161 9.0 1568	9 40 1 13 7 81 12 21 74 745	1 10 7 74 12 19 71			0 18 4 39 15 16 24		6 67 5 74 15 74 39 20	2 5 3	0 0 0 1 0 0
2 2 12 11 88 75	4.63 4.58 3.91 0.87 1.33 4.73 4.41 2.33 6.11 3.99 4.16	5 16 14 10 68 15 26 75 24 27	0 0 0 0 0 0 0 0 0 0 0 0 0 0 0 0 0 0 2 0 0 2 0 0 2 0 0 2 0 0 2 0 0 2 0 0 3 0 0 5 10	0 1: 0 7: 0 1: 39 6: 0 1: 0 15: 0 4: 0 2: 0 16: 42 145:	7.2 19 5.0 74 5.0 74 5.1 3 7.2 43 7.2 18 6.1 12 6.0 183 6.1 40 6.0 33 6.1 161 6.0 1568	9 40 1 13 7 81 12 21 74 745	1 10 7 74 12 19 71 675	183	31	0 18 4 39 15 16 24 406		6. 67. 5. 74. 15. 74. 39. 20. 23.	2 5 3 1 45	0 0 0 1 0 0
2 2 12 11 88 75	4.63 4.58 3.91 0.87 1.33 4.73 4.41 2.33 6.11 3.99 4.16	5 16 14 10 68 15 26 75 24 27	0 0 0 0 0 0 0 0 0 0 0 0 0 0 0 0 0 0 0	0 1: 0 77 0 11: 39 6: 0 1: 0 0 1: 0 0 1: 0 0 2: 0 16: 42 145: TWINS	7,2 19,5.0 74,5.0 74,5.1 3,7.2 43,3.1 12,1.0 183,5.1 40,5.0 33,0.1 166,0.0 1568	9 40 1 1 1 1 3 3 7 7 8 1 1 1 2 2 1 7 4 5 TICS	10 7 74 12 19 71 675	183	31 BB	0 18 4 39 15 16 24 406	SI	6	2 5 3 1 45	0 0 0 1 0 0 0 0 4
2 2 12 11 88 75	4.63 4.58 3.91 0.87 1.33 4.73 4.41 2.33 6.11 3.99 4.16	5 16 14 10 68 15 26 75 24 27 163	0 0 0 0 0 0 0 0 0 0 0 0 0 0 0 0 0 0 0	0 1: 0 77: 0 10: 39 6: 0 1: 0 15: 0 4: 0 2: 0 16: 42 145: TWINS	7.2 19 7.2 19 7.6 74 7.1 3 7.2 43 7.2 43 7.3 1 12 7.3 1 12 7.3 1 12 7.3 1 16 7.3 1 1	9 40 1 1 1 33 7 7 81 12 21 74 5 FICS	1 10 7 74 12 19 71 675	183	31 BB 0	0 18 4 39 15 16 24 406	S	6. 67. 5. 74. 15. 74. 39. 20. 23.	2 5 3 1 45	0 0 0 1 0 0
2 2 12 11 88 75 AVG .000 .000 .235	4 63 4 58 3 91 1 33 4 73 4 41 2 33 6 11 3 99 4 16	5 16 14 10 68 15 26 75 24 27 163	0 0 0 0 0 0 0 0 0 0 0 0 0 0 0 0 0 0 0	0 1: 0 77: 0 10: 39 6: 0 1: 0 15: 0 4: 0 2: 0 16: 42 145: TWINS	7.2 19 7.2 19 7.6 74 7.1 3 7.2 43 7.2 43 7.3 1 12 7.3 1 12 7.3 1 12 7.3 1 16 7.3 1 1	9 40 13 13 7 81 12 21 74 745 FICS RBI SI 0 (0 0 0 12	1 10 7 7 12 19 71 675 675	183 HB 0	8B 0 0 24	0 18 4 39 15 16 24 406	SI	6	2 5 3 1 45	0 0 0 1 0 0 0 0 4
2 2 12 11 88 75 AVG .000 .000 .235 .289	4,63 4,58 3,91 0,87 1,33 4,73 4,41 2,33 6,11 3,99 4,16	5 16 14 10 68 15 26 27 163 AB 6 4 4 136 242 242	0 0 0 0 0 0 0 0 0 0 0 0 0 0 0 0 0 0 0	0 1 0 7 0 7 0 1 1 39 6 0 1 1 5 0 1 5 0 1 5 0 1 6 1 1 1 1 1 1 1 1 1 1 1 1 1 1 1 1 1	7.2 19 7.2 19 7.6 74 7.1 3 7.2 43 7.2 43 7.3 1 12 7.3 1 12 7.3 1 12 7.3 1 16 7.3 1 1	9 40 13 13 7 81 12 21 74 745 FICS RBI SI 0 0 0 0 0 1 12 0 36	1 10 7 7 12 19 71 675 675	183 HB 0	8B 0 0 24 11	0 18 4 39 15 16 24 406	SI	6	2 5 3 1 45 45	0 0 0 1 0 0 0 0 4
2 2 12 11 88 75 AV6 .000 .000 .235 .289 .202	4 63 4 .58 3 .91 0 .87 1 .33 4 .73 4 .41 2 .33 6 .11 3 .99 4 .16	5 16 14 10 68 15 26 75 24 27 163 AB 6 6 4 136 242 228	0 0 0 0 0 0 0 0 0 0 0 0 0 0 0 0 0 0 0	0 1	7,2 19 7,2 19 10,1 3 11,1 3 17,2 43 11,1 12 10,0 18 13,1 12 10,0 18 13,1 12 10,0 18 13,1 12 10,0 18 10	9 40 1 13 7 81 12 21 74 745 FICS RBI SI 0 0 0 0 0 0 12 0 36 17	1 10 7 7 12 19 71 675 675	183 HB 0	8B 0 0 24 11	0 18 4 39 15 16 24 406 \$\frac{1}{2}\$ \$	SI	6	2 5 3 1 45	0 0 0 1 0 0 0 0 4
2 2 12 11 88 75 AVG .000 .000 .235 .289 .202 .225	4,63 4,58 3,91 1,33 4,71 2,33 6,11 3,99 4,16 6 6 33 33 61 59 80 90	5 16 14 10 68 15 26 75 24 27 163 AB 6 4 4 222 228 333 33 3	0 0 0 0 0 0 0 0 0 0 0 0 0 0 0 0 0 0 0	0 1	7,2 19 7,4 1,1 3 7,2 43 7,2 43 7,2 43 7,2 43 7,2 19 7,2 19 7,2 19 7,3 19 7,3 19 7,3 19 7,4 19 7,5 19	9 40 40 1 1 13 7 14 15 15 15 15 15 15 15 15 15 15 15 15 15	1 10 7 7 12 19 71 675 675	183 HB 0	8B 0 0 24 11	0 18 4 39 15 16 24 406 \$\frac{1}{2}\$	SI	6	2 5 3 1 45 45	0 0 0 1 0 0 0 0 4
2 2 12 11 88 75 AVG 000 000 235 289 202 225 2276	4 63 4 58 3 91 0 87 1 33 4 73 4 41 2 33 6 11 3 99 4 16 6 6 3 3 3 3 3 3 6 3 6 15 8 6 9 6 8 6 9 7 8 7 8 8 9 9 9 9 9 9 9 15 8 7	5 16 14 10 16 8 15 26 75 24 163 AB 6 4 4 136 24 228 333 5588	0 0 0 0 0 0 0 0 0 0 0 0 0 0 0 0 0 0 0	0 1. 0 7, 0 7, 0 139 6 0 1. 39 6 0 1. 0 15, 0 44 0 22 0 16, 42 145; TWINS 28 38 0 0 0 0 1, 3 13 7 16	7,2 19 7,2 19 10 7,4 11 3 11 3 17,2 43 13 1 12 13 0 183 13 1 12 14 15 1 40 15 1 16 15 1 16 15 1 16 15 1 16 15 1 16 15 1 16 15 1 16 15 1 16 15 1 16 15 1 16 15 1 16 15 1 16 15 1 16 15 1 16 15 1 16 16 1 16 17 1 16 18	9 40 1 13 7 81 1 12 21 74 745 FICS RBI SI 0 0 0 0 12 0 36 17 48 0 17 48 0 94 94 94	1 10 7 7 12 19 71 675 675	183 HB 0	8B 0 0 24 11 22 29 54	0 18 4 39 15 16 24 406 \$\frac{1}{2}\$ \$\frac{1}{2}\$ 35 32 32 35 36 118	SI	6	2 5 3 1 45 45	0 0 0 1 0 0 0 0 4
2 2 12 11 88 75 AVG 	4 63 4.58 3.91 0.87 1.33 4.74 2.33 6.11 3.99 4.16 6 33 33 33 61 61 90 90 90 153	5 16 14 10 68 15 26 75 24 27 163 AB 6 4 4 228 333 588 315 588 315	0 0 0 0 0 0 0 0 0 0 0 0 0 0 0 0 0 0 0	0 1. 0 7. 0 7. 0 9. 0 1. 39 6. 0 1. 0 15 0 15 0 44 142 145: TWINS 28 36 0 0 0 0 0 0 0 0 0 0 0 0 0 0 0 0 0 0 0	7,2 19 7,4 1,1 3 7,2 43 7,2 43 7,2 43 7,2 43 7,2 19 7,2 19 7,2 19 7,3 19 7,3 19 7,3 19 7,4 19 7,5 19	9 40 40 1 1 1 1 3 7 7 8 1 1 7 4 5 7	1 10 7 7 12 19 71 675 675	183 HB 0	8B 0 0 24 11 22 29 54 22	0 18 4 39 15 16 24 406 \$\frac{1}{3}\$ 32 35 32 36 518 72	Si Si	6 67 5 74 15 74 39 20 22 20 23 39 95	2 5 3 1 45 0 0 0 0 0 0 1 7	0 0 0 0 0 0 0 0 0 0 0 0 0 0 0 0 0 0 0
2 2 12 11 88 75 AVG 000 000 000 235 289 202 225 226 229 261	4 63 4 58 3 91 0 87 1 33 4 73 4 41 2 33 6 11 3 99 4 16 6 6 3 3 3 3 3 3 6 3 6 15 8 6 9 6 8 6 9 7 8 7 8 8 9 9 9 9 9 9 9 15 8 7	5 16 14 10 68 15 26 75 24 27 163 AB 6 4 4 228 333 588 315 588 315	0 0 0 0 0 0 0 0 0 0 0 0 0 0 0 0 0 0 0	0 1. 0 7. 0 7. 0 7. 0 9. 0 1. 39 6. 0 1. 0 1. 0 15. 0 42. 0 2. 0 16. 42 145: TWINS 2B 38 0 0 3 3 7 16 34 34 15 5 22	7,2 19 7,2 19 10 7,4 11 3 11 3 17,2 43 13 1 12 13 0 183 13 1 12 14 15 1 40 15 1 16 15 1 16 15 1 16 15 1 16 15 1 16 15 1 16 15 1 16 15 1 16 15 1 16 15 1 16 15 1 16 15 1 16 15 1 16 15 1 16 15 1 16 16 1 16 17 1 16 18	9 40 13 13 12 21 74 745 TICS RBI SI 0 0 0 1 12 36 17 36 17 36 17 36 17 36 17 36 17 36 17 36 37 37 37 37 37 37 37 37 37 37 37 37 37	1 10 7 7 12 19 71 675 675	183 HB 0	8B 0 0 24 11 22 29 54	00 188 4 399 15 16 24 406 80 1 1 2 2 35 35 32 36 56 56 57 72 72 78	Si Si	6	2 5 3 1 45 0 0 0 0 0 0 1 7	© 0 0 0 0 1 1 0 0 0 0 4 4 4 4 4 4 4 4 4 4
2 2 12 11 88 75 AVG 	4 63 4.58 3.91 0.87 1.33 4.74 2.33 6.11 3.99 4.16 6 33 33 33 61 61 90 90 90 153	5 16 14 10 68 15 26 75 24 27 163 AB 6 4 4 228 333 588 315 588 315	0 0 0 0 0 0 0 0 0 0 0 0 0 0 0 0 0 0 0	0 1. 0 7. 0 7. 0 1. 39 6. 0 1. 0 1. 0 1. 0 1. 0 1. 0 1. 0 1. 0 1	7.2 19 5.0 74 1.1 3 1.1 12 1.2 43 1.1 12 1.3 12 1.2 43 1.1 12 1.3 14 1.4 16 1.5 1 40 1.5 1 40 1.5 1 40 1.5 1 40 1.5 1 40 1.5 1 50 1.5 1 40 1.5 1 50 1.5 1 40 1.5 1 50	9 40 40 1 1 1 1 3 7 7 8 1 1 7 4 5 7	1 10 7 7 12 19 71 675 675	183 HB 0	8B 0 0 24 11 22 29 54 22 29	0 18 4 39 15 16 24 406 \$\frac{1}{3}\$ 32 35 32 36 518 72	Si	6 67 5 74 15 74 39 20 22 20 23 39 95	2 5 3 1 45 45 0 0 0 0 0 0 0 1 7 2	0 0 0 0 0 0 0 0 0 0 0 0 0 0 0 0 0 0 0
2 2 11 188 75 AVG 000 000 000 235 289 202 225 226 226 229 261 500 500 500 500 500 500 500 500 500 50	4 63 4 58 3 91 0 87 1 33 4 41 2 33 6 11 3 399 4 16 6 6 3 33 3 3 6 1 5 9 80 90 90 90 1 53 1 53 1 53 1 53 1 53 1 53 1 53 1 53	5 16 14 10 10 16 16 16 16 16 16 16 16 16 16 16 16 16	0 0 0 0 0 0 0 0 0 0 0 0 0 0 0 0 0 0 0	0 1. 0 7. 0 7. 0 1. 39 6. 0 1. 0 15. 0 44. 0 2. 0 16. 42 145. TWINS 28 38. 0 0 0. 0 0. 0 0. 0 0. 0 0. 0 0. 0 0.	7.2 19.7.2 19.6.	9 40 11 13 7 81 12 21 74 745 FICS RBI SI 0 0 0 0 0 0 12 0 0 12 0 0 14 48 0 17 48 0 18 0 19 4 0 28 0 37 0 0 0 0 0	1 10 10 77 74 12 12 19 71 675 675 675 1 6 6 7 1 1 6 6 1 1 1 6 6 1 1 1 1 6 1 1 1 1	HB 0 0 0 3 3 2 6 4 3 0 0	8B 0 0 24 11 22 29 54 22 29	00 188 44 399 155 166 24 406 50 1 2 2 355 325 326 566 566 567 118 72 72 78 80	SI 1 1 1 1 1 1 1 1 1 1 1 1 1 1 1 1 1 1 1	6 6 7 5 7 4 15 15 7 4 39 20 20 20 20 20 20 20 0 0 0 0 0 0 0 0 0	25 31 45 00 00 00 00 17 20	© 0 0 0 0 0 1 1 0 0 0 0 4 4 4 4 4 4 4 6 6 1 1 1 1 1 1 2 2 0 0 0 0 0 0 0 0 0 0 0 0
	500 333 294 281 281 281 250 243 213 258 265 500 000 1,000 272 272 272 273 324 324 328 200 000 000 284 287 274 250 294 294 294 294 298 278	500 28 333 339 294 70 281 333 339 294 70 281 382 281 2	500 28 2 333 3 3 3 3 3 3 3	AVG C AB R H .500 28 2 1 1 .3333 33 3 0 1 .294 70 218 29 64 .291 99 385 58 108 .290 4 8 0 0 2 .2449 71 249 30 62 .252 48 133 577 79 149 .265 130 434 57 115 .500 2 2 1 0 0 .258 133 577 79 149 .265 130 434 57 115 .500 2 1 0 0 .272 141 463 74 126 .233 81 236 0 1 .272 141 463 74 126 .233 81 236 29 .234 18 34 3 11 .272 141 463 74 126 .200 2 6 6 3 74 126 .200 16 6 0 1 .272 16 6 3 2 2 33 .300 16 6 0 1 .272 174 1 6 3 3 4 3 11 .281 16 566 9 176 .200 26 1 3 0 0 .200 10 4 3 0 0 .200 10 4 3 0 0 .200 10 4 3 0 0 .200 10 4 3 0 0 .200 10 4 3 0 0 .200 10 4 3 0 0 .200 10 4 3 0 0 .200 10 4 3 0 0 .200 10 4 3 0 0 .200 10 4 3 0 0 .200 10 4 3 0 0 .200 26 3 0 0 0 .200 10 4 3 0 0 .200 10 4 4 3 0 0 .200 10 4 4 3 0 .200 10 4 4 4 0 0 0 .200 10 4 4 4 0 0 0 .200 10 4 4 4 0 0 0 .200 10 4 4 4 0 0 0 .200 10 4 4 4 0 0 0 .200 10 4 4 4 0	AVG	AVG	10	### AVG C	AVG	### AVG C	AVG	AVG	AVG	AVG C AB R H 2B 3B HR RBI SH SF HB BB SO SB CS .500 28 2 1 1 1 0 0 0 0 0 3 0 0 0 1 0 0 0 0 0 0 0

OTALS	.274	163	5608	817	1539	271	40	172	770	51	57	45	585	1021	85	32	76	.345
oung	.284	108	395	50	112	16	2	12	60	0	5	4	12	92	2	5	5	.308
olbert	.232	71	198	28	46	7	1	2	19	10	2	0	21	37	6	2	4	.303
pan olbert	.311	145	578	97	180	16	10	8	68	12	6	10	70	89	23	10	5	.392
lowey	.000	16	3	. 0	0	0	0	0	. 0	1	0	0	0	1	0	0	0	.000
edmond	.237	45	135	9	32	5	1	0	7	0	0	1	11	19	0	0	0	.299
unto	.228	125	359	56	82	15	1	1	38	13	6	1	61	70	16	3	7	.337
avano	.000	12	0	0	0	0	0	0	0	0	0	0	0	0	0	0	0	.000
lorneau	.274	135	508	85	139	31	1	30	100	0	7	3	72	86	0	0	3	.363
lorales	.311	54	119	14	37	6	0	0	7	0	1	0	14	22	0	0	3	.381
auer	.365	138	523	94	191	30	1	28	96	0	5	2	76	63	4	1	3	.444
riano	.000	29	5	0	0	0	0	0	0	1	0	0	0	3	0	0	. 0	.000
ubel	.300	146	514	73	154	35	2	28	103	0	5	3	56	106	1	1	0	.369
ppel	.000	37	0	0	0	0	0	0	0	0	0	0	1	0	0	0	0	1.000
uber	.500	1	2	0	1	0	0	0	0	0	0	0	0	0	0	0	0	.500
arris	261	123	414	44	108	22	1	6	37	1	6	3	29	78	0	2	12	.310
nmez	229	137	315	51	72	15	5	3	28	7	1	4	22	72	14	7	1	287
uddyer	.276	153	588	93	162	34	7	32	94	0	2	6	54	118	6	1	6	.342
rede	.225	90	333	42	75	16	1	15	48		3	2	29	56			1	.289
asilla	.202	80	228	25	46	7	3		17	2	1	3	22	36	11		5	.280
abrera	.289	59	242	42	70	13	3	····	36	·····j····	6	<u>0</u>	17	32			· 11	.313
uscher	.235	61	136	14	32		1		12		1	3	24	35				.360
lackburn	.000	33																.000



...that the Twins club record for consecutive wins against a given opponent is 17, set against Boston between June 2, 1965 and May 7, 1966. They beat the Red Sox 15 straight times in 1965 and twice more to begin the 1966 season before losing in the first game of a doubleheader May 8, 1966.

						20	09	TWI	NS STA	ATISTI	CS								
Pitching: (11th in A.L.)			E.E.	8.4		86		815					Nie				(SE)		
PITCHER	W	- 1	ERA	G	GS	CG	SH	SV	IP	Н	R	ER	HR	HB	BB	SO	WP	BK	BAA
Baker	15	- 9	4.37	33	33	1	1	0	200.0	190	99	97	28	4	48	162	4	0	.247
Blackhurn	11	11	4.03	33	33	3	0	0	205.2	240	103	92	25	3	41	98	2	0	.290
Crain	7	4	4.70	56	0	0	0	0	51.2	48	28	27	3	5	27	43	1	1	.250
Duensing	5	2	3.64	24	9	0	0	0	84.0	84	37	34	7	3	31	53	1	0	.263
Gabino	. 0	0	17.18	2	. 1	0	0	0	3.2	9	7	7	1	0	5	2	0	0	.450
Guerrier	5	1	2.36	79	. 0	0	0	1	76.1	58	23	20	10	4	16	47	6	0	.207
lenn	0	3	7.15	14	0	0	0	0	11.1	9	9	9	9	1	8	9	0	. 0	.225
Керреі	1	1	4.83	37	0	. 0	. 0	0	54.0	63	30	29	4	5	21	32	2	. 0	297
iriano	5	13	5.80	29	24	0	0	0	136.2	147	93	88	21	6	65	122	5	1	.279
Mahay	1	0	2.00	16	. 0	0	. 0	0	9.0	7	3	2	1	2	3	8	1	0	.206
Manship	1	1	5.68	11	5	. 0	. 0	. 0	31.2	39	21	20	. 4	1	15	21	2	. 0	.310
Mijares	2	2	2.34	71	. 0	0	. 0	0	61.2	50	17	16	7	2	23	55	. 0	. 0	.224
Morillo	0	0	22.50	3	. 0	0	0	0	2.0	3	5	5	1	. 0	3	1	. 0	0	.333
Mulvey	0	0	27.00	2	0	0	. 0	. 0	1.1	6	4	4	0	0	0	0	1	. 0	.600
Vathan	2	2	2.10	70	. 0	0	0	47	68.2	42	16	16	7	2	22	89	4	0	.171
Pavano	5	4	4.64	12	. 12	0	. 0	0	73.2	85	39	38	7	3	16	59	1	0	.284
Rauch		1	1.72	17	. 0	0	0	0	15.2	13	3	3	1	1	6	14	0	0	.245
Slowey	10	3	4.86	16	16	- 0	0	0	90.2	113	50	49	15	5	15	75	3	0	.309
TOTALS	87	76	4.50	163		4	7	48	1453.0	1542	76	5 72	6 185	58	466	1052	43	3	.272

					2010	TWIN	S ST	ATIS	TICS	i									
atting: (3rd in A.L.)	SELMADA	811		168	188	8/8	7211			888	810	198			100	366		(2) St	
LAYER	AVG	G	AB	R	H	2B	3B	HR	RBI	SH	SF	HE	B BE	3 S	0	SB	CS	E	- (
aker	.000	29	3	0	0	0	0	0	.0	1	0	() ()	2	0	0	- 1	.1
lackburn	.000	28	1	0	0	0	0	0	0	0	0	() ()	0	0	0	2	J
utera	.197	49 69	142	12	28	6	1	2	13	3	2	4	1 4		25	0	0	5	
asilla	.276	69	152	26	42	7	4	1	20	4	1	(13	3 1	7	6	1	5	
rain	.000	71	1	0	0	0	0	0	20	0	0	() ()	1	0	0	1	
uddyer	.271	157	609	93	165	37	5	14	81	0	4	4	1 58	3 9	93	7	3	6	
uensing	.000	53	1	0	0	0	0	0	0	0	0	() ()	1	0	0	0	
ardy	.268	101	340	44	91	19	3	6	38	3	4	(4	1	1	- 11	
udson	.268	126	497	80	133	24	5	6	38	5	3		28) 8		10	3	8	
ıghes	.286	2	7	1	2	0	0	1	1	0	0	() ()	3	0	1	0	
ibel	.249	2	518	68	129	23	3	21	92	0	5		56	11		0	1	5	
riano	.000	31	2	0	0	0	0	0	0	0	0				1	0	0	· · · · · ·	1
anship	.000	13	1	0	0	0	0		0	0	0) (1	0		0	
auer	.327	13 137	510	88	167	43	1	9	75	0	6		65		3	1	1	3	
orales	.194	19	36	4	7	2	<u>.</u>			0	2) (ii	4	·	0	ŏ	
orneau	.345	19 81	296	53	102	25	1	18	56	0			50	6	2	0	0	1	
vano	.500	32	6		3	0	0	0	0						2	0	0	0	
ouffe	.146	22	41		6	·······i			6	5) (4	· · · · ·		·····i	
into	.238	99	252	24	60		······j···		20				28		0	6			
amos	.296	88 7	27	2	8		0		1				49		3		2		
auch	.000	59	2/	0			0	0		j.) (0	0			
epko	.228	58	127	19	29	6	0		9				13		8				
ерки	.179	12	127	13	45									3	5				
evere owey	.000	13 31	28 2 629	1		0	0		4		ŏ) (J		1		
owey	.264	153		85	166	24	0 10		0 58	1			1 60		4	.0 26	0		
			629				10	3		10							4	4	:
nome	.283	108	276	48	78	16	2	. 25	59	0	2		60		32	0	0	0	
lbert	.230	48	87	8	20	4	3		18	1.	3) (8			2	
ilencia	.311	85	299	30	93	18		/	40	0	3	(. 4	16		0	ь.	
oung	.298	153	570	77	170	46	-1	21	112	0	9	E			31	5	4	4	
ITALS	.274	163	5608	817	1539	271	40	172	770	- 51	57	45	585	5 102	1	85	32	76	

TOTALS	94	68	3.95	162		9 1	3	40	1452.2	1493	67	1 63	8 155	47	383	1048	41	4	.266
Slowey	13	- 6	4.45	30	28	0	0	0	155.2	172	80	77	21	4	29	116	3	0	.280
Slama	0	1	7.71	5	0	0	0	0	4.2	. 6	4	4	1	0	5	5	1	0	.300
Rauch	3	1	3.12	59	0	0	0	21	57.2	61	20	20	3	1	14	46	1	0	.268
Perkins	1	1	5.82	13	1	0	0	0	21.2	29	16	14	3	4	5	14	0	0	.337
Pavano	17	11	3.75	32	32	7	2	0	221.0	227	95	92	24	6	37	117	4	0	.266
Neshek	0	1	5.00	11	0	0	0	0	9.0	7	5	5	1	1	8	9	0	0	.206
Mijares Neshek	1	1	3.31	47	0	0	0	0	32.2	34	14	12	4	1	9	28	1	0	.268
Manship	2	1	5.28	13	1	0	0	0	29.0	34	20	17	3	0	6	21	0	0	.293
Mahay	1	1	3.44	41	0	0	0	0	34.0	33	15	13	5	0	8	25	1	0	.252
Liriano	14	10	3.62	31	31	0	0	0	191.2	184	77	77	9	10	58	201	10	1	252
Guerrier	5	7	3.17	74	0	0	0	1	71.0	56	28	25	7	3	22	42	2	0	.219
Fuentes	0	0	0.00	9	0	0	0	1	9.2	3	0	0	0	1	2	8	1	0	.094
Fox	0	0	3.18	1	1	0	0	0	5.2	4	2	2	0	0	·······ī·	0	0	0	.211
Flores	0	0	4.91	11	0	0	0	0	3.2	10	2	2	2	0	2	2	0	0	.500
Duensing	10	3	2.62	53	13	Ĭ	ĭ	0	130.2	122	42	38	11	3	35	78	1	0	.247
Delaney	0	0	9.00	·····/i	0	0	0	0	1.0	2		1	······j	0		0	0	0	.500
Crain	······	1	3.04	71		0	0	1	68.0	53	27	23	5	1	27	62	3	0	.215
Capps	2	ō	2.00	27	0	0	0	16	27.0	24	7	6	······	0	8	21	1	0	.247
Burnett	2	2	5.29	41	0	0	0	0	47.2	52	28	28	6	2	23	37	2	2	.287
Blackburn	10	12	5.42	28	26	1	0	0	161.0	194	101	97	25	4	40	68	3	1	.302



...that five Minnesota Twins have won American League Rookie of the Year honors. Tony Oliva (1964), Rod Carew (1967), John Castino (1979), Chuck Knoblauch (1991) and Marty Cordova (1995) have each been named the league's top first-year performer.

Batting: (11th in AL.) AVE 6 PLYER AVE 6 Baker 4.00 23 Berson 2.93 21 Blackbur 0.00 26 Butera 1.67 93 Casilla 2.60 97 Cuddyer 2.84 139 Dinkelman 301 23 Duensing 000 33 Hoin 1.18 6 Hughes 2.23 96 Wunel 2.73 99 Liriano 5.00 26 Mauer 2.87 82 Morneau 227 69 Nishioka 226 68	529 73 4 17 287 366 2 296	R H 0 2 3 17 0 0 0 19 39 52 84 77 150 5 22 0 0 0 1 2 31 64 37 100 0 1 38 85	2B 3B 1 0 6 1 0 0 0 9 1 21 4 29 2 1 0 0 1 0 1 2 0 21 1 0 0 1	HR RBI 0 0 0 0 2 0 2 23 2 21 20 70 4 0 0 0 0 0 7 30 0 0 12 58	0 0 0 0 0 0 0 0 0 0 0 0 0 0 0 0 0 0 0	HB BB 0	21 0 42 45 1 95 1 14 2	0 0 2 2 0 0 0 0	E 0 2 2 5 11 7 0 4 0 0
PLAYER AVG G Jaker 400 23 Jenson 2,39 21 Jackburn 000 26 Jutera 1,67 93 Jassila 260 97 Juddyer 284 139 Jinkelman 301 23 Juensing 0,000 33 John 1,18 6 Jughes 2,23 96 Jubel 2,73 99 Jarian 5,00 26 Jauer 287 82 Jonneau 227 69	5 71 2 234 323 529 73 4 17 287 366 2	0 2 3 17 0 0 19 39 552 84 70 150 5 22 0 0 1 2 31 64 37 100	1 0 6 1 0 0 9 1 21 4 29 2 1 0 0 1 0 1 12 0 21 1	0 0 0 2 0 0 0 0 0 0 0 0 0 0 0 0 0 0 0 0	0 0 0 0 0 0 0 6 1 8 3 0 3 0 0 0 0 0 0 0 0 0 0 0 2 1	0 0 0 3 0 0 2 11 3 28 4 48 1 4 0 0 0 0 1 3 24	1 21 0 42 45 1 95 1 14 2 4 4	0 0 2 2 0 0 0 0 5 4 1 1 2 0	0 2 2 5 11 7 0 4
lenson 239 21 lackburn 0,000 25 lutera 167 33 lackburn 167 33 lutera 167 33 lutera 260 97 lutera 284 139 lutera 301 23 lutera 301 23 lutera 0,000 33 lotin 118 6 lutera 222 96 lute 273 99 lutera 287 82 lutera 288 82 lotine 287 89 lotine 288 82 lotine 287 89	71 2 234 323 529 73 4 17 287 366 2	3 17 0 0 0 19 39 52 84 70 150 5 22 0 0 1 2 31 64 37 100 0 1	6 1 0 0 9 1 21 4 29 2 1 0 0 0 1 0 12 0 21 1	0 2 0 0 0 2 23 2 21 20 70 0 4 0 0 0 0	0 0 0 0 0 0 0 0 0 0 0 0 0 0 0 0 0 0 0	0 3 0 0 2 11 3 28 4 48 1 4 0 0 0 1 3 24	21 0 42 45 1 95 1 14 2	0 0 2 2 0 0 0 0 5 4 1 1 2 0	2 2 5 11 7 0 4
enson 239 21 acakburn 000 26 utlera 167 93 assilla 260 93 assilla 260 93 assilla 260 93 assilla 260 93 assilla 260 93 assilla 260 93 assilla 260 93 assilla 260 93 assilla 260 93 assilla 260 93 assilla 260 93 assilla 260 93 assilla 260 93 assilla 260 93 assilla 260 93 assilla 273 99 assilla	2 234 323 529 73 4 17 287 366 2	0 0 19 39 52 84 70 150 5 22 0 0 1 2 31 64 37 100 0 1	21 4 29 2 1 0 0 0 1 0 12 0 21 1	2 23 2 21 20 70 0 4 0 0 0 0 7 30	0 0 0 6 1 8 3 0 3 0 0 0 0 0 0 0 0 0 2 1	2 11 3 28 4 48 1 4 0 0 0 1 3 24	0 42 45 1 95 1 14 2	0 0 5 4 1 1 2 0 0 0	2 2 5 11 7 0 4
ackburn 0.00 26 tera 167 93 sisila 260 97 ddyer 284 339 kelman 301 23 sensing 0.00 33 im 118 6 ughes 223 96 bed 273 99 terano 500 26 ouer 287 82 oureu 227 89 oureu 287 82	234 323 529 73 4 17 287 366 2	19 39 52 84 70 150 5 22 0 0 1 2 31 64 37 100 0 1	21 4 29 2 1 0 0 0 1 0 12 0 21 1	2 23 2 21 20 70 0 4 0 0 0 0 7 30	6 1 8 3 0 3 0 0 0 0 0 0 2 1	2 11 3 28 4 48 1 4 0 0 0 1 3 24	42 45 1 95 1 14 2 4	0 0 5 4 1 1 2 0 0 0	2 5 11 7 0 4
ntera 167 93 sisila 260 97 ddyer 284 139 nkelman 301 23 im 118 6 gyles 223 96 bel 273 99 iano 500 26 uer 287 82 rorreau 227 69	323 529 73 4 17 287 366 2	52 84 70 150 5 22 0 0 1 2 31 64 37 100 0 1	21 4 29 2 1 0 0 0 1 0 12 0 21 1	2 21 20 70 0 4 0 0 0 0 7 30	8 3 0 3 0 0 0 0 0 0 2 1	3 28 4 48 1 4 0 0 0 1 3 24	45 1 95 1 14 2 4	5 4 1 1 2 0 0 0	5 11 7 0 4 0
soila 260 97 didyer 284 139 didyer 284 139 ed 130 23 sensing 000 33 im 118 6 ughes 223 96 bet 273 99 raian 500 26 ouer 287 82 orneau 227 69	323 529 73 4 17 287 366 2	52 84 70 150 5 22 0 0 1 2 31 64 37 100 0 1	29 2 1 0 0 0 1 0 12 0 21 1	2 21 20 70 0 4 0 0 0 0 7 30	8 3 0 3 0 0 0 0 0 0 2 1	4 48 1 4 0 0 0 1 3 24	95 1 14 2 4	1 1 2 0 0 0	11 7 0 4 0
ddyer 284 139 kelman 301 23 ensing 000 33 m 118 6 ghes 223 96 bel 273 59 iano 500 26 uer 287 82 meau 227 69	529 73 4 17 287 366 2 296	5 22 0 0 1 2 31 64 37 100 0 1	29 2 1 0 0 0 1 0 12 0 21 1	20 70 0 4 0 0 0 0 7 30	0 3 0 0 0 0 0 0 2 1	4 48 1 4 0 0 0 1 3 24	95 1 14 2 4	1 1 2 0 0 0	7 0 4 0
kelman 301 23 ensing 000 33 m 118 6 ghes 223 96 bel 227 99 ano 500 26 uer 287 82 neau 227 69	73 4 17 287 366 2 296	5 22 0 0 1 2 31 64 37 100 0 1	1 0 0 0 1 0 12 0 21 1	0 4 0 0 0 0 7 30	0 0 2 1	1 4 0 0 0 1 3 24	14 2 4	0 0	0 4 0
ensing 000 33 im 118 6 ghes 223 96 bel 273 99 iano 500 26 uer 287 82 imeau 227 69	4 17 287 366 2 296	0 0 1 2 31 64 37 100 0 1	1 0 12 0 21 1		0 0 2 1	3 24	2 4	0 0	4 0
Im 118 6 ples 223 96 bel 273 99 iano 500 26 uer 287 82 rineau 227 69	17 287 366 2 296	1 2 31 64 37 100 0 1	1 0 12 0 21 1		0 0 2 1	3 24	4		0
ghes 223 96 bel 273 99 iano 500 26 iuuer 287 69	366 2 296	37 100 0 1	21 1		2 1	3 24		3 2	
bel 273 99 iano 500 26 iuer 287 82 rrneau 227 69	366 2 296	37 100 0 1	21 1						5
rneau .227 69	296	0 1			0 2	1 32	86	i i i i	
rneau .227 69	296	20 07		0 1		0 1	0	ii	
rneau .227 69			15 0	3 30		3 32	38	0 0	
.227 b9								0	
	264		16 0	4 30	02	3 19 1 15		00	
		14 50	5 0	0 19	3 0	0 12	43	4	12
melee .355 21	76	8 27	6 0	4 14	0 0			0	
ano .000 33	6	0 0	0 0	0	00	0 0	4	0	
uffe .238 81		47 68	18 1	8 31	23	4 25	/1	3 3	. 12
oko .226 67		21 30	2 0	2 11	3 0	2 6	38	1 2	1
rere .267 117	450	56 120	9 5	0 30	3 0	26	41 3		7
era .144 45	104	9 15 37 75	3 0	1 5	0 1	1 8		0 0	3
an .264 70	284	37 75	11 5	2 16	0 0	0 27		6 1	1
ome .243 71	206	21 50	12 0 10 2	12 40	0 1	0 35		0 0	0
ome	207	22 41	10 2	0 11	4 0	4 11	31	3 2	6
oni .203 60	172	20 35	7 1	5 22	0 0	3 14		0 2	3
lencia .246 154		63 139	28 2	15 72	0 4	0 40	102	2 6	
ing .266 84	305	26 81	16 0	4 32	0 2	0 18	55	1 0	18 5
TALS .247 162		19 1357	259 25			37 440	1048 9		119

6.10 5.09 8.10

4.84 48 4.05 10

2.48

4.32

4.58

					2012	TWIN	IS 51	ATI:	STICS									
Batting: (7th in A.L.)	i nekani		a Ar		2.8			es litro	0.3	THE ST	Sign.	Jak.	O.E		1500	8.3		10
PLAYER	AVG	G	AB	R	H	2B	3B	HR	RBI	SH	SF	HB	BB	SO	SB	CS	E	OB
Burroughs	.118	10	17	0	2	1	-0	0	- 1	0	0	0	1	3	0	0	0	.16 .27
Butera	.198	42	111	7	22	6	0	1	5	0	0	2	9	26	0	0	1	.27
Carroll	.268	138	470	65	126	18	1	1	40	7	4	4	52	65	9	5	12	.34
Carson	.227	26	66	3	15	1	0	0	4	0	1	0	2	21	0	0	0	.24
Casilla	.241	106	299	33	72	17	2	1	30	3	5	3	16	52	21	1	9	.24
Doumit	.275	134	484	56	133	34	1	18	75	0	8	7	29	98	0	0	5	.32
Oozier	.234	84	316	33	74	- 11	1	6	33	4	3	1	16	58	9	2	15	.27
scobar	.227	14	44	4	10	0	0	0	6	1	1	1	2	8	1	0	0	27
lorimon	.219	43	137	16	30	5	2	1	10	3	0	0	10	30	3	1	7	.27
lerrmann	.056 .200	7	18	0	1	0	0	0	1	0	0	0	1	5	0	0	0	.10
lughes	.200	4	10	0	2	0	0	0	2	0	1	0	0	4	1	0	1	.18
omatsu	.219	15	32	2	7	0	0	0	1	0	1	0	4	3	0	0	1	.29
Mastroianni	.252	77	163	22	41	3	2	3	17	3	1	1	18	45	21	3	3	.32
Mauer		147	545	81	174	31	4	10	85	1	3	2	90	88	8	4	5	.41
Morneau	.267	134	505	63	135	26	2	19	77	0	10	6	49	102	1	0	6	.33
lishioka	.000	3	12	0	0	0	0	0	1	0	1	0	1	1	0	0	2	.07
'armelee	.229	64	192	18	44	10	2	5	20	0	1	4	13	52	0	0	2	.29
louffe	.235	119	422	56	99	19	1	24	55	0	2	4	37	92	1	3	19	.30
Revere	.294	124	511	70	150	13	6	0	32	6	4	3	29	54	40	9	0	.33
pan	.283	128	516	71	146	38	4	4	41	4	1	0	47	62	17	6	4	.34
homas	.143	12	28	2	4	1	0	1	4	0	0	1	0	16	0	0	0	.17
'alencia	.198	34	126	13	25	6	1	2	17	0	3	0	3	32	0	1	4	.21
Villingham	.260	145	519	85	135	30	1	35	110	0	6	14	76	141	3	2	4	.36
OTALS	.260	162	5562	701	1448	270	30	131	667	33	56	53	505	1069	135	37	107	.32

10.1 134.1 3.1 49.0 44.2 13.1 222.0

1421.2 1564

14

53 38 13

78 111 10

262 123 55 19 0 0 25 24 6

106

49

161

.293 .249 .385 .275 .222 .277 .294 .244 .000 .321 .275 .233

112

43



...to determine a team's 'magic number' in the pennant race, compute the number of games remaining, add one, then subtract the number of games ahead in the loss column of the standings of the closest opponent.

Liriano Manship Mijares Nathan Oliveros

Pavano Perkins Slama

Slowey Swarzak Waldrop

TOTALS

						2018	? T	WINS S	TATIST	ICS								
itching: (13th in	A.L.)					A							£86					
PITCHER	W	- 1	ERA	G	GS	CG S	SH :	SV I	Р Н	R	ER	HR	НВ	BB	SO	WP	BK	В
Blackburn	4	9	7.39	19	19	0	0	0 98.	2 143	81	81	23	1	26	42	2	0	.34
urnett	4	4	3.52	67	0	0	0	0 71.	2 71	33	28	4	3	26	36	6	0	.25
urton	3	2	2.18	64	0	0	0	5 62.	0 41	21	15	5	5	16	55	0	0	.18
urton utera	0	0	0.00	1	0	0	0	0 1.	0 0	0	0	0	0	1	1	1	0	.00
apps	1	4	3.68	30	0	0	0	14 29.	1 28	13	12	5	0	4	18	3	0	.24
eduno	6	5	4.44	15	15	0	0	0 79.	0 69	40	39	10	5	53	57	5	0	.2/
e Vries	5	5	4.11	17	16	0	0	0 87.	2 88	48	40	16	4	18	58	1	0	.25
iamond	12	9	3.54	27	27	1	1	0 173.	0 184	76	68 62	17	4	31	90	10	0	.28
uensing	4	12	5.12	55	11	0	0	0 109.	0 126	71	62	10	2	27	69	5	0	.28
en	2	1	2.06	35	0	0	0	0 35.	0 25	9	8	3	1	9	32	0	0	.19
ray	6	1	5.71	49	0	0	0	0 52.	0 58	34	33	9	4	22	26	5	1	.27
endriks	1	8	5.59	16	16	1	0	0 85.	1 106	61	33	17	4	26	50	4	0	27
riano	3	10	5.31	22	17	0	0	0 100.	0 89	63	59	12	4	55	109	6	1	.23
alonev	1	0	8.18	9	0	0	0	0 11.	0 17	10	10	2	1	1	5	0	0	.3/
laloney lanship	0	0	7.89	12	0	0	0	0 21.	2 29	19	10 19	4	1	7	12	0	0	.32
larquis	2	4	8.47	7	7	0	0	0 34.	0 52	33	32	9	3	14	12	1	0	.32
liveros	0	0	5.40	1	0	0	0	0 1.	2 1	- 1	1	0	0	1	1	0	0	.16
avano	2	5	6.00	11	11	0	0	0 1. 0 63.	0 80	46	42	9	2	8	33	0	0	.31
erdomo	0	0	3.18	15	0	0	0	0 17.	0 15	8	6	0	2	12	8	1	0	.23
erkins	3	1	2.56	70	0	0	0	16 70.	1 57	25	20	8	3	16	78	3	0	.23
erkins obertson	2	2	5.40	40	0	0	0	0 25.	0 21	16	15	4	1	14	26	1	0	.27
warzak	3	6	5.03	44	5	0	0	0 96.	2 106	57	54	15	0	31	62	3	0	.22
asquez	0	2	5.68	6	6	0	0	0 31.	2 32	20	20	2	- 1	19	14	1	0	.27
/aldrop	0	1	2.53	17	0	0	0	0 21.	1 27	6	6	2	3	6	7	1	0	27
/alters	2	5	5.69	12	12	1	0	0 61.	2 71	41	39	12	3	22	42	1	0	.29
OTALS	66	96	4.77	162	(10)	3	6	35 1438.	2 1536	832	762	198	57	465	943	60	2	.27

					2013	TWIN	S S1	ATIS	TICS									
Batting: (13th in A.L.)		XII.	YES.	M/E	"Xi		30	ll a	8 00	2021				7-15		8	- 18	
PLAYER	AVG	G	AB	R	Н	2B	3B	HR	RBI	SH	SF	HB	BB	SO	SB	CS	E	OB
rcia	.251	97	351	34	88	17	2	14	43	0	0	4	23	117	1	2	2	.30
Bernier	.226	33	53	9	12	3	0	0	5	2	0	1	8	15	2	1	0	.33
Butera	.000	2	3	0	. 0	0	0	0	0	0	0	0	0	1	0	0	0	.00
Carroll	.230	59	191	21	44	6	0	0	9	1	0	1	13	35	2	0	2	.28
Colabello	.194	55	160	14	31	3	0	7	17	0	0	1	20	58	0	1	3	.28
)oumit	.247	135	485	49	120	28	1	14	55	0	4	1	48	99	1	0	3	.31
)ozier	.244	147	558	72	136	33	4	18	66	3	4	6	51	120	14	7	6	.31
scobar	.236	66	165	23	39	- 5	2	3	10	- 2	1	0	11	34	0	2	7	28
lorimon	.221	134	403	44	89	17	0	9	44	5	3	2	33	115	15	6	18	.28
ryer	.385	6	13	2	- 5	1	0	1	4	0	0	0	3	3	0	0	0	.50
lerrmann	.204	57	157	16	32	7	0	4	18	3	0	0	18	49	0	1	2	.28
licks	.192	81	281	37	54	11	3	8	27	4	2	2	24	84	9	3	0	.25
Mastroianni	.185	30	65	5	12	2	0	0	5	3	1	1	3	23	2	1	0	.25
Mauer	.324	113	445	62	144	35	0	11	47	0	2	0	61	89	0	1	3	40
Morneau	.259	127	495	56	128	32	0	17	74	0	5	6	37	98	0	0	3	.31
armelee	.228	101	294	21	67	13	0	8	24	0	3	3	33	81	1	1	2	.30
into	.342	21	76	10	26	- 5	0	4	12	0	0	1	6	22	0	0	2	.39
Plouffe	.254	129	477	44	121	22	1	14	52	1	4	6	34	112	2	1	13	.30
resley	.283	28	113	9	32	4	1	1	11	0	0	1	8	21	1	3	0	.33
Ramirez	.272	35	81	5	22	6	1	0	6	0	1	1	3	23	0	0	0	.30
homas	.214	92	290	39	62	15	0	4	13	1	0	1	30	92	1	3	3	.29
Villingham	.208	111	389	42	81	20	0	14	48	0	2	14	66	128	- 1	0	1	.34
itchers	.056	162	18	0	1	0	0	0	0	4	0	0	0	11	0	0	0	.05
OTALS	.242	162	5564	614	1346	285	15	151	590	29	32	52	533	1430	52	33	81	.31

ITCHER	W	L ERA	G	GS	CG :	SH SV	IP.	H	R	ER	HR	HB	BB	SO	WP	BK	AV
lbers	2 5	4.05	10	10	1	1 0	60.0	64	34	27	6	2	7	25	0	1	.27
urton	2 9	3.82	71	0	0	0 2	66.0	61	29	28	6	5	22	61	2	0	.24
arroll	0 (0.00	1	. 0	0	0 0	1.0	0	0	0	0	0	0	0	0	0	.00
orreia	9 13	3 4.18	31	31	0	0 0	185.1	218	89	86	24	2	45	101	2	0	.29
eduno	8 8	3.83	18	18	0	0 0	108.0	105	48	46	7	9	41	67	8	2	.25
e Vries	0 2	2 10.80	4	2	0	0 0	15.0	22	18	18	6	0	9	12	0	0	.33
iamond	6 13	5.43	24	24	0	0 0	131.0	163	88	79	21	1	36	52	5	0	.30
uensing	6 2	3.98	73	0	0	0 1	61.0	68	28	27	4	2	22	56	6	0	.28
en	5 2	3.92	73	. 0	0	0 0	62.0	51	28	27	9	0	12	73	2	- 0	22
ibson	2 4	4 6.53	10	10	0	0 0	51.0	69	38	37	7	5	20	29	4	0	.32
endriks	1 3	6.85	10	8	0	0 0	47.1	67	39	36	10	3	14	34	1	0	.32
ernandez	3 3	6.83	14	12	0	0 0	56.2	80	43	43	10	23	1	29	1	1	.33
artis	0 1	5.59	6	0	0	0 0	9.2	6	6	6	3	0	4	7	0	0	.17
elfrey	5 13	5.19	29	29	0	0 0	152.2	184	92	88	13	6	53	101	1	0	.30
erkins	2 (2.30	61	0	0	0 36	62.2	43	16	16	5	3	15	77	0	0	.19
ressly	3 3	3.87	49	0	0	0 0	76.2	71	37	33	5	0	27	49	7	0	.25
obertson	0 (9.00	2	0	0	0 0	1.0	1	1	1	1	0	0	2	0	0	.25
oenicke	3 1	1 4.35	63	0	0	0 1	62.0	63	31	30	6	1	36	45	7	0	.26
warzak	3 2	2.91	48	0	0	0 0	96.0	89	33	31	7	1	22	69	1	0	.24
hielbar	3 2	2 1.76	49	0	0	0 0	46.0	24	11	9	4	0	14	39	1	0	.15
onkin	0 (0.79	9	. 0	0	0 0	11.1	9	6	1	0	0	3	10	1	- 0	.20
onkin Valters	2 5	5.95	8	8	0	0 0	39.1	51	30	26	5	1	18	22	0	0	.31
/orley	1 5	7.21	10	10	0	0 0	48.2	82	43	39	9	3	15	25	1	0	.38
OTALS	66 96	6 4.55	162	162	1	7 40	1450.1	1591	788	733	168	44	458	985	50	4	.28



					2014	TWI	IS S1	ATI:	STICS	i								
Batting: (7th in A.L.)	we was	i V		0.7		isla	. E S		118	0 1		(EI)	120	3.0	A S			100
LAYER	AVG	G	AB	R	н	2B	3B	HR	RBI	SH	SF	НВ	BB	SO	SB	CS	E	0
rcia	.231	103	372	46	86	16	3	20	57	0	1	6	31	127	1	2	5	.3
artlett	.000	3	3	3	0	0	0	0	0	0	0	1	0	3	. 0	0	0	.2
ernier	.286	7	7	2	2	0	0	0	0	0	0	1	1	2	0	0	0	.4
olabello	.229	59	205	17	47	13	0	6	39	0	0	1	14	66	0	2	3	.2
ozier	.242	156	598	112	145	33	1	23	71	3	8	9	89	129	21	7	15	.3
scobar	.275	133	433	52	119	35	2	6	37	4	2	2	24	93	1	1	9	.3
lorimon	.092	156 133 33	76	7	7	1	1	0	1	2	0	0	8	22	6	0	2	1
yer	.213	28	75	11	16	4	0	1	5	0	0	1	5	15	1	0	1	.2
úld	.274	53	164	15	45	10	0	1	17	3	2	0	26	29	12	3	2	- 3
errmann	.213	33	75	8	16	3	0	0	4	0	0	0	4	17	1	0	1	
icks	.215	69	186	22	40	8	0	1	18	2	1	0	36	56	4	3	2	
ıbel	.224	45	156	12	35	6	1	1	13	0	0	1	19	59	1	0	0	
astroianni	.000	7	11	3	0	0	0	0	0	0	0	0	1	5	1	0	0	.0
auer	.277	120	455	60	126	27	2	4	55	0	2	1	60	96	3	0	3	.3
orales	.234	39	154	12	36	- 11	0	1	18	0	2	0	6	27	0	0	0	
unez	.250	39 72	204	26	51	7	4	4	24	3	0	1	5	31	9	3	7	.2
armelee	.256	87	250	27	64	- 11	0	7	28	0	1	2	17	64	0	3	2	.3
into	.219	57	169	25	37	8	0	7	18	0	3	1	24	50	0	1	5	
ouffe	.258	136	520	69	134	40	2	14	80	0	5	4	53	109	2	1	14	.3
olanco	.333	5	6	2	2	1	1	0	3	0	0	0	2	2	0	0	0	. 5
antana	.319	101	405	70	129	27	7	7	40	2	1	3	19	98	20	4	6	
chafer			130	17	37	5	1	1	13	5	0	0	12	28	15	5	2	
ızuki	.285 .288	131	452	37	130	34	0	3	61	1	7	9	34	46	0	1	4	
argas	.274	53	215	26	59	10	1	9	38	0	4	3	12	63	0	0	3	3
lillingham	.210	68	224	34	47	5	1	12	34	0	5	7	42	78	1	0	0	.3
itchers	.091	162	22	0	2	1	0	0	1	0	0	0	0	14	0	0	0	
OTALS	.254	162	5567	715	1412	316	27	128	675	25	44	53	544	1329	99	36	97	.3

Pitching: (1	13th in A.L.)
--------------	---------------

PITCHER	W	-	L ERA	G	GS	CG	SH	SV	IP IP	H	R	ER	HR	HB	BB	SO	WP	BK	AVG
Achter	1	(3.27	. 7	. 0	0	0	0	11.0	14	7	4	2	0	3	5	0	0	.304
Burton	3		4.36	68	0	0	0	3	64.0	58	34	31	6	3	25	46	1	0	.241
orreia	5	13	4.94	23	23	0	0	0	129.1	157	76	71	13	5	32	61	3	1	.297
)arnell	0	2	7.13	7	4	0	0	0	24.0	31	20	19	5	1	8	22	0	0	.307
)eduno	2		4.60	30	8	0	0	0	92.0	92	49	47	9	10	41	74	8	3	.261
Ouensing	3		3.31	62	0	0	0	0	54.1	52	20	20	6	1	20	33	2	0	.254
ien	5	6	3.98	73	0	0	0	1	63.1	64	29	28	7	0	10	51	2	0	.262
ibson	13	12	4.47	31	31	0	0	0	179.1	178	91	89	12	2	57	107	11	0	.258
Guerrier	0	1	3.86	27	0	0	0	0	28.0	30	12	12	1	1	10	12	3	0	.273
lughes	16	10		32	32	1	0	0	209.2	221	88	82	16	5	16	186	1	0	.268
May	3	6	7.88	10	9	0	0	0	45.2	59	41	40	7	2	22	44	3	0	.314
lilone	6		4.19	22	21	0	0	0	118.0	128	63	55	16	5	37	75	0	0	.270
lolasco	6	. 12	5.38	27	27	. 1	0	0	159.0	203	96	95	. 22	5	38	115	5	0	.316
)liveros	0	1	7.11	7	. 0	0	0	0	6.1	6	5	5	2	0	3	5	2	0	.261
elfrey	0		7.99	5	5	. 0	0	0	23.2	29	23	21	5	2	18	10	1	. 0	.305
erkins	4	3	3.65	63	0	0	0	34	61.2	62	29	25	7	2	11	66	3	0	.258
ino	2		5.07			0	0	0	60.1	66	37	34	8	1	14	50	2	0	.278
ressly	2	(2.86	25	0	0	0	0	28.1	30	10	9	3	1	8	14	1	. 0	.278
warzak	3		4.60	50	4	0	0	0	86.0	100	48	44	5	0	28	47	0	2	.288
hielbar	2	1	3.40	54	. 0	0	0	0	47.2	51	19	18	3	1	16	35	0	0	280
hompson	0	(2.45	7	0	. 0	. 0	0	7.1	8	2	2	0	0	2	6	0	. 0	286
onkin	0	(4.74	25	0	0	0	0	19.0	23	13	10	2	2	6	16	1	0	.307
OTALS	70	92	2 4.57	162	162	2	7	38	1435.0	1588	777	728	147	45	408	1031	50	6	.280

					2015	TWI	IS S'	IATI:	STICS	3								
Batting: (14th in A.I	L.)	0 4		E 2 1	507.6		150		NIS.			SIS =	.Vei	213	No.		#Oil	100
PLAYER	AVG	G	AB	R	Н	2B	3B	HR	RBI	SH	SF	HB	BB	SO	SB	CS	E	01
rcia	.276	19	58	6	16	0	0	2	8	0	- 1	2	4	15	0	0	1	.3
ernier	.200	4	5	1	1	1	0	0	2	0	0	0	1	3	0	0	0	.3
uxton	209	46	129	16	27	7	1	2	6	2	0	1	6	44	2	2	0	2
ozier	.236	157	628	101	148	39	4	28	77	0	8	7	61	148	12	4	8	.3
scobar	.262	127	409	48	107	31	4	12	58	2	5	2	28	86	2	3	6	.3
ryer	.227	15	22	2	5	2	0	0	2	0	0	0	5	11	0	0	1	3
errmann	.146	45	103	13	15	5	1	2	10	1	0	2	7	37	0	0	3	.2
cks	.256	97	352	48	90	11	3	11	33	0	2	2	34	66	13	3	1	.3
unter	.240	139	521	67	125	22	0	22	81	0	5	6	35	105	2	5	5	.2
epler	.143	3	7	0	1	0	0	0	0	0	0	0	0	3	0	0	0	1
lauer	.265	158	592	69	157	34	2	10	66	1	5	1	67	112	2	1	5	.3
unez	282	72	188	23	53	14	1	4	20	2	1	1	12	29	8	4	3	
olanco	.300	4	10	1	3	0	0	0	1	0	0	0	2	1	1	0	2	
louffe	.244	152	573	74	140	35	4	22	86	1	4	4	50	124	2	1	12	
obinson	.250	83	180	28	45	7	3	0	16	3	1	1	12	29	6	1	1	
osario	.267	122	453	60	121	18	15	13	50	3	3	0	15	118	11	6	7	
ano	.269	80	279	46	75	17	1	18	52	0	2	1	53	119	1	1	0	3
intana	.215	91	261	30	56	10	5	0	21	7	0	3	6	68	8	4	16	
hafer	.217	27	69	9	15	3	0	0	5	2	0	0	3	23	0	3	1	
uzuki	.240	131	433	36	104	17	0	5	50	6	4	7	29	59	0	0	3	.2
argas	.240	58	175	18	42	4	0	5	17	0	0	0	9	54	- 0	0	0	.2
OTALS	.247	162	5467	696	1349	277	44	156	661	30	41	40	439	1264	70	38	86	.3



...that on 22 occasions, Twins catchers and pitchers have combined to nab three would-be base stealers in a game, but only once, on May 29, 1982, have they ever nailed four runners in one game. Ken Griffey, Graig Nettles, Bobby Murcer and Willie Randolph were caught by Twins catcher Sal Butera that day; Nettles and Murcer as part of a Twins triple play.

						201	i TW	INS ST	ATISTI	CS								
Pitching: (10th in	A.L.)		E.F.				200					Nie.						
PITCHER	W	L	ERA	G	GS	CG :	H SV	IP.	H	R	ER	HR	HB	BB	SO	WP	BK	- 1
Achter	0	1	6.75	- 11	0	0	0 0	13.1	12	10	10	4	0	6	14	0	0	.2
Boyer	3	6	2.49	68	0	0	0 1	65.0	62	24	18	5	0	19	33	5	0	.2
otts	0	0	3.95	17	0	0	0 0	13.2	14	8	6	3	1	5	9	0	0	
)uensing	4	1	4.25	55	0	0	0 1	48.2	46	24	23	5	4	21	24	3	0	
Ouffey	5	1	3.10	10	10	0	0 0	58.0	56	20	20	4	0	20	53	1	0	.2
ien	4	6	3.55	62	0	0	0 0	63.1	61	26	25	6	0	8	41	0	0	.2
ibson	11	11	3.84	32	32	1	0 0	194.2	186	88	83	18	7	65	145	7	0	4
raham	1	1	4.95	39	1	0	0 0	63.2	73	41	35	10	4	21	53	5	1	
Graham Hughes	11	9	4.40	39 27	25	1	0 0	155.1	73 184	41 76	35 76	10 29	2	21 16	53 94	1	0	.2
epsen	1	1	1.61	29	0	0	0 10	28.0	18	5	5	1	0	7	25	3	0	j
May	8	9	4.00	48	16	0	0 0	114.2	127	53	51	11	4	26	110	4	0	.2
Meyer	0	0	16.88	2	0	0	0 0	2.2	4	5	5	2	0	3	3	0	0	4
Milone	9	5	3.92	24	23	0	0 1	128.2	128	64	56	17	1	36	91	3	0	
lolasco	5	2	6.75	9	8	0	0 0	37.1	50	31	28	3	1	14	35	1	1	
)'Rourke	0	0	6.14	28	0	0	0 0	22.0	16	15	15	3	0	15	24	2	0	
elfrey	6	11	4.26	30	30	0	0 0	164.2	198	86	78	11	12	45	86	5	0	
erkins	3	5	3.32	60	0	0	0 32	57.0	58	21	21	9	0	10	54	4	0	
ressly	3	2	2.93	27	0	0	0 0	27.2	27	9	9	0	0	12	22	2	0	
Robinson	0	0	0.00	1	0	0	0 0	1.0	0	0	0	0	0	1	1	0	0).
antana	7	5	4.00	17	17	0	0 0	108.0	104	50	48	12	4	36	82	3	0	.2
antana tauffer	1	0	6.60	17 13	0	0	0 0	15.0	24	13	- 11	4	0	7	6	2	0	
hompson	1	3	5.01	41	0	0	0 0	32.1	32	19	18	2	0	11	17	1	0	
hielbar	0	0	5.40	6	0	0	0 0	5.0	5	3	3	0	0	0	5	1	0	.2
onkin	0	0	3.47	26	0	0	0 0	23.1	21	9	9	4	1	9	19	1	0	
OTALS	83	79	4.07	162	162	2	2 45	1443.0	1506	700	653	163	41	34	1046	54	2	.2

OTALS	83 79	4.07	162	162	2 12	45	1443.0	1506	700	653	163	41	34	1046	54	2	
		100000		All Property	2016	TWI	NS ST	ATIST	ICS						22,000	2022	223
atting: (11th in A.L.)				100	21.3		. 176		MO			1,8	hile.			U (E)	
AYER	AVG	G	AB	R	Н	2B	3B			SH SF	HB	BB	SO	SB	CS	E	
cia, O resford, J	.214	32 10	103	8	22	4	0	4	12	0 0	1	10 1	46 6	0 0	0	2	
iesioid, j ixton, B	.225	92	298	44	67	19	6	10	38	A 3	3	23	118	10			• • • •
nteno. J	.261	55	176	16	46	12		10	25	3 0	3	12	38	0	2	4	
zier, B	.268	55 155	615	104	165	12 35		3 42	25 99	5		61	138	18		8	
ffey, T	.000	26	1	0	0	0		0	0	1 0		0	1			····j····	••••
cobar, E	.236	105	352	32	83	14	2	6	37	2 1		21	72	·····j	3	10	
ossman, R	.280	99	332	49	93	19	1	11	37	0 0	2	55	96	2	3	8	
pler, M	.235	113	396	52	93	20	2	17	63	1 5	3	42	93	6	2	7	
strojanni. D	.000	7	9	1	0	0	0	0	0	0 0	0		4	1	0	0	
nuer, J	.261	134	494	68	129	22	4	0 11	49	0 2	1	2 79 5	93 19	2	0	2	
ırphy, J	.146	26	82	4	12	3	0	1	3	2 1	0	5	19	0	0	1	
nez, E	.296	91 62	371	49	110	15	1	12 12	47	2 5	3	15	58	27	6	11	
rk, B	.191	62	215	28	41	9	1	12	24	0 3	5	21	80	1	0	1	٠.
ouffe, T	.260	84	319	35	83	13	1	12	47	1 3	2	19	60	1	0	7	×.
lanco, J	.282	69	245	24 52	69	15	4	4 10	27 32	2 3	3	17	46	4	3	15	
sario, E	.269	92	335	52	90	17	2	10	32	2 3	2	12	91	5	2	4	
no, M	.236	116	437	57	103	22	1	25	66	0 3	1	54	178	1	0	18	
ntana, D	.240	75	233	29 8 34	56	10	2	2	14	11	1	12	55	12	9	4	
hafer, L	.238	26	63	8	15	3	1	0	. 1	1 0	2	8	16	0	0	0	
zuki, K	.258	106	345	34	89	24	1	8	49	1 4	5	. 18	48	0	0	5	
rgas, K	.230	47	152	27	35	11	0	10	20	0 1	0	24	57 14	0	0	1	
chers NNESOTA	.125	162 162	24 5618	722	3 1409	288	35	2 00	0 690	2 0 27 43	0 44	513	14 1426	91	32	11	
TCHER	W	. ERA	G	GS	CG SH	SV	IP.	Н			HR	HB	BB	SO	WP	BK	20
ad E						-551-7	24.0	27	- 11	10	2	0	1.4	20	0	1	1.7
	1 4	2.65	39	0	0 0	1	34.0	27	11		2	0	14	29	0	1	
bers, A		2.65 5.82	39 6	02	0 0	1 0 0	17.0	27	16	5 11 52	5	0	6	16	0 1	0	
bers, A errios, J	1 4	2.65 5.82 8.02	39 6 14	0 2 14	0 0 0 0 0 0	1 0 0	17.0 58.1	27 74	16 56	5 11 52	5	0	35	16 49	0 1 1	0	
oers, A rrios, J shers, B	1 4	2.65 5.82 8.02 4.25	39 6 14	0 2 14 0	0 0 0 0 0 0 0 0	1 0 0 0	17.0 58.1 36.0	27 74	16 56	5 11 52	5	0	6 35 7	16	0 1 1 1 3	0	:
oers, A rrios, J shers, B argois, J	1 4	2.65 5.82 8.02 4.25 4.70	39 6 14 37 25	0 2 14	0 0 0 0 0 0	0	17.0 58.1 36.0 23.0	27 74 35 25	16 56 21 12	5 11 5 52 1 17 2 12 7 47	5	0	6 35 7	16 49 37 17	0 1 1 1 3	0	
oers, A rrios, J shers, B argois, J an, P	1 4	2.65 5.82 8.02 4.25 4.70 6.28	39 6 14 37 25 19	0 2 14 0 0	0 0 0 0 0 0 0 0	0	17.0 58.1 36.0 23.0 67.1	27 74 35 25 88	16 56 21 12 47	5 11 5 52 1 17 2 12 7 47	5	0	6 35 7	16 49 37 17 50	0 1 1 3 1 9	0 0 0	
bers, A errios, J Ishers, B largois, J ean, P fifey, T cobar, E	1 4	2.65 5.82 8.02 4.25 4.70 6.28 6.43	39 6 14 37 25 19 26 1	0 2 14 0 0 9 26	0 0 0 0 0 0 0 0 0 0	0 0 0	17.0 58.1 36.0 23.0 67.1 133.0 1.0	27 74 35 25 88 167	16 56 21 12 40	5 11 5 52 1 17 2 12 7 47 3 95 0 0	5 12 3 0 13	0	6 35 7 12 23 32 0	16 49 37 17 50 114	1 1 1 3 1	0 0 0	
bers, A errios, J Ishers, B largois, J ean, P fifey, T cobar, E	1 4	2.65 5.82 8.02 4.25 4.70 6.28 6.43 0.00 7.90	39 6 14 37 25 19 26 1	0 2 14 0 0 9 26 0	0 0 0 0 0 0 0 0 0 0 0 0	0 0 0	17.0 58.1 36.0 23.0 67.1 133.0	27 74 35 25 88 167 1	16 56 21 12 47 103 (5 11 5 52 1 17 2 12 7 47 8 95 0 0	5 12 3 0 13 25	0	6 35 7 12 23 32 0	16 49 37 17 50 114 0	1 1 1 3 1	0 0 0	
bers, A srios, J shers, B aargois, J san, P iffey, T cobar, E an, C	1 4	2.65 5.82 8.02 4.25 4.70 6.28 6.43 0.00 7.90 5.07	39 6 14 37 25 19 26 1	0 2 14 0 0 9 26 0	0 0 0 0 0 0 0 0 0 0 0 0 0 0	0 0 0 0 0	17.0 58.1 36.0 23.0 67.1 133.0 1.0 13.2 147.1	27 74 35 25 88 167 1 21	16 56 21 12 47 103	5 11 5 52 1 17 2 12 7 47 8 95 0 0	5 12 3 0 13 25 0 5	0	6 35 7 12 23 32 0 3 35 55	16 49 37 17 50 114 0 12	1 1 1 3 1	0 0 0 0 1 0 0	
bers, A rrfos, J sishers, B an, P drfey, T cobar, E an, C bson, K aham, J	1 4	2.65 5.82 8.02 4.25 4.70 6.28 6.43 0.00 7.90 5.07	39 6 14 37 25 19 26 1 14 25	0 2 14 0 0 9 26 0 0 25	0 0 0 0 0 0 0 0 0 0 0 0 0 0 0 0 0 0 0	0 0 0 0 0 0	17.0 58.1 36.0 23.0 67.1 133.0 1.0 13.2 147.1	27 74 35 25 88 167 1 21	16 56 21 12 47 103	5 11 5 52 1 17 2 12 7 47 8 95 0 0	5 12 3 0 13 25 0 5 20	0	6 35 7 12 23 32 0 3 35 55	16 49 37 17 50 114 0 12	1 1 3 1 9 0 1 9	0 0 0 0 1 0 0	
ners, A rrios, J shers, B argois, J an, P fifey, T cobar, E sson, C sson, K aham, J ghes, P	1 4	2.65 5.82 8.02 4.25 4.70 6.28 6.43 0.00 7.90 5.07 10.80	39 6 14 37 25 19 26 1 14 25 1	0 2 14 0 0 9 26 0 0 25 0	0 0 0 0 0 0 0 0 0 0 0 0 0 0 0 0 0 0 0	0 0 0 0 0	17.0 58.1 36.0 23.0 67.1 133.0 1.0 13.2 147.1 1.2 59.0	27 74 35 25 88 167 1 21 175 3	16 56 21 12 47 103 (12 89	5 11 5 52 1 17 2 12 7 47 8 95 0 0 2 12 9 83 2 2	5 12 3 0 13 25 0 5	0	6. 35. 7. 12. 23. 32. 0. 3. 55. 1. 13	16 49 37 17 50 114 0 12 104 2 34	1 1 3 1 9 0 1 9 0	0 0 0 1 0 0 0 0	
pers, A rrios, J shers, B shers, B argois, J an P frey, T cobar, E on, C shorn, C sh	1 4	2.65 5.82 8.02 4.25 4.70 6.28 6.43 0.00 7.90 7.90 5.07 10.80 5.95 6.16	39 6 14 37 25 19 26 1 14 25 1 12 33	0 2 14 0 0 9 26 0 0 25 0	0 0 0 0 0 0 0 0 0 0 0 0 0 0 0 0 0 0 0	0 0 0 0 0 0 0 0	17.0 58.1 36.0 23.0 67.1 133.0 1.0 13.2 147.1 1.2 59.0 30.2	27 74 35 25 88 167 1 21 175 3 76	16 56 21 12 47 103 (12 89	5 11 5 52 1 17 2 12 7 47 8 95 0 0 2 12 9 83 2 2	5 12 3 0 13 25 0 5 20	0	6 35 7 12 23 32 0 3 3 55 1 13	16. 49. 37. 17. 50. 114. 0. 12. 104. 2. 34.	1 1 1 3 1 9 0 1 9 0 2	0 0 0 1 0 0 0 0	
pers, A shers, B shers, B argois, J an, P ffey, T cobbar, E in, C sson, K aham, J ghes, P ssen, K ttzler, B	1 4	2.65 5.82 8.02 4.25 4.70 6.28 6.43 0.00 7.90 5.07 10.80 6.16 3.15	39 6 14 37 25 19 26 1 14 25 1 12 33 54	0 2 14 0 0 9 26 0 0 25 0	0 0 0 0 0 0 0 0 0 0 0 0 0 0 0 0 0 0 0	0 0 0 0 0 0 0 0 0 7	17.0 58.1 36.0 23.0 67.1 133.0 1.0 132.2 147.1 1.2 59.0 30.2 54.1	27 74 35 25 88 167 1 175 3 76 42	16 56 21 44 40 10 6 11 88 44 22	5 11 5 52 1 17 2 12 7 47 8 95 0 0 2 12 2 83 2 2 1 39 2 21	5 12 3 0 13 25 0 5 20	0	6 35 7 12 23 32 0 3 55 1 13 12	16 49 37 17 50 114 0 12 104 2 34 22 35	1 1 1 3 1 9 0 1 9 0 2 0	0 0 0 1 0 0 0 0	
pers, A rrios, J shers, B argois, J an, P ffey, T cobar, E an, C asson, K aham, J ghes, P ssen, K tzler, B	1 4	2,65 5,82 8,02 4,25 4,70 6,28 6,43 0,00 7,90 5,07 10,80 5,95 6,16 3,15	39 6 14 37 25 19 26 1 14 25 1 12 33 54	0 2 14 0 9 26 0 25 0 11 0	0 0 0 0 0 0 0 0 0 0 0 0 0 0 0 0 0 0 0	0 0 0 0 0 0 0 0 0 0 7 17	17.0 58.1 36.0 23.0 67.1 133.0 1.0 13.2 147.1 1.2 59.0 30.2 54.1 14.0	27 74 35 25 88 167 1 21 175 3 76 42 59	16 56 21 44 40 10 6 88 88 40 22 22	5 11 5 52 177 12 12 477 478 8 95 0 0 122 122 2 12 2 2 2 2 2 2 2 19 4 14	5 12 3 0 13 25 0 5 20	0	6 35 7 12 23 32 0 3 55 1 13 12 8	16 49 37 17 50 114 0 12 104 2 34 22 35	1 1 3 1 9 0 1 9 0 2 0	0 0 0 1 0 0 0 0	
pers, A rrins, J shers, B argois, J an, P ffey, T coobar, E m, C sson, K aham, J ghes, P ssen, K ttzler, B	1 4	2,65 5,82 8,02 4,25 4,70 6,28 6,43 0,00 7,90 5,07 10,80 5,95 6,16 3,15	39 6 14 37 25 19 26 1 14 25 1 12 33 54 15	0 2 14 0 0 9 26 0 0 25 0	0 0 0 0 0 0 0 0 0 0 0 0 0 0 0 0 0 0 0	0 0 0 0 0 0 0 0 0 0 0 7 17	17.0 58.1 36.0 23.0 67.1 133.0 1.0 13.2 147.1 1.2 59.0 30.2 54.1 14.0 42.2	27 74 35 25 88 167 1 21 175 3 6 76 42 59	16 56 21 12 4, 10 6 12 89 44 22 22 22 14	11 5 52 17 17 17 17 17 17 17 17 17 17 17 17 17	5 12 3 0 13 25 0 5 20	0	6 35 7 12 23 32 0 3 55 1 13 12	16 49 37 17 50 114 0 12 104 2 2 34 22 35 14 60	1 1 3 1 9 0 1 9 0 2 0 2	0 0 0 0 1 0 0 0 0 0 0 0	
pers, A rrios, J shers, B argois, J an, P, ffey, T bobar, E n, C sson, K sham, J ghes, P ssen, K tizler, B titler, B	1 4	2.65 5.82 8.02 4.25 4.70 6.28 6.43 0.00 7.90 5.07 10.80 5.95 6.16 3.15 9.00 5.27 7.71	39 6 14 37 25 19 26 1 14 25 1 12 33 54	0 2 14 0 9 26 0 25 0 11 0	0 0 0 0 0 0 0 0 0 0 0 0 0 0 0 0 0 0 0	0 0 0 0 0 0 0 0 0 0 7 17	17.0 58.1 36.0 23.0 67.1 133.0 1.0 13.2 147.1 1.2 59.0 30.2 54.1 14.0 42.2 2.1	27 74 35 25 88 167 1 175 3 76 42 59 15	16 56 21 12 4, 10 6 12 89 44 22 22 22 14	11 5 52 17 17 17 17 17 17 17 17 17 17 17 17 17	5 12 3 0 13 25 0 5 20	0	6 35 7 12 23 32 0 3 5 5 1 13 12 8 8 15 17	16 49 37 17 50 114 0 12 104 2 34 22 35 14 60 0	1 1 3 1 9 0 1 9 0 2 0	0 0 0 0 1 0 0 0 0 0 0 0	
ers, A rinos, J shers, B argors, J an, P frey, T c, C sson, K sham, J shem, J	1 4	2.65 5.82 8.02 4.25 4.70 6.28 6.43 0.00 7.90 5.07 10.80 5.95 6.16 3.15 9.00 5.27 7.71 12.27	39 6 14 37 25 19 26 1 14 25 1 1 22 33 54 15 44 15	0 2 14 0 0 9 26 0 0 25 0 0 11 0 0	0 0 0 0 0 0 0 0 0 0 0 0 0 0 0 0 0 0 0	0 0 0 0 0 0 0 0 0 7 17 0 0	17.0 58.1 36.0 23.0 67.1 133.0 1.0 13.2 147.1 1.2 59.0 30.2 54.1 14.0 42.2 2.1 3.2	27 74 35 25 88 167 1 175 3 76 42 59 15 39 9	16 56 21 14 4, 103 12 88 2 2 2 2 12	5 11 5 52 17 7 47 47 47 47 47 47 47 47 47 47	5 12 3 0 13 25 0 5 20 0 11 17 7 7 7 7 7 7 0	0	6 35 7 12 23 32 0 3 55 1 13 12 8 8 15 17	16 49 37 17 50 114 0 12 104 2 2 34 22 35 14 60 0	1 1 3 1 9 0 1 9 0 2 0 5 10 2	0 0 0 0 1 0 0 0 0 0 0 0	
ers, A shers, B shers, B shers, B nr, P fee, I n, C n, C soon, K sham, J shes, P see, K steler, B tt, I tt,	1 4	2.65 5.82 8.02 4.25 4.70 6.28 6.43 0.00 5.07 10.80 5.95 6.16 3.15 9.00 5.27 7.71 12.27	39 6 14 37 25 19 26 1 14 25 1 1 22 33 54 15 44 15	0 2 14 0 0 9 26 0 0 25 0 11 0 0 0	0 0 0 0 0 0 0 0 0 0 0 0 0 0 0 0 0 0 0	0 0 0 0 0 0 0 0 0 7 17 0 0 0	17.0 58.1 36.0 23.0 67.1 133.0 1.0 13.2 147.1 1.2 59.0 30.2 54.1 14.0 42.2 2.1 3.2 69.1	27 74 35 25 88 88 167 1 175 36 76 42 59 15 39 58	16 56 21 14 4, 103 12 88 2 2 2 2 12	5 11 5 52 17 7 47 47 47 47 47 47 47 47 47 47	5 12 3 0 13 25 5 20 0 0 11 7 5 2 2 2 0 11 11 7 7 7	0	6 35 7 12 23 32 0 0 3 55 13 12 8 8 17 17	16 49 37 17 50 114 0 12 104 2 2 35 14 60 0 0	1 1 3 1 9 0 1 9 0 0 2 0 5 10 0 2 3	0 0 0 1 0 0 0 0 0 0 0 0	
pers, A. shers, B. argosts, B. argosts, B. argosts, G. frey, T. bodar, E. an, P. frey, T. bodar, E. an, C.	1 4	2.65 5.82 8.02 4.25 4.70 6.28 6.43 0.00 7.90 5.07 10.80 5.95 6.16 3.15 9.00 5.27 7.71 12.27 5.71	39 6 14 37 25 19 26 1 14 25 1 1 22 33 54 15 44 15	0 2 14 0 0 9 26 0 25 0 11 0 0 0 0 25 0 0	0 0 0 0 0 0 0 0 0 0 0 0 0 0 0 0 0 0 0	0 0 0 0 0 0 0 0 0 0 0 7 17 0 0 0	17.0 58.1 36.0 23.0 67.1 133.0 1.0 132.1 147.1 12 59.0 30.2 54.1 14.0 42.2 2.1 3.2 69.1 124.2	27 74 35 25 28 88 167 1 175 3 76 42 59 15 39 5 84 84	16 56 21 12 40 10 10 12 88 40 22 22 12 26 55	5 11 5 52 17 7 47 47 47 47 47 47 47 47 47 47	5 12 3 3 25 0 5 20 0 11 7 7 5 2 7 7 0 1 15 13 13 25 25 20 0 0 0 0 0 0 0 0 0 0 0 0 0 0 0	0	6 35 7 12 23 32 0 0 3 55 13 12 8 8 17 17	16 49 37 17 50 114 0 12 104 2 2 34 22 35 14 60 0 0 49 93	1 1 3 1 9 0 1 9 0 2 0 5 10 2	0 0 0 0 1 0 0 0 0 0 0 0	
pers, A prins, J shers, B angoist, J mi, P frey, I frey, I n, C soon, K sham, J ghes, P sen, K thtle, B yer, A listo, C soon, K soon, R soo	1 4	2.65 5.82 4.25 4.70 6.28 6.43 0.00 7.90 10.80 5.95 6.16 3.15 9.00 5.27 7.71 12.27 5.71 3.35 3.35	39 6 14 37 25 19 26 1 14 25 1 12 33 54 15 4 4 4 1 2 2 19 25 19 26 19 26 19 27 19 19 28 19 19 19 19 19 19 19 19 19 19 19 19 19	0 2 14 0 0 9 26 0 25 0 11 0 0 0 0 25 11 0 0 25 11 0 0 25 11 0 0 0 0 11 0 0 0 0 0 0 0 0 0 0 0 0	0 0 0 0 0 0 0 0 0 0 0 0 0 0 0 0 0 0 0	0 0 0 0 0 0 0 0 0 0 7 17 0 0 0 0	17.0 58.1 36.0 23.0 67.1 133.0 13.2 147.1 1.2 59.0 30.2 54.1 14.0 42.2 2.1 3.2 69.1 124.5 2.5	27 74 35 25 88 167 1 175 3 76 42 59 15 3 8 8 84 139	16 55 21 44 40 103 88 40 22 22 22 26 55	5 11 52 52 7 47 8 95 9 0 0 9 0 12 12 9 83 2 2 12 12 12 14 14 15 15 16 17 17 17 17 17 17 17 17 17 17 17 17 17	5 12 3 0 13 25 5 20 0 0 11 7 5 2 2 2 0 11 11 7 7 7	0	6 35 7 12 23 32 0 3 55 1 13 12 8 8 15 17	16 49 37 17 50 114 0 12 104 2 2 34 22 35 14 60 0 0 5 49 93	1 1 3 1 9 0 1 9 0 0 2 0 5 10 0 2 3	0 0 0 1 0 0 0 0 0 0 0 0 0 0 0	
pers, A rins, J shers, B argous, J argous, J argous, J ann, P frey, T chool, C short, C	1 4	2.65 5.82 8.022 4.25 4.70 6.28 6.43 0.00 7.90 5.07 10.80 5.95 6.16 3.15 9.00 5.27 7.71 12.27 5.71 5.71 5.71 5.71 5.71 5.71 5.71 5.7	39 6 14 37 25 19 26 1 14 25 1 12 33 54 15 4 4 4 1 2 2 19 25 19 26 19 26 19 27 19 19 28 19 19 19 19 19 19 19 19 19 19 19 19 19	0 2 14 0 0 0 9 26 0 25 0 0 0 0 0 0 0 1 1 1 1 2 2 1 0 0 0 0 0 0	0 0 0 0 0 0 0 0 0 0 0 0 0 0 0 0 0 0 0	0 0 0 0 0 0 0 0 0 0 0 7 17 0 0 0	17.0 58.1 36.0 23.0 67.1 133.0 10.2 147.1 1.2 59.0 30.2 54.1 14.0 42.2 21.3 22.69.1 124.2 25.0 20.0 2	27 74 35 25 88 167 1 175 3 76 42 59 15 3 8 8 84 139	16 55 21 44 40 103 88 40 22 22 22 26 55	5 11 52 52 7 47 8 95 9 0 0 9 0 12 12 9 83 2 2 12 12 12 14 14 15 15 16 17 17 17 17 17 17 17 17 17 17 17 17 17	5 12 3 3 25 0 5 20 0 11 7 7 5 2 7 7 0 1 15 13 13 25 25 20 0 0 0 0 0 0 0 0 0 0 0 0 0 0 0	0	6 35 7 12 23 32 0 0 3 3 55 1 13 12 2 8 15 17 14 2 2 29 9 10 10 10 10 10 10 10 10 10 10 10 10 10	16 49 37 17 50 114 12 104 22 35 14 60 0 5 49 93 24	1 1 3 1 9 0 1 9 0 0 2 0 5 10 0 2 3	0 0 0 1 0 0 0 0 0 0 0 0	
pers, A shers, B shers, B and P friey, I short, E	1 4	2.65 5.82 4.25 4.70 6.28 6.43 0.00 7.90 10.80 5.95 6.16 3.15 9.00 5.27 7.71 12.27 7.71 12.27 5.13 3.96	39 6 14 37 25 19 26 1 14 25 1 12 33 54 1 1 1 2 2 1 1 2 2 1 2 1 2 1 2 2 1 2 2 2 2 2 3 3 3 3	0 2 14 0 0 9 26 0 25 0 11 0 0 0 0 25 11 0 0 25 11 0 0 25 11 0 0 0 0 11 0 0 0 0 0 0 0 0 0 0 0 0	0 0 0 0 0 0 0 0 0 0 0 0 0 0 0 0 0 0 0	0 0 0 0 0 0 0 0 0 7 17 0 0 0 0 0 0 0 0 0	17.0 58.1 36.0 23.0 67.1 133.0 1.0 13.2 147.1 1.2 59.0 30.2 54.1 14.0 42.2 2.1 3.2 69.1 124.2 2.5 69.1 124.2 2.5 69.1 124.2 2.5 69.1 124.2 2.5 69.1 124.2 2.5 69.1 124.2 2.5 69.1 125.0 2.5 69.1 126.0 127.0 1	27 744 355 88 167 1 21 1755 3 3 766 422 599 55 15 15 18 84 139 18 18	16 55 21 41 40 10 6 40 22 22 12 26 77	11 5 11 52 52 52 52 52 52 52 52 53 54 54 77 71 8 11 3 11 3 11 3 11 3 11 3 11 3 1	5 12 3 3 25 0 5 20 0 11 7 7 5 2 7 7 0 1 15 13 13 25 25 20 0 0 0 0 0 0 0 0 0 0 0 0 0 0 0	0	6 35 7 12 23 32 0 3 3 5 5 5 5 1 1 13 12 2 8 15 17 17 17 17 17 17 17 17 17 17 17 17 17	16 49 37 17 50 114 0 12 104 2 22 35 14 60 0 0 5 49 93 24 33 49	1 1 3 1 9 0 1 9 0 0 2 0 5 10 0 2 3	0 0 0 1 0 0 0 0 0 0 0 0 0 0 0	
pers, A rives, J shers, B argors, J, argors, J, argors, J, friey, I sher, C shound, E shem, J shem, J shem, J shes, P shem, I shem, J shes, P shem, I shem, J shem, I 1 4	2.65 5.82 4.25 4.70 6.28 6.43 0.00 7.90 5.07 10.80 5.95 6.16 3.15 9.00 5.27 7.71 12.27 7.71 12.27 5.71 5.71 5.71 5.71 5.71 5.71 5.71 5.7	39 6 14 37 25 19 26 1 14 14 12 15 15 44 1 2 2 19 26 26 27 28 28 28 28 28 28 28 28 28 28 28 28 28	0 2 14 0 0 9 26 0 0 25 0 11 0 0 0 0 11 12 21	0 0 0 0 0 0 0 0 0 0 0 0 0 0 0 0 0 0 0	0 0 0 0 0 0 0 0 0 0 7 17 0 0 0 0 0 0 0 0	17.0 58.1 36.0 23.0 67.1 133.0 1.0 13.2 147.1 1.2 59.0 30.2 54.1 14.0 42.2 2.1 3.2 69.1 124.2 2.5 2.7 1.7 1.7 1.7 1.7 1.7 1.7 1.7 1	27 74 74 88 88 167 21 175 3 3 76 42 59 15 8 8 84 189 199 199 199 199 199	16 55 55 12 12 12 12 12 12 12 12 12 12 12 12 12	5 11 52 1 17 2 12 47 8 95 9 0 12 12 12 12 13 14 14 15 16 17 18 19 19 19 19 19 19 19 19 19 19	5 12 3 3 25 0 5 20 0 11 7 7 5 2 7 7 0 1 15 13 13 25 25 20 0 0 0 0 0 0 0 0 0 0 0 0 0 0 0	0	6 35 7 12 23 32 0 0 3 3 55 1 1 1 1 2 8 8 1 1 7 1 1 1 2 2 3 2 3 2 3 1 1 1 1 1 1 1 1 1 1	16 49 37 17 50 114 104 2 22 35 14 60 0 5 5 49 93 24 3 67	1 1 3 1 9 0 1 9 0 0 2 0 5 10 0 2 3	0 0 0 0 1 0 0 0 0 0 0 0 0 0 0 0 0 0 0 0		
pers, A rifes, J shers, B shers, B ergole, J ergole, C ergol	1 4	2.65 5.82 4.25 4.25 6.28 6.43 0.00 7.90 5.07 10.80 5.95 6.16 3.15 9.00 5.27 7.77 12.27 5.13 3.96 9.00 3.70 6.28	39 6 14 37 25 19 26 1 14 25 12 33 33 44 15 44 19 21 26 27 22 72 72 72 72 72 72 72 73 74 74 74 74 74 74 74 74 74 74 74 74 74	0 2 14 0 0 9 9 26 0 0 0 25 0 0 0 0 0 0 0 0 11 0 0 0 0 0 0 0 0 0 0	0 0 0 0 0 0 0 0 0 0 0 0 0 0 0 0 0 0 0	0 0 0 0 0 0 0 0 0 7 17 0 0 0 0 0 0 0 0 0	17.0 58.1 36.0 23.0 67.1 133.0 1.0 13.2 147.1 1.2 59.0 30.2 54.1 14.0 42.2 21.1 124.2 25.0 20.7 75.1 14.1	27 74 75 25 25 88 88 167 21 175 76 42 42 59 15 39 139 139 79 79	16 55 55 12 12 12 12 12 12 12 12 12 12 12 12 12	5 11 52 1 17 2 12 47 8 95 9 0 12 12 12 12 13 14 14 15 16 17 18 19 19 19 19 19 19 19 19 19 19	5 12 3 3 25 5 20 0 0 1 1 1 7 7 0 1 1 1 1 1 1 1 5 2 7 0 0 0 0 1 1 1 3 1 2 1 1 1 1 1 1 1 1 1 1 1 1 1 1	0	6 355 7 12 23 32 0 3 3 555 1 1 12 8 8 157 1 1 4 4 2 2 2 2 9 9 1 1 1 1 1 1 1 1 1 1 1 1 1 1	16 49 37 17 50 114 0 12 104 2 2 2 34 2 2 2 2 35 14 60 0 5 9 9 9 9 9 9 9 9 9 9 9 9 9 9 9 9 9	1 1 3 1 9 0 1 9 0 0 2 0 5 10 0 2 3	0 0 0 1 0 0 0 0 0 0 0 0 0 0 0	
pers, A rins, J shers, B argors, J, an, P rifey, I n, C spon, K sham, J ghes, P spen, K traier, B triter, B	1 4	2.65 5.82 8.02 4.25 4.70 6.28 6.43 0.00 7.90 5.07 10.80 5.95 6.16 3.15 9.00 5.27 7.71 12.27 5.71 12.27 5.71 12.27 5.71 12.27 5.71 12.27 5.71 5.71 6.43 6.43 6.43 6.43 6.43 6.43 6.43 6.43	39 6 14 37 25 19 26 1 1 25 1 1 25 33 54 1 1 2 2 3 2 3 2 3 3 2 3 3 3 2 3 3 3 3 3	0 2 14 0 0 9 25 0 0 0 25 0 0 0 0 0 0 0 0 0 0 0 0 0 0	0 0 0 0 0 0 0 0 0 0 0 0 0 0 0 0 0 0 0	0 0 0 0 0 0 0 0 0 0 7 17 0 0 0 0 0 0 0 0	17.0 58.1 36.0 23.0 67.1 133.0 10 132.1 14.2 59.0 30.2 54.1 14.0 42.2 2.1 3.2 69.1 124.2 25.0 20.0 20.0 75.1 142.2 144.	27 74 74 88 88 167 21 175 59 59 55 88 84 139 18 15 79 15 15	16 56 2 2 4 4 10 10 88 88 22 22 22 22 14 26 34 10 34 40 22 22 22 22 22 22 22 22 22 22 22 22 24 24	5 11, 52, 52, 54, 54, 54, 54, 54, 54, 54, 54, 54, 54	55 122 33 33 133 155 55 20 00 00 111 17 7 7 7 7 00 00 113 113 113 113 113 113 113 113 1	0	6 35 7 12 23 32 32 33 35 55 13 12 8 8 15 17 1 1 4 4 2 2 2 2 2 3 1 1 1 1 1 1 1 1 1 1 1 1 1 1	16 49 37 17 50 114 104 2 34 22 35 14 60 0 5 49 93 24 3 4 4 67 11 11 67	1 1 3 1 9 0 1 9 0 0 2 0 5 10 0 2 3	0 0 0 0 1 1 0 0 0 0 0 0 0 0 0 0 0 0 0 0	
pers, A rriros, J shers, B alargois, J an, F, rifey, T an, C short, E an, C short, E s	1 4	2.65 5.82 4.25 4.70 6.28 6.43 0.00 7.90 5.07 10.80 5.95 6.16 6.3.15 9.00 7.77 11.22 7.77 11.22 7.77 11.33 9.00 3.70 6.14 4.33 9.00 9.00 9.00 9.00 9.00 9.00 9.00 9	39 66 14 37 25 26 1 14 25 14 25 33 54 15 15 22 27 21 26 27 27 28 33 54 11	0 2 14 0 0 0 0 0 0 0 0 0 0 0 0 0 0 0 0 0 0	0 0 0 0 0 0 0 0 0 0 0 0 0 0 0 0 0 0 0	0 0 0 0 0 0 0 0 0 0 0 0 0 0 0 0 0 0 0	17.0 58.1 36.0 23.0 67.1 133.0 1.0 132.2 147.1 1.2 59.0 42.2 2.1 144.0 2.2 1.2 4.2 2.1 1.2 4.1 1.2 2.1 1.2 4.2 2.0 7.5 1.1 1.2 2.0 7.5 1.1 1.2 2.0 7.5 1.1 1.2 1.2 1.2 1.2 1.2 1.2 1.2	27 74 355 25 28 88 88 167 175 3 3 76 42 5 9 15 8 8 84 139 18 15 5 6 3 19 11 15 15 15 15 15 15 15 15 15 15 15 15	16 56 56 12 12 12 12 12 12 12 12 12 12 12 12 12	5 11 52 177 7 47 8 95 9 0 0 0 10	55 122 133 333 335 55 55 55 55 55 55 77 77 77 77 77 77 77	0 0 5 5 1 1 1 1 0 0 0 0 0 0 0 0 0 0 0 0	6 35 7 12 23 32 0 3 3 55 12 12 12 2 2 9 10 11 2 2 2 9 10 10 10 10 10 10 10 10 10 10 10 10 10	16 49 37 17 50 114 104 2 34 2 35 14 60 0 5 49 93 24 37	1 1 3 3 1 9 9 0 0 1 1 9 9 0 0 0 0 0 0 0 0 0 0 0	0 0 0 0 1 1 0 0 0 0 0 0 0 0 0 0 0 0 0 0	
pad, F. bers, A. strios, J. shers, B. nargois, J. an, P. friey, T. cobar, E. en, C. bson, K. aham, J. ughes, P. spen, K. papen, 1 4	2.65 5.82 8.02 4.25 4.70 6.28 6.43 0.00 7.90 5.07 10.80 5.95 6.16 3.15 9.00 5.27 7.71 12.27 5.71 12.27 5.71 12.27 5.71 12.27 5.71 12.27 5.71 5.71 6.43 6.43 6.43 6.43 6.43 6.43 6.43 6.43	39 6 14 37 25 19 26 1 1 25 1 1 25 33 54 1 1 2 2 3 2 3 2 3 3 2 3 3 3 2 3 3 3 3 3	0 2 14 0 0 9 25 0 0 0 25 0 0 0 0 0 0 0 0 0 0 0 0 0 0	0 0 0 0 0 0 0 0 0 0 0 0 0 0 0 0 0 0 0	0 0 0 0 0 0 0 0 0 0 7 17 0 0 0 0 0 0 0 0	17.0 58.1 36.0 23.0 67.1 133.0 10 132.1 14.2 59.0 30.2 54.1 14.0 42.2 2.1 3.2 69.1 124.2 25.0 20.0 20.0 75.1 142.2 144.	27 74 74 88 88 167 21 175 59 59 55 88 84 139 18 15 79 15 15	16 56 2 2 4 4 10 10 88 88 22 22 22 22 14 26 34 10 34 40 22 22 22 22 22 22 22 22 22 22 22 22 24 24	5 11, 52, 52, 52, 53, 54, 54, 54, 54, 54, 54, 54, 54, 54, 54	55 122 33 33 133 155 55 20 00 00 111 17 7 7 7 7 00 00 113 113 113 113 113 113 113 113 1	0	6 35 7 12 23 32 32 33 35 55 13 12 8 8 15 17 1 1 4 4 2 2 2 2 2 3 1 1 1 1 1 1 1 1 1 1 1 1 1 1	16 49 37 17 50 114 104 2 34 22 35 14 60 0 5 49 93 24 3 4 4 67 11 11 67	1 1 3 1 9 0 1 9 0 0 2 0 5 10 0 2 3	0 0 0 0 1 1 0 0 0 0 0 0 0 0 0 0 0 0 0 0		

					201	7 TW	VINS S	TATIS	TICS									
atting: (5th in A.L.)	10.3	To We	317			eus:		8 3			VIII.		181				m	10
LAYER	AVG	G	AB	R	Н		2B 3B	HR	RBI	SH S	F HE	BB	5	SO S	В	CS	E	o
Irianza,E	.265	70	162	30	43		9 2	2	24	1	6 1	16			8	1	3	
erríos,J	.200	3 140	5	0	1		0 0	0 16	0	0	0 (0		2	0	0	1	
ixton,B	.253		462	69	117		14 6		51	5	2 4	38			9	1	5	
istro,J	.242	110	356	49	86		22 0	10	47	1	1 4	45			0	0	3	
lón,B	.000	152	4	0	0		0 0	0	. 0	1	0 (0			0	0	0	
zier,B	.271		617	106	167		30 4	34	93	0	28	78			6		5	
cobar,E	.254	129	457	62	116		16 5	21	73	<u>†</u>	3	33		98	5		ь	
rver,M	.196	23 74	186	5 28	9		1 3	0	3	0		33		15 30	0		2	
menez,C odrum,N	.059	11	17	40	41		9 0	/	16	4		33		10	1			٠.,
ourum,N anite,Z	.237	40	93	14	22		2 0		13	1		12		9	2		4	
rossman,R	.246	119	382	62	94		22 1		45		2	67		79	¿		.	• • •
pler,M	.243	147	511	67	124		32 2	19	69		3	47			6	1	2	• • • •
auer,J	.305	141	525	69	160		36 1	7	71	0	3	66		33	2	1	2	• • •
lanco,J	.256	133	488	60	125		30 3	13	74	7	6 2	41		78 1	3	5	18	• • • •
sario,E	.290	151	542	79	157		33 2	27	78	4	8 (35			9	8	4	
ınó,M	.264	114	424	75	112		15 2	28	77	0	1 4	54		73	0	0	9	•••
intana,D	.200	13	25 10	3	5		1 0	1	1	0	0 () 1		8	1	0	1	
antana,E	.200	3	10	3	2		1 0	0	5	0	0 (0			0	0	2	
irgas,K Innesota	.253	78 162	241 5557	33 815	61 1444		13 0 86 31		781	0 26 3	9 46				0	0 28	78	
TCHER elisle,M	W L 2	4.03	G	GS 0	CG :	SH SV 0 9		.1 4		R E 31 2 71 6	7 7	HB	2	3 B	SO 54	WP 2	BK 1	
erríos,J	14 8	3.89	26	25	0	0 0	145			1 6	3 15	13		18	139	7	1	•
ishers,B	1 0	4.89	38	0	0	0 0		.0 3	7 2	20 1	9 7	2		10	28	2	0	•
eslow,C	1 1	5.23	30	0	0	0 0		.0 3	8 1	9 1	8 4	2	1	12	18	1	0	
usenitz,A	1 1	1.99	28	. 0	0	0 0	31		2	9	7 4	0		9	23	2	0	
olón,B	5 6	5.18	15	15	1	0 0	80			16 4		0		15	47	0	1	
			9	0	0	0 0	1 ×	.2	9	8	8 2	2000001		2	10	. 2	0	
urtiss.J		8.31				0 1		0		11 2				0	67	4		
uffey,T	2 3	4.94	56	0	0	0 1	71	.0 7	9 4	11 3		1]	18	67	4	0	
uffey,T ins,D	2 3 0 0	4.94 6.75			0	0 0	71	.0 7	7	4	3 2	0		1	67	0	0	
uffey,T nns,D arcia,J	0 0 2 3 0 0 1 0 3 2	4.94 6.75 4.05	56 2 1	0 1 1	0 0 0	0 0	71) 4) 6	.0 7 .0 .2	8	3	3 2 3 ()	13	7	0	0	
uffey,T ns,D arcia,J ee,D	1 0 3 2	4.94 6.75 4.05 3.22	56 2 1 14	0 1 1 3	0 0 0	0 0 0 0 0 1	71) 4) 6	.0 7 .0 .2 .1 3	8 7	4 3 14 1	3 2 3 0 3 4	2		1 3 9	7 31		0	
uffey,T ns,D arcia,J se,D bson,K	1 0 3 2 12 10	4.94 6.75 4.05 3.22 5.07	56 2 1	0 1 1	0 0 0	0 0 0 0 0 1 0 0	71) 4) 6 36) 158	.0 7 .0 .2 .1 3 .0 18	8 7 1 2 9	4 3 14 1 93 8	3 2 3 0 3 4	2		1 3 9 50	2 7 31 121	0	0 0 0	
uffey,T ns,D arcia,J ee,D bison,K menez,C	1 0 3 2	4.94 6.75 4.05 3.22	56 2 1 14 29	0 1 1 3 29	0 0 0 0	0 0 0 0 0 1 0 0	71) 4) 6 36) 158	.0 7 .0 .2 .1 3 .0 18	8 7 1 2 9	4 3 4 1 93 8	3 2 3 0 3 4 9 24 4 1	2		1 3 9	7 31	0	0	
uffey,T ns,D arcia,J ee,D ibson,K	1 0 3 2 12 10 0 0	4.94 6.75 4.05 3.22 5.07 7.20	56 2 1 14 29 6	0 1 1 3 29 0	0 0 0 0 0	0 0 0 0 0 1 0 0	71 4 6 36 158 158	.0 7 .0 .2 .1 3 .0 18	8 7 1 2 9	4 3 4 1 3 8 4 2 1	3 2 3 0 3 4 9 24 4 1	2 6 0	(1 3 9 60 0	2 7 31 121 0	0	0 0 0 0	
uffeyT nns,D greiaJ se,D bson,K menez,C aley,J sston,C (denberger,T	1 0 3 2 12 10 0 0 0 0	4.94 6.75 4.05 3.22 5.07 7.20 6.00 0.00 3.21	56 2 1 14 29 6 10 1	0 1 1 3 29 0	0 0 0 0 0 0 0	0 0 0 0 0 1 0 0 0 0 0 0 0 1 0 0	71) 4) 6 36) 158) 5 18) 1	.0 7 .0 2 .1 3 .0 18 .0 2 .0 2	8 7 2 7 2 1 8	4 3 4 1 33 8 4 2 1 0	3 2 3 0 3 4 9 24 4 1 2 3 0 0	0 0 1 0	(1 3 9 60 0 6	2 7 31 121 0 14 0 44	0 0 4 0	0 0 0 0 0 0	
uffey,T nns,D arcia,J see,D bson,K menez,C ston,C didenberger,T ughes,P	1 0 3 2 12 10 0 0 0 0	4.94 6.75 4.05 3.22 5.07 7.20 6.00 0.00 3.21 5.87	56 2 1 14 29 6 10	0 1 1 3 29 0 0	0 0 0 0 0 0 0 0	0 0 0 0 0 0 0 0 0 0 0 0 0 0 0 0 0 0 0	71) 4) 6 36) 158) 5 18) 1 42) 53	.0 7 .0 2 .1 3 .0 18 .0 .0 .0 .0 .0 .0 .0 .0 .0 .0 .0 .0 .0 .	8 7 1 2 9 7 2 1 1 8	4 1 3 8 4 1 2 1 0 5 1 88 3	3 2 3 0 3 4 9 24 4 1 2 3 0 0 5 4	2 6 0 1 1 0 4		1 3 9 60 0 6 0 6	2 7 31 121 0 14 0 44 38	0 0 4 0 0 0 1	0 0 0 0 0 0	
uffeyT nns.D nns.D sep.D sep.D sep.D sep.M menez,C sley,I sley,I sleys,F ston,C sleys,F stop,C sleys,F stop,C spe.F	1 0 3 2 12 10 0 0 0 0	4.94 6.75 4.05 3.22 5.07 7.20 6.00 0.00 3.21 5.87 10.57	56 2 1 14 29 6 10 1 37 14 2	0 1 1 3 29 0 0 0 0	0 0 0 0 0 0 0 0	0 0 0 0 0 0 0 0 0 0 0 0 0 0 0 0 0 0 0	71 4 6 36 158 5 18 1 42 53	0 7 0 2 1 3 0 18 0 2 0 2 0 3 2 7 2 1	8 7 1 2 9 7 2 1 1 8 1 2 3	4 3 4 1 1 3 8 4 2 1 0 5 1 1 1 1 1 1 1 1 1 1 1 1 1 1 1 1 1	3 2 3 0 3 4 9 24 4 1 2 3 0 0 5 4 5 12	2 6 0 1 1 0 4		1 3 9 60 0 6 0 6 13	2 7 31 121 0 14 0 44 38	0 0 4 0	0 0 0 0 0 0 0	
uffey T nns. D nrcia.J secia.J secia.J secia.S secia.S menez. C aleiy.J denberger, T gythes, P rge F nrtier, B nrtier, B	1 0 3 2 12 10 0 0 0 0	4.94 6.75 4.05 3.22 5.07 7.20 6.00 0.00 3.21 5.87 10.57 2.78	56 2 1 14 29 6 10 1	0 1 1 3 29 0 0	0 0 0 0 0 0 0 0	0 0 0 0 0 0 0 0 0 0 0 0 0 0 0 0 0 0 0	71 4 6 36 158 18 1 42 53 7 45 45 45	0 7 0 2 1 3 0 18 0 2 0 2 0 3 2 7 2 1	8 7 2 7 2 1 1 8 2 4	4 3 8 4 1 0 0 5 1 1 1 1 1 1 1 1 1 1 1 1 1 1 1 1	3 2 3 0 3 4 9 24 4 1 2 3 0 0 5 4 5 12 9 4	2 6 0 1 1 0 4		1 3 9 60 0 6 0 6 13 2	2 7 31 121 0 14 0 44 38 4	0 0 4 0 0 0 1	0 0 0 0 0 0	
uffey T nns, D arcia J see, D see, D see, D seloy L seton, C didenberger, T ughes P rge F ntzler, B eijia A	1 0 3 2 12 10 0 0 0 0	4,94 6,75 4,05 3,22 5,07 7,20 6,00 0,00 3,21 5,87 10,57 2,78 4,50	56 2 1 14 29 6 10 1 37 14 2	0 1 1 3 29 0 0 0 0	0 0 0 0 0 0 0 0 0 0 0	0 0 0 0 0 0 0 0 0 0 0 0 0 0 0 0 0 0 0	71 40 36 36 158 18 18 42 19 53 77 345 98	0 7 0 2 1 3 0 18 0 0 2 0 0 3 2 1 1 4 0 11	8 7 2 7 2 1 1 8 2 4	4 3 4 1 1 3 8 4 2 1 0 5 1 1 1 1 1 1 1 1 1 1 1 1 1 1 1 1 1	3 2 3 0 3 4 9 24 4 1 2 3 0 0 5 4 5 12 9 4	2 6 0 1 1 0 4		1 3 9 60 0 6 0 6 13	2 7 31 121 0 14 0 44 38 4 27	0 0 4 0 0 0 1	0 0 0 0 0 0 0	
uffey T ms, D ser, D ser, D ser, D ser, C seley, L seloy, C didenberger, T ughes, P rge, F mitter, B ejia A	1 0 3 2 12 10 0 0 0 0	4.94 6.75 4.05 3.22 5.07 7.20 6.00 0.00 3.21 5.87 10.57 2.78 4.50	56 2 1 14 29 6 10 1 37 14 2	0 1 1 3 29 0 0 0 0 0 2 2 2 1	0 0 0 0 0 0 0 0 0 0 0 0	0 0 0 0 0 0 0 0 0 0 0 0 0 0 0 0 0 0 0	71 4 36 36 36 36 36 38 48 48 42 42 42 42 43 43 44 45 47 48 48 48 48 48 48 48 48 48 48	.0 7 .0 2 .1 3 .0 18 .0 0 2 .0 0 2 .0 0 3 .2 7 .2 1 .1 4	8 7 2 7 2 1 1 8 2 4	4 3 8 4 1 0 0 5 1 1 1 1 1 1 1 1 1 1 1 1 1 1 1 1	3 2 3 0 3 4 9 24 4 1 2 3 0 0 5 4 5 12 9 4	2 6 0 1 1 0 4		1 3 9 60 0 6 0 6 13 2	2 7 31 121 0 14 0 44 38 4 27 85 4	0 0 4 0 0 0 1	0 0 0 0 0 0 0	
rifey,T ins,D ircia,J se,D bson,K menez,G ieley,I sston,C dtenherger,T ighes,P rge,F intzler,B igiji,A elvillet,T ova G	1 0 3 2 12 10 0 0 0 0	4.94 6.75 4.05 3.22 5.07 7.20 6.00 0.00 3.21 5.87 10.57 2.78 4.50 13.50	56 2 1 14 29 6 10 1 37 14 2	0 1 1 3 29 0 0 0 0 0 2 2 2 1	0 0 0 0 0 0 0 0 0 0 0	0 0 0 0 0 0 0 0 0 0 0 0 0 0 0 0 0 0 0	71 40 60 36 36 36 36 36 37 37 42 42 42 42 42 42 42 42 43 66 67 68 68 68 68 68 68 68 68 68 68	.0 7.0 2.2 1.1 3.0 18.0 0.0 2.0 0.0 2.2 7.2 1.1 4.0 11.1 1.1	8	4 3 4 1 1 3 8 4 2 1 0 5 1 8 8 3 9 5 1 2 4 5 3 3	3 23 3 4 4 9 24 4 1 2 3 3 0 0 0 0 0 0 0 0 0 0 0 0 0 0 0 0 0	2 6 0 1 1 0 4		1 3 9 60 0 6 0 6 13 2	2 7 31 121 0 14 0 44 38 4 27	0 0 4 0 0 0 1	0 0 0 0 0 0 0	
uffey T uns. D urcia, J urcia, J urcia, J urcia, J urcia, J urcia, G urcia,	1 0 3 2 12 10 0 0 0 0	4.94 6.75 4.05 3.22 5.07 7.20 6.00 0.00 3.21 5.87 10.57 2.78 4.50 4.26 9.53	56 2 1 14 29 6 10 1 37 14 2 45 21 1 7	0 1 1 3 29 0 0 0 0 9 2 2 1 1 0	0 0 0 0 0 0 0 0 0 0 0 0	0 0 0 0 0 0 0 0 0 0 0 0 0 0 0 0 0 0 0	71 40 66 36 36 37 18 42 42 42 42 43 45 45 45 45 45 45 45 45 45 45	.0 7.0 2 2 3 0 18 0 0 2 0 0 2 0 0 2 0 0 2 0 0 2 0 1 1 1 4 0 0 11 1 1 1 1 1 1 1 1 1 1 1 1 1	8 7 2 5 7 2 1 1 8 2 2 4 4 4 1 0 5 4 4 5 5 8	4 3 4 1 1 3 8 4 4 2 1 0 5 1 1 8 8 3 9 5 5 1 2 2 4 5 5 3 6 6	33	2 6 6 6 6 6 6 6 6 6 6 6 6 6 6 6 6 6 6 6		1 3 9 0 0 6 0 6 3 2 1 1 1 4 4 3 2 5 5 5 6	2 7 31 121 0 14 0 44 38 4 27 85 4 5	0 0 4 0 0 0 1	0 0 0 0 0 0 0 0 0 0 0 2 0	
uffey T ms. D arcia J arcia J arcia J se. D bson, K menez, C sleyj sleyj ughes, P rgef nttier, B elville, T ova G arkins, G arkins, G arkins, G arkins, G arkins, G arkins, G	1 0 3 2 12 10 0 0 0 0	4.94 6.75 4.05 3.22 5.07 7.20 6.00 0.00 3.21 10.57 2.78 4.50 4.26 9.53 4.70	56 2 1 14 29 6 10 1 37 14 2 2 45 21 7 8	0 1 1 3 29 0 0 0 0 0 2 2 2 1	0 0 0 0 0 0 0 0 0 0 0	0 0 0 0 0 0 0 0 0 0 0 0 0 0 0 0 0 0 0	71 4 6 6 6 158 188 1 1 42 42 9 53 7 7 8 45 98 98 98 6 6 6 6 7 7 8 9 9 9 9 9 9 9 9 9 9 9 9 9	.0 7.0 .0	8 7 2 9 7 7 2 1 1 8 8 9 2 9 9 9 9 9 9 9 9 9 9 9 9 9 9 9 9	4 3 4 1 1 3 8 4 2 1 0 5 5 1 5 1 5 5 1 5 5 5 5 5 5 5 5 5 5	33	2 6 6 6 6 6 6 6 6 6 6 6 6 6 6 6 6 6 6 6		1 3 9 0 0 6 0 6 3 2 1 14 3 2 2 5 5 9	2 7 31 121 0 14 0 44 38 4 27 85 4 5 2	0 0 4 0 0 0 1	0 0 0 0 0 0 0	
uffey T ins. D i	1 0 3 2 12 10 0 0 0 0	4 94 6,75 4 05 3 22 5 07 7 20 6 00 0 00 3 21 5 87 2 78 4 50 13 50 4 26 9 53 4 70 3 07 3 08	56 2 1 14 29 6 10 1 37 14 2 45 21 1 7	0 1 3 29 0 0 0 0 9 2 21 1 0 0	0 0 0 0 0 0 0 0 0 0 0 0 0 0 0	0 0 0 0 0 0 0 0 0 0 0 0 0 0 0 0 0 0 0	71 4 4 6 36 6 36 158 118 18 18 42 42 42 43 45 45 45 45 45 45 45 45 45 45	.0 7.0 .0	8 7 1 2 2 5 7 7 7 2 1 1 1 8 8 2 2 4 4 1 1 0 5 8 8 2 5 5 8 8 2 2 2 7 7 7 7 7 7 7 7 7 7 7 7 7 7 7	4 3 4 1 1 3 8 4 4 2 1 0 0 5 5 1 1 8 9 9 5 5 1 2 4 5 5 3 6 6 6 6 4 4 3 2 0 1 1 0 1 1 0 1 0 1 1 0 1 0 1 1 0 1 0	33	2 6 6 6 6 6 6 6 6 6 6 6 6 6 6 6 6 6 6 6		1 3 9 0 0 6 0 6 3 2 1 1 1 4 4 3 2 5 5 5 6	2 7 31 121 0 14 0 44 38 4 27 85 4 5	0 0 4 0 0 0 1	0 0 0 0 0 0 0 0 0 0 0 2 0 0	
uffey I ns. D ns.	1 0 3 2 12 10 0 0 0 0	4 94 6.75 4 05 3 22 5.07 7 20 6.00 0 00 3 21 5.87 10.57 2.78 4.50 13.50 4.26 9.53 4.70 3.07	56 2 1 14 29 6 10 1 37 14 2 2 45 21 7 8	0 1 1 3 29 0 0 0 0 9 2 2 1 1 0 0	0 0 0 0 0 0 0 0 0 0 0 0 0 0 0	0 0 0 0 0 0 0 0 0 0 0 0 0 0 0 0 0 0 0	71 4 4 6 36 6 36 158 118 18 18 42 42 42 43 45 45 45 45 45 45 45 45 45 45	.0 7.0 .0	8 7 2 9 7 7 2 1 1 8 8 9 2 9 9 9 9 9 9 9 9 9 9 9 9 9 9 9 9	4 3 4 1 1 3 8 4 4 2 1 0 0 5 5 1 1 8 9 9 5 5 1 2 4 5 5 3 6 6 6 6 4 4 3 2 0 1 1 0 1 1 0 1 0 1 1 0 1 0 1 1 0 1 0	33	2 6 6 6 6 6 6 6 6 6 6 6 6 6 6 6 6 6 6 6		1 3 9 60 0 6 0 6 13 2 11 14 4 3 2 5 5	2 7 31 121 0 14 0 44 38 4 27 85 4 5 2	0 0 4 0 0 0 1	0 0 0 0 0 0 0 0 0 0 0 2 0 0	
iffey, I ns.D roia, J e, D sson, K menez, C lely J ston, C denherger, I ghes, P ge, F tttler, B jia, A lyville, I tville, I sssly, R gers, I gers, I sssly, R gers, I sssly, R gers, I sssly, R gers, I sssly, R gers, I sssly, R gers, I stana, E	1 0 3 2 12 10 0 0 0 0	4 94 6,75 4 05 3 22 5.07 7 20 6.00 0.00 3 21 5.87 10.57 2.78 4 550 4 26 9.53 4 70 3.07 3.08 10.86	56 2 1 14 29 6 10 1 37 14 2 2 2 57 8 8 57 69 2 2	0 1 1 3 29 0 0 0 0 0 2 2 0 21 1 0 0	0 0 0 0 0 0 0 0 0 0 0 0 0 0 0 0 0 0 0	0 0 0 0 0 0 0 0 0 0 0 0 0 0 0 0 0 0 0	71 4 9 66 368 368 388 188 188 420 533 338 65 65 61 61 61 62 64 64 65 65 65 65 65 65 65 65 65 65	.0	8 7 1 2 9 7 7 2 1 1 8 8 1 2 2 4 4 1 1 9 9 8 8 8 2 2 2 2 2 2 2 2 7 7 7 0 0 7 8 8 7 8 8 7 8 8 7 8 8 8 9 9 9 9 9 9 9	4 3 3 8 4 1 1 3 3 8 8 4 2 1 0 0 0 1 5 5 1 1 5 5 1 1 5 5 1 2 2 4 5 5 3 6 6 6 6 4 4 3 3 0 0 1 8 8 5 5 5 5 1 5 5 5 5 5 5 5 5 5 5 5 5	33 24 33 44 44 1 22 3 50 0 0 55 4 45 1 33 22 1 36 0 0 6 0 6 0 6 0 6 0 6 0 7 3 8 1 8 1 8 1 8 1 8 1 8 1 8 1 8 1 8 1 8 1	2 6 6 6 6 6 6 6 6 6 6 6 6 6 6 6 6 6 6 6	1	1 3 9 0 0 6 0 6 13 2 14 3 2 5 5 9 9 9 9 9 9 9 9 9 9 9 9 9 9 9 9 9	2 7 31 121 0 14 38 4 27 85 4 5 21 61 49 2 5	0 0 4 0 0 0 1	0 0 0 0 0 0 0 0 0 0 0 2 0 0	
uffey T ins.D incia J ice D ic	1 0 3 2 12 10 0 0 0 0	4,94 6,75 3,22 5,07 7,20 6,00 0,00 3,21 5,87 10,57 2,78 4,50 13,50 4,26 9,53 4,70 3,08 10,38 10,38 10,38 10,38	56 2 1 14 29 6 10 1 37 14 2 45 21 1 7 8 8 57 69 2 2 33 315	0 1 1 3 29 0 0 0 0 9 2 21 1 0 0 0 0 0 0 0 0 0 0 0 0 0 0 0 0	0 0 0 0 0 0 0 0 0 0 0 0 0 0 0 0 0 0 0	0 0 0 0 0 0 0 0 0 0 0 0 0 0 0 0 0 0 0	71 4 9 6 36 36 36 5 5 18 42 42 42 42 43 53 6 6 7 7 7 5 9 8 9 9 9 9 9 9 9 9 9 9 9 9 9	.00	8 7 1 2 9 7 2 1 1 8 8 1 2 9 9 9 9 9 9 9 9 9 9 9 9 9 9 9 9 9 9	4 3 3 4 1 1 3 3 8 4 2 1 0 0 5 5 1 1 8 8 3 3 6 6 4 4 3 3 6 6 4 4 3 5 5 5 7 1 8 8 5 5 7 1 4 4 4 4 4 4 4 4 4 4 4 4 4 4 4 4 4 4	33	2 6 6 6 6 6 6 6 6 6 6 6 6 6 6 6 6 6 6 6		1 3 9 0 0 6 0 6 2 1 1 4 4 3 2 2 1 1 0 0 0 0 6 0 0 0 0 0 0 0 0 0 0 0 0 0	2 7 31 121 0 14 44 38 4 4 27 85 4 5 2 61 49 2 5	0 0 0 4 0 0 0 0 0 0 1 0 0 0 0 0 0 0 0 0	0 0 0 0 0 0 0 0 0 0 0 2 0 0	
iffey I ns.D roia, J e, D sson, K menez, C ley, J ston, C denherger, I ghes, P ger, I tttler, B jia A liville, I ya, G ssiv, R gers, I gers, J gers, A	1 0 3 2 12 10 0 0 0 0	4 94 6.75 4 05 3 22 5.07 7 20 6.00 0.00 3 21 5.87 10.57 2.78 4.50 13.50 4.26 9.53 4.70 3.07 3.08 6.00 10.38 4.70 3.08 6.00 6.00 6.00 6.00 6.00 6.00 6.00 6	56 2 1 14 29 6 10 1 37 14 2 2 2 57 8 8 57 69 2 2	0 1 1 3 29 0 0 0 0 9 2 21 1 0 0 0 0 0 0 0 0 0 0 0 0 0 0 0 0	0 0 0 0 0 0 0 0 0 0 0 0 0 0 0 0 0 0 0	0 0 0 0 0 0 0 0 0 0 0 0 0 0 0 0 0 0 0	71 4 6 6 158 158 181 112 423 533 7 7 7 988 988 955 965 97 97 97 97 97 97 97 97 97 97	.00 7.00 7.00 7.00 7.00 7.00 7.00 7.00	8 7 7 7 2 1 1 8 8 8 2 2 4 4 4 4 5 5 8 8 2 2 7 7 0 7 8 7 0 7 8 7 0 7 8 7 0 2 2 1 1 2 2 2 1 1 2 2 2 1 1 2 2 2 1 1 2 2 2 1 1 2 2 2 1 1 2 2 2 1 1 2 2 2 1 1 2 2 2 1 1 2 2 2 1 1 2 2 2 1 1 2 2 2 1 1 2 2 2 1 1 2 2 2 1 1 2 2 2 1 1 2 2 2 1 1 2 2 2 1 1 2 2 2 1 1 2 2 2 1 1 2 2 2 1 1 2 2 2 2 1 1 2 2 2 2 1 1 2 2 2 2 1 1 2 2 2 2 1 1 2 2 2 2 1 1 2 2 2 2 1 1 2 2 2 2 2 1 1 2 2 2 2 2 1 2	4 3 3 8 4 1 1 3 3 8 8 4 2 1 0 0 0 1 5 5 1 1 5 5 1 1 5 5 1 2 2 4 5 5 3 6 6 6 6 4 4 3 3 0 0 1 8 8 5 5 5 5 1 5 5 5 5 5 5 5 5 5 5 5 5	33	2 6 6 6 6 6 6 6 6 6 6 6 6 6 6 6 6 6 6 6		1 3 9 0 0 6 0 6 13 2 14 3 2 5 5 9 9 9 9 9 9 9 9 9 9 9 9 9 9 9 9 9	2 7 31 121 0 14 38 4 27 85 4 5 21 61 49 2 5	0 0 0 4 0 0 0 0 0 0 0 1 1 2 2 0 0 0 0 0 0 0 0 0	0 0 0 0 0 0 0 0 0 0 0 0 0 0 0 0 0 0 0	
uffey T ins.D incia J ee, D boson K menez, G leip J ston, C denberger, T ghes, P rge F intzler, B jija A leviller T yaya G rkins, G sessiyft gger, T scario, R mitago, H mitago, H mitago, H mitago, H peess, A peess, N	1 0 3 2 12 10 0 0 0 0	4,94 6,75 4,05 3,22 5,07 7,20 6,00 0,00 3,21 5,87 10,57 2,78 4,50 9,53 4,26 9,53 4,70 30,86 10,38 3,28 5,63 6,64 5,40	56 2 2 1 1 4 2 9 6 6 10 10 1 1 1 7 7 8 8 8 57 57 52 2 2 2 2 3 33 3 15 5 4 1 1 1	0 1 1 3 29 0 0 0 0 9 2 21 1 0 0 0 0 0 0 0 0 0 0 0 0 0 0 0 0	0 0 0 0 0 0 0 0 0 0 0 0 0 0 0 0 0 0 0	0 0 0 0 0 0 0 0 0 0 0 0 0 0 0 0 0 0 0	71 4 4 36 36 36 36 158 18 18 10 42 42 42 42 43 45 45 45 45 45 45 45 45 45 45	.00 7.00 7.00 7.00 7.00 7.00 7.00 7.00	8 7 7 7 2 1 1 8 8 8 2 2 4 4 4 4 5 5 8 8 2 2 7 7 0 7 8 7 0 7 8 7 0 7 8 7 0 2 2 1 1 2 2 2 1 1 2 2 2 1 1 2 2 2 1 1 2 2 2 1 1 2 2 2 1 1 2 2 2 1 1 2 2 2 1 1 2 2 2 1 1 2 2 2 1 1 2 2 2 1 1 2 2 2 1 1 2 2 2 1 1 2 2 2 1 1 2 2 2 1 1 2 2 2 1 1 2 2 2 1 1 2 2 2 1 1 2 2 2 1 1 2 2 2 1 1 2 2 2 2 1 1 2 2 2 2 1 1 2 2 2 2 1 1 2 2 2 2 1 1 2 2 2 2 1 1 2 2 2 2 1 1 2 2 2 2 2 1 1 2 2 2 2 2 1 2	4 3 3 4 1 1 3 3 8 4 2 1 0 0 5 5 1 1 5 5 5 3 6 6 4 3 3 0 0 1 8 8 8 5 5 5 7 1 4 4 4 4 2 7 7	33	2 6 6 6 6 6 6 6 6 6 6 6 6 6 6 6 6 6 6 6		1 3 9 60 0 6 0 6 13 2 11 14 3 2 5 5 9 9 9 9 9 11 12 13 14 14 15 16 16 16 16 16 16 16 16 16 16 16 16 16	2 7 31 121 0 0 44 43 38 4 27 85 4 5 5 2 661 49 2 2 5 5 7 6 7 9 9 9 9 9 9 9 9 9 9 9 9 9 9 9 9 9	0 0 0 4 0 0 0 0 0 0 1 0 0 0 0 0 0 0 0 0	0 0 0 0 0 0 0 0 0 0 0 0 0 0 0 0 0 0 0	
offey I sson K menez, C lely I ston, C denherger, I ghes, P ge, F tritare, B tritare, B tritare, B tritare, C sssly, R gers, I ssario, R script, B tritare, B	1 0 3 2 12 10 0 0 0 0	4,94 6,75 4,05 3,22 5,07 7,20 6,00 0,00 3,21 5,87 2,78 4,50 4,26 9,53 4,70 3,07 3,07 3,08 10,38 3,28 3,28 3,28 5,40 5,40 5,40 5,40 5,40 5,40 5,40 5,40	56 2 2 1 1 1 4 2 2 9 6 6 1 1 0 0 1 1 1 4 2 2 9 1 1 1 1 7 7 7 1 4 4 5 2 1 1 1 7 7 7 2 2 2 3 3 3 3 1 5 5 7 4 4 1 1 1 1 6 1 1 1 1 1 1 1 1 1 1 1 1 1	0 1 1 3 29 0 0 0 0 9 2 21 1 0 0 0 0 0 0 0 0 0 0 0 0 0 0 0 0	0 0 0 0 0 0 0 0 0 0 0 0 0 0 0 0 0 0 0	0 0 0 0 0 0 0 0 0 0 0 0 0 0 0 0 0 0 0	71 4 4 36 36 158 188 1 1 4 1 2 53 7 8 45 55 55 55 55 55 55 57 61 61 61 70 61 70 70 70 70 70 70 70 70 70 70	.0	8 7 7 7 7 2 1 1 8 8 8 2 2 4 4 1 1 0 5 4 4 5 5 8 8 2 2 2 7 7 0 7 7 8 8 2 2 2 2 2 2 2 2 2 2 2 2 2 2 2 2	4 3 3 4 1 1 3 3 8 4 4 2 1 7 5 1 1 5 1 1 5 1 1	33	2 6 6 6 6 6 6 6 6 6 6 6 6 6 6 6 6 6 6 6		1 3 9 0 0 6 0 6 2 1 1 4 4 3 2 2 1 1 0 0 0 0 6 0 0 0 0 0 0 0 0 0 0 0 0 0	2 7 31 121 0 14 0 44 43 38 4 2 27 85 4 5 2 61 61 9 9 9 2 2 2 4	0 0 0 4 0 0 0 0 0 0 0 1 1 2 2 0 0 0 0 0 0 0 0 0	0 0 0 0 0 0 0 0 0 0 0 0 0 0 0 0 0 0 0	
rifey, T ins. D	1 0 2 10 0 0 0 0 0 0 0 0 0 0 0 0 0 0 0 0	4,94 6,75 4,05 3,22 5,07 7,20 6,00 0,00 0,00 3,21 5,87 10,57 2,78 4,50 4,26 9,53 4,70 3,07 3,08 6,10 10,38 10,38 10,38 4,50 4,26 9,53 4,70 3,08 6,63 6,64 6,64 6,64 6,64 6,64 6,64 6,64	56 2 2 1 1 1 4 2 2 9 9 6 6 1 0 0 1 1 1 4 2 2 9 9 1 1 1 1 7 7 7 6 9 2 2 2 2 2 3 3 3 3 1 5 4 4 1 1 1 6 6 1 0 1 0 1 1 1 1 1 1 1 1 1 1 1	0 0 1 1 2 1 2 1 2 1 2 1 2 1 2 1 2 1 2 1	0 0 0 0 0 0 0 0 0 0 0 0 0 0 0 0 0 0 0	0 0 0 0 0 0 0 0 0 0 0 0 0 0 0 0 0 0 0	71 66 66 158 188 188 181 42 42 43 53 63 64 65 65 65 65 70 70 70 70 70 70 70 70 70 70	0 7 0 7 0 18 0 18 0 18 0 18 0 18 0 18 0	8 7 7 2 7 7 2 7 7 8 8 8 8 8 8 8 8 8 8 8	4 3 4 1 1 1 1 2 2 1 1 1 2 2 1 1 2 2 1 7 7 1 1 2 2 2 2	3 2 3 3 4 4 5 5 5 5 4 4 5 5 5 5 5 5 5 5 5 5	2 6 6 6 6 6 6 6 6 6 6 6 6 6 6 6 6 6 6 6		1 3 9 60 0 6 0 6 13 2 11 14 3 2 5 5 9 9 9 9 9 11 12 13 14 14 15 16 16 16 16 16 16 16 16 16 16 16 16 16	2 7 31 121 0 14 0 44 38 4 2 27 85 4 5 5 2 61 61 9 9 2 2 2 4 4 1 3 1 6 7 1 6 7 7 8 7 8 7 8 7 8 7 8 7 8 7 8 7 8 8 7 8 7 8 8 7 8 7 8 8 7 8 8 7 8 8 7 8 8 8 8 8 7 8	0 0 4 0 0 0 0 0 0 1 1 0 0 0 0 0 0 0 0 0	0 0 0 0 0 0 0 0 0 0 0 0 0 0 0 0 0 0 0	
rifey, T ins. D ircia, J ircia	1 0 3 2 12 10 0 0 0 0	4,94 6,75 4,05 3,22 5,07 7,20 6,00 0,00 3,21 5,87 10,57 2,78 4,50 13,50 4,26 9,53 4,70 3,07 3,08 10,38	56 2 2 1 1 1 4 2 2 9 6 6 1 1 0 0 1 1 1 4 2 2 9 1 1 1 1 7 7 7 1 4 4 5 2 1 1 1 7 7 7 2 2 2 3 3 3 3 1 5 5 7 4 4 1 1 1 1 6 1 1 1 1 1 1 1 1 1 1 1 1 1	0 1 1 3 29 0 0 0 0 9 2 21 1 0 0 0 0 0 0 0 0 0 0 0 0 0 0 0 0	0 0 0 0 0 0 0 0 0 0 0 0 0 0 0 0 0 0 0	0 0 0 0 0 0 0 0 0 0 0 0 0 0 0 0 0 0 0	71 4 66 36 36 58 18 11 12 42 42 42 53 53 66 65 55 27 21 21 21 21 21 21 21 21 21 21	0 7 0 7 0 0 7 0 0 0 0 0 0 0 0 0 0 0 0 0	8 7 7 7 9 7 7 9 9 9 9 9 9 9 9 9 9 9 9 9	4 3 4 1 1 1 1 2 2 1 1 1 2 2 1 1 2 2 1 7 7 1 1 2 2 2 2	33	2 6 6 6 6 6 6 6 6 6 6 6 6 6 6 6 6 6 6 6		1 3 9 60 0 6 0 6 13 2 11 14 3 2 5 5 9 9 9 9 9 11 12 13 14 14 15 16 16 16 16 16 16 16 16 16 16 16 16 16	2 7 31 121 0 14 0 44 38 4 27 85 4 4 27 85 5 5 2 61 61 9 9 2 2 2 167 5 5 167 5 5 167 5 5 167 5 7 7 8 7 8 7 8 7 8 7 8 7 8 8 7 8 7 8	0 0 0 4 0 0 0 0 0 0 0 1 1 2 2 0 0 0 0 0 0 0 0 0	0 0 0 0 0 0 0 0 0 0 0 0 0 0 0 0 0 0 0	
rifey, T ins. D ircia. J ircia	1 0 0 2 2 3 3 7 3 3 0 0 0 0 1 1 0 1 0 1 0 0 2 0 0 0 0 0 0 0	4,94 6,75 4,05 3,22 5,07 7,20 6,00 0,00 3,21 5,87 10,57 2,78 4,50 13,50 4,26 9,53 4,70 30,86 10,38 5,63 6,64 6,54 5,10 11,21 9,00 7,88	56 2 1 1 1 4 4 2 9 9 6 6 10 0 1 1 2 2 2 3 3 3 3 1 5 5 1 1 1 1 1 1 1 1 1 1 1 1 1	0 0 0 0 0 0 0 0 0 0 0 0 0 0 0 0 0 0 0	0 0 0 0 0 0 0 0 0 0 0 0 0 0 0 0 0 0 0	0 0 0 0 0 0 0 0 0 0 0 0 0 0 0 0 0 0 0	71 4 66 36 36 158 18 18 42 53 53 53 53 53 61 61 61 61 62 7 7 7 8 42 18 18 18 18 18 18 18 18 18 18	0 7 0 7 0 7 0 0 7 0 0 7 0 0 0 0 0 0 0 0	8 7 7 7 2 7 7 2 1 1 8 8 2 2 4 4 1 1 0 0 4 5 5 8 8 2 2 2 7 7 0 7 7 8 8 2 2 2 7 7 0 7 7 8 5 5 5 5 5 2 2 0 6 6 6 6 6 6 6 6 6 6 6 6 6 6 6 6 6	4 3 3 4 1 1 3 3 8 4 4 1 1 5 5 1 1 5 5 1 1 5 5 5 7 7 5 5 5 1 7 7 5 5 1 7 7 7 7	3 3 2 3 3 3 3 4 4 4 5 5 5 12 4 4 5 5 5 12 6 10 7 7 7 3 3 3 3 4 4 15 1 1 1 1 1 1 1 1 1 1 1 1 1 1 1 1	2 2 2 2 2 2 2 2 2 2 2 2 2 2 2 2 2 2 2		13399 60000000000000000000000000000000000	2 7 31 121 0 14 0 44 38 4 2 27 85 4 5 5 2 61 61 9 9 2 2 2 4 4 1 3 1 6 7 1 6 7 7 8 7 8 7 8 7 8 7 8 7 8 7 8 7 8 8 7 8 7 8 8 7 8 7 8 8 7 8 8 7 8 8 7 8 8 8 8 8 7 8	0 0 0 4 0 0 0 0 0 0 0 0 0 0 0 0 0 0 0 0	0 0 0 0 0 0 0 0 0 0 0 0 0 0 0 0 0 0 0	
affey I ins.D ircia,J ircia,J ircia,J ircia,J ircia,J ircia,J ircia,J ircia,J ircia,J ircia,J ircia,J ircia,J ircia,J ircia,J ircia,G	1 0 2 10 0 0 0 0 0 0 0 0 0 0 0 0 0 0 0 0	4,94 6,75 4,05 3,22 5,07 7,20 6,00 0,00 3,21 5,87 10,57 2,78 4,50 13,50 4,26 9,53 4,70 3,07 3,08 10,38	56 2 2 1 1 1 4 2 2 9 9 6 6 1 0 0 1 1 1 4 2 2 9 9 1 1 1 1 7 7 7 6 9 2 2 2 2 2 3 3 3 3 1 5 4 4 1 1 1 6 6 1 0 1 0 1 1 1 1 1 1 1 1 1 1 1	0 0 1 1 2 1 2 1 2 1 2 1 2 1 2 1 2 1 2 1	0 0 0 0 0 0 0 0 0 0 0 0 0 0 0 0 0 0 0	0 0 0 0 0 0 0 0 0 0 0 0 0 0 0 0 0 0 0	71 66 66 68 68 68 68 68 68 68 68	.00	8 7 7 7 2 1 1 8 2 2 1 1 8 2 2 4 4 1 1 0 4 4 5 5 8 8 2 2 2 2 7 7 0 7 7 0 2 2 5 2 0 0 6 6 6 6 6 8 8	4 1 3 3 8 4 4 1 1 1 1 1 1 1 1 1 1 1 1 1 1 1 1 1	3	2 2 3 3 3 3 3 3 3 3 3 3 3 3 3 3 3 3 3 3	, , ,	1 3 3 9 9 5 5 5 5 5 5 5 5 5 5 5 5 5 5 5 5	2 7 31 121 0 14 0 44 38 4 27 85 4 4 27 85 5 5 2 61 61 9 9 2 2 2 167 5 5 167 5 5 167 5 5 167 5 7 7 8 7 8 7 8 7 8 7 8 7 8 8 7 8 7 8	0 0 4 0 0 0 0 0 0 1 1 0 0 0 0 0 0 0 0 0	0 0 0 0 0 0 0 0 0 0 0 0 0 0 0 0 0 0 0	

					2018	TWI	S S1	ATIS	TICS									
Batting: (7th in A.L.)		3.00	8186		musiki.		300	- Res	818				S. S.	N.E.	Page 1	CWA.	1000	OH !
LAYER	AVG	G	AB	R	H	2B	3B	HR	RBI	SH	SF	HB	BB	SO	SB	CS	E	OB
drianza,E	.251	114	335	42	84	23	1	6	39	4	2	1	24	82	5	1	9	.30
studillo, W	.355	30	93	9	33	4	1	3	21	0	1	1	2	3	0	0	3	.37
ustin, T	.236	35	123	18	29	4	0	9	24	0	2	0	- 11	42	0	1	0	29
uxton, B	156	28	90	8	14	4	0	0	4	1	0	0	3	28	5	0	0	.18
astro, J	.143	19	63	4	9	3	0	1	3	0	1	1	9	26	0	0	0	.25
ave, J	.269 .227	91	283	54	76	17	2	13	45 52	2	3	3	18	102	2	1	4	.31
ozier, B	.227	104	410	65	93	21	2	16		0	2	3	46	96	8	3	8	.30
scobar, E	.274	97	368	45	101	37	3	15	63	0	5	2	34	91	1	1	4	.33
eld, J	.250	21 50	52 178	8	13	4	0	3	. 7	0	. 1	1	0	14	0	0	0	.25 .35 .33
orsythe, L	.258	50		19	46	6	0	0	14	0	0	3	24	40	1	0	3	.35
arver, M	.268	103	302	38	81	19	2	7	45	1	1	2	29	72	0	0	4	.33
imenez, C	.276	13	29	6	8	1	0	2	6	0	1	1	3	9	0	. 0	2	.35
raterol, J	.143	3	7	2	1	1	0	0	. 0	0	0	0	1	. 0	0	0	0	.25
rossman, R	.273	129	396	50	108	27	1	5	48	2	5	2	60	83	0	1	3	.36
epler, M	.224 .263	156	532	80	119	30	4	20	58	0	3	5	71	96	. 4	5	1	31
aMarre, R	.263	43	99	7	26	5	0	0	8	0	1	1	8	33	1	1	0	.32
lauer, J	.282	127	486	64	137	27	1	6	48	1	3	2	51	86	0	1	3	
lorrison, L	.186	95	318	41	59	13	0	15	. 39	0	. 1	6	34	80	1	0	3	27
otter, T	.053	9	19	0	1	0	0	0	1	0	0	0	2	3	1	0	0	.14
etit, G	.246	26	61	7	15	2	0	0	3	0	0	0	6	14	3	1	3	.31
olanco, J	.288	77	302	38	87	18	3	6	42	3	1	2	25	62	7	7	13	.34
osario, E	.288	138	559	87	161	31	2	24	77	1	2	0	30	104	8	2	9	.32
ano, M	.199	71	266	32	53	14	0	13	41	0	2	0	31	115	0	0	10	.28
/ilson, B	.178	47	135	12	24	8	0	2	16	2	2	0	12	37	0	0	01101	.24
IINNESOTA	.250	162	5526	738	1380	318	22	166	704	19	38	37	534	1328	47	27	97	.31

					- 20	118 1	TWINS	STATI	STICS								
itching: (9th in A.L.)	1095									3121							
ITCHER	W	L ERA			CG SH		IP.	H	R	ER	HR	HB	BB		WF		
studillo, W	0	0 45.00		0	0 0	0	1.0	5	5	5	2	0	0		(
elisle, M	1	1 9.13	25 32 23	0 32 0	0 1	. 0	23.2 192.1	40 159	26 83 25	24	5	1	10 61 14	21	(.381
errios, J usenitz, A	12	11 3.84	32	32	2 2	0	192.1	159	83	24 82 22	25	13 2	61	202		2 (.222 .339
usenitz, A	4	1 7.82	23	0	0 0	0	25.1	37	25	22	8	2	14	26		2 (.339
urtiss, J	0	1 5.68	8	0	0 0	0	6.1 17.2	8 18	4	4	0	0 0	4	7	3	3 (.308
e Jong, C	1	1 3.57	4	4	0 0	0			9	7	3	0	6	13	2	2 (
rake, O	0	0 2.21	19	0	0 0	0	20.1	12	6	5	2	0	7	22	2	2 (
uffey, T	2	2 7.20 4 3.62	19		0 0	0	25.0 37.1	26	22	20	6	1	4	19		2 (.260
uke, Z	3	4 3.62	45	0	0 1	0		44	19	15	0	5	15	39		3 (.282
arver, M	0	0 0.00		0	0 0	0	1.0	1	0	0	0	0	0	0 179	(
ibson, K	10	13 3.62			0 3	0	196.2	177	88	0 79 5 18	23	4	79	179			.241 .667
imenez, C	0	0 45.00	1	0	0 0	0	1.0	6 28	5	5	2	0	0		(.667
onsalves, S	2	2 6.57	7	4	0 0	0	24.2	28	22	18	2	1	22	16	2	2 (.283
ale, D	0	0 12.00		0	0 0	0	3.0	4	4	4	1	0	4	2	() (.333
ldenberger, T	4	6 5.42		0	0 3	7	73.0 12.0	75	46	44	12	2	26	70		2 (
ughes, P	0	0 6.75		2	0 0	0		14	9	9	4	1	5	8	(.292
nley, T	0	0 24.30		0	0 0	0	3.1	9	9	9	2	0	4	4	2	2 () .474) .333) .298
Marre, R	0	0 13.50 2 6.20	1	. 0	0 0	0	0.2	1	1	1	1	0	0	0	() (.333
ttell, Z	0	2 6.20			0 0	0	20.1	25	17 61	14	3	4	11	14	() (.298
nn, L	7	8 5.10	20	20	0 0	0	102.1	105	61	58	12	6	62	100		3 (.263
agill, M	3	3 3.81	40	0	0 0	0	56.2	58	24	24	11	3	23	56	() (.262
ay, T	4	1 3.20	24	1	0 0	3	25.1 22.1	21	9	9	4	1	5	36		(221
ejia, A	2	0 2.01	. 5		0 0	0	22.1	17	5	5	1	2	9	13	2	2 (.215
oya, G	3	1 4.71	35	6	0 0	0	36.1	35	19	19	6	1	13	31 162		(.245
dorizzi, K	7	10 4.49	32	32	0 0	0	164.1	151	19 89	19 82	20	8	13 70	162		(
ressly, R	1	1 3.40			0 0	0	47.2	46			5	2	19	69	((.250
eed, A	1	6 4.50			0 0	0	56.0	46 65	19 30	18 28 15	11	3	15	44		(.250 .298
odney, F	3	2 3.09			0 0	25	43.2	42	18	15	5	2	19		2	2 (.249
ogers, T	1	2 2.63	72		0 0	2	68.1	49	20	20	3	2			(.206
omero, F	3	3 4.69	11	11	0 0	0	55.2	49 60	20 31 22	20 29 22	- 6	7	16 19	45		(279
antana, E	0	1 8.03		5	0 0	0	24.2	31	22	22	9	2	9	45 16	() (310
egers, A	1			2	0 0	0			8	8	3	1			() (310 298 246
ewart, K	2	1 5.27 1 3.68	8	4	0 0	0	13.2 36.2	17 34	16	8 15	1	3	2	24	······	(246
squez. A	······································	0 5.40			0 0	0	5.0	5	8 16 4	3	0	3	2	7	(
INNESOTA	78	84 4.50			2 25		1443.1	1425	775	721	198	80	573	1377	59		

	ESTIMATED		
PLAYER	DISTANCE	DATE	TEAN
		July 17, 2011	
		September 6, 2010	
		September 17, 2017	
		June 20, 2017	
		August 18, 2017	
		September 24, 2016	
		May 31, 2017	
Miguel Sanó	466 ft*	May 2, 2017	MII
		June 13, 2012	
Jim Thome	465 ft	May 23, 2011	MII
ByungHo Park	462 ft*	April 16, 2016	MII
Jason Kubel	460 ft	May 11, 2011	MII
Gary Sanchez	460 ft	September 10, 2018	NY
Miguel Sanó	460 ft	August 25, 2018	MII
		July 3, 2017	
Tyler Austin	458 ft	August 17, 20118	IIMMII
		August 19, 2018	
		September 8. 2016	
Albert Puiols	456 ft	July 4, 2017	LA
		September 4, 2016	
		September 23, 2016	
		July 8, 2017	
		September 19, 2015 (1)	
		August 18, 2017	
		September 7, 2010	
		July 25, 2015	
		August 26, 2018	
		June 9, 2011	



Tlcasino.com | 1-800-222-7077



POSTSEASON





DODGERS:	AVG	G AB	R	H 2B	3B	HR	RBI	ВВ	SO	
Crawford, ph	.500	2 2 3 10	0	1 0	0	0	0	0	1	
efebvre, 2b	.400		2	4 0	0	0	0	0	0	
airly, rf	.379	7 29	7	11 3	0	2	6	0	1	
lills, ss	.367	7 30	3	11 3 1 0	0	0	3	1	3	
steen, p	.333	3 3	0	1 0	0	0	0	0	0	
arker, 1b	.304	7 23 7 27 7 21	3	7 0	1	1	2	3	3	
hnson, If	.296	7 27	3	8 2	0	0	4	1	3	
oseboro, c	.286	7 21	1	6 1	0	0	3	5	3	
l. Davis, cf	.231	7 26	3	6 0	0	0	0	0	2	
illiam, 3b	.214	7 28	2	6 1	0	0	2	1	0	
racewski, ph-2b	.118	6 17	0	2 0	0	0	0	1	5	
oufax, p	.111	3 9	0	1 0	0	0	1	1	5	
rysdale, p-ph	.000	3 5	0	0 0	0	0	0	0	4	
loon, ph	.000	2 2	0	0 0	0	0	0	0	0	
ennedy, 3b-pr	.000	4 1	0	0 0	0	0	0	0	0	
eJohn, ph	.000	1 1	0	0 0	0	0	0	0	1	
liller, p		2 0	0	0 0	0	0	0	0	0	
erranoski, p	TO 1105 103	2 0	0	0 0	0	0	0	0	0	
eed, p		2 0	0	0 0 0 0	0	0	0	0	0	
rewer, p		1 0	0	0 0	0	0	0	0	0	
otals	.274	7 234	24	64 10	1	5	21	13	31	
itchers:	W	L ERA	G GS	CG SHO	SV	IP	Н	R ER	BB	
liller	0	0 0.00	2 0	0 0	0	1.1	0	0 0	0	-
oufax	2	1 0.38	3 3	2 2		24.0	13	2 1	5	
steen	·····i	1 0.64	2 2	i i	0	14.0	9	2 1	5	
rysdale	······	1 3.86	2 2	1 0		11.2	12	9 5	3	
rewer	0	0 4.50	1 0	0 0		2.0		1 1		
erranoski	0	0 7.36	2 0	0 0	0	2.0 3.2	3 3 2	3 3	<u>0</u>	
eed	<u>v</u>	0 8.10	2 0	0 0	0	3.1		3 3	2	
otals	4	3 2.10	14 7	4 3		60.0		0 14	19	
0.0000000000000000000000000000000000000	DOMESTIC TO THE REAL PROPERTY.				10410=100-		155 E 1 1 1 1 1 1 1 1 1 1 1 1 1 1 1 1 1	100000		
WINS:	AVG	G AB	R	H 2B	3B	HR	RBI	BB	SO	:
illebrew, 3b	.286	7 21	2	6 0	0	1	2	6	4	
ersalles, ss	.286	7 28	3	8 1	1	1	4	2	7	
aldespino, lf-ph	.273	5 11	1	3 1	0	0	0	0	1	
rant, p	.250	3 8	3		0	1	3	0	1	
ossek, cf-ph	.200	6 20	0	4 0	0	0	0	0	1	
uilici, 2b	.200	7 20	2	4 2	0	0	1	4	3	
liva, rf	.192	7 26	2	5 1	0	1	2	1	6	
aat, p	.167	3 6	0	1 0	0	0	2	0	5	
all, cf	.143	2 7	0	1 0	0	0	0	1	5	
lincher, 1b	.130	3 6 2 7 7 23	3	3 0	0	1	1	2	7	
llison, If	.125	5 16	3	2 1	0	1	2	2	9	
attey, c	.120	7 25	1	3 0	1	0	2	0	5	
ollins, ph	.000	3 2	0	0 0	0	0	0	1	0	
immerman, c	.000	2 1	0	0 0	0	0	0	0	0	
ascual, p	.000	·· i · · · · · i · · · ·	0	0 0	0	0	0	0	0	
lippstein, p		2 0	Ö	0 0	ŏ	0	0	0	Ö	
Apritt n		2 0	0	0 0	0	0	0	0	0	
lerritt, p erry, p		2 0	0	0 0 0 0	0	0	0	0	0	
orthington, p		2 0	0	0 0 0 0	0	0	0	0	0	
oswell, p		1 0	0		0	0	0		0	
uswen, p leis, p		1 0	0	0 0	0	0	0	0	0	
otals	.195	7 215	20	0 0 0 0 42 7	2	6	19	19	54	110
				8					X450070	
itchers:	W	L ERA	G GS	CG SHO	V	IP 10	H	R ER	BB	315
orthington	0	0 0.00	2 0 2 0 2 0	0 0	0	4.0	2 2 2 22	1 0	2	
ippstein	0	0 0.00	2 0	0 0	0	2.2		0 0	2	
lerritt	0	0 2.70	2 0	0 0	0	3.1 23.0	2	1 1	0	
rant	2	1 2.74	3 3 1 0	2 0 0 0	0	23.0	22	8 7	2	
oswell	0	0 3.38	1 0		0	2.2	3	1 1	2	
		2 3.77	3 3	1 0	0	14.1	18	7 6	2	
aat	I	2 3.11								
aat erry	0	0 4.50	3 3 2 0	0 0	0	4.0		2 2	2	
aat erry ascual	0	1 5.40	1 1	0 0	0 0	4.0 5.0		2 2 3 3	2 1	
aat erry ascual leis	0	1 5.40 0 9.00	1 1	0 0 0 0 0 0	0 0 0	4.0 5.0 1.0	5 8 2	2 2 3 3 1 1	2 1 0	
aat erry ascual	0	1 5.40	1 1	0 0	0 0 0	4.0 5.0	5 8 2	2 2 3 3 1 1 4 21	2 1 0 13	

1965 WORLD SERIES [CONTINUED]

GAME 1 Wednesday, October 6 at Minnesota	GAME 5 Monday, October 11 at Los Angeles
Los Angeles 0 1 0 0 0 0 0 0 1 — 2 10 1	Minnesota 0 0 0 0 0 0 0 0 0 0 0 4 1
Minnesota 0 1 6 0 0 1 0 0 x — 8 10 0	Los Angeles 2 0 2 1 0 0 2 0 x — 7 14 0
WP — Grant. LP — Drysdale.	WP — Koufax, LP — Kaat,
Drysdale, Reed (3), Brewer (5), Perranoski (7) and Roseboro.	Kaat, Boswell (3), Perry (6) and Battey.
Grant and Battey.	Koufax and Roseboro.
HR — Fairly, Mincher, Versalles. T — 2:29. A — 47,797.	T — 2:34. A — 55,801.
GAME 2 Thursday, October 7 at Minnesota	GAME 6 Wednesday, October 13 at Minnesota
Los Angeles 0 0 0 0 0 0 1 0 0 — 1 7 3	
Minnesota 0 0 0 0 0 2 1 2 x — 5 9 0	Minnesota 0 0 0 2 0 3 0 0 x — 5 6 1
WP — Kaat, LP — Koufax.	WP — Grant, LP — Osteen.
Koufax, Perranoski (7), Miller (8) and Roseboro.	Osteen, Reed (6), Miller (8) and Roseboro.
Kaat and Battey.	Grant and Battey.
T — 2:13. A — 48,700.	HR — Fairly, Allison, Grant. T — 2:16. A — 49,578.
GAME 3 Saturday, October 9 at Los Angeles	GAME 7 Thursday, October 14 at Minnesota
Minnesota 0 0 0 0 0 0 0 0 0 0 0 5 0	
Los Angeles 0 0 0 0 2 1 1 0 0 x — 4 10 1	Minnesota 0 0 0 0 0 0 0 0 0 0 0 3 1
WP — Osteen, LP — Pascual.	WP — Koufax, LP — Kaat,
Pascual, Merritt (6), Klippstein (8) and Battey, Zimmerman (7).	Koufax and Roseboro.
Osteen and Roseboro.	Kaat, Worthington (4), Klippstein (6), Merritt (7), Perry (9) and Battey.
T — 2:06, A — 55.934.	HR — Johnson. T — 2:27. A — 50,596.
GAME 4 Sunday, October 10 at Los Angeles	
Minnesota 0 0 0 1 0 1 0 0 0 — 2 5 2	



WP — Drysdale. LP — Grant. Grant, Worthington (6), Pleis (8) and Battey, Zimmerman (7).

HR — Killebrew, Parker, Oliva, Johnson. T — 2:15. A — 55,920.

Los Angeles

Drysdale and Roseboro.

1969 AMERICAN LEAGUE CHAMPIONSHIP SERIES TWINS VS. BALTIMORE ORIOLES

1 0 3 0 1 x — 7 10 0

ORIOLES:	AVG	G	AB	R	Н	2B	3B	HR	RBI	BB	SO	SI
B. Robinson, 3b	.500	3	14	1	7	1	0	0	0	0	0	
Motton, ph	.500	2	2	- 0	1	0	0	0	1	0	0	
Blair, cf	.400	3	15	1	6	2	0	1	6	2	2	
Powell, 1b	.385	3	13	2	5	0	0	1	1	2	0	
. Robinson, rf	.333	3	12	1	-4	2	0	1	2	3	3	
Buford, If	.286	3	14	3	4	1	0	0	1	3	0	
Belanger, ss	.267	3	15	4	4	0	-1	1	1	0	0	
lendricks, ph-c	.250	3	8	2	2	2	0	0	3	1	2	
ohnson, 2b	.231	3	13	2	3	0	0	0	0	2	1	
Palmer, p	.000	1	5	0	0	0	0	0	0	0	3	
tchebarren, c	.000	2	4	0	0	0	0	0	0	0	0	
McNally, p	.000	1	4	0	0	0	0	0	0	0	2	
Cuellar, p	.000	1	2	0	0	0	0	0	0	0	1	
Nay, ph	.000	1	1	0	0	0	0	- 0	0	0	0	
Salmon, ph	.000	1	1	0	0	0	0	0	0	0	0	
R. Hall, p		1	0	0	0	0	0	0	0	0	0	
opez, p		1	0	0	0	0	0	0	0	0	0	
Rettenmund, ph		1	0	0	0	0	0	0	0	0	0	
Richert, p		1	0	0	0	0	0	0	0	0	0	
Vatt, p		1	0	0	0	0	0	0	0	0	0	
otals	.293	3	123	16	36	8	1	4	15	13	14	
Pitchers:	W	1	ERA	G GS	C CG	SHO	SV	IP	Н	R ER	ВВ	S
AcNally	1	0	0.00	1 :	1	1	0	11.0	3	0 0	5	1
Vatt	0	0	0.00	1 (0	0	0	2.0	0	0 0	0	
Richert	0	0	0.00	1 () 0	0	0	1.0	0	0 0	2	
R. Hall	1	0	0.00	1 () 0	0	0	0.2	0	0 0	0	
opez	0	0	0.00	1 (0	0	0	0.1	1	0 0	2	
Palmer	1	0	2.00	1	1	0	0	9.0	10	2 2	2	
Cuellar	0	0	2.25	1	0	0	0	8.0	3	3 2	1	5
Totals	3	0	1.13	7 ;	2	1	0	32.0	17	5 4	12	2



...that when Rick Aguilera pinch-hit for Mark Guthrie in Game 3 of the 1991 World Series, he became the first pitcher to be used in that role since Don Drysdale did so for the Dodgers in Game 2 of the 1965 Series vs. Minnesota.

1969 ALCS (CONTINUED)

TWINS:	AVG	G	AB	R	Н	2B	3B	HR	RBI	BB	SO	SE
Nettles, ph	1.000	201002	1	0	1	0	0	0	0	0	0	0
Woodson, p	1.000	1	1	0	1	0	0	0	0	0	0	0
Oliva, rf	.385	3	13	3	5	2	0	1	2	1	0 3	1
Roseboro, c	.200	2	5	0	1	0	0	0	0	0	0	(
leese, 1b	.167	3	5 12	. 0	2	0	0	0	2	1	1	(
hlaender, If	.167	2	6	0	1	0	0	0	0	0	0	
ardenas, ss	.154	3	13	. 0	2	0	1	0	0	0	7	
litterwald, c	.143	2	7	0	1	0	0	0	0	1	3	(30)
illebrew, 3b	.125	3	8	2	1	1	0	0	0	6	2	0000
ovar, cf	.077	3	13	0	1	0	0	0	0	1	2	
arew, 2b	.071	3	14	0	1	0	0	0	0	1	4	
llison, If	.000	2	8	0	0	0	0	0	1	0	0	300
oswell, p	.000	1	4	0	0	0	0	0	0	0	4	
erry, p	.000	1	3	0	0	0	0	0	0	0	1	
erranoski, p	.000	3	1	0	0	0	0	0	0	0	0	
enick, ph	.000	1	1	0	0	0	0	0	0	0	0	
hance, p		1	0	0	0	0	0	0	0	0	0	
rzenda, p		1	0	0	0	0	0	0	0	0	0	
Hall, p		1	0	0	0	0	0	0	0	0	0	
lanuel, ph		1	0	0	0	0	0	0	0	1	0	
liller, p		- 1	0	0	0	0	0	0	0	0	0	
orthington, p		1	0	0	0	0	0	0	0	0	0	
otals	.155	3	110	5	17	3	1	1	5	12	27	
itchers:	W	L E	RA	G (as c	G SHO	SV	IP	н	R ER	ВВ	SI
rzenda	0	0 0.	.00	1	0	0 0	0	0.2	0	0 0	0	8.8
Hall	0	0 0.	.00	1	0	0 0	0	0.2	0	0 0	0	
oswell	0	1 0.	.84	1	1	0 0	0	10.2	7	1 1	7	
erry	0	0 3.	.38	1	1	0 0	0	8.0	6	3 3	3	
iller	0	1 5.	40	1	1	0 0	0	1.2	5	3 1	0	
erranoski	0	1 5.	79	3	0	0 0	0	4.2	8	3 3	0	
orthington	0	0 6.	.75	1	0	0 0	0	1.1	3	1 1	0	
oodson	0	0 10.	.80	1	0	0 0	0	1.2	3	2 2	3	
hance	0	0 13.	.50	1	0	0 0	0	2.0	4	3 3	0	
otals	0			11		0 0	0	31.1	36	16 14		1

GAME 1 Saturday, October 4 at Baltimore

Minnesota
 0
 0
 0
 0
 1
 0
 2
 0
 0
 0
 0
 0
 0
 0
 0
 0
 0
 0
 0
 0
 0
 0
 0
 0
 0
 0
 0
 0
 0
 0
 0
 0
 0
 0
 0
 0
 0
 0
 0
 0
 0
 0
 0
 0
 0
 0
 0
 0
 0
 0
 0
 0
 0
 0
 0
 0
 0
 0
 0
 0
 0
 0
 0
 0
 0
 0
 0
 0
 0
 0
 0
 0
 0
 0
 0
 0
 0
 0
 0
 0
 0
 0
 0
 0
 0
 0
 0
 0
 0
 0
 0
 0
 0
 0
 0
 0
 0
 0
 0
 0
 0
 0
 0
 0
 0
 0
 0
 Baltimore

WP —Hall. LP —Perranoski.

Perry, Perranoski (9) and Mitterwald, Roseboro (12).

Cuellar, Richert (9), Watt (10), Lopez (12), R. Hall (12) and Hendricks, Etchebarren (10).

HR —F. Robinson, Belanger, Oliva, Powell.

T —3:29. A —39,324.

 Sunday, October 5 at Baltimore


 0
 0
 0
 0
 0
 0
 0
 0
 0
 0
 0
 0
 0
 0
 0
 0
 0
 0
 0
 0
 0
 0
 0
 0
 0
 0
 0
 0
 0
 0
 0
 0
 0
 0
 0
 0
 0
 0
 0
 0
 0
 0
 0
 0
 0
 0
 0
 0
 0
 0
 0
 0
 0
 0
 0
 0
 0
 0
 0
 0
 0
 0
 0
 0
 0
 0
 0
 0
 0
 0
 0
 0
 0
 0
 0
 0
 0
 0
 0
 0
 0
 0
 0
 0
 0
 0
 0
 0
 0
 0
 0
 0
 0
 0
 0
 0
 0
 0
 0
 0
 0
 0
 0 GAME 2 Minnesota Baltimore

WP -McNally. LP -Boswell. Boswell, Perranoski (11) and Mitterwald.

McNally and Etchebarren, Hendricks (10).

-3:17. A —41,704.

GAME 3 Monday, October 6 at Minnesota Baltimore 0 3 0 2 0 1 0 2 3 — 1 0 0 0 1 0 0 0 0 — Minnesota WP —Palmer. LP —Miller. Palmer and Hendricks. Miller, Woodson (2), T. Hall (4), Worthington (5), Grzenda (6), Chance (7), Perranoski (9) and Roseboro. HR -Blair, T -2:48, A -32,735.





Perranoski Totals

1970 AMERICAN LEAGUE CHAMPIONSHIP SERIES

TWINS VS. BALTIMORE ORIOLES

ORIOLES:	AVG	G AB	R	H	2B	3B	HR	RBI	BB	SO	
3. Robinson, 3b	.583	3 12	3	7		0	0	1	0	18	8,9
Cuellar, p	.500	1 2	······j	·····:	2 0	0	1	······ ···	0	·····-	
R. Hall, p	.500	···			0	0			0		
	.000		<u>†</u>		0		0	<u>V</u>			
owell, 1b	.429	3 14	2	6	2	0		<u>b</u>	0	3	
luford, If	.429	2 7	2	3	1	0	1	3	2	0	
lendricks, c	.400	1 5	2	2	0	0	0	0	0	1	
IcNally, p	.400	1 5	1	-2	1	0	0	1	0	1	
ohnson, 2b	.364	3 11	A	<u>-</u>	n	0	2		1	·····î	
	.333	3 12		4	0	0	0			0	
lelanger, ss				4				.		<u>U</u>	
ettenmund, If	.333	1 3	1	1	U	0	0	I	2	I	
almer, p	.250	1 4	1	1	1	0	0	1	0	0	
Robinson, rf	.200	3 10	3	2	0	0	1	2	5	2	
tchebarren, c	.111	2 9	1	1	0		0	0	0	3	
Blair, cf	.077	2 9 3 13	0	·····î	0	0	0	0	······i	4	
otals	.330	3 109	27	36	7	n	6	24	12	19	-
otais	.330	3 109	21	36	- 1	U	ь	24	12	19	
itchers:	W	L ERA	G GS	CG	SHO	SV	IP	Н	R ER	BB	
								1			-
. Hall	1	0 0.00	1 0	0	0	0	4.2	<u>l</u>	0 0	0	
Palmer	1	0 1.00	1 1	1	0	0	9.0	7	11	3	
AcNally	1 28	0 3.00	1 1	1	0	- 0	9.0	6	3 3	5	
Cuellar	0	0 12.46	1 1	0	0	0	4.1	10	6 6	1	
otals	3	0 3.33	4 3		Ö	0	27.0	24	10 10	9	
TOO STRUCTURES IN				100				Tier.			
WINS:	AVG	G AB	R	Н	2B	3B	HR	RBI	ВВ	SO	
liva, rf	.500	3 12	2	6	2	0	388 100	100	0	1	911
					4	0	0			<u>†</u>	
litterwald, c	.500	2 8 3 13		4	1	U	U	L	0	2	
ovar, cf-2b-lf	.385	3 13	2	5	0	1	0	1	0	0	
Killebrew, 3b-1b	.273	3 11	2	3	0	0	2	- 4	2	4	
Ratliff, c	.250	1 4	0	1	0	0	0	0	2 0	1	
	.200		0		0	0	0		0		
Renick, 3b-ph				1						.	
Cardenas, ss	.182	3 11	<u>l</u>	2	0	0	0	<u>.</u>	1	<u>†</u>	
Reese, 1b	.143	2 7	0	1	0	0	0	0	1	1	
hompson, 2b	.125	3 8	0	1	1	0	0	0	1	0	
Alyea, If-ph	.000	3 7	1	0	0	0	0	0	2	3	
	.000		0	0	0	0			0		
lolt, ph-cf-pr							0			4	
llison, ph	.000		0	0	0	0	0	0	1	<u>l</u>	
Quilici, 2b-ph	.000	3 2	0	0	0	0	0	0	0	1	×
Carew, ph	.000	2 2	0	0	0	0	0	0	0	1	
. Hall, p	.000	2 1	0	0	0	0	0	n	0	1	
	.000		0	0	0	0	0		0		
erry, p				0				1			
(aat, p	.000	1	0	0	0	0	0	U	0	1	
Manuel, ph	.000	1 1	0	0	0	0	0	0	0	1	
erranoski, p		2 0	0	0	0	0	0	0	0	0	
iant, p-pr		2 0	0	0	0	0	0	0	0	0	
Villiams, p		2 0	0	0	0	0	0		1	0	
viiiiaiii8, p											
ерр, р		2 0	0	0	0	0	0	U	0	0	
Blyleven, p		1 0	0	0	0	0	0	0	0	0	
Voodson, p		1 0	0	0	0	0	0	0	0	0	
otals	.238	3 101	10	24	4	- 1	3	10	9	22	6.3
							12	- CALS			
itchers:	W	L ERA	G GS		SHO	SV	6.0	H	R ER	BB	
Villiams	0	0 0.00	2 0		0	0	b.U	2	0 0	1	
Blyleven	0	0.00	1 0 2 1	0	0	0	2.0	2 6	1 0	0	
. Hall	0	1 6.75	2 1		0	0	5.1	6	4 4	4	283
lepp	0	0 6.75	2 0	n	0	0	1.1		1 1	2	
(aat	0	1 9.00	1 1	0.0	0	0	2.0	2 6 2	1 2	2	
		0 0.00					1.0	0			
Voodson	0	0 9.00	1 0	0	0	0	1.0			1	
Perry Fiant	0	1 13.50 0 13.50	2 1 1 0	0	0	0	5.1 0.2	10	9 8	1	



...that the last time the Twins/Senators won a World Series road game was on October 7, 1925. Starting pitcher Walter Johnson allowed one run on five hits in 9.0 innings pitched to go along with 10 strikeouts in Game 1 vs. Pittsburgh. Since that game, the Twins/Senators have 14 straight losses (three straight losses in '25, two straight in '33, three straight in '65, three straight in '87 and three more in '91).

1970 ALCS [CONTINUED]

GAME 1 Saturday, October 3 at Minnesota Baltimore 0 2 0 7 0 1 0 0 0 — 1 1 0 1 3 0 0 0 0 — 0 10 13 Minnesota 6 11 WP —Hall. LP —Perry.

Cuellar, R. Hall (5) and Hendricks.

Perry, Zepp (4), Woodson (5), Williams (6), Perranoski (9) and Mitterwald. HR — Cuellar, Buford, Powell, Killebrew. T — 2:36. A — 26, 847.

 Sunday, October 4 at Minnesota

 1
 0
 2
 1
 0
 0
 0
 7
 —
 11
 13
 0

 0
 0
 0
 0
 0
 0
 0
 —
 3
 6
 2
 GAME 2 Baltimore Minnesota

WP -McNally. LP -Hall. McNally and Etchebarren.

T. Hall, Zepp (4), Williams (5), Perranoski (8), Tiant (9) and Mitterwald. HR — F. Robinson, Killebrew, Oliva, Johnson. T — 2:59. A — 27,490.

GAME 3 Monday, October 5 at Baltimore

6 10 0 0 0 0 0 1 0 0 0 0 — 1 1 3 0 0 0 1 0 x — Minnesota Baltimore WP --- Palmer. LP --- Kaat.

Kaat, Blyleven (3), T. Hall (5), Perry (7) and Ratliff. Palmer and Etchebarren. HR — Johnson. T — 2:20. A — 27,608.



1987 AMERICAN LEAGUE CHAMPIONSHIP SERIES TWINS VS. DETROIT TIGERS

IGERS:	AVG	G AB	R	H 2B	3B HF	R RBI	BB SO	
Grubb, ph-dh	.571	4 7	0	4 0	0 (0 1	
Morrison, dh-3b	.400		1	2 0	0 0) 0	0 1	
		2 5 3 9					<u>1</u>	
lerndon, rf-ph-dh	.333		<u>ļ</u>	3 1	0 () 2	<u>ļ</u> <u>ļ</u>	
heridan, rf-pr	.300	5 10	2	3 1	0 1		0 <u>2</u> 4 2	
vans, 1b-3b	.294	5 17	0	5 0	0 () 0	4 2	
ibson, If	.286	5 21	4	6 1	0 1	4	3 8	
leath, c	.286	3 7 5 18	1	2 0	0 1	2	0 0	
emon, cf	.278	5 18	Δ	5 0	0 2	Δ	1 4	
ergman, ph-dh-1b	.250	4 4	0	1 0	0 (0 1	
rammell, ss	.200	4 4 5 20		A 1	0 0		1 2	
	.176					4	2	
Vhitaker, 2b			4	3 0	0 1		7 3	
lokes, ph-dh-c	.143	5 14	2	2 0	0 1	2	1 4	
rookens, 3b	.000	5 13	0	0 0	0 (0 3	
ladlock, dh	.000	1 5	0	0 0	0 (0	0 3	
otals	.240	5 167	23	40 4	0 7	21	18 35	
		Simple State of State	00105 000					
itchers:	W	L ERA	G GS	CG SHO	SV IP	H	R ER BB	
etry	0	0 0.00	1 0	0 0	0 3.1	1	1 0 0	
ernandez	0	0 0.00		0 0	0 0.1	2	0 0 0	
obinson	0	0 0.00	1 0	0 0 0 0	0 0.1 0 0.1	Ī	0 0 0	
hurmond	0	0 0.00	1 0	0 0	0 0.1	0	0 0 0	
	- 0	0 1.69	2 0	0 0	0 5.1	3	1 1 2	
ing	0		2				1	
anana		1 5.06				6	4 3 4	
lorris	0	1 6.75	1	1 0	0 8.0	6	6 6 3	
errell	0	0 9.00	1 1	0 0	0 6.0	7	6 6 4 10 10 1	
lexander	0	2 10.00	2 2	0 0	0 9.0	14	10 10 1	
enneman	1	0 10.80	1 0	0 0	0 5.0	6	6 6 6	
otals	12 2 1 1 5	4 6.70	12 5	1 0	0 43.0	46	34 32 20	V8.
WINS:	41/0				AP. US	200	22	
	AVG	G AB	R	H 2B	3B HF		BB SO	
arkin, ph	1.000	1 1	0	1 1 2 0	0 0) 1	0 0 0 0	
utera, c	.667	1 3 5 17	0		0 (0		
runansky, rf	.412	5 17	5	7 4	0 2	9	4 3	
aylor, ph-dh	.400		0	2 0	0 () 1	0 0	
ladden, If	.350	2 5 5 20	5	7 2	Ö Ö) 5	2 1	
aetti, 3b	.300	5 20	5	6 1			1 3	
						3		
agne, ss	.278	5 18	5	5 3	0 2	<u></u>	3 4	
ombardozzi, 2b-pr	.267	5 15	2	4 0	0 (1 (1	2 2	
ush, dh	.250	4 12	4	3 0) 2	3 2	
uckett, cf	.208	5 24	3	5 1	0 1	3	0 5	
rbek, 1b	.150	5 20	4	3 0	0 1	1	3 0	
audner, c	.071	5 14	1	1 1	0 0) 2	2 5	
ewman, 2b	.000	1 2		0 0	0 (0 0	
avidson, pr	.000	1 0	0	0 0	0 0) 0	0 0	
					1 8			
otals	.269	5 171	34	46 13		33	20 25	
itchers:	W	L ERA	G GS	CG SHO	SV IP	H	R ER BB	4
chatzeder	0	0 0.00	2 0	0 0	0 4.1	2	0 0 0	
therton	0	0 0.00	1 0	0 0	0 0.1	1	0 0 0	0.00
	Ö	0 1.50		0 0	1 6.0	1	1 1 3	
			4 0 2 2	0 0	0 13.1	12	6 6 3	
erenguer	2	0 / 05						
erenguer lyleven	<u>2</u>	0 4.05				7	j j j	
erenguer lyleven eardon	2 1	1 5.06				7	3 3 3	
erenguer lyleven eardon iola traker	2 1 1 0		4 0 2 2			7 14 3	3 3 3 8 7 5 5 5 4	

1987 ALCS (CONTINUED)

dame i wednesday, october / at milliesota	DAME 4 SUNDAY, OCTOBER 11 At DELIVIT
Detroit 0 0 1 0 0 1 1 2 0 — 5 10 0	Minnesota 0 0 1 1 1 1 0 1 0 — 5 7
Minnesota 0 1 0 0 3 0 0 4 x — 8 10 0	Detroit 1 0 0 0 1 1 0 0 0 — 3 7
WP —Reardon. LP —Alexander.	WP —Viola. LP —Tanana. Save —Reardon.
Alexander, Henneman (8), Hernandez (8), King (8) and Heath.	Viola, Atherton (6), Berenguer (6), Reardon (9) and Laudner.
Viola, Reardon (8) and Laudner.	Tanana, Petry (6), Thurmond (9) and Heath.
HR — Gaetti 2, Heath, Gibson. T — 2:46. A — 53,269.	HR — Puckett, Gagne. T — 3:24. A — 51,939.
GAME 2 Thursday, October 8 at Minnesota	GAME 5 Monday, October 12 at Detroit
Detroit 0 2 0 0 0 0 0 1 0 — 3 7 1	Minnesota 0 4 0 0 0 0 1 1 3 — 9 15
Minnesota 0 3 0 2 1 0 0 0 x — 6 6 0	Detroit 0 0 0 3 0 0 0 1 1 — 5 9
WP —Blyleven. LP —Morris. Save —Berenguer.	WP —Blyleven. LP —Alexander. Save —Reardon.
Morris and Heath, Nokes (8).	Blyleven, Schatzeder (7), Berenguer (8), Reardon (8) and Laudner.
Blyleven, Berenguer (8) and Laudner.	Alexander, King (2), Henneman (7), Robinson (9) and Nokes.
HR — Lemon, Hrbek, Whitaker. T — 2:54. A — 55,245.	HR — Nokes, Lemon, Brunansky, T — 3:14. A — 47,448.
GAME 3 Saturday, October 10 at Detroit	
Minnesota 0 0 0 2 0 2 2 0 0 — 6 8 1	
Detroit 0 0 5 0 0 0 0 2 x — 7 7 0	



Straker, Schatzeder (3), Berenguer (7), Reardon (8) and Butera, Laudner (7).

Terrell, Henneman (7) and Nokes.

HR — Gagne, Brunansky, Sheridan. T — 3:29. A — 49,730.

Detroit 0 0 5 WP — Henneman. LP — Reardon.

CARDINALS:	AVG	G AE	F	t H	2B	3B	HR	RBI	BB	SO	S
Pendleton, dh-ph	.429	3 7				0	0	1	1	1	1118
eña, c-dh	.409	7 22 7 27	4	2 g 2 10	1	0	0	4	3	2	
IcGee, cf	.370	7 27		2 10	2	0	0	4	0	2 9 3	
indeman, 1b-ph-rf	.333	6 15		3 5	1	0	0	2	0	3	
ake, c	.333	3 5 1) 1	0	0	0	1	0	0	
ord, rf-ph	.308	5 13		4	0	0	0	2	1	1	
lerr, 2b	.250	7 28		2 7	0	0	1	1	2	2	
quendo, rf-3b	.250	7 24		2 6	0	0	0	2	1	4	
agnozzi, dh-ph	.250	2 4) 1	0	0	0	0	0	0	
Oriessen, 1b	.231	4 13		3	2	0	0	1	1	1	
Smith, ss	.214	7 28		3 6	0			2	2	3	
Coleman, If	.143	7 28		5 4	2	0	0	2	2	10	
awless, 3b	.100	3 10		1	0	0	1	3	0	4	
Cox, p	.000	3 2	() (0	0	0	0	0	1	
orsch, p	.000	3 2	() (0	0	0	0	0	0	949
udor, p	.000	2 2	() (0	0	0	0	0	2	
Morris, rf	.000	1 2	() (0			0		0	
Dayley, p	.000	4	() () (0	0 0 0	0	0	0 0	1	
Mathews, p	.000	1	() (0	0	0 0 0	0	0	0	200
Vorrell, p		4 (() (0	0		0	0	0	
forton, p		2 (() (0	0	0 0	0	- 0	0	
Magrane, p		2 () (0	0	0	0	0	0	
unnell, p		2 (() (0	0	0	0	0	0	
ohnson, pr		1 (0	0	0	0	0	
otals	.259	7 232	21	60	8	0	2	25	13	44	SIL
Pitchers:	w	L ERA	G	GS	CG SHO	SV	IP	н	R ER	BB	S
Vorrell	0	0 1.29	4	0	0 0		7.0		1 1	4	
layley		0 1.93	4				4.2	6 2	· î · · · · î		
unnell	0	0 2.08	2	0	0 0	Ô	4.1	4	2 1	0 2	
Nathews	0	0 2.45	1	1	0 0		3.2	2	1 1	2	
udor	1	1 5.73	2	2	0 0		11.0	15	7 7	3	
lorton	Ô	0 6.00	2	2 0	0 0		3.0	5	2 2	0	
Cox		2 7.71	3	2	0 0		11.2		10 10	8	
lagrane	0	1 8.59	2	2	0 0		7.1	9	7 7	5	
orsch	1	0 9.95	2	0	0 0		6.1	8	7 7	5	
otals	3	4 5.64	23	7	0 0		59.0		38 37	29	3



...that the 1987 World Series was the first in which games were played indoors.

1987 WORLD SERIES (CONTINUED)

TWINS:	AVG	G	AB	R	Н	2B	3B	HR	RBI	BB	SO	SB
Smalley, ph	.500	4	<u>2</u> 17	0	1	1	0	0	- 0	2	0	0
Lombardozzi, 2b	.412	6	17	3	7	1	0	1	4	2	2	0
Baylor, dh-ph	.385	5	13	3	5	0	0	1	3	1	1	0
Puckett, cf	.357	7	28 22 31	5	10	1	1	0	3	2	1	1
Laudner, c	.318	7	22	4	7	1	0	1	4	5	4	0
Gladden, If	.290	7	31	3	9	2	1	1	7	3	4	2
Gaetti, 3b	.259	7	27	4	7	2	1	1	4	2	5	2
Hrbek, 1b	.208	7	24	4	5	0	0	1	6	5	3	0
Gagne, ss	.200	. 7	30	5	6	1	0	1	3	1	6	0
Brunansky, rf	.200	7	25	5	5	0	0	0	2	4	4	1
Newman, pr-2b-ph	.200	4	5	0	1	0	0	0	0	1	1	0
Bush, dh-ph	.167	4	6	1	1	1	0	0	2	0	1	0
Larkin, 1b-ph	.000	5	3	1	0	0	0	0	0	1	0	0
Straker, p	.000	2	2	0	0	0	0	0	0	0	2	0
Viola, p	.000	2	1	0	0	0	0	0	0	0	1	0
Blyleven, p	.000	2	1	0	0	0	0	0	0	0	1	0
Davidson, rf-ph	.000	2	1	0	0	0	0	0	0	0	0	0
Reardon, p		4	0	0	0	0	0	0	0	0	0	0
Berenguer, p		3	0	0	0	0		0	0	0	0	0
Schatzeder, p		3	0	0	0	0	0	0 0	0	0	0	0
Atherton, p		2	0 0	0	0	0	0	0	0	0	0	0
Butera, c		1	0	0	0	0	0	0	0	0	0	0
Frazier, p		1	0	0	0	0	0	0	0	0	0	0
Niekro, p		1	0	0	0	0	0	0	0	0	0	0
Totals	.269	7	238	38	64	10	3	1	38	29	36	6
Pitchers:	W	L	ERA	G 6	s cg	SHO	SV	IP	н	R ER	BB	SO
Reardon	0	0	0.00	4	0 0	0	1	4.2	5	0 0	0	3
razier	0	0	0.00	1	0 0	0	0	2.0	1	0 0	0	2
Niekro	0	0	0.00	1	0 0	0	0	2.0	1	0 0	1	1
Blyleven	1	1	2.77	2	2 0	0	0	13.0	13	5 4	2	12
Viola	2	1	3.72	3	3 0	0	0	19.1	17	8 8	3	16
Straker	0	0	4.00	2	0 0 0 0 2 0 3 0 2 0	0	0	9.0	9	4 4	3	6
Schatzeder	= 1	0	6.23	2 3 2 3 2 3	0 0	0	0	4.1	4	3 3	3	3
Atherton	0	0	6.75	2	0 0		0	1.1	0	1 1	1	0
Berenguer	0	1	10.38	3	0 0	0	0	4.1	10	5 5	0	1
Totals	4	3	3.75	21	7 0	0	1	60.0	60 2	26 25	13	44

WP —Viola. LP — Magrane, Forsch (Viola, Atherton (9) HR — Gladden, L	-Magrane. 4), Horton and Laud	(7) ner.	and	l Peñ	a, L	ake ((8).				10		
GAME 2 Su	nday, Octo	bei	18	at M	inn	esot	a						
St. Louis	0	0	0	0	1	0	1	2	0	-	4	9	0
Minnesota	0	1	0	6	0	1	0	0	X	_	8	10	0
WP -Blyleven. L	P —Cox.												
Cox, Tunnell (4), D	ayley (7), \	Nor	rell	(8) a	nd I	Peña							
Blyleven, Berengu													
HR - Gaetti, Lau	dner. T -	2:4	2. F	-!	55,2	257.							
GAME 3 Tu	esday, Oct	obe	r 20	at S	St. L	ouis.	889			13	000	100	MERCO

0 1 0 0 0 0 0 0 0 0 —

Saturday, October 17 at Minnesota

Minnesota	0	0	0	0	0	1	0	0	0	-	1	5	- 1
St. Louis	0	0	0	0	0	0	3	0	X	_	3	9	1
WP -Tudor. LP -E	erengue	er.	Save	-1	Nor	rell.							
Straker, Berenguer (7), Scha	tzec	ler (7) ar	nd L	aud	ner.						
Tudor, Worrell (8) and	Peña.												
T - 2.45 A - 55 3	47												



GAME 5 Thursday	, Oc	tob	er 2	22 at	St.	Loui	S	85	40		452		
Minnesota	0	0	0	0	0	0	0	2	0	_	2	6	- 1
St. Louis	0	0	0	0	0	3	1	0	X	-	4	10	1
WP Cox. LP Blyleve	n.	Sav	e —	-Wor	rell.								
Blyleven, Atherton (7), Re	eard	lon	(7)	and I	au	dner.							
Cox, Dayley (8), Worrell (8)	3) a	nd I	Peña	a, La	ke (9).							
T — 3:21. A — 55,347.													

GAME 6 Sat	urday, Oct	ober 2	4 at	Mir	nes	ota						
St. Louis	1	1 0	2	1	0	0	0	0	9	5	11	2
Minnesota	2	0 0	0	4	4	0	1	X		11	15	0
WP -Schatzeder.	LP -Tudo	r.										
Tudor, Horton (5), F												
Straker, Schatzeder							ınd	La	udner.			
HR — Herr, Baylor,	Hrbek. T -	-3:22	. A-		55,2	93.						

GAME / Su	nday, Ucto	bbel	725	at M	ınn	esot	a						
St. Louis	0	2	0	0	0	0	0	0	0	-3	2	6	1
Minnesota	0	1	0	0	1	1	0	1	X	-	4	10	0
WP -Viola. LP -	-Cox. Sav	e –	-Re	ardo	n.								
Magrane, Cox (5),	Worrell (6	an	d La	ke.									
Viola, Reardon (9)	and Laud	ner.											

DID YOU Know?

T — 3:04. A — 55,376.

...that in 1991, the Twins became the first team in major league history to go from last place the previous season to World Champions the next.

GAME 1

St. Louis



1991 AMERICAN LEAGUE CHAMPIONSHIP SERIES TWINS VS. TORONTO BLUE JAYS

BLUE JAYS:	AVG	G AB	R	Н	2B 3	B HR	RBI	BB	SO	SB
Alomar, 2b	.474	5 19	3	9	0	0 0	4	2	3	2
White, cf	.364	5 22	5	8	1	0 0	0	2	3	3
Gruber, 3b	.286	5 21	1	6	· · · · · · · · · · · · · · · · · · ·	0 0	4	2 0	4	1
Borders, c	.263	5 19	0	6 5		0 0		0	0	0
Carter, rf-dh	.263	5 19		5		0 1	······	1	5	
		2 0								1
Wilson, pr-If	.250	3 8 5 19		2				1	3	<u>i</u>
Olerud, 1b	.158	5 19 5 16		3		0 0	3	3	<u>l</u>	0
Lee, ss	.125		3	2		0 0	0		5	0
Mulliniks, dh-ph	.125	5 8	1	1		0 0	0	3	0	0
Maldonado, If-rf	.100	5 20	1	2		0 0	1	1	6	0
Ducey, pr-rf	.000	1 1	0	0		0 0	0	0	0	0
Tabler, ph-dh	.000	2 1	0	0	0	0 0	0	1	0	0
Gonzales, pr-ss		2 0	0	0	0	0 0	0	0	0	0
Totals	.249	5 173	19	43	6	0 1	18	15	30	7
Pitchers:	W	L ERA	G G	S CG	SHO S	V IP	н	R ER	ВВ	SO
Henke		0 0.00		0 0		0 2.2	0	0 0	1	5
Acker	0	0 0.00		0 0			1		0	1
		0 0.00				0 0.2		0 0		
Wells	0	0 2.35	4	0 0 1 0		0 7.2 0 6.0	6	2 2	<u></u>	9
Key	0	0 3.00	1				5	22	1	1
Guzmán	1	0 3.18	1	1 0		0 5.2	4	2 2	4	2
Timlin	0	1 3.18		0 0		0 5.2	5	4 2	2	5
Ward	0	1 6.23	2	0 0	0	1 4.1	4	3 3	1	6
Candiotti	0	1 8.22	2	0 0 2 0	0	0 7.2	17	9 7	2	5
MacDonald	Ö	0 9.00	1	0 0		0 1.0	i	1 1	1	Ů
Stottlemyre	0	1 9.82		1 0		0 3.2	7	4 4	······································	0
Totals	30. 150.05180	4 4.60		5 0		1 45.0	50	27 23	15	37
Iotais		4 4.00				1 45.0	30	23	13	31
TWINS:	AVG	G AB	R	Н	2B 3	B HR	RBI	BB	SO	SB
Puckett, cf	.429	5 21	4	9	1	0 2	6	1	4	0
Knoblauch, 2b	.350	5 20	5	7	2	0 0	3	3	3	2
Mack, rf	.333	5 18	4	6	1	1 0	3	2	4	2 2
Pagliarulo, 3b-ph	.333	5 15	Δ	5	1	0 1	3	0	2	0
Davis, dh	.294	5 17		5		0 0		5	8	ĭ
	.278	5 18		<u>5</u>		0 0		0	2	0
Harper, c										3
Gladden, If	.261	5 23 5 17	4	6		0 0	5	<u>ļ</u>	3	
Gagne, ss	.235	5 1/		4		0 0	<u>.</u>		5	0
Hrbek, 1b	.143	5 21	0	3		0 0	3	1	3	0
Leius, 3b	.000	3 4	0	0		0 0	0	1	1	0
Larkin, ph	.000	3 3	0	0		0 0	0	0	1	0
Ortiz, c	.000	3 3	0	0	0	0 0	0	0	0	0
Sorrento, ph	.000	1 1	0	0		0 0	0	0	1	0
Newman, 3b-ss		2 0	0	Ö	0	0 0	0	0	Ô	0
Brown, pr		1 0	i	0	0	0 0	0	0	0	0
Totals	.276	5 181	27	50		1 3	25	15	37	8
Pitchers:	W	L ERA	G G	s cg	SHO S	V IP	н	R ER	BB	SO
West	1	0 0.00		0 0		0 5.2	1	0 0	4	4
							1			
Willis	0	0 0.00	3	0 0 0 0		0 5.1 3 3.1	2	0 0	0	3
Aguilera	0	0 0.00	3	U U	0		1		0	3
Guthrie	1	0 0.00		0 0		0 2.2	0	0 0	0	0
Bedrosian	0	0 0.00	2	0 0 2 0		0 1.1	3	2 0	2	2
Morris	2	0 4.05	2	2 0	0	0 13.1	17	6 6	1	7
Erickson	0	0 4.50	1	1 0	0	0 4.0	3	2 2	5	2
	0	1 7.84	2	2 0		0 10.1	16	9 9	3	9
Tapani Totals	4	1 3.33		5 0		3 46.0		19 17	15	30

	TWINS POSTSEASON CLINCHING DATES											
YEAR	GAME	DATE	DETAILS									
1965	157	September 26	Twins defeated Washington 2-1 at Washington									
1969	153	September 22	Twins defeated Kansas City 4-3 at Kansas City									
1970	154	September 22	Twins defeated Oakland 5-3 at Oakland									
1987	157	September 28	Twins defeated Texas 5-3 at Texas									
1991	155	September 29	Twins lost 2-1 at Toronto while Chicago lost 2-1 to Seattle									
2002	150	September 15	Twins won 5-0 at Cleveland while Chicago lost 8-4 to New York									
2003	157	September 23	Twins won 4-1 vs. Cleveland while Chicago and Kansas City lost									
2004	150	September 20	Twins defeated Chicago 8-2 at Chicago									
2006	156	September 25	Twins defeated Kansas City 3-2 to clinch a playoff spot, eventually Division title on 10/1									
2009	163	October 6	Twins defeated Detroit 6-5 in 12 innings in Central Division Tiebreaker game									
2010	151	September 21	Twins defeated Cleveland 6-4, 91st win of season, Gardenhire's 800th career wir									
2017	158	September 27	Twins lost to Cleveland 2-4 while White Sox defeated Angels 6-4									

1991 ALCS (CONTINUED)

Tuesday, October 8 at Minnesota GAME 1 0 0 0 1 0 3 0 0 0 — 4 9 2 2 2 1 0 0 0 0 0 x — 5 11 0 Toronto Minnesota

WP —Morris. LP —Candiotti. Save —Aguilera. Candiotti, Wells (3), Timlin (6) and Borders. Morris, Willis (6), Aguilera (8) and Harper, Ortiz (8). T — 3:17. A — 54,766.

 GAME 2
 Wednesday, October 9 at Minnesota

 Toronto
 1
 0
 2
 0
 0
 2
 0
 0
 0
 0
 0
 —

 Minnesota
 0
 0
 1
 0
 0
 1
 0
 0
 0
 0
 —
 2 5 1 WP —Guzmán. LP —Tapani. Save —Ward.

Guzmán, Henke (6), Ward (8) and Borders. Tapani, Bedrosian (7), Guthrie (7) and Harper. T - 3:02. A - 54,816.

 GAME 3
 Friday, October 11 at Toronto

 Minnesota
 0
 0
 0
 1
 1
 0
 0
 1
 3
 7

 Toronto
 2
 0
 0
 0
 0
 0
 0
 0
 0
 0
 2
 5

 WP — Guthrie LP — Timilia (7)
 Wew — Aguillera (10)
 And Octive Harner (10)
 And Octive Harner (10)
 And Octive Harner (10)
 And Octive Harner (10)

Erickson, West (5), Willis (7), Guthrie (9), Aguilera (10) and Ortiz, Harper (10).

Key, Wells (7), Henke (8), Timlin (10) and Borders. HR — Carter, Pagliarulo. T — 3:36. A — 51,454.

Saturday, October 12 at Toronto

GAME 4 Minnesota 0 0 0 4 0 2 1 1 1 — 9 13 0 1 0 0 0 1 0 0 1 — 3 11 Toronto

WP —Morris. LP —Stottlemyre. Morris, Bedrosian (9) and Harper.

Stottlemyre, Wells (4), Acker (6), Timlin (7), MacDonald (9) and Borders.

HR — Puckett. T — 3:15. A — 51,526.

GAME 5 Minnesota

 Sunday, October 13 at Toronto

 1
 1
 0
 0
 0
 3
 0
 3
 0
 —
 8
 14

 0
 0
 0
 0
 0
 0
 0
 0
 —
 5
 9
 Toronto

WP —West. LP —Ward. Save —Aguilera.

Tapani, West (5), Willis (8), Aguilera (9) and Harper, Ortiz (9). Candiotti, Timlin (6), Ward (6), Wells (8) and Borders.

HR — Puckett. T — 3:29. A — 51,425.



BRAVES:	AVG	G AB	R	Н	2B	3B	HR	RBI	BB	SO	SI
emke, 2b	.417	6 24	4	10	1	3	0	4	2	4	030
Belliard, ss	.375	6 24 7 16		6 11	1	Ō		4	1	4 2	
Pendleton, 3b	.367	7 16 7 30	0 6	- 11	3	0	0 2	3	3	1	
Gant, cf	.267	7 30	3	8	0	1		4	2	3	
ustice, rf	.259	7 27	5	7	0	0	0 2	6	5	5	
Freadway, 2b-ph	.250	3 4	1	1	0	0	0	0	1	2	
Smith, dh-lf	.231	7 26	5	6	0	0		- 3	3	4	
Olson, c	.222	7 26 7 27	3	6 6	2	0	3 0	1	3 5 0	4	
Hunter, If-1b	.190	7 21	2	4	1	0 0 0	1	3	0	2	
Blauser, ss-ph	.167	5 6	0	1	0	0	0	0	1	- 1	
Bream, 1b	.125	5 6 7 24	0	3	2	0	0	0	3	4	
Avery, p	.000		0	0	0	0	0	0	0	2	
Gregg, ph	.000				0					2	
Glavine, p	.000	4 3 2 2	0 0	0	0	0	0	0 0	0	2 0	
Mitchell, If-pr	.000	3 2	0	0 0 0	0	0	0	0	0	1	
Smoltz, p	.000		0		0	0	0	0	0	1	
Cabrera, ph-c	.000	3 1	0	0	0	0	0	0	0	0	
Clancy, p	.000	2 2 3 1 3 1	0	0 0 0	0	0	0	0	0	1	
eibrandt, p		2 0		0	0	0	0		0	0	
Mercker, p		2 0	0 0	0	0	0	0	0	0	0	
Peña, p		3 0	0	0	0	0	0	0	0	0	
t. Claire, p		1 0	0	0	0	. 0	0	0	0	0	
Stanton, p		5 0	0	0	0	0	0	0	0	0	
Villard, ph	.000	1 0	0	0	0	0	0	1	0		
Vohlers, p		3 0	0	0	0	0	0	0	0	0	
otals	.253	7 249	29	63	10	4	8	29	26	39	341
Pitchers:	w	L ERA	G 6	s co	SHO	SV	IP	н	R ER	BB	SI
tanton	300 V 1	0 0.00	5	0 0	0	0	7.1	5	0 0	2	
Vohlers	0	0 0.00		0 0	0	0	1.2	2	0 0	2	
Mercker	0	0 0.00			0	0	1.0				
Smoltz	0	0 1.26	2	0 0 2	0	0	14.1	0 13	0 0 2	0	1
Glavine	1	1 2.70	3 2 2 2	0 0 2 0 2 1	0	0	13.1	8	6 4		1
naville Peña	0	1 3.38	3		0	0	5.1	6	2 2	3	
lvery	0	0 3.46	2	0 0 2 0	0	0	13.0	10	6 5	1	
Clancy		0 4.15	3 2 3	0 0	0	o	4.1	3	2 2	1	
St. Claire		0 9.00		0 0	0	0	1.0	1	1 1	4	
eibrandt	0	2 11.25	2	1 0	0	0	4.0	8	5 5	0	
iotals	3	4 2.89	7	7 1	0	0	65.1		24 21	21	4

1991 WORLD SERIES (CONTINUED)

TWINS:	AVG	G	AB	R	Н	2B	3B	HR	RBI	BB	SO	SI
arkin ph	.500	4	4	0	2	0	0	0	1	0	0	(
lewman ph-3b-2b-pr	.500	4	2 21			0	1	0	1	0	0	(
larper c-ph	.381	7	21	0 2	1 8	2	0	0	1	2	2	(
eius 3b-ph-ss	.357	7	14	2	5	0	0	1	2	1	2	(
noblauch 2b	.308	7	26	3	8	1	0	0	2	4	2	/
agliarulo ph-3b	.273	6	11	1	3	0	0	1	2	1	2	(
uckett cf	.250	7	24	4	6	0	1	2	4	5	7	
lush ph-rf	.250	3	4	0	1	0	0	0	0	0	1	
ladden If	.233	3 7	30	5	7	2	2	0	0	0 3	4	
avis dh-ph-rf	.233 .222	6	18	4	4	0	0	2	4		3	
rtiz c	.200	6 3	5	0	1	0	0 0	2 0	1	2 0	1	
agne ss	.167	7	24	1	4	1	0	1	3	0	7	(
lack rf	.130	6	23	0	3	i i	0	0	1	0	7	
rbek 1b	.115	7	26	2	3	1	0	1	2	2	6	
rown pr-rf-cf	.000	3	2	0	0	0	0	0	0	0	0	
lorris p	.000	3	2	0	0	0	0	0	0	0	1	
orrento ph-1b	.000	3	2	Ö	Ö	0	Ö	0	0	1	2	
guilera p-ph	.000	4	1	0	0	0	0	0	0	0	0	
rickson p	.000	2	1	Ö	0	0	0	0	0	0	1	
apani p	.000	2	1	0	0	0	0	0	0	0	0	
edrosian p		3	0	0	0	0	0	0	0	0	0	
uthrie p		4	0	0	0	0	0	0	0	0	0	
each p		2	0			0	0		0		0	
lest p		2	0	0	0	0	0	0	0	0 0	0	
lillis p		Δ	0	0	0	0	0	0	0	0	0	
otals	.232	7	241	24	56	8	4	8	24	21	48	500
				miles.				100				
itchers:	W	1	ERA	G G		SHO	SV	IP .	H	R ER		S
orris	2	0	1.17		3 1	1	0	23.0	18	3 3	9	1
guilera	1	1	1.80		0 0	0	2	5.0	6	1 1	1	
uthrie	0		2.25	4	0 0	0	0	4.0	3	1 1	4	
each	0		3.86	2	0 0	0	0	2.1	2	1 1	0 2	
apani	1	1	4.50	2	2 0	0	0	12.0	13	6 6	2	
rickson	0	0	5.06	2	2 0	0	0	10.2	10	7 6	4	
/illis	0	0	5.14	4	0 0	0	0	7.0	6	4 4	2	
edrosian	0	0	5.40		0 0	0	0	3.1	6 3	4 4 2 2	2 0	
/est	0	0	INF	2	0 0		0	0.0	2	4 4	4	
otals	4		3.74		7 1	5000010	2	67.1		29 28	26	3

GAME 1 Sati	irday, Oc	tober 1	9 at Mi	nnes	ota						
Atlanta	0	0 0	0 0	1	0	1	0	-	2	6	5
Minnesota	0	0 1	0 3	-1	0	0	X	_	5	9	
WP Morris. LP	-Leibrand	t. Sav	e —Ag	uilera	a.						
Leibrandt, Clancy (5), Wohler	s (7), S	tanton	(8) a	nd 0	Iso	n.				
Morris, Guthrie (8),	Aguilera	(8) and	Harper	238							

Sunday, October 20 at Minnesota GAME 2 Atlanta Minnesota WP - Tapani. LP - Glavine. Save - Aguilera.

Glavine and Olson. Tapani, Aguilera (9) and Harper. HR — Davis, Leius. T — 2:37. A — 55,145.

HR — Gagne, Hrbek. T — 3:00. A — 55,108.

GAME 3 Minnesota WP —Clancy. LP —Aguilera.

Erickson, West (5), Leach (5), Bedrosian (6), Willis (8), Guthrie (10), Aguilera (12) and Ortiz, Harper (8).

Avery, Peña (8), Stanton (10), Wohlers (12), Mercker (12), Clancy (12) and

HR — Justice, Smith, Puckett, Davis. T — 4:04. A — 50,878.

GAME 4 Minnesota Wednesday, October 23 at Atlanta
0 1 0 0 0 0

0 0 1 0 0 0 1 0 1 -Atlanta WP -Stanton. LP -Guthrie.

Morris, Willis (7), Guthrie (8), Bedrosian (9) and Harper. Smoltz, Wohlers (8), Stanton (8) and Olson.

HR — Pendleton, Pagliarulo. T — 2:57. A — 50,878.

Thursday, October 24 at Atlanta 0 0 0 0 0 3 Minnesota 0 1 0 0 0 4 1 0 6 3 x -

WP -Glavine. LP -Tapani.

Tapani, Leach (5), West (7), Bedrosian (7), Willis (8) and Harper, Ortiz (8). Glavine, Mercker (6), Clancy (7), St. Claire (9) and Olson, Cabrera (9). HR — Justice, Smith, Hunter. T — 2:59. A — 50,878.

 Saturday, October 26 at Minnesota

 0
 0
 0
 0
 2
 0
 1
 0
 0
 0
 0
 0
 0
 0
 0
 0
 0
 0
 0
 0
 0
 0
 0
 0
 1
 —
 3
 GAME 6 Atlanta Minnesota WP -Aguilera. LP -Leibrandt.

Avery, Stanton (7), Peña (9), Leibrandt (11) and Olson. Erickson, Guthrie (7), Willis (7), Aguilera (10) and Ortiz, Harper (7). HR — Pendleton, Puckett. T — 3:36. A — 55,155.

GAME 7
 Sunday, October 27 at Minnesota

 0
 0
 0
 0
 0
 0
 0
 0
 0
 0
 0
 0
 0
 0
 0
 0
 0
 0
 0
 0
 0
 0
 0
 0
 0
 0
 0
 0
 0
 0
 0
 0
 0
 0
 0
 0
 0
 0
 0
 0
 0
 0
 0
 0
 0
 0
 0
 0
 0
 0
 0
 0
 0
 0
 0
 0
 0
 0
 0
 0
 0
 0
 0
 0
 0
 0
 0
 0
 0
 0
 0
 0
 0
 0
 0
 0
 0
 0
 0
 0
 0
 0
 0
 0
 0
 0
 0
 0
 0
 0
 0
 0
 0
 0
 0
 0
 0
 0
 0
 0
 0
 0
 0</td Atlanta Minnesota WP -- Morris. LP -- Peña. Smoltz, Stanton (8), Peña (9) and Olson.

Morris and Harper. T - 3:23. A - 55,118.





2002 AMERICAN LEAGUE DIVISION SERIES TWINS VS. DAKLAND ATHLETICS

ATHLETICS:	AVG	G	AB	R	Н	2B	3B	HR	RBI	BB	SO	SE
Byrnes	.000	2	1	0	0	0	0	0	0	0	11	(
Chavez	.381	5	21	3	8	0	0	1	5	2	1	(
Durham	.333	5	21	7	7	3	0	2	2	2	4	-
Dye	.400	5	20	3	8	2	. 0	1	1	1	5	(
Ellis	.368	5	19	1	7	2	0	1	4	1	2	200
Hatteberg	.500	5	14	5	7	2	0	1	3	3	0	(
Hernandez	.059	5	17	0	1	0	0	0	0	0	4	
lustice	.238 .167	5	21	2	5	1	1	0	4	0	4	100
_ong	.167	5	18	1	3	0	0	1	1	1	2	
Mabry	.000	2	2	0	0	0	0	0	0	0	1	10.0
Nyers	.000	2	1	0	0	0	0	0	0	0	1	
Piatt	.333	3	3	0	1	1	0	0	0	0	1	
Saenz	.000	1	0	0	0	0	0	0	0	1	0	
lejada 💮 💮	.143	5	21	3	3	1	0	1	4	1	7	
Velarde	.600	4	5	1	3	1	0	0	1	0	1	3317
lotals	.288	5	184	26	53	13	1	8	25	12	34	
Pitchers:	W	L	ERA	G	GS C	G SHO	SV	IP	H	R E	R BB	SI
Bowie	0	0	0.00	1	0	0 0	0	1.1	0	0	0 0	
Bradford	0	0	0.00	2		0 0	0	3.0	1	0	0 0	
Hudson	0	1	6.23	2	2	0 0	0	8.2	13	11	6 4	
loch	0	0	9.00	3		0 0	1	3.0	5	3	3 2	
idle	0	0	9.00	1	0	0 0	0	1.0	2	1	1 0	
illy	0	1	13.50	2	0	0 0	0	4.0	10	6	6 1	
Vecir	0	0	0.00	1		0 0	0	1.0	0	0	0 0	
N ulder	1	1	2.08	2	2	0 0	0	13.0	14	3	3 3	1
Rincón	0	0	0.00	2	0	0 0	0	3.0	2	0	0 0	5.0
Zito	1	0	4.50	1	1	0 0	0	6.0	5	3	3 4	100
Totals	2	3	4.09	5	5	0 0	2361-	44.0	52	27 2	2 14	42

AVG	G	AB	R	Н	2B	3B	HR	RBI	BB	SO	SB
.385	5	13	1	5	1.	0	0	1	3	3	0
.286		21	5	6	2	0	1	2	2	4	2
.500	3	6	0	3	1	0	0	1	0	1	0
.300	5	20	4	6	4	0	0	2	1	4	0
.250	- 5	20	3	5	3	0	0	1	1	8	0
.000	3	4	0	0	0	0	0	0	0	1	0
.143	- 5	21	3	3	0	1	1	5	2	6	0
.444	3	9	1	4	0	0	0	1	0	3	0
.250	5	20	3	5	0	0	2	4	1	1	0
1.000	4	2	1	2	1	0	0	0	1	0	0
.231	4	13	0	3	2	0	0	2	0	5	0
.438	5	16	4	7	0	1	1	4	2	2	0
.000	1	2	0	0	0	0	0	0	0	2	0
.250	4	12	2	3	1	0	0	0	1	2	0
.291	5	179	27	52	15	2	5	23	14	42	2
W	L	ERA	G (as ca	SHO	SV	IP	Н	R ER	BB	SO
0	0 :	20.25	1	0 0	0	0	1.1	4	3 3	2	0
0	0	13.50	2	0 0	0	1	2.0	5	3 3	1	1
0	0	0.00	3	0 0	0	0	2.1	0	0 0	0	5
0	0	0.00	1	0 0	0	0	0.2	1	0 0	0	0
0	0	0.00	2	0 0	0	0	4.0	2	0 0	0	5
0	- 1	14.73	1	1 0	0	0	3.2	9	6 6	2	1
1	0	2.57	1	1 0	0	0	7.0	6	2 2	1	3
2	0	1.54	2	2 0	0	0	11.2	14	6 2	1	7
0	1	7.20	1	1 0	0	0	5.0	6	4 4	2	8
0	0	0.00	3	0 0	0	0	3.1	3	0 0	1	2
0	0	6.00	2	0 0	0	0	3.0	3	2 2	2	2
	385 286 500 300 250 000 143 444 250 1,000 231 438 000 255 291 W 0 0 0 0 1 1 2 0 0 0 0 0 0 0 0 0 0 0 0 0	385 5 286 5 500 3 300 5 250 5 000 3 143 5 250 5 1000 4 231 4 438 5 000 1 250 4 291 5 W L 0	385 5 13 286 5 21 500 3 6 300 5 20 250 5 20 000 3 4 143 5 21 444 3 5 21 144 3 5 20 1000 4 2 231 4 13 438 5 16 000 1 2 255 4 12 291 5 179 W L ERA 0 0 20.25 0 0 13.50 0 0 0.00 0 0 0.00 0 0 0.00 0 1 14/73 1 0 2.57 2 0 1.54 0 0 1 7.20 0 0 0.00	385 5 13 1 286 5 21 5 500 3 6 0 3300 5 20 4 250 5 20 3 000 3 4 0 1143 5 21 3 444 3 5 21 3 1,000 4 2 1 251 4 13 0 438 5 16 4 000 1 2 0 255 4 12 2 291 5 179 27 W L ERA G 1 0 0 2,025 1 0 0 13,50 2 0 0 0,00 3 0 0 0,00 1 0 0 0,00 1 0 0 0,00 2 0 1 14,73 1 1 0 2,57 1 2 0 1,54 2 0 0 1,54 2 0 0 0,00 3	385 5 13 1 5 5 6 286 5 21 5 6 6 3 3 3 6 0 3 3 6 0 3 3 5 5 0 3 5 5 0 3 5 5 0 3 5 5 0 5 20 3 5 5 0 5 20 3 5 5 0 5 20 3 5 5 0 5 20 3 5 5 0 5 20 3 5 5 0 5 20 3 5 5 0 5 20 3 5 5 0 5 20 3 5 5 0 5 20 3 5 5 0 5 20 3 5 5 0 5 20 3 5 5 0 5 20 3 5 5 0 5 20 3 5 5 0 5 20 3 5 5 0 5 20 3 5 5 0 5 20 3 5 5 0 5 20 3 5 5 0 5 20 5 20 5 5 20	385 5 13 1 5 1 286 5 21 5 6 2 5500 3 6 0 3 1 300 5 20 4 6 4 250 5 20 3 5 3 000 3 4 0 0 0 143 5 21 3 3 0 0 00 3 4 0 0 0 144 3 5 21 3 3 0 00 255 5 20 3 5 0 1000 4 2 1 2 1 2 1 231 4 13 0 3 2 438 5 16 4 7 0 000 1 2 0 0 0 0 255 4 12 2 3 1 291 5 179 27 52 15 W L ERA G SS CG SHO 0 0 20,25 1 0 0 0 0 0 13,50 2 0 0 0 0 0 13,50 2 0 0 0 0 0 0 0,00 3 0 0 0 0 0 0,00 2 0 0 0 0 0 0 0,00 3 0 0 0 0 1 14,3 1 1 0 0 0 0 2,57 1 1 0 0 0 1 1,720 1 1 0 0 0 0 2,57 1 1 0 0 0 1 7,20 1 1 0 0 0 0 2,57 1 1 0 0	385 5 13 1 5 1 0 286 5 21 5 6 2 0 500 3 6 0 3 1 0 286 5 20 4 6 4 0 250 5 20 3 5 3 0 000 3 4 0 0 0 0 0 143 5 21 3 3 0 0 1 1444 3 5 21 3 3 0 0 1 250 5 20 3 5 0 0 000 3 4 0 0 0 0 0 250 5 20 3 5 0 0 1000 4 2 1 2 1 0 0 251 4 3 3 2 0 438 5 16 4 7 0 1 000 1 2 0 0 0 0 0 251 4 12 2 3 1 0 251 4 10 0 0 0 0 255 4 12 2 3 1 0 251 5 179 27 52 15 2 W L ERA 6 6 S C6 SH0 SV 0 0 20,25 1 0 0 0 0 0 250 0 13,50 2 0 0 0 0 1 0 0 13,50 2 0 0 0 0 0 0 0 0,000 3 0 0 0 0 0 1 143 1 1 0 0 0 0 0 0,000 2 0 0 0 0 0 0 0 0,000 2 0 0 0 0 0 0 0 0,000 2 0 0 0 0 0 1 143 1 1 0 0 0 0 0 1 143 1 1 0 0 0 0 0 0 0,000 2 0 0 0 0 0 0 1 143 1 1 0 0 0 0 0 0 0,000 2 0 0 0 0 0 0 0 0,000 2 0 0 0 0 0 0 1 143 1 1 0 0 0 0 0 0 0,000 2 0 0 0 0 0 0 1 143 1 1 0 0 0 0 0 0 0,000 2 0 0 0 0 0 0 1 143 1 1 0 0 0 0 0 0 0,000 2 0 0 0 0 0 0 1 143 1 1 0 0 0 0 0 0 0,000 2 0 0 0 0 0 0 0 0,000 2 0 0 0 0 0 0 0 0,000 2 0 0 0 0 0 0 1 143 1 1 0 0 0 0 0 0 0,000 2 0 0 0 0 0 0 0 0,000 2 0 0 0 0 0 0 1 143 1 1 0 0 0 0 0 0 0,000 2 0 0 0 0 0 0 1 143 1 1 0 0 0 0 0 0 0,000 2 0 0 0 0 0 0 0 0,000 2 0 0 0 0 0 0 1 143 1 1 0 0 0 0 0 0 0,000 2 0 0 0 0 0 0 1 143 1 1 0 0 0 0 0 0 0,000 3 0 0 0 0 0	385 5 13 1 5 1 0 0 286 5 21 5 6 2 0 1 500 3 6 0 3 1 0 0 300 5 20 4 6 4 0 0 000 3 4 0 0 0 0 0 143 5 21 3 3 0 1 1 144 3 5 21 3 3 0 1 1 250 5 20 3 5 3 0 0 143 5 21 3 3 0 1 1 250 5 20 3 5 0 0 0 251 5 20 3 5 0 0 0 252 5 5 20 3 5 0 0 0 253 5 0 0 0 2 1000 4 2 1 2 1 0 0 0 231 4 13 0 3 2 0 0 231 4 13 0 3 2 0 0 231 4 13 0 3 2 0 0 231 4 13 0 0 0 0 0 0 0 255 4 12 2 3 1 0 0 0 255 4 12 2 3 1 0 0 0 255 4 12 2 3 1 0 0 0 255 4 12 2 3 1 0 0 0 256 4 12 2 3 1 0 0 0 257 5 179 27 52 15 2 5 W L ERA G GS CG SHO SV IP 0 0 0 20.25 1 0 0 0 0 1 1.0 0 0 13.50 2 0 0 0 0 1 2.0 0 0 13.50 2 0 0 0 0 0 1.1 0 0 0 0.00 3 0 0 0 0 0 2.1 0 0 0 0.00 3 0 0 0 0 0 0.2 1 1 0 0 0 0.2 1 1 1 0 0 0 0.2 1 1 1 0 0 0 0.2 1 1 1 0 0 0 0.2 1 1 1 0 0 0 0.3 1 1 0 0 0 0.2 1 1 1 0 0 0 0 0.3 1 1 0 2.57 1 1 0 0 0 0 7.0 2 0 154 2 2 0 0 0 0 11.2 0 1 7.20 1 1 0 0 0 0 7.0	385 5 13 1 5 1 0 0 1 1 286 5 21 5 6 2 0 1 2 5500 3 6 0 3 1 0 0 1 300 5 20 4 6 4 0 0 0 2 250 5 20 3 5 3 0 0 1 1 330 5 20 3 5 3 0 0 1 1 33 5 21 3 3 0 1 1 1 5 444 3 5 21 3 3 0 0 1 1 5 250 5 20 3 5 0 0 0 1 143 5 21 3 3 0 0 1 1 5 250 5 20 3 5 0 0 0 0 0 0 1 43 5 21 3 3 0 0 1 1 1 5 250 5 20 3 5 0 0 0 2 4 1 000 4 2 1 2 1 0 0 0 0 0 0 231 4 13 0 3 2 0 0 0 0 0 0 231 4 13 0 3 2 0 0 0 0 231 4 13 0 3 2 0 0 0 0 231 4 13 0 0 0 0 0 0 0 0 250 4 12 2 3 1 0 0 0 0 0 250 4 12 2 3 1 0 0 0 0 0 0 0 250 4 12 2 3 1 0 0 0 0 0 0 0 250 4 12 2 3 1 0 0 0 0 0 0 0 0 250 4 12 2 3 1 0 0 0 0 0 0 0 0 250 4 12 2 3 1 0 0 0 0 0 0 0 0 250 4 12 2 3 1 0 0 0 0 0 0 0 0 250 4 12 2 3 1 0 0 0 0 0 0 0 0 250 4 12 2 3 1 0 0 0 0 0 0 0 0 0 250 4 12 2 3 1 0 0 0 0 0 0 0 0 250 4 12 2 3 1 0 0 0 0 0 0 0 0 0 250 4 12 2 3 1 0 0 0 0 0 0 0 0 0 250 4 12 2 3 1 0 0 0 0 0 0 0 0 0 250 4 12 2 3 1 0 0 0 0 0 0 0 0 0 250 4 12 2 3 1 0 0 0 0 0 0 0 0 0 250 4 12 2 3 1 0 0 0 0 0 0 0 0 0 250 4 12 2 3 1 0 0 0 0 0 0 0 0 0 250 4 12 2 3 1 0 0 0 0 0 0 0 0 0 0 250 4 12 2 3 1 0 0 0 0 0 0 1 1 4 4 0 0 0 0 0 0 0 0 0	385 5 13 1 5 1 0 0 1 3 286 5 21 5 6 2 0 1 2 2 500 3 6 0 3 1 0 0 1 0 300 5 20 4 6 4 0 0 2 1 250 5 20 3 5 3 0 0 1 1 000 3 4 0 0 0 0 0 0 0 0 250 5 20 3 5 3 0 0 1 1 000 3 4 0 0 0 0 0 0 0 0 250 5 20 3 5 0 0 2 1 250 5 20 3 5 0 0 2 4 1 143 5 21 3 3 0 1 1 5 5 2 244 4 3 9 1 4 0 0 0 0 0 2 4 1 1000 4 2 1 2 1 0 0 0 0 1 0 250 5 20 3 5 0 0 2 4 1 1000 4 2 1 2 1 0 0 0 0 1 231 4 13 0 3 2 0 0 2 4 1 231 4 13 0 3 2 0 0 2 0 2 24 1 2 1 2 1 0 0 0 0 1 250 5 5 20 3 5 0 0 2 2 4 1 250 5 20 3 5 0 0 2 2 4 1 250 5 20 3 5 0 0 2 2 4 1 250 5 20 3 5 0 0 2 2 4 1 250 5 20 3 5 0 0 2 2 4 1 250 5 20 3 5 0 0 2 2 4 1 250 5 20 3 5 0 0 2 2 4 1 250 6 2 1 0 0 0 0 0 0 0 0 0 0 0 0 0 0 0 0 0 0	385 5 13 1 5 1 0 0 1 3 3 3 286 5 21 5 6 2 0 1 2 2 4 500 3 6 0 3 1 0 0 1 0 1 300 5 20 4 6 4 0 0 0 2 1 4 250 5 20 3 5 3 0 0 1 1 8 000 3 4 0 0 0 0 0 0 0 0 1 1 8 143 5 21 3 3 0 1 1 5 5 2 6 144 3 9 1 4 0 0 0 0 0 0 0 1 0 3 250 5 20 3 5 5 0 0 2 4 1 1 5 2 6 144 3 9 1 4 0 0 0 0 0 0 1 0 3 250 5 20 3 5 0 0 2 4 1 1 1 5 2 6 144 3 7 0 0 0 0 0 0 1 0 3 250 5 20 3 5 0 0 2 4 1 1 1 1000 4 2 1 2 1 2 1 0 0 0 0 1 0 3 231 4 13 0 3 2 0 0 2 4 1 1 1 1000 4 2 1 2 1 2 1 0 0 0 0 0 1 0 0 231 4 3 3 0 2 2 0 0 2 0 0 2 0 5 438 5 16 4 7 0 1 1 1 4 2 2 2 2000 1 2 0 0 0 0 0 0 0 0 0 0 2 255 438 5 16 4 7 0 1 1 1 4 2 2 2 255 4 12 2 3 1 0 0 0 0 0 1 2 251 5 179 27 52 15 2 5 23 14 42 W L ERA G S CG SHO SV IP H R ER BB 0 0 0 20,25 1 0 0 0 0 1 2 0 5 3 3 1 0 0 0 13,50 2 0 0 0 1 2 0 5 3 3 1 0 0 0 0,000 3 0 0 0 0 0 2 1 0 0 0 0 0 0,000 2 0 0 0 0 0 0 0 0 0 0 1 14/3 1 1 0 0 0 0 1 2 0 0 0 0 0 0,000 2 0 0 0 0 0 0 0 0 0 0 0 0,000 2 0 0 0 0 0 0 0 0 0 0 1 14/3 1 1 0 0 0 0 1 2 0 0 0 0 1 14/3 1 1 0 0 0 0 32 9 6 6 2 1 1 0 2,57 1 1 0 0 0 0 7,0 6 2 2 1 2 0 1,54 2 2 0 0 0 0 112 14 6 2 1 0 1 7,20 1 1 0 0 0 0 5,0 6 4 4 2 0 0 1 7,20 1 1 0 0 0 0 5,0 6 4 4 2 0 0 1 7,20 1 1 0 0 0 0 5,0 6 4 4 2

2002 DIVISION SERIES (CONTINUED)

GAME 1 Minnesota WP -Radke. LP -Lilly. Save -Guardado.

0 0 0 —

Radke, Santana (6), Romero (7), Guardado (9) and Pierzynski. Hudson, Lilly (6), Lidle (7), Rincón (8), Mecir (9) and Hernandez. HR-Koskie, Mientkiewicz. T-3:44. A-34,853.

 Wednesday, October 2 at Oakland

 0
 0
 0
 0
 1
 0
 0
 0
 0
 0
 0
 0
 0
 0
 0
 0
 0
 0
 0
 0
 0
 0
 0
 0
 0
 0
 0
 0
 0
 0
 0
 0
 0
 0
 0
 0
 0
 0
 0
 0
 0
 0
 0
 0
 0
 0
 0
 0
 0
 0
 0
 0
 0
 0
 0
 0
 0
 0
 0
 0
 0
 0
 0
 0
 0
 0
 0
 0
 0
 0
 0
 0
 0
 0
 0
 0
 0
 0
 0
 0
 0
 0
 0
 0
 0
 0
 0
 0
 0
 0
 0
 0
 0
 0
 0
 0
 0
 0
 0
 0
 0
 0
 0
 <t **Oakland**

WP -Mulder, LP -Mays. Mays, Fiore (4), Lohse (6), Hawkins (9) and Pierzynski, Prince (6). Mulder, Bradford (7), Koch (9) and Hernandez.

HR-Chavez, Guzmán. T-3:04. A-31,953. Friday, October 4 at Minnesota

Oakland 0 0 0 0 2 0 0 1 0 1 2 0 0 0 0 Minnesota

WP -Zito, LP -Reed, Save -Koch, Zito, Rincón (7), Koch (9) and Hernandez.

Reed, Santana (6), Jackson (7), Romero (8), Hawkins (9) and Pierzynski.

HR-Durham, Hatteberg, Long, Dye. T-3:26. A-55,932.



WP -Milton. LP -Hudson. Hudson, Lilly (4), Bowie (7) and Hernandez, Myers (8). Milton, Lohse (8) and Pierzynski. HR-Tejada, Mientkiewicz. T-3:20. A-55,960.

GAME 5 Minnesota Sunday, October 6 at Oakland **0 1 1 0 0 0** 0 0 0 0 0 1 0 0 0 0 Oakland 0 0 3

WP -Radke, LP -Mulder, Radke, Romero (5), Hawkins (8), Guardado (9) and Pierzynski. Mulder, Bradford (6), Koch (6) and Hernandez, Myers (9). HR-Durham, Ellis, Pierzynski. T-3:23. A-32,146.





2002 AMERICAN LEAGUE CHAMPIONSHIP SERIES

TWINS VS. ANAHEIM ANGELS

ANGELS:	AVG	G	AB	R		H	2B	3B	HR	RBI	BE	3	SO	SB
Anderson	.250	5	20	3	6000	5	1	0	1	3	18815	1000	0	0
Eckstein	.286	5	21	1		6	0	0	0	2	()	2	0
Erstad	.286 .364	5	21 22	4		8	0	0	1	2	()	3	1
Figgins	1.000	3	1	2		1	0	0	0	0	()	0	0
Fullmer	.333	4	12	2		4	2	0	1	4	()	2	0
Gil	.000	1	2	0		0	0	0	0	0	()	1	0
Glaus	.316	5	19	4		6	0	1	1	2	1	2	5	0
Kennedy	.357	4	14	5		5	0	0	3	5	()	2	1
3. Molina	.214	5	14	0		3	0	1	0	2			2	0
l. Molina	.000	3	1	0		0	0	0	0	0	()	0	0
Ochoa	.000	4	4	2		0	0	0	0	0	()	3	0
Palmeiro	.000	2	2	0		0	0	0	0	0	()	1	0
Salmon	.214	5	14	0		3	0	0	0	0		3	1	0
Spiezio	.353	5	17	5		6	2	0	1	5		2	- 1	1
Vooten	.250	3	8	- 1		2	0	0	0	1)	3	0
otals	.287	5	171	29		49	5	2	8	26)	26	3
Pitchers:	W	L	ERA	G	GS	CG	SHO	SV	IP	H	R	ER	BB	SO
Appier	0	. 1	3.48	2	2	0	0	0	10.1	10	4	4	4	3
Oonnelly	0	0	8.10	3	0	0	0	0	3.1	3	3	3	0	- 5
ackey	1	0	0.00	1	1	0	0	0	7.0	3	0	0	0	7
Ortiz	1	0	5.06	1	1	0	0	0	5.1	10	3	3	1	3
Percival	0		0.00	3	0	0	0	2	3.1	0	0	0	0	3
Rodríguez	2		0.00	4	0	0	0	0	4.1	2	0	0	2	7
Schoeneweis	0		0.00	1	0	0	0	0	0.2	0	0	0	0	0
Washburn	0		1.29	1	1	0	0	0	7.0	6	1	1	0	7
Weber	0		3.38	3	0	0	0	0	2.2	3	1	1	0	3
Totals	4	-1-88	2.45	5	5	0	0	2	44.0	37	12	12	7	38

2002 ALCS (CONTINUED)

TWINS:	AVG	G	AB	R	H	2B	}	3B	HR	RBI	В	В	SO	SB
Cuddyer	.200	3	5	0	3 1	0)	0	0	0	Con.	1	- 1	0
Guzmán	.167	5	18	1	3	1		0	0	0		0	3	0
Hunter	.167	5	18	2	3	2)	0	0	0		1	3	0
Jones	.100	5	20	0	2	1		0	0	2		0	4	0
Kielty	.000	4	3	0	0	0)	0	0	- 1		1	2	0
Koskie	.278	5	18	3	5	2		0	0	2		2	8	0
Lamb	.000	2	0	0	0	0)	0	0	0		0	0	0
LeCroy	.333	1	3	0	1	0)	0	0	0		0	1	0
Mientkiewicz	.333 .278	5	18	1	5	1		0	0	2		1	2	0
Mohr	.417	5	12	3	5	1	(i))	0	0	0		0	4	1
Ortiz Ortiz	.313	- 5	16	0	5	1		0	0	2		0	5	0
Pierzynski	.250	5	16	1	4	0)	0	0	2		0	2	0
Prince	.000	1	1	0	0	0)	0	0	0		0	0	0
Rivas	.250	5	12	- 1	_ 3	0)	0	0	0		1	3	0
Totals	.231	5	160	12	37	9	8.6	0	0	- 11		7	38	1
Pitchers:	W	L	ERA	G	GS	CG SI	10		IP	H	R	ER	BB	SO
Guardado	0	0	0.00	1	0	0	0	1 1	1.0	0	0	0	1	2
Hawkins	0	0 :	20.25	4	0	0	0	0 1	1.1	4	3	3	1	1
Jackson	0	0 :	27.00	3	0	0	0	0 1	1.0	5	3	3	2	2
Lohse	0	0	0.00	1	0	0	0	0 1	1.0	0	0	0	0	1
Mays	1	0	2.03	2	2	0	0	0 13	3.1	12	4	3	0	3
Milton	0	0	1.50	1	1	0	0	0 6	6.0	5	1	1	2	4
Radke	0	1	2.70	1	1	0	0	0 6	5.2	- 5	2	2	- 1	4
Reed	0	1	10.13	1	1	0	0	0 5	5.1	8	6	6	0	0
Romero	0	1	22.50	4	0	0	0	0 2	2.0	4	5	5	2	3
Santana	0	1	10.80	4	0	0	0	0 3	3.1	4	4	4	0	4
Wells	Ö	0	9.00	2	0	0	0	0 1	1.0	2	1	1	0	2

GAME 1	Tuesday,	Oct	obe	r 8	at M	inne	esot	a
A I i		0	0	1	0	0	0	0

Anaheim	U	U	1	0	U	0	0	U	U	-	1	4	U
Minnesota	0	1	0	0	1	0	0	0	X	-	2	5	- 1
WP Mays.	LP Appier. S	Save	e —	Guar	da	do.							

Appier, Donnelly (6), Schoenweis (7), Weber (8) and B. Molina, J. Molina (8). Mays, Guardado (9) and Pierzynski.

T — 2:58. A — 55.562.

Wednesday, October 9 at Minnesota

Anaheim	1	3	0	0	0	2	0	0	0	477	6	10	0
Minnesota	0	0	0	0	0	3	0	0	0		3	11	1
WP —Ortiz. LP —Reed. Save —Percival.													

Ortiz, Donnelly (6), Rodríguez (7), Percival (8) and B. Molina. Reed, Santana (6), Romero (7), Hawkins (7), Jackson (9) and Pierzynski. HR — Erstad, Fullmer. T — 3:13. A — 55,990.

Friday, October 11 at Anaheim

Minnesota	0	0	0	0	0	0	1	0	0	-	1	6	0
Anaheim	0	1	0	0	0	0	0	1	Х	-	2	7	0
WP -Rodríguez.	IP-Rom	ero	. Sa	ve -	-Pe	erciv	al.						

Milton, Hawkins (7), Santana (7), Jackson (7), Romero (7) and Pierzynski. Washburn, Rodríguez (8), Percival (9) and B. Molina, J. Molina (8). HR — Anderson, Glaus. T — 3:13. A — 44,234.

GAME 4 Saturday, October 12 at Anaheim

Minnesota			U	U	U	U	U	U	U	U	-1	-	- 1	6	- 2
Anaheim			0	0	0	0	0	0	2	5	X	_	7	10	0
1100	10	-													

WP —Lackey. LP —Radke.

Radke, Santana (7), Hawkins (8), Romero (8), Jackson (8), Wells (8) and

Lackey, Rodríguez (8), Weber (9) and B. Molina. T — 2:49. A — 44,830.

GAME 5 Sunday, October 13 at Anaheim

Minnesota	1	1	0	0	0	0	3	0	0	_	5	9	0
Anaheim	0	0	1	0	2	0	10	0	X	_	13	18	0
MD Podríguez ID	Con	ton											

Mays, Santana (6), Hawkins (7), Romero (7), Wells (7), Lohse (8) and Pierzynski, Prince (8).

Appier, Donnelly (6), Rodríguez (7), Weber (8), Percival (9) and B. Molina, J. Molina (8).

HR — Kennedy (3), Spiezio. T — 3:30. A — 44,835.





2003 AMERICAN LEAGUE DIVISION SERIES

TWINS VS. NEW YORK YANKEES

YANKEES:	AVG	G AB	R	Н	2B	3B	HR	RBI	BB	SO	S
Boone	.200	4 15	3 1	3	1	0	0	0	0	3	878
Dellucci	.000	1 0	0	0	0	0	0	0	0		
Giambi	.250	4 16	1	4	0 2	0	0	0 2	2	0 5	
eter	.429	4 14		6	0	0	·············	·····	4	2	
lohnson	.077	4 13	2	1	1	0	0	2	3	2	
Matsui	.267	4 13 4 15		4	·····-‡·····	0	1	<u>4</u>		3	
							1				
Posada	.176	4 17		3		0	0	0	0	6	
Rivera	.333	4 12	2	4	0	0	0	0	<u>l</u>	0	
Sierra	.000	1 2	0	0	0	0	0	0	0	0	
Soriano	.368	4 19	2	7	1	0	0	4	0	6	360
Villiams	.400	4 15	3	6	2	0	0	3	2	2	
otals	.275	4 138	16	38	9	0	2	15	14	29	333
itchers:	W	L ERA	G G	s cg	SHO	SV	IP	и	R ER	BB	S
lemens		0 1.29	1	1 0	0	0	7.0	5	1 1	1	
eredia		0 0.00	····•	0 0	0	0	2.0	<u>1</u>	0 0	·······†···	
		1 3.86	···	1 0	0		7.0	7	0 0	3	
Mussina		^	1			0		/		3	
Velson	0	0		0 0	0	0	0.0	0	0 0	1	1
'ettitte		0 1.29	<u>I</u>	1 0	0	0	7.0	4		3	
Rivera		0.00	2	0 0	0	2	4.0	0	0 0	0	
Vells		0 1.17	1	1 0	0	0	7.2	8	1 1	0	
Vhite		0 0.00	1	0 0	0	0	1.1	1	0 0		100
otals	3	1 1.50	4	4 0	0	2	36.0	26	6 6	9	3
WINS:	AVG	G AB	R	Н	2B	3B	HR	RBI	BB	SO	S
uddver	.250	1 4	0		0	0	0		0	3	
ord	.000	···†··································	0		0	0	0	0	0		
Gómez	.000	1 0	0	1 0 0	0	0	0	0	0	1	
	.154	4 13			0	0	0		1	2	
Guzmán	154		<u>†</u>	2				0	<u>1</u>		
locking	.000	1 0 14	0	<u>0</u>	0	0	0	0	0	0	
lunter	.429		3		0		1	2	2	2	
ones	.125	4 16	0	2	0	0	0	0	0	5	
loskie	.200	4 15	0	3	1	0	0	0 0	0	5	
.eCroy	.091	3 11	1	1	0	0	0	0	1	4	
Mientkiewicz	.133	4 15 4 13 4 13	0	2	0	0	0	0	1	2	
Pierzynski	.231	4 13	1	3	0	0	1	1	2	0	
Rivas	.000	4 13	0	0	0	0	0	1	0	4	
Ryan	.000	1 1	0	0	0	0	0	Ô	0	·····i	
Stewart	.400	4 15	0	6	2	0	0	0	2	4	
iotals	.198	4 131	6	26	3	1	2	5	9	33	0000
			2.0	8							
itchers:	W	L ERA	G G		SHO	SV	IP O	<u>H</u>	R ER	BB	S
Guardado	<u> </u>	0 9.00		0 0	0		2.0	5	2 2	0	
ławkins		0 6.00	3	0 0	0	0	3.0	5	3 2 3	0	
ohse	0	1 5.40	1	1 0	0	0	5.0	6	3 3	2	
Milton	0	0.00	1	0 0	0	0	3.1	2	0 0	0	
ladke	0	1 2.84	1	1 0	0	0	6.1	5	2 2	0 2 0	
Reed	0	0 0.00	1	0 0	0	0	0.2	1	0 0	0	
Rincón		0 0.00		0 0	0	0	2.1	····-†······	0 0	4	
Rogers	0	0 0.00		0 0	0	0	1.1	····-†······	0 0	·······i	
									0 0		
Romero		0 0.00		0 0	0	0	3.1	3	0 0	2	
Santana	0	1 7.04 3 3.86		2 0 4 n	0	0	7.2 35.0	9 38	6 6 16 15	3 14	2
otals											

Tuesday, S	ep	ten	iber	30 a	at N	ew \	York					
	0	0	1	0	0	2	0	0	0	-	3	8
	0	0	0	0	0	0	0	0	1	-	1	9
. LP Mus	ssi	na.	Sa	ve —	-Gu	arda	ado.					
(5), Romero) (5),	Haw	kins	(7)	, Gua	arda	do (9) a	and Pi	erzyn	ski.
on (8), Hered	dia	(8)	and	1 Pos	sada	a.					198	
- 56.292.												
	s. LP —Mus (5), Romero on (8), Hereo	0 0 s. LP —Mussi (5), Romero (on (8), Heredia	0 0 0 0 s. LP — Mussina. (5), Romero (5), on (8), Heredia (8)	0 0 1 0 0 0 5. LP —Mussina. Sar (5), Romero (5), Haw on (8), Heredia (8) and	0 0 1 0 0 0 0 0 5. LP —Mussina. Save — (5), Romero (5), Hawkins on (8), Heredia (8) and Pos	0 0 1 0 0 0 0 0 0 0 5. LP —Mussina. Save —Gu (5), Romero (5), Hawkins (7) on (8), Heredia (8) and Posada	0 0 1 0 0 2 0 0 0 0 0 0 0 c. LP —Mussina. Save —Guarda (5), Romero (5), Hawkins (7), Gu. on (8), Heredia (8) and Posada.	0 0 1 0 0 2 0 0 0 0 0 0 0 0 0 c. LP —Mussina. Save —Guardado. (5), Romero (5), Hawkins (7), Guarda on (8), Heredia (8) and Posada.	0 0 0 0 0 0 0 0 0 0 0 0 0 0 0 0 0 0 0	0 0 1 0 0 2 0 0 0 0 0 0 0 0 0 0 0 0 0 1 E. LP — Mussina. Save — Guardado. (5), Romero (5), Hawkins (7), Guardado (9) on (8), Heredia (8) and Posada.	0 0 1 0 0 2 0 0 0 — 0 0 0 0 0 0 0 0 0 1 — 1. LP —Mussina. Save —Guardado. (5), Romero (5), Hawkins (7), Guardado (9) and Pi on (8), Heredia (8) and Posada.	0 0 1 0 0 2 0 0 0 — 3 0 0 0 0 0 0 0 0 1 — 1 : LP — Mussina. Save — Guardado. (5), Romero (5), Hawkins (7), Guardado (9) and Pierzyn: on (8), Heredia (8) and Posada.

 GAME 2
 Thursday, October 2 at New York

 Minnesota
 0
 0
 0
 0
 1
 0
 0
 0
 0
 0
 0
 0
 0
 0
 0
 0
 0
 0
 0
 0
 0
 0
 0
 0
 0
 0
 0
 0
 0
 0
 0
 0
 0
 0
 0
 0
 0
 0
 0
 0
 0
 0
 0
 0
 0
 0
 0
 0
 0
 0
 0
 0
 0
 0
 0
 0
 0
 0
 0
 0
 0
 0
 0
 0
 0
 0
 0
 0
 0
 0
 0
 0
 0
 0
 0
 0
 0
 0
 0
 0
 0
 0
 0
 0
 0
 0
 0
 0
 0
 0
 0
 0
 0
 0
 0
 0
 0
 0
 0
 0
 0</t

Pettitte, Rivera (8) and Posada. HR — Hunter. T — 3:07. A — 56,479.
 GAME 3
 Saturday, October 4 at Minnesota

 New York
 0
 2
 1
 0
 0
 0
 0
 0
 0
 0
 0
 0
 0
 0
 0
 0
 0
 0
 0
 0
 0
 0
 0
 0
 0
 0
 0
 0
 0
 0
 0
 0
 0
 0
 0
 0
 0
 0
 0
 0
 0
 0
 0
 0
 0
 0
 0
 0
 0
 0
 0
 0
 0
 0
 0
 0
 0
 0
 0
 0
 0
 0
 0
 0
 0
 0
 0
 0
 0
 0
 0
 0
 0
 0
 0
 0
 0
 0
 0
 0
 0
 0
 0
 0
 0
 0
 0
 0
 0
 0
 0
 0
 0
 0
 0
 0
 0
 0
 0
 0
 0</t

Lohse, Rogers (6), Romero (7), Rincón (8) and Pierzynski. HR — Matsui, Pierzynski. T — 3:02. A — 55,915.

GAME 4	Sunday, Octo	be	5 a	t Mir	nne	sota							
New York	0	0	0	6	0	0	0	1	1	-	8	13	0
Minnesota	0	0	0	-1	0	0	0	0	0	8	1	9	- 1
WPWells	IP -Santana												

Wells, White (8) and Posada. Santana, Rincón (4), Milton (4), Hawkins (8), Guardado (9) and Pierzynski. HR — Jeter. T — 2:49. A — 55,875.



2004 AMERICAN LEAGUE DIVISION SERIES

TWINS VS. NEW YORK YANKEES

YANKEES:	AVG	G AB	R	H 2	B 3E	B HR	RBI	BB	SO	S
Cairo	.214	4 14	- 3	3	1 (0		2	5	9
Clark	.000	1 1	3	Ö	0 (Ô		1	
Crosby	.000	2 0		0	0 (0 (0	0	0	
			3	6	1 () 1				
eter	.316	4 19					4	<u>†</u>	4	
ofton	.250	1 4 4 17	3	<u>I</u>	0 (1	0		
Matsui	.412	4 17	3	7	1 () 1	3	3	4	
Dlerud	.214	4 14	2	3		0	0	1	2	
Posada	.222	4 18	2	4	0 (0	0	0	6	
Rodríguez	.421	4 19	3	8	3 () 1	3	2	1	
Sheffield	.222	4 18	2	Δ	1 (2	3	1	
Sierra	.167	3 12	······	2	0 (
Williams	.278	4 18	2	5	1 (3	4	2	
Totals	.279	4 154	21	43 1			20	15	30	88
					2/07/2011	100				
Pitchers:	W	L ERA	G GS		HO SI	/ IP	H	R ER	BB	S
Brown	1	0 1.50	1 1	0	0 (8	1 1	0	
Gordon	0	0 4.91	3 0	0	0 (3.2	2	2 2	0	
Heredia	0	0 54.00	1 0	0		0.1	0	2 2	0	
Lieber	0	0 4.05	1 1	0	0 (7	3 3	1	
_oaiza	0	0 0.00	1 0	0	0 (4	0 0	0	
Mussina	0	1 2.57	1 1				·····7		1	
Quantrill		0 0.00	2 0	0	0 (2 2 0		
				0			2			
Rivera	<u>ļ</u>	0 0.00	4 0	0	0 (5.2	2	0 0	0	
Sturtze	0	0 6.75	2 0	0 0	0 (4	2 2	3	
/azquez	0	0 9.00	1 1				7	5 5	2	
Totals	3	1 3.73	4 4	0	0 (41.0	43	17 17	7	2
TWINS:	AVG	G AB	R	Н 2	В 3Е	3 HR	RBI	ВВ	SO	S
Blanco	.250	4 8	1	2	0 (2	0	2	
Borders	.000	2 2 4 15	0		0 (0	0	1	
Cuddyer	.467	4 15	1		0 () 0	2	0	3	
ord	.273	3 11	1	3	1 (0	2	0	2	
Guzmán	.333	4 15	2	5	0 (0	0	2	3	
Hunter	.353	4 17	5	6	1 (2	1	1	
ones	.300	4 20	3	6	1 (0	ć	• • • • • • • • • • • • • • • • • • • •
oskie	.308	4 13	·····×		1 (····- /			
		4 13	2	4			2		4	
Kubel	.143		0		1 (0	0	4	
_eCroy	.333	3 3	0	1	0 (0	1	11	
Morneau	.235	4 17	- 1	4	2 (2	0	3	
Offerman	.000	3 3	0	0	0 (1	0	0	
Rivas	.000	3 1	0	0	0 (0	0	0	0	
		4 20	1		0 (0	2	0	2	
Stewart					0 0					
Stewart Intals	.200 283	4 152	17	43	7	1 4	17	7	28	
Totals	.283	4 152	17		0.000000) 4	17	1	28	
otals Pitchers:	.283 W	4 152 L ERA	G GS	CG S	HO SI	/ IP	н	R ER	ВВ	S
otals Pitchers: Balfour	.283 W 0	4 152 L ERA 0 0.00	G GS 2 0	CG S	HO S\ 0 (/ IP) 2.2	8 2 SQ.	R ER 0 0	BB 0	S
Fotals Pitchers: Balfour Crain	.283 W 0	4 152 L ERA 0 0.00 0 0.00	G GS 2 0 1 0	CG S	HO S\ 0 (/ IP 0 2.2 0 0.1	н	R ER	BB 0	S
Totals Pitchers: Balfour Crain Lohse	.283 W 0 0 0	4 152 L ERA 0 0.00 0 0.00 1 4.50	G GS 2 0 1 0 1 0	CG S	HO SI 0 (0 (0 (IP 0 2.2 0 0.1 0 2.0	H 0 1	R ER 0 0	BB 0	S
otals Pitchers: Balfour Crain Johnse	.283 W 0	4 152 L ERA 0 0.00 0 0.00 1 4.50 0 3.00	G GS 2 0 1 0 1 0	CG S	HO S\ 0 (IP 0 2.2 0 0.1 0 2.0 0 3.0	н	R ER 0 0	BB 0	S
iotals Pitchers: Balfour Train Johse Mulholland	.283 W 0 0 0 0	4 152 L ERA 0 0.00 0 0.00 1 4.50 0 3.00	G GS 2 0 1 0 1 0 1 0	CG S 0 0 0	HO S\ 0 (0 (0 (0 (IP 0 2.2 0 0.1 0 2.0 0 3.0	H 0 1 1 3	R ER 0 0	BB 0	S
otals Pitchers: Balfour Frain Ohse Wulholland Jathan	283 W 0 0 0 0 0	4 152 L ERA 0 0.00 0 0.00 1 4.50 0 3.00 1 3.60	G GS 2 0 1 0 1 0 1 0	CG S 0 0 0	HO SV 0 (0 (0 (0 (0 (IP 0 2.2 0 0.1 0 2.0 0 3.0 1 5.0	H 0 1 1 3	R ER 0 0	BB 0	S
Otals Pitchers: Balfour Frain Ohse Mulholland Bathan Bathan	283 W 0 0 0 0 0	4 152 L ERA 0 0.00 0 0.00 1 4.50 0 3.00 1 3.60 0 7.11	G GS 2 0 1 0 1 0 1 0	CG S 0 0 0	HO SN 0 0 0 0 0 0 0 0 0 0	IP	H 0 1 1 3 2	R ER 0 0	BB 0	S
Totals Pitchers: Balfour Crain ohse Mulholland Vathan Radke Vincon	.283 W 0. 0. 0. 0. 0. 0.	4 152 L ERA 0 0.00 0 0.00 1 4.50 0 3.00 1 3.60 0 7.11 0 10.80	G GS 2 0 1 0 1 0 1 0 1 0 3 0 1 1 3 0	CG S 0 0 0 0 0 0 0 0 0 0 0 0 0	HO SV 0 (0 0 (0 0 (0 0 (0 0 (0 0 (0 0 (0 0 (0)	IP 0 2.2 0 0.1 0 2.0 0 3.0 1 5.0 0 6.1 0 3.1	H 0 1 3 2 8 4	R ER 0 0	BB 0	S
iotals itchers: 3alfour Frain Johse dulholland dathan adde inicón comero	283 W 0 0 0 0 0	4 152 L ERA 0 0.00 0 0.00 1 4.50 0 3.00 1 3.60 0 7.11 0 10.80 0 9.00	G GS 2 0 1 0 1 0 1 0 3 0 1 1 3 0 2 0	CG S 0 0 0 0 0 0 0 0 0 0 0 0 0	HO SV 0 (0 (0 (0 (0 (0 (0 (0 (0 (0 (0 (0 (0 (0	P P P	H 0 1 1 3 2 8 4	R ER 0 0	BB 0	S
Fotals Pitchers: Balfour Crain	.283 W 0 0 0 0 0 0 0 0 0 0 0 0 0	4 152 L ERA 0 0.00 0 0.00 1 4.50 0 3.00 1 3.60 0 7.11 0 10.80 0 9.00 0 0.75	G GS 2 0 1 0 1 0 1 0 1 0 3 0 1 1 3 0	CG S 0 0 0 0 0 0 0 0 0 0 0 0 0 0 0 0 0 0	HO SI 0 (0 0 (0 0 (0 0 (1 0 (0 0 (0	I IP 2.2 0.1 0.1 0.1 0.1 0.1 0.1 0.1 0.1 0.1 0.1	H 0 1 3 2 8 4 0	R ER 0 0	BB 0 0 0 0 0 0 5 3 2 1 4	S
lotals Pitchers: Balfour Train Johse Mulholland Vathan Radke Rine Romero	.283 W 0. 0. 0. 0. 0. 0.	4 152 L ERA 0 0.00 0 0.00 1 4.50 0 3.00 1 3.60 0 7.11 0 10.80 0 9.00	G GS 2 0 1 0 1 0 1 0 3 0 1 1 3 0 2 0	CG S 0 0 0 0 0 0 0 0 0 0 0 0 0	HO SV 0 (0 (0 (0 (0 (0 (0 (0 (0 (0 (0 (0 (0 (0	I IP 2.2 0.1 0.1 0.1 0.1 0.1 0.1 0.1 0.1 0.1 0.1	H 0 1 1 3 2 8 4 0 14 10	R ER 0 0	BB 0	S

Tuesday, Oct	obe	r 5 a	at Ne	ew 1	ork.	23				228		888
0	0	1	0	0	1	0	0	0	949	2	7	0
0	0	0	0	0	0	0	0	0	-	0	9	0
LP Mussi	ina.	Sav	/e —	-Na	than							
n (8). Nathan	(9)	and	Bla	nco								
	0 0 LP —Mussi	0 0 0 0 LP —Mussina.	0 0 1 0 0 0 LP — Mussina. Sav	0 0 1 0 0 0 0 0 LPMussina. Save	0 0 1 0 0 0 0 0 0 0 LP —Mussina. Save —Na	LP —Mussina. Save —Nathan	0 0 1 0 0 1 0 0 0 0 0 0 0 0 0 LP —Mussina. Save —Nathan.	0 0 1 0 0 1 0 0 0 0 0 0 0 0 0 0 0 LP — Mussina. Save — Nathan.	0 0 1 0 0 1 0 0 0 0 0 0 0 0 0 0 LP — Mussina. Save — Nathan.	0 0 1 0 0 1 0 0 0 — 0 0 0 0 0 0 0 0 0 0 0 — LP — Mussina. Save — Nathan.	0 0 1 0	0 0 1 0 0 1 0

Santana, Rincón (8), Nathan (9) and Blanco. Mussina, Gordon (8), Rivera (9) and Posada. HR — Jones. T — 2:53. A — 55,749.

 GAME 2
 Wednesday, October 6 at New York

 Minnesota
 1 2 0 0 0 0 0 2 0 0 0 0 1 -- 6 12 0

 New York
 1 0 2 0 1 0 1 0 0 0 0 2 -- 7 9 0

 WP—Quantril.
 LP—Nathan.

Radke, Balfour (7), Rincón (8), Nathan (10), Romero (12) and Blanco, Borders (7).

Lieber, Gordon (7), Rivera (8), Sturtze (10), Quantrill (12) and Posada. HR — Jeter, Sheffield, Rodríguez, Hunter. T — 4:19. A — 56,354.

GAME 3 Friday, October 8 at Minnesota

New York 0 3 0 0 0 4 1 0 0 — 8 14

Minnesota 1 0 0 0 0 0 0 3 — 4 12

WP — Brown. LP — Silva.

Brown, Quantrill (7), Heredia (8), Sturtze (9), Rivera (9) and Posada. Silva, Romero (6), Crain (6), Mulholland (7) and Blanco, LeCroy (8).

HR — Jones, Williams, Matsui. T — 3:02. A — 54,803.

GAME 4 Saturday, October 9 at Minnesota

Vazquez, Loaiza (6), Gordon (8), Rivera (10) and Posada.

Santana, Balfour (4), Rincón (4), Nathan (8), Lohse (9) and Blanco, Borders (9).

HR — Blanco, Sierra. T — 4:16. A — 52,498.

2006 AMERICAN LEAGUE DIVISION SERIES TWINS VS. DAKLAND ATHLETICS

ATHLETICS:	AVG	G AB	R H	2B	3B HR	RBI	BB	SO
Bocachica	.000	0 0	0 0	0	0 0	0	0	0
Bradley	.077	3 13	1 1	0	0 1	······	0	····· j
	.200	3 10	2 2		0 1			
havez				1		1	2	4
llis	.286	2 7	0 2 0 0	0	0 0	0	0	2
menez	.000	2 4	0 0	0	0 0	0	0	1
ohnson	.000	2 4 0 0	0 0	0	0 0	Ů.	Ö	Ô
endall	.214	3 14	1 3	1	0 0	1	0	4
lielty	.000	0 0 3 14	0 0	0	0 0	0	0	0
lotsay	.143	3 14	2 2	0	0 1	2	0	2
Melhuse	.000	0 0	0 0	0	0 0	0	0	0
		0 10						
ayton	.333	3 12	3 4	0	0 0 0 0	0	0	1
cutaro	.333	3 12	1 4	4	0 0	6	0	1
wisher	.300	3 10	3 3	2	0 0	1	2	2
	.500	3 10				·····	2 2	
homas		3 10	3 3	1	0 2 0 5			1
otals	.245	3 106	16 26	9	0 5	15	6	19
Pitchers:	W	L ERA	G GS C	G SHO	SV IP	H	n rn	BB
		L EKA	G GS C		3V IP	п	R ER	
Blanton	0	0 0.00	0 0	0 0	0 0.0	0	0 0	0
alero	allo=9908101 01	0 0.00	1 0	0 0	0 1.0	0	0 0	1
uchscherer	0	0 2.25		0 0	0 4.0	1	1 1	0
			2 0 0	0 0		0		0
audin		0 0.00					u Ü	ñ
larden	0	0 0.00	0 0	0 0	0 0.0	0	0 0	0
laren	1-1-1	0 3.00	1 1	0 0	0 6.0	9	2 2	1
Kennedy	n n	0 0.00		0 0	0 0.0		0 0	0
					0.0	0 8	0	0
oaiza	0	0 3.60	.11		0 5.0		۷۷	
Saarloos	0	0 0.00	0 0	0 0	0 0.0	0	0 0	0
treet	0	0 3.00	3 0	0 0	2 3.0	4	1 1	1
ito	······i	0 1.13		0 0	0 8.0	4	Ť Ť	3
	1						1 1	
otals	3	0 2.33	3 3	0 0	2 27.0	26	7 7	6
DATING	41/0	0 AD	D 11	O.D.	an un	DDI	DD.	CO
WINS:	AVG	G AB	R H	2B	3B HR	RBI	BB	SO
Bartlett	.273	3 11	0 3	1	0 0	0	0	2
Castillo	.273	3 11	0 3	0	0 0	0	3	3
Cuddyer	.250	3 12	2 3	0	1 1	······i	0	
ord	.000	1 0	0 0	0	0 0	0	0	0
lunter	.273	3 11	1 3	1	0 1	2	0	1
(ubel	.000	0 0 3 11	0 0	0	0 0	Λ	0	0
								0
Mauer	.182	3 11	0 2	U	0 0	U		
Morneau								
	.417	3 12	3 5	9 9 7 9	0 2	2	0	0
levin		3 12 1 3		0	0 2	2	0	0
levin	.000	3 12 1 3	0 0		0 0	0	0	
unto	.000 .167	1 3 3 12	0 0 0 2	0	0 0	0	0	0 0 1
Punto Redmond	.000 .167 .000	1 3 3 12 0 0	0 0 0 2 0 0	0	0 0 0 0	0	0	0 0 1 0
unto edmond	.000 .167	1 3 3 12	0 0 0 2	0	0 0	0	0	0 0 1
Punto Redmond Rodríguez	.000 .167 .000 .000	1 3 3 12 0 0 0 0	0 0 0 2 0 0 0 0	0 0 0	0 0 0 0 0 0	0 0 0	0 0 0 0	0 0 1 0
Punto Redmond Rodríguez Yner	.000 .167 .000 .000	1 3 3 12 0 0 0 0 2 6	0 0 0 2 0 0 0 0 0 0	0	0 0 0 0 0 0 0 0	0 0 0 0	0 0 0 0 2	0 0 1 0 0 2
Punto Redmond Rodríguez yner Vhite	.000 .167 .000 .000 .000 .000 .417	1 3 3 12 0 0 0 0 2 6 3 12	0 0 0 2 0 0 0 0 0 0 1 5	0 0 0 0 0	0 0 0 0 0 0 0 0 0 0	0 0 0 0 2	0 0 0 0 2	0 0 1 0 0 2
Punto Redmond Rodríguez yner Vhite	.000 .167 .000 .000	1 3 3 12 0 0 0 0 2 6	0 0 0 2 0 0 0 0 0 0	0 0 0	0 0 0 0 0 0 0 0	0 0 0 0	0 0 0 0 2	0 0 1 0 0 2
unto Redmond Rodríguez Yner Vhite Iotals	000 167 000 000 000 000 417 257	1 3 3 12 0 0 0 0 2 6 3 12 3 101	0 0 0 2 0 0 0 0 0 0 1 5 7 26	0 0 0 0 0 1 4	0 0 0 0 0 0 0 0 0 0 0 1 1 5	0 0 0 0 2 7	0 0 0 0 2 0 6	0 0 1 0 0 2 0
unto ledmond lodríguez yner Ihite otals	.000 .167 .000 .000 .000 .417 .257	1 3 12 0 0 0 0 0 0 0 0 0 0 0 0 0 0 0 0 0 0	0 0 0 0 0 0 0 0 0 0 0 1 5 7 26 G GS C	0 0 0 0 0 1 4	0 0 0 0 0 0 0 0 0 0 1 1 5 SV IP	0 0 0 0 2	0 0 0 0 2 0 6	0 0 1 0 0 2
Punto ledmond lodríguez yner Vhite otals Pitchers:	000 167 000 000 000 000 417 257	1 3 3 12 0 0 0 0 0 0 2 6 3 12 3 101 L ERA 0 3.00	0 0 2 0 0 0 0 0 0 0 0 0 0 1 5 7 26 6 6S C	0 0 0 0 1 4 G SHO 0 0	0 0 0 0 0 0 0 0 0 0 1 1 5 5 V IP 0 6.0	0 0 0 0 2 7	0 0 0 0 2 0 6 R ER 2	0 0 1 0 0 2 0
unto ledmond lodriguez yner Vhite otals litchers: lonser	.000 .167 .000 .000 .000 .000 .417 .257 	1 3 3 12 0 0 0 0 0 0 2 6 3 12 3 101 L ERA 0 3.00	0 0 2 0 0 0 0 0 0 0 0 0 0 1 5 7 26 6 6S C	0 0 0 0 1 4 G SHO 0 0	0 0 0 0 0 0 0 0 0 0 1 1 5 5 V IP 0 6.0	0 0 0 0 2 7 H 7	0 0 0 0 2 0 6 R ER 2	0 0 1 0 0 2 0
unto edmond odríguez yner thite otals itchers: onser rain	.000 .167 .000 .000 .000 .000 .417 .257 	1 3 3 12 0 0 0 0 0 0 0 0 0 0 0 0 0 0 0 0 0 0	0 0 2 0 0 0 0 0 0 0 0 0 0 1 5 7 26 6 6S C 1 1 2 0 0	0 0 0 0 1 4 G SHO 0 0	0 0 0 0 0 0 0 0 0 0 1 5 5 PP 0 6.0 0 1.0	0 0 0 0 2 7	0 0 0 0 2 0 6 R ER 2 2 3 1	0 0 1 0 0 2 0 11 BB
unto edmond odriguez yner hite otals itchers: onser rain	000 167 .000 000 .000 417 257 W 0	1 3 3 12 0 0 0 0 0 0 0 2 6 3 12 3 101 L ERA 0 3.00 0 9.00 0 0.00	0 0 2 0 0 0 0 0 0 0 0 0 0 0 0 0 0 0 0 0	0 0 0 0 1 4 G SHO 0 0 0 0	0 0 0 0 0 0 0 0 0 0 1 1 5 5	0 0 0 0 2 7 H 7	0 0 0 0 2 0 6 R ER 2	0 0 1 0 0 0 2 0 11 BB 1 1
unto edmond odriguez yner hite otals itchers: onser rain uerrier athan	,000 ,167 ,000 ,000 ,000 ,417 ,257 ,0 ,0 ,0 ,0	1 3 3 12 0 0 0 0 0 0 0 0 0 0 0 0 0 0 0 0 0 0	0 0 2 0 0 0 0 0 0 0 0 0 0 0 0 1 5 7 26 6 6 8 C 1 1 1 2 0 1 0 0 1 0 0 0 0 0 0 0 0 0 0 0	0 0 0 0 1 4 4 6 SHO 0 0 0 0 0 0 0 0 0 0 0 0 0 0 0 0 0 0 0	0 0 0 0 0 0 0 0 0 0 1 5 5 P P 0 6.0 0 1.0 0 1.0 0 0.2	0 0 0 0 2 7 H 7	0 0 0 0 2 0 6 R ER 2 2 3 1	0 0 1 0 0 0 2 0 11 BB 1 0
unto edmond oddriguez yner //hite otals itchers: onser //rain //ain	000 167 .000 000 .000 417 257 W 0	1 3 3 12 0 0 0 0 0 0 0 2 6 3 12 3 101 L ERA 0 3.00 0 9.00 0 0.00	0 0 2 0 0 0 0 0 0 0 0 0 0 0 0 1 5 7 26 6 6 8 C 1 1 1 2 0 1 0 0 1 0 0 0 0 0 0 0 0 0 0 0	0 0 0 0 1 4 4 6 SHO 0 0 0 0 0 0 0 0 0 0 0 0 0 0 0 0 0 0 0	0 0 0 0 0 0 0 0 0 0 1 5 5 P P 0 6.0 0 1.0 0 1.0 0 0.2	0 0 0 0 2 7 H 7	0 0 0 0 2 0 6 R ER 2 2 3 1	0 0 1 0 0 0 2 0 11 BB 1 1
unto edmond odriguez yner //hite otals itchers: onser rain uerrier athan eschek	000 167 000 000 000 4417 257 W 0 0 0	1 3 12 0 0 0 0 0 0 0 0 0 0 0 0 0 0 0 0 0 0	0 0 2 0 0 0 0 0 0 0 0 0 0 0 0 0 0 0 0 0	0 0 0 0 1 4 6 SHO 0 0 0 0 0 0 0 0 0	0 0 0 0 0 0 0 0 0 1 1 5 5 V IP 0 6.0 0 1.0 0 0 1.0 0 0 1.0 0 0 1.0 0 0 1.0 0 0 1.0 0 0 0.2 0 1.0 0 1.0	0 0 0 0 2 7 H 7	0 0 0 0 2 0 6 R ER 2 2 3 1	0 0 1 0 0 2 0 11 BB 1 1 0 0
unto edmond odorfiguez yner thite otals 'itchers: onser train uerrier lathan leshek erkins	000 167 000 000 000 417 257 W 0 0 0 0	1 3 3 12 0 0 0 0 0 0 0 0 0 0 0 0 0 0 0 0 0 0	0 0 0 0 0 0 0 0 0 0 0 0 0 0 0 0 0 0 0	0 0 0 0 0 0 0 0 0 0 0 0 0 0 0 0 0 0 0	0 0 0 0 0 0 0 0 0 0 0 0 1 5 5	0 0 0 0 2 7 H 7	0 0 0 0 2 0 6 R ER 2 2 3 1	0 0 1 0 0 0 2 0 11 BB 1 0
unto edmond oddriguez yner yhite otals itchers: onser rain uerrier lathan eshek erkins adke	,000 ,167 ,000 ,000 ,000 ,417 ,257 ,0 ,0 ,0 ,0 ,0 ,0 ,0 ,0 ,0 ,0 ,0 ,0 ,0	1 3 3 12 0 0 0 0 0 0 0 0 0 0 0 0 0 0 0 0 0 0	0 0 2 0 0 0 0 0 0 0 0 0 0 0 0 0 0 0 0 0	0 0 0 0 1 4 G SHO 0 0 0 0 0 0 0 0 0 0 0	0 0 0 0 0 0 0 0 0 1 1 5 5 SV IP 0 6.0 0 1.0 0 1.0 0 0.2 0 1.0 0 0.1 0 0.1 0 0 0.1 0 0 0.1 0 0 0.1 0 0 0.1 0 0 0.1 0 0 0.1 0 0 0.1 0 0.1 0 0 0.1 0 0 0.1 0 0 0.1 0 0.1 0 0 0.1 0 0 0.1 0 0 0.1 0 0 0.1 0 0 0.1 0 0 0.1 0 0 0.1 0 0 0.1 0 0 0.1 0 0 0.1 0 0 0.1 0 0.	0 0 0 0 2 7 H 7	0 0 0 0 2 0 6 R ER 2 2 3 1	0 0 1 0 0 2 0 11 BB 1 1 0 0
Punto dedmond dodriguez yner yhite otals bitchers: donser rain suerrier lathan leshek eerkins adde	000 167 000 000 000 417 257 W 0 0 0 0	1 3 3 12 0 0 0 0 0 0 0 0 0 0 0 0 0 0 0 0 0 0	0 0 2 0 0 0 0 0 0 0 0 0 0 0 0 0 0 0 0 0	0 0 0 0 0 0 0 0 0 0 0 0 0 0 0 0 0 0 0	0 0 0 0 0 0 0 0 0 0 0 0 1 5 5	0 0 0 0 2 7 H 7	0 0 0 0 2 0 6 R ER 2 2 3 1	0 0 1 0 0 2 0 11 BB 1 1 0 0
runto cedimond codriguez yner Vitite otals Pitchers: onser rrain suerrier lathan leeshek erkins adde	000 167 000 000 000 4417 257 W 0 0 0 0	1 3 3 12 0 0 0 0 0 0 0 0 0 0 0 0 0 0 0 0 0 0	0 0 0 0 0 0 0 0 0 0 0 0 0 0 0 0 0 0 0	0 0 0 1 4 4 6 SHO 0 0 0 0 0 0 0 0 0 0 0 0 0 0 0 0 0 0 0	0 0 0 0 0 0 0 0 0 0 0 0 0 1 1 5 5 V IP 0 6.0 0 1.0 0 1.0 0 0.1 0 0.1 0 0	0 0 0 0 2 7 H 7	0 0 0 0 2 0 6 R ER 2 2 3 1	0 0 1 0 0 2 0 0 11 BB 1 1 0 0 0 0 11 0 0 0 0 0 0 0 0 0 0 0 0
runto dedmond dodriguez yner thite otals itchers: Jonser orain uerrier lathan leeshek erkins tadke eleyes lincon	000 167 000 000 000 417 257 W 0 0 0 0 0 0 0 0 0 0 0 0 0 0 0 0 0 0	1 3 3 12 0 0 0 0 0 0 0 0 0 0 0 0 0 0 0 0 0 0	0 0 0 0 0 0 0 0 0 0 0 0 0 0 0 0 0 0 0	0 0 0 0 0 0 0 0 0 0 0 0 0 0 0 0 0 0 0	0 0 0 0 0 0 0 0 0 0 0 1 1 5 5 SV IP 0 6.0 0 1.0 0 0 1.0 0 0 1.0 0 0 1.0 0 0 1.0 0 0 1.0 0 0 0	0 0 0 0 2 7 H 7	0 0 0 0 2 0 6 R ER 2 2 3 1	0 0 1 0 0 2 0 11 BB 1 1 0 0
unto edmond odriguez yner white otals itchers: onser rain uerrier lathan leshek erkins adke leyes incon amtana	000 167 000 000 000 447 257 W 0 0 0 0 0	1 3 3 12 0 0 0 0 2 6 3 12 3 101 L FRA 0 3,00 0 9,00 0 0,00 1 9,00 0 0,00 1 9,00 0 0,00 1 9,00 0 0,00 1 9,00 0 0,00 1 9,00 0 0,00 1 9,00 0 0,00 1 9,00 1 9,00 1 1 6,75 0 9,00 0 3,00 1 2,25	0 0 2 0 0 0 0 0 0 0 0 0 0 0 0 0 0 0 0 0	0 0 0 1 4 6 SHO 0 0 0 0 0 0 0 0 0 0 0 0 0 0 0 0 0 0 0	0 0 0 0 0 0 0 0 0 0 0 1 0 0 0 0 1 0 0 0 0 1 0 0 0 0 1 0 0 0 0 1 0 0 0 0 1 0	0 0 0 0 2 7 H 7 3 3 0 1 1 2 5 5	0 0 0 0 2 0 6 R ER 2 2 2 3 1 0 0 0 0 0 0 1 1 1 0 0 0 4 3 3 1 1 2 2	0 0 0 1 1 0 0 0 11 BB 1 1 0 0 0 0 11 2 0 0 0 11 0 0 0 0 0 0 0
runto cedimond codriguez yner Vitite otals Pitchers: onser rrain suerrier lathan leeshek erkins adde	000 167 000 000 000 417 257 W 0 0 0 0 0 0 0 0 0 0 0 0 0 0 0 0 0 0	1 3 3 12 0 0 0 0 0 0 0 0 0 0 0 0 0 0 0 0 0 0	0 0 2 0 0 0 0 0 0 0 0 0 0 0 0 0 0 0 0 0	0 0 0 0 0 0 0 0 0 0 0 0 0 0 0 0 0 0 0	0 0 0 0 0 0 0 0 0 0 0 1 1 5 5 SV IP 0 6.0 0 1.0 0 0 1.0 0 0 1.0 0 0 1.0 0 0 1.0 0 0 1.0 0 0 0	0 0 0 0 2 7 H 7	0 0 0 0 2 0 6 R ER 2 2 3 1	0 0 1 0 0 2 0 0 11 BB 1 1 0 0 0 0 11 0 0 0 0 0 0 0 0 0 0 0 0



Tito, Street (9) and Kendall.
Santana, Crain (9), Neshek (9) and Mauer.
HR — Thomas (2), White. T — 2:19. A — 55,542.

 GAME 2
 Wednesday, October 4 at Minnesota

 Oakland
 0
 0
 0
 2
 0
 2
 0
 0
 0
 0
 0
 0
 0
 0
 0
 0
 0
 0
 0
 0
 0
 0
 0
 0
 0
 0
 0
 0
 0
 0
 0
 0
 0
 0
 0
 0
 0
 0
 0
 0
 0
 0
 0
 0
 0
 0
 0
 0
 0
 0
 0
 0
 0
 0
 0
 0
 0
 0
 0
 0
 0
 0
 0
 0
 0
 0
 0
 0
 0
 0
 0
 0
 0
 0
 0
 0
 0
 0
 0
 0
 0
 0
 0
 0
 0
 0
 0
 0
 0
 0
 0
 0
 0
 0
 0
 0
 0
 0
 0
 0
 0</t 0 0 0

Loaiza, Calero (6), Duchscherer (7), Street (9) and Kendall. Bonser, Neshek (7), Reyes (7), Rincón (8), Nathan (9) and Mauer. HR — Kotsay, Morneau, Cuddyer. T — 3:02. A — 55,710.

GAME 3

Friday, October 6 at Oakland

0 0 0 1 0 1 0 1 0 1 0 --0 2 2 0 0 0 0 4 0 x ---Minnesota 0 1 0 — Oakland

WP -Haren. LP --Radke.

Radke, Perkins (5), Rincón (5), Reyes (7), Crain (7), Guerrier and Mauer. Haren, Duchscherer (7), Street (9) and Kendall. HR — Hunter, Morneau, Chavez, Bradley. T — 2:55. A — 35,694.

YANKEES:	AVG	G A			H	2B	3B	HR	RBI	BB	SO	SB
Cabrera	.167	3 1	2 1	-83	2	0	0	0	0	0	5	0
Cano	.167	3 1	2 1		2	0	0	0	1		1	0
Cervelli	.000	1	0		0	0	0	0	0	0 0	0	0
Damon	.083	3 1	2 0		1	0	0	0	0	1	4	0
Gardner	.000	1) 0		0	0	0	0	0	0		1
Hairston	.000	1) 0) 0		0 0	0	0	00	0	0 0	0	0
leter	.400	3 1) 4		4	2	0	1	2	3	0	0
Matsui	.222	3	i i		2	0	0	······i	2		3	0
Molina	.000	1	, ,		0	0	0			3 0	0	0
Posada	.365	3 1			4	0	0			0	2	0
						0		1	2	U	2	
Rodríguez	.455	3 1	4		5	0	0	2		1	4	0
Swisher	.083	3 1	2 0		1		0	0		0	4	0
Teixeira	.167	3 1	2 3	03000	2	0	0	1	10	1	1	0
Totals	.225	3 10	2 15	2	3	3	0	6	15	9	22	1
Pitchers:	W	L ERA	G	GS	CG	SHO	SV	IP	H	R ER	BB	SO
Aceves	0	0 0.00	1	0	0	0	0	1.0	1	0 0		- 1
Burnett	0	0 1.50	1	1	0	0	0	6.0	3	1 1	5	6
Chamberlain	0	0 0.00	3	0	0	0	0	1.2	2	0 0	5	1
Coke	0	0 0.00	2	0	0	0	0	0.2	0	0 0		1
Hughes	0	0 9.00	3	ň	0	0	0	2.0	5		i	
Marte	0	0 0.00	j	o		0	0	0.0		0 0	0	
Pettitte	1	0 1.42		0 0 1	0	0	0	6.1	3	1 1	1	
		0 0.00	3		0	0	1	3.2		0 0		
Rivera	U			0		0		1.0	4		1	
Robertson				0	0		0					0
Sabathia	1	0 1.35	1	3	0	0	0	6.2	8	2 1	9	8
Totals	3	0 1.55	3	3	U	U	0	29.0	29	6 5	9	34
TWINS:	AVG	G A	3 R		Н	2B	3B	HR	RBI	BB	SO	SB
Cabrera	.154	3 1	3 1	5 10	2	0	0	0	0	2	3	- 1
Cuddyer	.429	3 1	1 0		6	0	0	0	1	0	2	0
Gómez	.000	1			0	0	0	0	0	ĭ	2	0
Harris	.250	3 1	1		3	0	1		1	······································	3	0
Kubel	.071	3 1 3 1	1 0		1	0	0	0	0	0 0	9	0
Mauer	.417	3 1	1		5		0	0		2	Δ	0
	.000		3 0		0		0	0	1	0	4	
Morales	.444				4		0				4	0
Punto		3 1	, ,		4			0		3	<u>i</u>	0
Span	.400	3 1)l		b	<u>i</u>	0	0	1	0	2	
Tolbert	.200	3 1	0		<u> </u>	0	0	0	0	0	1	0
Young	.083			000	1	1(80)	0	0	0	0.50	5	1
Totals	.257	3 11	3 6	2	9	4	0.1	0	5	9	34	3
Pitchers:	W	L ERA	G	GS	CG	SHO	SV	IP	H	R ER	BB	SO
rittiitis:			1	1	0	0	0	5.2	3	1 1	2	3
	0	0 1.59					^	4.0				2
Blackburn	0	1 9.64	1	1	0	0	0	4.2	7	5 5	- 1	
Blackburn Duensing			1 2	1 2	0	0	0	2.0	7 0	5 5 0 0	1	3
Blackburn Duensing Guerrier	0	1 9.64		1 2 0	0	0		4.2 2.0 2.0	7 0 1		1 0 1	2 1
Blackburn Duensing Guerrier Liriano	0 0 0	1 9.64 0 0.00 0 4.50	1	1 2 0	0	0	0	2.0	1		1 0 1	2 1
Blackburn Duensing Guerrier Liriano Mahay	0 0 0 0	1 9.64 0 0.00 0 4.50 0 5.40	1 3	1 2 0 0	0 0 0	0 0 0	0 0 0	2.0 1.2	7 0 1 0		1 0 1 1	2 1 2
Blackburn Duensing Guerrier Liriano Mahay Mijares	0 0 0 0 0	1 9.64 0 0.00 0 4.50 0 5.40 1 13.50	1 3 2		0 0 0	0 0 0 0	0 0 0 0	2.0 1.2 0.2	1 0 1		1 0 1 1	2 1 2 0
Blackburn Duensing Guerrier Liriano Mahay Mijares Vathan	0 0 0 0 0	1 9.64 0 0.00 0 4.50 0 5.40 1 13.50 0 9.00	1 3	1 2 0 0 0 0	0 0 0	0 0 0 0 0	0 0 0 0	2.0 1.2 0.2 2.0	1 0 1 5		1 0 1 1 1 1	2 1 2 0 2
Blackburn Duensing Juerrier Iriano Mahay Wijares Vathan Pavano	0 0 0 0 0	1 9.64 0 0.00 0 4.50 0 5.40 1 13.50 0 9.00 1 2.57	1 3 2 2 1	0 0 1	0 0 0 0 0	0 0 0 0 0	0 0 0 0 0	2.0 1.2 0.2 2.0 7.0	1 0 1		1 0 1 1 1 1 0	2 1 2 0 2
Blackburn Duensing Juerrier Jiriano Mahay Mijares Jathan	0 0 0 0 0	1 9.64 0 0.00 0 4.50 0 5.40 1 13.50 0 9.00	1 3 2		0 0 0	0 0 0 0 0	0 0 0 0	2.0 1.2 0.2 2.0	1 0 1 5		1 0 1 1 1 1 0 2	2 1 2 0 2 9 0

GAME 1	Wednesday,	Oct	obei	7 a	t Ne	w Y	ork							
Minnesota	0	0	2	0	0	0	0	0	0	-	2	9	1	8
New York	0	0	2	1	3	0	1	0	X		7	9	0	
WP -Sabathia	a. LP — Duen	sin	g.											
Sahathia Hugl	nes (7) Coke	(8)	Cha	mhe	rlai	n (8) Riv	/era	(9)	and I	Posar	a		

Duensing, Liriano (5), Rauch (7), Mahay (8) and Mauer. HR — Jeter, Matsui. T — 3:38. A — 49,464.

Friday, October 9 at New York

0 0 0 0 0 1 0 2 0 0 0

0 0 0 0 1 0 2 0 1 GAME 2 Minnesota **—** 4 New York WP —Robertson. LP —Mijares.

Burnett, Chamberlain (7), Coke (7), Hughes (8), Rivera (9), Aceves (10), Marte (11), Robertson (11) and Molina, Posada (7). Blackburn, Mahay (6), Rauch (7), Guerrier (8), Nathan (9), Mijares (10) and Mauer. HR — Rodríguez, Teixeira. T — 4:22. A — 50,006.

GAME 3 New York Sunday, October 11 at Minnesota

2 0 2 0 0 0 0 0 0 Minnesota 0 0 0 0 0 1
WP — Pettitte. LP — Pavano. Save — Rivera. 0 0 0 -

Pettitte, Chamberlain (7), Hughes (8), Rivera (8) and Posada.

Pavano, Guerrier (8), Mahay (9), Rauch (9), Mijares (9), Nathan (9) and Mauer. HR — Rodríguez, Posada. T — 3:45. A — 54,735.



2010 AMERICAN LEAGUE DIVISION SERIES

ANKEES:	AVG	G AB	R	Н	2B	3B	HR	RBI	BB	SO	S
Berkman	.500	1 4 3 12	2	2	1	0	1	2	0	1	875
ano	.333	3 12	3	4	0	1	0	1	0	0	
ardner	.200	3 10	1	4 2	0	0	0	1	1	0 3 0	
olson	.000	2 0	0		0	0	0	0	0	0	
randerson	.455		2	0 5	1	1	0	3	i		
eter	.286	3 11 3 14	0	4	0	0		1	Ô	1 3	
osada	.273	3 11				0	0 0 0			4	
odríguez	.273		1	3	0	0	0			2	
wisher	.333	3 11 3 12	3		2	0	1	·····		4	
		3 13			4			<u>†</u>			
eixeira	.308		2	4	1	0		3		2	
hames	.286	2 7	and the same	2	0	0	1			1	
otals	.314	3 105	17	33	5	2	4	17	$\sim I_{\odot}$	18	
itchers:	W	L ERA	G G	S CG	SHO	SV	IP.	H	R ER	BB	S
ughes		0 0.00	E1 (4)	1 0	0	0	7.0	4	0 0	9011031	000
ogan	Ô	0 0.00	2 (0	0	1.0	1		0	
ettitte	i	0 2.57	1	1 0	0	0	7.0	5	0 0	j	
ivera	0	0 0.00	3		0	2	3.1	2	0 0	0	
obertson	0	0 0.00	3	0	0	0	0.2	0	0 0	1	
		0 4.50		1 0	0	0	6.0	5	4	3	
abathia	1		3 (2.0	Δ	4 3	3	
ood otals	0 3	0 4.50 0 2.00		0 0	0	2	27.0	21	7 6	8	2
itais	3	U 2.UU	J ,	5 U	U		21.0	21	7 6	8	4
WINS:	AVG	G AB	R	Н	2B	3B	HR	RBI	BB	SO	S
uddyer	.182	3 11	1	2	1	0	1	2	0	4	0.45
ardy	.100	3 11 3 10 3 12	0	····· - 1	1	0	0	0	0	2	
udson	.333	3 12	2	4	0		i	2	0	2	
ubel	.000	3 12 3 8	0	0	0	0	1	0	3	2 2	
auer	.250	3 12	0	3	0	0	0	0	1	3	
	.000	1 0	0		0			0	0	0	
epko	.000	3 13		0 4	0	0	0				
pan	.308	3 13	0	4			0	0	0	0	
nome	.100	3 10	2	<u>†</u>	0	0	0	0	2	3	
lbert	.000	1 0	0	0	0	0	0	0	0	0 3	
alencia	.222	3 9	1	2	1	0	0	2	1	3	
oung	.333	3 12	1	4	0	1	0	0	1	1	556
otals	.216	3 97	7	21	3	1	2	6	8	20	
tchers:	W	L ERA	G 6:	s cg	SHO	SV	IP	Н	R ER	BB	
aker	0	0 3.86	1 (0	0	2.1	3	1 1	0	10
apps	0	0 9.00			0	0	1.0	2	î î	0	
rain	0	1 54.00	1	0 0	0	0	0.1	3	2 2		
uensing	0	1 13.50		1 0	0	0	3.1	·····	5 5	1	
			2	0 0			2.2			1	
ientes	<u>0</u>		2	0 0 0	0	0			0 0	0	
uerrier		0 0.00	2	0 0	0	0	1.2		0 0		
	0	0 6.35	1	1 0	0	0	5.2	6	4 4	3	
		0 0.00	3 (0 0	0	0	1.1	0	0 0	1	
ijares	0										
ijares	0	1 6.00	1	1 0	0	0	6.0	10	4 4	1	
iriano lijares avano auch otals			1 2		0 0 n	0 0 0	6.0 1.2 26.0	10 0 33	4 4 0 0	1 0 7	1

GAME 1 New York
 Wednesday, October 6 at Minnesota

 0
 0
 0
 0
 4
 2
 0
 0
 —

 0
 2
 1
 0
 0
 1
 0
 0
 0
 —
 Minnesota WP — Sabathia. LP — Crain. Save — Rivera.
Sabathia, Logan (7), Robertson (7), Wood (8), Rivera (8) and Posada. Liriano, Mijares (6), Crain (7), Fuentes (7), Rauch (9) and Mauer. HR — Cuddyer, Teixeira. T — 3:47. A — 42,032.

GAME 2 New York Thursday, October 7 at Minnesota

0 0 0 1 1 0 0 2

0 1 0 0 1 0 0 Minnesota 0 0 0 -

WP -- Pettitte. LP -- Pavano. Save -- Rivera. Pettitte, Wood (8), Rivera (9) and Posada.

Pavano, Mijares (7), Rauch (7), Guerrier (8), Capps (9) and Mauer.

HR — Berkman, Hudson. T — 2:59. A — 42,035.

GAME 3 Minnesota

 Saturday, October 9 at New York

 0
 0
 0
 0
 0
 0
 1
 0
 —

 0
 1
 1
 3
 0
 0
 1
 0
 x
 —
 New York

WP —Hughes. LP —Duensing.

Hughes, Wood (8), Logan (8), Robertson (8), Rivera (9) and Posada. Duensing, Guerrier (4), Baker (5), Mijares (7), Fuentes (8) and Mauer.



AMERICAN LEAGUE WILD CARD GAME WILD CARD TWING VS. NEW YORK YANKEES

					0 0 0		- 4	3	1
ankees			.3	11	2 ,0 1	0X —	- 8	9	0
Twins	AB	R	н	RBI	Yankees	AB	R	Н	RBI
Brian Dozier, 2b	4	1	2	1	Brett Gardner, If	4	3	2	1
Joe Mauer, 1b	5	0	1	0	Aaron Judge, rf	4	3	2	2
Jorge Polanco, ss	4	2	1	0	Gary Sánchez, c	4	1	2	0
Eddie Rosario, If-cf	3	1	1	2	Didi Gregorius, ss				
Eduardo Escobar, 3b	4	0	2	0	Starlin Castro, 2b	4	0	0	0
Max Kepler, rf					Greg Bird, 1b	3	0	1	1
Byron Buxton, cf	2	0	0	1	Aaron Hicks, cf	3	0	1	1
Zack Granite, cf	2	0	1	0	Jacoby Ellsbury, dh	4	0	0	0
Chris Gimenez, c	0	0	0	0	Todd Frazier, 3b	4	0	0	0
Jason Castro. c					Totals	33	8	9	8

E — Rosario, LOB — Twins 8, Yankees 6. 2B — Kepler, Sanchez. HR — Dozier, Rosario, Gregorius, Gardner, Judge. IBB — Gregorius, GIDP — Mauer. SB — Buxton.

PITCHING

IP.	H	R	ER	BB	SO	Yankees	IP	H	R	ER	BB	SO
2.0	3	4	4	2	0	Luis Severino	0.1	4	3	3	1	0
3.0	5	3	3	0	4	Chad Green	2.0	1	1	1	2	4
1.1	1	1	1	2	0	David Robertson (W)	3.1	3	0	0	1	5
0.1	0	0	0	0	1	Tommy Kahnle	2.1	0	0	0	0	1
0.1	0	0	0	1.	0	Aroldis Chapman	1.0	1	0	0	0	3
1.0	0	0	0	0	0	Totals	9.0	9	4	4	4	13
8.0	9	8	8	5	5							
	2.0 3.0 1.1 0.1 0.1	2.0 3. 3.0 5. 1.1 1. 0.1 0. 0.1 0. 1.0 0.	2 0 3 4 3 0 5 3 1 1 1 1 1 0 1 0 0 0 1 0 0	2.0 3. 4 4 3.0 5 3 3. 1.1 1 1 1 1 0.1 0 0 0 0.1 0 0 0 1.0 0 0 0	2.0 3 4 4 2 3.0 5 3 3 0 1.1 1 1 1 2 0.1 0 0 0 0 0.1 0 0 0 1 1.0 0 0 0 0			2.0 3. 4. 4. 2. 0 Luis Severino 0.1. 3.0 5. 3. 3. 0. 4 Chad Green 2.0. 1.1 1. 1. 1. 2. 0. 0.1 0. 0. 0. 1. Tommy Kahnle 2. 1.0 0. 0. 0. 1. 0. Aroldis Chapman 1. 1.0 0. 0. 0. 0. Totals 9.0.	2.0 3. 4. 4. 2. 0 Luis Severino 0.1. 4. 3.0 5. 3. 3. 0. 4 Chad Green 2.0. 1. 1.1 1. 1. 1. 2. 0. David Robertson (W) 3. 3. 0.1 0. 0. 0. 1. 1. 0. 0. 0. 1. 0. 0.1 0. 0. 0. 1. 0. 0. 1. 0. 1. 0. 1. 1. 0. 1. 0. 1. 0. 1. 0. 1. 0. 0. 9. 9. 9.	2.0 3. 4. 4. 2. 0 Luis Severino .0.1 4. 3. 3.0 5. 3. 3. 0. 4 Chad Green 2.0 1. 1. 1.1 1. 1. 1. 2. 0. David Robertson (W) 3. 1. 3. 0. 0.1 0. 0. 0. 1. Tommy Kahnle 2. 1. 0. 0. 0.1 0. 0. 0. 1. 0. Aroldis Chapman 1. 0. 1. 0. 1.0 0. 0. 0. 0. 0. 0. 0. 9. 9. 4.	2.0 3. 4. 4. 2. 0 Luis Severino. 0.1. 4. 3. 3. 3.0 5. 3. 3. 0. 4. Chad Green. 2.0. 1. 1. 1. 1. 1.1 1. 1. 1. 2. 0. 0. 0. 0. 0.1 0. 0. 0. 0. 1. 0. 0. 0. 0.1 0. 0. 0. 0. 0. 0. 0. 0. 1.0 0. 0. 0. 0. 0. 0. 0. 0. 0. 1.0 0. 0. 0. 0. 0. 0. 0. 0. 0. 1.0 0. 0. 0. 0. 0. 0. 0. 0. 0. 0.	2.0 3. 4. 4. 2. 0 Luis Severino 0.1 4. 3. 3. 1. 3.0 5. 3. 3. 0. 4. Chad Green 2. 0. 1. 1. 1. 1. 1. 1. 1. 1. 1. 1. 1. 1. 1. 1. 1. 1. 1. 0. 0. 0. 1. 0.1 0.

WP — Robertson. IBB — Hildenberger. Umpires — Marquez, Winters, Cooper, Barksdale, Gibson, Tumpane. T - 3:51. A - 49,280. Weather - 62 degrees.





...that Brian Dozier's leadoff home run in the 2017 AL Wild Card game marked the first time in baseball history that a given year's slate of Postseason games began with a home run.

🕶 TWINS POSTSEASON RECORDS 🗢

	SE	RIES-BY-SERIES ——	
YEAR	SERIES	OPPONENT	W L
1965	WS	Los Angeles-NL	
1969	ALCS	Baltimore	0 0
1970	ALCS	Baltimore	
1987	ALCS	Detroit	4
	WS	St. Louis	43
1991	ALCS	Toronto	41
	WS	Atlanta	43
2002	ALDS	Oakland	
	ALCS	Anaheim	14
2003	ALDS	New York-AL	
2004	ALDS	New York-AL	
2006	ALDS	Oakland	
2009	ALDS	New York-AL	
2010	ALDS	New York-AL	
2017	ALWC	New York-AL	01

ALL ROUNDS		W	L
AL Wild Card Game	(0-1 in series, 1 game)	0	1
AL Division Series	(1-5 in series, 22 games)	5	17
	(2-3 in series, 21 games)	9	12
World Series	(2-1 in series, 21 games)	- 11	10
TOTAL	(5-10 in series, 65 games)	25	40

RECORD BY OPPONENT

		OUND DI	JI I OILLII		
YEAR	ALWC	ALDS	ALCS	WS	TOTAL
Atlanta	2.1000		24	4-3 (1-0)	4-3 (1-0)
Baltimore	00 A A C 100	44	0-6 (0-2)		0-6 (0-2)
Detroit	16 5 100 100		4-1 (1-0)	ore expenses	4-1 (1-0)
Los Angeles-AL		1811 8 1000	1-4 (0-1)		1-4 (0-1)
Los Angeles-NL		24-8-8-8	10:50	3-4 (0-1)	3-4 (0-1)
New York-AL	0-1 (0-1)	2-12 (0-4)		T-1100	2-13 (0-5)
Oakland		3-5 (1-1)	relember to		3-5 (1-1)
St. Louis				4-3 (1-0)	4-3 (1-0)
Toronto			4-1 (1-0)		4-1 (1-0)

1000		POSTSEASON AWARDS	
YEAR	SERIES	AWARDWorld Series MVP	PLAYER Sandy Kaufay
	ALCS	Leland S. MacPhail, Jr. Award (ALCS MVP)	Gary Gaetti
1991		World Series MVP	
2002		Vorld Series MVP Leland S. MacPhail, Jr. Award (ALCS MVP)	



















TWINS POSTSEASON RECORDS

TEAM SINGLE-GAME RECORDS

CATEGORY	RECORD BAITING AND BASE	OPPONENT AND DATI
Runs	11 2 times	last, ALDS Game 4 vs. Oakland, October 5, 2002
		last, ALCS Game 2 at Baltimore, October 5, 1969
Runs, Inning	7 2 times	last, ALDS Game 4 vs. Oakland (4th), October 5, 2002
Hits	15 2 times	last, WS Game 6 vs. St. Louis, October 24, 1987
Fewest Hits	3 2 times	last, ALCS Game 2 at Baltimore, October 5, 1969
Extra-Base Hits	6 4 times	last, ALDS Game 5 at Oakland, October 6, 2002
Singles	12	ALCS Game 5 at Toronto, October 13, 1991
		last, ALDS Game 5 at Toronto, October 13, 1991
		last, WS Game 5 at Atlanta, October 24, 1991
Home runs	2 17 times	last, ALWC at New York, October 3, 2017
Walks	72 times	last, ALDS Game 2 at New York, October 9, 2009
Strikeouts	13 2 times	last, ALWC at New York, October 3, 2017
Stolen Bases	4	ALCS Game 1 vs. Toronto, October 8, 1991
Runs in Shutout	2	ALDS Game 1 at New York, October 5, 2004
Walk-off Wins	2 times	last, WS Game 7 vs. Atlanta, October 27, 1991

		PITCHING -	
CATEGORY	RECORD		OPPONENT AND DATE
Runs Allowed	14		
Fewest Runs Allowed	0	2 times	last, ALDS Game 1 at New York, October 5, 2004
Runs Allowed, Inning	10		ALCS Game 5 at Anaheim (7th), October 13, 2002
Hits Allowed	18	2 times	ALCS Game 5 at Anaheim (7th), October 13, 2002 last, ALCS Game 5 at Anaheim, October 13, 2002
Fewest Hits Allowed	4		ALCS Game 1 vs. Anaheim, October 8, 2002 last, WS Game 5 at Atlanta, October 24, 1991
Extra-Base Hits Allowed	8	2 times	last, WS Game 5 at Atlanta, October 24, 1991
Singles Allowed	14		ALCS Game 5 at Anaheim, October 13, 2002 ALCS Game 3 vs. Baltimore, October 6, 1969 WS Game 5 at Atlanta, October 24, 1991
Doubles Allowed	6		ALCS Game 3 vs. Baltimore, October 6, 1969
Triples Allowed	3		
Home Runs Allowed	4	2 times	last, ALCS Game 5 at Anaheim, October 13, 2002
Walks Allowed	8	2 times	last, WS Game 3 at Atlanta, October 22, 1991
Strikeouts	16		ALDS Game 4 vs. New York, October 9, 2004
Stolen Bases Allowed	5		
Runs Allowed in Shutout	7		WS Game 5 at Los Angeles, October 11, 1965
Complete Games		4 times last, W	S Game 7 vs. Atlanta (Morris - 10.0 IP), October 27, 1991
Walk-off Losses		6 times	last, ALDS Game 2 at New York, October 9, 2009

		FIFIDING	
CATEGORY	RECORD		OPPONENT AND DATE
Double Plays	3	2 times	last, ALDS Game 1 at New York, October 5, 2004
Double Plays, Opponent	2	11 times	last, ALDS Game 2 vs. New York, October 7, 2010
Errors	3	2 times	last, ALDS Game 3 at Oakland, October 6, 2006
Errors, Opponent	3	2 times	last, ALCS Game 4 at Detroit, October 11, 1987

	MI	SCFLLANI	OUS —
CATEGORY	RECORD	0.500 (1.11)	OPPONENT AND DATE
Left on Base	17		
Left on Base, Opponent	12	2 times	last, ALDS Game 1 at Oakland, October 1, 2002
			last, ALDS Game 2 at New York, October 6, 2004
Longest Game, Time	4:22		
Largest Margin of Victory	9	2 times	last, ALDS Game 4 vs. Oakland (11-2), October 5, 2002
Largest Crowd, Home	55,990		
Largest Crowd, Away	56,479		



TWINS POSTSEASON RECORDS

INDIVIDUAL SINGLE-GAME RECORDS

INDIVIDUAL SINGI	LE-GAME RECURDS
	BASERUNNING -
CATEGORY RECORD PLAYE	ER OPPONENT AND DATE
AT-Bats	st Span/Kubel/CuddyerALDS Game 2 at New York, October 9, 200
KUNS	ettWS Game 6 vs. St. Louis, October 24, 198; t PierzynskiALDS Game 1 at Oakland, October 1, 200;
MIS	t Pierzyński ALDS Game 1 at Uakiand, Uctober 1, 2007
Trinles 1 10 la	Telegrish
Home Runs 2 Gaett	i ALCS Game 1 vs. Netroit Actober 7, 2010
Grand Slams	T HYDEK WY Game 6 VS YT LOUIS LICTOREY 2/1 19X.
RBI 5 Gladd	len
Walks 3 2, las	t PuckettWS Game 7 vs. Atlanta, October 27, 1991
Strikeouts	len
Hitting Streak99 las	t Mauer
PITO	CHING
CATEGORY RECORD PLAYE	R OPPONENT AND DATE ALCS Game 2 at Baltimore, October 5, 1965
Innings Pitched	ellALCS Game 2 at Baltimore, October 5, 1969
Strikeouts99 Pavar	no
Walks Allowed 7 Boswi	ellALCS Game 2 at Baltimore, October 5, 1969
Earned Runs Allowed	ALCS Game 1 vs. Baltimore, October 3, 1970
Hits Allowed	t PavanoALDS Game 2 vs. New York, October 7, 2010
Home Runs Allowed	ALDS Game 3 vs. Oakland, October 4, 2002 burnALDS Game 2 at New York, October 9, 2009
Luilgest No-IIIt diu (IIIIIIIIgs)4.Z diack	Duffi ALDS Gaille 2 at New York, October 9, 2005
LACT TIME I	T HAPPENED
TWINS BATTING:	OPPONENT BATTING:
Grand Slam Hrbek, WS Game 6 vs. STL, 10/24/1987	Grand Slam Cuellar, ALCS Game 1 vs. BAL, 10/3/1970
Inside-the-Park Home Run (2 all-time)	
IIISIUE-LIIE-FAIK NOIIIE KUII	inside-the-raik nonie kunkotsay, ALDS danie 2 vs. OAK, 10/4/2000
Pinch-hit Home RunDavis, WS Game 3 at ATL, 10/22/1991	Pinch-hit Home Runnever
Equit hit Camp Piorameki, ALDS Camp 1 at OAK 10/1/2002	Four-hit GameRodriguez, ALDS Game 2 at NYY, 10/6/2004
Four-hit GamePierzynski, ALDS Game 1 at OAK, 10/1/2002	
Five-hit Gamenever	Five-hit GameBlair, ALCS Game 3 vs. BAL, 10/6/1969
Two Hits, One InningMientkiewicz, ALDS Game 4 vs. OAK, 10/5/2002	Two Hits, One InningSpiezio/Kennedy, ALCS Game 5 at ANA, 10/13/2002
Two-Homer Game Gaetti, ALCS Game 1 vs. DET, 10/7/1987	Two-Homer GameThomas, ALDS Game 1 vs. OAK, 10/3/2006
(1 all-time)	(2 all-time)
Three-Homer Gamenever	Three-Homer GameKennedy, ALCS Game 5 at ANA, 10/13/2002
Back-to-back Home Runs Cuddyer/Morneau, ALDS Game 2 vs. OAK	(1 all-time) Back-to-back Home Runs Durham/Hatteberg, ALDS Game 3 vs. OAK
10/4/2006 (2 all-time)	
Three-Homer Inning never	Three-Homer InningCuellar/Buford/Powell, ALCS Game 1 vs. BAL
Tilled Hollier HillingHevel	10/3/1970 (1 all-time)
Walk-off Home RunPuckett, WS Game 6 vs. ATL, 10/26/1991	Walk-off Home RunTeixeira, ALDS Game 2 at NYY, 10/9/2009
	(1 all-time)
Leadoff Home Run	Leadoff Home RunJeter, ALDS Game 2 at NYY, 10/6/2004
Consecutive HRs to Lead Off Gamenever	Consecutive HRs to Lead Off GameDurham/Hatteberg, ALDS Game 3 vs. OAK
Pitcher Home RunGrant, WS Game 6 vs. LAD, 10/13/1965	Pitcher Home Run
- (1 dii tillo)	(1 dil tillo)
TWINS PITCHING:	OPPONENT PITCHING:
One-Hitternever	One-Hitternever
Two-Hitternever	Two-Hitternever
10+ Innings PitchedMorris (10.0 IP), WS Game 7 vs. ATL	10+ Innings Pitched McNally (11.0 IP), ALCS Game 2 at BAL
10/27/1991 (1 all-time)	
Complete GameMorris, WS Game 7 vs. ATL	Complete Game
Complete Game Shutoutworns, ws Game 7 vs. ATL	Complete Game ShutoutmcNany, ALCS Game 2 at BAL
TWINS MISCELLANEOUS:	OPPONENT MISCELLANEOUS:
Triple Playnever	Triple Playneve
Position Player Pitchingnever Three or more Stealsnever	Position Player Pitchingnever Three or more StealsDavis, WS Game 5 at LAD
THICE OF HIGHE SICERS	10/11/1965 (1 all-time)

TWINS POSTSEASON RECORDS

HOME RUN DATA

	BACK-T	O-BACK HOME RUN	5
ROUND	PLAYERS	PITCHER(S)	OPPONENT AND DATE (INNING)Game 2 vs. Oakland, October 4, 2006 (6th)
ALDS ALCS	Michael Cuddyer/Justin Morneau	Loaiza	Game 2 vs. Oakland, October 4, 2006 (6th) Game 2 vs. Baltimore, October 4, 1970 (4th)
ALU3	narilion killeprew/folly Oliva	wichally	Gaille 2 vs. Baitilliore, October 4, 1970 (4th)
		GRAND SLAMS	
ROUND	PLAYER	PITCHER	OPPONENT AND DATE (INNING)
WS	Dan Gladden	Forsch	
	Kent Hrbek	Dayley	
	LEAF	OFF HOME DIING	
DOUND		OFF HOME KONS -	OPPONENT AND DATE (INNING)
ROUND	PLAYER Perior Devices	PITCHER	at New York, October 3, 2017 (1st)
ALWC	Brian Dozier	Severino	at New York, October 3, 2017 (1st)
	MUL.	TI-HOMER GAMES -	H
ROUND			
ALCS	Gary Gaetti	Alexander	OPPONENT AND DATE (# OF HOME RUNS)Game 1 vs. Detroit, October 7, 1987 (2)
	DINC	U UIT UOME DIINC	
ROUND	PINU	U-UII UOME KOMO	ODDONENT AND DATE (INNINO)
ALCS	PLATEK Mike Degliegule	PIIUHEK	Come 2 at Taranta October 11 1001 (10th)
WS	Chili Davis.	Peña	OPPONENT AND DATE (INNING)
ARTON CONTRACTOR	FIRST I	POSTSEASON AT-BA	I .
	PLAYER FIRST I	POSTSEASON AT-BA	OPPONENT AND DATE (INNING)
	PLAYER Brian Dozier	PITCHER Severino	OPPONENT AND DATE (INNING) at New York, October 3, 2017 (1st)
ALWC	PLAYER Brian Dozier	PITCHER Severino	OPPONENT AND DATE (INNING) at New York, October 3, 2017 (1st)
ALWC ALCS	PLAYER Brian Dozier Eddie Rosario	PITCHER Severino	OPPONENT AND DATE (INNING) at New York, October 3, 2017 (1st) at New York, October 3, 2017 (1st) Game 1 vs. Detroit October 7, 1987 (2nd 5th)
ALWC ALCS	PLAYER Brian Dozier Eddie Rosario	PITCHER Severino	OPPONENT AND DATE (INNING) at New York, October 3, 2017 (1st)
ALWC ALCS	PLAYER Brian Dozier. Eddie Rosario	PITCHER Severino Severino Alexander Drysdale	at New York, October 3, 2017 (1st) at New York, October 3, 2017 (1st) at New York, October 3, 2017 (1st) Game 1 vs. Detroit, October 7, 1987 (2nd, 5th) Game 1 vs. Los Angeles, October 6, 1965 (2nd)
ROUND ALWC ALCS WS	PLAYER Brian Dozier	Severino Severino Severino Alexander Drysdale	at New York, October 3, 2017 (1st) at New York, October 3, 2017 (1st) at New York, October 3, 2017 (1st) Game 1 vs. Detroit, October 7, 1987 (2nd, 5th) Game 1 vs. Los Angeles, October 6, 1965 (2nd)

DATE :	SERIES	OPPONENT	W/L	FINAL	RUNS SCORED	NOTES
October 4, 1969	ALCS Game 1	at BAL	L	3-4 (12)	1 in bot 12th	Blair bunt single off Perranoski
October 5, 1969	ALCS Game 2	at BAL	L	0-1 (11)	1 in bot 11th	Motton single off Perranoski
October 7, 1987	ALCS Game 1	vs. DET	W	8-5	4 in bot 8th	Puckett 2B, Baylor 1B, Brunansky 2B
October 10, 1987 /	ALCS Game 3	at DET	L	6-7	2 in bot 8th	Sheridan two-run homer off Reardon
October 11, 1991 /	ALCS Game 3	at TOR	W	3-2 (10)	1 in top 10th	Pagliarulo pinch-hit home run off Timlir
October 20, 1991 \	WS Game 2	vs. ATL	W	3-2	1 in bot 8th	Leius home run off Glavine
October 22, 1991 \	WS Game 3	at ATL	L	4-5 (12)	1 in bot 12th	Lemke single off Aguilera
October 23, 1991 \	WS Game 4	at ATL	1	2-3	1 in bot 9th	Willard sac fly off Bedrosian
October 26, 1991 \	WS Game 6	vs. ATL	W	4-3 (11)	1 in bot 11th	Puckett home run off Leibrandt
October 27, 1991 \	WS Game 7*	vs. ATL	W	1-0 (10)	1 in bot 10th	Larkin single off Peña
October 11, 2002 /	ALCS Game 3	at ANA	L	1-2	1 in bot 8th	Glaus home run off Romero
October 6, 2004	ALDS Game 2	at NYY	L	6-7 (12)	2 in bot 12th	Rodriguez 2B off Nathan, Matsui sac fl
October 9, 2004 /	ALDS Game 4*	vs. NYY	L	5-6 (11)	1 in top 11th	Rodriguez scores on Lohse wild pitch
October 9, 2009	ALDS Game 2	at NYY	L	3-4 (11)	2 in bot 11th	Teixeira two-run homer off Mijares



...that Gary Gaetti and Eddie Rosario are the only two players in baseball history to homer in both their first major league at-bat and first Postseason at-bat. Gaetti and Tampa Bay's Evan Longoria (2008) are the only two players to homer in each of their first two career Postseason at-bats.

TWINS POSTSEASON LEADERS TO THE POSTSEASON LEADERS

ALL-TIME TOP FIVE

BATTING

		DAI	IINU —		
BATTING	AVERAGE [min. 30 at-bats]		GAMES		
.344	Steve Lombardozzi	1987	24	Greg Gagne	1987, 91
.338	Michael Cuddyer	2002, 03, 04, 06, 09, 10		Dan Gladden	
.333	Brian Harper	1991		Kent Hrbek	
.326	Chuck Knoblauch	1991		Kirby Puckett	1987, 91
.314		1965, 69, 70	22		2002, 03, 04, 06, 09, 10
AT-BATS			RUNS		
104	Dan Gladden		17	Dan Gladden	1987, 91
97		1987, 91	16		1987, 91
91		1987, 91	15		2002, 03, 04, 06
89		1987, 91	12		1987, 91
80		2002, 03, 04, 06	10		1987
HITS			DOUBL	FS	
30	Kirhy Puckett	1987, 91	8		2002, 03, 04, 06
29		1987, 91	6		1987, 91
25		2002, 03, 04, 06, 09, 10	5		1987, 91
24		2002, 03, 04, 06			2002, 03, 04
19		1987, 91			
HOME RI	INC		DIINC	BATTED IN	
5		1987, 91	16		1987, 91
4		1987, 91	15		
3			12		
3		1987	11		
		1987, 91	10		
		2002, 03, 04, 06	10	Greg Gagne	1987, 91
		1965, 69, 70			
	lony Uliva	1965, 69, 70			
WALKS			STRIKE	OUTS	
14	Harmon Killebrew	1965, 69, 70	23	Jacque Jones	
11	Kent Hrbek	1987, 91	22	Greg Gagne	
9	Dan Gladden	1987, 91	21	Corey Koskie	
8	Tom Brunansky	1987	18		
	Kirby Puckett	1987, 91	17	Kirby Puckett	1987, 91
		DITO			
Will Co.		PHU	HING —	Salasa Maria	
WINS	lack Morris	1001	GAMES	STARTED Brad Padko	2002 03 04 06

3 Bert Blyleven 1970, 87 Frank Viola 1987 2 Mudcat Grant 1965 Brad Radke 2002, 03, 04, 06 DISSES 3 Jim Kaat 1965, 70 Brad Radke 2002, 03, 04, 06 Johan Santana 2002, 03, 04, 06 2 Brian Duensing 2009, 10 Kyle Lohse 2002, 03, 04 Carl Pavano. 2009, 10 Rick Reed 2002, 03, 04 Brad Radke 2002, 03, 04, 06 ANNINGS PITCHED 6.1 Jack Morris 1991 5.0 Brad Radke 2002, 03, 04, 06 4.0 Johan Santana 2002, 03, 04, 06 4.1 Frank Viola 1988 8.1 Bert Blyleven 1970, 87 MALKS 0 Jack Morris 1998 8.1 Bert Blyleven 1970, 87 MALKS 0 Jack Morris 1991 Johan Santana 2002, 03, 04, 06 9 Dave Boswell 1965, 68 Scott Erickson 1999	WINS	Jack Morris199
Frank Viola 1987		
2	3	
Brad Radke	2	
OSSES 3 Jim Kaat 1965, 70 Brad Radke 2002, 03, 04, 06 Johan Santana 2002, 03, 04, 06 2 Brian Duensing 2009, 10 Kyle Lohse 2002, 03, 04 Carl Pavano 2009, 10 Rick Reed 2002, 03 NNINISS PITCHED 1991 6.1 Jack Morris 1991 5.0 Brad Radke 2002, 03, 04, 06 4.0 Johan Santana 2002, 03, 04, 06 1.1 Frank Viola 1998 1.2 194 1970, 87 VALKS 0 Jack Morris 1991 10 Johan Santana 2002, 03, 04, 06 190, 00 9 Dave Boswell 1965, 56 Scott Erickson 1991 8 Brad Radke 2002, 03, 04, 06 Frank Viola 1988	-	Brad Radke 2002 03 04 (
3 Jim Kaat 1965, 70 Brad Radke 2002, 03, 04, 06 Johan Santana 2002, 03, 04, 06 2 Brian Duensing 2009, 10 Kyle Lohse 2002, 03, 04 Carl Pavano. 2009, 10 Rick Reed 2002, 03 NNINGS PITCHED 6.1 Jack Morris 2002, 03, 04, 06 4.0 Johan Santana 2002, 03, 04, 06 1.1 Frank Viola 1987 8.1 Bert Blyleven 1970, 87 VALKS 0 Jack Morris 1991 Johan Santana 2002, 03, 04, 06 Scott Erickson 1991 8 Brad Radke 2002, 03, 04, 06 Scott Erickson 1991 8 Brad Radke 2002, 03, 04, 06 Frank Viola 1987		
Brad Radke	LOSSES	
Johan Santana 2002, 03, 04, 06	3	Jim Kaat
2 Brian Duensing 2009, 10 Kyle Lohse 2002, 03, 04 Carl Pavano 2002, 03 Rick Reed 2002, 03 NNINGS PITCHED 1991 6.1 Jack Morris 1991 5.0 Brad Radke 2002, 03, 04, 06 4.0 Johan Santana 2002, 03, 04, 06 1.1 Frank Viola 1987 8.1 Bert Blyleven 1970, 87 VALKS 0 Jack Morris 1991 Johan Santana 2002, 03, 04, 06 9 Dave Boswell 1965, 65 Scott Erickson 1991 8 Brad Radke 2002, 03, 04, 06 Frank Viola 1988 Brad Radke 2002, 03, 04, 06 Frank Viola 1988		Brad Radke2002, 03, 04, 0
Kyle Lohse	0	
Carl Pavano. 2009, 10	2	
Rick Reed		
NNINGS PITCHED 1916 1920 1930 1940		
6.1 Jack Morris		RICK Reed2002, (
5.0 Brad Radke 2002, 03, 04, 06 4.0 Johan Santana 2002, 03, 04, 06 1.1 Frank Viola 1988 8.1 Bert Blyleven 1970, 87 /ALKS 0 Jack Morris 1991 Johan Santana 2002, 03, 04, 06 9 Dave Boswell 1955, 56 Scott Erickson 1991 8 Brad Radke 2002, 03, 04, 06 Frank Viola 1987		
4.0 Johan Santana 2002, 03, 04, 06 1.1 Frank Viola 1987 8.1 Bert Blyleven 1970, 87	36.1	
1.1 Frank Viola 1987 1	35.0	Brad Radke2002, 03, 04, 0
Nation	34.0	Johan Santana2002, 03, 04, 0
VALKS 1991 0 Jack Morris 1991 Johan Santana 2002, 03, 04, 06 9 Dave Boswell 1965, 69 Scott Erickson 1991 8 Brad Radke 2002, 03, 04, 06 Frank Viola 1987	31.1	
0 Jack Morris 1991 Johan Santana 2002, 03, 04, 06 9 Dave Boswell 1965, 66 Scott Erickson 1991 8 Brad Radke 2002, 03, 04, 06 Frank Viola 1987	28.1	Bert Blyleven
Johan Santana	WALKS	
9 Dave Boswell	10	
Scott Erickson 1991 8 Brad Radke 2002, 03, 04, 06 Frank Viola 1987		Johan Santana2002, 03, 04, 0
8 Brad Radke	9	Dave Boswell
Frank Viola		
	8	Brad Radke2002, 03, 04, 0
David West		
		David West

u		8
GAMES ST	ARTED	
6	Brad Radke	6
5	Jack Morris	1
	Jack Morris 199 Johan Santana 2002, 03, 04, 0	6
	Frank Viola	7
4	Bert Blyleven	
	Jim Kaat	0
	Kevin Tapani	1
ERA [min.	10 innings)	
1.35	Dave Boswell	9
1.65	Eric Milton	3
2.23	Jack Morris	1
2.70	Jeff Reardon	7
2.74	Mudcat Grant	
SAVES		
5	Rick Aguilera	1
3	Eddie Guardado	
	Jeff Reardon	
1	Juan Berenguer	
	Joe Nathan	4
STRIKEOU	TS CONTROL OF THE CON	
32	Johan Santana2002, 03, 04, 0	
25	Frank Viola	
23	Bert Blyleven	
22	Jack Morris	
17	Brad Radke	6

Victory starts with believing in yourself.



At U.S. Bank, we proudly cheer on sports teams from amateur to professional. Athletics teach us to set goals and accomplish them through hard work, dedication and teamwork. We know that when you set out to achieve a goal, you're making possible happen in our community. usbank.com/communitypossible

U.S. Bank is proud to support as the Official Bank of the Minnesota Twins.









MINOR LEAGUES



MINOR LEAGUE INFORMATION

MINNESOTA TWINS - MINOR LEAGUE DEPT.

Target Field 1 Twins Way Minneapolis, MN 55403 P: (612) 659-3811 F: (612) 659-4026



MINNESOTA TWINS - SPRING TRAINING

CenturyLink Sports Complex 14110 Six Mile Cypress Pkwy. Ft. Myers, FL 33912 P: (239) 479-6400

MINNESOTA TWINS MINOR LEAGUE SYSTEM

Director, Minor League Operations	Jeremy Zoll
Assistant Director, Minor League Operations	
Senior Manager, Minor League Operations	
Manager, Florida Operations	
Assistant, Florida Operations	
Senior Advisor, Player Development	Bob McClure
Senior Advisor, Player Development	

MINOR LEAGUE INSTRUCTORS

가게 오늘이 10시간으로 하는 그리고 하는 사람들이 아니는 사람들이 되었다.	
Field Coordinator	Edgar Varela
Ditabing Coordinator	Doto Mold
Assistant Pitching Coordinator	J.P. Martinez
Hitting Coordinator	Peter Fatse
Hitting Instructor	Tony Oliva
Assistant Pitching Coordinator Hitting Coordinator Hitting Instructor Infield and Baserunning Coordinator Outfield Coordinator	Billy Boyer
Outfield Coordinator	Mike Quade
Catching Coordinator	lanner Swanson
Latin America Coordinator	lose Marzan
Athletic Training and Rehab Coordinator	Chad Jackson
Latin American Medical Coordinator	Ayel I one?
Strength and Conditioning Coordinator	David Rak
Rehab Pitching Coach	Peter Larson
Strength and Conditioning Coordinator. Rehab Pitching Coach Video Coordinator.	Tyler Schmitz
Equipment Manager	Matt Cheesman

TWINS 2018 ORGANIZATIONAL STANDINGS

TEAM Rochester	LEAGUE International	LEVEL Triple-A	WON-LOST 64-76 (North Division)	STANDINGS Tied Fourth	GB/GA -20.0
Chattanooga	Southern	Double-A	36-33 First Half (North Division) 29-39 2nd Half (North Division) 65-72 Season Total (North Division)	Third Fifth Fifth	-3.0 -12.0 -12.5
Ft. Myers^	Florida State	High-A	28-40 1st Half (South Division) 40-29 2nd Half (South Division) 68-69 Season Total (South Division)	Fifth Tied First Fourth	-13.0 +4.0 -9.0
Cedar Rapids*	Midwest	Low-A	32-37 1st Half (Western Division) 45-25 2nd Half (Western Division) 77-62 Season Total (Western Division)	Tied Fifth First Second	-7.5 +4.0 -3.5
Elizabethton#	Appalachian	Rookie	39-27 (West Division)	First	+7.0
GCL Twins	Gulf Coast	Rookie	32-24 (South Division)	Third	-1.5
DSL Twins	Dominican Summer League	Rookie	50-22 (South Division)	Second	-1.0

[^] Ft. Myers defeated Daytona 3-1 to win the Florida State League Championship.

TWINS MINOR LEAGUE STADIUMS PLAYING DIMENSIONS & ATTENDANCE FIGURES

		DIMENSIONS					ATTENDANCE		
CITY	NAME	SURFACE	LF	CF	RF	TOTAL	DATES	AVERAGE	
Rochester	Frontier Field	Natural	335'	402'	325'	437,974	67	6,537	
Pensacola	Blue Wahoos Stadium (Admiral Fetterman Field)	Natural	342'	400'	333'	300,002*	69	4,348	
Ft. Myers	Bill Hammond Stadium	Natural	330'	405'	330'	123,882	67	1,849	
Cedar Rapids	Veterans Memorial Stadium	Natural	315'	400'	325'	160,165	68	2,355	
Elizabethton	Joe O'Brien Field	Natural	339'	399'	322'	15,329	29	529	
Ft. Myers (GCL Twins)	CenturyLink Sports Complex	Natural	330'	405'	330'				

^{*} Cedar Rapids lost 0-2 in the Western Division Championship to Peoria.

[#] Elizabethton defeated Princeton 2-0 to win the Appalachian League Championship.

2018 MINOR LEAGUE RECAP



ROCHESTER (64-76, Triple-A, International League) — The Red Wings finished tied for fourth in the International League North Division with a record of 64-76. Thirty seven different players recorded an at-bat with the Red Wings, while 30 different players threw a pitch for Rochester's strength was on the mound, leading the league in ERA (3.39) as 14 pitchers who made an appearance with the Red Wings also made an appearance at the big league level. Right-handed pitcher Zack Littell led the team in innings (106.0) and strikeouts (98), while lefty Stephen Gonsalves was the

team leader among starters in ERA (2.96) and wins (9). Both performed well enough in Triple-A to earn major league appearances. The Red Wings had trouble generating offense as they finished last in the league in batting average (.227), 18 points lower than the next closest team (Lehigh Valley), and scored only 485 runs, 48 fewer than the next closest team (Charlottle). First baseman Kennys Vargas led the team in home runs (21) and RBI (73). Vargas finished third in the International League in home runs and fifth in RBI and was named a Postseason All-Star. Right-handed pitcher Nick Anderson was named a Mid-Season All-Star after going 5-2 with a 3.38 ERA over 26 appearances in the first half of the season.



CHATTANOOGA (65-72, Double-A, Southern League) — The Lookouts finished last in the Southern League North Division, missing the playoffs after winning the Southern League in 2018. Chattanooga utilized power to generate offense, ranking fourth in the Southern League in slugging percentage (.387) and home runs (107), while finishing third in RBI (560). On the mound, the Lookouts were among the best in getting their opponents to swing and miss, striking out 1,272 batters on the year, second-most in the league. The Lookouts ranked fifth in ERA (3.85) and allowed the third-fewest walks in the league (419). At the plate, shortstop Nick Gordon, first baseman Zander Wiel and outfielder Brent Rooker terrorized opposing Southern League pitchers. Gordon hit .333 in 42 games with 20 RBI and 22 runs scored and

was named a Mid-Season All-Star before being promoted to Triple-A Rochester. Wiel finished the year hitting .311, which was second among all qualified hitters in the league, while Rooker led the league in RBI (79) and was second in home runs (22). Right-handed pitcher Omar Bencomo paced the Lookouts in innings (120.0) and ERA (3.45), which was fifth-best in the league, and was named a Mid-Season All-Star. Left-handed pitcher Lewis Thorpe was named to the World Team for the 2018 SiriusXM Futures Game.



FT. MYERS (68-69, High-A, Florida State League) — The Miracle captured their first Florida State League title since 2014 after finishing the year 68-69 overall, but clinched a playoff spot in the second half of the season with a 40-29 mark. The Miracle cruised their way through the Florida State League playoffs, sweeping Palm Beach in the first round, 2-0, and claiming the title over Daytona in four games. The Miracle were helped in the second half of the season by the promotions of outfielder Alex Kirilloff and right-handed pitcher Brusdar Graterol. In 65 games with Ft. Myers, Kirilloff proved to be one of the best hitters in the league by hitting .362 (94-for-260) with 24 doubles, seven home runs and 45 RBI. Kirilloff was named the Florida State League Player of the Month for July, hitting .396 (40-for-101) with

16 XBH and 20 RBI. Kirilloff was also named to Team USA for the 2018 SiriusXM Futures Game, where he went 2-for-2 with a run scored at Nationals Park. The Miracle's strength throughout the year, though, was on the mound, where right-handed pitcher Charlie Barnes, and later Graterol, were dominant. Barnes finished third in the league in ERA (2.81) and eighth in innings pitched (118.1), while Graterol went 5-2 with a 3.12 ERA (60.2 IP, 21 ER) and 56 strikeouts in 11 starts down the stretch.



CEDAR RAPIDS (77-62, Low-A, Midwest League) — The Kernels finished the regular season 77-62 and qualified for the postseason for the sixth-straight campaign. Cedar Rapids defeated Beloit, 2-0, in the first round of the MWL playoffs before falling to Peoria in the semifinals, 2-0. Offensively, Cedar Rapids was among the best in the league as their collective .265 average was third-best in the MWL. Outfielder Alex Kirilloff and shortstop Royce Lewis wreaked havoc on the league, hitting .333 (84-for-252) and .315 (93-for-295), respectively, before both being promoted to Ft. Myers. Kirilloff and Lewis were both named Mid-Season All-Stars. Kirilloff was also named MWL Player of the Month for

May after hitting .360 (41-for-114) with 19 XBH and 25 runs scored. On the mound, Cedar Rapids ranked third in the league in team ERA (3.40) thanks to strong years from righty Brusdar Graterol (3-2, 2.18 ERA), righty Edwar Colina (7-4, 2.48 ERA) and lefty Blayne Enlow (3-5, 2.36 ERA). The Kernels also saw the Twins top two overall 2018 draft picks make appearances. Outfielder Trevor Larnach hit .297 (27-for-91) in 24 games, while catcher Ryan Jeffers hit .298 (40-for-139) in 36 contests and was named Player of the Week for the week of August 4.



ELIZABETHTON (39-27, Rookie Advanced, Appalachian League)— The Elizabethton Twins secured their second-consecutive Appalachian League championship after defeating Kingsport 2-1 in the league semifinals and sweeping Princeton 2-0 in the championship series. Elizabethton finished first in the West Division with a record of 39-27 thanks to an offense that hit .280 collectively, second-best in the league. 2018 second-round draft pick Ryan Jeffers led the offense, hitting .422 (43-for-102) with seven doubles, three home runs and 16 RBI in 28 games with the E-Twins. Fellow 2018 draftees, first- and fourth-round selections Trevor Larnach and DaShawn Keirsey, hit .311 (19-

for-61) and .301 (31-for-103), respectively. First baseman Chris Williams led the league with 15 home runs. On the mound, Elizabethton was led by Luis Rijo, who was acquired in a mid-season trade. The right-handed Rijo was 5-1 with a 2.05 ERA (48.1 IP, 11 ER) in 10 games (eight starts), while righties Andrew Cabezas (2.74 ERA in 11 appearances) and Austin Shulfer (1.58 ERA in 11 outings) solidified the pitching staff.

GCL TWINS (32-24, Rookie, Gulf Coast League) — The GCL Twins finished the year 32-24, third place in the Southern Division but only 1.5 games behind the GCL Red Sox for first place. The Twins pitching staff was impressive throughout the summer, ranking second in the league in ERA (3.04) and WHIP (1.29), while ranking fifth in strikeouts (468). On the mound, the Twins were led by right-hander Prelander Berroa, whose 2.29 ERA (39.1 IP, 10 ER) was the best among the team's starting pitchers. Lefty Donny Breek was also solid, going 2-1 with a 2.89 ERA (37.1 IP, 12 ER) over 10 appearances (eight starts). Offensively, the Twins were middle-of-the-road, as their .253 team average was tied for eighth in the league. Catcher Janigson Villalobos led the offense with a .310 (26-for-84) average, along with a .363 OBP and 15 RBI.

DSL TWINS (50-22, Rookie, Dominican Summer League) — The DSL Twins finished 50-22, only 1.0 game back of the DSL Cardinals Blue for first place in the South Division. The Twins were among the best at the plate, hitting .271 while slugging .422, both good for second-best in the league, while also finishing sixth in team on-base percentage (.366). The Twins also led the league with 66 triples and ranked seventh with 132 stolen bases. Victor Heredia paced the offense, hitting .330 (77-for-233) with eight home runs and 56 RBI, which ranked seventh, tied for eighth and second in the league, respectively. Ruben Santana also ranked ninth in the league in average (.324), while collecting 30 RBI and 44 runs scored. The Twins finished with a 3.75 ERA (621.1 IP, 259 ER), which was 21st in the league. The Twins favored the strikeout this year, striking out 623 batters, fifth-best in the league. Right-hander Anthony Escobar paced the Twins with a 1.10 ERA (57.1 IP, 14 ER) and was 5-1 in 14 games (10 starts).

TWINS MINOR LEAGUE COORDINATORS

Borr Twir Hitti

EDGAR VARELA

MINOR LEAGUE FIELD COORDINATOR

Born August 9, 1980 in Los Angeles, CA...wife, Emely...sons, Eli and Evan...daughter, Elliana...begins his second season as the Twins minor league field coordinator, after a 10-year stint with the Pittsburgh organization...was the Pirates Latin American Hitting Coordinator in 2017...managed the Gulf Coast League Pirates to a 22-34 record and a second-place finish in 2016...spent previous two seasons as the manager with Bristol...was a coach with Bradenton in 2013 after spending 2012 campaign with West Virginia...spent 2011 season with State College and 2009-2010 campaigns with West Virginia...began his coaching career in 2008 with the GCL Pirates...originally selected by the Chicago White Sox in the 31st round of the 2002 First-Year Player Draft and made professional debut with Bristol in the Appalachian League that summer...primarily a third baseman during his playing days, but also made several appearances at first base...traded to the Diamondbacks on July 6, 2003 and spent parts of three seasons in

Arizona's farm system...began 2006 campaign with the Reno Silver Sox in the independent Golden League...signed by Marlins as a minor league free agent on July 17, 2006 and finished playing career with Jupiter in Florida organization...is a 1998 graduate of San Gabriel (CA) High School...is also a baseball alumnus and graduate of Long Beach State (CA) University.

PETE MAKI

MINOR LEAGUE PITCHING COORDINATOR



Born July 29, 1982 in Lufkin, TX...wife, Lisa...sons, Will, Cal and Lyle...begins his second season as the Twins minor league pitching coordinator...spent previous two seasons (2016-17) at Duke University as an assistant coach...joined the Duke baseball staff in July of 2015 and served as the team's pitching coach, helping the 2016 Blue Devils make the program's first NCAA tournament appearance since 1963...in 2016 Duke's pitching staff ranked fourth in the ACC with a 3.79 ERA, while three Blue Devil pitchers were selected in the 2016 First-Year Player Draft...had an eight-year stay at Columbia University from 2008-15, the first four as assistant coach before being promoted to associate head coach in 2012...the Lions captured four ly League titles during his tenure and had a pitcher taken in the First-Year Player Draft in each of his final four seasons, after sending a total of six pitchers to the draft prior to his time on campus...served as an assistant coach at the University of New Haven from 2006-07...is a 2004

graduate of Franklin & Marshall College in Lancaster, PA, where he lettered four seasons as a left-handed pitcher...graduated in 2004 with a bachelor's degree in psychology and sociology...as a senior, recorded six saves, posted a team-best 3.42 ERA and was named the squad's Cy Young award winner.

J.P. MARTINEZ

ASSISTANT MINOR LEAGUE PITCHING COORDINATOR



Born June 8, 1982 in Metairie, LA...wife, Kate...begins his fifth season in the Twins organization and second as assistant minor league pitching coordinator...began coaching career as the pitching coach for the CGL Twins in 2015 and spent two seasons (2016-17) in the same role at Single-A Cedar Rapids...spent 2013-14 as head coach at Pope John Paul II High School in Sidell, LA...was the Twins ninth-round selection in the 2004 First-Year Player Draft and pitched four seasons in the Minnesota farm system (2004-07)...spent the 2008 campaign in the Baltimore organization...compiled a career 17-14 minor league record with a 3.36 ERA (340.2 IP, 127 ER), 357 strikeouts and 40 saves in 203 appearances (two starts)...attended Louisiana State University and the University of New Orleans.

PETER FATSE

MINOR LEAGUE HITTING COORDINATOR



Born August 3, 1987 in Holyoke, MA...wife, Melissa...daughter, Brooke and son, Bryce...begins his first season with the Twins organization and his first in a coaching role with a major league club...founded Advanced Performance Academy, LLC in 2010 and spent the past eight years as its director of player development, training hitters from the youth to major league ranks...among APA's recent clients is Arizona starting shortstop and fellow UConn product Nick Ahmed, who set full-season career highs in 2018 with 33 doubles, 16 homers, 70 RBI, a .411 slugging percentage and a .700 OPS...originally selected by Milwaukee in the 24th round of the 2009 First-Year Player Draft, spending two years as a utility player in the Brewers system...also played two years of independent ball before signing a minor league deal with Baltimore in 2012, but did not appear in a game for the Orioles organization...played three years at the University of Connecticut...a two-time NEIBA New England College Baseball All-Star, he was named Player of the

Game at the 2009 event, which also featured Huskies outfielder and major league All-Star George Springer.

MIKE OUADE

MINOR LEAGUE OUTFIELD COORDINATOR



Gregory Mike Quade (KWAH-dee)...born March 12, 1957 in Evanston, IL...entering his second season as the Twins minor league outfield coordinator after three campaigns as the manager at Triple-A Rochester...spent 2014 as a roving outfield and baserunning instructor for the New York Yankees...prior to that, he served as Chicago Cubs manager from 2010-11, posting a record of 95-104 (472)...won his first game as a major league manager on August 23, 2010 at Washington, a 9-3 victory...was a Cubs coach from 2007-10, Triple-A lowa (Cubs) manager from 2003-07, Oakland Athletics first base coach from 2000-02 and a minor league manager at various levels from 1985-99...owns a career minor league managerial record of 1,445-1,352 (.517) in 20 seasons, including a 238-192 (.553) mark at the helm of the Red Wings...is a two-time Manager of the Year award winner (1991 for Double-A Harrisburg and 1993 for Triple-A Ottawa)...in 1999 led Triple-A Vancouver (Ås) to the Pacific Coast League championship and the

Triple-A World Series championship...won the Midwest League title as West Michigan's (As) manager in 1996...won his 1,000th game as a minor league manager on April 18, 2004 with the lowa Cubs in New Ofleans...drafted by Pittsburgh in the 22nd round of the 1979 First-Year Player Draft...played college baseball for the University of New Orleans...spent five seasons in Pittsburgh's minor league system and ended his playing career in 1982...had a career .264 average with 45 doubles, 12 triples, five home runs and 128 RBI in 424 minor league games.

TWINS MINOR LEAGUE COORDINATORS



TANNER SWANSON

MINOR LEAGUE CATCHING COORDINATOR

Wife, Laura...daughters, Tatum and Harper...begins his second season as the Twins minor league catching coordinator...spent previous nine years at various levels of collegiate baseball, including a five-season stint as volunteer assistant coach at the University of Washington (2013-17)...during his tenure, UW catchers garnered three All-Pac 12 Conference selections, while two were selected in the top-three rounds of the First-Year Player Draft...attended UW as a graduate manager for the 2011-12 seasons and, after briefly ascending into the role of Director of Baseball Operations, moved into a coaching position in the fall of 2012...prior to UW, was the head baseball coach at Green River Community College in Auburn, WA, for the 2011 season...was a lecturer in the School of Physical Education and School Health, while also serving as an assistant coach at his alma mater, Central Washington University, in 2010...in 2009, he was an assistant coach at Everett Community College and in 2008, he taught and coached baseball at Sultan

High School...grew up in Roslyn, WA, where he attended Cle Elum-Roslyn High School, graduating in 2001...went to Green River for one season and Everett CC for another, earning All-NWAACC honors as a sophomore in 2003...transferred to CWU, where he was an academic all-conference selection... earned a Bachelor of Science in Physical Education and School Health from CWU.



BILLY BOYER

MINOR LEAGUE INFIELD AND BASERUNNING COORDINATOR

Born March 8, 1984 in Auburn, WA...wife, Savanna...three daughters (Paisley, Braelyn and Jovie), and son (Wrigley)...begins his first season with the Twins organization and his first in a coaching role with a major league club...spent 2018 as an assistant coach at Seattle (WA) University...served two years (2016-17) at the University of Washington as an undergraduate manager...was an assistant coach from at Pierce Community College in Tacoma, WA from 2012-15, helping the team to a NWACC title...also spent time on the staffs at Green River College in Auburn, WA and Tacoma (WA) Community College...was selected by the Anaheim Angels out of Enumclaw (WA) High School in the 19th round of the 2003 First-Year Player Draft...played three seasons in the Angels' minor league system, rising to the Triple-A level in 2004.



JINSÉ MARZÁN

LATIN AMERICA OPERATIONS COORDINATOR

Born November 5, 1965 in Rio Piedras, PR...wife, Marvilla...sons, Jonah and Sebastian...resides in Ft. Myers, FL...begins his 15th year as the Twins Latin America operations coordinator after managing Ft. Myers for five seasons (2000-04)...this is his 33rd season with the Twins organization, as a player or coach...has a career minor league managerial record of 641-579 (.525)...managed Single-A Quad City in 1999 and Single-A Ft. Wayne in 1998, leading both teams to the playoffs...managed Rookie Elizabethton in 1996-97...coached for Single-A Ft. Myers in 1995 and managed the Gulf Coast League Twins in 1993-94...began coaching career in 1992 as a coach for the GCL Twins...was selected by Minnesota in the 16th round of the 1987 First-Year Player Draft from Florida State University...named best defensive first baseman by California League managers while playing for Visalia in 1989...retired from playing after the 1991 season.



CHAD JACKSON

HEAD MINOR LEAGUE ATHLETIC TRAINER AND REHAB COORDINATOR

Born May 5, 1971...wife, Pauline...daughter, Payten...resides in Cape Coral, FL...begins his 18th season in the Twins organization and seventh as the minor league athletic training and rehab coordinator...spent the previous two seasons as the head trainer for Triple-A Rochester...prior to his time with the Red Wings, spent six seasons with Double-A New Britain, one season with Single-A Quad Cities and two seasons with Rookie Elizabethton...also served as the head athletic trainer for Navigantes de Magallanes from 2005-08...interned for the Chicago Cubs (1996) and the Cleveland Indians (2001)...earned a BA in Physical Education and Exercise Science with specialization in Athletic Training from John Carroll University (0H) in 1993...earned a Master's of Science in Physical Education with specialization in Athletic Training from Ohio University in 1995.



DAVID RAK

MINOR LEAGUE STRENGTH AND CONDITIONING COORDINATOR

Born August, 1989...fiancée Suzanne...resides in Ft. Myers, FL...begins his third season in the Twins organization...prior to joining the Twins, spent four years at the University of Washington as an assistant strength and conditioning coach...earned a Masters in Education with a concentration in coaching from Boston University and a B.S. in Exercises Physiology from UMass Lowell.

MINOR LEAGUE TRAINERS

	3 1 1 12 100
Minor League Medical Coordinator	Chad Jackson
Rochester Red Wings	Chris Johnson
Pensacola Blue Wahoos	Davev LaCroix
Ft Myers Miracle	Ron Myore

Cedar Rapids Kerne	elsTyler Blair
Elizabethton Twins .	Matt Kalies
GCL Twins	Asja Morello
DSL Twins	Carlos Frías, Wladimir Morales



TRIPLE-A ROCHESTER

ROCHESTER RED WINGS

International League - Triple-A (17th year) 2018 Record: 64-76 (T4th in North)

Major League Totals

One Morrie Silver Way Rochester, New York 14608 (585) 454-1001 FAX: (585) 454-1056

President/CEO	Naomi Silver
General Manager	Dan Mason
Media Relations	Nate Rowan

Stadium	Frontier Field
Capacity	10,840
Manager	
Hitting Coach	Javier Valentin
Pitching Coach	Stu Cliburn
Bullpen Coach	Mike McCarthy
Trainer	Chris Johnson
Strength and Conditioning Coach	Jacob Dean



JOEL SKINNER Manager

Born 2/21/61 in La Jolla, CA... wife, Jennifer...four children (Kate, Erin, Tara and Cameron)...entering his second season in the Twins organization, both at the helm of Rochester...has managed 13 minor league seasons since 1995,

combining to go 924-843 (.523), and also served as interim manager of the Indians in 2002, leading Cleveland to a 35-41 record after Charlie Manuel was fired on July 11...was away from baseball in 2017 but spent the previous five seasons managing in the White Sox organization with Single-A Winston-Salem (2016) and Triple-A Charlotte (2012-15)...named Minor League Manager of the Year by Baseball America and The Sporting News while leading Triple-A Buffalo to the International League North Division title in 2000. and by USA Today Baseball Weekly in 1998 with Double-A Akron... won the 1995 New York-Penn League Championship with Short-A Watertown, earning Manager of the Year honors that season and again in 1997 with Single-A Kinston of the Carolina League... managed Double-A Akron (2010, 1998-99) and Single-A Columbus (1996)...was on Cleveland's staff as bench coach (2006), third base coach (2001-02, 03-05, 07-09) and catching instructor (1994) and also served as Oakland's bench coach in 2011...managed Team USA at the All-Star Futures Game in 2000 and 2015...played parts of nine major league seasons with the White Sox (1983-86), Yankees (1987-88) and Indians (1989-91)...was originally drafted by Pittsburgh in the 37th round of the 1979 June Amateur Draft.



STU CLIBURN Pitching Coach

Born December 19, 1956...wife, Cyndi... resides in Ft. Myers, FL...returns for the fourth consecutive season as the pitching coach for Rochester, where he also spent the 2006-08 campaigns...spent 14 seasons as pitching coach at the Twins Double-A affiliate, 1999-2005 and 2009-15...2019 marks his 28th season in the Twins organization...

was pitching coach for Single-A Ft. Myers in 1998 and was pitching coach for Wilmington of the Maryland Fall League in 1998...pitching coach for Single-A Ft. Wayne 1994-97...pitching coach for Scottsdale in 1996 Arizona Fall League...pitching coach for Rookie Elizabethton in 1993...pitching coach for California's Single-A affiliate Palm Springs 1991-92...selected by Pittsburgh in fourth round of the 1977 First-Year Player Draft from Delta State University (MS)...signed as free agent by California in 1982...was 9-3 with a 2.09 ERA and six saves in 1985...was named the Angels Rookie of the Year by the Baseball Writers Association of Southern California and finished fifth in American League Rookie of the Year voting that same season.

RECORD AS MANAGER

Year	Club	League	W	L	Pct.	Finish (Div./Overall)
1995	Watertown	New York-Penn	46	27	.630	3rd
1996	Columbus	South Atlantic	79	63	.556	4th
1997	Kinston	Carolina	87	53	.621	1st
1998	Akron	Eastern	81	60	.575	3rd
1999	Akron	Eastern	69	71	.489	7th
2000	Buffalo	International	86	59	.593	1st
2002	CLEVELAND	AMERICAN	35	41	.461	7th
2010	Akron	Eastern	71	71	.500	7th
2012	Charlotte	International	83	61	.576	3rd
2013	Charlotte	International	65	78	.455	12th
2014	Charlotte	International	63	81	.438	14th
2015	Charlotte	International	74	70	.514	7th
2016	Winston-Salem	Carolina	56	83	.403	6th
2018	Rochester	International	64	76	.457	T4th
Minor League Totals			924	843	.523	

POSTSEASON PLAY

35 41

461

Year	Club	League	W	L	Pct.	Finish
1995	Watertown	New York-Penn	2	1	.667	Champions
1996	Columbus	South Atlantic	2	3	.400	Lost to Savannah in 2nd round
1997	Kinston	Carolina	1	3	.250	Lost in finals
1998	Akron	Eastern	1	3	.250	Lost in 1st round
2000	Buffalo	International	1	3	.250	Lost in 1st round
2012	Charlotte	International	3	4	.429	Lost in finals
Postse	ason Totals		10	17	.370	



JAVIER VALENTIN

Born September 19, 1975 in Manati, PR... younger brother of former major league infielder Jose Valentin...begins his fifth season as a coach in the Twins organization and first with Rochester...spent the past two campaigns (2017-18) as hitting coach at Double-A Chattanooga and served in the same role for the GCL Twins from 2015-16...

drafted by the Twins in the third round of the 1993 First-Year Player Draft... played 17 seasons of professional baseball and 10 in the majors...hit .251 with 45 home runs and 210 RBI in 631 ML games with Minnesota (1997-1999 and 2002), Tampa Bay (2003) and Cincinnati (2004-08).



MIKE McCARTHY

Born November 18, 1987...begins his second season with Rochester...drafted in the 14th round by Boston in 2011...pitched six minor league seasons, going 28-27 with a 4.57 ERA...attended California State University, Bakersfield...was instrumental in building CSUB's baseball team from the ground up...

Mention All-America accolades in 2011...field coordinator for Baseball Miracles, an international organization that teaches baseball and softball to kids experiencing economic and environmental disadvantages...received an Association of Professional Ball Players of America scholarship and earned an MBAwith a concentration in Global Management from the University of Phoenix.

DLAVED	4110			018	KULIII		TINAL	JIAII		- Tib	P.D.	0.0	CD	0.0	
PLAYER Astudillo, Willians	AVG .276	G 78	286	30	H 79	2B 17	3B HR 1 12	RBI 38	SF SH 3 1	HB 7	10	SO	SB 7	CS 4	E 0 6 .3
		/8 9	38	30			1 3	. 38 8		/	10		/	4	1 .3
Austin, Tyler Buss, Nick	.263	47	159	1/	10 38	2 8	1 2	0	0 0	3	1 14	10 36	U	1	2 .3
Buxton, Byron	.272	35	136	22	37	11	1 /	1/	n n	3	9	42	1	<u>1</u>	1 .3
Carter, Chris	.187	36	123	18	23	8	0 7	15	1 0	1	19	43	0	0	0 .2
Cave, Jake	.269	59	216	26	58	9	1 6	28	4 0	4	26	55	4	2	1 .3
Corcino, Edgar	.261	29	88	8	23	4	1 2	6	1 0	0	4	21	0	0	1 .2
Curtis, Jermaine	.200	42	130	14	26	4	0 1	10	3 0	8	24	33	3	0	2 .3
Featherston, Taylor	.167	55	180	17	30	4	2 4	21	4 2	7	20	70	7	1	9 .2
Field, Johnny	.135	10	37	1	5	1	0 0	1	0 0	1	2	8	1	0	1 .2
Gordon, Nick	.212	99	382	40	81	13	4 2	29	1 1	3	23	82	13	3	7 .2
Granite, Zack	.211	68	237	28	50	8	0 0	4	1 1	2	22	28	9	4	4 .2
Graterol, Juan	.284	34	116	12	33	6	0 0	10	1 0	4	2	3	0	0	5 .3
Grossman, Robbie	.455	3	11	1	5	1	0 0	3	1 0	0	1	1	0	0	0 .4
Hazelbaker, Jeremy	.188	35	96	14	18	4	2 3	9	0 0	l	16	38	5	0	0 .3
Kemmer, Jon	.224	39	125	17	28	8	1 4	18	0 0	4	11	37	2	0	1 .3
Kerrigan, Jimmy	.300	4	10	2	3	0	0 1	<u>†</u>	0 0		2	2	0	0	0 .4
LaMarre, Ryan	.313	13	48	5	15	4	1 0	5	0 0	<u>l</u>	5	15	1	0	1 .3
Mauer, Joe	.000	3	10	0	0	0	0 0	0	0 0	0	0	2	0	0	0 .0
Miller, Sean	.091	10	33	0	3	0	0 0	1.0	0 0	1	1	8	0	0	0 .1
Motter, Taylor	.182	47	159	23	29	10	1 5	14	1 0	1	22	37	3	4	2 .2
Pacheco, Jordan	.163	30	92	10	15	3	0 0	2 3	0 0	3	7	15	0	0	3 .2
Perez, Alex Petit, Gregorio	.244	79	45 284	31	11 76	<u>2</u> 12	1 1	29	3 E	0	17	10 47	0	1	1 .3 8 .3
	.462	4	13				1 0	0	0 0	0	2	2	4	1	0 .5
Polanco, Jorge Ramsey, James	.240	22	75	10	6 18	0 2	0 0	6	0 0	1	6	30	1	1	0 .3
Reginatto, Leonardo	.207	61	203	18	42	8	1 2	21	3 2	2	12	51	3	2	4 .2
Rupp, Cameron	.141	21	64	5	9	0	0 3	6	1 0	<u>۲</u>	11	32	0	0	4 .2
Sano, Miguel	.267	9	30	2	8	1	0 2	5	0 0	0	6	8	0	0	1 .3
Sawyer, Wynston	.318	23	66	13	21	2	0 1	11	1 0	5	11	16	0	0	1 .4
Stassi, Brock	.211	32	114	14	24	6	0 2	13	1 0	3	15	28	0	1	2 .3
Tademo, Victor	.250	1	4	0	1	0	0 0	0	0 0	0	0	1	0	0	1 .2
Vargas, Kennys	.240	130	463	41	111	23	0 21	73	7 0	5	58	133	0	0	3 .3
Wade, LaMonte	.229	74	253	24	58	9	3 4	21	0 0	3	38	54	5	1	3 .3
Wiel, Zander	.196	15	51	5	10	0	1 3	7	2 0	2	3	13	1	0	0 .2
Wilkins, Andy	.162	22	74	5	12	2	0 2	8	0 0	0	6	23	1	0	1 .2
Wilson, Bobby	.125	11	40	2	5	1	0 0	3	1 1	0	3	13	0	0	0 .18
TEAM TOTAL	.227	140	4491	485	1021	193	24 97	454	13 13	79	433	1061	78	26	88 .3
DITOUED											0000				BK B
PITCHER	107 1	FDA	•	00	00 011	011	ID.			un			- 00	MID	
Anderson Drady	W L	ERA		GS	CG SH		IP 4.0		R ER	HR	HB	BB	SO		
Anderson, Brady	W L	4.50	1	0	0 0	0	4.0	3 2	2 2	2	0	1	1	0	0 .2
Anderson, Nick	W L 0 0 8 2	4.50 3.30	1 39	0 4	0 0	0 4	4.0 60.0	3 2 19 26	2 2 5 22	2 8		1 19	1 88	0 3	0 .2 0 .2
Anderson, Nick Bard, Luke		4.50 3.30 4.66	1 39 32	0 4 0	0 0 0 0 0 0	0 4 1	4.0 60.0 48.1	3 2 49 26 54 29	2 2 5 22 9 25	2	0	1 19 18	1 88 52	0 3	0 .2 0 .2 1 .2
Anderson, Nick Bard, Luke Baxendale, D.J.		4.50 3.30 4.66 3.74	1 39 32 32	0 4	0 0 0 0 0 0 0 0	0 4 1 1	4.0 60.0 48.1 67.1	3 2 19 26 54 29 31 31	2 2 5 22 9 25 L 28	2 8	0	1 19 18 19	1 88 52 61	0 3 7 7	0 .2 0 .2 1 .2 0 .2
Anderson, Nick Bard, Luke Baxendale, D.J. Bencomo, Omar	8 2 3 3 0 3 1 0	4.50 3.30 4.66 3.74 3.46	1 39 32 32 2	0 4 0	0 0 0 0 0 0 0 0 0 0	0 4 1 1 0	4.0 60.0 48.1 67.1 13.0	3 2 49 26 54 29 31 31	2 2 5 22 9 25 1 28 5 5	2 8 6 5	0 1 1 4 1	1 19 18 19	1 88 52 61 10	0 3 7 7 0	0 .2 0 .2 1 .2 0 .2 0 .1
Anderson, Nick Bard, Luke Baxendale, D.J. Bencomo, Omar Busenitz, Alan	8 2 3 3 0 3 1 0 2 3	4.50 3.30 4.66 3.74 3.46 2.48	1 39 32 32 2 2	0 4 0 10 2	0 0 0 0 0 0 0 0 0 0	0 4 1 1 0 7	4.0 60.0 48.1 67.1 13.0 40.0	3 2 19 26 54 29 31 31 6 5 32 1	2 2 5 22 9 25 1 28 5 5 1 11	2 8 6 5 1 3	0	1 19 18 19 2 8	1 88 52 61 10 45	0 3 7 7 0 5	0 .2 0 .2 1 .2 0 .2 0 .1 0 .2
Anderson, Nick Bard, Luke Baxendale, D.J. Bencomo, Omar Busenitz, Alan Crosby, Casey	8 2 3 3 0 3 1 0	4.50 3.30 4.66 3.74 3.46 2.48 1.69	1 39 32 32 2 27 5	0 4 0	0 0 0 0 0 0 0 0 0 0 0 0	0 4 1 1 0 7	4.0 60.0 48.1 67.1 13.0 40.0	3 2 49 26 54 29 31 31 6 5 32 1 ²	2 2 5 22 9 25 1 28 5 5 4 11 1 1	2 8 6 5 1 3	0 1 1 4 1	1 19 18 19 2 8 3	1 88 52 61 10 45	0 3 7 7 0 5	0 .2 0 .2 1 .2 0 .2 0 .1 0 .2 0 .3
Anderson, Nick Bard, Luke Baxendale, D.J. Bencomo, Omar Busenitz, Alan Crosby, Casey Curtiss, John	8 2 3 3 0 3 1 0 2 3	4.50 3.30 4.66 3.74 3.46 2.48 1.69 2.77	1 39 32 32 27 27 5	0 4 0 10 2	0 0 0 0 0 0 0 0 0 0 0 0 0 0	0 4 1 1 0 7 1	4.0 60.0 48.1 67.1 13.0 40.0 5.1	3 2 19 26 54 29 31 31 6 5 32 14 6 1	2 2 5 22 9 25 1 28 5 5 4 11 1 17	2 8 6 5 1 3	0 1 1 4 1	1 19 18 19 2 8 3	1 88 52 61 10 45 5	0 3 7 7 0 5 0	0 .2 0 .2 1 .2 0 .2 0 .1 0 .2 0 .3 0 .3
Anderson, Nick Bard, Luke Baxendale, D.J. Bencomo, Omar Busenitz, Alan Crosby, Casey Curtiss, John De Jong, Chase	8 2 3 3 0 3 1 0 2 3 0 0 2 4 2 3	4.50 3.30 4.66 3.74 3.46 2.48 1.69 2.77 3.20	1 39 32 32 2 27 5 38 7	0 4 0 10 2 1 0 1 5	0 0 0 0 0 0 0 0 0 0 0 0 0 0 0 0	0 4 1 1 0 7 1 10	4.0 60.0 48.1 67.1 13.0 40.0 5.1 55.1 49.1	3 2 49 26 54 29 31 31 6 5 32 14 6 1 11 21 37 14	2 2 6 22 9 25 1 28 5 5 4 11 1 1 1 17	2 8 6 5 1 3	0 1 4 1 2 1 1 2	1 19 18 19 2 8 3 31	1 88 52 61 10 45 5 61 34	0 3 7 7 0 5 0 2 2	0 2 0 2 1 2 0 2 0 1 0 2 0 3 0 2 0 2
Anderson, Nick Bard, Luke Baxendale, D.J. Bencomo, Omar Busenitz, Alan Crosby, Casey Curtiss, John De Jong, Chase Duffey, Tyler	8 2 3 3 0 3 1 0 2 3 0 0 2 4 2 3 4 4	4.50 3.30 4.66 3.74 3.46 2.48 1.69 2.77 3.20 2.90	1 39 32 32 2 27 5 38 7	0 4 0 10 2	0 0 0 0 0 0 0 0 0 0 0 0 0 0 0 0 0 0	0 4 1 1 0 7 1 10 0 3	4.0 60.0 48.1 67.1 13.0 40.0 5.1 55.1 39.1	3 2 49 26 54 29 31 31 6 5 32 14 6 1 11 21 37 14	2 2 5 22 9 25 1 28 5 5 4 11 1 17 4 14 1 19	2 8 6 5 1 3 0 3 2	0 1 1 4 1	1 19 18 19 2 8 3 31 12 20	1 88 52 61 10 45 5 61 34 63	0 3 7 7 0 5 0 2 2 3	0 2 0 2 1 2 0 2 0 1 0 2 0 3 0 2 0 2 0 2 0 2
Anderson, Nick Bard, Luke Bard, Luke Bencomo, Omar Busenitz, Alan Crosby, Casey Curtiss, John De Jong, Chase Duffey, Tyler Eades, Ryan	8 2 3 3 0 3 1 0 2 3 0 0 2 4 2 3	4.50 3.30 4.66 3.74 3.46 2.48 1.69 2.77 3.20 2.90 0.59	1 39 32 32 27 5 38 7 31 7	0 4 0 10 2 1 0 1 5 0	0 0 0 0 0 0 0 0 0 0 0 0 0 0 0 0 0 0 0	0 4 1 1 0 7 1 10 0 3	4.0 60.0 48.1 67.1 13.0 40.0 5.1 55.1 39.1 59.0	3 2 19 26 54 29 31 31 6 5 32 14 6 5 11 21 37 14 18 24	2 2 5 22 9 25 1 28 5 5 4 11 1 17 4 14 1 19	2 8 6 5 1 3 0 3 2 5 0	0 1 4 1 2 1 1 2	1 19 18 19 2 8 3 31 12 20 4	1 88 52 61 10 45 5 61 34 63 20	0 3 7 7 0 5 0 2 2	0 2 0 2 1 2 0 2 0 1 0 2 0 3 0 2 0 2 0 2 1 2
Anderson, Nick Bard, Luke Baxendale, D.J. Bencomo, Omar Busenitz, Alan Crosby, Casey Curtiss, John De Jong, Chase Ouffey, Tyler Eades, Ryan Enns, Dietrich	8 2 3 3 0 3 1 0 2 3 0 0 2 4 2 3 4 4	4.50 3.30 4.66 3.74 3.46 2.48 1.69 2.77 3.20 2.90 0.59 5.14	1 39 32 32 27 5 38 7 31 7	0 4 0 10 2 1 0 1 5 0 3 13	0 0 0 0 0 0 0 0 0 0 0 0 0 0 0 0 0 0 0	0 4 1 1 0 7 1 10 0 3 0	4.0 60.0 48.1 67.1 13.0 40.0 5.1 55.1 39.1 59.0	3 2 49 264 29 664 29 66 5 41 21 41 21 41 21 48 24 13 2	2 2 2 2 2 2 2 2 2 2 2 2 2 2 2 2 2 2 2	2 8 6 5 1 3 0 3 2	0 1 4 1 2 1 1 2 2 2 1 3	1 19 18 19 2 8 3 31 12 20 4 30	1 88 52 61 10 45 5 61 34 63 20	0 3 7 7 0 5 0 2 2 2 3	0 2 0 2 1 2 0 2 0 1 0 2 0 3 0 2 0 2 0 2 1 2 0 2
Anderson, Nick Bard, Luke Baxendale, D.J. Bencomo, Omar Busenitz, Alan Crosby, Casey Curtiss, John De Jong, Chase Duffey, Tyler Eades, Ryan Enns, Dietrich Gonsalves, Stephen	8 2 3 3 0 3 1 0 2 3 0 0 2 4 2 3 4 4	4.50 3.30 4.66 3.74 3.46 2.48 1.69 2.77 3.20 2.90 0.59 5.14	1 39 32 32 27 5 38 7 31 7 14	0 4 0 10 2 1 0 1 5 0	0 0 0 0 0 0 0 0 0 0 0 0 0 0 0 0 0 0 0	0 4 1 0 7 1 10 0 3 0 0	4.0 60.0 48.1 67.1 13.0 40.0 5.1 55.1 39.1 59.0 40.0 68.1	3 2 49 264 29 81 3 6 5 41 27 41 27 48 24 13 2 76 40 65 33	2 2 2 5 22 3 9 25 28 5 5 5 4 11 1 1 17 4 14 19 2 1 0 39 3 33	2 8 6 5 1 3 0 3 2 5 0 8 6	0 1 1 4 1 2 1 2 2 2	1 19 18 19 2 8 3 31 12 20 4 30 55	1 88 52 61 10 45 5 61 34 63 20 45	0 3 7 7 0 5 0 2 2 2 3 0 4	0 2 0 2 1 2 0 2 0 1 0 2 0 3 0 2 0 2 0 2 0 2 0 2 0 2 0 2 0 2
Anderson, Nick Bard, Luke Baxendale, D.J. Bencomo, Omar Busenitz, Alan Crosby, Casey Curtiss, John De Jong, Chase Duffey, Tyler Eades, Ryan Enns, Dietrich Gonsalves, Stephen Harper, Ryne	8 2 3 3 0 3 1 0 2 3 0 0 2 4 2 3 4 4	4.50 3.30 4.66 3.74 3.46 2.48 1.69 2.77 3.20 0.59 5.14 2.96 5.19 4.25	1 39 32 32 27 5 38 7 31 7 14	0 4 0 10 2 1 0 1 5 0 3 13 18	0 0 0 0 0 0 0 0 0 0 0 0 0 0 0 0 0 0 0	0 4 1 0 7 1 10 0 3 0 0 0 0	4.0 60.0 48.1 67.1 13.0 40.0 5.1 55.1 55.1 55.1 68.1 60.1	3 2 49 264 25 81 3 6 5 6 5 41 27 41 27 48 24 13 2 76 40 65 33 65 36 66 16	2 2 2 5 22 3 9 25 28 5 5 5 4 11 1 1 17 4 14 19 2 1 9 39 3 33 6 15	2 8 6 5 1 3 0 3 2 5 0 8 6	0 1 4 1 2 1 1 2 2 2 1 3	1 19 18 19 2 8 3 31 12 20 4 30 55	1 88 52 61 10 45 5 61 34 63 20 45 95	0 3 7 7 0 5 0 2 2 2 3 0 4 4	0 2 0 2 1 2 0 2 0 1 0 2 0 3 0 2 0 2 0 2 0 2 0 2 0 2 0 2 0 2 0 2 0 2
Anderson, Nick Bard, Luke Baxendale, D.J. Bencomo, Omar Busenitz, Alan Crosby, Casey Curtiss, John De Jong, Chase Duffey, Tyler Eades, Ryan Enns, Dietrich Gonsalves, Stephen Harper, Ryne laye, Myles	8 2 3 3 3 0 3 1 0 0 2 3 0 0 0 2 4 2 3 4 4 0 0 5 7 9 3 0 3	4.50 3.30 4.66 3.74 3.46 2.48 1.69 2.77 3.20 0.59 5.14 2.96 5.19 4.25	1 39 32 32 27 5 38 7 31 7 14	0 4 0 10 2 1 0 1 5 0 3 13 18	0 0 0 0 0 0 0 0 0 0 0 0 0 0 0 0 0 0 0	0 4 1 1 1 0 7 1 1 1 0 0 3 3 0 0 0 0 1 0 0 0 0 0 0 0 0	4.0 60.0 48.1 67.1 13.0 40.0 5.1 55.1 39.1 39.1 68.1 60.1 26.0 42.1	3 2 49 264 29 81 3 6 5 41 27 41 27 48 24 13 2 76 40 65 33	2 2 2 2 2 2 2 2 2 2 2 2 2 2 2 2 2 2 2	2 8 6 5 1 3 0 3 2 5 0 8 6	0 1 4 1 2 1 1 2 2 2 1 3	1 19 18 19 2 8 3 31 12 20 4 30 55	1 88 52 61 10 45 5 61 34 63 20 45	0 3 7 7 0 5 0 2 2 2 3 0 4	0 2 0 2 1 2 0 2 0 1 0 2 0 3 0 2 0 2 0 2 0 2 0 2 0 2 0 2 0 2 0 2 0 2
Anderson, Nick Bard, Luke Baxendale, D.J. Bencomo, Omar Busenitz, Alan Crosby, Casey Curtiss, John De Jong, Chase Duffey, Tyler Eades, Ryan Enns, Dietrich Gonsalves, Stephen Harper, Ryne Laye, Myles Littell, Zack	8 2 3 3 3 0 3 1 0 0 2 3 0 0 0 2 4 2 3 4 4 0 0 5 7 9 3 0 3	4.50 3.30 4.66 3.74 3.46 2.48 1.69 2.77 3.20 2.90 0.59 5.14 2.96 5.19	1 39 32 2 27 5 38 7 31 7 14 19 14	0 4 0 10 2 1 0 1 5 0 3 13 18 0 8	0 0 0 0 0 0 0 0 0 0 0 0 0 0 0 0 0 0 0	0 4 1 1 0 7 1 10 0 0 3 0 0 0 0 1 0 0 0 1	4.0 60.0 48.1 67.1 13.0 40.0 5.1 55.1 39.1 39.1 68.1 60.1 26.0 42.1	3 2 49 264 25 81 31 6 1 32 14 6 1 41 27 14 88 22 13 2 2 76 40 55 33 66 16 15 21	2 2 2 2 2 2 2 2 2 2 2 2 2 2 2 2 2 2 2	2 8 6 5 1 3 0 3 2 5 0 8 6	0 1 4 1 2 1 1 2 2 2 1 3	1 19 18 19 2 8 3 31 12 20 4 30 55 55 15 40 2	1 888 52 61 10 45 5 61 34 63 20 45 95 35	0 3 7 7 7 0 5 0 2 2 2 3 0 4 4 0 3	0 2 0 2 1 2 0 2 0 1 0 2 0 3 0 2 0 2 0 2 0 2 0 2 0 2 0 2 0 2 0 2 0 2
Anderson, Nick Bard, Luke Baxendale, D.J. Bencomo, Omar Busenitz, Alan Crosby, Casey Curtiss, John De Jong, Chase Duffey, Tyler Eades, Ryan Enns, Dietrich Gonsalves, Stephen Harper, Ryne laye, Myles Littell, Zack Magill, Matt	8 2 3 3 3 0 3 1 0 2 3 0 0 0 2 4 2 3 4 4 4 0 0 5 7 9 3 0 3 3 3 3 6 6 0 0	4.50 3.30 4.66 3.74 3.46 2.48 1.69 2.77 3.20 2.90 0.59 5.14 2.96 4.25 3.57 0.00 4.00	1 39 32 2 27 5 38 7 31 7 14 19 14	0 4 0 10 2 1 0 1 5 0 3 13 18 0 8 15	0 0 0 0 0 0 0 0 0 0 0 0 0 0 0 0 0 0 0	0 4 1 1 0 7 1 10 0 0 3 0 0 0 0 1 0 0 0 1	4.0 60.0 48.1 67.1 13.0 40.0 5.1 55.1 39.1 68.1 60.1 68.1 60.1 60.1 60.1 60.1 60.1 60.1 60.1 60.1	3	2 2 2 2 2 3 3 3 3 3 3 3 3 3 3 3 4 5 2 0 0 0 0 1 12	2 8 6 5 1 3 0 3 2 5 0 8 6 2 5	0 1 4 1 2 1 1 2 2 2 1 3	1 19 18 19 2 8 3 31 12 20 4 30 55 5	1 888 522 61 100 455 5 61 344 63 200 45 95 35	0 3 7 7 0 5 0 2 2 2 3 0 4 4 4 0	0 2 0 2 1 2 0 2 0 1 0 2 0 3 0 2 0 2 0 2 0 2 1 2 0 2 1 2 0 2 0 1 1 2 0 2 0 2 0 1 1 2 0 2 0 2 0 2 0 2 0 3 0 4 0 5 0 6 0 7 0 7 0 7 0 7 0 7 0 7 0 7 0 7 0 7 0 7
Anderson, Nick Bard, Luke Baxendale, D.J. Bencomo, Omar Busenitz, Alan Crosby, Casey Curtiss, John De Jong, Chase Duffey, Tyler Eades, Ryan Enns, Dietrich Gonsalves, Stephen Harper, Ryne laye, Myles Littell, Zack Magill, Matt May, Trevor	8 2 3 3 3 0 3 1 0 0 2 3 0 0 0 2 4 4 4 0 0 0 5 7 9 3 0 0 3 3 3 3 3 3 6 6 6 0 0 0	4.50 3.30 4.66 3.74 3.46 2.48 1.69 2.77 3.20 2.90 0.59 5.14 2.96 5.19 4.25 0.00 4.00 3.27	1 39 32 27 5 38 7 31 7 14 19 19 5 13	0 4 0 10 2 1 1 5 0 0 3 3 1 3 1 8 8 8 1 5 0 0 0 0 0 0 0 0 0 0 0 0 0 0 0 0 0 0	0 0 0 0 0 0 0 0 0 0 0 0 0 0 0 0 0 0 0	0 4 1 1 0 7 1 10 0 3 0 0 3 0 0 0 0 0 0 0 0 0 0 0 0	4.0 60.0 48.1 67.1 13.0 40.0 5.1 55.1 39.1 68.1 60.1 68.1 60.1 60.1 60.1 60.1 60.1 60.1 60.1 60.1	3	2 2 2 2 2 3 3 3 3 3 3 3 15 2 2 0 0 0 1 1 1 2 2 3 2 3 3 3 3 3 3 3 3 3 3 3 3 3	2 8 6 5 1 3 0 3 2 5 0 8 8 6 2 5 5 0 0 2 3 0 0 0 0 0 0 0 0 0 0 0 0 0 0 0 0	0 1 1 4 1 2 1 1 2 2 1 3 6 1 1 4 0	1 19 18 19 2 8 3 31 12 20 4 30 55 15 15 40 20	1 1 888 888 522 522 522 522 522 522 522 522	0 3 7 7 0 5 0 2 2 3 0 4 4 0 3 4 2 1	0 2 0 2 1 2 0 2 0 3 0 2 0 2 0 2 0 2 1 2 0 2 1 2 0 2 0 1 0 2 0 3 0 2 0 2 0 3 0 2 0 1 2 0 0 1 1 2 0 1 1 2 0 1 1 2 0 1 1 2 0 1 1 2 0 1 1 2 0 1 0 1 0 1 0 1 0 1 0 1 0 1 0 1 0 1 0 1
Anderson, Nick	8 2 3 3 3 0 3 1 0 2 3 0 0 0 2 4 2 3 4 4 4 0 0 5 7 9 3 0 3 3 3 3 6 6 0 0	4.50 3.30 4.66 3.74 3.46 2.48 1.69 2.77 3.20 2.90 0.59 5.14 2.96 5.19 4.25 0.00 4.00 3.27 3.07	1 39 32 2 27 5 38 7 31 7 7 14 19 5 5 13 15 8	0 4 0 10 10 2 1 1 5 0 0 3 3 13 18 8 8 8 15 0 0 4 10 10 10 10 10 10 10 10 10 10 10 10 10	0 0 0 0 0 0 0 0 0 0 0 0 0 0 0 0 0 0 0	0 4 1 1 0 7 1 10 0 3 0 0 0 0 0 0 0 1 0 0 0 1 1 0 0 0 0	4.0 60.0 48.1 13.0 40.0 5.1 55.1 59.0 15.1 26.0 42.1 26.0 42.1 26.0 8.2 27.0 26.3 14.2	3	2 2 2 2 2 3 3 3 3 3 3 3 3 3 3 3 3 3 3 3	2 8 6 5 1 3 0 3 2 5 0 8 6 6 2 5 5 0 0 2 3 2 5 0 0 0 0 0 0 0 0 0 0 0 0 0 0 0 0 0 0	0 1 1 4 1 2 1 1 2 2 1 3 6 1 1 4 0	1 19 18 19 2 8 3 31 12 20 4 30 55 15 15 40 20	1 1 888 888 522 522 522 522 522 522 522 522	0 333377 77 70 0 55 0 2 2 2 3 3 4 4 4 4 2 1 1 1 1 1 1 2 1 1 1 1 2 1 1 1 1	0 2 0 2 1 2 0 2 0 1 0 2 0 3 0 3 0 2 0 2 0 2 0 2 0 2 0 2 0 2 0 2 0 2 0 2
Anderson, Nick Bard, Luke Baxendale, D.J. Bencomo, Omar Busenitz, Alan Crosby, Casey Curtiss, John De Jong, Chase Duffey, Tyler Eades, Ryan Enns, Dietrich Gonsalves, Stephen Harper, Ryne laye, Myles Littell, Zack Magill, Matt May, Trevor Mejia, Adalberto Melotakis, Mason Moya, Gabriel	8 2 3 3 3 0 3 1 0 0 2 3 0 0 0 2 4 2 2 3 4 4 4 0 0 0 5 7 7 9 3 3 0 3 3 6 6 6 0 0 0 0 4 5 3 1 1 1	4.50 3.30 4.66 3.74 3.46 2.48 1.69 2.77 3.20 0.59 5.14 2.96 5.19 4.25 3.57 0.00 4.00 3.27 1.90	11 39 32 22 27 5 38 38 7 7 14 19 14 8 8 19 5 5 13 13 13 14 14 18 19 19 19 19 19 19 19 19 19 19 19 19 19	0 4 0 10 2 1 1 5 5 0 3 3 13 18 8 8 8 15 0 4 1 12 2 4 1 1 1 1 1 1 1 1 1 1 1 1 1 1	0 0 0 0 0 0 0 0 0 0 0 0 0 0 0 0 0 0 0	0 4 1 0 7 1 0 0 3 0 0 3 0 0 0 0 1 0 0 1 1 1 0 0 0 0	4.0 60.0 48.1 13.0 40.0 5.1 55.1 59.0 15.1 26.0 42.1 26.0 42.1 26.0 8.2 27.0 26.3 14.2	3	2 2 2 2 2 3 3 3 3 3 3 3 3 3 3 3 3 3 3 3	2 8 6 5 1 3 0 3 2 5 0 8 8 6 2 5 5 0 0 2 3 0 0 0 0 0 0 0 0 0 0 0 0 0 0 0 0	0 1 1 4 1 2 1 2 2 1 3 6 6 1 1 1 4 0 1 1 2 2 1 1 1 1 2 1 1 1 1 1 1 1 1 1 1	1 19 18 18 19 2 8 8 3 3 3 11 2 20 4 4 30 55 5 5 5 15 12 2 2 2 16 2 2 16 2 17 2 18 2 18 2 18 2 18 2 18 2 18 2 18	11 18 88 88 88 88 88 88 88 88 88 88 88 8	0 0 3 3 3 7 7 7 7 0 0 5 5 5 0 0 0 0 0 0 0 0 0 0 0	0 2 0 2 1 2 0 1 0 2 0 3 0 2 0 2 0 2 0 2 0 2 0 2 0 1 1 2 0 2 0 1 1 2 0 2 0 2 0 2 0 2 0 2 0 2 0 2 0 2 0 2 0
Anderson, Nick Bard, Luke Baxendale, D.J. Bencomo, Omar Busenitz, Alan Crosby, Casey Curtiss, John De Jong, Chase Duffey, Tyler Eades, Ryan Enns, Dietrich Gonsalves, Stephen Harper, Ryne laye, Myles Littell, Zack Magill, Matt May, Trevor Mejia, Adalberto Melotakis, Mason Myoya, Gabriel Pineda, Michael	8 2 3 3 3 0 3 1 0 0 2 3 0 0 2 4 2 2 3 4 4 4 0 0 0 5 7 9 3 3 0 3 6 6 0 0 0 4 5 3 2 1 1 1 1	4.50 3.30 4.66 3.74 3.46 2.48 1.69 2.77 3.20 0.59 5.14 2.96 5.19 4.25 3.57 0.00 4.00 3.27 1.90	11 39 32 22 27 5 38 38 7 7 14 19 14 8 8 19 5 5 13 13 13 14 14 18 19 19 19 19 19 19 19 19 19 19 19 19 19	0 4 10 10 11 5 5 0 0 3 3 13 18 18 15 0 0 0 0 0 0 0 0 0 0 0 0 0 0 0 0 0 0	0 0 0 0 0 0 0 0 0 0 0 0 0 0 0 0 0 0 0	0 4 1 0 7 1 10 0 0 3 3 0 0 0 0 1 0 0 0 1 0 0 0 0	4.0 60.0 48.1 13.0 40.0 5.1 55.1 59.0 15.1 26.0 42.1 26.0 42.1 26.0 8.2 27.0 26.3 14.2	3	2 2 2 2 2 2 2 2 2 2 2 2 2 2 2 2 2 2 2	2 8 6 5 1 3 0 0 3 2 5 5 0 0 8 8 6 2 5 5 5 0 0 0 0 0 0 0 0 0 0 0 0 0 0 0 0	0 1 1 4 1 2 2 1 1 2 2 1 1 3 6 1 1 4 0 0 1 1 1 1 2 0 0 1 1 1 1 1 1 1 1 1 1 1	1 19 18 18 19 2 8 8 3 3 3 11 2 20 4 4 30 55 5 5 5 15 12 2 2 2 16 2 2 16 2 17 2 18 2 18 2 18 2 18 2 18 2 18 2 18	11 18 88 88 88 88 88 88 88 88 88 88 88 8	0 0 3 3 3 7 7 7 7 0 0 5 5 5 0 0 0 0 0 0 0 0 0 0 0	0 2 0 2 1 2 0 2 0 3 0 2 0 2 0 2 0 2 0 2 1 2 0 2 0 2 0 2 0 2 0 2 0 2 0 2 0 2 0 2 0
Anderson, Nick Bard, Luke Baxendale, D.J. Bencomo, Omar Busenitz, Alan Crosby, Casey Curtiss, John De Jong, Chase Duffey, Tyler Eades, Ryan Enns, Dietrich Gonsalves, Stephen Harper, Ryne laye, Myles Littell, Zack Magill, Matt May, Trevor Mejia, Adalberto Mejia, Adalberto Mejotakis, Mason Moya, Gabriel Pineda, Michael Reed, Addison	8 2 3 3 3 4 1 0 0 0 0 0 0 0 4 4 5 5 3 3 2 1 1 1 0 0 0 0 0 0 0 0 0 0 0 0 0 0 0 0	4,50 3,30 4,66 3,74 3,46 2,48 1,69 2,77 3,20 2,90 0,59 5,14 2,96 4,25 3,57 3,07 0,00 4,00 3,27 3,07 1,90 2,25 3,07 4,00 4,00 4,00 4,00 4,00 4,00 4,00 4	11 39 32 32 22 27 5 38 37 7 14 19 5 5 13 18 19 26 11 27 27 27 27 27 27 27 27 27 27 27 27 27	0 4 0 10 2 1 1 5 5 0 3 3 13 18 8 8 8 15 0 4 12 2 4 1 10 10 10 10 10 10 10 10 10 10 10 10 1	0 0 0 0 0 0 0 0 0 0 0 0 0 0 0 0 0 0 0	0 4 1 1 0 7 1 10 0 3 0 0 0 0 1 0 0 0 1 0 0 0 0 0 0	4.0 60.0 48.1 13.0 40.0 5.1 55.1 59.0 15.1 26.0 42.1 26.0 42.1 26.0 8.2 27.0 26.3 14.2	3	2 2 2 2 2 2 2 2 2 2 2 2 2 2 2 2 2 2 2	2 8 6 5 1 3 0 3 2 5 0 8 6 6 2 5 5 0 0 2 3 2 5 0 0 0 0 0 0 0 0 0 0 0 0 0 0 0 0 0 0	0 1 1 2 1 1 2 2 1 1 3 6 6 1 1 1 4 0 1 1 1 2 2 1 1 1 1 1 1 1 1 1 1 1 1 1 1	1 19 18 19 2 2 3 3 31 12 20 4 4 30 55 5 5 5 15 40 2 2 16 2 2 2 2 2 2 2 2 2 2 2 2 2 2 2 2	11 888 888 522 61 100 455 61 344 5 63 35 19 98 8 13 325 62 144 50 2 2 1 1	0 3 3 7 7 7 0 0 0 2 2 2 2 2 2 2 2 1 1 1 1 1 1 2 1 1 1 1	0 2 0 2 1 2 0 2 0 3 0 2 0 3 0 2 0 2 0 2 1 2 0 2 0 2 0 2 0 2 0 2 0 2 0 2 0 2 0 2 0
Anderson, Nick Bard, Luke Baxendale, D.J. Bencomo, Omar Busenitz, Alan Crosby, Casey Curtiss, John De Jong, Chase Duffey, Tyler Eades, Ryan Enns, Dietrich Gonsalves, Stephen Harper, Ryne laye, Myles Littell, Zack Magill, Matt Mejia, Adalberto Melotakis, Mason Moya, Gabriel Pineda, Michael Reed, Addison Reed, Jake	8 2 3 3 3 4 1 0 0 0 0 3 3 3 3 3 6 6 6 6 0 0 0 0 4 5 3 3 2 1 1 1 1 1 1 1 1 1 1 1 1 0 0 0 0 3 3 3 3	4.50 3.30 4.66 3.74 3.46 2.48 1.69 2.77 3.20 2.90 0.59 5.14 2.96 4.25 3.57 0.00 4.00 2.25 4.50 4.50 4.50 4.50 4.50 4.50 4.50 4.5	11 39 32 22 27 5 38 7 7 14 19 19 5 13 15 8 8 8 12 2 3 3 10 10 10 10 10 10 10 10 10 10 10 10 10	0 44 10 2 1 1 0 0 3 3 13 18 8 8 8 15 0 0 0 0 4 4 0 0 0 0 0 0 0 0 0 0 0 0 0	0 0 0 0 0 0 0 0 0 0 0 0 0 0 0 0 0 0 0	0 4 1 1 0 7 7 1 10 0 3 3 0 0 0 1 0 0 0 1 0 0 0 0 0 0	4.0 60.0 48.1 13.0 40.0 55.1 55.1 39.1 55.0 15.1 68.1 00.1 26.0 18.2 27.0 63.1 14.2 42.1 42.2 42.2 40.0	3 249 2694 2594 2594 2594 2594 2594 2594 2594 25	2 2 2 2 2 2 2 2 2 2 3 2 3 3 3 3 3 3 3 3	2 8 6 5 1 3 3 2 5 0 8 8 6 6 2 2 5 5 0 2 2 2 2 1 1 0 1 1 0 1 1 0 1 1 1 1 1 1	0 1 1 4 1 2 2 1 1 2 2 1 3 3 6 6 1 1 1 2 2 1 1 1 2 2 0 0 0 0 0 0 0 0 0 0	1 19 18 19 2 2 8 8 3 3 31 12 20 4 4 30 55 5 5 15 2 16 2 2 2 2 2 2 2 2 2 2 2 2 2 2 2 2 2	11 888 888 522 61 100 455 61 344 5 955 622 14 5 50 2 1 5 50 62	0 3 3 7 7 7 0 0 0 5 5 5 5 0 0 2 2 2 2 2 3 3 3 4 4 4 4 2 1 1 1 1 1 1 2 1 2 1 1 1 1 1 1	0 2 0 2 1 2 0 2 0 1 0 2 0 3 0 2 0 2 0 2 0 2 1 2 0 2 0 2 0 2 0 1 0 2 0 2 0 1 0 2 0 2 0 2 0 1 0 2 0 2 0 2 0 2 0 2 0 1 0 2 0 2 0 1 0 2 0 1 0 2 0 2 0 2 0 2 0 2 0 2 0 2 0 2 0 2 0 2
Anderson, Nick Bard, Luke Baxendale, D.J. Bencomo, Omar Busenitz, Alan Crosby, Casey Curtiss, John De Jong, Chase Duffey, Tyler Eades, Ryan Enns, Dietrich Gonsalves, Stephen Harper, Ryne laye, Myles Littell, Zack Magill, Matt May, Trevor Mejia, Adalberto Melotakis, Mason Moya, Gabriel Pineda, Michael Reed, Addison Reed, Jake Romero, Fernando	8 2 3 3 3 0 3 1 0 0 2 3 0 0 2 2 4 2 3 4 4 4 0 0 5 7 9 3 3 3 6 6 6 6 0 0 0 4 5 3 2 1 1 1 0 0 0 3 5 3 3 5 3 3 5 3 6 6 6 6 6 6 7 5 3 8 6 6 6 7 6 6 6 6 8 7 7 8 7 8 7 8 7 8 7 8 7 8 7 8 7 8 7 8	4.50 3.30 4.66 3.74 3.46 2.48 1.69 2.77 3.20 2.90 0.59 5.14 2.96 4.25 3.57 0.00 4.00 2.25 4.50 4.50 4.50 4.50 4.50 4.50 4.50 4.5	1 39 32 32 27 5 5 38 7 7 14 19 14 19 5 5 13 15 8 26 1 1 2	0 44 10 10 10 11 10 10 10 10 10 10 10 10 10	0 0 0 0 0 0 0 0 0 0 0 0 0 0 0 0 0 0 0	0 4 1 1 0 7 1 10 0 3 3 0 0 0 0 1 0 0 1 1 0 0 7 1 1 0 0 0 0 0 0	4.0 60.0 48.1 13.0 40.0 55.1 55.1 39.1 55.0 15.1 68.1 00.1 26.0 18.2 27.0 63.1 14.2 42.1 42.2 42.2 40.0	3 249 2694 2594 2594 2594 2594 2594 2594 2594 25	2 2 2 2 2 2 2 2 2 2 2 2 2 2 2 2 2 2 2	2 8 6 6 5 5 5 1 3 3 2 2 5 5 5 0 0 8 8 6 2 2 5 5 5 5 0 0 2 2 2 2 1 1 0 0 2 1 1 1 1 1 2 1 1 2 1 1 1 1 1 1 1 1 1 1	0 1 1 4 1 2 2 1 1 2 2 2 1 3 6 6 1 1 1 2 2 2 1 1 1 1 2 2 0 0 0 0 0 0 0 0	1 19 18 19 2 2 8 8 3 3 3 11 2 2 0 0 5 5 5 5 5 15 2 2 2 2 2 4 4 3 0 0 0 0 0 0 0 0 0 0 0 0 0 0 0 0 0	11 888 888 522 61 100 61 61 100 61 61 100 61 61 100 61 61 61 61 61 61 61 61 61 61 61 61 61	0 0 3 3 7 7 7 7 7 7 7 7 7 7 7 7 7 7 7 7	0 2 0 2 0 2 0 1 0 2 0 2 0 2 0 1 0 2 0 2
Anderson, Nick Bard, Luke Baxendale, D.J. Bencomo, Omar Busenitz, Alan Crosby, Casey Curtiss, John De Jong, Chase Duffey, Tyler Eades, Ryan Enns, Dietrich Gonsalves, Stephen Harper, Ryne Harper, Ryne Jaye, Myles Littell, Zack Magill, Matt May, Trevor Mejia, Adalberto Melotakis, Mason Moya, Gabriel Pineda, Michael Reed, Jake Romero, Fernando Santana, Ervin	8 2 3 3 3 3 1 0 0 1 3 1 0 0 0 0 0 0 0 0 0 0	4,50 3,30 4,66 2,48 1,69 2,77 3,20 2,90 0,59 5,14 4,25 3,57 0,00 4,00 3,27 3,07 4,00 4,00 4,00 4,00 4,00 4,00 4,00 4	1 39 32 32 27 5 5 38 7 7 14 19 14 19 5 5 13 15 8 26 1 1 2	0 4 0 10 2 1 1 5 0 0 3 3 1 3 1 8 8 8 5 0 0 4 4 1 1 2 0 0 0 0 0 0 0 0 0 0 0 0 0 0 0 0 0	0 0 0 0 0 0 0 0 0 0 0 0 0 0 0 0 0 0 0	0 4 1 1 0 7 1 10 0 0 3 0 0 0 0 0 0 1 0 0 0 0 0 0 0	4 0 60.0 60.0 60.0 60.0 60.0 60.1 60.1 60.	3	2 2 2 2 2 2 2 2 2 2 3 2 3 2 3 2 3 2 3 2	2 8 6 5 1 3 0 3 2 5 5 0 8 8 6 6 2 5 5 5 0 0 2 2 1 1 1 1 1 1 1 1 1 1 1 1 1 1 1 1	0 1 1 4 1 2 1 2 2 2 1 3 6 6 1 1 1 2 2 2 2 1 1 1 1 2 0 0 0 0 0 0 0 0	1 19 18 18 19 2 2 2 8 8 3 3 3 1 12 2 2 16 6 20 2 2 2 2 2 2 2 2 2 2 2 4 4 4 4 4 4 4	11 888 888 522 61 100 6	0 33 7 7 7 0 0 0 2 2 2 2 3 3 3 0 0 4 4 4 4 2 1 1 1 2 1 1 2 1 1 1 2 1 1 1 1	0 2 2 0 0 2 2 0 0 2 0 0 2 0
Anderson, Nick Bard, Luke Baxendale, D.J. Bencomo, Omar Busenitz, Alan Crosby, Casey Curtiss, John De Jong, Chase Duffey, Tyler Lades, Ryan Lans, Dietrich Gonsalves, Stephen Larper, Ryne	8 2 3 3 3 4 4 4 2 3 3 4 4 4 4 4 4 4 4 4 4	4.50 3.30 4.66 2.48 1.69 2.77 0.59 5.19 4.25 3.57 0.00 3.27 4.00 3.27 4.00 3.27 3.37 4.30 4.30 4.30 4.30 4.30 4.30 4.30 4.30	1 39 32 2 2 27 5 5 38 31 7 7 14 19 5 5 13 15 5 13 15 2 2 2 2 2 7 7 14 19 19 19 19 19 19 19 19 19 19 19 19 19	0 4 0 10 10 1 5 5 0 0 3 3 1 18 8 8 8 15 0 0 0 0 0 0 0 0 0 0 0 0 0 0 0 0 0 0	0 0 0 0 0 0 0 0 0 0 0 0 0 0 0 0 0 0 0	0 4 1 1 1 1 1 1 1 1 1 1 1 1 1 1 1 1 1 1	4 0 60.0 60.0 60.0 60.0 60.0 60.0 60.0 6	3	2 2 2 2 2 2 2 2 2 2 3 2 3 2 3 3 3 3 3 3	2 8 6 5 1 3 3 0 0 3 3 2 2 5 5 0 0 2 2 2 2 2 2 2 1 1 0 0 0 1 1 0 0 1 1 1 0 0 0 1 1 0 0 0 1 1 0 0 0 1 1 0 0 0 1 0 0 0 0 1 0 0 1 0	0 1 1 4 1 2 2 1 1 1 2 2 1 3 6 1 1 4 0 0 0 0 0 0 0 0 0 0 0 0 0 0 0 0 0	1 19 18 19 18 19 2 2 2 2 16 20 2 2 2 2 2 2 2 1 3 2 4 4 19	11 888 888 522 611 611 611 611 611 611 611 611 611 6	0 0 3 3 7 7 7 7 7 7 7 7 7 7 7 7 7 7 7 7	0 2 2 0 2 0 2 0 2 0 2 0 2 0 2 0 0 2 0 0 2 0 0 1 1 0 0 2 0 0 0 0
Anderson, Nick Bard, Luke Baxendale, D.J. Bencomo, Omar Busenitz, Alan Crosby, Casey Curtiss, John De Jong, Chase Duffey, Tyler Eades, Ryan Enns, Dietrich Gonsalves, Stephen Harper, Ryne Laye, Myles Littell, Zack Magill, Matt May, Trevor Melotakis, Mason Moya, Gabriel Pineda, Michael Reed, Addison Reed, Jake Romero, Fernando Santana, Ervin Slegers, Aaron Stewart, Kohl	8 2 3 3 3 4 1 0 0 0 0 2 2 4 4 4 0 0 0 0 3 3 3 3 3 6 6 6 6 0 0 0 0 0 4 5 3 2 1 1 1 0 0 0 0 0 3 5 6 6 0 1 5 7 7 0 3 3	4.50 3.30 4.66 2.48 1.69 2.90 0.59 5.14 2.96 5.19 4.25 4.00 3.27 0.00 4.00 3.27 1.90 4.25 4.50 4.50 4.50 4.50 4.50 4.50 4.50 4.5	1 399 322 27 55 388 7 7 31 7 7 144 8 8 19 5 5 3 8 2 6 6 16 2 2 2 3 17 17 18 19 19 19 19 19 19 19 19 19 19 19 19 19	0 4 0 10 1 1 5 5 0 3 3 1 1 8 8 8 1 5 0 0 0 4 4 4 0 0 0 0 0 0 0 1 1 1 0 0 0 0	0 0 0 0 0 0 0 0 0 0 0 0 0 0 0 0 0 0 0	0 4 1 1 0 7 1 10 0 3 3 0 0 0 1 0 0 0 1 2 2 0 0 0 0 0 0 0 0 0 0	4.0 60.0 48.1 67.1 13.0 40.0 55.1 55.1 55.1 68.1 60.0 10 8.2 27.0 63.1 14.2 42.2 4.0 47.2 90.2 11.2 88.1 40.2	3	2 2 2 2 2 2 2 2 2 2 2 2 2 2 2 2 2 2 2	2 8 6 5 5 1 3 0 0 3 2 5 5 0 0 8 6 6 2 5 5 5 5 0 0 0 2 2 2 2 2 2 2 2 2 2 2 2	0 1 1 2 1 2 1 2 2 1 3 6 6 1 1 1 2 2 2 1 1 2 2 2 1 1 1 2 0 0 0 0 0	1 199 188 33 31 12 200 4 4 300 55 5 5 12 2 21 32 4 4 19 112	1 888 88 88 522 52 52 52 52 52 52 52 52 52 52 52 52	0 33 37 7 7 7 7 0 0 0 2 2 2 2 2 2 2 2 2 2 2 1 1 1 1 1 1	0 2 2 0 2 0 2 0 2 0 2 0 2 0 2 0 2 0 2 0
Anderson, Nick Bard, Luke Baxendale, D.J. Bencomo, Omar Busenitz, Alan Crosby, Casey Curtiss, John De Jong, Chase Duffey, Tyler Eades, Ryan Enns, Dietrich Gonsalves, Stephen Harper, Ryne laye, Myles Littell, Zack Magill, Matt May, Trevor Mejia, Adalberto Melotakis, Mason Moya, Gabriel Pineda, Michael Reed, Addison Reed, Jake Romero, Fernando Santana, Ervin Stewart, Kohl Thorpe, Lewis	8 2 3 3 3 0 3 1 0 0 2 2 3 0 0 2 4 2 2 3 4 4 4 0 0 0 5 7 7 9 3 3 3 0 3 3 3 6 6 6 0 0 0 4 5 3 2 1 1 1 0 0 0 0 0 0 0 0 0 0 0 0 0 0 0 0 0	4,50 3,30 4,66 3,74 3,46 2,48 1,69 2,77 3,20 2,90 5,14 2,96 4,25 3,57 0,00 3,27 4,00 3,27 4,50 4,50 4,50 4,50 4,50 4,50 4,50 4,50	1 399 322 27 55 388 7 7 144 8 8 19 5 5 13 15 8 26 1 2 2 30 6 1 1 1 1 1 1 1 1 1 1 1 1 1 1 1 1 1 1	0 4 0 10 2 1 1 5 5 3 3 13 18 0 0 4 4 4 4 4 4 4 1 1 1 1 1 1 1 1 1 1 1	0 0 0 0 0 0 0 0 0 0 0 0 0 0 0 0 0 0 0	0 4 1 1 0 7 1 10 0 3 3 0 0 0 0 1 0 0 0 0 0 0 0 0 0	4 0 60.0 60.0 60.0 60.0 60.0 60.0 60.0 6	3	2 2 2 2 2 2 2 2 2 2 2 2 2 2 2 2 2 2 2	2 8 6 5 5 1 3 3 2 5 5 0 0 8 8 8 6 6 2 2 2 2 2 2 2 2 2 2 2 2 2 1 0 0 1 1 1 1	0 1 1 4 1 2 2 1 1 1 2 2 1 3 6 1 1 4 0 0 0 0 0 0 0 0 0 0 0 0 0 0 0 0 0	1 19 18 19 2 2 8 8 3 3 1 12 20 0 5 5 5 5 15 12 2 2 2 2 1 32 4 4 19 19 2 6 6	11 8888 522 61 10 45 55 61 45 95 95 95 19 98 13 25 50 20 20 20 20 20 20 20 20 20 20 20 20 20	0 33 37 7 7 7 7 9 9 9 9 9 9 9 9 9 9 9 9 9	0 2 2 0 1 0 2 0 2 0 1 0 2 0 0 2 0 0 2 0 0 1 0 0 2 0 0 0 0
Anderson, Nick Bard, Luke Baxendale, D.J. Bencomo, Omar Busenitz, Alan Crosby, Casey Curtiss, John De Jong, Chase Duffey, Tyler Eades, Ryan Enns, Dietrich Gonsalves, Stephen Harper, Ryne Laye, Myles Littell, Zack Magill, Matt May, Trevor Melotakis, Mason Moya, Gabriel Pineda, Michael Reed, Addison Reed, Jake Romero, Fernando Santana, Ervin Slegers, Aaron Stewart, Kohl	8 2 3 3 3 4 1 0 0 0 0 2 2 4 4 4 0 0 0 0 3 3 3 3 3 6 6 6 6 0 0 0 0 0 4 5 3 2 1 1 1 0 0 0 0 0 3 5 6 6 0 1 5 7 7 0 3 3	4.50 3.30 4.66 2.48 1.69 2.90 0.59 5.14 2.96 5.19 4.25 4.00 3.27 0.00 4.00 3.27 1.90 4.25 4.50 4.50 4.50 4.50 4.50 4.50 4.50 4.5	1 399 322 27, 5 31, 7 7 31, 19, 19, 15, 8, 8, 13, 15, 12, 23, 30, 6, 11, 22, 30, 16, 17, 17, 18, 18, 18, 18, 18, 18, 18, 18, 18, 18	0 4 0 10 1 1 5 5 0 3 3 1 1 8 8 8 1 5 0 0 0 4 4 4 0 0 0 0 0 0 0 1 1 1 0 0 0 0	0 0 0 0 0 0 0 0 0 0 0 0 0 0 0 0 0 0 0	0 4 1 1 0 7 1 10 0 0 3 0 0 0 0 0 1 2 2 0 0 0 0 0 0 0 0 0 0 0 0	4.0 60.0 48.1 67.1 13.0 40.0 55.1 55.1 55.1 68.1 60.0 10 8.2 27.0 63.1 14.2 42.2 4.0 47.2 90.2 11.2 88.1 40.2	3	2 2 2 2 2 2 2 2 2 2 3 2 3 2 3 3 3 3 3 3	2 8 6 5 5 1 3 0 0 3 2 5 5 0 0 8 6 6 2 5 5 5 5 0 0 0 2 2 2 2 2 2 2 2 2 2 2 2	0 1 1 2 1 2 1 2 2 1 3 6 6 1 1 1 2 2 2 1 1 2 2 2 1 1 1 2 0 0 0 0 0	1 199 188 33 31 12 200 4 4 300 55 5 5 12 2 21 32 4 4 19 112	1 888 88 88 522 52 52 52 52 52 52 52 52 52 52 52 52	0 33 37 7 7 7 7 0 0 0 2 2 2 2 2 2 2 2 2 2 2 1 1 1 1 1 1	0 2 2 0 2 0 2 0 2 0 2 0 2 0 2 0 2 0 2 0



DOUBLE-A PENSACOLA

PENSACOLA BLUE WAHOOS

Southern League - Double-A (1st Year) 2018 Record: 69-68 (2nd in South) 351 W. Cedar Street Pensacola, FL 32502 (850) 934-8444 FAX: (850) 791-6256

President	Jonathan Griffith	i
Media Relations	Daniel Venn	1
Stadium	Blue Wahoos Stadium (Admiral Fetterman Field))
Capacity	5,038	3

Manager	Ramon Borrego
Hitting Coach	
Pitching Coach	
Pitching Coach	Justin Willard
Trainer	Davey LaCroix
Strength and Conditioning Coach	Travis Koon



RAMON BORREGO

Born June 7, 1978 in Maracay, VZ... resides in Mariara, Carabobo, VZ... begins his 10th season as a manager in the Twins organization and first at the Double-A level...in his Single-A managerial debut, guided Ft. Wyers to the 2018 Florida State League championship...the Miracle went

40-28 in the second half to clinch a playoff spot, then went 5-1 in the postseason en route the title...spent the previous seven seasons as manager of the GCL Twins (2011-17), after coaching for the same club in 2010...was the field manager of the Twins Dominican Republic Baseball Academy in 2009...was the coach of the Twins Venezuelan Baseball Academyfrom 2004-08...was a player in the Twins organization from 1996-2002...originally signed by Minnesota as an undrafted free agent October 9, 1995.

Year	Club	League	W	L	Pct.	Finish
2009	DSL Twins	DR Academy	46	23	.667	3rd in division
2011	GCL Twins	Gulf Coast	31	29	.517	2nd in division
2012	GCL Twins	Gulf Coast	33	27	.550	2nd in division
2013	GCL Twins	Gulf Coast	33	27	.467	3rd in division
2014	GCL Twins	Gulf Coast	23	37	.383	4th in division
2015	GCL Twins	Gulf Coast	27	32	.458	3rd in division
2016	GCL Twins	Gulf Coast	39	29	.574	2nd in division
2017	GCL Twins	Gulf Coast	35	23	.603	1st in division
2018	Ft. Myers	Florida State	68	69	.496	4th in division
Minor	Leanue Totale		300	272	524	

RECORD AS MANAGER

300 273 .5

POSTSEASON PLAY

Year	Club	League	W	L	Pct.	Finish
2017	GCL Twins	Gulf Coast	0	1	.000	Lost in Semis to Nationals
2018	Ft. Myers	Florida State	5	1	.833	Won Championship
Postse	eason Totals		5	2	.714	



CIBNEY BELLO PITCHING COACH

Born September 10, 1982 in La Guaira, Venezuela...resides in Gilbert, AZ with his wife and children...begins his fourth season as a coach in the Twins organization, and first at the Double-Alevel...spent 2018 as one of two pitching coaches for Single-A Cedar Rapids (along with Justin Willard), while he logged two seasons (2016-17) as pitching coach

with the GCL Twins...served two seasons as pitching coach for Single-A Clinton in the Seattle organization..spent the 2012-13 seasons with the Arizona League Mariners...originally signed with Seattle as an undrafted free agent in 2000, spending eight seasons in the Mariners minor league system...played in the Mexican League in 2008...in 2009 and 2010, he had various stints within the Can-American and Golden Independent Leagues... in 2011, was a pitching coach intern for the AZL Mariners working under Gary Wheelock.



JUSTIN WILLARD PITCHING COACH

Born September 9, 1990 in Brampton, ON, Canada...enters his second season in the Twins organization after serving as one of two pitching coaches at Single-A Cedar Rapids in 2018 (with Cibney Bello)...spent the previous five seasons (2013-17) with Radford University, including the final two as assistant coach/recruiting coordinator...

served in the volunteer assistant role for his first three years...assisted with all facets of player development...his 2016 recruiting class ranked 73rd in the country...prior to Radford, served as a graduate assistant and recruiting coordinator for his alma mater Concord University in Athens, W...graduated from Concord in 2013 after winning two West Virginia Intercollegiate Athletic Conference championships (2011 and 2013)...played his first two collegiate seasons at Northern Oklahoma Junior College...graduated with honors in business administration from Concord and earned his Master of Business Administration from Radford



STEVE SINGLETON HITTING COACH

Born September 12, 1985 in San Francisco, CA...wife, Lisa...two sons, Steven and Matthew...begins his fourth season as a coach in the Twins organization and first at the Double-A level...served as the hitting coach at Single-A Ft. Myers for two years (2017-18) and in the same capacity for the GCL Twins in 2016...played parts of six

minor league seasons in the Twins and Phillies systems...combined to hit .281 (673-for-2397) with 156 doubles, 27 triples, 38 home runs and 262 RBI in 654 minor league games...was a 2008 Midwest League All-Star, 2009 Florida State League All-Star and 2010 MiLB.com organizational All-Star... attended the University of San Diego...originally drafted by the Twins in the 11th round of the 2006 First-Year Player Draft.

		-11-00	GU.	O L	HALLA	MUUU	3// 1	INAL	3 [/	AII 5			S 76	word.		XY P	0.070	
PLAYER	AVG	G	AB	R	H	2B	3B		RBI	SF	SH	HB	BB	<u>SO</u>	SB	CS	E	OB
Arraez, Luis	.298	48	178	25	53	6	0	2	16	2	<u>l</u>		13	16	2.	0	4	34
Corcino, Edgar	.264	56	208	32	55	14	3	5	32	4	0	3	22	37	3	<u>ļ</u> .	3	33
Cronin, Joe	.115	9	26	3	3	0	0	0	0	0	0	2	4	11	0	0	1	28
Davis, Jaylin	.275	63	240	30	66	14	2	6	34	2	0	4	21	69	5	2	3	.34
English, Tanner	.221	97	299	42	66	17	6	4	28	3	- 5	3	21	97	13	8	3	.27
Gordon, Nick	.333	42	162	- 22	54	10	3	5	20	4	0	4	11	27	7	2	6	.38
Gore, Jordan	.250	41	136	24	34	7	3	1	18	2	0	0	15	29	1	0	5	.32
Kerrigan, Jimmy	.226	55	195	21	44	7	0	6	21	2	0	2	10	67	0	3	1	.26
Kranson, Mitchell	.262	56	187	15	49	9	1	3	20	4	0	1	26	36	0	1	4	.34
Miller, Sean	.220	46	150	20	33	5	0	1	8	0	2	2	10	36	1	0	7	.27
Motter, Taylor	.133	4	15	2	2	1	0	0	0	o	0		1	6	n	0	1	.18
Navarreto, Brian	.246	07	357	37	88	19	n	1	28	1	2	6	1/	57	n	1	10	.28
	.207	17	58	8	12	1	0		3	1	4	0	8	19	0	1	10	.30
Olson, Brian						1	U	0		0	<u>1</u>	0	0	19	0	0	0	
Paul, Chris	.254	92	338	48	86	44	1	6	48	3		4	21	75		0	9	.30
Perez, Alex	.249	69	241	28	60	8	2.	0	.28	2	0	2.	35	55	2.	0	/	34
Raley, Luke	.276	27	98	15	27	2	3	3	16	2	0	. 4	. 12	32	l	0	0	37
Ramsey, James	.250	26	92	17	23	1	0	4	10	0	0	1	16	24	2	1	0	.36
Robles, Alex	.143	5	14	0	2	0	0	0	1	0	0	0	2	2	0	0	0	.25
Rooker, Brent	.254	130	503	72	128	32	4	22	79	4	0	5	56	150	6	1	8	.33
Sawyer, Wynston	.143	13	35	4	5	1	0	1	2	0	0	1	5	5	0	0	0	.26
Wade, LaMonte	.298	46	171	30	51	2	1	7	27	2	0	2	26	20	5	2	0	.39
Walker, Ryan	.227	55	181	20	41	3	0	Λ	21	0	0	2	22	34	Λ	2	q	.31
White, T.J.	.187	39	134	12	25	4	0	Λ	14	0	0	1	8	38	1	2	2	.25
Wiel, Zander	.311	101	386	53	120	27	2	7	58		0	6	40	82	1	Λ	2	.38
	.221	40	136	21	30	27	1	12	28	0	0	2	21	40	0	0		.33
Wilkins, Andy							1	12							1		0	
TEAM TOTAL	.255	137	4540	601	1157	217	32	107	560	40	11	61	440	1064	64	30	110	.32
PITCHER	W L	ER/	G	GS	CG SH	SV	IP			R	ER	HR	НВ	BB	SO	WP	BK	BA
Adams, Austin	1 0			3	0 0		9.0			1	1	1	0	4	10			.23
												1	0					
Alcala, Jorge	0 4	5.85		4	0 0		20.0			16	13	4	1	14	22			28
Beeker, Clark	0 0	0.00		<u>. l</u> .	0 0		4.0			0	0	0	0	0	2	(.14
Bencomo, Omar	8 6	3.45		1/	0 0		120.0			56	46	16	8	17	102			.27
Clay, Sam	2 6	5.88		l	0 0		52.0			43	34	l	3	36	61	8		.26
Crosby, Casey	1 0			1	0 0		7.1			4	4	0	0	14	9		0	.23
Eades, Ryan	4 3	4.28	3 29	3	0 0	0	61.0		j ;	34	29	5	1	18	68		0	.27
English, Tanner	0 0	18.00) 1	0	0 0	0	1.0) 2)	2	2	1	0	0	0	(0	.40
Enns, Dietrich	4 5	4.01	11	9	0 0	0	60.2			28	27	4	0	13	61	3	0	.25
Gonsalves, Stephen	3 0	1.77		4	0 0		20.1			4	4	2	0	10	25			.16
Harper, Ryne	1 2	2.54		0	0 0		39.0			18	11	0	1	5	51			.24
lay, Tyler	4 5	4.22		2	0 0		59.2			38	28	7	1	20	49		n	.31
lones, Zack	1 1	2.49		2	0 0		25.1			10	7		<u>1</u>	25	39		2	.11
	C 1	2.17		9	0 0		49.2			13	12	4		13	40			.27
LeBlanc, Randy	0 1	2.1/	9	9			49.2			15 15	15	2		7				
			,		0 0	^	00.0					- 3		- /	32		0	.30
Littell, Zack	0 3	5.87		5	0 0		23.0	28										.28
Littell, Zack Marzi, Anthony	0 8	5.87 5.49	22	12	0 0	0	82.0	97	7	55	50	8	5	30	65			
Littell, Zack Marzi, Anthony McIver, Anthony	0 8	5.87 5.49 2.70	22	12	0 0	0	82.0 13.1	97 19	7 }	55 5	50 4	8	0	30 5	15	C		.32
Littell, Zack Marzi, Anthony McIver, Anthony Perez, Alex	0 8 0 0 0 0	5.87 5.49 2.70 0.00) 22) 8) 1	12 0 0	0 0 0 0 0 0	0 0 0	82.0 13.1 1.0	97 19	7 }	55 5 0	50 4 0	8	0	30 5 0	15 0	0	0	.25
Littell, Zack Marzi, Anthony McIver, Anthony Perez, Alex Poppen, Sean	0 8	5.87 5.49 2.70 0.00 3.83) 22) 8) 1 3 18	12	0 0 0 0 0 0 2 0	0 0 0 0	82.0 13.1 1.0 94.0	97 19 1 1	7 ;) [55 5 0 45	50 4 0 40	8	0	30 5 0 28	15 0 79	0 0 2	0	.25 .25
Littell, Zack Marzi, Anthony McIver, Anthony Perez, Alex	0 8 0 0 0 0 5 7 2 6	5.87 5.49 2.70 0.00) 22) 8) 1 3 18	12 0 0 14 1	0 0 0 0 0 0	0 0 0 0	82.0 13.1 1.0	97 19 1 1	7) [}	55 5 0 45 38	50 4 0 40 34	8 0 0 11 4	0	30 5 0 28 34	15 0	0 0 2	0	.25 .25
Littell, Zack Marzi, Anthony McIver, Anthony Perez, Alex Poppen, Sean Ramirez, Williams	0 8 0 0 0 0 5 7 2 6	5.87 5.49 2.70 0.00 3.83 5.67) 22) 8) 1 3 18 7 39	12 0 0 14 1	0 0 0 0 0 0 2 0 0 0	0 0 0 0 7	82.0 13.1 1.0 94.0 54.0	97 19 1 88 1 55	7) [}	55 5 0 45 38	50 4 0 40 34	8 0 0 11	0 0 6	30 5 0 28 34	15 0 79	0 0 2 11	0 0 0	.25
ittell, Zack Marzi, Anthony McIver, Anthony Perez, Alex Poppen, Sean Ramirez, Williams Rodriguez, Paco	0 8 0 0 0 0 5 7 2 6 3 1	5.87 5.49 2.70 0.00 3.83 5.67 4.26) 22) 8) 1 3 18 7 39 6 19	12 0 0 14 1 3	0 0 0 0 0 0 2 0 0 0	0 0 0 0 7	82.0 13.1 1.0 94.0 54.0 25.1	97 19 1 88 1 55 20	7]]]	55 5 0 45 38 13	50 4 0 40 34 12	8 0 0 11 4	0 0 6	30 5 0 28 34 16	15 0 79 76 19	0 2 11 4	0 0 0 1	.25 .25 .26 .22
Littell, Zack Marzi, Anthony McIver, Anthony Perez, Alex Poppen, Sean Ramirez, Williams Rodriguez, Paco Sammons, Bryan	0 8 0 0 0 0 5 7 2 6 3 1 0 1	5.87 5.49 2.70 0.00 3.83 5.67 4.26	22 8 1 1 1 1 1 3 9 1 1 1	12 0 0 14 1 3	0 0 0 0 0 0 2 0 0 0 0 0	0 0 0 0 7 0	82.0 13.1 1.0 94.0 54.0 25.1 4.0	97 19 1 88 1 55 20	7) 1 3 ,	55 5 0 45 38 13 6	50 4 0 40 34 12 5	8 0 0 11 4 0	0 0 6 4 1	30 5 0 28 34 16 3	15 0 79 76	0 2 11 4	0 0 0 1	.25 .25 .26 .22
Littell, Zack Marzi, Anthony McIver, Anthony Perez, Alex Poppen, Sean Ramirez, Williams Rodriguez, Paco Sammons, Bryan Santana, Ervin	0 8 0 0 0 0 5 7 2 6 3 1 0 1 0 1	5.87 5.49 2.70 0.00 3.83 5.67 4.26 11.25 5.14	22 8 1 1 8 18 39 19 1 1 2	12 0 0 14 1 3 1 2	0 0 0 0 0 0 2 0 0 0 0 0 0 0	0 0 0 0 7 0 0	82.0 13.1 1.0 94.0 54.0 25.1 4.0 7.0	97 19 1 88 1 55 20	7 } }))	55 5 0 45 38 13 6 4	50 4 0 40 34 12 5 4	8 0 0 11 4 0 0	0 0 6 4	30 5 0 28 34 16 3 0	15 0 79 76 19 6	0 2 11 4 1	0 0 0 1 0	.25 .25 .26 .22 .27
ittell, Zack Marzi, Anthony McIver, Anthony Perez, Alex Poppen, Sean Ramirez, Williams Rodriguez, Paco Sammons, Bryan Santana, Ervin Smeltzer, Devin	0 8 0 0 0 0 5 7 2 6 3 1 0 1	5.87 5.49 2.70 0.00 3.83 5.67 4.26 11.25 5.14	9 22 9 8 9 1 8 18 7 39 9 19 9 1 1 2 1 10	12 0 0 14 1 3 1 2	0 0 0 0 0 0 2 0 0 0 0 0 0 0 0 0	0 0 0 7 0 0 0 4	82.0 13.1 1.0 94.0 54.0 25.1 4.0 7.0 12.0	97 19 1 88 1 55 20 1 6	7 1 3 3 5 5 5	55 5 0 45 38 13 6 4	50 4 0 40 34 12 5 4	8 0 0 11 4 0	0 0 6 4 1	30 5 0 28 34 16 3 0	15 0 79 76 19 6 7	0 2 11 4 1 0	0 0 0 1 0 0	.25 .25 .26 .22 .27 .23
ittell, Zack Marzi, Anthony McIver, Anthony Perez, Alex Poppen, Sean Ramirez, Williams Rodriguez, Paco Sammons, Bryan Santana, Ervin Smeltzer, Devin Stashak, Cody	0 8 0 0 0 0 5 7 2 6 3 1 0 1 0 1 0 0	5.87 5.49 2.70 0.00 3.83 5.67 4.26 11.25 5.14 3.00 2.75	22 3 8 3 18 4 39 5 19 6 19 6 19 6 10 7 35	12 0 0 14 1 3 1 2 0 2	0 0 0 0 2 0 0 0 0 0 0 0 0 0 0 0	0 0 0 7 0 0 0 0 4	82.0 13.1 1.0 94.0 54.0 25.1 4.0 7.0 12.0 55.2	97 19 88 88 55 20 20 6 1 6 4 47	/	55 5 0 45 38 13 6 4 6	50 4 0 40 34 12 5 4 4	8 0 0 11 4 0 0 2 0 4	0 0 6 4 1	30 5 0 28 34 16 3 0 2	15 0 79 76 19 6 7 16	0 2 11 4 1 0 1	0 0 0 1 0 0 0	.25 .25 .26 .22 .27 .23 .28
ittell, Zack Marzi, Anthony McIver, Anthony Perez, Alex Poppen, Sean Ramirez, Williams Rodriguez, Paco Rommons, Bryan Roman Ervin meltzer, Devin Stashak, Cody Stewart, Kohl	0 8 0 0 0 0 5 7 2 6 3 1 0 1 0 0 1 1 3 4	5.87 5.49 2.70 0.00 3.83 5.67 4.26 11.25 5.14 3.00 2.75 4.76	22 3 8 3 18 3 18 4 39 5 19 6 1 4 2 7 35 6 35 6 14	12 0 0 14 1 3 1 2 0 2 14	0 0 0 0 0 0 0 0 0 0 0 0 0 0 0 0 0 0 0	0 0 0 7 0 0 0 0 4 4	82.0 13.1 1.0 94.0 54.0 25.1 4.0 7.0 12.0 55.2 68.0	97 19 19 19 19 19 19 19 19 19 19 19 19 19	7 1 3 3 5 5 7	55 5 0 45 38 13 6 4 6 18 41	50 4 0 40 34 12 5 4 4 17 36	8 0 0 11 4 0 0 2 0 4 3	0 0 6 4 1	30 5 0 28 34 16 3 0 2 13	15 0 79 76 19 6 7 16 69 71	0 2 11 4 1 0 1 3	0 0 0 1 0 0 0 2	.25 .25 .26 .22 .27 .23 .28 .23
ittell, Zack Marzi, Anthony McIver, Anthony Perez, Alex Poppen, Sean Ramirez, Williams Rodriguez, Paco Sammons, Bryan Santana, Ervin meltzer, Devin Stashak, Cody Stewart, Köhl Thorpe, Lewis	0 8 0 0 0 5 7 2 6 3 1 0 1 0 0 1 1 3 4 8 4	5.87 5.49 2.70 0.00 3.83 5.67 4.26 11.25 5.14 3.00 2.75 4.76 3.58	9 22 9 8 9 1 1 3 8 18 9 39 9 19 9 10 9 35 9 14 9 22	12 0 0 14 1 3 1 2 0 2 14 21	0 0 0 0 0 0 0 0 0 0 0 0 0 0 0 0 0 0 0	0 0 0 7 0 0 0 0 4 4	82.0 13.1 1.0 94.0 54.0 25.1 4.0 7.0 12.0 55.2 68.0 108.0	97 19 10 10 10 10 10 10 10 10 10 10 10 10 10	/) 	55 0 45 38 13 6 4 6 18 41 57	50 4 0 40 34 12 5 4 4 17 36 43	8 0 0 11 4 0 0 2 0 4 3 13	0 0 6 4 1 0 0 1 1 5	30 5 0 28 34 16 3 0 2 13 21 30	15 0 79 76 19 6 7 16 69 71	0 2 2 11 4 1 0 1 3 9	0 0 0 1 0 0 0 2	.25 .26 .22 .27 .23 .28 .23 .30
ittell, Zack Marzi, Anthony Perez, Alex Poppen, Sean Ramirez, Williams Sodriguez, Paco Sammons, Bryan Santana, Ervin Smeltzer, Devin Stashak, Cody Stewart, Kohl Thorpe, Lewis Jan Steensel, Todd	0 8 0 0 0 5 7 2 6 3 1 0 1 0 1 0 0 1 1 3 4 8 4	5.87 5.49 2.70 0.00 3.83 5.67 4.26 11.25 5.14 3.00 2.75 4.76 3.58 3.07	22 3 8 1 1 3 18 3 19 5 19 5 1 4 2 9 10 5 35 6 14 6 22 7 25	12 0 0 14 1 3 1 2 0 2 14	0 0 0 0 0 0 0 0 0 0 0 0 0 0 0 0 0 0 0	0 0 0 7 0 0 0 0 4 4 0 0	82.0 13.1 1.0 94.0 54.0 7.0 12.0 55.2 68.0 44.0	97 19 1 19 1 88 1 55 20 20 1 6 1 47 47 47 84 1 105	7) 1 3 4 5 5 5 5 5 5 5 5 5 5 5 5 5 5 5 5 5 5	55 5 0 45 38 13 6 4 6 18 41 57	50 4 0 40 34 12 5 4 4 17 36 43 15	8 0 0 11 4 0 0 2 0 4 3	0 6 4 1 0 0 1 1 5 1	30 5 0 28 34 16 3 0 2 13 21 30 23	15 0 79 76 19 6 7 16 69 71 131	0 2 11 4 1 0 1 3 9	0 0 0 1 0 0 0 2 0 2	.25 .26 .22 .27 .23 .28 .23 .30 .25
ittell, Zack Marzi, Anthony McIver, Anthony Perez, Alex Poppen, Sean Ramirez, Williams Rodriguez, Paco Sammons, Bryan Santana, Ervin meltzer, Devin Stashak, Cody Stewart, Köhl Thorpe, Lewis	0 8 0 0 0 5 7 2 6 3 1 0 1 0 0 1 0 0 1 1 3 4 5 1	5.87 5.49 2.70 0.00 3.83 5.67 4.26 11.25 5.14 3.00 2.75 4.76 3.58	22 3 8 1 1 3 18 3 19 5 19 5 1 4 2 9 10 5 35 6 14 6 22 7 25	12 0 0 14 1 3 1 2 0 2 14 21	0 0 0 0 0 0 0 0 0 0 0 0 0 0 0 0 0 0 0	0 0 0 7 0 0 0 0 4 4 0 0	82.0 13.1 1.0 94.0 54.0 25.1 4.0 7.0 12.0 55.2 68.0 108.0	97 19 1 19 1 88 1 55 20 20 1 6 1 47 47 47 84 1 105	7) 1 3 4 5 5 5 5 5 5 5 5 5 5 5 5 5 5 5 5 5 5	55 5 0 45 38 13 6 4 6 18 41 57 15	50 4 0 40 34 12 5 4 4 17 36 43 15 4	8 0 0 11 4 0 0 2 0 4 3 13	0 0 6 4 1 0 0 1 1 5	30 5 0 28 34 16 3 0 2 13 21 30 23	15 0 79 76 19 6 7 16 69 71 131 49	0 0 2 11 4 1 0 1 3 9 12 4	0 0 0 1 0 0 0 2	.25 .25 .26 .22 .27 .23 .28 .23 .30
ittell, Zack Marzi, Anthony McIver, Anthony McIver, Anthony McIver, Anthony McIver, Anthony McIver, Anthony McIver, Sean Mamirez, Williams Modriguez, Paco Mammons, Bryan Mantana, Ervin McItzer, Devin Matshak, Cody McItzer, Kohl Morpe, Lewis Man Steensel, Todd	0 8 0 0 0 5 7 2 6 3 1 0 1 0 1 0 0 1 1 3 4 8 4	5.87 5.49 2.70 0.00 3.83 5.67 4.26 11.25 5.14 3.00 2.75 4.76 3.58 3.07	22 3 8 3 18 4 2 3 10 5 19 6 19 6 10 6 35 6 14 8 22 7 25 6 17	12 0 0 14 1 3 1 2 0 2 14 21	0 0 0 0 0 0 0 0 0 0 0 0 0 0 0 0 0 0 0	0 0 0 0 7 0 0 0 0 4 4 0 0	82.0 13.1 1.0 94.0 54.0 7.0 12.0 55.2 68.0 44.0	97 19 10 10 10 10 10 10 10 10 10 10 10 10 10	7 9 1 3 5 9 9 1 1 1	55 5 0 45 38 13 6 4 6 18 41 57	50 4 0 40 34 12 5 4 4 17 36 43 15	8 0 0 11 4 0 0 2 0 4 3 13	0 6 4 1 0 0 1 1 5 1	30 5 0 28 34 16 3 0 2 13 21 30 23	15 0 79 76 19 6 7 16 69 71 131	0 0 2 11 4 1 0 1 3 9 12 4	0 0 0 1 0 0 0 2 0 2	.25 .26 .22 .27 .23 .28 .23 .30 .25



SINGLE-A FT. MYERS

FT. MYERS MIRACLE

Florida State League - Single-A (28th year) 2018 Record: 68-69 (4th in South) Florida State League Champions

14400 Six Mile Cypress Parkway Ft. Myers, FL 33912 (239) 768-4210 FAX: (239) 768-4211

President/General Manager Chris Peters Media RelationsMarshall Kelner Capacity

Manager	Toby Gardenhire
Hitting Coach	Matt Borgschulte
Pitching Coach	Luis Ramirez
Trainer	
Strength and Conditioning Coach	Chuck Bradway



TOBY GARDENHIRE

Born Sept. 11, 1982 in Mahasset, NY ... begins his third season as a coach in the Twins organization, his second in a managerial post and his first as the skipper at Ft. Myers...guided Single-A Cedar Rapids to a 77-62 mark and first-round playoff series victory as a rookie manager in 2018...served as

REGURD AS MANAGER								
Year	Club	League	W	L	Pct.	Finish		
2018	Cedar Rapids	Midwest	77	62	.554	2nd in division		
Minor	League Totals		77	62	.554			
		ростег	ACON DI	۸V				

League 2018 Cedar Rapids Midwest 2 2 .500 Lost in Semis Postseason Totals .500

third base coach for Triple-A Rochester and as hitting coach for the GCL Twins in 2017...head coach at UW-Stout from 2012-16...finished

with an 81-117 overall record...during his tenure Stout earned 14 All-WIAC selections and three players were selected as WIAC Scholar-Athletes...spent summer of 2016 working with the GCL Twins...has been a hitting and fielding instructor with the Twins Training Academy in Blaine (2009-11), and as a defensive fielding instructor with LPA Baseball in Roseville from 2005-09...played with the German National Baseball Team in attempt to qualify for the World Baseball Classic...played college ball at the University of Arkansas-Fort Smith Junior College, Southwest Missouri State and the University of Illinois...played summer ball for Rochester in the Northwoods League, earning the most inspirational player award in 2005...drafted by the Twins in 2002 and again in 2005...played in the Twins organization from 2005-11...son of former Twins manager and current Tigers skipper Ron Gardenhire.



MATT BORGSCHULTE

Born October 29, 1990 in St. Louis, MO ... wife, Austin...enters his second season as a coach in the Twins organization and first at Ft. Myers...served as the hitting coach for the GCL Twins in 2018...spent 2017 as a coach for the Palm Beach Cardinals in the St. Louis organization...served as hitting coach for the final two months...in 2016

served as the Southeast Missouri State University hitting coach...was the volunteer assistant coach during Southeast's 2015 Ohio Valley Conference Championship season...following the 2015 season was hired as an assistant coach at Tusculum College in Greenville, TN...prior to his first stint with the Redhawks, spent a year as the volunteer at his alma mater Drury University in Springfield, MO...at Drury, introduced the use of in-depth video analysis for hitting, which helped increase the team's batting average, total bases per game, and runs per game...his video analysis program helped lead the Panthers to a Great Lakes Valley Conference Championship...also implemented a new strength and conditioning program...joined the Drury staff after playing two years with the Panthers...as a senior in 2013, became the first All-America selection in the program's history...set new Drury singleseason marks for homers (11), runs batted in (60) and total bases (125) while finishing in the Top 30 nationally in all three categories...a native of St. Louis, MO, transferred to Drury from Western Kentucky...graduated from Drury in December 2013 with a degree in Sport Management.



Born June 20, 1973...resides in Valencia, VZ... wife, Virginia...daughters, Vianka Victoria and Vivian Victoria...begins his first season as pitching coach at Ft. Myers, after serving in the same capacity at rookie-level Elizabethton from 2015-18...spent two seasons as a coach for the GCL Twins from 2013-14, and was the organization's rehab pitching coordinator in

2014...was the pitching coordinator for the Twins Venezuelan Academy for the previous eight years (2006-13)...coached in the Venezuelan Winter League for Tigres de Aragua from 2006-17...was a Caribbean World Series bullpen coach for the Tigres four times...played 15 seasons of professional baseball in the Unites States, Venezuela, Colombia and Taiwan.

	A STATE OF		Ē	018	FI. N	1YER	5 F I N	IAL 5	IAII	STICS	odenter:		111100000000		33.515.072.0	11.75.50	
PLAYER	AVG					2B	3B	HR F		SF SH	HB	BB	SO	SB	CS	E	OE
Arraez, Luis	320				73	14		1	20	3 6	2	19	28	2	3	2	3
Blankenhorn, Travis	.231					24		TŸ	57	2 5	10	34	127	6	4	13	29
Buxton, Byron Carrier, Shane	.000		94	9		0		0 4	0 13	0 0	0	0	33	0	0	U	.00
Contreras, Mark	.212		335	60		15		9	39	2 2	9	35	92	12	9	<u>1</u>	.30
Costello, Ryan	.229		96	15	22	1	0	4	9	0 0	0	14	19	0	0	1	.32
Crites, Carson	.167			1	1	0		0	Ö	0 1	0	0	2	0	0	Ô	.10
Cronin, Joe	.228			37	47	8	1	5	23	2 1	6	32	66	4	2	10	.34
Oavis, Jaylin	271		199	23	54	10		5	19	11	3	23	57	3	2	0	.3.
e La Trinidad, Ernie	.303		89	13	27	2	0	<u>l</u>	12	3 1	<u>l</u> .	9	17	ļ.	4	0	.30
Diaz, Lewin	.224		294	21	66	11	3	6	35	3 0	3	10	56	Ĭ	0	/	25
oster, Jared Grzelakowski, Taylor	.167		108 332	9 46		23	9	I	 40	2 1	0	5	25 98	1		<u>1</u>	.20
lamilton, Caleb	.205		297	38		19	2	4	42	6 0	<u>4</u>	36	72	5	2	11	.28
Gerrigan, Jimmy	.281			26	55	15		6	24	3 0	6	14	59	3	4	1	.34
Grilloff, Alex	.362		260	39	94	24	2	7	45	4 0	2	14	39	3	2	2	.39
Kranson, Mitchell	.240		75	7	18	5	0	0	14	0 1	0	5	6	0	0	1	.28
ewis, Royce	.255		188	33		6	3	5	21	0 0	1	19	35	6	4	4	.32
opez, Brandon	.221	68	199	24	44	8	0	0	11	2 9	1	30	54	1	4	10	32
Airanda, Jose	.216		102	9	22	5	0	3	10	0 0	6	5	11	0	2	3	29
Molina, Nelson	.234		77	5	18	3	0	0	7	0 3	2	6	14	1	5	4	30
Molina, Robert	.071	17	14 53	0	1 11	0	0	0		0 0	0	0	2 12	0	1	0	.0.
erez, Alex Polanco, Jorge	.333		6	4	1	1	0	1	1	0 0	0	2	12	0	U	<u>4</u> .	.50
Rinn, Robby	.254		59	2	2 15	5	0	0	5	1 0	0	7	19	0	0	0	.32
obles, Alex	.160		25	1	4	0	0	0	1	0 0	0	1	3	0	0	0	.19
odriguez, Ben	.172	7	29 172	3	5	0	0	1	3	0 0	0	1	9	0	0	0	.20
ortvedt, Ben	.250	51		20	43	7	1	4	27	1 0	2	21	29	0	0	7	.3
ano, Miguel	.328		64	11	21	2	0	2	12	0 0	0	13	21	0	0	1	4
ademo, Victor	.000		5	1	0	0	0	0	0	0 0	0	1	4	0	0	1	1
Vhitefield, Aaron	.211	65	213	33	45	010	0	2	10	3 2	2	1/	56	20	/	100	.27
EAM TOTAL	.246		4467	570	1100	216	30		-	1 35	60	417	1067	73	60	103	.31
TITCHER	W	L ER		GS			IP				HR	НВ	BB	SO			B/
nderson, Brady	1	4 6.0		/		0 0	42.0				5	2	12	28			30
Barnes, Charlie	6	6 2.8		23		0 0	118.1	115			6	12	44	84		0	.26
Beeker, Clark	5	7 4.5		17		0 0	100.0				9	12	23	64			.30
Bray, Adam	2	0 1.8		0		0 2	38.1	35			3	1	7	40) 0	.24
Colina, Edwar	0	1 3.9		2		0 0	11.1					0	3	11		0	.28
Cordy, Max	0	1 7.1 0 0.0		0		0 0	11.1 1.1	16		9	I	0	4 0	12		0	.34
Gronin, Joe	4	0 0.0		0 17		0 0	101	100			3	5	28	83			.33
Cutura, Andro Pavis, Colton	4	3 4.1		1/		0 4	41.1	33		19	3	7	27	47			21
aucher, Calvin	0	0 7.3		0		0 0	12.1	19			0	0	3	7			.35
aucher, Garvin Graterol, Brusdar	5	2 3.1		11		0 0	60.2				0	5	19	56			.26
lackimer, Tom	2	4 6.2		1		0 3	24.2			17	0	11	16	21) ()	.28
lughes, Phil	2	0 2.7		2		0 0	10.0		3		0	1	1	9) ()	.2
ax, Griffin	3	4 3.7		14		0 0	87.2				3	6	15	66		0	.27
ombana, Logan	2	1 4.9		0		0 0	31.0				4	2	7	27			.28
ujan, Hector	5	5 2.6		0) 4	71.2				3	3	22	68		2	.24
larnon, Kevin	1	4 4.7		2		3	28.1				5	1	13	21		1	.30
larzi, Anthony	1	1 2.0		4		0 0	27.0				1	4	5	26		0	.2
lason, Ryan	9	3 2.8	4 36	0		5	69.2		23		5	7	12	62		1	.27
lay, Trevor	0	0 0.0		1		0 0	3.0		0		0	0	3	5			.10
loran, Jovani	6	1 2.5		0	0 () 4	31.2				1	3	8	37	2		.1
hillips, Alex	1	0.0	0 2	0	0 (0 0	3.1		0	0	0	0	0	3			.00
neda, Michael	0	0 1.5	0 2	2		0 0	6.0	7	1	1	0	0	0	4	1	0	.3
oppen, Sean	1	2 2.4	1 8	6	0 () 1	33.2	30		9	3	4	11	44			.2
	1	3 4.9	8 25	0		3	34.1		22		3	3	23	45			2
obinson, Alex	0	0.0	0 3	1		0 0	5.2	6	2	0	0	0	3	7			2
odriguez, Paco		2 0 1	9 6	5	0 (0 0	23.1	32	24		1	1	14	20			.3
odriguez, Paco ammons. Brvan	1	2 8.4							4	- 1	- 1	- 1	1			. 0	.1
odriguez, Paco ammons, Bryan antana, Ervin	1 0	2 3.4	8 3	3		0 0	10.1			4	1	1	1	7			
odriguez, Paco ammons, Bryan antana, Ervin tashak, Cody	1 0 1	2 3.4 0 4.5	8 3 0 2	3 0	0 (0 0	4.0	2	2	2	1	0	2	5	0	1	.1
odriguez, Paco ammons, Bryan antana, Ervin tashak, Cody towell, Dylan	1 0 1 0	2 3.4 0 4.5 0 3.3	8 3 0 2 8 1	3 0 0	0 (0 0 0	4.0	2 4	2	2 1	1	0	2 1	5	0) 1	.1
obinson, Alex odriguez, Paco ammons, Bryan antana, Ervin tashak, Cody towell, Dylan uniaga, Carlos	1 0 1 0 0	2 3.4 0 4.5 0 3.3 0 3.0	8 3 0 2 8 1 0 2	3 0 0	0 (0 (0 0 0 0 1	4.0 2.2 3.0	2 4 1	2 1 1	2 1 1	1 1 1 0		2 1 1	5 2 2	0) 1) 0) 0	.14 .30 .1
odriguez, Paco ammons, Bryan antana, Ervin tashak, Cody towell, Dylan uniaga, Carlos asquez, Andrew	1 0 1 0 0	2 3.4 0 4.5 0 3.3 0 3.0 2 1.3	8 3 0 2 8 1 0 2 8 19	3 0 0 0	0 (0 (0 (0 0 0 0 0 1 0 5	4.0 2.2 3.0 32.2	2 4 1 24	2 1 1 8	2 1 1 5	1 1 1 0	0	2 1 1 13	5 2 2 37	0 0 0 2) 1) 0) 0 ? 0	.14 .30 .1
odriguez, Paco ammons, Bryan antana, Ervin tashak, Cody towell, Dylan uniaga, Carlos	1 0 1 0 0 0	2 3.4 0 4.5 0 3.3 0 3.0	8 3 0 2 8 1 0 2 8 19 0 4	3 0 0	0 (0 (0 (0 (0 0 0 0 0 1 0 5	4.0 2.2 3.0	2 4 1 24 23	2 1 1 8 15	2 1 1 5 12	1 1 0 1 1 6	0	2 1 1	5 2 2	0 0 0 2 3) 1) 0) 0 ? 0	.14 .30 .1



SINGLE-A CEDAR RAPIDS

CEDAR RAPIDS KERNELS

Midwest League - Single-A (6th year) 2018 Record: 77-62 (2nd in Western) 950 Rockford Road SW Cedar Rapids, Iowa 52404 (319) 363-3887 FAX: (319) 363-5631

President	Greg Seyfer
Chief Executive Officer	
General Manager	Scott Wilson
Play-by-Play Radio Morgan Hawk and Chri	is Kleinhans-Schulz
Baseball Communications/Media Relations	

Stadium	Veterans Memorial Stadium
Capacity	5,300
Manager	Brian Dinkelman
Hitting Coach	Ryan Smith
Pitching Coach	Virgil Vasquez
Coach	Luis Rodriguez
Trainer	Tyler Blair
Strength and Conditioning Coach	Kyle Kelly



BRIAN DINKELMAN Manager

Born November 10, 1983 in Centralia, IL...wife, Randi...daughter, Sydney...makes his managerial debut in his fifth season as a Twins coach, including the last three with Cedar Rapids...served as the Kernels hitting coach for the previous three campaigns (2016-18)...Cedar Rapids ranked in the top-half of the 16-team Midwest League in hitting each of those three seasons, including two top-five finishes...spent 2015 as a coach for the GCL Twins...drafted by the Twins in the eighth round of the 2006 First-Year Player Draft out of McKendree University (IL)...played eight seasons in the Twins organization from 2006-13, earning All-Star accolades in 2007 (Midwest League), 2008 (Florida State League) and 2009 (Eastern League Postseason Team)...played in 23 games for Minnesota in 2011, hitting .301 (22-for-73) with a double and four RBI...was a three-time American Midwest Conference Player of the Year and left McKendree College as the NAIA all-time leader in

career hits (373), doubles (96), runs scored (303) and total bases (670).



RYAN SMITH

Born May 11, 1993 in Ocala, FL...begins his first season in the Twins organization and his first in a coaching role with a major league club...spent the past three seasons (2016-18) as assistant coach and strength coach at the College of Central Florida in Ocala...helped develop one of the most potent offenses in school history, as the

2018 Patriots ranked seventh nationally with a program-record 94 home runs (shattering the old mark by 38)...played two seasons at Central Florida, before earning 2016 Gulf South Conference All-Academic Team honors at Valdosta (GA) State University.



LUIS RODRIGUEZ

Born June 27, 1980 in San Carlos, VZ...Luis Orlando Rodriguez...wife, Maria...has two daughters and one son...enters his third season as a coach in the Twins organization, his first with Cedar Rapids...appeared in 407 career major league games with the Twins (2005-07), Padres (2008-09) and Mariners (2011)...posted a career average

of .238 (231-for-972) with 46 doubles, four triples, 10 home runs and 80 RBL...made starts at each infield position during his career...made his major league debut in 2005 with the Twins, playing in 79 games...originally signed by Minnesota as an undrafted free agent on June 1, 1997...signed by Twins scout Enrique Brito...1997 graduate of Sixto Sosa High School, Cojedes, VZ.



VIRGIL VASQUEZ

Born June 7, 1982 in Santa Barbara, CA...begins his fifth season in the Twins organization and first as pitching coach for Cedar Rapids...spent his first three seasons (2015-17) in the same role for the GCL Twins and split the 2018 campaign, finishing as an assistant pitching coach for then-Double A Chattanooga...guided the GCL Twins staff

to consecutive top-five ERA finishes in the 17-team rookie league, with the 2016 club ranking third with a 2.79 mark...ended his playing career with the Twins organization as a pitcher with Double-A New Britain and Triple-A Rochester in 2014...selected by the Tigers in the seventh round of the 2003 First-Year Player Draft out of UC Santa Barbara...signed by the Twins as a minor league free agent December 11, 2012 and pitched for two seasons between Double-A and Triple-A...pitched in parts of 10 minor league seasons, going 82-71 with a 4.20 ERA (1294.2 IP, 604 ER) in 227 games (215 starts)...spent parts of two seasons in the majors with Detroit (2007) and Pittsburgh (2009), going 2-6 with a 6.60 ERA (61.1 IP, 45 ER) in 19 appearances (10 starts).

			201	8 CI	DAR	RAPI	OS F	INA	ST	ATIS		5				4113		
PLAYER	AVG	G	AB	R	H	2B	3B	HR	RBI	SF	SH	НВ	BB	SO	SB	CS	Ε	OBP
Akins, Jared	.209	18	67	7	14	2	1	0	8	0	0	0	2	24	0	1	3	.232
Arias, Jean Carlos	.246	79	305	35	75	11	9	5	29	1	2	1	12	70	6	6	3	.276
Baddoo, Akil	.243	113	437	83	106	22	11	11	40	3	2	1	74	124	24	5	1	.351
Banuelos, David	.220	73	259	28	57	14	0	2	22	5	2	1	10	77	. 1	3	4	.247
Bechtold, Andrew	.216	106	366	43	79	17	0	2	34	1	1	2	51	115	8	0	9	.314
Cabbage, Trey	.244	99	340	34	83	22	4	8	45	3	0	4	28	119	3	0	12	.307
Carrier, Shane	.231	37	130	12	30	5	1	5	22	3	0	1	10	36	2	0	0	.285
Contreras, Mark	.440	7	25	4	11	3	0	0	5	0	1	0	2	7	1	0	0	.481
Davis, Michael	.294	42	143	25	42	9	1	9	28	0	0	1	6	47	1	0	10	.327
Gore, Jordan	.307	63	199	31	61	6	1	2	22	1	4	2	27	44	5	3	5	.393
Helman, Michael	.355	27	107	20	38	6	1	2	15	2	0	3	6	14	4	5	2	.398
Jeffers, Ryan	.288	36	139	19	40	10	0	4	17	0	0	2	14	30	0	0	0	.361
Kirilloff, Alex	.333	65	252	36	84	20	5	13	56	3	0	2	24	47	1	1	2	.391
Larnach, Trevor	.297	24	91	17	27	8	1	3	10	0	0	0	11	17	1	0	0	.373
Lewis, Royce	.315	75	295	50	93	23	0	9	53	4	1	3	24	49	22	4	17	.368
Maciel, Gabriel	.263	30	118	16	31	4	2	2	7	1	0	2	5	21	2	5	1	.302
Maciel, Gabriel	.280	98	397	60	111	14	2	3	23	1	1	5	35	71	16	10	5	.345
Miranda, Jose	.277	104	401	52	111	22	1	13	72	6	0	6	26	51	0	1	9	.326
Molina, Robert	.133	5	15	2	2	0	0	0	1	1	0	0	0	5	0	0	1	.125
Montesino, Ariel	.184	31	98	12	18	5	1	1	4	0	2	1	7	24	3	0	5	.245
Pearson, Jacob	.237	78	279	51	66	12	3	7	36	1	1	2	29	69	6	5	0	.312
Rinn, Robby	.305	48	187	26	57	12	1	3	21	1	0	3	15	28	0	0	0	.364
Rodriguez, Ben	.258	83	279	46	72	21	1	10	44	6	0	2	33	96	2	2	9	.334
Rortvedt, Ben	.276	39	145	14	40	9	2	1	16	1	0	1	10	35	1	0	6	.325
Tademo, Victor	.500	3	10	2	5		0	1	2	0	0	0	1	3	0	0	2	.545
TEAM TOTAL	.265	139	4688	665	1242	264	46	113	609	43	16	40	427	1153	93	41	115	.329
	.200	100	7000	000	1212	207	TU	110	000	TU	10	TU	741	1100	30	7.1	113	.020
PITCHER	W L	ERA	G	GS	CG SH	- 77.5	IP	-	H	R	ER	HR	НВ	BB	SO	-70	100	BAA
	W L 2 4	ERA 2.95				SV	-			-	700	-	7501		-	-70	100	
PITCHER	W L 2 4	ERA 2.95	G	GS	CG SH	SV	IP	6	H 54	R 23 27	ER	HR	НВ	BB	SO	WP 3	BK	BAA
PITCHER Acosta, Melvi	W L 2 4 7 3	ERA 1 2.95 3 3.94	21 12 9	6 11 2	CG SH	SV	IP 55.0	6	H 54	R 23	ER 18	HR 3	HB 4	BB 15	SO	WP 3	BK 0	BAA .298
PITCHER Acosta, Melvi Balazovic, Jordan Brown, Nick	W L 2 4	ERA 2.95 3.94 2.8.42	21 12 9	6 11 2	CG SH 0 0	3 0 1	IP 55.0 61.2		H 54 54	R 23 27	ER 18 27 24	HR 35	HB 4	BB 15 18	SO 41 78	WP 3 6	BK 0	.298 .233
PITCHER Acosta, Melvi Balazovic, Jordan Brown, Nick Colina, Edwar	W L 2 4 7 3 1 2	ERA 1 2.95 3 3.94 2 8.42 1 2.48	G 21 12	GS 6	0 0 0 0 0 0	3 0 1 0	55.0 61.2 25.2	6 5 3 7	H 54 54 4	R 23 27 25	ER 18 27	HR 3 5 5	HB 4 3 2	15 18 10 50	\$0 41 78 23	WP 3 6 0	BK 0 0 0 0 0	.298 .233 .321
PITCHER Acosta, Melvi Balazovic, Jordan Brown, Nick Colina, Edwar Dobnak, Randy	W L 2 4 7 3 1 2 7 4 10 5	ERA 4 2.95 3 3.94 2 8.42 4 2.48 5 3.14	21 12 9 19 24	6 11 2 18 20	0 0 0 0 0 0 0 0	SV 3 0 1 0 0 0 0 0 0 0 0	55.0 61.2 25.2 98.0	6 5 3 7	H 64 64 64 64 71	R 23 27 25 31	ER 18 27 24 27	HR 3 5 5	HB 4 3 2 2 2	15 18 10	\$0 41 78 23 95	WP 3 6 0 11 3	BK 0 0 0 0 0 0	.298 .233 .321 .200
PITCHER Acosta, Melvi Balazovic, Jordan Brown, Nick Colina, Edwar Dobnak, Randy Duran, Jhoan	W L 2 4 7 3 1 2 7 4 10 5	ERA 4 2.95 3 3.94 2 8.42 4 2.48 5 3.14	9 19 24 6	6 11 2 18 20 6	0 0 0 0 0 0 0 0 0 0 0 0 0 0 0 0 0 0 0	3 0 1 1 0 0 0	55.0 61.2 25.2 98.0 129.0	6 5 3 7 13	H 4 4 11 8 9	R 23 27 25 31 51	ER 18 27 24 27 45	HR 3 5 5 4 6 2	HB 4 3 2 2 2	8B 15 18 10 50 25 10	\$0 41 78 23 95 84	WP 3 6 0 11 3	BK 0 0 0 0 0 0 0 0 0 0 0	298 .233 .321 .200 .274 .154
PITCHER Acosta, Melvi Balazovic, Jordan Brown, Nick Colina, Edwar Dobnak, Randy Duran, Jhoan Duran, Jhoan	W L 2 4 7 3 1 2 7 4 10 5 2 1 7 5	ERA 4 2.95 3 3.94 2 8.42 4 2.48 5 3.14 1 2.00 5 3.75	9 19 24 6 21	6 11 2 18 20	0 0 0 0 0 0 0 0 0 0 0 0 0 0 0 0 0 0 0	SV 3 0 1 0 0 0 0 0 0 0 0	55.0 61.2 25.2 98.0 129.0 36.0	6 5 3 7 13 1	H 64 44 11 88 9	R 23 27 25 31 51	ER 18 27 24 27 45 8	HR 3 5 5	HB 4 3 2 2 4 1	8B 15 18 10 50 25 10 38	\$0 41 78 23 95 84 44 115	WP 3 6 0 11 3	BK 0 0 0 0 0 0	298 .233 .321 .200 .274 .154 .232
PITCHER Acosta, Melvi Balazovic, Jordan Brown, Nick Colina, Edwar Dobnak, Randy Duran, Jhoan Duran, Jhoan Enlow, Blayne	W L 2 4 7 3 1 2 7 4 10 5 2 1 7 5 3 5	ERA 4 2.95 8 3.94 2 8.42 4 2.48 6 3.14 2.00 6 3.75 6 3.26	21 12 9 19 24 6 21 20	6 11 2 18 20 6 21	CG SH 0 0 0 0 0 0 1 0 0 0 0 0 0 0	SV 3 0 1 0 0 0 0 0 0 1	55.0 61.2 25.2 98.0 129.0 36.0 100.2 94.0	6 5 3 7 13 1 8	H 64 4 11 18 9 18	R 23 27 25 31 51 11 52 40	ER 18 27 24 27 45 8 42 34	HR 3 5 5 4 6 2 8 4	#B 4 3 2 2 4 1 1 4 11	8B 15 18 10 50 25 10 38 35	\$0 41 78 23 95 84 44 115 71	WP 3 6 0 11 3 3 7	BK 0 0 0 0 0 0 0 0 0 0	298 233 321 200 274 154 232 263
PITCHER Acosta, Melvi Balazovic, Jordan Brown, Nick Colina, Edwar Dobnak, Randy Duran, Jhoan Duran, Jhoan Enlow, Blayne Faucher, Calvin	W L 2 4 7 3 1 2 7 4 10 5 2 1 7 5 3 5 4 4	ERA 4 2.95 8 3.94 2 8.42 4 2.48 5 3.14 2.00 5 3.75 6 3.26 4 3.35	21 12 9 19 24 6 21 20 30	6 11 2 18 20 6 21 17 0	CG SH 0 0 0 0 0 0 1 0 0 0 0 0 0 0 0 0	SV 3 0 1 0 0 0 0 0 0 1 3 3 3 3 3 3 3 3 3	55.0 61.2 25.2 98.0 129.0 36.0 100.2 94.0 53.2	6 5 3 7 13 1 8 9	H 64 4 1 1 8 9 8 9	R 23 27 25 31 51 11 52 40 25	27 24 27 45 8 42 34 20	HR 3 5 5 4 6 2 8 4 5	HB 4 3 2 2 4 1 1 4	8B 15 18 10 50 25 10 38 35 33	\$0 41 78 23 95 84 44 115 71 55	WP 3 6 0 11 3 3 7 7	8K 0 0 0 0 0 0 0 2	298 233 321 200 274 154 232 263 247
PITCHER Acosta, Melvi Balazovic, Jordan Brown, Nick Colina, Edwar Dobnak, Randy Duran, Jhoan Duran, Jhoan Enlow, Blayne Faucher, Calvin Finkel, Jared	W L 2 4 7 3 1 2 7 4 10 5 2 1 7 5 3 5 4 4 5 3	ERA 1 2.95 3 3.94 4 2.48 5 3.14 2.00 6 3.75 6 3.26 1 3.35 3 3.39	9 21 12 9 19 24 6 21 20 30 33	68 6 11 2 18 20 6 21 17 0 0	CG SH 0 0 0 0 0 0 0 0 0 0 0 0 0 0 0	SV 3 0 1 1 0 0 0 0 1 1 3 3 3 3	55.0 61.2 25.2 98.0 129.0 36.0 100.2 94.0 53.2 63.2	6 5 3 7 13 13 8 9 4	H 64 64 64 11 18 9 9 88 9 9	R 23 27 25 31 51 11 52 40 25 32	ER 18 27 24 27 45 8 42 34 20 24	HR 3 5 5 4 6 2 8 4	#B 4 3 2 2 4 1 1 4 11 0 7	8B 15 18 10 50 25 10 38 35 33 22	\$0 41 78 23 95 84 44 115 71 55 43	WP 3 6 0 11 3 3 7 7 7	BK 0 0 0 0 0 0 0 0 0 2 1 1 1	BAA 298 233 321 200 274 154 232 263 247 267
PITCHER Acosta, Melvi Balazovic, Jordan Brown, Nick Colina, Edwar Dobnak, Randy Duran, Jhoan Duran, Jhoan Enlow, Blayne Faucher, Calvin Finkel, Jared Gomez, Moises	W L 2 4 7 3 1 2 7 4 10 5 2 1 7 3 5 4 5 3 0 1	ERA 1 2.95 3 3.94 4 2.48 5 3.14 2.00 5 3.75 6 3.26 4 3.35 8 3.39 3.77	21 12 9 19 24 6 21 20 30	6 11 2 18 20 6 21 17 0 0	CG SH 0 0 0 0 0 0 0 0 0 0 0 0 0 0 0	SV 3 0 1 0 0 0 0 0 1 3 3 3 2 2	1P 55.0 61.2 25.2 98.0 129.0 36.0 100.2 94.0 53.2 63.2 28.2	6 5 3 7 13 1 8 9 4 6	H 64 44 11 18 9 8 9 8 44 9 5 6	R 23 27 25 31 51 11 52 40 25 32 15	ER 18 27 24 27 45 8 42 34 20 24 12	HR 3 5 5 4 6 2 8 4 5 3 2	#B 4 3 2 2 4 1 1 4 11 0 7 5	8B 15 18 10 50 25 10 38 35 33 22	\$0 41 78 23 95 84 44 115 71 55 43	WP 3 6 0 11 3 3 7 7 7 10	8K 0 0 0 0 0 0 0 2 1 1	BAA 298 233 321 200 274 154 232 263 247 267
PITCHER Acosta, Melvi Balazovic, Jordan Brown, Nick Colina, Edwar Dobnak, Randy Duran, Jhoan Duran, Jhoan Enlow, Blayne Faucher, Calvin Finkel, Jared Gomez, Moises Gore, Jordan	W L 2 4 7 3 1 2 7 4 10 5 3 5 3 5 4 4 5 3 0 1 0 0	ERA 4 2.95 8 3.94 9 8.42 4 2.48 5 3.14 2.00 6 3.75 6 3.26 1 3.35 8 3.39 9.00	21 12 9 19 24 6 21 20 30 33 15	6S 6 11 2 18 20 6 21 17 0 0	CG SH 0	SV 3 0 1 0 0 0 0 0 1 3 3 3 2 0 0	1P 55.0 61.2 25.2 98.0 129.0 36.0 100.2 94.0 53.2 63.2 28.2 1.0	6 5 3 7 13 1 8 9 4 6 2	H 64 44 11 18 9 88 9 88 44 9 9	R 23 27 25 31 51 11 52 40 25 32 15	ER 18 27 24 27 45 8 42 34 20 24 12	HR 3 5 5 4 6 2 8 4 5 3 2 0	#B 4 3 2 2 4 1 4 11 0 7 5 0	8B 15 18 10 50 25 10 38 35 33 22 9	\$0 41 78 23 95 84 44 115 71 55 43 24	WP 3 6 0 11 3 3 7 7 7 10 4	BK 0 0 0 0 0 0 0 0 0 1 1 1 0 0 0 0 0 0 0	BAA 298 233 321 200 274 154 232 263 247 267 271
PITCHER Acosta, Melvi Balazovic, Jordan Brown, Nick Colina, Edwar Dobnak, Randy Duran, Jhoan Duran, Jhoan Enlow, Blayne Faucher, Calvin Finkel, Jared Gomez, Moises Gore, Jordan Graterol, Brusdar	W L 2 4 7 3 1 2 7 4 10 5 2 1 7 5 3 5 4 4 10 0 0 3 2 2	ERA 4 2.95 8 3.94 9 8.42 4 2.48 5 3.14 2.00 6 3.75 6 3.26 1 3.35 8 3.39 9.00 2 2.18	9 21 12 9 19 24 6 21 20 30 33	6S 6 11 2 18 20 6 21 17 0 0 0	CG SH 0	SV 3 0 1 0 0 0 0 0 0 1 3 3 3 2 0 0 0 0 0	55.0 61.2 25.2 98.0 129.0 36.0 100.2 94.0 53.2 63.2 28.2 1.0 41.1	6 5 3 7 13 1 8 8 9 4 6 2	H 64 64 64 64 68 9 88 88 9 9 88 66 1	R 23 27 25 31 51 11 52 40 25 32 15 1	ER 18 27 24 27 45 8 42 34 20 24 12 1	HR 3. 5 5 4. 6 2. 8. 4. 5 3. 2. 0. 3.	#B 4 3 2 2 4 1 1 4 11 0 7 5	8B 15 18 10 50 25 10 38 35 33 22 9	\$0 41 78 23 95 84 44 115 71 55 43 24 0	WP 3 6 0 11 3 3 7 7 7 10 4 0 4	BK 0 0 0 0 0 0 0 0 0 0 0 0 0 0 0 0 0 0 0	BAA 298 233 321 200 274 154 232 263 247 267 271 333 195
PITCHER Acosta, Melvi Balazovic, Jordan Brown, Nick Colina, Edwar Dobnak, Randy Duran, Jhoan Duran, Jhoan Enlow, Blayne Faucher, Calvin Finkel, Jared Gomez, Moises Gore, Jordan Graterol, Brusdar Kiest, Tanner	W L 2 4 7 3 1 2 7 4 10 5 2 1 7 5 3 5 4 4 5 3 0 1 0 0 0 3 2 0 1	ERA 1 2.95 3 3.94 2 8.42 4 2.48 5 3.14 2 0.00 6 3.75 6 3.26 4 3.35 6 3.37 7 9.00 7 9.00 7 98	21 12 9 19 24 6 21 20 30 33 15 1	68 6 11 2 18 20 6 21 17 0 0 0 8	CG SH 0	SV 3 0 0 1 1 0 0 0 0 1 3 3 3 2 0 0 0 1 1	1P 55.0 61.2 25.2 98.0 129.0 36.0 100.2 94.0 53.2 63.2 28.2 1.0 41.1 14.2	6 5 3 7 13 1 8 9 4 6 2	H 64 4 1 1 8 8 9 9 8 4 9 5 5 6 1 0 7	R 23 27 25 31 51 11 52 40 25 32 15 1 1 12	ER 18 27 24 27 45 8 42 34 20 24 12 1 10 13	HR 3 5 5 4 6 2 8 4 5 3 2 0	#B 4 3 2 2 4 1 4 11 0 7 5 0	8B 15 18 10 50 25 10 38 35 33 22 9 3	\$0 41 78 23 95 84 44 115 71 55 43 24 0 51	WP 3 6 0 11 3 3 7 7 7 10 4 0 4	BK 0 0 0 0 0 0 0 0 1 1 1 0 0 0 0 0 0 0 0	BAA 298 233 321 200 274 154 232 263 247 267 271 333 195 288
PITCHER Acosta, Melvi Balazovic, Jordan Brown, Nick Colina, Edwar Dobnak, Randy Duran, Jhoan Duran, Jhoan Enlow, Blayne Faucher, Calvin Finkel, Jared Gomez, Moises Gore, Jordan Graterol, Brusdar Kiest, Tanner Marnon, Kevin	W 1 7 3 1 2 7 4 10 5 2 1 7 7 5 3 5 4 4 4 5 0 1 0 0 0 2 0 1 2 0	ERA 1 2.95 3 3.94 2 8.42 1 2.48 5 3.14 2 .00 6 3.75 6 3.35 6 3.35 7 .90 9 .00 2 2.18 7 .98 1 .90	6 21 12 9 19 24 6 21 20 30 33 15 1 8	6S 6 11 2 18 20 6 21 17 0 0 0 0 8 2	CG SH 0	SV 3 0 0 1 1 0 0 0 0 1 3 3 3 2 0 0 0 1 1 3 3	1P 55.0 61.2 25.2 98.0 129.0 36.0 100.2 94.0 53.2 63.2 28.2 1.0 41.1 14.2 23.2	6 5 3 7 13 1 8 8 9 4 6 6 2	H 64 64 64 64 68 99 88 64 99 55 66 11 00 7	R 23 27 25 31 51 11 52 40 25 32 15 1 12 14 6	ER 18 27 24 27 45 8 42 34 20 24 12 1 10 13 5	HR 3. 5 5 4. 6 2. 8. 4. 5 3. 2. 0. 3.	#B 4 3 2 2 4 1 4 11 0 7 5 0	8B 15 18 10 50 25 10 38 35 33 22 9 9 14 6	\$0 41 78 23 95 84 44 115 71 55 43 24 0 51 14 29	WP 3 6 0 11 3 3 7 7 7 10 4 0 4	BK 0 0 0 0 0 0 0 0 0 0 0 0 0 0 0 0 0 0 0	298 233 321 200 274 154 232 263 247 267 271 333 195 288 190
PITCHER Acosta, Melvi Balazovic, Jordan Brown, Nick Colina, Edwar Dobnak, Randy Duran, Jhoan Duran, Jhoan Enlow, Blayne Faucher, Calvin Finkel, Jared Gomez, Moises Gore, Jordan Graterol, Brusdar Kiest, Tanner Marrionz, Jose	W 1 2 4 7 3 1 2 7 4 10 5 2 1 7 5 3 5 4 4 4 3 0 1 0 0 0 0 3 2 0 1 2 0 1 4	ERA 1 295 3 394 2 8 42 4 2 48 5 3 14 2 200 6 3 75 6 3 35 7 3 3 3 3 3 3 3 3 3 3 3 3 3 3 3 3 3 3 3	21 12 9 19 24 6 21 20 30 33 15 1 8 7	6S 6 6 11 2 2 18 20 6 6 21 17 0 0 0 0 8 8 2 0 0 0 0	CG SH 0 0 0 0 0 0 1 0 0 0 0 0 0 0 0 0 0 0 0 0 0 0 0 0 0 0 0 0 0 0 0 0 0 0 0 0 0 0 0 0 0 0 0 0 0 0 0 0	SV 3 0 0 1 0 0 0 0 1 3 3 2 0 0 1 3 3 7 7	55.0 61.2 25.2 98.0 129.0 36.0 100.2 94.0 53.2 63.2 28.2 1.0 41.1 14.2 23.2 67.2	6 5 3 3 7 7 1 1 8 8 8 9 9 4 4 6 6 2 2 2 1 1 1 1 1 1 1 1 1 1 1 1 1 1 1	H 4 4 4 1 1 8 9 9 8 4 9 5 6 1 0 7 6 6	R 23 27 25 31 51 11 52 40 25 32 15 1 12 14 6	ER 18 27 24 27 45 8 42 34 20 24 11 10 13 5	HR 3 5 5 5 4 4 6 6 2 8 8 4 4 5 5 3 3 0 0 1 1 7	#B 4 3 2 2 4 1 4 11 0 7 5 0	8B 15 18 10 50 25 10 38 35 33 22 9 9 14 6	\$0 41 78 23 95 84 44 41 115 55 43 24 0 51 14 29	WPP 3 3 6 6 0 0 0 1 1 1 1 3 3 3 7 7 7 7 7 7 1 0 0 4 4 4 5 5 3 3 9 9 9	BK 0 0 0 0 0 0 0 0 0 0 0 0 0 0 0 0 0 1	BAA 298 233 321 200 274 154 232 263 247 267 271 333 195 288 190 224
PITCHER Acosta, Melvi Balazovic, Jordan Brown, Nick Colina, Edwar Dobnak, Randy Duran, Jhoan Duran, Jhoan Enlow, Blayne Faucher, Calvin Finkel, Jared Gomez, Moises Gore, Jordan Graterol, Brusdar Kiest, Tanner Martinez, Jose Mason, Ryan	W L 2 4 7 3 1 2 7 4 10 5 3 5 3 5 4 4 4 0 0 0 3 2 0 1 2 0 1 4 1 0	ERA 1 2 8 42 8 42 48 6 3 14 2 200 6 3 75 6 3 26 4 3 35 8 3 377 9 9 00 2 2 18 8 0 1 90 1 90 1 80 1 80 1 80 1 80 1	21 12 9 19 24 6 21 20 30 33 15 1 1 8 7	6S 6 11 2 20 6 21 17 0 0 0 0 0 8 2 2 0 0 0 0 0 0 0 0 0 0 0 0	CG SH 0 0 0 0 0 0 0 0 0 0 0 0 0 0 0 0 0 0 0	SV 3 0 0 1 0 0 0 0 1 3 3 2 0 0 1 3 3 7 7	1P 55.0 61.2 25.2 98.0 129.0 36.0 100.2 94.0 53.2 28.2 1.0 41.1 14.2 23.2 67.2	66 53 77 73 13 88 89 99 44 41 11 11	H 44 44 11 88 99 88 44 99 55 66 11 00 7	R 23 27 25 31 51 11 52 40 25 32 15 1 12 14 6 36 1	ER 18 27 24 27 45 8 42 34 20 24 12 1 10 13 5 34 1	HR 3 5 5 5 4 6 6 2 8 8 4 4 5 5 3 2 2 0 0 3 3 0 0 1 1 7 0 0	HB 4 3 2 2 4 1 1 11 0 7 5 0 4 2 1 5 1	8B 15 18 10 50 25 10 38 35 33 22 9 9 14 6 6 25	\$0 41 78 23 95 84 44 41 115 55 43 24 0 51 14 29 67 55	WPP 3 3 6 6 6 6 7 7 7 7 7 7 7 7 7 7 7 7 9 9 9 9	BK 0 0 0 0 0 0 0 0 0 0 0 0 0 0 0 0 0 0 0	BAA 298 233 321 200 274 154 232 263 247 271 333 195 288 190 224 188
PITCHER Acosta, Melvi Balazovic, Jordan Brown, Nick Colina, Edwar Dobnak, Randy Duran, Jhoan Duran, Jhoan Enlow, Blayne Faucher, Calvin Finkel, Jared Gomez, Moises Gore, Jordan Graterol, Brusdar Kiest, Tanner Marnon, Kevin Martinez, Jose Mason, Ryan Molina, Derek	W L 2 4 7 3 1 2 7 4 10 5 2 1 7 5 3 5 3 5 4 4 5 3 0 1 0 0 1 2 0 1 2 0 1 4 1 0 3 0 3 0	ERA 1 2 95 3 3 94 2 8 42 1 2 48 5 3 14 2 00 5 3 75 6 3 35 8 3 35 9 00 9 1 90 9 1 90 9 1 80 1 4 52 0 1 80 0 2 83	21 12 9 19 24 6 21 20 30 33 15 1 11 34 3	6S 6 6 11 2 2 18 20 6 6 21 17 0 0 0 0 8 8 2 0 0 0 0	CG SH 0	SV 3 3 0 0 0 0 0 0 0 0 1 3 3 2 0 0 1 3 3 7 2 2 2 2	PP 55.0 61.2 25.2 98.0 129.0 36.0 100.2 94.0 53.2 28.2 28.2 28.2 1.0 41.1 14.2 23.2 67.2 5.0 35.0	66 55 33 77 13 18 88 99 44 66 22 23 31 11 15 55	H 44 44 41 11 88 99 99 55 66 11 00 77 66 66 63 35 55	R 23 27 25 31 51 11 52 40 25 32 15 1 12 14 6 36 1	ER 18 27 24 27 45 8 42 34 20 24 12 10 13 5 34 1 11	HR 3 5 5 5 4 4 6 6 2 8 8 4 4 5 5 3 3 0 0 1 1 7	HB 4 3 2 2 4 4 1 1 0 0 7 5 0 4 2 1 5 1 0 0	8B 15 18 10 50 25 10 38 35 33 22 9 14 6 6 25 0	\$0 41 78 95 84 44 44 115 55 43 24 0 0 51 14 29 67	WPP 3 3 6 6 6 6 7 7 7 7 7 7 7 7 7 7 7 7 7 9 9 9 9	BK 0 0 0 0 0 0 0 0 0 0 0 0 0 0 0 0 0 0 0	BAA 298 233 321 200 274 154 232 263 247 267 271 333 195 288 190 224 188 194
PITCHER Acosta, Melvi Balazovic, Jordan Brown, Nick Colina, Edwar Dobnak, Randy Duran, Jhoan Duran, Jhoan Enlow, Blayne Faucher, Calvin Finkel, Jared Gomez, Moises Gore, Jordan Graterol, Brusdar Kiest, Tanner Marnon, Kevin Martinez, Jose Mason, Ryan Molina, Derek Moran, Jovani	W L 2 4 7 3 1 2 7 4 10 5 2 1 7 5 3 5 3 5 0 1 0 0 3 2 0 1 2 0 1 4 1 0 3 3 0 3 0 3 3 0 3 3 0 3	ERA 4 2 95 8 3 94 2 8 42 4 2 48 5 3 14 5 3 35 6 3 35 6 3 37 7 98 7 98 7 190 1 190 1 4 52 2 2 18 2 2 03	\$\frac{\mathbf{G}}{21}\$ 21 12 9 19 24 6. 21 20 30 33 33 15 1 1 34 3 16 22	6S 6 6 11 12 20 6 6 21 17 0 0 0 0 0 0 8 2 2 0 0 0 0 0	CG SH 0	SV 3 0 0 1 1 0 0 0 0 1 3 3 2 2 0 0 1 1 3 3 7 7 2 2 4 4	PP 55.0 61.2 25.2 98.0 129.0 36.0 100.2 94.0 53.2 28.2 28.2 1.0 41.1 14.2 23.2 67.2 5.0 35.0 44.1	66 55 33 77 13 11 88 9 9 9 4 4 6 6 5 2 2 2	H H H H H H H H H H H H H H H H H H H	R 23 27 25 31 51 11 52 40 25 33 22 115 11 12 14 6 36 1 13	ER 18 27 24 45 8 8 42 20 24 1 10 13 5 34 1 11	HR 3. 5. 5. 4. 6. 2. 2. 8. 4. 5. 3. 2. 0. 3. 0. 1. 7. 0. 0. 1.	HB 4 3 2 2 4 4 1 1 1 0 7 7 5 0 0 4 2 1 5 1 0 0 1 1	8B 15 18 10 50 25 10 38 35 33 22 9 9 14 6 25 0 16 27	\$0 41 78 95 84 44 44 115 55 43 24 0 51 14 29 67 70	WPP 33 66 00 111 33 77 77 70 10 44 55 33 39 00 44 66	BK 0 0 0 0 0 0 0 0 0 0 0 0 0 0 0 0 0 0 0	BAA 298 298 233 321 200 274 154 223 263 247 267 271 333 195 288 190 224 188 194 169
PITCHER Acosta, Melvi Balazovic, Jordan Brown, Nick Colina, Edwar Dobnak, Randy Duran, Jhoan Duran, Jhoan Enlow, Blayne Faucher, Calvin Finkel, Jared Gomez, Moises Gore, Jordan Graterol, Brusdar Kiest, Tanner Marnon, Kevin Martinez, Jose Mason, Ryan Molina, Derek Moran, Jovani Neff, Zach	W L 2 4 7 3 1 2 7 4 10 5 2 1 7 5 3 5 3 5 4 4 5 3 0 1 0 0 1 2 0 1 2 0 1 4 1 0 3 0 3 0	ERA 1 2 95 3 3.94 2 8.42 4 2 48 5 3.14 5 3.35 6 3.26 1 3.35 8 3.39 7 7 9 2 18 7 98 0 1 90 1 4.52 1 1.80 0 1.00	\$\frac{\mathbf{G}}{21}\$ 21 12 9 19 19 24 6 21 20 30 31 33 31 8 8 7 11 34 4 22 22	6S 6 6 11 12 20 6 6 21 17 0 0 0 0 0 0 8 2 2 0 0 0 0 0	CG SH 0 0 0 0 0 0 0 0 0 1 0	SV 3 3 0 1 1 0 0 0 0 0 1 1	PP 55.0 61.2 25.2 25.2 25.2 26.2 294.0 100.2 28.2 1.0 41.1 14.2 23.2 67.2 6	66 53 33 77 13 88 99 44 66 22 25 55	H 44 44 1 1 1 8 8 9 9 8 8 4 4 9 9 5 5 6 6 1 0 7 7 6 6 6 6 6 6 7 7 7 8 7 8 7 8 7 8 7 8	R 23 27 25 31 51 11 52 54 40 25 32 115 11 12 14 6 36 1 13 11	ER 18 27 24 27 45 8 42 20 24 12 1 10 13 5 34 1 11 10 0 0	HR 3 5 5 5 4 6 6 2 8 8 4 4 5 5 3 2 2 0 0 3 3 0 0 1 1 7 0 0	HB 4 3 3 2 2 2 4 1 1 1 0 0 7 7 5 0 4 4 2 2 1 5 1 0 0 1 1 0 0	8B 15 18 10 50 50 10 38 35 33 32 9 9 14 6 25 0 16 27	\$0 41 78 23 95 84 44 115 55 43 24 29 67 70 47	WPP 33 66 00 111 33 37 77 70 100 44 55 33 90 04 46 66 00	BK 0 0 0 0 0 0 0 0 0 0 0 0 0 0 0 0 0 0 0	BAA 298 233 321 200 274 154 232 263 247 267 271 333 195 288 190 224 188 194 169
PITCHER Acosta, Melvi Balazovic, Jordan Brown, Nick Colina, Edwar Dobnak, Randy Duran, Jhoan Duran, Jhoan Enlow, Blayne Faucher, Calvin Finkel, Jared Gomez, Moises Gore, Jordan Graterol, Brusdar Kiest, Tanner Marnon, Kevin Martinez, Jose Mason, Ryan Molina, Derek Moran, Jovani Neff, Zach Ober, Bailey	W L 2 4 7 3 1 2 7 4 10 5 2 1 7 5 3 5 3 5 0 1 0 0 3 2 0 1 2 0 1 4 1 0 3 3 0 3 0 3 3 0 3 3 0 3	ERA 1 2.95 3 3.94 2 8.42 4 2.48 5 3.16 6 3.75 6 3.26 7 9.80 7 9.80 7 1.80 7 1.80 7 2.83 7 2.00 7 3.84 8 3.35 8 3.77 9 9 00 9 00 9 00 9 00 9 00 9 00 9 00	\$\frac{\mathbf{G}}{21}\$ 21 12 9 19 24 6 21 20 30 31 33 31 15 1 34 34 3 22 2 2 14	6S 66 111 2 20 66 67 21 17 0 0 0 0 8 8 2 2 0 0 0 0 0 0 0 0 0 0 0 0	CG SH	SV 3 0 0 0 0 0 0 0 1 3 3 2 0 0 1 3 3 2 2 0 0 1 3 3 3 2 2 2 4 4 4 0 0 0 0 0 0 0	P S S S S S S S S S	66 55 33 13 11 88 99 44 46 66 22 23 33 11 11 55	H 44 44 1 1 8 8 9 9 8 8 4 4 9 9 5 5 6 6 6 6 6 3 3 5 5 5 5 1 1 1 1 1 1 1 1 1 1 1 1 1 1	R 23 27 25 31 51 11 55 40 25 32 15 1 12 14 6 36 11 13 11 0 32	ER 18 27 24 27 45 8 42 34 12 1 10 13 34 1 11 10 0 32	HR 3 3 5 5 4 6 6 2 8 8 4 4 5 5 3 2 0 0 3 1 1 7 7 0 0 0 1 0 7 7	HB 4 3 3 2 2 2 4 1 1 1 0 0 7 7 5 0 4 4 2 2 1 5 1 0 0 1 1 0 0 0 0	8B 15 18 10 50 25 10 38 35 33 22 9 9 14 6 25 0 16 27 0	\$0 41 78 23 95 84 44 115 55 43 24 29 67 70 47	WPP 33 66 00 111 33 77 77 77 100 44 55 33 99 00 44 66 00 11	BK 0 0 0 0 0 0 0 0 0 0 0 0 0 0 0 0 0 0 0	BAA 298 233 321 200 274 154 232 263 247 267 271 333 195 288 190 224 188 194 169 067 249
PITCHER Acosta, Melvi Balazovic, Jordan Brown, Nick Colina, Edwar Dobnak, Randy Duran, Jhoan Duran, Jhoan Enlow, Blayne Faucher, Calvin Finkel, Jared Gomez, Moises Gore, Jordan Graterol, Brusdar Kiest, Tanner Martinez, Jose Mason, Ryan Molina, Derek Moran, Jovani Neff, Zach Ober, Bailey Quezada, Johan	W I 2 4 7 3 1 2 7 4 10 5 2 1 1 0 5 3 5 4 4 4 5 3 0 1 1 0 0 3 2 1 0 0 1 4 1 0 0 3 3 2 1 1 0 7 1 1 1 1 1	ERA 1 2 953 3 944 2 488 3 12 488 3 14 3 14 3 14 4 52 1 90 0 00 0 00	\$\frac{\mathbf{G}}{21}\$ 122 9 19 24 6 6 21 20 30 33 15 1 1 34 3 16 22 2 14 4	6S 6 11 2 18 20 6 6 21 17 0 0 0 0 8 8 2 2 0 0 0 0 0 0 0 0 0 0 0 0	C6 SH 0 0 0 0 0 0 0 0 0 0 0 0 0 0 0 0 0 0	SV 3 0 0 0 0 0 0 1 3 3 3 2 0 0 1 3 3 7 7 2 2 4 4 0 0 0 2 2 2 4 0 0 0 2 2 2 4 0 0 0 2 2 2 2 4 0 0 0 0 2 2 2 2 4 0 0 0 0 2 2 2 2 4 0 0 0 0 2 2 2 2 0 0	P S S S S S S S S S	66 55 33 37 77 13 18 88 99 44 66 22 22 22 7	H 44 44 1 1 8 8 9 9 8 8 4 4 9 9 7 6 6 6 6 3 3 5 5 5 1 1 1 1 1 1 1 7 7 7 7 7 7 7 7 7 7	R 23 27 25 31 51 11 52 40 25 32 15 1 11 6 36 1 11 13 11 0 32 32	ER 18 27 24 27 45 8 42 34 20 24 11 10 13 5 34 1 11 10 0 0	HR 3. 5. 5. 4. 6. 2. 2. 8. 4. 5. 3. 2. 0. 3. 0. 1. 7. 0. 0. 1.	HB 4 3 3 2 2 2 4 1 1 1 0 0 7 7 5 0 4 4 2 2 1 5 1 0 0 1 1 0 0	8B 15 18 10 25 10 38 35 33 22 9 14 6 25 10 10 38 37 10 9 9 11 10 10 10 10 10 10 10 10 10 10 10 10	\$0 41 78 23 95 84 44 41 115 55 43 24 29 67 70 48 88 88 10	WPP 33 66 66 66 66 66 66	BK 0 0 0 0 0 0 0 0 0 0 0 0 0 0 0 0 0 0 0	298 298 233 321 200 274 154 232 247 267 271 333 195 288 190 224 168 194 169 067 249 200
PITCHER Acosta, Melvi Balazovic, Jordan Brown, Nick Colina, Edwar Dobnak, Randy Duran, Jhoan Duran, Jhoan Enlow, Blayne Faucher, Calvin Finkel, Jared Gomez, Moises Gore, Jordan Graterol, Brusdar Kiest, Tanner Marnon, Kevin Martinez, Jose Mason, Ryan Molina, Derek Moran, Jovani Neff, Zach Ober, Bailey Quezada, Johan Ramirez, Rickey	W I 2 4 7 3 1 2 7 4 10 5 2 1 7 7 5 3 3 5 4 4 5 3 0 1 0 0 3 2 0 1 1 4 1 0 3 3 2 1 0 7 1 1 1 1 1 0 3	ERAM 2.955 3.394 8.422 8	\$\frac{\mathbf{G}}{21}\$ 122 9 19 24 66 21 20 30 30 33 15 1 1 8 8 7 7 11 34 3 16 22 2 4 14	6S 6 11 2 20 6 6 21 17 0 0 0 0 0 0 0 0 0 0 0 0 0 0 0 0 0 0 0	C6 SH 0 0 0 0 0 0 0 0 0 0 0 0 0 0 0 0 0 0	SV 3 0 0 0 0 0 0 0 1 3 3 3 2 0 0 0 1 1 3 3 7 2 2 2 4 0 0 0 0 2 2 2 2 2 4 0 0 0 0 2 2 2 2 2 2	100 25 25 25 25 25 25 25 25 25 25 25 25 25	66 53 77 77 13 1 1 8 8 9 9 9 2 2 2 2 7	H 44 44 1 1 88 9 9 5 6 6 1 0 7 7 6 6 6 6 3 5 5 5 5 1 1 1 7 7 7 7 7 7 7 7 7 7 7 7 7	R 23 27 25 31 51 51 52 40 25 32 15 1 12 14 6 36 1 13 32 32 33 13	ER 18 27 24 27 45 8 42 34 20 24 12 1 10 13 5 34 1 11 10 0 32 1 1 13	HR 3 3 5 5 5 4 4 6 6 2 8 8 4 4 5 5 3 3 0 0 1 1 7 0 0 0 0 1 1 0 0 7 0 0 1 1	HB 4 3 3 2 2 4 1 1 4 11 0 7 5 0 4 2 1 5 1 0 0 0 0 1	8B 15 18 10 25 10 38 38 35 22 9 9 14 6 6 25 25 0 0 0 9 9 25 9 9 9 9 9 9 9 9 9 9 9 9 9 9 9 9	\$0 411 78 233 95 84 44 44 44 45 71 55 43 24 29 67 70 47 70 47 70 48 88 88 81 10 10 10 10 10 10 10 10 10 10 10 10 10	WPP 36 60 60 61 61 61 63 63 63 64 66 66 66 66 67 67 68 68 68 68 68 68 68 68 68 68 68 68 68	BK 0 0 0 0 0 0 0 0 0 0 0 0 0 0 0 0 0 0 0	BAA 298 298 233 321 200 274 154 232 263 247 267 271 333 195 288 194 169 067 249 200 200 200 200 200 200 200 200 200 20
PITCHER Acosta, Melvi Balazovic, Jordan Brown, Nick Colina, Edwar Dobnak, Randy Duran, Jhoan Duran, Jhoan Enlow, Blayne Faucher, Calvin Finkel, Jared Gomez, Moises Gore, Jordan Graterol, Brusdar Kiest, Tanner Marnon, Kevin Martinez, Jose Mason, Ryan Molina, Derek Moran, Jovani Neff, Zach Ober, Bailey Quezada, Johan Ramirez, Rickey Sammons, Bryan	W 1 2 4 7 3 1 2 7 4 10 5 2 1 7 5 3 3 5 3 0 1 0 0 3 2 0 1 1 0 3 0 1 0 3 0 7 1 1 1 1 1 0 3 5 5 5	ERAM 2.95 3.344 3.144 3.144 3.154 3.154 3.154 3.155 3.	21 12 9 19 24 6 21 20 30 33 33 33 15 1 1 1 1 2 2 2 2 2 4 3 1 9 1 9 1 9 1 9 1 9 1 1 1 1 1 1 1 1 1	6S 6 11 2 2 20 6 6 21 17 0 0 0 0 8 8 2 2 0 0 0 0 1 1 0 0 0 0 1 1 0 0 0 0 0 0 0 0	C6 SH 0 0 0 0 0 0 0 0 0 0 0 0 0 0 0 0 0 0	SV 3 3 0 1 1 0 0 0 0 0 1 3 3 2 0 0 1 3 3 7 2 2 4 4 0 0 0 2 2 0 0 0 0 0	100 25 25 25 25 25 25 25 25 25 25 25 25 25	66 55 33 77 13 11 88 44 66 22 23 22 27	H 44 44 1 1 1 8 8 9 9 8 8 8 4 4 9 9 5 5 6 6 1 1 0 0 7 6 6 6 6 6 7 7 7 7 7 7 7 7 7 7 7 7	R 23 27 25 31 51 11 55 40 25 32 15 11 12 14 6 36 1 13 11 0 0 32 32 32 31 11 11 11 11 11 11 11 11 11 11 11 11	ER 18 27 24 27 45 8 8 42 20 24 12 1 10 0 32 11 11 10 0 32 11 11 12 12 13 13 13 22	HR 3 3 5 5 5 4 4 6 6 2 2 8 8 4 4 5 5 3 2 0 0 3 3 0 0 1 1 7 7 0 0 1 1 0 0 1 1 4 4 1 4 1 4 1 4 1 4 1 4	HB 4 3 3 2 2 4 4 11 0 7 7 5 0 0 4 4 2 1 5 1 0 0 0 0 0 0 0 0 1 1 4 4	BB 15 18 10 10 10 10 10 10 10 10 10 10 10 10 10	\$0 411 78 95 84 444 444 445 115 55 43 244 67 70 47 70 48 88 88 88 88 88 87 57	WPP 33 36 66 66 60 11 12 12 12 12 12 12 1	BK 0 0 0 0 0 0 0 0 0 0 0 0 0 0 0 0 0 0 0	298 233 321 200 274 154 232 263 247 267 271 271 288 190 224 188 194 169 067 249 220 220 220 220 220 220 220 220 220 22
PITCHER Acosta, Melvi Balazovic, Jordan Brown, Nick Colina, Edwar Dobnak, Randy Duran, Jhoan Duran, Jhoan Enlow, Blayne Faucher, Calvin Finkel, Jared Gomez, Moises Gore, Jordan Graterol, Brusdar Kiest, Tanner Marnon, Kevin Martinez, Jose Mason, Ryan Molina, Derek Moran, Jovani Neff, Zach Ober, Bailey Quezada, Johan Ramirez, Rickey Sammons, Bryan Suniaga, Carlos	W L 2 4 7 3 1 2 7 4 10 5 2 1 7 5 3 5 3 0 1 2 0 1 2 0 1 1 0 3 3 2 0 1 1 0 3 3 0 3 4 4 1 0 3 3 4 1 0 3 3 4 4 4 4 4 4 4	ERAM 2.95 3.3 94 4.5 2.00 3.7 5.7 5.9 1.90 0.00 3.8 4.5 2.3 2.3 2.3 3.5 3.3 3.3 3.3 3.3 3.3 3.3 3.3 3.3 3	21 12 9 19 24 6 6 21 20 30 33 31 15 1 1 8 8 7 7 11 34 4 4 4 4 4 15 15 15 15 15 15 15 15 15 15 15 15 15	6S 6 6 11 2 2 18 20 6 6 21 17 0 0 0 0 0 0 0 0 0 0 0 0 0 0 0 0 0 0	C6 SH 0 0 0 0 0 0 0 0 0 0 0 0 0 0 0 0 0 0	SV 3 3 0 1 1 0 0 0 0 1 3 3 2 2 0 0 1 1 3 3 7 2 2 2 4 4 0 0 2 2 2 2 2 2 2 2	55.0 61.2 25.2 98.0 129.0 36.0 100.2 94.0 94.0 53.2 28.2 1.0 63.2 28.2 41.1 14.2 23.2 67.2 5.0 94.0 94.0 94.0 94.0 94.0 94.0 94.0 94	66 55 33 77 13 11 88 44 42 22 22 77 77 77	H 44 44 44 1 1 88 9 9 88 44 9 9 5 5 6 6 6 6 7 7 6 6 6 6 7 7 7 8 7 8 8 8 8 8	R 23 27 25 31 51 11 52 40 25 32 15 11 12 14 6 6 13 11 0 32 32 32 11 11 11 11 11 11 11 11 11 11 11 11 11	ER 18 27 24 27 45 8 42 20 24 12 1 10 0 33 1 11 10 0 32 1 13 22 18	HR 3 3 5 5 4 4 6 6 2 8 8 4 5 5 3 3 2 2 0 0 1 7 7 0 0 0 1 1 4 5 5	HB 4 3 3 2 2 2 4 4 1 1 1 1 1 1 1 5 5 0 0 4 4 2 2 1 1 5 1 0 0 0 0 1 1 4 4 2 2	BB 15 18 10 50 10 10 10 10 10 10 10 10 10 10 10 10 10	\$\frac{\sqrt{\sq}}}}}}}\sqrt{\sqrt{\sqrt{\sqrt{\sqrt{\sqrt{\sqrt{\sqrt{\sqrt{\sqrt{\sqrt{\sqrt{\sqrt{\sqrt{\sqrt{\sqrt{\sq}}}}}}}}\sqrt{\sqrt{\sqrt{\sq}}}}}}}}}}}}}}}}}}}}}}}}}}}}}}}}}}}}	WPP 33 36 66 66 60 11 12 12 12 12 12 12 1	BK 0 0 0 0 0 0 0 0 0 0 0 0 0 0 0 0 0 0 0	BAA 298 298 233 321 200 274 154 232 267 271 333 195 288 194 169 200 291 200 291 225 229 229 229 229 229 229 229 229 229
PITCHER Acosta, Melvi Balazovic, Jordan Brown, Nick Colina, Edwar Dobnak, Randy Duran, Jhoan Duran, Jhoan Enlow, Blayne Faucher, Calvin Finkel, Jared Gomez, Moises Gore, Jordan Graterol, Brusdar Kiest, Tanner Marnon, Kevin Martinez, Jose Mason, Ryan Molina, Derek Moran, Jovani Neff, Zach Ober, Bailey Quezada, Johan Ramirez, Rickey Sammons, Bryan	W 1 2 4 7 3 1 2 7 4 10 5 2 1 7 5 3 3 5 3 0 1 0 0 3 2 0 1 1 0 3 0 1 0 3 0 7 1 1 1 1 1 0 3 5 5 5	ERAM 2 95 8 42 95 8 42 95 96 96 96 96 96 96 96 96 96 96 96 96 96	21 12 9 19 24 6 21 20 30 33 33 33 15 1 1 1 1 2 2 2 2 2 4 3 1 9 1 9 1 9 1 9 1 9 1 1 1 1 1 1 1 1 1	6S 6 11 2 2 20 6 6 21 17 0 0 0 0 8 8 2 2 0 0 0 0 1 1 0 0 0 0 1 1 0 0 0 0 0 0 0 0	C6 SH 0 0 0 0 0 0 0 0 0 0 0 0 0 0 0 0 0 0	SV SV SV SV SV SV SV SV	100 25 25 25 25 25 25 25 25 25 25 25 25 25	66 55 33 77 13 11 88 44 42 22 22 77 77 77	H 44 44 44 1 1 88 9 88 44 9 9 5 5 6 6 6 7 7 6 6 6 3 3 5 5 5 1 1 1 1 1 7 7 7 7 8 8 8 8 8 8 8 8 8 8 8	R 23 27 25 31 51 11 55 40 25 32 15 11 12 14 6 36 1 13 11 0 0 32 32 32 31 11 11 11 11 11 11 11 11 11 11 11 11	ER 18 27 24 27 45 8 8 42 20 24 12 1 10 0 32 11 11 10 0 32 11 11 12 12 13 13 13 22	HR 3 3 5 5 5 4 4 6 6 2 2 8 8 4 4 5 5 3 2 0 0 3 3 0 0 1 1 7 7 0 0 1 1 0 0 1 1 4 4 1 4 1 4 1 4 1 4 1 4	HB 4 3 3 2 2 4 4 11 0 7 7 5 0 0 4 4 2 1 5 1 0 0 0 0 0 0 0 0 1 1 4 4	BB 15 18 10 10 10 10 10 10 10 10 10 10 10 10 10	\$0 411 78 95 84 444 444 445 115 55 43 244 67 70 47 70 48 88 88 88 88 88 87 57	WPP 36 60 60 61 61 61 63 63 63 64 66 66 66 66 67 67 68 68 68 68 68 68 68 68 68 68 68 68 68	BK 0 0 0 0 0 0 0 0 0 0 0 0 0 0 0 0 0 0 0	298 233 321 200 274 154 232 263 247 267 271 271 288 190 224 188 194 169 067 249 220 220 220 220 220 220 220 220 220 22

TWINS SCOUTING & MINOR LEAGUE DIRECTORS								
Scouting	Directors	Minor League Directors						
Sean Johnson	2017-present	Jeremy Zoll	2017-present					
Deron Johnson	2008-2016	Brad Steil	2013-17					
Mike Radcliff	1994-2007	Jim Rantz	1986-2012					
Larry Corrigan	1992-93	George Brophy	1970-85					
Terry Ryan		Sherry Robertson						
George Brophy								
Sherry Robertson	1961-69							



ROOKIE ELIZABETHTON

ELIZABETHTON TWINS

Appalachian League - Rookie (45th year) 2018 Record: 39-27 (1st in West) Appalachian League Champions 300 West Mill Street Elizabethton, TN 37643 (423) 547-6441 FAX: (423) 547-6442

President ... Chris Allen Vice President ... Jeremy Boler Stadium ... Joe O'Brien Field Capacity ... 2,500

Manager	Ray Smith
	Jeff Reed
Pitching Coach	Richard Salazar
Coach	Takashi Miyoshi
Trainer	Matt Kalies
Strength Coach	Connor Derrickson



RAY SMITH MANAGER

Named manager 1/28/02, replacing Rudy Hernandez...born September 18, 1955...wife, Shelly...daughter, Hannah...begins his 26th season overall as Elizabethton manager, 33rd season on the E-town staff and 41st affiliated with the Twins organization...picked up his 1,000th victory as Elizabethton manager on Aug. 3, 2018...owns a career 1,015-667 mark (.603) and 14 first-place finishes, all with E-Town...has led the E-Twins to back-to-back Appalachian League championships (2017 and 2018), the eighth and ninth crowns of his managerial career...has won the Appy League title in half of his 16 career postseason appearances as skipper, taking his team to 13 finals...won his first Appalachian League championship in 1989, followed by titles in 1990 (awarded crown as regular season champs), 2003, '05, '07, '08, and '12...named Rookie League Manager of the Year by Baseball America in 2005 after Elizabethton's championship campaign, and again

in 2006...was also named Appalachian League Manager of the Year in four consecutive seasons from 1989-92...signed with the Twins as an undrafted free agent in 1977 and advanced to the major leagues in 1981...graduate of the University of Oregon.

				S				

		KEGUKU AS MAN	AGER			
Year	Club	League	W	L	Pct.	Finish
1987	Elizabethton	Appalachian	29	40	.420	2nd
1988	Elizabethton	Appalachian	33	37	.471	4th
1989	Elizabethton	Appalachian	47	21	.691	1st
1990	Elizabethton	Appalachian	51	16	.761	1st
1991	Elizabethton	Appalachian	39	29	.574	3rd
1992	Elizabethton	Appalachian	49	17	.742	1st
1993	Elizabethton	Appalachian	37	30	.552	1st
1994	Elizabethton	Appalachian	36	30	.545	2nd
2002	Elizabethton	Appalachian	37	30	.552	2nd
2003	Elizabethton	Appalachian	42	24	.636	1st
2004	Elizabethton	Appalachian	38	29	.567	2nd
2005	Elizabethton	Appalachian	48	19	.716	1st
2006	Elizabethton	Appalachian	42	26	.618	1st
2007	Elizabethton	Appalachian	50	18	.735	1st
2008	Elizabethton	Appalachian	41	25	.621	1st
2009	Elizabethton	Appalachian	45	23	.662	1st
2010	Elizabethton	Appalachian	41	25	.621	2nd
2011	Elizabethton	Appalachian	42	26	.618	2nd
2012	Elizabethton	Appalachian	43	22	.662	1st
2013	Elizabethton	Appalachian	37	31	.544	3rd
2014	Elizabethton	Appalachian	38	30	.559	1st
2015	Elizabethton	Appalachian	34	34	.500	3rd
2016	Elizabethton	Appalachian	36	31	.590	2nd
2017	Elizabethton	Appalachian	41	27	.603	1st
2018	Elizabethton	Appalachian	39	27	.591	1st

4	IJ
(20)	H
	Bo La
	re
	Se
	of
	1.0

Minor League Totals

JEFF REED

Born November 12, 1962...wife, Karen...son, Lance, and daughters, Lynzie and Lacie... resides in Elizabethton, TN...begins 18th season as coach at Elizabethton...member of Cincinnati's World Championship team in 1990..selected by Minnesota in first round (12th overall) of the 1980 First-Year Player

1015 667

.603

Draft...traded to Montreal along with pitchers Al Cardwood, Neal Heaton and Yorkis Perez in exchange for catcher Tom Nieto and pitcher Jeff Reardon February 3, 1987...former catcher enjoyed a 17-year major league career, hitting .250 with 61 home runs and 323 RBI in 1,234 games with the Twins (1984-86), Expos (1987-88), Reds (1988-92), Giants (1993-95), Rockies (1996-99) and Cubs (1999-2000)...brother Curt was a minor league outfielder in the San Diego and Chicago Cubs organizations.

POSTSEASON PLAY

	Year	Club	League	W	1	Pct.	Finish
8	1989	Elizabethton	Appalachian	2	0	1.000	Beat Pulaski 2-0 in finals
	1992	Elizabethton	Appalachian	1	2	.000	Lost 2-1 to Bluefield in finals
	1993	Elizabethton	Appalachian	0	2	.000	Lost 2-0 to Burlington in finals
	2003	Elizabethton	Appalachian	2	1	.667	Beat Martinsville 2-1 finals
	2005	Elizabethton	Appalachian	2	1	.667	Beat Danville 2-1 in finals
	2006	Elizabethton	Appalachian	1	2	.333	Lost 2-1 to Danville in finals
	2007	Elizabethton	Appalachian	2	0	1.000	Beat Danville 2-0 in finals
	2008	Elizabethton	Appalachian	2	0	1.000	Beat Pulaski 2-0 in finals
	2009	Elizabethton	Appalachian	0	2	.000	Lost to Danville 2-0 in finals
3	2010	Elizabethton	Appalachian	0	2	.000	Lost to Johnson City 2-0 in finals
	2011	Elizabethton	Appalachian	1	2	.333	Lost to Bluefield 2-1 in 1st rd
	2012	Elizabethton	Appalachian	4	2	.667	Beat Burlington 2-1 in finals
	2014	Elizabethton	Appalachian	1	2	.333	Lost to Johnson City 2-1 in semis
'n,	2016	Elizabethton	Appalachian	1	2	.333	Lost to Johnson City 2-1 in semis
	2017	Elizabethton	Appalachian	4	1	.800	Beat Pulaski 2-0 in finals
	2018	Elizabothton	Annalachian	1	1	800	Roat Princeton 2 A in finale

27 22 .551



Postseason Totals

RICHARD SALAZAR

Born October 6, 1981 in Caracas, VZ...wife, Yessica...daughter, Stephanie Sophia and son, Richard Ignacio...begins his second season with the Twins and his first at Elizabethton... split 2018 between Double-A Chattanooga and the GCL Twins...pitched for Spain in the 2013 World Baseball Classic, working 5.0-scoreless innings...13th-round draft

choice by Baltimore in 2001 out of Miami Dade Community College...pitched six seasons in the Orioles system, going 16-9 with a 3.78 ERA in 180 minor league appearances...also pitched 17 years in the Venezuelan Winter League.



TAKASHI MIYOSH

Born June 8, 1978...Enters his second season in the Twins organization...spent previous eight seasons coaching in Independent leagues, the last three (2015-17) as manager of the Pacific Association's Sonoma Stompers...became the first Japanese-born manager in U.S. professional baseball without previous MLB or NPB experience...

two-time Pacific Association Manager of the Year (2016-17)...guided the 2016 Stompers to a league championship and the 2017 club to a Pacific Association all-time best 52-26 record...played four seasons in Independent baseball.

			201	8 EL	IZAB	1111	ON F	INAL	ST	ATIS	TIC	5			20000110	27171800		
PLAYER	AVG	G	AB	R	Н	2B	3B	HR	RBI	SF	SH	НВ	BB	SO	SB	CS	E	OBP
Akins, Jared	.269	22	78	21	21	4	1	1	. 8	2	0	3	8	22	3	2	3	.352
Arias, Jean Carlos	.220	17	59	6	13	1	3	0	6	1	0	1	4	12	3	1	1	.277
Burns, Colton	.247	30	93	20	23	6	0	6	14	0	0	2	17	33	1	0	3	.375
Casanova, Trevor	.331	38	145	24	48	14	0	3	17	2	0	2	13	38	2	1	3	.389
Celestino, Gilberto	.266	27	109	13	29	4	1	1	13	1	0	1	6	16	8	2	0	.308
Cosgrove, Andrew	.262	19	65	11	17	3	0	1	12	0	0	1	10	17	0	0	4	.368
Davis, Michael	.429	3	14	4	6	0	0	1	4	0	0	0	2	0	0	0	0	.500
De La Torre, Ricky	.254	49	169	25	43	10	1	4	18	1	0	4	. 15	52	1	0	18	.328
Encarnacion, Yeltsin	.291	24	79	15	23	6	0	0	.11	0	1	0	6	17	2	4	7	.341
Helman, Michael	.375	12	40	8	15	0	1	2	7	1	0	2	3	4	6	1	3	.435
Jeffers, Ryan	.422	28	102	29	43	7	0	3	16	0	0	. 7	20	16	0	1	2	.543
Keirsey, DaShawn	.301	26	103	20	31	7	3	0	13	1	0	0	12	20	4	. 1	0	.371
Larnach, Trevor	.311	18	61	10	19	5	0	2	16	2	0	2	10	11	2	0	0	.413
Lee, Hunter	.250	10	28	4	7	0	0	1	5	0	1	0	6	8	0	0	2	.382
Marrero, Lean	.283	51	184	32	52	7	1	2	17	0	3	4	15	36	8	5	1	.350
Molina, Robert	.231	18	65	4	15	1	0	2	17	0	0	0	4	9	0	0	1	.275
Montesino, Ariel	.333	9	33	8		3	0	0	5	0	0	1	1	5	3	. 1	1	.371
Robles, Alex	.297	59	222	26	66	12	0	2	35	1	0	2	19	32	2	2	15	.357
Severino, Yunior	.263	49	198	32	52	8	0	8	28	2	0	1	17	52	0	1	15	.321
Webb, Tyler	.268	10	41	8	11	0	0	0	5	0	0	0	2	12	3	0	0	.302
Weiss, Albee	.200	36	120	16	24	6	0	4	11	1	0	1	9	38	0	0	4	.260
Williams, Chris	.252	62	214	39	54	6	- 1	15	51	4	0	3	40	52	2	- 1	6	.372
TEAM TOTAL	.280	66	2222	375	623	110	12	58	329	19	5	37	239	502	50	23	101	.357
PITCHER	W L	ERA	G	GS	CG SH	SV	IP		1	R	ER	HR	НВ	BB	SO	WP	BK	BAA
Berroa, Prelander	0 0		1	0	0 0	0	2.1		2	3	3	0	0	3	3	0	0	.250
Blank, Jacob	1 0		7	0	0 0	1	11.1	10)	5	5	0	0	3	13	3	0	.244
Broussard, Christian	0 1	12.66	5	0	0 0	0	10.2	21)]	15	15	0	2	4	13	4	1	.377
Cabezas, Andrew	1 3		11	9	0 0	0	46	31		16	14	4	5	14	44	5	1	.180
Cha, Erik	0 0		2	0	0 0	1	3.2		2	1	0	0	0	3	8	2	0	.143
Funderburk, Kody	2 1	4.93	10	9	0 0	0	34.2	4.	5 2	20	19	2	3	15	32	5	0	.324
Gamez, Juan	1 1	6.00	14	0	0 0	0	24	30) 2	21	16	1	2	18	27	3	0	.294
Garcia, Pedro	4 3	5.40	12	5	0 0	1	33.1	2	5 2	25	20	2	1	31	29	7	1	.207
Gomez, Moises	2 0	3.48	9	0	0 0	0	20.2	1	7]	16	8	4	0	10	26	4	0	.215
Howell, Tanner	1 2			0	0 0	1	20.1	23		16	14	3	2	8	18	3	1	.291
Lakso, Blair	6 2	3.66		0	0 0	0	32	2		16	13	2	1	22	35	9	0	.233
Molina, Derek	0 0			0	0 0	3	13.1			5	4	0	1	8	21	1	0	.163
Neff, Zach	3 2		14	0	0 0	5	20.1	2		4	11	3	0	6	22	1	0	.263
Palm, Tyler	2 2	4.06	11	11	0 0	0	51	61		23	23	1	7	11	45	6	0	.306
Perez, J.T.	0 1	7.20	5	0	0 0		10	1		9	8	0	0	8	14	0	0	.268
Pinkerton, Seth	1 1	6.57	15	0	0 0		24.2	2		4	18	3	4	22	28	8	0	.256
Quezada, Johan	2 2	2.35	12	0	0 0	2	23	18		8	6	0	2	12	21	2	0	.207
Ramirez, Rickey	2 0		5	0	0 0		7	(0	0	0	0	2	9	0	0	.000
Rapp, Brian	1 3		10	6	0 0		38.1	4		9	15	2	1	10	37	5	0	.291
Rijo, Luis	2 0	1.27	5	5	0 0		21.1	1		8	3	1	2	4	17	0	0	.195
Rijo, Luis	5 1	2.05	10	8	0 0		48.1	4.		9	11	1	3	5	43	2	0	.231
Schulfer, Austin	3 0		11	7	0 0		40	3		3	7	1	5	15	34	3	0	.231
	0 1	16.2	2	0	0 0		3.1			6	6	0	0	2	8	0	0	.444
Stowell Dylan																		
Stowell, Dylan	2 1	3 82	Q	5	0 0	Λ	33	29	3 1	9	1/	1	n	q	28	Λ	0	277
Stowell, Dylan Suniaga, Carlos Winder, Josh	2 1	3.82 3.72	9	5 9	0 0		33 38.2	38		19 7	14	1	0	9	28 42	0 2	0	.277

	TW	INS MINOR LEAGI	JE AFFILIATE HIST	ORY	
TRIPLE-A	DOUBLE-A	CLASS-A ADVANCED	CLASS-A	ROOKIE ADVANCED	ROOKIE
Rochester, 2003- Edmonton, 2001-02 Salt Lake, 1994-00 Portland, 1987-93 Toledo, 1978-86 Tacoma, 1972-77 Portland, 1971 Evansville, 1970 Denver, 1965-69 Atlanta, 1964 Dallas-FW, 1962-63 Syracuse, 1961	Pensacola, 2019 Chattanooga, 2015-18 New Britain, 1995-2014 Nashville, 1992-94 Orlando, 1973-91 Charlotte, 1962-72 Nashville, 1961	Ft. Myers, 1991- Visalia, 1977-90 Reno, 1975-76 Lynchburg, 1970-74 Red Springs, 1969 Wilson, 1962-68 Charlotte, 1961	Cedar Rapids, 2013- Beloit, 2005-12 Quad Cities, 1999-04 Ft. Wayne, 1993-98 Kenosha, 1984-92 Wis. Rapids, 1972-83 Ft. Lauderdale, 1973 Charlotte, 1972 Orlando, 1972 St. Cloud, 1965-71 Wis. Rapids, 1964-70 Auburn, 1967-70 Orlando, 1963-70 Thomaswille, 1965-66 BisMan, 1962-64 Erie, 1961-63 Ft. Walton, 1961	Elizabethton, 1974- Geneva, 1973 Sarasota, 1964-72 Wytheville, 1961-63	GCL (FLM.), 1990- Sarasota, 1989 Bradenton, 1965 Melbourne, 1964



GULF COAST LEAGUE

GULF COAST LEAGUE TWINS

Gulf Coast League - Rookie (29th year) 2018 Record: 32-24 (3rd in South) 14110 Six Mile Cypress Parkway Ft. Myers, FL 33912 (239) 533-7640 FAX: (239) 485-2448

Stadium	Bill Smith Field at CenturyLink Sports Complex
Manager	Robbie Robinson
Hitting Coach	Michael Thomas
Hitting Coach	Nate Rasmussen
Hitting Coach	Caleb Abney

Pitching Coach	Zach Bove
Pitching Coach	Carlos Hernandez
Trainer	Asja Morello
Strength Coach	Cesar Castillo



ROBBIE ROBINSON Manager

Born January 22, 1988 in Brea, CA...
wife, Katelynn...daughter, Ellie...family
resides in Chandler, AZ...begins his
second season in the Twins organization
and his first with the Gulf Coast League

 Year
 Club
 League
 W
 L
 Pct.
 Finish

 2018
 DSL Twins
 DR Academy
 50
 22
 .694
 204 in division

 Minor League Totals
 50
 22
 .694
 .694

Twins...made his professional managerial debut in 2018, leading the DSL Twins to a 50-22 mark...prior to joining the Twins, spent seven years in various collegiate coaching capacities, with stops at Point Loma Nazarene University (San Diego, CA), Riverside (CA) Community College and Missouri State University...was mentored by renowned college coaches Dennis

Rogers (Riverside) and Keith Guttin (MSU)...also managed the Northwoods League's Battle Creek Bombers and was an associate scout for the Baltimore Orioles from 2015-17...played collegiately at Irvine (CA) Valley College before transferring to Valparaiso (IN) University, where he was an All-Horizon League performer...earned a master's in education from Northcentral University in San Diego, CA.



MICHEAL THOMAS HITTING COACH

Born January 27, 1991 in Elizabethton, KY...begins his second season in the Twins organization...spent 2018 with Ft. Myers, after opening the year as a volunteer assistant coach at Virginia Tech University... began his coaching career as a volunteer assistant coach at his alma mater, the University of Kentucky, from 2016-17...was

named to the 2014 Southeastern Conference Community Service Team for his extensive volunteer efforts...former catcher was selected by Detroit in the 22nd round of the First-Year Player Draft and played two seasons in the Tigers system.



CALEB ABNEY HITTING COACH

Born July 15, 1987 in St. Charles, MO...begins his first season with the Twins organization and his first in a coaching role with a major leagueclub...was an assistant coach at King University (Bristol, TN) in 2018 and for his alma mater, Covenant College (Chattanooga, TN) in 2017...also was on staff at Austin Peav State University (Clarksville, TN) in

fall 2018...head coach at Westminster Christian Academy (Watkinsville, GA) in 2012...in between, played and coached in Melbourne, Australia, and served as a minor league video intern for the Tampa Bay Rays organization (2015)...earned a master's in kinesiology from the University of Georgia.



NATE RASMUSSEN HITTING COACH

Born Aug. 25, 1989 in Salt Lake City, UT... wife, Alissa...begins his first season with the Twins organization and his first with a major league club...spent the past two seasons (2017-18) as hitting and outfield coach, along with recruiting coordinator, at the University of Northern Colorado...under his guidance, the 2018 Bears ranked in the

top-50 nationally in almost every offensive category, including BABIP (.388), runs per game (7.06), OBP (.392), batting average (.295) and doubles per game (2.02)...served four seasons (2013-16) as the associate head coach and recruiting coordinator at his alma mater, Pacific University in Forest Grove, OR...was a three-time All-Conference selection at Pacific.



ZACH BOVE

Born April 25, 1988 in Winter Haven, FL... wife, Kristina...daughter, Quinn...begins his first season with the Twins organization and his first with a major league club...joins the Twins from the College of Central Florida, where he spent the past seven seasons on the staff at his alma mater...served as pitching coach and recruiting coordinator the past

five years, developing six pitchers that were drafted by a major league club...was an all-conference performer at Central Florida, before finishing his collegiate career at Flagler College in St. Augustine, FL.



CARLOS HERNANDEZ PITCHING COACH

Born April 22, 1980 in Guacara, VZ...wife, Yobaisy...son, Carlos Enrique and daughter, Mariagracia...begins his second year in the Twins organization after making his coaching debut as the DSL Twins pitching coach in 2018..originally signed by Houston as an amateur free agent in 1997, made 35 appearances (33 starts) for the Astros

between 2001-04...missed the 2003 season due to injury...went 9-8 with a 4.54 ERA (170.2 IP, 86 ER)...also pitched in the Tampa Bay system from 2008-10.

Carrier, Shane Cavaness, Christian Loo Ratematics Cavaness, Christian Loo Ratematics Rote Remi Rote			ecci i i i	35	18 (CL T	WIN	S FI	NAL	STA	TIS	TICS		00000		i Compili	mons		
Cavaness, Christian 60	PLAYERS	AVG	G		R			3B	HR	RBI	SF	SH	НВ	BB	SO	SB	CS	E	OBP
De La Cruz, Yeremi	Carrier, Shane		9	31	6	12	3		1	7	0	0	2	2	6	1	1	0	.457
Encarragacion, Veltsin	Cavaness, Christian		8	25	5	4	0	0	1	2	0	0	0	3	11	0	0	0	.250
Encarracion, Yelfsin 307 21 88 22 27 2 1 1 11 0 1 0 7 12 4 0 7 7 12 4 0 7 7 12 4 16 0 33 81 13 13 3 4 0 0 5 1 1 4 8 28 5 2 2 1 14 19 10 10 10 7 12 14 13 0 0 3 3 1 14 15 15 1 1 1 1 1 1 1 1 1 1 1 1 1 1	De La Cruz, Yeremi	.750	2		3	6	3	0	1		0	0	0	0	0	0		0	.750
Hale Austin 232 26 56 7 13 4 0 1 5 1 2 1 4 13 0 0 3 Hale Rustin 232 27 17 50 5 11 2 0 0 5 1 0 4 10 1 0 0 Lee Hunter 270 23 63 9 17 3 0 1 7 7 0 0 3 9 15 0 4 0 1 0 Mack, Charles 216 30 102 13 22 4 1 0 3 1 0 2 13 23 1 1 6 Marck, Alberoni 189 46 164 17 31 6 1 1 19 1 2 0 9 53 2 2 3 Nunez, Alberoni 189 46 164 17 31 6 1 1 19 1 2 0 9 53 2 2 3 Pacheco, Jordan 333 4 9 3 3 0 0 0 2 1 0 2 2 2 0 0 0 Perez, Veison 273 35 88 6 24 8 0 1 16 0 0 1 7 11 2 0 1 2 0 9 53 2 2 3 Rivera, Erick 246 23 69 6 17 4 0 0 7 0 1 1 1 1 2 1 2 1 2 2 2 0 0 0 Salva, Kidany 240 36 104 16 25 5 0 0 9 1 0 4 8 17 2 0 2 2 Smith, LaRon 205 13 39 3 8 2 0 0 2 0 0 0 7 9 1 0 4 8 17 2 0 2 2 Smith, LaRon 205 13 39 3 8 2 0 0 2 0 0 0 7 9 1 0 4 8 17 2 0 2 2 Smith, LaRon 205 13 39 3 8 2 0 0 2 0 0 0 7 9 1 0 4 8 17 2 0 2 2 Smith, LaRon 205 14 17 39 7 0 3 25 5 0 4 20 36 3 3 8 Rademo, Victor 255 44 15 1 1 40 5 0 0 15 2 1 2 10 3 2 2 2 4 Webb, Iyler 293 41 14 18 43 6 2 0 21 3 0 1 1 1 1 1 1 1 1 1 1 1 1 1 1 1 1 1	Encarnacion, Yeltsin	.307	21	88	22	27	2	1	1	11	0	- 1	0	7	12	4	0	7	.358
Hale Austin 232 26 56 7 13 4 0 1 5 1 2 1 4 13 0 0 3 Hale Rustin 232 27 17 50 5 11 2 0 0 5 1 0 4 10 1 0 0 Lee Hunter 270 23 63 9 17 3 0 1 7 7 0 0 3 9 15 0 4 0 1 0 Mack, Charles 216 30 102 13 22 4 1 0 3 1 0 2 13 23 1 1 6 Marck, Alberoni 189 46 164 17 31 6 1 1 19 1 2 0 9 53 2 2 3 Nunez, Alberoni 189 46 164 17 31 6 1 1 19 1 2 0 9 53 2 2 3 Pacheco, Jordan 333 4 9 3 3 0 0 0 2 1 0 2 2 2 0 0 0 Perez, Veison 273 35 88 6 24 8 0 1 16 0 0 1 7 11 2 0 1 2 0 9 53 2 2 3 Rivera, Erick 246 23 69 6 17 4 0 0 7 0 1 1 1 1 2 1 2 1 2 2 2 0 0 0 Salva, Kidany 240 36 104 16 25 5 0 0 9 1 0 4 8 17 2 0 2 2 Smith, LaRon 205 13 39 3 8 2 0 0 2 0 0 0 7 9 1 0 4 8 17 2 0 2 2 Smith, LaRon 205 13 39 3 8 2 0 0 2 0 0 0 7 9 1 0 4 8 17 2 0 2 2 Smith, LaRon 205 13 39 3 8 2 0 0 2 0 0 0 7 9 1 0 4 8 17 2 0 2 2 Smith, LaRon 205 14 17 39 7 0 3 25 5 0 4 20 36 3 3 8 Rademo, Victor 255 44 15 1 1 40 5 0 0 15 2 1 2 10 3 2 2 2 4 Webb, Iyler 293 41 14 18 43 6 2 0 21 3 0 1 1 1 1 1 1 1 1 1 1 1 1 1 1 1 1 1	Garry Jr., Willie Joe	.160	33	81	13	13	4	0	0	5	1	1	4	8	28	5	2	2	.266
Herrera, Edgar	Hale, Austin	.232	26	56	7	13	4	0	1	5	1	2	1	4	13	0	0	3	.290
Lee, Hunter	Herrera, Edgar	.220	17	50	- 5	11	2		0	5	1	1	0	4	10	1	0	0	.273
Mack, Charles 216 30 102 13 22 4 1 0 3 1 0 2 13 23 1 1 6 Munez, Alberoni 1.89 46 164 17 31 6 1 1 19 1 2 0 9 53 2 2 3 Peacheco, Jordan 333 4 9 3 3 0 0 2 1 0 2 2 0 0 Perez, Yeison 273 35 8 6 24 8 0 1 6 0 1 7 15 0 0 0 Salwa, Kidany 240 36 104 16 25 5 0 9 1 0 4 8 1 2 2 2 2 2 2 3 3 8 2 0 0 2 0 0 7					9	17	3		1	7	0	0	3	9		0		0	.387
Marte, Agustin 243 33 111 17 27 4 0 2 9 1 2 0 8 25 4 1 5 Nunez, Alberoni 1.89 46 164 17 31 6 1 1 2 0 9 53 2 2 3 Perez, Veison 2.73 35 88 6 24 8 0 1 0 <td></td> <td>.216</td> <td>30</td> <td></td> <td>13</td> <td>22</td> <td>4</td> <td>1</td> <td>0</td> <td>3</td> <td>1</td> <td></td> <td>2</td> <td>13</td> <td>23</td> <td>1</td> <td>1</td> <td>6</td> <td>.314</td>		.216	30		13	22	4	1	0	3	1		2	13	23	1	1	6	.314
Nunez, Alberoni	Marte Agustin	243	33			27	4	0	2		1		0		25	4	1	5	.292
Pacheco, Jordan		189				31	6	1	1		î					2	2	3	.230
Rivera, Erick 246 23 69 6 17 4 0 0 7 0 1 1 1 1 22 1 2 2 Salva, Kidany 240 36 104 16 25 5 0 0 9 1 0 4 8 17 2 0 2 2 Salva, Kidany 240 36 104 16 25 5 0 0 9 1 0 4 8 17 2 0 2 2 3 mith, LaRon 205 13 39 3 8 2 0 0 2 0 0 0 7 9 1 0 1 . Snyder, Gabe 265 48 147 17 39 7 0 3 .25 5 0 4 20 36 3 3 3 8 . Tademo, Victor 255 44 157 11 40 5 0 0 15 2 1 2 10 32 2 2 4 4 10 may 2 1 1 1 1 1 1 1 1 1 1 1 1 1 1 1 1 1 1		333	4						Ô	2	î	0	2		2	0	0	0	.500
Rivera, Erick		273	35			24			1	16	<u>1</u>		<u>-</u>	7	15			1	.333
Salva, Kidany			23	69					0			1	1	11	22	1		2	.358
Smith, LaRon 205 13 39 3 8 2 0 0 2 0 0 0 7 9 1 0 1			36								1	n	1	8	17	2		2	.316
Siny No. Siny No.						2	2							7		<u>.</u>		1	.326
Urena, Estamy 293 41 147 18 43 6 2 0 21 3 0 1 1 13 5 1 8 Vasquez, Samuel 240 36 100 23 24 6 0 0 9 1 1 14 21 3 1 0 Webb, Tyler 294 31 102 22 30 4 0 1 11 2 0 7 12 15 8 2 0 Webb, Tyler 294 31 102 22 30 4 0 1 11 2 0 7 12 15 8 2 0 Webb, Tyler 294 31 102 22 30 4 0 0 0 0 0 0 0 0 0 0 0 0 0 0 0 0 0 0 0	Snyder Cahe			1/17		30	7			25	5			20		3		R	.358
Urena, Estamy 293 41 147 18 43 6 2 0 21 3 0 1 1 13 5 1 8 Vasquez, Samuel 240 36 100 23 24 6 0 0 9 1 1 14 21 3 1 0 Webb, Tyler 294 31 102 22 30 4 0 1 11 2 0 7 12 15 8 2 0 Webb, Tyler 294 31 102 22 30 4 0 1 11 2 0 7 12 15 8 2 0 Webb, Tyler 294 31 102 22 30 4 0 0 0 0 0 0 0 0 0 0 0 0 0 0 0 0 0 0 0	Tadamo Victor	255		157			5			15	2	1	2			9	9	0	.304
Vasquez, Samuel 240 36 100 23 24 6 0 0 9 1 2 1 4 21 3 1 0 0 7 11 1 2 3 1 0 0 0 7 11 1 2 2 0 0 7 12 15 8 2 0 0 0 7 12 15 8 2 0 0 0 7 12 15 8 2 0 0 4 4 0 0 0 0 4 4 0 0 0 0 1 11 2 0 0 0 0 0 1 11 2 0 0 0 0 1 1 1 2 2 3.89 1 0 0 1 2 1 1 2 6 2 1 2 6 2	Hrona Ectamy	203								21	2	<u>.</u>	1			····- <u>/</u>	1	7 Q	.340
Villalobos, Janigson 310 31 84 8 26 3 2 0 15 0 0 7 11 1 2 2 Webb, Tyler 294 31 102 22 30 4 0 1 1 2 0 7 12 15 8 2 0 TEAM TOTAL 250 5 16 2 4 1 0 0 0 0 4 4 0 0 0 0 0 4 4 0											1		†				····· †		.336
Webb, Tyler 294 31 102 22 30 4 0 1 1 2 0 7 12 15 8 2 0 EAM TOTAL 250 5 16 2 4 1 0 2 0 0 4 4 0 0 0 2 0 0 4 4 0 <t< td=""><td></td><td></td><td></td><td></td><td></td><td></td><td>0</td><td></td><td></td><td>15</td><td>ī</td><td></td><td>1</td><td></td><td></td><td>J</td><td>····</td><td>0</td><td>.363</td></t<>							0			15	ī		1			J	····	0	.363
Whitefield, Aaron 250 5 16 2 4 1 0 0 2 0 0 0 4 4 0 0 0 0 1					0		3		0				0	12		1		2	.398
PITCHER							4		1				/						
PITCHER							00												.400
Marin, Andriu 3 2 5.54 9 7 0 0 3.71 45 25 23 1 2 9 37 0 1 2 Montero, Michael 4 1 2.41 12 1 0 0 1 33.2 26 12 9 1 6 10 21 3 0 2 Navas, Junior 0 0 1 18 0 0 1 13 2 2 0 3 2 10 2 0 2 2 0 3 2 10 2 0 2 2 0 3 2 10 2 0 2 0 3 2 10 2 0 3 2 10 0 0 3 1 5 14 0 0 2 0 1 1 0 0 0 1 1 0 0 <t< th=""><th>Bentley, Denny Berroa, Prelander Breek, Donny Cha, Erik Crosby, Casey Cruz, Amilcar Cruz, Steven Featherstone, Zach German, Osiris Grace, Regi Howell, Tanner</th><th>1 1 2 0 2 1 2 0 0 2 2 0 1 3 0 0 2 2 2 1 0 0</th><th>2.29 2.89 1.59 2.08 6.00 3.12 9.00 2.57 5.06 0.75</th><th>9 10 13 6 3 13 3 17 6</th><th>8 8 0 3 0 2 1 0</th><th>0 C C C C C C C C C C C C C C C C C C C</th><th>1 0 0 0 0 0 0 0 0 0 0 0 0 0 0 0 0 0 0 0</th><th>17.1 39.1 37.1 22.2 8.2 6.0 26.0 21.0 10.2</th><th>[] [] [] [] [] [] [] [] [] []</th><th>16 31 26 21 2 6 14 4 21</th><th>6 17 14 12 4 4 12 3</th><th>5 10 12 4 2 4 9 3 6 6</th><th>0 0 1 0 0 0 0 3 0</th><th>1 2 3 0 1 2 5 0 1 1</th><th>6 15 17 4 6 3 24 4 4 4</th><th>21 38 41 21 11 4 33 33 23 8</th><th>1</th><th>5 0 2 0 5 0 2 0 1 1 1 0 2 0 1 0</th><th>194 242 217 197 247 074 273 156 308 273 310 190</th></t<>	Bentley, Denny Berroa, Prelander Breek, Donny Cha, Erik Crosby, Casey Cruz, Amilcar Cruz, Steven Featherstone, Zach German, Osiris Grace, Regi Howell, Tanner	1 1 2 0 2 1 2 0 0 2 2 0 1 3 0 0 2 2 2 1 0 0	2.29 2.89 1.59 2.08 6.00 3.12 9.00 2.57 5.06 0.75	9 10 13 6 3 13 3 17 6	8 8 0 3 0 2 1 0	0 C C C C C C C C C C C C C C C C C C C	1 0 0 0 0 0 0 0 0 0 0 0 0 0 0 0 0 0 0 0	17.1 39.1 37.1 22.2 8.2 6.0 26.0 21.0 10.2	[] [] [] [] [] [] [] [] [] []	16 31 26 21 2 6 14 4 21	6 17 14 12 4 4 12 3	5 10 12 4 2 4 9 3 6 6	0 0 1 0 0 0 0 3 0	1 2 3 0 1 2 5 0 1 1	6 15 17 4 6 3 24 4 4 4	21 38 41 21 11 4 33 33 23 8	1	5 0 2 0 5 0 2 0 1 1 1 0 2 0 1 0	194 242 217 197 247 074 273 156 308 273 310 190
Stowell, Dylan 1 0 2.74 12 1 0 0 2 23.0 21 9 7 1 1 7 21 1 0 .2 Teng, Kai-Wei 3 3 3.59 10 9 0 0 42.2 36 17 17 0 4 15 47 5 1 .2	Leach, Landon Marin, Andriu Montero, Michael Navas, Junior Perez, J.T. Pineda, Michael	0 1 3 2 4 1 0 0 1 0 0 0	2.18 5.54 2.41 1.38 2.31 0.00	7 9 12 8 10	7 1 0 0 1	0 0 0 0 0 0 0 0 0 0	0 0 1 1 1 0	20.2 37.1 33.2 13.0 11.2 2.0) 2) 1) 1	15 26 13 14	12 2 6 0	5 23 9 2 3 0	1 1 0 0 0	2 6 3 1 0	10 9 10 2 5	37 21 10 14 3		5 0 0 1 3 0 2 0 0 0	.167 .216 .298 .210 .283 .298 .143
Teng, Kai-Wei 3 3 3.59 10 9 0 0 0 42.2 36 17 17 0 4 15 47 5 1 2			3.86	8	0				2	21	8	6	0	2	3			0	.356
Terres Frandy 2 1 3 38 15 0 0 0 182 16 7 7 1 2 11 24 2 0 2			2.74		1						17	17	1	1	/				.236
INTES FIXING / 1 3.38 12 0 0 0 0 1X7 16 / / 1 7 11 7/1 7 0 2	leng, Kai-Wei		3.59							jb		1/	0	4				İ	.226
											,	10:	1						.229

YEAR	AFFILIATES	WON	LOST	PCT.	YEAR	AFFILIATES	WON	LOST	PCT.	YEAR	AFFILIATES	WON	LOST	PCT.
1961	7	436	457	.488	1981	5	329	296	.526	2001	7	395	354	.527
1962	7	417	444	.484	1982	5	304	326	.483	2002	7	397	355	.527
963	7	426	458	.482	1983	5	316	317	.499	2003	7	376	374	.501
964	7	365	493	.426	1984	5	329	299	.524	2004	7	375	372	.502
965	8	508	426	.544	1985	5	319	317	.502	2005	7	400	349	.534
1966	8	489	432	.531	1986	5	290	340	.460	2006	7	408	348	.540
1967	8	488	390	.556	1987	5	285	350	.449	2007	7	421	339	.554
968	8	483	405	.544	1988	6	336	299	.529	2008	7	408	343	.543
969	8	410	463	.470	1989	6	364	326	.528	2009	7	404	351	.535
970	8	416	455	.478	1990	6	375	316	.543	2010	7	327	430	.432
971	8	444	425	.511	1991	6	334	349	.489	2011	7	372	387	.490
972	7	423	446	.487	1992*	6	360	319	.530	2012	7	391	365	.517
973	6	382	363	.513	1993	6	342	338	.503	2013	7	410	345	.544
974	5	347	264	.568	1994	6	343	340	.502	2014	7	409	354	.536
975	5	349	268	.566	1995	6	347	328	.514	2015	7	403	356	.531
976	5	320	301	.515	1996	6	357	329	.520	2016	7	408	351	.538
1977	5	304	323	.485	1997	6	357	330	.520	2017	7	446	308	.592
978	5	356	273	.566	1998	6	378	312	.548	2018	7	395	352	.529
979	5	306	316	.492	1999	6	342	347	.496	TOTALS	11 2(4)	21,931	20,676	.515
1980	5	322	310	.509	2000	7	388	353	.524	* Door	not include Mi	00/19000	n toom)	68330

oli i Karped

DOMINICAN REPUBLIC BASEBALL ACADEMY

DOMINICAN SUMMER LEAGUE TWINS

Dominican Summer League 2018 Record: 50-22 (2nd in South) Academia de Minnesota Twins Kilómetro 2 carretera de Jubey Boca Chica Santo Domingo Este

2019 DOMINICAN ACADEMY STAFF

Seth Feldman	Manager
Leury Bonilla	Hitting Coach
	Hitting Coach
	Pitching Coach
	Pitching Coach
	Coach
Carlos Frias	Trainer
Wladimir Morales	Trainer
Juan Carlos Pinto	Strength & Conditioning Coach
Miguel Cabrera	Strength & Conditioning Coach
Luis Lajara	Scout - Southwest D.R.
Daniel Sanchez	Scout - Santo Domingo
Eduardo Soriano	

Manuel Luciano	
Eury LuisFrancisco Solano	Scout - Eastern D.Ř. Academy Administrator
Carlos Naut	Academy Assistant
Nataly Burgos Pierre Jacotin	Academy Administrative Assistant Fducation Liaison
Adorfo Perez	Clubhouse/Laundry
Elever	Kitchen and Housekeeping Provider
Cenapec	Education Provider
Berlitz	English Language Services Provider
Wilkin Mora	Maintenance Lead
Cristian Balbuena	Maintenance Assistant

2018 DSL FINAL STATISTICS																	
PLAYER	AVG	G	AB	R	Н	2B	3B	HR I	RBI SF	SH	НВ	ВВ	SO	SB	CS	E	OBP
Aguiar, Carlos	.228	33	101	19	23	5	4	2	24 2	2	2	14	30	6	5	3	.328
Baez, Luis	.188	50	101	23	19	2	1	1	12 1	1	6	14	22	14	3	3	.320
Caceres, Jim	.265	55	185	38	49	5	7	3	23 2	0	6	27	29	15	5	19	.373
Carrillo, Brahiap	.299	44	137	28	41	5	6	1	23 2	0	0	20	35	9	4	3	.384
Castro, Wilfri	.160	22	75	11	12	2	0	0	2 0	2	5	8	16	3	2	1	.284
Feliz, Jesus	.289	38	142	18	41	11	4	3	21 2	1	5	3	25	9	6	15	.322
Gomez, Luis	.326	43	138	34	45	7	3	0	22 1	1	- 2	31	32	15	6	10	.453
Heredia, Victor	.330	60	233	47	77	16	4	8	56 8	0	5	14	40	1	4	8	.369
Martinez, Francisco	.278	36	126	19	35	3	8	2	24 2		1	13	48	2	2	5	.345
Milla, Luis	.301	51	173	31	52	9	4	3	26 2		1	26	39	11	9	1	.391
Morales, Jeferson	.303	53	178	44	54	15	6	1	22 C	0	13	41	29	17	11	9	.466
Pena, Yelinson	.239	27	88	10	21	3	0	0	9 0		1	17	17	3	3	11	.368
Reyes, Felix	.143	19	49	3	7	1	0	0	0 0		2	4	21	2	1	0	.236
Roberto, Nelson	.156	24	77	8	12	1	3	0	7 2		2	4	44	2	1	0	.212
Santana, Ruben	.324	51	173	44	56	15	6	0	30 2	1	3	23	19	15	6	5	.408
Toribio, Sergio	.203	23	69	8	14	2	2	0	11 1	1	0	7	19	1	0	3	.273
Urdaneta, Nomar	.261	38	119	27	31	1	3	0	13 2	2	5	16	26	2	6	5	.366
Valdez, Wander	.260	51	177	32	46	7	5	3	34 4		2	26	42	5	3	7	.354
TEAM TOTAL	.271	72	2341	444	635	110	66		59 33		61	308	533	132	77	115	.366
O TO THE OWNER OF THE OWNER OWNE	885 5	189	2011		000		- 00		00 00			000	000	102		110	.000
PITCHER	W L	L ERA		GS	CG SH	SV	IP	Н		ER	HR	НВ	BB	SO	WP	BK	BAA
Banks, Alex	1 1	8.59	10	2	0 0	0	14.2	20	15	14	1	3	9	13	3	1	.317
Bermudez, Jose	4 4	4.01	16	14	0 0	0	67.1	64	34	30	2	1	15	67	14	2	.245
Carrillo, Brahiap	1 0	0.00	1	0	0 0	0	0.2	0	0	0	0	1	1	0	0	0	.000
Castro, Cristian	3 6	4.73	17	9	0 0	0	53.1	46	41	28	4	7	30	60	7	. 0	.231
Causado, Moises	0 0	0.00	5	0	0 0	1	5.2	3	0	0	0	0	3	4	0	0	.150
Cruz, Amilcar	1 0	3.75		0	0 0	0	12.0	13	7	5	0	0	5	12	2	0	.255
De La Cruz, Luciano	7 (3.93	20	4	0 0	2	55.0	53	29	24	4	1	21	56	4	0	.241
Escobar, Anthony	5 1	1.10	14	10	0 0	0	57.1	29	14	7	1	6	14	53	3	0	.144
Feliz, Rafael	2 1	8.00		0	0 0	0	18.0	23		16	1	- 1	7	15	6		.295
Garcia, Yeremi	4 0		15	0	0 0	1	27.0	28	9	7	0	0	16	24	7	1	.267
German, Giovahniey		10.26		0	0 0	0	16.2	22		19	2	5	17	11	8	0	.344
German, Osiris	0 1	2.53		2	0 0	0	10.2	9	5	3	0	0	5	16	1	0	.225
Guevara, Jose	2 2		3 17	0	0 0	6	29.0	29	14	8	1	2	15	35	2		.252
Guzman, Yolby	1 0		20	0	0 0	3	32.0	34	36	27	1	3	26	35	12		.256
Martinez, Francisco	0 0		1	0	0 0	0	1.1	2	1	1	0	0	1	3	0		.333
Mateo, Yordin	3 1	3.26		8	0 0	1	38.2	33	18	14	2	3	14	28	5		.231
Moreno, Danny	0 0			1	0 0	7	23.2	13	4	3	0	3	4	21	4		.157
Perez, Bryant	3 0			5	0 0	0	34.0	22	8	4	1	2	10	40	8		.182
Rodriguez, Miguel	3 1	4.99	13	5	0 0	0	30.2	28	19	17	0	0	12	35	3		.235
						U				1/	U	U	14		J		
	6 2				0 0	2				1/1	1	6	16	28	7	0	191
Sanchez, Fernando Toledo, Jesus	6 2	3.12	20 14	0 12	0 0	2	40.1 53.1	27 44	18 25	14 19	1	6 8	16 21	28 67	7 16	0	.191

DOMINICAN REPUBLIC BASEBALL ACADEMY

On Wednesday, January 30, 2019, Twins minor leaguers Nelson Roberto, Alex Banks, Jim Caceres, Wilfri Castro, Jesus Feliz, Jose Guevara and Nomar Urdaneta earned their high school equivalency diplomas after a two-year course of study to become the first graduating class of the Twins Baseball Academy in the Dominican Republic.

DOMINICAN REPUBLIC DEVELOPMENT ACADEMY

FACTS AND CONSTRUCTION PROJECT HISTORY...

- ▼ Located in Boca Chica, Dominican Republic.
- * Twins and Phillies entered agreement in 2014 to purchase land and construct a dual academy.
- In 2015, the Twins and Phillies purchased 45 acres of property combined; land cost was \$9.00/sq meter, which equates to approximately \$1.8M combined cost.
- * General Contractor: Elmufdi Construction Co (Juan Elmufdi/owner); La Romana, DR.
- * Architect: JMF Associates (Jose Mella/owner); Santo Domingo, DR.
- * In July 2015, the Phillies and Twins broke ground on acquired property.
- In January 2017, both academies were completed.
- * Total cost for dual academy was approximately \$18M (\$9M per club).

TWINS HISTORY IN DOMINICAN ACADEMIES

1998-99 Hernamos Alou Field, Santo Domingo

2000-01 Cotui 2002-03 Santana

2004-14 Baseball City, Boca Chica

2015-19 Las Americas, Boca Chica



TWINS ACADEMY CONSISTS OF THE FOLLOWING...

- # 18,000-square-foot Administrative/Clubhouse/Training Facility consisting of seven administrative offices (200 sf each), two conference rooms (450 sf each), Video Coaching room (235 sf), staff locker room (550 sf), player locker room (1,650 sf), weight room (1,950 sf), training room (1,000 sf) and hydrotherapy room (320 sf), plus two equipment rooms and a laundry room.
- 17,500-square-foot Dormitory/Classroom/Recreational Facility that houses up to 78 players and 10 staff. It includes a dining room (1,235 s1), entertainment room (1,300 s1), TV room (720 s1), computer lab with 14 computer stations (635 s1) and two classrooms (975 s1 each).
- * Observation tower overlooking three full playing fields, including 14 bullpen mounds.
- 8,500-square-foot covered batting cage facility, including four batting tunnels and up to 12
 pitching mounds.
- ₱ 60-yard agility field



- Dining/Kitchen facility located in the center of both academies. Both clubs have individual dining rooms separate from each other. One large commercial kitchen is located between the two dining rooms and is jointly operated by the clubs.
- Auditorium (11,000 sf) consisting of 98 seats in tiered, theatre-style design with full audiovisual capabilities.
- Maintenance Building for field maintenance equipment and staff, including two offices and dormitory facilities for field maintenance, kitchen and housekeeping staff.





FACILITY AMENITIES IN DETAIL...

- * Academy consists of approximately 50,000 total square feet in building capacity.
- Weight Room floor space includes all new, state-of-the-art equipment and an outdoor medicine ball workout area. Same conditioning equipment that is used in Ft. Myers and at Target Field in Minneapolis.
- * Training Room includes adjacent private hydrotherapy room with three whirlpools plus office space for Athletic Training and Strength & Conditioning staff.
- Classroom capacity has increased from one small room to two large classrooms plus a computer lab with 16 work stations. This greatly enhances the growth of ESL and general educational programming.
- Player entertainment area includes a TV room, living room, and recreation room with pool tables, ping pong tables, domino tables and video game areas.
- Administrative offices include four administrative offices and three offices for field staff plus a reception area with seating for visitors.
- Conference rooms include one for the administrative staff and guests, and a separate room for the field staff
- Player Locker Room/Clubhouse has 67 lockers plus an additional private room with 11 lockers for visiting tryout players.
- Staff Locker Room area includes 15 lockers with private shower/toilet facility, plus additional four lockers and private shower/toilet room for manager and coordinators.
- Dining Room has 10 tables and a capacity to feed 80 people at a time.



TECHNOLOGY & IT INFRASTRUCTURE...

- The Academy contains state of the art technology, wi-fi throughout and high-tech video systems for player instruction.
- * High-speed fiber optic cable/internet service.
- * Closed Circuit Security Camera system.
- Fully integrated phone system with direct connect to Minnesota and Ft. Myers extensions/landlines.
- Video Coaching system includes the BATS program with CF, 1B, 3B and high-home camera capabilities on the game field, pitching development mounds and batting cages. Cameras have a direct feed into a Video Coaching room that will include nine computer work stations.

2019 MINOR LEAGUE SCHEDULES

AAA - ROCHESTER	AA - PENSACOLA	A - FT. MYERS	A - CEDAR RAPIDS	R - ELIZABETHTON
4/6-7@LHV	4/4-8@MOB	4/4-5CHA	4/4-5PEO	6/18-20BLU
4/8-10@SYR	4/10-14JAX	4/6-7@CHA	4/6-7@WIS	6/21-23@KNG
4/11-14LHV	4/15-19@BLX	4/8-11DUN	4/8-11KC	6/25-27BRS
4/15-17SYR	4/20-24MOB	4/12-14@CLR	4/12-14BUR	6/28-30@GRN
4/18-20@LHV	4/25-29@JXN	4/15-17@STL	4/15-17@QC	7/1-3@PUL
4/22-25SWB	5/1-5BLX	4/18-20CHA	4/18-20BEL	7/4-6KNG
4/26-28PAW	5/6-10@MIS	4/22-24@BRD	4/22-24@WIS	7/7JCY
4/29-5/2@SWB	5/11-15@CHN	4/25-28PMB	4/25-28@KC	7/8@JCY
5/3-5@PAW	5/16-20MOB	4/30-5/2CLR	4/30-5/2BG	7/10-12BUR
5/7-9TOL	5/22-26@TNS	5/3-5@PMB	5/3-5DAY	7/13-16JCY
5/10-12DUR	5/28-6/1MIS	5/6-7@CHA	5/6-8@SB	7/17-19@GRN
5/14/-16@CHA	6/2-6JAX	5/8 CHA	5/9-11@WM	7/20-22@BLU
5/17-19@DUR	6/7-11@BLX	5/9-11TAM	5/13-15QC	7/23-25PRN
5/21-23BUF	6/12-16TNS	5/13 BRD	5/16-19@CLI	7/26-28@BRS
5/24-27PAW	6/20-24@JAX	5/14-16@BRD	5/20-23BUR	7/29-31@BUR
5/28-30@SWB	6/25-29BLX	5/17-19STL	5/24-27PE0	8/2-4BRS
5/31-6/2BUF	6/30-7/3MIS	5/20-21BRD	5/29-30@BUR	8/5-7@KNG
6/3-6@SYR	7/4-9@BIR	5/22@BRD	5/31-6/2@BEL	8/8@JCY
6/7-9@PAW	7/11-16MTG	5/23-26@DAY	6/4-6@CLI	8/9-10JCY
6/11-13COL	7/18-21@MIS	5/28-30@FLO	6/7-10@PEO	8/11-13PUL
6/14-16CHA	7/22-26MOB	5/31-6/2@LAK	6/11-13WIS	8/15-17@DAN
6/18-20@COL	7/27-31@JAX	6/3-6FLO	6/14-16CLI	8/18-20@PRN
6/21-23@TOL	8/1-5BIR	6/7-9JUP	6/20-23@PE0	8/21-22@JCY
6/24-25SWB	8/7-11@MOB	6/10-13@TAM	6/25-28WIS	8/23-25DAN
6/26-27@LHV	8/13-17CHN	6/17 CHA	6/29-7/1KC	8/26-28GRN
6/28-30PAW	8/18-22@MIS	6/18@CHA	7/2-3@BUR	0/20-20ditiv
7/1-3SYR	8/23-27JXN	6/19 CHA	7/4-5BUR	
7/4-7@SWB	8/29-9/2@MTG	6/20-23@JUP	7/6-8@QC	
7/11-14LHV	0/23-3/2@WITG	6/25-26@CHA	7/10-12GL	
7/15-18@NOR		6/27 CHA	7/13-15LAN	
7/19-21@GWN		6/28-30BRD	7/17-19@LC	
7/23-25NOR		7/1-3@CLR	7/20-22@FW	
7/26-28IND		7/4-7PMB	7/24-26WIS	
7/29-30@BUF		7/8-11DAY	7/27-29CLI	
7/31-8/1SWB		7/12-14@BRD	7/30-8/2@BEL	wed nemonal
8/2-4@PAW		7/16-18TAM	8/3-6BUR	OR WEST TO SERVE TO THE
8/6-8GWN		7/19-21@FLO	8/7-9@KC	e ore in the common
8/9-11LOU		7/22-24@DUN	8/10-12BEL	programme and the programme
8/13-15@IND	ref in meters	7/25-28LAK	8/14-16@WIS	TO THE RESERVE OF THE PARTY OF
8/16-18@LOU		7/30-8/1DUN	8/17-20@QC	
8/19-22BUF		8/2-4@LAK	8/21-23@CLI	
8/23-25@SYR		8/5-7@STL	8/24-27PEO	
8/26-29@BUF		8/8-11JUP	8/28-30QC	
8/30-9/2SYR		8/12-15STL	8/31-9/2@BEL	
0/30-3/2		8/16-18@JUP	0/01 3/Z &BLL	
		8/20@CHA		1 1 1 50 A 1 1
		8/21-22CHA		
		8/23-25@PMB		
		8/26-29@DUN		
		8/30-9/1CLR		
		0,00 0,1ULI		

R - GCL	ZWINZ
	@PIT
	PIT
	BAL
	@B0S
6/29	BOS
7/1	TAM
	@TAM
	@ATL
	ATL
	B0S
7/6	@B0S

110	
7/9	@PIT
7/10	@BAL
7/11	BAL
7/12	@B0S
7/13	BOS
7/15	@TAM
7/16	TAM
7/17	ATL
7/19	BOS
7/20	@B0S

1122	@rii
7/23	PIT
7/24	BAL
7/25	@BAL
7/26	@B0S
7/27	BOS
7/29	TAM
7/30	@TAM
7/31	@ATL
8/1	ATL
0.10	DOC

0/0	@DU3
8/5	PIT
8/6	@PIT
8/7	@BAL
8/9	@B0S
8/10	B0S
8/12	@TAM
8/13	TAM
8/14	ATL
	ATL
0/10	DOC

8/17	@B0
8/19	@PI
8/20	PI
8/21	BA
8/22	@BA
8/23	@B0
8/24	B0
8/26	TAI
8/27	@TAN
8/28	@AT


8/30	 B09
8/31	 .@B03

2018 TWINS MINOR LEAGUE PLAYER AND PITCHER OF THE YEAR ALEX KIRILLOFF AND LEWIS THORPE

Outfielder Alex Kirilloff was named the 2018 Sherry Robertson Award winner as the Twins Minor League Player of the Year and left-handed pitcher Lewis Thorpe was named the 2018 Jim Rantz Award winner as the Twins Minor League Pitcher of the Year.

Kirilloff, 20, split the season between Single-A Cedar Rapids and Single-A Ft. Myers, combining to hit .348 (178-for-512) with 44 doubles, seven triples, 20 home runs and 101 RBI in 130 games. He led all full-season minor leaguers in doubles and ranked seventh in RBI. The 6-foot-2, 195-pound outfielder was named both a Midwest League Midseason and postseason All-Star and played in the SiriusXM Futures Game for Team USA at Nationals Park over the Major League Baseball All-Star break. Prior to the season he was ranked as the third-best prospect in the Twins system by Baseball America and sixth best by MLB.com.

The Pittsburgh, Pennsylvania native was selected by the Twins in the first round (15th overall) of the 2016 First-Year Player Draft out of Plum High School in Pittsburgh. In 185 career games in the Twins minor league system, he has hit .335 (244-for-728) with 53 doubles, eight triples, 27 home runs and 134 RBI.



1990

1991

1992

1993

1994

Denny Neagle.

Pat Mahomes.

Marty Cordova

LaTroy Hawkins

LaTroy Hawkins

Thorpe, 22, split the 2018 season between Double-A Chattanooga and Triple-A Rochester,

combining to go 8-7 with a 3.54 ERA (129.2 IP, 51 ER), 36 walks, 157 strikeouts and a .250 opponent batting average. The 6-foot-1, 218-pound pitcher appeared in the SiriusXM Futures Game for the World Team over the Major League All-Star break. He was ranked as the 15th best prospect in the Twins system by MLB.com entering last season and 16th best by Baseball America.

The Melbourne, Australia native was signed by the Twins in July of 2012. In four seasons in the Twins minor league system, he has gone 19-14 with 3.18 ERA (328.1 IP, 116 ER), 111 walks, 392 strikeouts and a .234 opponent batting average in 71 games (65 starts). Thorpe missed the 2015 and 2016 seasons recovering from "Tommy John" surgery on his left elbow.

	3 2 3		his le	ft elbow.				
0.00	SHERRY ROBERTSON AWARD							
Year	Player	Pos	Year	Player Pos				
1970	Mark Wiley Steve Brye	Р	1995	Javier ValentinC				
1971	Steve Brve	0F	1996	Todd Walker3B-2B				
1972	Tom Smithson	C	1997	David Ortiz1B				
1973	Craig Kusick		1998	Doug Mientkiewicz1B				
1974	Butch Wynegar	C	1999	Michael RestovichOF				
1975	Steve Luebber		2000	John BarnesOF				
1976	Dan Graham		2001	Michael Cuddyer3B				
1977	Greg Field		2002	Lew FordOF				
1978	Steve Douglas		2003	Joe MauerC				
1979	Steve Green		2004	Jason KubelOF				
1980	Bob Konopa		2005	David Winfree3B				
1981	Kent Hrbek	1R	2006	Alexi CasillaIF				
1982	Jeff Reed		2007	Brian Buscher3B				
1983	Tim Teufel	2P	2008	Ben RevereOF				
1984	Curt Wardle		2009	Ben RevereOF				
1985	Mark Davidson		2010	Joe BensonOF				
1986	Gene Larkin		2011	Brian DozierSS				
1987	Mike Dyer		2012	Oswaldo ArciaOF				
1988	Pete Delkus		2012	Byron BuxtonOF				
1989	Paul Sorrento		2013	Kennys Vargas1B/DH				
1303	raui Suitelliu	ID	2014	Neility's vargas 10/Dil				

Max Kepler

Zack Granite.

Mitch Garver.

OF

Alex Kirilloff

2016

2017

2018

	JIM RANTZ AWAR	D
Year	Player	Pos
2002	J.D. Durbin	
2003	Jesse Crain	RHP
2004	Scott Baker	RHP
2005	Francisco Liriano	LHP
2006	Matt Garza	RHP
2007	Kevin Slowey	
2008	Anthony Slama	RHP
2009	David Bromberg	RHP
2010	Kyle Gibson	RHP
2011	Liam Hendriks	RHP
2012	B.J. Hermsen	RHP
2013	Andrew Albers	LHP
2014	Andrew Albers José Berríos	RHP
2015	José Berríos	RHP
2016	Stephen Gonsalves	LHP
2017	Aaron Slegers	
2018	Lewis Thorpe	LHP
05000		

TWINS 2018 MINOR LEAGUE AWARDS

SHERRY ROBERTSON MINOR LEAGUE PLAYER OF THE YEAR

Alex Kirilloff, OF - Cedar Rapids, Ft. Myers

JIM RANTZ MINOR LEAGUE PITCHER OF THE YEAR

Lewis Thorpe, LHP - Chattanooga, Rochester

MINOR LEAGUE PITCHER OF THE WEEK

WEEK	NAME	POS	STATISTICS	AFFILIATE
April 14	Kohl Stewart	RHP	1 G, 1-0, 5.0 IP, 3 H, 1 ER, 0 BB, 9 K	Chattanooga
April 21	Tyler Duffey	RHP	2 G. 2-0. 6.2 IP. 2 H. 0 ER. 1 BB. 10 K	Rochester
April 28	Stephen Gonsalves	LHP	1 G, 1-0, 5.0 IP, 4 H, 1 ER, 2 BB, 9 K	Rochester
May 5	Edwar Colina	RHP	1 G, 1-0, 6.0 IP, 0 H, 0 ER, 5 BB, 2 K	Cedar Rapids
	Jovani Moran	LHP	1 G, 0-0, 3.0 IP, 0 H, 0 ER, 1 BB, 1 K	Cedar Rapids
May 12	Zack Littell	RHP	2 G, 1-0, 12.0 IP, 4 H, 1 ER, 6 BB, 14 K	Rochester
May 19	Brusdar Graterol	RHP	1 G, 1-0, 5.2 IP, 2 H, 0 ER, 1 BB, 10 K	Cedar Rapids
May 26	Sean Poppen	RHP	1 G, 0-0, 7.0 IP, 5 H, 1 ER, 0 BB, 7 K	Ft. Myers
June 2	Omar Bencomo	RHP	2 G, 2-0, 13.0 IP, 5 H, 1 ER, 2 BB, 11 K	Chattanooga
June 9	Tyler Wells	RHP	1 G, 1-0, 8.0 IP, 2 H, 1 ER, 1 BB, 7 K	Ft. Myers
June 16	Jordan Balazovic	RHP	1 G, 1-0, 7.0 IP, 3 H, 1 ER, 0 BB, 11 K	Cedar Rapids
June 23	Lewis Thorpe	LHP	1 G, 1-0, 7.0 IP, 1 H, 0 ER, 1 BB, 12 K	Chattanooga
June 30	Bryan Sammons	LHP	1 G, 1-0, 8.0 IP, 5 H, 0 ER, 1 BB, 5 K	Cedar Rapids
July 7	Bailey Ober	RHP	1 G, 1-0, 7.0 IP, 6 H, 0 ER, 0 BB, 6 K	Cedar Rapids
July 14	Bailey Ober	RHP	1 G, 1-0, 7.0 IP, 4 H, 2 ER, 1 BB, 7 K	Cedar Rapids
July 21	Kohl Stewart	RHP	2 G, 0-2, 12.0 IP, 10 H, 2 ER, 4 BB, 10 K	Rochester
July 28	Donny Breek	RHP	1 G, 1-0, 5.0 IP, 1 H, 0 ER, 1 BB, 9 K	GCL
Aug. 4	Jhoan Duran	RHP	1 G, 1-0, 7.0 IP, 0 H, 0 ER, 1 BB, 8 K	Cedar Rapids
Aug. 11	Edwar Colina	RHP	1 G, 1-0, 8.0 IP, 4 H, 2 R, 0 ER, 0 BB, 8 K	Cedar Rapids
Aug 18	Prelander Berroa	RHP	1 G, 0-0, 5.0 IP, 1 H, 0 ER, 0 BB, 9 K	GCL
Aug. 25	Jhoan Duran	RHP	2 G, 1-0, 13.2 IP, 6 H, 1 ER, 3 BB, 19 K	Cedar Rapids
Sept. 1	Andrew Vasquez	LHP	3 G, 0-0, 4.1 IP, 3 H, 0 ER, 3 BB, 10 K	Rochester

MINOR LEAGUE PLAYER OF THE WEEK

MUNITE	LEAGUE PLATER	Ur I III	L W LLK	
WEEK	NAME	POS	STATISTICS	AFFILIATE
April 14	Jimmy Kerrigan	OF	7 G, .423 (11-for-26), 7 R, 4 2B, 3 3B, 2 HR, 6 RBI, 2 BB, 1 SB	Ft. Myers
April 21	Zander Wiel	OF	6 G, .429 (9-for-21), 5 R, 4 2B, 2 HR, 6 RBI, 2 BB	Chattanooga
April 28	Royce Lewis	SS	5 G, .348 (8-for-23) 4 R, 6 RBI, 3 SB	Cedar Rapids
May 5	Alex Kirilloff	OF	6 G, .333 (8-for-24), 6R, 4 2B, 1 HR, 6 RBI	Cedar Rapids
May 12	Nick Gordon	SS	7 G, .385 (10-for-26), 6 R, 3 2B, 1 HR, 5 RBI, 1 SB	Chattanooga
May 19	Brent Rooker	1B	7 G, .290 (9-for-31), 6 R, 2 2B, 2 HR, 8 RBI	Chattanooga
May 26	Ben Rortvedt	C	7 G, .370 (10-for-27), 2 R, 1 3B, 2 RBI, 1 SB	Cedar Rapids
June 2	Jose Miranda	2B	8 G, .387 (12-for-31), 4 R, 4 2B, 1 HR, 9 RBI, 3 BB	Cedar Rapids
June 9	Brent Rooker	1B	7 G, .400 (10-for-25), 5 R, 1 2B, 1 3B, 1 HR, 6 RBI, 8 BB	Chattanooga
June 16	Robby Rinn	1B	5 G, .422 (10-for-22), 5 R, 2 2B, 1 HR, 4 RBI, 2 BB	Cedar Rapids
June 23	Luis Arraez	2B	6 G, .519 (15-for-29), 7 R, 2 2B, 1 HR, 4 RBI, 2 BB, 1 SB	Ft. Myers
June 30	Caleb Hamilton	C	5 G, .375 (5-for-16), 5 R, 2 2B, 3 HR, 8 RBI, 3 BB	Ft. Myers
July 7	LaMonte Wade	OF	6 G, .304 (7-for-23), 5 R, 2 3B, 2 HR, 4 RBI, 2 BB, 1 SB	Rochester
July 14	Zander Wiel	0F	7 G, .320 (8-for-25), 6 R, 1 2B, 2 3B, 1 HR, 3 RBI, 4 BB, 1 SB	Chattanooga
July 21	Alex Kirilloff	0F	5 G, .545 (12-for-22), 6 R, 3 2B, 1 3B, 1 HR, 6 RBI	Ft. Myers
July 28	Brent Rooker	1B	7 G, .407 (11-for-27), 5 R, 2 2B, 3 HR, 6 RBI, 6 BB	Chattanooga
Aug. 4	Ryan Jeffers	C	7 G, .440 (13-for-25), 3 R, 6 2B, 2 HR, 7 RBI, 5 BB	Cedar Rapids
Aug. 11	Royce Lewis	SS	7 G, .345 (10-for-29), 7 R, 1 3B, 2 HR, 6 RBI, 5 BB	Ft. Myers
Aug. 18	Jose Miranda	INF	7 G, .320 (8-for-25), 2 R, 2 2B, 1 HR, 4 RBI, 4 BB	Ft. Myers
Aug. 25	Trevor Larnach	0F	6 G, .391 (9-for-23), 6 R, 2 2B, 1 HR, 3 RBI, 3 BB	Cedar Rapids
Sept. 1	Michael Davis	INF	7 G464 (13-for-28), 6 R. 1 2B. 1 3B. 3 HR. 13 RBI	Cedar Rapids

TWINS SCOUTING STAFF

Sean Inhuson - Sean Inhuson@twinchasehall.com	
	Assistant Scouting Director
	Director of Latin American Scouting & US Integration
	Pro Scouting Coordinato
	Senior Advisor to Scouting
eru Corrigan armCorrigan@twinchacoball.com	Conjor Advisor to Scoutin
manda Dalay Amanda Dalay@twinshasaball.com	Senior Advisor to Scoutin
rit Minder DritMinder@twinebeechell.com	
SCOUTINI illy Corrigan - RillyCorrigan@twinshasehall.com	G SUPERVISORS Southeast Superviso
lliott Strankman - FlliottStrankman@twinshasahall.com	
ark Quimuvog - MarkQuimuvog@twinshasehall.com	East Coast Superviso
like Ruth - MikeRuth@twinsbaseball.com	
	ernute
ndrew Ayers — AndrewAyers@twinsbaseball.com	Arizona, Colorado, New Mexico, Utah, Wyoming, Southern Nevada
	Iowa, Minnesota, Nebraska, North Dakota, South Dakota, Wisconsi
rie Blackwell – KyleBlackwell@twinsbaseball.com	Washington, Oregon, Idaho, Montana, Alask
evor Brown — TrevorBrown@twinsbaseball.com	Texas (excluding Houston), North L
	Professional Scou
	Junior College Scot
R. DiMercurio – JRDiMercurio@twinsbaseball.com	Arkansas, Kansas, Missouri, Oklahom
rett Dowdy – BrettDowdy@twinsbaseball.com	Florida: Panhandle, North, Southwe
errick Dunbar – DerrickDunbar@twinsbaseball.com	Kentucky, Mississippi, Tennesse
	Professional Sco
	Professional Scot
enn Godwin – GlennGodwin@twinsbaseball.com	Scoi
bb Hegman — BobHegman@twinsbaseball.com	Professional Scot
avid Kim — DavidKim@twinsbaseball.com	Pacific Rir
	Scou
hn Leavitt – JohnLeavitt@twinsbaseball.com	
ose Leon – JoseLeon@twinsbaseball.com	Venezuela Coordinator of Scoutin
lanuel Luciano – ManuelLuciano@twinsbaseball.com	Dominican Republi
ury Luis — EuryLuis@twinsbaseball.com	Dominican RepubliProfessional Scot
ohn Manuel – JohnManuel@twinsbaseball.com	Professional Scou
ill Milos — BillMilos@twinsbaseball.com	Professional Scou
arlon Nava – MarlonNava@twinsbaseball.com	Venezuel
ff Pohl – JeffPohl@twinsbaseball.com	
ck Powell – JackPowell@twinsbaseball.com	Georgia, Alabam
ichael Quesada – MichaelQuesada@twinsbaseball.com	
reg Runser – GregRunser@twinsbaseball.com	Southeast TX, LA & Pitching Crosschecke
luardo Soriano – EduardoSoriano@twinsbaseball.com	
eith Stohr – KeithStohr@twinsbaseball.com	Professional Scot
	South Florida, Puerto Rico, & International Crosscheck
	Venezue
	Ohio, West Virginia, Pennsylvania, Upstate New Yor
att Williams – MattWilliams@twinsbaseball.com	North Carolina, South Carolina, Western Virgini
hn Wilson - JohnWilson@twinsbaseball.comConnection	cut. New Jersey. East New York, Massachusetts, Eastern Virginia, Maryland
arl Winn _ FarlWinn@twinshasehall.com	/ermont, Rhode Island, Maine, New Hampshire, Delaware, Washington D.G
laciav Wright — WaslayWright@twinshasahall.com	Professional Scot
resiey wright — wesieywright@twinsbaseball.com lafael Yanez — RafaelYanez@twinsbaseball.com	Professional Scot
araor ranoz Maraorraniczes (winspascuali.com	
DID	TIME COURTS
PART-	ITME SCUUTS Panam.

Hector Barrios	Panama
John Cortese	
Juan Padilla	
Franklin Parra	
Kenny Su	
Koji Takahashi	
Pablo Torres	
Lester Victoria	

TWINS FIRST ROUND DRAFT PICKS

JUNE JANUARY

REGULAR			
1965	Eddie Leon		
1966	Buzz Stephen	.RHP 1965	(No Selection)
1967	Steve Brye		(No Selection)
1968	Alex Rowell		Charles ChaseOF
1969	Paul Powell		Robert CrosbyRHF
1970	Bob Gorinski		Leonard WeemsOF
1971	Dale Soderholm		Clifford Foster1E
1972	Dick Ruthven	. RHP 1968	David HootOF
1973	Eddie Bane	LHP 1968	Eric Soderholm3E
1974	Ted Shipley	SS 1969	Gary Wilburn
1975	Rick Sofield		John HurleyRHF
1976	Jamie Allen	3B 1970	Sayle BrownRHF
1977	Paul Croft		George PughLHF
1978	Lenny Faedo		Jerry Maberry RHF
1979	Kevin Brandt		Jeff HooperLHF
1980	Jeff Reed		Lew LernerRHF
1981			Bob KoeppelOF
	Mike Sodders		
1982	Bryan Oelkers		Joseph HonceOF
1983	Tim Belcher		Dennis Sherow OF
1984	Jay Bell	SS 1974	Mark LockwoodLHF
1985	Jeff Bumgarner	.RHP 1974	Jerry GarvinLHF
1986	Derek Parks		Donald Albares2E
1987	Willie Banks		Mark WilsonOF
988	Johnny Ard	.RHP 1976	Bob VeselicRHF
989	Chuck Knoblauch	SS 1976	Pete RedfernRHF
990	Todd Ritchie	.RHP 1977	Lance Hallberg1E
991	David McCarty	0F 1977	Mike WaltersRHF
1992	Dan Serafini		Ralph CitarellaRHF
.993	Torii Hunter		Keith IsaacsRHF
1333			Joseph McCarthyOf
1994	Jason Varitek		
	Todd Walker		Joseph PlummerRHF
1995	Mark Redman		Jeff BarnardRHF
1996	Travis Lee		Nattie GeorgeOF
1997	Michael Cuddyer		Peter KutsukosRHF
	Matthew LeCroy	C 1981	Rhett Whisman3E
1998	Ryan Mills		Kirby PuckettOF
1999	B.J. Garbe	OF 1982	Mark MargisLHF
2000	Adam Johnson	.RHP 1983	Kevin HammondRHF
2001	Joe Mauer		Coe Brier
2002	Denard Span		Carl CoxLHF
2003	Matt Moses		Alan SontagRHF
2004	Trevor Plouffe		Tony FaryniarzRHF
2004	Glen Perkins		Garnett O'Connor
	Kyle Waldrop		Jarvis Brown2E
			Toby NivensRHF
	Matthew Fox		
	Jay Rainville		(January Draft Ended)
2005	Matt Garza		
200	Henry Sanchez		
2006	Chris Parmelee		게 어딘 왕이 프다 그런 그런데 나 왜 그네 프네
2007	Ben Revere		Bold indicates signed players
2008	Aaron Hicks	0F	
2009	Kyle Gibson	RHP	
2010	Alex Wimmers	RHP	
2011	Levi Michael		
2012	Byron Buxton		
2013	Kohl Stewart		
2013	Nick Gordon		
2015	Tyler Jay	Lnr	
2016	Alex Kirilloff	UF	
2017	Royce Lewis	22	
2018	Trevor Larnach	OF	
CEOOND	ADV DUACE		
	ARY PHASE		
1965	(No selection)	1976	Gregory Vogel2B
1966	Bob Jones		Frank FerroniLHP
1967	Ken Szotkiewicz	SS 1978	Bruce KastelicSS
1968	Danny Thompson	SS 1979	Gary Gaetti3B
1969	Ralph Dick	OF 1980	John PalicaOF
1970	Daniel Guerrero	C 1981	John SaleryOF
1971	Glenn Borgmann	C 1982	Curt KindredRHP
	Randolph Delerio	C 1983	Oddibe McDowellOF
972	John Eichholtz		
	Wayne Williams		Eddy YanesOF
973		2B 1985	Dewayne ColemanRHP
	Can Richan	UE	Laura Ma Olallan
1973 1974 1975	Gary Bishop	0F 1986	James McClellanRHP (Secondary Phase Ended)

TWINS 2018 FIRST-YEAR PLAYER DRAFT

RD	PLAYER	POS	В/Т	нт	WT	DOB	HOMETOWN	SCHOOL	SCOUT
1 (20)	Trevor Larnach	OF	L/R	6'4"	210	2/26/97	Pleasant Hill, CA	Oregon State University	Blackwell
2 (59)	Ryan Jeffers	C	R/R	6'4"	228	6/3/97	Raleigh, NC	UNC Wilmington	M. Williams
4 (124)	DaShawn Keirsey Jr.	CF	L/L	6'2"	195	5/13/97	San Diego, CA	University of Utah	Ayers
5 (154)	Cole Sands	RHP	R/R	6'3"	220	7/17/97	Tallahassee, FL	Florida State University	Dowdy
6 (184)	Charlie Mack	3B	L/R	5'11"	210	11/14/99	Williamsville, NY	Williamsville East HS (NY)	Venuto
7 (214)	Josh Winder	RHP	R/R	6'5"	210	10/11/96	Richmond, VA	Virginia Military Institute	M. Williams
8 (244)	Chris Williams	C	R/R	6'1"	220	11/23/96	Garden Grove, CA	Clemson University (NC)	M. Williams
9 (274)	Willie Joe Garry Jr.	CF	L/L	6'1"	175	5/29/00	Pascagoula, MS	Pascagoula HS (MS)	Dunbar
10 (304)	Regi Grace	RHP	R/L	6'2"	210	12/11/99	Madison, MS	Madison Central HS (MS)	Dunbar
11 (334)	Michael Helman	2B	R/R	6'0"	190	5/23/96	Lincoln, NE	Texas A&M University	Runser
12 (364)	Jon Olsen	RHP	R/R	6'3"	205	5/13/97	R. Cucamonga, CA	UCLA	Moir
13 (394)	Trevor Casanova	C	L/R	6'0"	200	6/22/96	Redondo Beach, CA	Cal State Northridge	Moir
14 (424)	Erick Rivera	OF	L/L	6'0"	180	11/9/00	Salinas, PR	Escuela Superior Carlos Colon Burgos	Thon
15 (454)	Kody Funderburk	LHP	L/L	6'4"	230	11/27/96	Queen Creek, AZ	Dallas Baptist University (TX)	Brown
16 (484)	Anthony Hoopii-Tuionetoa	RHP	R/R	6'2"	170	8/11/00	Wailuku, HI	Baldwin HS (HI)	Leavitt
17 (514)	Erik Cha	LHP	L/L	6'2"	190	6/19/97	Chino Hills, CA	Cal State Fullerton	Leavitt
18 (544)	Andrew Cabezas	RHP	R/R	5'11"	180	12/5/96	Miami Gardens, FL	University of Miami (FL)	Thon
19 (574)	Austin Schulfer	RHP	R/R	6'2"	175	12/22/95	Plover, WI	University of Wisconsin-Milwaukee	Bisenius
20 (604)	Seth Pinkerton	RHP	R/R	6'3"	235	7/26/96	Ogdensburg, NY	University of Hartford (CT)	Wilson
21 (634)	Gabe Snyder	1B	L/L	6'5"	235	3/4/95	Millersburg, OH	Wright State University	Venuto
22 (664)	Jacob Blank	RHP	R/R	6'4"	215	2/16/96	Gretna, NE	Augustana College (SD)	Bisenius
23 (694)	Albee Weiss	OF	R/R	6'1"	225	9/20/95	Oak Park, CA	Cal State Northridge	Moir
24 (724)	Michael Davis	SS	L/R	6'0"	200	1/22/96	Lubbock, TX	Texas Tech University	Brown
25 (754)	LaRon Smith	3B	R/R	6'0"	190	9/17/00	Spruce Grove, CAN	Foothills Composite HS (Alb., CAN)	Burrows
26 (784)	Brian Rapp	RHP	R/R	6'0"	197	8/10/95	Mendham, NJ	Boston College	Wilson
27 (814)	Hunter Lee	INF	L/R	5'9"	180	1/17/96	Maitland, FL	High Point University (NC)	M. Williams
28 (844)	Austin Hale	C	R/R	6'1"	190	10/26/95	Winter Park, FL	Stetson University (FL)	Dowdy
29 (874)	J.T. Perez	LHP	L/L	6'4"	215	10/26/95	Orrville, OH	University of Cincinnati (OH)	Venuto
30 (904)	Seth Halvorsen	RHP	R/R	6'1"	190	2/18/00	Plymouth, MN	Heritage Christian HS (MN)	Bisenius
31 (934)	Zach Neff	LHP	L/L	6'0"	200	3/14/96	Belleville, IL	Mississippi State University	Dunbar
32 (964)	Ryan Holgate	OF	L/L	6'2"	205	6/8/00	Davis, CA	Davis HS (CA)	Quesada
33 (994)	Denny Bentley	LHP	L/L	6'2"	200	5/28/98	Williamstown, NJ	Howard College (TX)	Brown
34 (1024)	Dylan Stowell	RHP	R/R	6'2"	190	1/13/95	Mission Viejo, CA	California Baptist University	Leavitt
35 (1054)	Tanner Howell	RHP	R/R	6'5"	210	3/29/95	Boulder City, NV	Dixie State University (UT)	Ayers
36 (1084)	Zac Taylor	CF	R/R	6'1"	193	10/1/95	Downers Grove, IL	University of Illinois	Pohl
37 (1114)	Luke Ritter	OF	R/R	6'0"	190	2/15/97	Overland Park, KS	Wichita State University (KS)	DiMercurio
38 (1144)	Dylan Thomas	RHP	R/R	6'4"	195	4/14/97	Castaic, CA	University of Hawaii	Leavitt
39 (1174)				The same of	0.00				
33 (11/4)	Bryce Collins	RHP	R/R	6'0"	175	6/28/00	Valencia, CA	Hart HS (Newhall, CA)	Moir

BOLD indicates signed player

TREVOR LARNACH

Trevor Larnach became the seventh player drafted 20th overall by the Twins in the First Year Player Draft. The other six were OF Chris Parmelee (2006), SS Trevor Plouffe (2004), OF Denard Span (2002), OF Torii Hunter (1993), RHP Johnny Ard (1988) and 3B Bob Jones (1966).



^{*} The Twins signed 32 players from the 2018 First-Year Player Draft.





Tune in to 830 WCCO after each game or download the Radio.com app and listen worldwide!

RADIO.COM



MINOR LEAGUE PLAYERS

ACOSTA, MELVI JOSE PITCHER

BATS: R HEIGHT: 6-1 BORN: 6/2/1995 in Guiria, VZ RESIDES: -

WEIGHT: 188 THROWS: R SIGNED BY: Jose Leon SCHOOL: -

HOW OBTAINED: Signed as an undrafted free agent, September 29, 2015.

2018: First professional season used primarily as a reliever, set career-best ERA (2.95) and games pitched (21)...2017: Appeared in 11 games with Elizabethton, went 5-3 with a 6.22 ERA (50.2 IP, 35 ER) with 20 walks and 23 strikeouts...2016: Began professional career with the DSL Twins...went 4-0 with a 1.75 ERA (36.0 IP, 7 ER) with seven walks and 35 strikeouts in seven starts prior to the All-Star break...tossed 17.0 scoreless innings in three starts from July 5-22.

YEAR TEA	M	W-L	ERA	G	GS	CG	SH	SV	IP	Н	R	ER	HR	HB	BB	SO	WP	K/9	BAA
2016 DSL	Twins	5-2	3.20	14	14	0	0	0	70.1	74	32	25	0	3	14	57	8	7.3	.273
2017 Eliza	abethton	5-3	6.22	11	9	0	0	1	50.2	62	43	35	4	5	20	33	7	5.9	.300
2018 Ceda	ar Rapids	2-4	2.95	21	6	0	0	3	55.0	64	23	18	3	4	15	41	3	6.7	.298
Minor Leag	ue Totals	12-9	3.99	46	29	0	0	4	176.0	200	98	78	7	12	49	131	18	6.7	.289

ADAMS, AUSTIN PITCHER

HEIGHT: 5-11 BORN: 8/19/1986 in Montgomery, AL BATS: R

WEIGHT: 200 THROWS: R RESIDES: - -

SIGNED BY: -SCHOOL: Faulkner University (AL) HOW OBTAINED: Signed as minor league free agent on August 21, 2018.

2018: Played 30 games with the Sugar Land Skeeters in Sugar Land, Texas (Independent League)... signed by the Twins in August and assigned to Chattanooga where he went 1-0 with an 1.00 ERA (9.0 IP, 1 ER) with four walks and 10 strikeouts....between 2014-16, combined to a record of 2-0 with a 6.29 ERA (58.2 IP, 41 ER) with 21 walks and 44 strikeouts with the Cleveland Indians

YEAR	TEAM	W-L	ERA	G	GS	CG	SH	SV	IP	H	R	ER	HR	HB	BB	SO	WP	K/9	BAA
2009	Mahoning Valley	3-1	4.86	17	0	0	0	1	37.0	39	22	20	4	4	15	29	0	7.1	.269
2010	Kinston	6-1	1.53	13	12	0	0	0	58.2	50	14	10	5	4	15	51	3	7.8	206
and the same of	Lake County	2-4	3.54	13	8	0	0	1	53.1	40	22	21	7	6	21	61	1	10.3	.228
2011	Akron	11-10	3.77	26	26	0	0	0	136.0	147	68	57	6	5	63	131	11	8.7	.280
2012							IN	JUREL	D - DID N	IOT PL	ΑY	33.5							Exall:
2013	Akron	3-2	2.62	45	0	0	0	4	55.0	44	19	16	3	2	29	76	7	12.4	.215
2014	CLEVELAND	0-0	9.00	6	0	0	0	0	7.0	9	7	7	1	0	1	4	0	5.1	.224
	Columbus	3-2	2.50	42	0	0	0	5	54.0	44	16	15	4	0	16	52	5	8.7	.310
2015	CLEVELAND	2-0	3.78	28	0	0	0	1	33.1	37	15	14	2	0	13	23	1	6.2	.276
	Columbus	2-2	4.50	13	0	0	0	4	12.0	13	6	6	1	0	7	17	1	12.8	.283
2016	CLEVELAND	0-0	9.82	19	0	0	0	0	18.1	27	22	20	5	0	7	17	0	8.3	.333
	Columbus	2-4	4.54	34	0	0	0	8	37.2	44	21	19	1	1	9	41	6	9.8	.291
2017	Salt Lake	0-1	4.15	5	0	0	0	1	4.1	5	2	2	0	0	6	4	0	8.3	.278
	Orem	0-0	0.00	1	0	0	0	0	0.2	1	0	0	0	0	0	0	0	0.0	.500
2018	Chattanooga	1-0	1.00	5	3	0	0	0	9.0	8	1	1	1	0	4	10	2	10.0	.235
Minor	League Totals	33-27	3.28	214	49	0	0	24	457.2	435	191	167	32	22	185	472	36	9.3	.251
Major	League Totals	2-0	6.29	53	0	0	0	1	58.2	73	44	41	8	0	21	44	2	9.1	.299

AGUIAR, CARLOS MANUEL OUTFIELDER

 HEIGHT: 6-2
 BATS: L
 BORN: 8/28/2001 in Valencia, VZ

 WEIGHT: 185
 THROWS: L
 RESIDES: Valencia, VZ

SIGNED BY: Fred Guerrero SCHOOL: - -

HOW OBTAINED: Signed as an undrafted free agent, September 19, 2017.

AVG G AB BB OBP OPS SO SB 2018 DSL Twins .228 33 101 19 23 24 2 14 30 5 .328 .744

AKINS, JARED OUTFIELDER

HEIGHT: 6-3 BATS: L BORN: 12/12/1996 in Glendale, CA

WEIGHT: 195 THROWS: R RESIDES: Fresno, CA

SIGNED BY: Michael Quesada SCHOOL: Fresno State University (CA)
HOW OBTAINED: Selected by Twins in 13th round of 2017 First-Year Player Draft.

2017: Began his professional career with the GCL Twins...hit .171 (6-for-35) over his first 14 games and hit .297 (19-for-64) over his final 19 games...AMATEUR CAREER. Spent his junior season in 2017 with Fresno State and appeared in 58 games hitting .328...hit a team-leading 23 doubles to tie for 10th all-time in program history in a single season...led the team with 35 extra-base hits including 11 home runs...went a perfect 5-for-5 with a double and two home runs against New Mexico in the Mountain West Tournament scoring a season-best five runs and drove in three RBI...selected to the Mountain West All-Tournament Team after hitting .409 over five games in the tournament...attended Glendale Community College in 2016 and hit .379...named the Western State Conference South Division Player of the Year...also earned a spot on the All-Division First Team helping Glendale on its way to the second seed in the regional playoffs...graduated from La Salle High School in Glendale, CA where he was a two-year varsity member of the baseball team...as a senior in 2014, he appeared in 24 games hitting .353 (24-for-68) with four doubles, six triples and 12 RBI.

YEAR	TEAM	AVG	G	AB	R	Н	2B	3B	HR	RBI	SH	SF	НВ	BB	SO	SB	CS	OBP	OPS
2017	GCL Twins	.253	33	99	18	25	5	1	3	16	0	1	1	11	35	5	2	.330	.744
2018	Elizabethton	.269	22	78	21	21	4	1	1	8	0	2	3	8	22	3	2	.352	.736
	Cedar Rapids	.209	18	67	7	14	2	1	0	8	0	0	0	2	24	0	1	.232	.501
Minor	League Totals	.246	73	244	46	60	11	3	4	32	0	3	4	21	81	8	5	.313	.677

ALCALA, JORGE PITCHER

HEIGHT: 6-3 BATS: R BORN: 7/28/1995 Bajos De Haina, DR WEIGHT: 180 THROWS: R RESIDES: Bajos De Haina, DR

ORIGINIALLY SIGNED BY: Houston as an undrafted free agent, on December 3, 2014.

HOW OBTAINED: Trade with Houston with OF Gilberto Celestino in exchange for RHP Ryan Pressly on July 27, 2018.

2018: Named Texas League Pitcher of the Week for the week of June 4-10, made two appearances (1 start) allowing one earned run on three hits and striking out seven in 9.0 innings...traded from Houston to Minnesota on July 28 with 0F Gilberto Celestino in exchange for RHP Ryan Pressly...was on the 7-day disabled list from July 29-August 6 with a right trapezius strain...named No. 11 prospect in Twins system by MLB.com...2017: Named 18th best prospect in Astros system by MLB.com...2016: Named Appy League Pitcher of the Week for the week of August 21 with Greenville, made one start and threw 5.0 no-hit innings with seven strikeouts and one walk...2015: Spent first professional season with DSL Astros Blue.

YEAR	TEAM	W-L	ERA	G	GS	CG	SH	SV	IP.	H	R	ER	HR	HB	BB	SO	WP	K/9	BAA
2015	DSL Astros Blue	2-0	3.06	12	2	0	0	1	32.1	27	14	11	0	0	19	20	7	5.6	.227
2016	GCL Astros	1-1	1.21	6	3	0	0	1	22.1	14	3	3	0	0	6	35	2	14.1	.175
	Greenville	2-1	1.80	6	- 4	0	0	0	20.0	12	5	4	0	1	8	20	1	9.0	.174
	Tri-City	0-1	5.27	3	3	0	0	0	13.2	20	15	8	1	2	4	15	4	9.9	.345
2017	Quad Cities	2-0	2.03	6	4	0	0	0	31.0	16	7	7	3	1	12	35	2	10.2	.155
	Buies Creek	5-6	3.45	16	14	1	1	0	78.1	55	33	30	7	5	33	60	7	6.9	.200
2018	Buies Creek	1-4	3.03	10	7	0	0	2	38.2	25	15	13	2	2	18	45	5	10.5	.182
	Corpus Christi	2-3	3.54	9	5	0	0	1	40.2	36	17	16	1	2	17	37	3	8.2	.243
	Chattanooga	0-4	5.85	5	4	0	0	0	20.0	23	16	13	4	1	14	22	2	9.9	.280
Minor	League Totals	15-20	3 18	73	46	1	- 1	5	297 0	228	125	105	18	14	131	289	33	8.8	213

ALVAREZ, DARIO PITCHER

 HEIGHT: 6-1
 BATS: L
 BORN: 1/17/1989, in Santiago, DR

 WEIGHT: 170
 THROWS: L
 RESIDES: Santiago, DR

SCHOOL: Liceo Herminia Perez, DR

ORIGINALLY SIGNED BY: Signed by the Phillies as an amateur free agent on Jan. 8, 2007.

HOW OBTAINED: Signed as a minor league free agent, on January 9, 2019.

2018: Spent part of spring training with the Chicago Cubs before being claimed off waivers by Seattle on March 21...he appeared in 30 minor league games with Triple-A Tacoma, going 3-0 with a 1.78 ERA (30.1 IP, 6 ER) with 16 walks and 32 strikeouts...CAREER: He is 6-1 with a 5.06 ERA (48.0 IP, 27 ER) in 56 career MLB games between the Mets, Braves and Rangers...he did not appear in affiliated ball from 2010-12 because he pitched in Japan, Venezuela and Panama.

YEAR	TEAM	W-L	ERA	G	GS	CG	SH	SV	IP	Н	R	ER	HR	HB	BB	SO	WP	K/9	BAA
2007	DSL Phillies	1-3	4.46	11	8	0	0	0	36.1	22	21	18	0	1	29	50	- 5	12.4	.173
2008	DSL Phillies	4-2	3.23	18	5	0	0	2	53.0	44	21	19	1	0	24	51	8	8.7	.223
2009	DSL Phillies	3-4	2.59	14	13	2	1	0	83.1	80	34	24	0	1	20	79	11	8.5	.252
2013	Brooklyn	2-4	3.10	12	12	0	0	0	58.0	48	27	20	1	7	26	57	9	8.8	.221
2014	NY METS	0-0	13.50	4	0	0	0	0	1.1	4	2	2	1	0	0	1	0	6.8	.500
	Binghamton	1-0	0.00	- 5	0	0	0	1	5.2	4	0	0	0	1	0	9	1	14.3	.200
	St. Lucie	2-0	0.00	4	0	0	0	0	6.1	1	0	0	0	0	3	10	2	14.2	.059
	Savannah	7-1	1.32	20	6	0	0	1	61.1	43	12	9	2	2	14	95	6	13.9	.192
2015	NY METS	1-0	12.27	6	0	0	0	0	3.2	5	5	5	2	2	1	2	0	4.9	.333
	Las Vegas	2-1	2.45	16	0	0	0	0	11.0	6	3	3	0	3	5	19	0	15.5	.167
	Binghamton	1-1	3.19	32	0	0	0	0	31.0	21	14	11	2	3	16	43	2	12.5	.186

ALVAREZ, continued... 2016 ATLANTA 3-1 3.00 16 0 0 0 0 15.0 11 5 5 3 1 5 28 16.8 .200 **TEXAS** 0_0 7.71 10 n n n n 11 2 17 11 10 2 2 2 12 10.0 362 0-0 8 0 0 0 0 4 Gwinnett 1.13 8.0 1 1 1 14 15.8 .143 Las Vegas 0-1 9.98 17 0 0 0 0 15.1 22 19 17 3 1 10 27 0 15.8 .324 Round Rock 2-0 2.25 6 0 0 0 8.0 8 3 2 0 3 10 11.3 276 9.4 2-0 2 76 n 2 292 2017 TEXAS 20 n n N 16.1 19 8 5 1 1 14 17 12.0 240 Round Rock 2-0 2 33 18 0 0 0 27 0 24 7 36 3 3 4 10 2-0 0 0 27.1 20 28 3 9.2 .202 2018 Tacoma 1.98 6 6 4 14 Everett 0-0 0.00 1 0 1.0 0 0 0 0 0 0 2 0 18.0 .000 0 0 **AZL Mariners** 1-0 0.00 2 0 0 0 0 2.0 0 0 1 2 2 0 9.0 .000 **Minor League Totals** 30-17 2 84 211 45 2 n 5 434 2 347 168 137 14 29 180 532 52 11 0 217 **Major League Totals** 6-1 5.06 22 11.4 .295 56 n n n n 48.0 56 31 27 10 6 61 7

AMES, JEFFREY SEAN [JEFF]

PITCHER

HEIGHT: 6-4 BATS: R BORN: 1/31/1991 in Vancouver, WA RESIDES: -

WEIGHT: 220 THROWS: R SIGNED BY: Paul Kirsch (TBR) SCHOOL: Lower Columbia CC (WA)

HOW OBTAINED: Signed as a minor league free agent, January 15, 2018.

2018: Split the season between Colorado Springs, Harrisburg and Biloxi, played in 29 games and went 4-1 with a 4.74 ERA (38.0 IP, 20 ER) with 22 walks and 49 strikeouts...2017: Struck out 78 batters in 63.1 innings in his first stint with Triple-A Durham...2016: Spent the entire campaign with Double-A Montgomery...all 48 appearances came in relief, and his 63.0 IP were his most since 2013...2015: Made 38 appearances between Single-A Charlotte and Double-A Montgomery... yielded only one HR in 66.2 innings pitched...2014: Limited to eight games (seven starts) due to a pair of stints on the DL, the second of which ended his season. 2013: Named to the Midwest League mid-season All-Star Team...ranked sixth in the league in ERA (2.98), first in opp avg. (.210) and second in WHIP (1.09)...2012: Named to the New York-Penn League mid-season All-Star Team...ranked third in the NYPL in ERA (1.96) and fourth in strikeouts (70) and opp avg. (.195)...2011: Compensation A Selection (42nd Overall) by Tampa Bay out of Lower Columbia College... COLLEGE: Had 108 strikeouts in 88.0 IP in his final season at Lower

YEAR	TEAM	W-L	ERA	G	GS	CG	SH	SV	IP	Н	R	ER	HR	HB	BB	SO	WP	K/9	BAA
2011	Princeton	4-2	7.12	11	5	0	0	1	30.1	40	25	24	4	0	7	39	0	11.6	.317
2012	Hudson Valley	6-1	1.96	14	13	0	0	0	64.1	44	21	14	1	10	20	70	3	9.8	.195
2013	Bowling Green	9-4	2.98	23	23	0	0	0	114.2	87	39	38	10	5	38	83	7	6.5	.210
2014	Charlotte	1-6	6.29	8	7	0	0	0	34.1	44	27	24	7	2	16	21	2	5.5	.319
2015	Montgomery	3-0	0.73	14	0	0	0	0	24.2	19	2	2	0	1	14	26	0	9.5	.226
	Charlotte	1-3	3.64	24	0	0	0	3	42.0	41	19	17	1	3	24	36	2	7.7	.265
2016	Montgomery	6-2	2.71	48	0	0	0	6	63.0	45	21	19	7	4	40	61	0	8.7	.200
2017	Durham	1-1	3.98	46	2	0	0	2	63.1	54	29	28	6	2	35	78	4	11.1	.229
2018	Colorado Springs	0-0	54.00	3	0	0	0	0	0.2	3	4	4	0	0	5	1	0	13.5	.600
	Harrisburg	2-1	5.70	16	0	0	0	0	23.2	19	18	15	5	0	10	34	1	12.9	.226
	Biloxi	2-0	0.66	10	0	0	0	1	13.2	8	1	1	1	1	7	14	1	9.2	.163
Minor	League Totals	35-20	3.53	217	50	0	0	13	474.2	404	206	186	42	28	216	463	20	8.8	.232

ANNA, DEAN WILLIAM INFIELDER

SEE PAGES 34-35

ANDUJAR, JOSE GERALDO OUTFIELDER

HEIGHT: 6-2 BATS: R BORN: 11/20/2000 in Santo Domingo Centro, DR WEIGHT: 185 THROWS: R RESIDES: Santo Domingo Centro, DR

SIGNED BY: Eduardo Soriano SCHOOL.

HOW OBTAINED: Signed as an undrafted free agent, July 3, 2017.

YEAR TEAM AVG

3B HR RBI SF HB BB SO SB OBP OPS

2018 DID NOT PLAY - INJURED

ARIAS. JEAN CARLOS DE JESUS (JEAN CARLOS)

OUTFIELDER

HEIGHT: 5-11 BATS: L BORN: 1/14/1998 in Santiago de los Caballeros, Santiago, DR

WEIGHT: 170 THROWS: L RESIDES: Licey, Santiago, DR SIGNED BY: Manuel Luciano SCHOOL: -

HOW OBTAINED: Signed as an undrafted free agent, July 2, 2014.

2018: Had a 13-game hit streak from June 16-July 2, hit .360 (18-for-50) with four doubles, three triples, two home runs and nine RBI over the streak...2017: Spent entire season with GCL Twins...named a GCL Postseason All-Star...2016: Spent entire season with GCL Twins...went 2-for-5 with a double and a triple July 5 at GCL Rays...2015: Spent first professional season with the DSL Twins where he led the club in average, RBI, doubles and triples, and was second in runs scored...his nine triples were the second most in the DSL.

YEAR	TEAM	AVG	G	AB	R	H	2B	3B	HR	RBI	SH	SF	HB	BB	SO	SB	CS	OBP	OPS
2015	DSL Twins	.311	44	164	41	51	13	9	2	37	1	4	2	18	30	11	6	.378	.915
2016	GCL Twins	.202	45	124	14	25	4	2	0	9	3	1	1	10	28	- 7	3	.265	.531
2017	GCL Twins	.298	48	168	30	50	7	4	5	32	1	0	2	14	42	10	3	.359	.835
2018	Elizabethton	.220	17	59	6	13	= 1	3	0	6	0	1	1	4	12	3	1	.277	.616
	Cedar Rapids	.246	79	305	35	75	-11	9	5	29	2	1	1	12	70	6	6	.276	.666
Minor	League Totals	.261	233	820	126	214	36	27	12	113	7	7	7	58	182	37	19	.313	.727

ATKINS, ADAM JAMES PITCHER

HEIGHT: 6-3 BATS: R BORN: 9/8/1993 in Arlington, TX RESIDES: - -

WEIGHT: 210 THROWS: R

ORIGINALLY SIGNED BY- - -SCHOOL: Louisiana Tech University (LA)

HOW OBTAINED: Signed as a minor league free agent on January 31, 2019.

2018: Appeared in 38 games in the Mets organization, going 3-3 with fives saves and a 2.31 ERA (62.1 IP, 16 ER) with 20 walks, and 68 strikeouts between Single-A St. Lucie and Double-A Binghamton...selected in the 18th round of the 2016 MLB Draft by the New York Mets as the 550th overall pick out of Louisiana Tech... closed out his senior season at LA Tech ranked first on the Bulldogs' pitching staff with a 1.20 ERA and nine saves in 24 relief appearances on the mound, while ranking fourth in Conference USA in saves

YEAR	TEAM	W-L	ERA	G	GS	CG	SH	SV	IP	Н	R	ER	HR	HB	BB	SO	WP	K/9	BAA
2016	Brooklyn	0-2	3.71	19	0	0	0	0	17.0	16	9	7	0	2	9	22	0	11.6	.246
2017	St. Lucie	0-0	7.71	5	0	0	0	0	7.0	14	6	6	1	0	3	8	1	10.3	.424
	Columbia	3-0	0.86	23	0	0	0	0	31.1	23	4	3	0	2	6	29	2	8.3	.209
2018	Binghamton	0-0	4.15	2	0	0	0	0	4.1	6	3	2	0	1	2	4	3	8.3	.316
	St. Lucie	3-3	2.17	36	0	0	0	5	58.0	41	20	14	2	8	18	64	2	9.9	.196
Minor	League Totals	6-5	2.45	85	0	0	0	5	117.2	100	42	32	3	13	38	127	8	9.7	.229

BADDOO. AKIL NEOMON **DUTFIFI DER**

HEIGHT: 5-11 BATS: L BORN: 8/16/1998 in Silver Springs, MD

WEIGHT, 195 THROWS. I RESIDES: Conyers, GA

SIGNED BY: Jack Powell SCHOOL: Salem High School (GA) HOW OBTAINED: Selected by Twins in lottery round B (74th overall) in 2016 First-Year Player Draft.

2018: Led Cedar Rapids in games played with 113...helped clinch MWL first round victory by going 3-for-4 with a double, RBI and a run in Game 2 over Beloit... scored winning run on a walk-off sacrifice fly on April 7 against Quad Cities, which was the first run scored of the season under the new minor league extra inning rule which places a runner on second base to start the 10th inning...2017: Began season with Rookie GCL Twins...transferred to Rookie Elizabethton July 20 and finished season with the E-Twins...hit .389 (35-for-90) with 16 extra-base hits and 13 RBI in 24 August games to be named the MILB.com Appalachian League Player of the Month... named a Baseball America Rookie All-Star and MILB.com Twins Organizational All-Star following the season...2016: Began career with GCL Twins...on disabled list July 12-20...PERSONAL: Was rated the 63rd best prospect by Baseball America and the 72nd best prospect by MLB.com entering the 2016 draft...in 2015, was a Perfect Game Underclass High Honorable Mention...in 2016, was named a Rawlings-Perfect Game Second-Team All-American, and named to the Southeast — All Region First-Team.

YEAR	TEAM	AVG	G	AB	R	Н	2B	3B	HR	RBI	SH	SF	НВ	BB	SO	SB	CS	OBP	OPS
2016	GCL Twins	.178	38	107	15	19	0	2	2	15	0	1	1	18	36	8	1	.299	.570
2017	GCL Twins	.267	20	75	18	20	4	3	1	10	0	0	2	9	13	4	0	.360	.800
	Elizabethton	.357	33	126	39	45	15	2	3	19	0	1	3	27	19	5	4	.478	1.057
2018	Cedar Rapids	.243	113	437	83	106	22	11	11	40	2	3	1	74	124	24	5	.351	.770
Minor	League Totals	.255	204	745	155	190	41	18	17	84	2	5	7	128	192	41	10	.367	794

BAEZ, LUIS MANUEL OUTFIELDER

HEIGHT, 5-11 BATS: R BORN: 11/23/2000 in San Cristobal DR

WFIGHT: 170 THROWS: R RESIDES: San Cristobal, DR SIGNED BY: Luis Lahara SCHOOL: -

HOW OBTAINED: Signed as an undrafted free agent on July 2, 2017.

2018: Began professional career with the DSL Twins, played 50 games, hit .188 (19-for-101) with 23 runs, two doubles, one triple, 12 RBI, 14 walks and 14 stolen

YEAR TEAM AVG AB H 2B 3R HR RRI SH HR BB SO SB OBP OPS G R SF CS 2018 DSI Twins 188 50 101 23 19 12 14 22 14 320 577

BAEZ, YANCARLOS PATRICIO PITCHER

HEIGHT: 6-2 BORN: 9/21/1995 in San Cristobal, DR BATS: S

WEIGHT: 165 THROWS: R RESIDES: Bani. DR

SCHOOL - -ORIGINALLY SIGNED BY: Yankees as an undrafted free agent, July 2, 2012.

HOW OBTAINED: Selected in the Triple-A phase of 2017 Rule 5 draft from NYY.

2018: Spent the season on the 60-day DL recovering from right elbow surgery...2017: Made transition from position player to pitcher prior to the season...spent entire season with the GCL Yankees East making eight appearances (5 starts)....placed on the 60-day disabled list September 4 due to right shoulder surgery...selected by Minnesota in the Triple-A phase of the Rule 5 draft in December...2016: In 29 games between the GCL Yankees East and short-season Single-A Staten Island, hit .092 (9-for-98) with a double, four RBI and three stolen bases...played third base (20G/19GS), shortstop (5GS) and second (2GS)...2015; Spent the majority of the season with the GCL Yankees 2, batting .235 (48-for-204) with five doubles, two triples, four home runs and 22 RBI in 54 games...was promoted to Single-A Tampa on September 1 and went 2-for-9 (.222) in three games...2014: In his professional debut, combined with the DSL Yankees 1 (50G) and the GCL Yankees 2 (14G) to hit .237 (63-for-266) with eight doubles, six triples, two home runs and 35 RBI in 65 games.

YEAR	TEAM	AVG	G	AB	R	Н	2B	3B	HR	RBI	SH	SF	НВ	BB	SO	SB	CS	OBP	OPS
2014	DSL Yankees1	.253	51	217	40	55	8	5	2	33	0	1	1	27	50	16	1	.337	.701
	GCL Yankees2	.163	14	49	3	8	0	1	0	2	1	0	0	2	18	3	0	.196	.400
2015	GCL Yankees2	.235	54	204	27	48	5	2	4	22	1	3	0	20	49	8	5	.300	.638
	Tampa	.222	3	9	1	2	1	0	0	0	0	0	0	0	3	0	0	.222	.555
2016	GCL Yankees East	.143	14	49	3	7	0	0	0	2	0	1	0	3	20	3	0	.189	.332
	Staten Island	.041	15	49	3	2	- 1	0	0	2	0	0	1	1	20	0	0	.078	.139
Minor	League Totals	.211	151	577	77	122	15	8	6	61	2	5	2	53	160	30	6	.278	.574
YEAR	TEAM	W-L	ERA	G	GS	CG	SH	SV	IP	Н	R	ER	HR	НВ	BB	SO	WP	K/9	BAA
2017	GCL Yankees East	0-2	3.51	8	5	0	0	0	25.2	24	14	10	1	1	7	16	7	5.6	.250
2018							DI	D NOT	PLAY -	INJURE	D								
Minor	League Totals	N-2	3 51	8	5	n	n	0	25.2	24	14	10	19	1	7	16	7	5.6	250

PITCHER

BATS: I BORN: 2/22/1996 in Tiraspol, Moldova WEIGHT: 185 THROWS: L RESIDES: Tiraspol, Moldova

SIGNED BY: Glenn Godwin SCHOOL - -

HOW OBTAINED: Signed as an undrafted free agent, November 11, 2016.

2018: Did not allow a run in his first six appearances (7.0 IP) with seven strikeouts and allowed only six earned runs over 16 appearances (23.0 innings) overall...2017: Began his professional career with the GCL Twins...2016: Invited to play for the European All-Star team, a spring training tournament in Florida along with eight other countries... signed as an undrafted free agent with the Twins November 11...PERSONAL: is the second player ever to sign from Moldova, his brother Vadim was the first in 2015...represented the Moldova National Team in the European Championships in Poland from 2007-09...attended the MLB European Academy in 2012, 2014 and 2015.

YEAR	TEAM	W-L	ERA	G	GS	CG	SH	SV	IP	Н	R	ER	HR	НВ	BB	SO	WP	K/9	BAA
2017	GCL Twins	1-3	7.23	9	5	0	0	1	23.2	27	22	19	0	5	19	23	4	8.7	.290
2018	GCL Twins	1-3	2.35	16	0	0	0	1	23.0	21	9	6	0	1	18	22	1	8.6	.247
Minor	League Totals	2-6	4.82	25	5	0	0	2	46.2	48	31	25	0	6	37	45	5	8.7	.270

BALAZOVIC, JORDAN BLAKE

PITCHER

HEIGHT, 6-A BATS: R BORN: 9/17/1998 in Oakville, Ontario, CAN WEIGHT: 175 THROWS: R RESIDES: Mississauga, Ontario, CAN

SIGNED BY: Walt Burrows SCHOOL: St. Martin Secondary School (CAN) HOW OBTAINED: Selected by Twins in 5th round of 2016 First-Year Player Draft.

2018: Struck out 11 on June 11 against Wisconsin, allowing one run on three hits over 7.0 innings and earning his first win of the season...named Midwest League Pitcher of the Week for the week of June 25-July 1 after winning his only start against Burlington, striking out 10 over 6.1 shutout innings...2016: Began professional career with GCL Twins making two relief appearances before finishing season with six starts...PERSONAL: Was ranked as the highest prep school Canadian and the 134th best prospect in the draft by Baseball America, and also as the 127th overall prospect by MLB.com...played for the Canadian Junior National Team and tossed 9.0 scoreless innings with three hits allowed, no walks and eight strikeouts in a two-game trip to the Dominican Republic in 2016...grandfather Joe Balazovic played two seasons in the Cleveland system, including making his professional debut in 1957 with the Fargo-Moorhead Twins...was named the Rawlings-Perfect Game All-Region selection from the Canada/Puerto Rico region in 2016...in 2015, he earned all-tournament honors at the Perfect Game World Wood Bat Championship after tossing a complete game allowing two walks and six hits with five strikeouts.

YEAR	TEAM	W-L	ERA	G	GS	CG	SH	SV	IP	Н	R	ER	HR	НВ	BB	SO	WP	K/9	BAA
2016	GCL Twins	2-1	1.97	8	6	0	0	1	32.0	26	9	7	0	7	5	16	0	4.5	.217
2017	GCL Twins	1-3	4.91	10	3	0	0	0	40.1	47	25	22	5	2	20	29	1	6.5	.297
2018	Cedar Rapids	7-3	3.94	12	11	0	0	0	61.2	54	27	27	5	3	18	78	6	11.4	.233
Minor	League Totals	10-7	3.76	30	20	0	0	- 1	134.0	127	61	56	10	12	43	123	7	8.3	.249

BANKS, ALEX PITCHER

HEIGHT: 6-2 BATS: R BORN: 10/7/2000 Montecristi, DR WEIGHT: 160 THROWS: R RESIDES: Montecristi, DR

SIGNED BY: Manuel Luciano

HOW OBTAINED: Signed as an undrafted free agent, on May 8, 2018.

2019: Earned his high school equivalency diploma on January 30 after a two-year course of study to become part of the first graduating class of the Twins' baseball academy in the Dominican Republic....2018: Played in 10 games with the DSL Twins and went 1-1 with an 8.59 ERA (14.2 IP, 14 ER) with nine walks and 13 strikeouts.

IP YFAR TFAM W-I ERA G GS CG SH SV Н R FR HB Sn 2018 DSI Twins 8.59 10 0 0 14.2 20 15 14 13 3 8.0 .317

BANUELOS, DAVID CLEMENTE CATCHER

HEIGHT: 6-0 BATS: R BORN: 10/1/1996 in Ontario, CA WFIGHT- 205 THROWS- R RESIDES: Ontario, CA ORIGINALLY DRAFTED BY: Seattle in 5th round of 2017 First-Year Player Draft. SCHOOL: Long Beach State

HOW OBTAINED: Trade with Seattle in exchange for international bonus pool money, December 6, 2017. 2018: Spent two stints on the 7-day DL from May 28-June 6 and August 1-14...2017: Began his first professional season with Single-A Everett in the Seattle

organization...named the Northwest League Player of the Week July 23, and named to the NWL Mid-Season All-Star team...traded to Minnesota December 6 in exchange for international bonus pool money... AMATEUR CAREER: Attended Long Beach State and was named First Team All-Big West as a catcher in 2017 as a junior... committed just one error behind the plate in his sophomore season, resulting in a .997 fielding percentage...opposing basestealers were just 12-for-31 (38.7%) running against him in 2016...appeared in 18 games, making nine starts, as a true freshman behind the plate in 2015...PERSONAL: Was a three-time All-Sierra League selection at Damien High School in Ontario, CA...was also selected to the San Gabriel Valley Tribune's All-Area First-Team...hit .395 as a senior with four home runs and 24 RBI.

YEAR	TEAM	AVG	G	AB	R	H	2B	3B	HR	RBI	SH	SF	НВ	BB	SO	SB	CS	OBP	OPS
2017	Everett	.236	36	127	24	30	8	0	4	26	1	0	2	16	40	1	1	.331	.725
2018	Cedar Rapids	.220	73	259	28	57	14	0	2	22	2	- 5	1	10	77	1	3	.247	.545
Minor	League Totals	.225	109	386	52	87	22	0	6	48	3	5	3	26	117	2	4	.276	.605

 HEIGHT: 6-2
 BATS: L
 BORN: 10/1/1995 in Sumter, SC

 WEIGHT: 180
 THROWS: L
 RESIDES: Sumter, SC

SIGNED BY: Seth Moir
SCHOOL: Clemson University (SC)
HOW OBTAINED: Selected by Twins in 4th round of 2017 First-Year Player Draft.

2018: Over the second half of the season, was 5-2 with a 1.87 ERA (62.2 IP, 13 ER) with 19 walks and 34 strikeouts; first half of the season was 1-4 with a 3.88 ERA (55.2 IP, 24 ER)...2017: Began first professional season with Rookie Elizabethton...made six appearances for the E-Twins...allowed three runs in his first two starts (5.2 IP), but did not allow an earned run in his next four appearances (3 starts) over 17.0 IP (2 unearned runs)...transferred to Single-A Cedar Rapids July 30...made six starts for the Kernels, allowing runs in three of the six...AMATEUR CAREER: Was rated as the 82nd best college prospect by Baseball America entering the draft... posted a 3.85 ERA (220.0 IP, 94 ER) with 54 walks and 220 strikeouts in 44 appearances (34 starts) over three seasons at Clemson University...in 10 ACC regular-eason starts in 2017, he had a 3.53 ERA, 246 opponent batting average and 74 strikeouts with 17 walks in 63.2 innings pitched...PERSONAL: Graduate of Sumter High School in Sumter, SC where he was named the South Carolina Pitcher of the Year as a senior, Perfect Game First-Team All-Atlantic selection, and All-State as a junior and senior...led his team to the state championship as a freshman and senior...named No. 2 player, and No. 1 left-hander, in South Carolina by Diamond Prospects as a senior, his brother, James, was a redshirt freshman quarterback on the 2016 Clemson football team...graduated in three years from Clemson, earning his degree in parks, recreation and tourism management.

YEAR	TEAM	W-L	ERA	G	GS	CG	SH	SV	IP	Н	R	ER	HR	НВ	BB	SO	WP	K/9	BAA
2017	Elizabethton	2-1	1.19	6	5	0	0	0	22.2	14	- 5	3	1	1	10	23	3	9.1	.165
	Cedar Rapids	2-1	3.86	6	6	0	0	0	25.2	23	12	11	4	1	8	23	3	8.1	.230
2018	Ft. Myers	6-6	2.81	23	23	0	0	0	118.1	115	39	37	6	12	44	84	1	6.4	.260
Minor	League Totals	10-8	2.75	35	34	0	0	0	166.2	152	56	51	11	14	62	130	7	7.0	.242

BAXENDALE, DOUGLAS JAMES [DJ]

PITCHER

HEIGHT: 6-2 BATS: R BORN: 12/8/1990 in Arkadelphia, AR WEIGHT: 210 THROWS: R RESIDES: Rogers, AR

WEIGHT: 210 THROWS: R
SIGNED BY: J.R. DiMercurio SCHOOL: University of Arkansas (AR)

HOW OBTAINED: Selected by the Twins in 10th round of 2012 First-Year Player Draft.

2018: Spent season with Rochester, went 0-3 with one save and a 3.74 ERA (67.1 IP, 28 ER) with 32 runs, 19 walks and 61 strikeouts in 32 appearances (10 starts)...2017: Began the season with Triple-A Rochester mainly working in relief...in 25 relief appearances posted a 2.95 ERA (42.2 IP, 14 ER) with 13 walks and 31 strikeouts compared to 3.09 ERA (11.2 IP, 4 ER) with two walks and nine strikeouts in his four starts...transferred to Double-A Chattanooga August 7...stretched out in relief and starts with the Lookouts, pitching 13.2 IP and allowing two runs in his final three appearances...2016: Split the season between Double-A Chattanooga and Triple-A Rochester...began season with the Lookouts, making 14 starts...transferred to Rochester June 22 and finished the season with the Red Wings making 23 relief appearances...did not allow a run in first 10 appearances with Rochester (12.1 IP, 4 H, 12 K)...named a Southern League Midseason All-Star for the Lookouts...combined to go 8-8, 2.79 ERA (116.0 IP, 36 ER) with 24 walks and 99 strikeouts between the two clubs...2015: Spent the entire season with Double-A Chattanooga making 23 appearances (21 starts)...won three of his first six starts and three of his last five starts on the season...led the Lookouts in starts and innings pitched, and was tied for second in strikeouts...pitched for Aguilas del Zulia in the Venezuelan Winter League...2014: Began season at Double-A New Britain and made four straight starts before moving to the bullpen...went 0-3, 6.64 ERA (20.1 IP, 15 ER) in those four starts...allowed one run in 4.2 innings of relief for the Rock Cats... transferred to Single-A Ft. Myers June 1 and made 11 straight starts, including a 7.0-inning complete game July 13...named the Twins minor league Player of the Week June 20 after tossing a 6.0-inning shutout, allowing four hits and no walks while striking out five...placed on the disabled list July 25, made two rehab outings with the GCL Twins and was reinstated August 21...was the starter in both of the Miracle's series-clinching wins, leading to the FSL crown...finished the postseason going 1-0, 0.00 (12.2 IP) with four walks and 12 strikeouts...2013: Began season at Single-A Ft. Myers where he won seven of his nine starts, not allowing more than two runs in any start and tossing at least 5.0 innings in each start...was named the Florida State League Pitcher of the Week May 12 after tossing 14.0 scoreless innings in two starts with 16 strikeouts and one walk...named a Florida State League Midseason All-Star...transferred to Double-A New Britain where he finished the season making 16 starts, third-most among all Rock Cats starters...tossed first career complete game August 13...12 wins were most in the Twins minor league system and his 112 strikeouts were fourth most...AMATEUR CAREER: Attended the University of Arkansas where he was named preseason SEC Pitcher of the Year as a junior in 2012...went 8-5, 3.11 ERA in his final season with the Razorbacks, leading the team in starts (20), innings (107.0) and strikeouts (96)...was named by College Baseball Daily as a Second-Team All-American.

YEAR	TEAM	W-L	ERA	G	GS	CG	SH	SV	IP	. H	R	ER	HR	HB	BB	SO	WP	K/9	BAA
2012	Beloit	0-0	1.64	11	0	0	0	2	11.0	12	3	2	0	0	1	15	0	12.3	.042
	Elizabethton	0-0	0.00	6	0	0	0	0	7.2	- 1	0	0	0	0	1	16	1	18.8	.279
2013	New Britain	5-7	5.63	16	16	1	0	0	92.2	110	65	58	13	2	22	64	6	6.2	.293
	Ft. Myers	7-0	1.10	9	9	0	0	0	57.1	34	9	7	2	2	11	48	3	7.5	.171
2014	New Britain	0-3	5.76	7	4	0	0	0	25.0	32	20	16	2	0	5	14	0	5.0	.311
	Ft. Myers	4-4	6.02	11	11	- 1	0	0	58.1	70	39	39	7	4	12	41	3	6.3	.297
	GCL Twins	0-0	0.00	2	1	0	0	0	7.0	1	1	0	0	0	2	8	0	10.3	.045
2015	Chattanooga	7-5	3.80	23	21	0	0	0	118.1	126	53	50	8	2	40	92	3	7.0	.273
2016	Rochester	2-1	1.29	23	0	0	0	0	35.0	28	9	5	1	1	8	40	2	10.3	.214
	Chattanooga	6-7	3.44	14	14	1	0	0	81.0	82	32	31	4	2	16	59	1	6.6	.270
2017	Rochester	1-3	2.98	29	4	0	0	1	54.1	54	24	18	2	1	15	40	4	6.6	.214
and the	Chattanooga	0-0	1.27	6	3	0	0	0	21.1	20	4	3	0	0	4	17	0	7.2	.253
2018	Rochester	0-3	3.74	32	10	0	0	1	67.1	81	31	28	5	4	19	61	7	8.2	.262
Minor	League Totals	32-33	3.62	189	93	3	0	4	636.1	651	290	257	44	18	156	515	30	7.3	.265

BECHTOLD, ANDREW INFIELDER

HEIGHT: 6-1 BATS: R BORN: 4/18/1996 in Chadds Ford, PA
WEIGHT: 185 THROWS: R RESIDES: Chadds Ford, PA

SIGNED BY: Jack Powell

SCHOOL: Chipola Junior College (FL)

HOW OBTAINED: Selected by Twins in 5th round of 2017 First-Year Player Draft.

2018: Played 106 games with Single-A Cedar Rapids, hitting. 216 (79-for-366) with 43 runs scored, 17 doubles, two home runs, 24 RBI and 51 walks...2017: Began professional career with Rookie Elizabethton...AMATEUR CAREER. Hit. 419 (88-for-210) with 16 doubles, 12 home runs, 24 stolen bases and 65 RBI in 60 games for Chipola College in 2017...helped lead Chipola to the 2017 NUCAA Division I Baseball World Series championship, going 2-for-5 with a double and two RBI in the championship game...played two seasons at the University of Maryland, including a redshirt freshman season in 2016, and transferred to Chipola for the 2017 season...PERSONAL: Originally selected by Texas in the 37th round of the 2014 Draft, chose to attend the University of Maryland and did not sign...graduate of Garnet Valley High School in Garnet Valley, PA...was the 2014 AAA Pennsylvania Player of the Year and was selected an All-Atlantic Honorable Mention by Perfect Game USA... his father, Scott, played football at Syracuse University and baseball at the University of Delaware...was rated the fifth best third baseman in the draft by Baseball America

YEAR	TEAM	AVG	G	AB	R	Н	2B	3B	HR	RBI	SH	SF	НВ	BB	SO	SB	CS	OBP	OPS
2017	Elizabethton	.299	43	144	33	43	10	1	2	19	. 0	3	1	27	40	0	0	.406	.829
2018	Cedar Rapids	.216	106	366	43	79	17	0	2	34	1	1	2	51	115	8	0	.314	.593
Minor	League Totals	.239	149	510	76	122	27	1	4	53	1	4	3	78	155	8	0	341	661

BEEKER, CLARK ANDREW PITCHER

 HEIGHT: 6-3
 BATS: R
 BORN: 11/22/1992 in High Point, NC

 WEIGHT: 205
 THROWS: R
 RESIDES: Lexington, NC

SIGNED BY: Ricky Taylor SCHOOL: Davidson College (NC)
HOW OBTAINED: Selected by Twins in 33rd round of 2016 First-Year Player Draft.

2018: Threw 7.2 scoreless innings on June 12 against Palm Beach, allowed six hits and one walk and struck out three...2017: Began season with Single-A Ft. Myers in the starting rotation...tossed first career complete game shutout April 30, allowing just one hit with no walks and three strikeouts in 5.0 innings...tossed second complete game shutout with a 9.0 inning outing, allowing five hits and no walks with seven strikeouts July 29...earned Midwest League Pitcher of the Week honors in back to back weeks, July 30 and August 6...named a MML Mid and Postseason All-Star after leading the League with a 2.03 ERA, 0.990 WHIP and .217 opponent batting average by a starter...also finished tied for most shutouts, second in complete games and tied fifth in wins in the MWL...transferred to Single-A Ft. Myers September 3 and made three starts for the Miracle...following the season was named an Milla.Bcom Twins Organizational All-Star._PERSONAL: Finished the 2016 regular season at Davidson College with a 9-3 record and a 1.94 ERA, including a 1.73 ERA in conference play...started all 15 games as Davidson's ace...allowed just 23 earned runs in a conference-best 106.2 innings pitched, while ranking sixth in the nation with six complete games...recorded 70 strikeouts and two completegame shutouts...was a recipient of the T. Henry Wilson Baseball Scholarship...is the 23rd Wildcat to be drafted and the 10th under head coach Dick Cooke...named to the All-Atlantic 10 First Team and All-Academic Team in 2016...ended 2016 with a 2.55 ERA which ranked fifth in the A-10...pitched two shutouts and six complete games, which ranked tied for sixth in the NCAA.

YEAR	TEAM	W-L	ERA	G	GS	CG	SH	SV	IP	Н	R	ER	HR	HB	BB	SO	WP	K/9	BAA
2016	GCL Twins	2-1	2.51	12	1	0	0	2	32.1	27	11	9	2	3	8	40	3	11.1	.218
	Elizabethton	0-1	2.38	2	2	0	0	0	11.1	7	3	3	2	0	2	12	0	9.5	.179
2017	Cedar Rapids	11-3	2.03	20	20	2	2	0	128.2	102	34	29	11	9	17	84	0	5.9	.217
	Ft. Myers	1-1	7.80	3	3	0	0	0	15.0	27	13	13	3	3	6	9	0	5.4	.391
2018	Ft. Myers	5-7	4.59	20	17	0	0	0	100.0	122	57	51	9	12	23	64	8	5.8	.307
	Chattanooga	0-0	0.00	1	1	0	0	0	4.0	2	0	0	0	0	0	2	0	4.5	.143
Minor	League Totals	19-13	3.24	58	44	2	2	2	291.1	287	118	105	27	27	56	211	11	6.5	.257

BENNINGHOFF, TYLER JOSEPH

PITCHER

HEIGHT: 6-4

BATS: R

BORN: 9/17/1997 in Kansas City, MO

WEIGHT: 180 THROWS: R RESIDES: Ft. Myers, FL

SIGNED BY: J.R. DiMurcurio SCHOOL: Rockhurst High School (MO)
HOW OBTAINED: Selected by Twins in 11th round of 2016 First-Year Player Draft.

2018: First professional season without time on the disabled list...2017: Reinstated from the disabled list August 14 after missing the entire 2016 season...2016: Missed entire season recovering from right elbow surgery...PERSONAL: Played four years of football and basketball in high school.

YEAR	TEAM	W-L	ERA	G	GS	CG	SH	SV	IP.	H	R	ER	HR	HB	BB	SO	WP	K/9	BAA
2016		338				, F.	D	D NOT	PLAY - I	NJURE	D				## N				
2017	GCL Twins	0-1	9.00	4	4	0	0	0	4.0	3	4	4	1	0	4	6	0	13.5	.200
2018	GCL Twins	2-2	3.89	10	7	0	0	0	39.1	27	19	17	1	4	26	28	7	6.4	.194
Minor	League Totals	2-3	4.36	14	11	0	0	0	43.1	30	23	21	2	4	30	34	7	7.1	.195

BENTLEY, DENNY PITCHER

HEIGHT: 6-2 BATS: L BORN: 5/28/1998 in Williamstown, NJ

WEIGHT: 195 THROWS: 1 RESIDES: - -

SIGNED BY: Trevor Brown SCHOOL: Howard Junior College (TX)

HOW OBTAINED: Selected by Twins in the 33rd round of 2018 First-Year Player Draft.

2018: Began professional career with the GCL Twins...held opponents scoreless in all but two of his relief appearances; allowed three earned runs on June 28 and two runs on July 26.

YEAR	TEAM	W-L	ERA	G	GS	CG	SH	SV	IP	Н	R	ER	HR	HB	BB	SO	WP	K/9	BAA
2018	GCL Twins	1-1	2.60	13	0	0	0	1	17.1	16	6	5	2	1	6	21	3	10.9	.242

BERMUDEZ, JOSE ALBERT PITCHER

HEIGHT: 6-4 BATS: R BORN: 1/8/1998 in Maracaibo, VZ
WEIGHT: 190 THROWS: R RESIDES: Maracaibo, VZ

SIGNED BY: Marlon Nava SCHOOL: --HOW OBTAINED: Signed as an undrafted free agent, July 15, 2014.

2018: Made his first professional start on June 12 vs. DSL Phillies Red, did not allow a run on two hits with five strikeouts over 4.0 innings...longest professional outing was July 9 vs. DSL Yankees, allowed four runs on four hits with 10 strikeouts, a career high, over 6.2 innings...2017: Split the season between GCL Twins and DSL Twins working in relief...2016: Made transition from outfielder to pitcher prior to the season...2014: Played for Zulia in the Venezuelan Winter League.

YEAR	TEAM	AVG	G	AB	R	Н	2B	3B	HR	RBI	SH	SF	HB	BB	SO	SB	CS	OBP	OPS
2015	DSL Twins	.114	37	105	10	12	0	0	2	8	0	3	1	16	38	1	2	.232	.403
Minor	League Totals	.114	37	105	10	12	0	0	2	8	0	3	1	16	38	1	2	.232	.403
YEAR	TEAM	W-L	ERA	G	GS	CG	SH	SV	IP	Н	R	ER	HR	НВ	BB	SO	WP	K/9	BAA
2016	DSL Twins	1-4	6.07	20	0	0	0	5	29.2	35	22	20	1	2	14	26	4	7.9	.292
2017	GCL Twins	2-0	6.91	8	0	0	0	0	14.1	21	11	11	1	4	9	11	4	6.9	.356
	DSL Twins	0-1	4.32	6	0	0	0	1	8.1	7	6	4	0	2	2	9	0	9.7	.226
2018	DSL Twins	4-4	4.01	16	14	0	0	0	67.1	64	34	30	2	1	15	67	14	9.0	.245
Minor	League Totals	7-9	4.89	50	14	0	0	6	119.2	127	73	65	4	9	40	113	22	8.5	.270

BERROA, PRELANDER PITCHER

HEIGHT: 5-11 BATS: R BORN: 4/18/2000 in Santo Domingo Centro, DR
WEIGHT: 170 THROWS: R RESIDES: Santo Domingo Norte, DR

SIGNED BY: Fred Guerrero SCHOOL: --HOW OBTAINED: Signed as an undrafted free agent, July 2, 2016.

2018. Named Twins Minor League Pitcher of the Week for the week of August 12-19 after throwing 5.0 shutout innings with one bit and nine strikeouts vs. GCI. Orioles

YEAR	TEAM	W-L	ERA	G	GS	CG	SH	SV	IP.	H	R	ER	HR	HB	BB	SO	WP	K/9	BAA
2017	DSL Twins	2-0	5.60	9	3	0	0	0	17.2	26	17	- 11	0	1	11	16	2	8.2	.361
2018	GCL Twins	2-0	2.29	9	8	. 0	0	0	39.1	31	17	10	0	2	15	38	5	8.7	.217
	Elizabethton	0-0	11.57	1	0	0	0	0	2.1	2	3	3	0	0	3	3	0	11.6	.250
Minor	League Totals	4-0	3 64	19	11	n	0	0	59 1	59	37	24	n	3	29	57	7	8.7	265

BLANK, JACOB PITCHER

HEIGHT: 6-4 BATS: R BORN: 2/16/1996 Gretna, NE

WEIGHT: 215 THROWS: R RESIDES: --

SIGNED BY: Joe Bisenius SCHOOL: Augustana College (IL)

HOW OBTAINED: Selected by Twins in the 22nd round of 2018 First-Year Player Draft.

YEAR TEAM W-L ERA G GS CG SH SV IP H R ER HR HB BB SO WP K/9

BLANKENHORN, TRAVIS ALLAN INFIELDER

11 1 10

0

3 13

BAA

10.3 .244

HEIGHT: 6-2 BATS: L BORN: 8/3/1996 in Pottsville, PA

0 0

WEIGHT: 208 THROWS: R RESIDES: Pottsville, PA
SIGNED BY: Jay Weitzel SCHOOL: Pottsville Area HS (PA)

HOW OBTAINED: Selected by Twins in 3rd round of 2015 First-Year Player Draft.

1-0 3.97

2018 Elizabethton

2018: Named a Mid-Season Florida State League All-Star, hit .268 (59-for-220) with 14 doubles, six home runs and 30 RBI...won the Florida State League Home Run Derby after hitting 31 total home runs in the event. ..in the FSL Championship Series, hit .538 (7-for-13) with a double, four RBI and five runs scored helping It. Myers win the title...played in the Arizona Fall League with Salt River, hitting .224 (13-for-58) with one double, six RBI, 12 runs scored, 10 walks, and a .352 on-base percentage in 17 games....2017: Spent entire season as the Single-A Cedar Rapids third baseman...named Midwest League Player of the Week June 18...hit .259 (63-for-243) with 26 extra-base hits and 40 RBI in 66 first-half games and was named to the MWL Mid-Season All-Star team...also named an MiLB.com Twins Organizational All-Star following the season...led the Midwest League in triples....2016: Began the season with Rookie Level Elizabethton...homered in first two games of the season...first career two-homer game July 25...transferred to Single-A Cedar Rapids August 9...hit. .350 (7-for-20) in five postseason games...named 10th best prospect in Twins organization by Baseball America following the season....2015: Began his professional career with the GCL Twins...first career hit was a triple in his first game...transferred to Rookie Elizabethton July 11 and finished the season there...played solely third base with Elizabethton after seeing time at first base, third base, shortstop and leftfield with the GCL Twins...rated as the 26th best prospect in the Twins system by Baseball America following the season...PERSONAL: As a high school shortstop committed to play at the University of Kentucky...was ranked as the 75th overall prospect by Baseball America entering the draft and was listed as a "sleeper prospect" at third base by Bleacher Report...was a Perfect Game First-Team All-American...also played basketball at Pottsville HS, where he averaged 16.3 points-per-game, and football, where he accumulated 1,211 yards and eight touc

YEAR	TEAM	AVG	G	AB	R	Н	2B	3B	HR	RBI	SH	SF	НВ	BB	SO	SB	CS	OBP	OPS
2015	GCL Twins	.245	14	49	6	12	4	2	-0	3	0	0	2	7	11	2	0	.362	.770
	Elizabethton	.243	39	144	14	35	3	0	3	20	1	0	2	11	32	1	0	.306	.632
2016	Elizabethton	.297	34	138	30	41	7	1	9	29	0	- 1	2	8	33	3	0	.342	.900
	Cedar Rapids	.286	25	91	11	26	5	2	1	12	1	0	2	8	28	2	1	.356	.774
2017	Cedar Rapids	.251	118	438	68	110	22	11	13	69	1	5	17	47	119	13	2	.343	.784
2018	Ft. Myers	.231	124	442	52	102	24	6	11	57	5	2	10	34	127	6	4	.299	.686
Minor	League Totals	.250	354	1302	181	326	65	22	37	190	8	8	35	115	350	27	7	.326	.745

BRAY, ADAM D. **PITCHER**

HEIGHT: 6-3 BATS: R BORN: 4/14/1993 Minneapolis, MN WFIGHT: 210

THROWS- R RESIDES -

ORIGINALLY DRAFTED BY: Los Angeles-NL in 33rd round of 2015 First-Year Player Draft. SCHOOL: South Dakota State (SD)

HOW OBTAINED: Trade with Los Angeles-NL, March 30, 2018.

2018: Allowed one earned run through first six appearances (11.2 IP) with four walks and 11 strikeouts...AMATEUR: First-team All-Summit League in 2014 and 2015... named team's Most Valuable Pitcher honor and recipient of team Captains Award in 2014...second-team All-Summit League in 2013...PERSONAL: Attended Eden Prairie High School, served as captain in both football and baseball...named to all-tournament team in 2010 after leading Eden Prairie to the state baseball title... earned the win in the 2000 state championship game at Target Field, pitched 5.2 innings...compiled a 14-1 record in 2010 and 2011, going 7-0 with a 1.75 ERA in 2010 and 7-1 in 2011...all-conference selection as a senior.

YEAR	TEAM	W-L	ERA	G	GS	CG	SH	SV	IP	Н	R	ER	HR	НВ	BB	SO	WP	K/9	BAA
2015	Ogden	2-2	3.86	11	8	0	0	0	35.0	42	22	15	5	0	4	33	0	8.5	.286
2016	Great Lakes	2-0	3.20	15	0	0	0	2	25.1	27	11	9	2	1	4	29	3	10.3	.255
	Rancho Cucamonga	1-0	3.70	19	4	0	0	2	48.2	44	25	20	8	1	7	51	4	9.4	.234
2017	Rancho Cucamonga	7-3	3.79	27	19	1	1	1	129.2	123	64	56	19	1	26	118	2	8.2	.247
	Oklahoma City	0-0	0.00	1	0	0	0	1	3.1	1	0	0	0	0	0	2	0	5.4	.100
2018	Ft. Myers	2-0	1.88	19	0	0	0	2	38.1	35	8	8	3	1	7	40	0	9.4	.241
Minor	League Totals	14-5	3.47	91	31	1	1	8	280.1	272	130	108	37	4	48	273	9	8.8	.249

BREEK, DONNY **PITCHER**

HEIGHT: 6-2 BATS: R BORN: 11/8/1999 in Amsterdam, NLD RESIDES: Almere, NLD

WEIGHT: 205 THROWS: R SIGNED BY: Glenn Godwin SCHOOL: -

HOW OBTAINED: Signed as an undrafted free agent, September 20, 2017

YEAR TEAM W-L ERA G GS CG SH IP ER SO K/9 BAA 2018 GCL Twins 2.89 10 0 0 37.1 26 14 12 17 41 2 9.9 .197

BURNS, COLTON OUTFIELDER

HEIGHT: 6-2 BATS: L BORN: 10/19/1995 in Palmdale, CA WEIGHT: 195 THROWS: R RESIDES: Valencia, CA

SIGNED BY: Taylor Cameron SCHOOL: UC Santa Barbara (CA)

HOW OBTAINED: Selected by Twins in 18th round of 2017 First-Year Player Draft.

2017: Began professional career with Rookie GCL Twins...placed on disabled list July 12-28 with a concussion... AMATEUR CAREER: Spent 2017 with UC Santa Barbara and in his first season with the Gauchos hit .308 with three home runs, 16 RBI and 34 walks while starting in 49 games...as a true junior, earned an All-Big West Honorable Mention...led the team in batting average, on-base percentage, and walks...ranked second in the Big West in walks and sixth in OBP at the end of the regular season...was named Big West Field Player of the Week after the Tulane series, Feb. 24-26; went 5-for-8 with a double, six runs, and seven walks...spent the 2016 summer in the Cape Cod League with the Wareham Gatemen...played for College of the Canyons (2014-16) where he was a two year starter...in his sophomore season earned Junior College All-American and First Team All League Honors...PERSONAL: Earned two varsity letters at Valencia (CA) High School.

YEAR	TEAM	AVG	G	AB	R	H	2B	3B	HR	RBI	SH	SF	HB	BB	SO	SB	CS	OBP	OPS
2017	GCL Twins	.282	27	78	14	22	5	0	- 1	7	1	0	3	16	23	8	3	.423	.807
2018	Elizabethton	.247	30	93	20	23	6	0	6	14	0	0	2	17	33	1	0	.375	.880
Minor	League Totals	.263	57	171	34	45	11	0	7	21	1.	0	5	33	56	9	3	.397	.847

CABBAGE, TREY AARON OUTFIELDER

HEIGHT: 6-3 BATS: L BORN: 5/3/1997 in Knoxville, TN WEIGHT: 204 **RESIDES:** Blaine, TN THROWS: R

SIGNED BY: Alan Sandberg SCHOOL: Grainger High School (TN) HOW OBTAINED: Selected by Twins in 4th round of 2015 First-Year Player Draft.

2018: Played entire season with Class A Cedar Rapids, hit .244 in 99 games...2017: Began the season with Elizabethton...transferred to Single-A Cedar Rapids July 7 and finished the season with the Kernels...2016: Spent entire season with Rookie Level Elizabethton...on disabled list June 23-30 with a back strain...hit first career triple July 30 and followed with first two home runs of career August 1...went 2-for-5 with a triple in two Postseason games...2015: Spent entire season with the GCL Twins as the primary third baseman... PERSONAL: Ranked as the 72nd best prospect entering the draft by MLB.com and 111th by Baseball America...was a four-year multi-sport athlete in baseball and basketball for Grainger High School...hit .464 with 11 doubles, six triples, eight home runs and 50 RBI as a junior, and also stole

23 bases...on the mound, posted a 2.06 ERA with 106 strikeouts...was named a three-time All-District and All-State player, as well as Freshman of the Year in 2012... played travel ball with the Team Elite Roadrunners and was a 2014 Perfect Game Preseason Championship participant with Team Elite.

YEAR	TEAM	AVG	G	AB	R	H	2B	3B	HR	RBI	SH	SF	HB	BB	SO	SB	CS	OBP	OPS
2015	GCL Twins	.252	33	119	8	30	2	0	0	13	0	1	2	7	37	- 1	5	.302	.571
2016	Elizabethton	.204	31	98	16	20	5	1	2	8	0	0	2	11	38	2	1	.297	.634
2017	Elizabethton	.240	13	50	10	12	3	1	2	10	0	0	0	11	16	1	0	.377	.837
	Cedar Rapids	.224	47	161	12	36	7	1	2	13	0	2	0	15	57	0	2	.287	.604
2018	Cedar Rapids	.244	99	340	34	83	22	4	8	45	0	3	4	28	119	3	0	.307	.710
Minor	League Totals	.236	223	768	80	181	39	1	14	89	0	6	8	72	267	- 7	8	.306	.665

CABEZAS, ANDREW PITCHER

SCHOOL: University of Miami (FL)

HEIGHT: 5-10 BATS: R WEIGHT: 175

BORN: 12/5/1996 Hialeah Gardens, FL THROWS: R RESIDES: - -

SIGNED BY: Freddie Thon HOW OBTAINED: Selected by Twins in 18th round of 2018 First-Year Player Draft.

2018: Began professional career with Rookie Elizabethton... AMATEUR: Went 6-4 with a 3.96 ERA as a junior in 2018 at the University of Miami, held opponents to a .198 average, best among starters on the team...Named ACC Pitcher of the Week for week of April 21 after throwing complete-game shutout vs. Pittsburgh...in 2017.

finished with a 2.17 ERA, a bullpen-low...at Coral Gables High School, named first-team All-Dade County in 2015...PERSONAL: Majored in sports administration. YEAR TEAM FRA G GS CG SH SV IP H R FR SO BAA 2018 Elizabethton 1 - 32.74 11 0 46.0 30 16 14 5 14 44 5 8.6 .180

CACERES, JIM JOSE INFIELDER

HEIGHT: 5-11 BATS: S BORN: 10/13/2000 in Punto Fijo, VZ

WEIGHT: 165 THROWS: R RESIDES: Punto Fijo, VZ SIGNED BY: Jose Leon SCHOOL: -

HOW OBTAINED: Signed as an undrafted free agent, July 3, 2017.

2019: Earned his high school equivalency diploma on January 30 after a two-year course of study to become part of the first graduating class of the Twins' baseball academy in the Dominican Republic...2018: Played for the DSL Twins, in 55 games he hit .265 (49-for-185) with 38 runs, five doubles, seven triples, three home runs, 23 RBI, 27 walks and 15 stolen bases.

YEAR TEAM AVG G AB 2B 3B HR RBI SH SF SO SB CS OBP OPS 2018 DSL Twins 265 185 55 38 49 23 15 5 373 789

CAMARENA. DANIEL RICARDO PITCHER

HEIGHT: 6-0 BORN: 11/9/1992 in Bonita, CA BATS: I

WEIGHT: 210 THROWS: L RESIDES: - -SCHOOL: Cathedral Catholic HS (CA)

SIGNED BY: -HOW OBTAINED: Signed as a minor league free agent, January 18, 2019.

2018: Appeared in 25 games (24 starts), between Yankees and Giants organizations while pitching to a 5.30 ERA (125.2 IP, 74 ER) with 53 walks and 100 strikeouts. PERSONAL: Was selected in the 20th round of the 2011 Draft by New York-AL out of Cathedral Catholic High School, the same high school attended by current Twins nitcher Stenhen Gonsalves

YEAR	TEAM	W-L	ERA	G	GS	CG	SH	SV	IP	H	R	ER	HR	HB	BB	SO	WP	K/9	BAA
2012	GCL Yankees	0-0	1.02	5	3	0	0	0	17.2	8	2	2	1	0	0	15	0	7.6	.136
2013	Charleston	4-6	4.42	25	21	0	0	0	112.0	109	67	55	11	4	19	83	4	6.7	.251
2014	Trenton	2-6	5.07	10	10	0	0	0	55.0	61	32	31	8	0	14	43	0	7.0	.284
	Tampa	5-5	2.35	16	16	0	0	0	88.0	77	37	23	6	3	28	69	4	7.1	.230
2015		0.00			2011		D	ID NO	T PLAY- I	NJURE	D				000	000		(CILO	10001
2016	Scranton/Wilkes-Barre	0-1	6.00	2	0	0	0	0	6.0	9	5	4	1	0	2	4	0	6.0	.346
	Trenton	9-6	3.68	25	22	1	0	1	129.2	126	60	53	12	2	21	106	3	7.4	.252
	Tampa	1-0	1.50	2	0	0	0	0	6.0	2	1	1	1	0	1	4	0	6.0	.100
2017	Scranton/Wilkes-Barre	4-2	3.28	7	7	0	0	0	35.2	30	14	13	3	1	11	30	1	7.6	224
	Trenton	2-4	3.81	15	15	1	0	0	82.2	89	46	35	5	0	20	48	0	5.2	.276
2018	Sacramento	1-8	5.65	16	15	0	0	0	79.2	97	53	50	9	0	32	64	3	7.2	.299
	Scranton/Wilkes-Barre	2-3	5.08	8	8	0	0	0	39.0	44	23	22	3	2	20	34	1	7.8	.288
	Richmond	0-0	2.57	1	1	0	0	0	7.0	6	4	2	1	0	1	2	1	2.6	.231
Minor	League Totals 3	0-41	3.98	132	118	2	0	- 1	658.1	658	344	291	61	12	169	502	17	6.9	.258

CARRIER, SHANE ANDREW OUTFIELDER

HEIGHT: 6-2 BATS: R BORN: 6/3/1996 in Orange, CA WEIGHT: 220 THROWS: R RESIDES: Anaheim CA

SIGNED BY: John Leavitt SCHOOL: Fullerton College (CA)

HOW OBTAINED: Selected by Twins in 8th round of 2016 First-Year Player Draft.

2018: Began the season with Single-A Cedar Rapids, hit .231 (30-for-130) with five doubles, five home runs, 22 RBI and 10 walks in 37 games...four RBI game on May 23 with a home run, tying a career-high...2017: Started the season with Single-A Cedar Rapids...hit .215 (23-for-107) in 30 first-half games...transferred to Rookie Elizabethton May 24...played in 32 games for the E-Twins batting .348 (48-for-138)...transferred back to Cedar Rapids August 5 and finished the season hitting .266 (25-for-94) with six doubles, six home runs and 13 RBI in 25 games...2016; Began professional career with Rookie Elizabethton...was second among all E-Twins in hits and doubles...PERSONAL: Attended Fullerton College and led the Orange Empire Conference in hits (72), home runs (12) and RBI (59) and was third with a .387 batting average...hit 17 doubles, two triples and scored 44 runs in 42 games in 2016...was selected First-Team All-State and named to the Academic All-American Team...named Fullerton College Athlete of the Year in 2016 and also earned the Fullerton College Academic Athlete award.

YEAR	TEAM	AVG	G	AB	R	H	2B	3B	HR	RBI	SH	SF	HB	BB	SO	SB	CS	OBP	OPS
2016	Elizabethton	.275	55	207	21	57	14	2	6	29	0	3	2	7	42	3	1	.301	.750
2017	Elizabethton	.348	32	138	19	48	10	0	- 5	32	0	1	2	1	30	3	2	.359	.888
	Cedar Rapids	.239	55	201	16	48	12	0	7	23	0	0	3	7	55	0	1	.275	.678
2018	GCL Twins	.387	9	31	6	12	3	0	1	7	0	0	2	2	6	1	1	.457	1.038
	Cedar Rapids	.231	37	130	12	30	5	1	5	22	0	3	1.1	10	36	2	0	.285	.685
	Ft. Myers	.138	27	94	9	13	0	0	4	13	0	2	1	5	33	2	2	.186	.452
Minor	League Totals	.260	215	801	83	208	44	3	28	126	0	9	-11	32	202	11	7	.294	.721

CARRILLO, BRAHIAP ADRIAN OUTFIELDER

HEIGHT: 6-0 RATS. I BORN: 4/26/1999 in Maracay, VZ WEIGHT: 170 THROWS: L RESIDES: Maracay, VZ SIGNED BY: Jose Leon SCHOOL: - -

HOW OBTAINED: Signed as an undrafted free agent, July 8, 2016.

2018: Began professional career with the DSL Twins...hit ..316 (35-for-79) through first 24 career games...2017: Missed entire season on the disabled list with a right shin fracture.

YEAR TEAM	AVG	G	AB	R	H	2B	3B	HR	RBI	SH	SF	НВ	BB	SO	SB	CS	OBP	OPS
2017				771	D	ID NOT	PLAY -	INJUR	ED			40.00		85				
2018 DSL Twins	.299	44	137	28	41	5	6	1	23	0	2	0	20	35	9	4	.384	.829
Minor League Totals	.299	44	137	28	41	5	6	1	23	0	2	0	20	35	9	4	.384	.829

CASANOVA, TREVOR CATCHER

HEIGHT: 6-0 BORN: 6/22/1996 Redondo Beach, CA BATS: R WFIGHT: 200 THROWS- R RESIDES: --

SIGNED BY: Seth Moir SCHOOL: Cal State Northridge (CA) HOW OBTAINED: Selected by Twins in 13th round of 2018 First-Year Player Draft.

2018: Began professional career with Rookie Elizabethton...went 3-for-4 with a double and two runs scored in his first career game...notched at least one hit in 16 of his first 19 games...AMATEUR: Named Johnny Bench Award finalist for top collegiate catcher in his junior year at Cal State Northridge...named to All-Big West Second Team...led Big West in doubles and finished second in hits (77) and batting average (.345)...at El Camino College in 2017, named Pacific Association Division National Player of the Year, ABCA Southern California Player of the Year, South Coast Conference South Division Player of the Year and ABCA/Rawlings All-America First Team...PERSONAL: Brother, Nick, drafted by Texas in 2004 First-Year Player Draft.

YEAR	TEAM	AVG	G	AB	R	Н	2B	3B	HR	RBI	SH	SF	НВ	BB	SO	SB	CS	OBP	OPS
2018	Elizabethton	.331	38	145	24	48	14	0	3	17	0	2	2	13	38	2	1	.389	.879
Minor	League Totals	.331	38	145	24	48	14	0	3	17	0	2	2	13	38	2	18	.389	.879

CASTRO. CRISTIAN FERNANDO

PITCHER

HEIGHT: 6-3 BATS: R BORN: 4/21/1998 in Mao, Valverde, DR WEIGHT: 210 THROWS: R RESIDES: Mao, Valverde, DR

SCHOOL: - -SIGNED BY: Eduardo Soriano

HOW OBTAINED: Signed as an undrafted free agent, January 13, 2016.

2018: Earned first win of the year on July 5 against DSL Cardinals Blue, allowed one run on three hits and two walks with four strikeouts over 6.0 innings, his longest career outing.

YEAR TEAM	W-L	ERA	G	GS	CG	SH	SV	IP	H	R	ER	HR	НВ	BB	SO	WP	K/9	BAA
2016 DSL Twins	0-0	9.82	11	0	0	0	0	11.0	19	18	12	0	2	9	7	2	5.7	.388
2017 DSL Twins	4-2	3.97	22	0	0	0	1	34.0	25	21	15	0	3	25	37	5	9.8	.214
2018 DSL Twins	3-6	4.73	17	9	0	0	0	53.1	46	41	28	4	7	30	60	7	10.1	.231
Minor League Totals	7-8	5.03	50	9	0	0	1	98.1	90	80	55	4	12	64	104	14	9.5	.247

CASTRO, WILFRI ANTONIO

CATCHER

HEIGHT: 5-11 BATS: R BORN: 3/21/2001 in Santo Domingo, DR

WEIGHT: 165 THROWS: R RESIDES: Villa Mella, DR

SIGNED BY: Fred Guerrero SCHOOL: -

HOW OBTAINED: Signed as an undrafted free agent, July 3, 2017.

2019: Earned his high school equivalency diploma on January 30 after a two-year course of study to become part of the first graduating class of the Twins' baseball academy in the Dominican Republic...2018: Played 22 games for the DSL Twins, hit .160 (12-for-75) with 11 runs, two doubles, two RBI, eight walks and

three stolen bases.

YEAR	TEAM	AVG	G	AB	R	Н	2B	3B	HR	RBI	SH	SF	HB	BB	SO	SB	CS	OBP	OPS
2018	DSL Twins	.160	22	75	11	12	2	0	0	2	2	0	5	8	16	3	2	.284	.471

CAUSADO, MOISES PITCHER HEIGHT: 6-1 BATS: R BORN: 1/7/2001 Cantaura, VZ THROWS: R WEIGHT: 170 RESIDES: -SIGNED BY-HOW OBTAINED: Signed as undrafted free agent, March 23, 2018.

YEAR TEAM ERA SH IP R ER SO W-L G GS CG BB BAA 2018 DSL Twins 0-0 0.00 5 0 0 0 1 5.2 3 0 0 0 0 3 4 0 6.4 .150 CELESTINO, GILBERTO OUTFIELDER

 HEIGHT: 6-0
 BATS: R
 BORN: 2/13/1999 Santo Domingo, DR

 WEIGHT: 170
 THROWS: L
 RESIDES: Santo Domingo, DR

ORIGINALLY SIGNED BY: Houston as an undrafted free agent, July 2, 2015.

HOW OBTAINED: Trade with Houston with RHP Jorge Alcala in exchange for RHP Ryan Pressly, July 27, 2018.

2018: Began the season with Single-A Tri-City...named New York Penn League Player of the Week for the week of July 2-8, hit .393 (11-for-28) with two doubles, three home runs and eight RBI...traded to Minnesota July 27 with RHP Jorge Alcala in exchange for RHP Ryan Pressly, assigned to Rookie Elizabethton...2017: Played for Rookie Greenville - Astros Organization...2016: Began professional career with DSL Astros.

YEAR	TEAM	AVG	G	AB	R	Н	2B	3B	HR	RBI	SH	SF	HB	BB	SO	SB	CS	OBP	OPS
2016	DSL Astros Orange	.279	38	136	22	38	9	3	2	17	0	3	1	25	23	9	2	.388	.822
	GCL Astros	.200	18	55	7	11	3	1	0	2	0	1	1	8	16	6	1	.308	.599
2017	Greeneville	.268	59	235	38	63	10	2	4	24	1	2	1	22	59	10	2	.331	.709
2018	Elizabethton	.266	27	109	13	29	4	1	1	13	0	1	1	6	16	8	2	.308	.656
	Tri-City	.323	34	127	18	41	8	0	4	21	0	1	4	10	25	14	0	.387	.868
	Corpus Christi	.000	3	8	0	0	0	0	0	0	1	0	0	0	5	. 0	0	.000	.000
Minor	League Totals	.272	179	670	98	182	34	7	- 11	77	2	8	8	71	144	47	7	.345	.737

CESAR, RANDY INFIELDER

SEE PAGE 52

CHA, ERIK PITCHER

HEIGHT: 6-2 BATS: L BORN: 6/19/1997 Chino Hills, CA
WEIGHT: 190 THROWS: I RESIDES: --

WEIGHT: 190 THROWS: L
SIGNED BY: John Leavitt SCHOOL: Cal State Fullerton (CA)

HOW OBTAINED: Selected by Twins in 17th round of 2018 First-Year Player Draft.

2018: Began professional career with the GCL Twins and Rookie Elizabethton...did not allow an earned run in first six appearances (9.1 IP)...PERSONAL: Majored in business at Cal State Fullerton.

YEAR	TEAM	W-L	ERA	G	GS	CG	SH	SV	IP	Н	R	ER	HR	HB	BB	SO	WP	K/9	BAA
2018	GCL Twins	2-0	1.59	13	0	0	0	2	22.2	21	12	4	1	0	4	21	5	8.3	.247
	Elizabethton	0-0	0.00	2	0	0	0	1	3.2	2	1	0	0	0	3	8	2	19.6	.143
Minor	League Totals	2-0	1.37	15	0	0	0	3	26.1	23	13	4	. 1	0	7	29	7	9.9	.232

HEIGH	T: 6-3		В	ATS: R					BI	ORN: 10	0/8/199	6 in Sn	ellville,	GA					
WEIGH	IT: 175		TI	HROWS	R :				RI	ESIDES									
SIGNE	D BY: Jemel Spearma	n	S	CHOOL:	North I	Forsyth	, Cumr	ning (C	A)										
HOW 0	BTAINED: Trade with	Dakland i	n exchan	ge for F	RHP Fer	nando	Rodney	, Augu	st 9, 201	8.									
YEAR	TEAM	W-L	ERA	G	GS	CG	SH	SV	IP	H	R	ER	HR	HB	BB	SO	WP	K/9	BAA
2015	AZL Athletics	0-1	2.66	11	11	0	0	0	20.1	15	9	6	0	1	17	18	3	8	.205
2016	Vermont	5-4	4.70	15	13	0	0	0	67.0	55	41	35	8	6	37	62	8	8.3	.217
2017	Beloit	2-2	4.34	10	5	0	0	0	29.0	15	14	14	1	5	29	47	8	14.6	.155
2018	Beloit	0-0	0.00	2	1	0	0	0	5.0	3	1	0	0	0	8	10	3	18	.150

0 121.1 88 65

55

9 12 91 137

CLAY, SAMUEL THOMAS HUNTER [SAM]

junior seasons as the team's quarterback.

CHAI MERS, DAKOTA REID

Minor League Totals

PITCHER

22

PITCHER

0 0

HOW OBTAINED: Selected by Twins in 4th round of 2014 First-Year Player Draft.

7-7 4.08 38 30

going 6-2, 1.29 ERA with 102 strikeouts in 65.0 innings...was named ESPNU's 2012 All-State baseball team...won state football titles his freshman, sophomore and

2018: Played entire season with Double A Chattanooga, went 2-6 with a 5.88 ERA in 34 games (1 start) with 34 ER and 65 strikeouts.... 2017: Began the season

CLAY, continued... YEAR TEAM W-L **ERA** GS CG SH SV IP H R ER HR HB BB SO WP K/9 BAA 5.59 44 2014 Elizabethton 2-1 19 0 29 0 35 20 18 0 4 10 13.7 285 2015 Elizabethton 1-3 3.00 10 7 0 0 0 39.0 36 13 1 3 12 44 3 10.2 245 0-3 4.32 0 33.1 19 2 2 29 7.8 .293 36 16 26 6 Cedar Rapids 3 2016 Cedar Rapids 5-4 3.39 14 14 0 74.1 65 32 28 0 5 38 83 7 .240 1-3 10 10 0 0 41.0 51 34 2 3 29 32 6 Ft. Myers 6.80 31 70 315 2017 Chattanooga 1-0 15.43 3 0 0 0 0 2.1 2 4 Δ 0 0 13 4 2 15.4 .250 0 0 9 65.0 42 0 2 Ft. Myers 8-0 138 40 11 10 8 32 63 87 190 Chattanooga 2-6 5 88 34 0 0 52 0 54 43 34 3 8 106 266 2018 1 1 1 36 61 **Minor League Totals** 20-20 4.13 142 35 1 0 10 336.0 321 180 154 6 28 203 360 36 9.6 .255

COLINA, EDWAR PITCHER

 HEIGHT: 5-11
 BATS: R
 BORN: 5/3/1997 in Caracas, VZ

 WEIGHT: 182
 THROWS: R
 RESIDES: Guarenas, VZ

 SIGNED BY: Jose Leon
 SCHOOL: -

HOW OBTAINED: Signed as an undrafted free agent, September 29, 2015.

2018: Named Twins Minor League Pitcher of the Week for the week of August 5-11, did not allow an earned run in 8.0 innings vs. Beloit in his one start that week, did not allow a walk and struck out eight batters...2.48 ERA (98.0 IP, 27 ER) in Cedar Rapids was second best among starters...2017: Spent entire season with Rookie Elizabethton in the starting rotation...finished the season with the fourth best ERA (3.34) and WHIP (1.30) in the Appalachian League, lowest opponent batting average (.219), and fourth fewest walks (29)...named an Appy League Postseason All-Star...earned the win September 6 in Game 3 of the Appy League semifinals to send the E-Twins to the championship with 6.2 shutout innings allowing three hits and three walks with three strikeouts.

YEAR	TEAM	W-L	ERA	G	GS	CG	SH	SV	IP	Н	R	ER	HR	НВ	BB	SO	WP	K/9	BAA
2016	DSL Twins	1-3	2.30	14	13	0	0	0	58.2	43	21	15	1	3	26	52	8	8.0	.200
2017	Elizabethton	3-5	3.34	12	11	0	0	0	59.1	48	26	- 22	6	5	29	56	6	8.5	.219
2018	Cedar Rapids	7-4	2.48	19	18	0	0	0	98.0	71	31	27	4	2	50	95	11	8.7	.200
	Ft. Myers	0-1	3.97	2	2	0	0	0	11.1	13	5	5	1	0	3	11	1	8.7	.289
Minor	League Totals	11-13	2.73	47	44	0	0	0	227.1	175	83	69	12	10	108	214	26	8.5	.210

COLLINS, TIMOTHY MICHAEL [TIM]

PITCHER

SEE PAGES 53-54

COMER, KEVIN JAMES PITCHER

HEIGHT: 6-3 BATS: R BORN: 8/1/1992 in Shamong, NJ

WEIGHT: 205 THROWS: R RESIDES: -SIGNED BY: -- SCHOOL: Seneca High School (NJ)

HOW OBTAINED: Signed as a minor league free agent, January 28, 2019.

Originally selected by Toronto in the compensation A (57th overall) round of the 2011 Draft out of Seneca High School (NJ)...he was acquired as the player-to-be-named in a deal that sent Francisco Cordero, Ben Francisco, Joe Musgrove, Carlos Perez, David Rollins, and Asher Wojciechowski from Toronto to Houston in exchange for David Carpenter, J.A. Happ and Brandon Lyon on July 20, 2012...2018: Played in 48 games for the Toledo Mud Hens Triple-A affiliate for the Detroit Tigers...went 3-1 with an 3.86 ERA (56.0 IP, 24 ER) with 20 walks and 57 strikeouts.

YEAR	TEAM	W-L	ERA	G	GS	CG	SH	SV	IP	Н	R	ER	HR	НВ	BB	SO	WP	K/9	BAA
2012	Bluefield	3-3	3.95	10	7	. 0	0	0	43.1	43	25	19	4	3	8	29	3	6.0	.249
	Greeneville	0-1	9.00	2	1	0	0	0	6.0	10	6	6	2	1	2	5	0	7.5	.370
2013	Tri-City	2-5	4.93	15	7	0	0	1	45.2	50	28	25	2	1	18	44	4	8.7	.273
2014	Quad Cities	2-5	4.24	21	11	0	0	3	76.1	80	41	36	4	7	26	64	5	7.5	.269
2015	Lancaster	2-4	4.45	19	7	0	0	1	62.2	58	36	31	4	1	25	54	2	7.8	.251
100 10	Quad Cities	5-1	4.47	11	7	0	0	1	44.1	47	28	22	2	5	13	39	4	7.9	.269
2016	Corpus Christi	0-0	3.68	8	0	0	0	1	14.2	17	6	6	2	1	6	18	1	11.0	.274
	Lancaster	2-2	4.30	21	0	0	0	3	29.1	31	16	14	4	3	11	37	3	11.4	.270
2017	Fresno	5-4	3.68	43	0	0	0	5	63.2	70	32	26	5	1	28	74	7	10.5	.278
	Corpus Christi	0-0	0.00	2	0	0	0	1	3.0	1	0	0	0	0	0	5	0	15.0	.100
2018	Toledo	3-1	3.86	48	1	0	0	4	56.0	56	24	24	5	3	20	57	1	9.2	.260
Minor	League Totals	24-26	4.23	200	41	0	0	20	445.0	463	242	209	34	26	157	426	32	8.6	.266

CONTRERAS, MARK A.

OUTFIELDER

 HEIGHT: 6-0
 BATS: L
 BORN: 1/24/1995 in Moreno Valley, CA

 WEIGHT: 185
 THROWS: R
 RESIDES: Moreno Valley, CA

SIGNED BY: John Leavitt SCHOOL: University of California - Riverside (CA)

HOW OBTAINED: Selected by Twins in 9th round of 2017 First-Year Player Draft.

2018: Had a 10-game hitting streak from May 19-June 2, hit .297 (11-for-37) over the streak...2017: Began professional career with Rookie Elizabethton...AMATEUR CAREER: Finished second in the Big West with a .366 batting average, third with a .427 on base percentage, fifth with a .558 slugging percentage, and first in triples his senior season in 2017...average was the highest for a member of the Highlanders since the NCAA changed the composition of the bats...also tied the NCAA record for most triples in a single game, legging out three in UC Riverside's road win at San Diego State on April 25...PERSONAL: A four-year letter winner at Canyon Springs High School in Moreno Valley, CA...won the Inland Empire Championship all four years and received the Defensive Player MVP award in 2010...in 2011 and 2012 was named All-League First-Team as a third baseman and a First-Team All-League as a shortstop in 2013.

CONTRERAS, continued... YEAR TEAM AVG G ΔR H 2R 3R HR RBI SH HR RR Sn SB **NRP NPS** Elizabethton 171 47 9 2 4 2 4 5 .319 .740 2017 275 43 24 8 52 1 0 0 2 7 0 1.041 2018 440 7 25 1 3 n 5 1 0 481 Cedar Rapids q 9 9 Ft. Myers 212 97 335 60 71 15 1 39 2 35 92 12 302 .663 **Minor League Totals** .243 129 13 .315 .705 147 531 91 13 3 151 18 10

COSGROVE, ANDREW CATCHER

HEIGHT: 6-2 BORN: 7/31/1996 in Kirkland, WA BATS: R WEIGHT: 200 THROWS: R RESIDES: Kirkland, WA

SIGNED BY: Sean Moir SCHOOL: North Carolina State University (NC)

HOW OBTAINED: Selected by Twins in 17th round of 2017 First-Year Player Draft.

2018: Played 19 games with Elizabethon, hit .262 with 11 runs, 3 doubles, one home run and 10 walks... 2017: Began professional career with Rookie Elizabethton... AMATEUR CAREER: Attended NC State and hit .284 (40-for-141) with 11 doubles, four home runs and 18 RBI in 41 games...batted .287 with seven doubles, two home runs and 12 RBIs in 31 games as a JUCO sophomore in 2016...PERSONAL: Earned Second-Team All-State and First-Team All-King County honors as a high school senior at Juanita High School in Kirkland, WA...helped lead the team to the county championship game as a senior in 2014.

YEAR	TEAM	AVG	G	AB	R	Н	2B	3B	HR	RBI	SH	SF	НВ	BB	SO	SB	CS	OBP	OPS
2017	Elizabethton	.221	21	77	9	17	2	0	1	8	- 0	0	5	6	20	0	0	.318	.604
2018	Elizabethton	.262	19	65	11	17	3	0	1	12	0	0	1	10	17	0	0	.368	.722
Minor	League Totals	.239	40	142	20	34	5	0	2	20	0	0	6	16	37	0	0	.341	.658

INFIELDER COSTELLO. RYAN CHRISTOPHER

HEIGHT: 6-2 BATS: L BORN: 6/13/1996 in Wethersfield, CT

WEIGHT: 200 THROWS. R RESIDES: Wethersfield CT HOW OBTAINED: Traded from Seattle to Minnesota with RHP Chase De Jong in exchange for LHP Zach Duke, July 30, 2018.

SCHOOL: Central Connecticut State University (CT) ORIGINALLY DRAFTED BY: Seattle in 31st round of 2017 First-Year Player Draft.

All-Northeast Conference First Team and led the league in home runs with nine in 2017...set school single-season record for doubles (22) in 2017.

2018: Traded from Seattle to Minnesota on July 30 with Chase De Jong in exchange for Zach Duke, was assigned to Single-A Ft. Myers...hit go-ahead three-run home run in FSL Championship game to lead Miracle to league title...spent most of the season with Single-A Clinton...was named a Midwest League Mid-Season All-Star, hit .283 (63-for-223) with 17 doubles, 12 home runs, 31 runs scored and 36 RBI...2017: Began professional career with AZL Mariners...AMATEUR CAREER: Named

YEAR	TEAM	AVG	G	AB	R	Н	2B	3B	HR	RBI	SH	SF	НВ	BB	SO	SB	CS	OBP	OPS
2017	AZL Mariners	.331	44	142	31	47	13	3	8	38	0	3	1	26	38	3	1	.430	1.064
2018	Clinton	.266	101	346	48	92	24	2	16	70	0	6	3	51	82	2	4	.360	.845
	Ft. Myers	.229	27	96	15	22	1	0	4	9	0	0	0	14	19	0	0	.327	.692
Minor	Jeanue Totale	276	172	59/	0.4	161	38	5	28	117	n	Q	1	01	120	5	5	372	97/

CRONIN, JOSEPH PATRICK (JOE) INFIELDER

HEIGHT: 5-10 BATS: R BORN: 5/15/1994 in Manchester, CT WEIGHT: 185 THROWS. R RESIDES: Scarborough, ME

SIGNED BY: John Wilson SCHOOL: Boston College (MA) HOW OBTAINED: Selected by Twins in 34th round of 2016 First-Year Player Draft.

2016: Began professional career with GCL Twins... PERSONAL: Attended Boston College for four years...named to the New England Intercollegiate Baseball Association (NEIBA) All-New England Second Team...started all 57 games for the Eagles, 24 at first base, 32 at third and one in leftfield...recorded a 267 batting average with a team-high .429 slugging percentage...led the Eagles with 36 RBIs, three triples, four home runs and 90 total bases...finished career at BC hitting .246 (180-for-731) with 52 doubles, six triples, nine home runs, 88 RBI and a school-record 114 walks...graduate of Scarborough (ME) High School where he was All-State as a senior... named to the 2012 Rawlings/Perfect Game Preseason Northeast Region All High School Senior Second Team...also played hockey.

YEAR	TEAM	AVG	G	AB	R	H	2B	3B	HR	RBI	SH	SF	HB	BB	SO	SB	CS	OBP	OPS
2016	GCL Twins	.198	24	81	6	16	1	0	1	7	- 1	1	5	9	17	7	3	.313	.560
2017	Cedar Rapids	.195	48	159	23	31	6	2	4	12	2	1	4	27	51	1	2	.325	.658
	Ft. Myers	.333	1	3	0	1	0	0	0	0	0	0	0	0	1	0	0	.333	.666
2018	Ft. Myers	.228	68	206	37	47	8	1	5	23	1	2	6	32	66	4	2	.346	.695
	Chattanooga	.115	9	26	3	3	0	0	0	0	0	0	2	4	11	0	0	.281	.397
Minor	League Totals	.206	150	475	69	98	15	3	10	42	4	4	17	72	146	12	7	.329	.643

CRU	Z, STEVEN ADALE	ERTO																PIT	CHER
HEIGH	T: 6-2		В	ATS: R	00000	9:00			В	ORN: 6/	15/199	99 in Ter	nares, E	IR .	2000	200		0.8	
WEIGH	IT : 185		I	HROWS	: R				RI	ESIDES	: Tenar	es, DR							
SIGNE	D BY: Fred Guerrero		S	CHOOL:															
HOW 0	DBTAINED: Signed as a	n undraf	ted free a	agent, N	March 2	0, 201	7.												
YEAR	TEAM	W-L	ERA	G	GS	CG	SH	SV	IP	H.	R	ER	HR	HB	BB	SO	WP	K/9	BAA
2017	DSL Twins	4-0	3.68	16	3	0	0	1	29.1	26	14	12	0	2	14	26	3	8.0	.241
2018	GCL Twins	1-3	3.12	13	2	0	0	2	26.0	14	12	9	0	5	24	33	- 11	11.4	.156

CUTURA, ANDRO THOMAS PITCHER

202

38 59 14 96

HEIGHT: 6-0 BATS- R BORN: 8/22/1993 in Slidell LA WEIGHT: 195 THROWS: R RESIDES: Pearl River, LA

SIGNED BY: Greg Runser SCHOOL: Southeastern Louisiana University (LA)

29 5 N n 3 55 1 40 26 21 N

HOW OBTAINED: Selected by Twins in 6th round of 2014 First-Year Player Draft.

3 42

5-3

Minor League Totals

2018: Spent entire season with Class A Advanced Ft. Myers, played in 20 games and started 17 going 4-6 with a 3.65 ERA 41 ER, 28 walks and 83 K... 2017: Missed entire season on the disabled list recovering from surgery on his right elbow...2016: Spent entire season with Single-A Cedar Rapids in the starting rotation until being placed on disabled list May 13 for the remainder of the season...2015: Spent the entire season with Rookie Elizabethton in the starting rotation, his first professional action after missing the entire 2014 season...did not allow more than two earned runs in any of his 11 starts...tossed at least 5.0 innings in nine of his 11 starts... led the E-Twins in ERA and WHIP and was second in innings pitched...2014: Missed the entire season due to injury...PERSONAL: Last name pronounced chu-TWORR-ah...went 10-2 with three complete games and one shutout while posting a 1.95 ERA (106.0 IP, 23 ER) and striking out 99 compared to walking 21 in 16 starts for Southeastern Louisiana University in 2014...in three seasons for the Lions he combined to go 17-7 with four complete games, one shutout, a 3.0 ERA (215.2 IP, 72 ER), 159 strikeouts and 54 walks in 40 appearances (35 starts)...was named First-Team All-Southland Conference in 2014...pitched for Wareham in the Cape Cod League in 2013, going 2-3, 3.91 ERA (43.2 IP, 19 ER) with 29 strikeouts and 10 walks in nine appearances (7 starts)...is a first generation American, parents are from Bosnia...was a First-Team All-District as a junior and senior at Pearl River (LA) High School...honorable mention All-State as a junior...earned two letters each in baseball and soccer at Pearl River...earned two letters in baseball at Pope John Paul HS in Slidell, LA... member of Mu Alpha Theta, National Honor Society and Beta Club.

YEAR	TEAM	W-L	ERA	G	GS	CG	SH	SV	IP	Н	R	ER	HR	НВ	BB	SO	WP	K/9	BAA
2014		50.00		000		W.E	D	ID NO	T PLAY -	INJURE	D	0080	0.0				3000	(1000)	nol (to)
2015	Elizabethton	3-2	1.34	11	11	0	0	0	60.2	46	19	9	2	4	15	49	2	7.3	.209
2016	Cedar Rapids	3-1	5.14	6	6	0	0	0	28.0	25	17	16	0	3	15	28	6	9.0	.231
2017							D	ID NO	T PLAY -	INJURE	D								10.33
2018	Ft. Myers	4-6	3.65	20	17	1	0	1	101.0	100	46	41	3	5	28	83	12	7.4	.260
Minor	League Totals	10-9	3.13	37	34	1	0	1	189.2	171	82	66	5	12	58	160	20	7.6	.240

DAVIS, COLTON RILEY PITCHER

 HEIGHT: 6-1
 BATS: R
 BORN: 1/5/1994 in Athens, GA

 WEIGHT: 190
 THROWS: R
 RESIDES: Commerce, GA

 SIGNED BY: Ricky Taylor
 SCHOOL: Western Carolina University (NC)

HOW OBTAINED: Selected by Twins in 25th round of 2016 First-Year Player Draft.

2018: Was on the 7-day DL with right triceps tendinitis from April 19-June 20...2017: Spent entire season with Single-A Cedar Rapids...finished third in the Midwest League in appearances and his. 208 opponent average in relief was third best in the league...2016: Began professional career with Rookie Elizabethton...transferred to Single-A Cedar Rapids September 1 and finished season with Kernels...PERSONAL: Played four seasons at Western Carolina University...finished his career with 90 appearances -- fifth in program history...posted a 12-8 all-time record with four saves...his 177 career strikeouts rank him 20th in the school's ledgers...finished his WCU career with a 10.89 K/9.0 IP....played for Vermont in the New England Baseball League in summer of 2015 and Forest City of the Coastal Plain League in summer 2013...graduate of Commerce (GA) High School where he finished his prep career by posting a 5-2 record on the mound with a 0.44 ERA, helping Commerce High to a 21-8 record and advancing to the second round of the Class A state playoffs in 2012...tallied 88 strikeouts as a senior at Commerce...additionally hit. 468 with four home runs and 36 RBL..named to the Athens Banner-Herald All-Area team...as a junior, named the Region 8-A Pitcher of the Year after leading the Tigers to the playoffs with a 6-3 record...recorded 98 strikeouts and a 2.19 ERA while batting. 420 with 30 RBL.

YEAR	TEAM	W-L	ERA	G	GS	CG	SH	SV	IP	Н	R	ER	HR	HB	BB	SO	WP	K/9	BAA
2016	Elizabethton	0-2	3.26	13	0	0	0	5	19.1	11	7	7	0	2	8	23	4	10.7	.169
	Cedar Rapids	0-0	0.00	2	0	0	0	0	2.0	0	0	0	0	0	2	3	0	13.5	.000
2017	Cedar Rapids	6-3	3.43	44	1	0	0	3	63.0	51	25	24	4	5	26	60	4	8.6	.222
2018	Ft. Myers	1-3	4.14	24	0	0	0	4	41.1	33	21	19	0	7	27	47	4	10.2	.214
Minor	League Totals	7-8	3.58	83	- 1	0	0	12	125.2	95	53	50	4	14	63	133	12	9.5	.209

DAVIS, JAYLIN MALIK

OUTFIELDER

HEIGHT: 6-1 BATS: R BORN: 7/1/1994 in Greensboro, NC WEIGHT: 195 THROWS: R RESIDES: McLeansville, NC STIGNED BY: Ricky Taylor SCHOOL: Appalachian State HOW OBTAINED: Selected by Twins in 24th round of 2015 First-Year Player Draft.

2018: Named Florida State League Mid-Season All-Star, hit .271 (54-for-199) with 15 XBH and 19 RBI in the first half...promoted to Double-A Chattanooga on June 21...olayed for Salt River Rafters in the Arizona Fall League, hit, 279 (17-for-61) with two doubles, eight RBI and seven runs scored in 15 games...2017; Split season between Single-A Ft. Myers and Single-A Cedar Rapids...began the season with the Kernels...hit eight home runs in 29 May games...transferred to Ft. Myers June 23... hit .310 (27-for-87) in 24 August games...2016: Began season with Rookie Elizabethton...in first professional game went 2-for-4 with a home run...hit seven home runs in first 10 games with the E-Twins...named Twins minor league Player of the Week July 2 after going 8-for-25 (.320) with five home runs and nine RBI in seven games...transferred to Single-A Cedar Rapids July 5...had seven-game hit-streak July 24-31 with 11 hits and three home runs...went 3-for-18 in five Postseason games...2015: Missed entire season due to right shoulder surgery suffered March 14 while playing with Appalachian State...PERSONAL: Played three seasons for Appalachian State...in 2013, became the third freshman All-American in Appalachian State history, earning Louisville Slugger freshman All-America recognition from Collegiate Baseball newspaper...named Southern Conference Freshman of the Year, becoming only the fourth Appalachian State player to earn the honor and the first in 20 years (since Kenny Osborne in 1993)...hit .257 with 12 doubles, four triples, four home runs, 36 RBI, 32 runs scored and 12 stolen bases...appeared in all 54 games as a true freshman and made 53 starts in centerfield...on the first pitch he faced in his collegiate career, hit a three-run home run off All-American Carlos Rodon (also hit three-run homer off Rodon 2/21/14)...ranked by Perfect Game Crosschecker as one of the top 500 recruits in the nation and by Impact Baseball as one of the top 35 players in the state of North Carolina...hit over .400 all three seasons of his prep career (.453 as a sophomore, .468 as a junior and .483 as a senior)...named All-State and conference Player of the Year as a senior...two-time All-Conference and All-Area honoree...teamed with Appalachian State teammate Caleb McCann to help lead Northeast Guilford to back-to-back league championships and final game of the 2011 North Carolina 3-A state championship series.. represented Region 5 in the North Carolina State Games...participated in the prestigious South Atlantic Border Battle...played for former Major Leaguer Scott Bankhead with the North Carolina Baseball Academy Golden Spikes.

YEAR	TEAM	AVG	G	AB	R	H	2B	3B	HR	RBI	SH	SF	НВ	BB	SO	SB	CS	OBP	OPS
2015				3 80	100		DI	D NOT	PLAY -	INJUR	ED		7.1	800			999		
2016	Elizabethton	.277	12	47	12	13	1	0	7	12	0	0	1	4	23	2	0	.346	1.091
	Cedar Rapids	.250	52	192	32	48	13	1	9	29	0	0	5	21	64	3	0	.339	.808
2017	Cedar Rapids	.267	66	251	36	67	13	3	12	41	0	2	3	16	77	9	2	.316	.802
	Ft. Myers	.237	59	215	26	51	8	2	3	25	0	2	4	12	70	1	1	.288	.623
2018	Ft. Myers	.271	57	199	23	54	10	0	5	19	1	1	3	23	57	3	2	.354	.751
	Chattanooga	.275	63	240	30	66	14	2	6	34	0	2	4	21	69	5	2	.341	.766
Minor	League Totals	.261	309	1144	159	299	59	8	42	160	1	7	20	97	360	23	7	.328	.765

DAVIS, MICHAEL INFIELDER

 HEIGHT: 6-0
 BATS: L
 BORN: 1/22/1996 in Bedford, TX

 WEIGHT: 200
 THROWS: R
 RESIDES: -

SIGNED BY: Trevor Brown SCHOOL: Texas Tech University (TX)

HOW OBTAINED: Selected by the Twins in the 24th round of 2018 First-Year Player Draft.

AVG AB R H 2B RBI SH BB CS OBP OPS YEAR TEAM G 3B SF SO SB 2018 Elizabethton .429 3 14 4 6 0 0 Δ 0 0 0 2 0 0 0 .500 1.143 42 9 9 Cedar Rapids 294 42 143 25 1 28 0 0 6 47 1 0 327 886 Minor League Totals 306 45 157 29 48 9 1 10 32 0 0 0 8 47 0 343 .910

DEAN, PATRICK MICHAEL [PAT]

PITCHER

 HEIGHT:
 6-1
 BATS:
 L
 BORN:
 5/29/1989 in Waterbury, CT

 WEIGHT:
 195
 THROWS:
 L
 RESIDES:
 Naugatuck, CT

SIGNED BY: John Wilson SCHOOL: Boston College (MA) HOW OBTAINED: Signed as a minor league free agent on January 31, 2019.

PERSONAL: Selected by the Minnesota Twins in the third round of the 2010 First-Year Player Draft out of Boston College...Was a three-time Naugatuck Valley All-League first-team and All-State first-team selection...2017-18: Has spent each of the last two years in the Korean Baseball Organization with Kia, going a combined 15-14 with a 5.04 ERA(305.1 IP, 171 ER) with 385 hits, 45 home runs, 66 walks, 244 strikeouts in 60 appearances (50 starts) for the Kia Tigers.

2016: Split the season between Triple-A Rochester and Minnesota, pitched in 35 games, going 6-13 with 42 walks and 99 strikeouts...2015: Spent entire season with Triple-A Rochester...named International League Pitcher of the Week April 19, going 1-0, 0.75 ERA (12.0 IP, 1 ER) with six walks and 15 strikeouts in two starts... recorded 10 strikeouts August 2 vs. Syracuse in a 9.0-inning complete game shutout, the second double-digit strikeout total of his career...named International League Pitcher of the Week again August 24, making one start, pitching a complete game shutout vs. Buffalo, allowing just six hits and no walks with six strikeouts... pitched 6.0-plus innings in 21 of 27 starts, 7.0-plus innings 12 times and 8.0-plus eight times...led the Red Wings in innings pitched (179.0) and wins (12), and tied for first in starts (27)...ranked second in entire Twins organization in innings pitched, trailing only Kyle Gibson (194.2). Led all of Triple-A in innings pitched, complete games (5) and shutouts (3), tied for third in wins, and tied for fourth in starts...added to Twins 40-man roster November 20...2014: Spent entire season at Double-A New Britain...pitched third career complete game July 5 at Portland...placed on 7-day disabled list August...17 with a left groin strain; reinstated August 24...led Rock Cats in innings pitched (144.0) and starts (26), and tied for second in wins (8)...set a career-high in strikeouts (83)...pitched for Gigantes del Cibao in the VZL, going 1-0, 3.60 ERA (25.0 IP, 10 ER) in six starts...2013: Began season with Double-A New Britain and made 22 starts including two complete games, one shutout...finished second among Rock Cats in wins (6) and innings pitched (125.0)...led Eastern League in lowest walks-per-9.0 innings pitched (1.22)...promoted to Triple-A Rochester August 5 and made six starts for the Red Wings...named International League Pitcher of the Week August 12, going 1-0, 1.23 ERA (14.2 IP, 2 ER) with three walks and 10 strikeouts in two starts...2012: Spent entire season with Single-A Ft. Myers...went 4-0, 1.34 ERA (33.2 IP, 5 ER) in six May starts...named Florida State League Midseason All-Star...led Miracle in wins (10), innings pitched (153.1), strikeouts (81) and starts (28)...2011: Split the season between Single-A Beloit, Single-A Ft. Myers and Double-A New Britain, combining to go 5-7, 5.75 ERA (108.0 IP, 60 ER) in 20 starts...named Midwest League Player of the Week June 6-12 and Twins minor league Player of the Week, going 1-0, 1.42 ERA (12.2 IP, 2 ER) with five hits allowed, two walks and 15 strikeouts in two starts...2010: Began his professional career with Rookie Elizabethton...ranked second on team in WHIP (0.74)...ranked 16th best prospect in Appalachian League and Twins 23rd best prospect by Baseball America entering 2011... AMATEUR CAREER: Played three seasons at Boston College from 2008-10, going 13-7, 4.55 ERA (196.0 IP, 99 ER) with 39 walks and 172 strikeouts...in 47 games (28 starts)...ranks ninth all-time in BC history in career strikeouts (172) and his 2009 total of 90 ranks third in a single-season.

YEAR	TEAM	W-L	ERA	G	GS	CG	SH	SV	IP	H	R	ER	HR	HB	BB	SO	WP	K/9	BAA
2010	Elizabethton	2-2	2.59	5	5	0	0	0	24.1	17	10	7	3	0	- 1	32	0	11.8	.198
	GCL Twins	0-0	0.00	4	0	0	0	0	5.0	3	0	0	0	0	0	5	0	9.0	.176
2011	New Britain	0-1	4.50	1	1	0	0	0	6.0	9	3	3	0	0	1	3	0	4.5	.346
	Ft. Myers	3-6	6.67	11	- 11	0	0	0	58.0	83	51	43	8	4	15	36	1	5.6	.332
	Beloit	2-0	2.86	8	8	0	0	0	44.0	40	15	14	4	1	9	37	4	7.6	.242
2012	Ft. Myers	10-8	3.99	28	28	0	0	0	153.1	177	74	68	11	5	33	81	0	4.8	.289
2013	Rochester	3-2	2.03	6	6	0	0	0	40.0	38	14	9	0	1	5	22	0	5.0	.253
	New Britain	6-11	4.68	22	22	2	1	0	125.0	151	72	65	12	2	17	61	2	4.4	.295
2014	New Britain	8-9	4.81	26	26	1	0	0	144.0	192	91	77	20	8	31	83	3	5.2	.320
2015	Rochester	12-11	2.82	27	27	5	3	0	179.0	170	60	56	10	3	36	98	2	4.9	.254
2016	MINNESOTA	1-6	6.28	19	9	0	0	0	67.1	88	47	47	13	0	23	50	1	6.7	.321
	Rochester	5-7	5.56	16	16	1	0	0	87.1	113	58	54	10	2	19	49	2	5.0	.309
Minor	League Totals	51-57	4.12	154	150	9	4	0	866.0	993	448	396	78	26	167	507	15	5.3	.288
Major	League Totals	1-6	6.28	19	9	0	0	0	67.1	88	47	47	13	0	23	50	1	5.7	.321

DE JESUS, MIGUEL ANGEL PITCHER

HEIGHT: 6-2 BATS: R BORN: 9/20/1995 in Santo Domingo Centro, DR WEIGHT: 195 THROWS: R RESIDES: Santo Domingo Norte, DR

SIGNED BY: Fred Guerrero
HOW OBTAINED: Signed as an undrafted free agent, July 2, 2014.

2016: Split season between Rookie Elizabethton and GCL Twins...tossed 16.1 scoreless innings in three starts July 14-26 with the GCL Twins...transferred to E-Town August 5...received a no-decision in only Postseason start September 3. giving up three runs on four hits in 5.0 innings...held opposing right-handers to a. 0.94 average.

YEAR	TEAM	W-L	ERA	G	GS	CG	SH	SV	IP	H	R	ER	HR	HB	BB	SO	WP	K/9	BAA
2015	DSL Twins	6-6	4.30	18	7	0	0	1	58.2	62	34	28	2	4	- 11	58	12	8.9	.265
2016	GCL Twins	3-1	2.06	7	7	0	0	0	35.0	23	8	8	2	1	11	34	2	8.7	.183
	Elizabethton	0-2	3.00	4	4	0	0	0	18.0	14	8	6	1	2	8	13	2	6.5	.222
2017					10000	D	ID NO	T PLAY	- INJURI	D (rig	ht elbo	w spra	in)	iez i					
2018						D	ID NO	T PLAY	- INJURI	D (rig	ht elbo	w spra	in)					DHOL	1
Minor	League Totals	9-9	3 39	29	18	0	0	3010	111.2	99	50	42	5	7	30	105	16	8.5	234

DE JONG, CHASE LOUIS PITCHER

SEE PAGES 61-62

DE LA CRUZ, LUCIANO PITCHER

 HEIGHT:
 5-11
 BATS:
 BORN: 2/4/1999 in Samana, DR

 WEIGHT:
 200
 THROWS:
 L
 RESIDES: Samana, DR

 SIGNED BY:
 EURY
 EURY
 EURY
 EURY

HOW OBTAINED: Signed as an undrafted free agent, February 10, 2017.

2018: Finished second in the DSL in wins...2017: Began professional career with Rookie DSL Twins...on disabled list June 24-July 24 with a right ankle sprain.

YEAR	TEAM	W-L	ERA	G	GS	CG	SH	SV	IP	H	R	ER	HR	НВ	BB	SO	WP	K/9	BAA
2017	DSL Twins	0-1	4.40	11	0	0	0	2	14.1	15	9	7	0	0	5	11	4	6.9	.259
2018	DSL Twins	7-0	3.93	20	4	0	0	2	55.0	53	29	24	4	1	21	56	4	9.2	.241
Minor	League Totals	7-1	4.02	31	4	0	0	4	69.1	68	38	31	4	- 1	26	67	8	8.7	.245

DE LA CRUZ, YEREMI CATCHER

HEIGHT: 5-11 BATS: R BORN: 7/15/1997 in Santo Domingo Este, DR
WEIGHT: 185 THROWS: R RESIDES: Santo Domingo Este, DR
SIGNED BY: Fred Guerrero SCHOOL: --

HOW OBTAINED: Signed as an undrafted free agent, September 15, 2015.

2018: Played in two games before landing on the 60-day disabled list with a left fifth digit fracture...2017: Spent entire season with DSL Twins...on disabled list June 3-July 6 with a left oblique strain.

YEAR	TEAM	AVG	G	AB	R	Н	2B	3B	HR	RBI	SH	SF	НВ	BB	SO	SB	CS	OBP	OPS
2016	DSL Twins	.244	38	135	19	33	6	1	3	21	0	3	2	9	25	1	1	.295	.665
2017	DSL Twins	.286	24	77	12	22	5	1	2	15	0	1	0	9	15	1	4	.356	.811
2018	GCL Twins	.750	2	8	3	6	3	0	1	9	0	0	0	0	0	0	0	.750	2.250
Minor	League Totals	.277	64	220	34	61	14	2	6	45	0	4	2	18	40	2	5	.332	.773

DE LA TORRE, RICARDO (RICKY)

INFIELDER

 HEIGHT: 6-2
 BATS: R
 BORN: 7/21/1999 in Juana Diaz, PR

 WEIGHT: 204
 THROWS: R
 RESIDES: Juana Diaz, PR

SIGNED BY: Freddie Thon SCHOOL: Puerto Rico Baseball Academy

HOW OBTAINED: Signed as an undrafted free agent, June 22, 2017.

PERSONAL: Rated by Baseball America as the 45th best prep prospect entering the draft... was named a 2017 Rawlings-Perfect Game First-Team All-American and to the Canada/Puerto Rico All Region First-Team... attended the Puerto Rico Baseball Academy in Guarabo, PR... committed to Auburn University before signing with the Twins.

YEAR	TEAM	AVG	G	AB	R	Н	2B	3B	HR	RBI	SH	SF	НВ	BB	SO	SB	CS	OBP	OPS
2017	GCL Twins	.268	42	153	25	41	3	1	3	12	0	0	1	16	39	5	6	.341	.701
2018	Elizabethton	.254	49	169	25	43	10	1	4	18	0	1	4	15	52	1	0	.328	.724
Minor	League Totals	.261	91	322	50	84	13	2	7	30	0	1	5	31	91	6	6	.334	.713

DE LA TRINIDAD. ERNIE OUTFIELDER

 HEIGHT: 5-9
 BATS: L
 BORN: 1/3/1996 in Phoenix, AZ

 WEIGHT: 165
 THROWS: I
 RESIDES: -

ORIGINALLY DRAFTED BY: Arizona in 19th round of 2017 First-Year Player Draft. SCHOOL: University of Nevada, Las Vegas (NV)

HOW OBTAINED: Trade with Arizona with OF Gabriel Maciel and RHP Jhoan Duran in exchange for IF Eduardo Escobar, July 27, 2018.

2018: Traded from Arizona to Minnesota with Jhoan Duran and Gabriel Maciel in exchange for Eduardo Escobar, was assigned to Single-A Ft. Myers...spent most of the season with Single-A Kane County...named a Midwest League Postseason All-Star...was named Midwest League Player of the Week for the week of June 25-July 1, hit. 435 (10-for-23) with three home runs, eight runs scored and seven RBI...2017: Began professional career with Rookie Missoula...AMATEUR: Transferred to UNLV after one year at Central Arizona College, named a NUCAA Division II All-American in 2016...named to All-Arizona Community College Athletic Conference First Team and earned all-region first team honors...at Mountain Pointe High School (AZ), won state titles in baseball and football.

YEAR	TEAM	AVG	G	AB	R	H	2B	3B	HR	RBI	SH	SF	HB	BB	SO	SB	CS	OBP	OPS
2017	Missoula	.297	50	192	39	57	10	8	5	25	1	1	7	21	36	4	4	.385	.895
2018	Kane County	.311	91	312	52	97	13	2	8	56	0	9	9	45	48	6	7	.403	.845
	Ft. Myers	.303	27	89	13	27	2	0	1	12	1	3	1	9	17	1	4	.363	.722
Minor	League Totals	.305	168	593	104	181	25	10	14	93	2	13	17	75	101	11	15	.391	.843

DIAZ, LEWIN JOSE INFIELDER

HEIGHT: 6-3

BATS: L

BORN: 11/19/1996 in Santiago de los Caballeros, DR

WEIGHT: 180

THROWS: L

RESIDES: Santiago de los Caballeros, DR

SIGNED BY: Fred Guerrero

SCHOOL: --

HOW OBTAINED: Signed as an undrafted free agent, July 2, 2013.

2018: Named Florida State League Mid-Season All-Star, hit .221 (46-for-208) with 10 doubles, three triples, four home runs and 27 RBI before the All-Star break... MLB.com's No. 16 ranked Twins prospect..2017: Named Midwest League Mid-Season All-Star, hit .271 (68-for-251) with 21 doubles, seven home runs and 38 RBI in the first half...named MWL Player of the Week for the week of May 7, hit .400 (10-for-25) with five doubles, two home runs, nine RBI and four runs scored...2016: Spent entire season with Single-A Cedar Rapids as the everyday first baseman...hit two home runs in same game for first time in his career May 2, driving in five... named Midwest League Player of the Week May 7...hit. 271 (68-for-251) with 21 doubles and seven home runs in the first-half earning a spot on the MWL Midseason All-Star team...finished the season with the most doubles, fourth most hits and sixth best average in the MWL...2016: Spent entire season with Rookie Elizabethton went 2-for-4 with a double and a primar on in his first game of the season...had 14-game hitting streak July 4-2...went 3-for-4 with a double and a grand slam July 22 vs. Johnson City...finished second in the Appy League in both slugging percentage (.575) and extra-base hits (26), and 10th in batting average (.310)...batted .500 (7-for-14) with two home runs and three doubles in three postseason games against Johnson City...named an Appalachian League Postseason All-Star...2015. Began season with the E-Twins...transferred to Rookie Elizabethton August 9 and finished the season with the E-Twins...rated as the 21st best prospect in the Twins system by *Baseball America* following the season....2014: Spent entire season with DSL Twins...bit five of the DSL Twins seven home runs on the season...

DIAZ. continued...

finished second on the club in doubles and OPS (.836)...finished the season strong, batting .500 (5-for-10) with two doubles, two home runs and five RBI in his final three games...named the 18th best prospect in the Twins system by Baseball America following the season...2013: Named the 21st best prospect in the Twins system by Baseball America entering 2014.

YEAR	TEAM	AVG	G	AB	R	H	2B	3B	HR	RBI	SH	SF	HB	BB	SO	SB	CS	OBP	OPS
2014	DSL Twins	.257	43	144	17	37	13	0	5	27	0	0	4	26	24	0	0	.385	.836
2015	GCL Twins	.261	33	111	12	29	7	1	1	15	0	0	2	14	24	2	0	.354	.723
	Elizabethton	.167	14	48	7	8	1	0	3	5	0	0	2	3	17	0	0	.245	.620
2016	Elizabethton	.310	46	174	26	54	15	2	9	37	0	1	0	12	35	0	0	.353	.928
2017	Cedar Rapids	.292	122	466	47	136	33	1	12	68	0	11	6	25	80	2	1	.329	.773
2018	Ft. Myers	.224	79	294	21	66	11	3	6	35	0	3	3	10	56	1	0	.255	.598
Minor	League Totals	.267	337	1237	130	330	80	7	36	187	0	15	17	90	236	5	1	.322	.752

DOBNAK, RANDY PITCHER

 HEIGHT:
 6-1
 BATS:
 R
 BORN:
 1/17/1995 in South Park, PA

 WEIGHT:
 210
 THROWS:
 R
 RESIDES:
 Pittsburgh, PA

SIGNED BY: Billy Milos SCHOOL: Alderson Broaddus University (PA) HOW OBTAINED: Signed as an undrafted free agent, July 28, 2017.

2018: Finished the year third in the MWL in ERA among qualifying pitchers, tied third in wins and 10th in innings pitched...2017: Began season with Rookie Elizabethton... made two relief appearances, both of at least 4.0 innings...made three starts, all quality, and transferred to Single-A Cedar Rapids August 30... AMATEUR CAREER. Spent six weeks playing for the Utica Unicorns of the United Shore Professional Baseball League prior to signing with Twins...in six games with the Unicorns, finished with a 3-0 record in 35.0 innings pitched while allowing just 22 hits, six walks, and had 29 strikeouts...had a 2.31 ERA and WHIP of just 0.80...in 2016 finished with a 7-3 overall record with five complete games...led the G-MAC in strikeouts with 89 and ranked 43rd in NCAA Division II in strikeouts...opponents hit just .246 against him and allowed only three home runs...prior to 2016 was named as a player to watch by Collegiate Baseball Newspaper...finished with two G-MAC pitcher of the week honors in 2016...was also named to the G-MAC First-Team All-Conference team as well as on the CCA All-Midwest region team...following season was named to the Rawlings All-Midwest Region team sponsored by the American Baseball Coaches Association...recorded one no-hitter against Bluefield State with one walk and finished fourth in the NCAA with eight complete games in 2015...during his freshman season, finished with a 6-1 record and two complete games finishing with a 2.02 ERA...gave up just one home run all season and finished with 9.47 strikeouts per game...PERSOMAL: Played high school baseball at South Park, outside of Pittsburgh...played third base and left field as well as pitching...was a four-time letterwinner and finished 2013 with Second-Team All-Conference honors.

YEAR	TEAM	W-L	ERA	G	GS	CG	SH	SV	IP	H	R	ER	HR	НВ	BB	SO	WP	K/9	BAA
2017	Elizabethton	2-0	2.39	5	3	0	0	1	26.1	19	- 7	7	3	1	6	22	0	7.5	.198
	Cedar Rapids	0-0	2.57	1	1	0	0	0	7.0	6	2	2	0	0	1	1	0	1.3	.240
2018	Cedar Rapids	10-5	3.14	24	20	1	0	0	129.0	138	51	45	6	4	25	84	3	5.9	.274
Minor	League Totals	12-5	2.99	30	24	1	0	- 1	162.1	163	60	54	9	5	32	107	3	5.9	.261

DUDA. LUCAS CHRISTOPHER

SFF PAGES 63-64

INFIELDER

DURAN, JHOAN MANUEL PITCHER

 HEIGHT: 6-5
 BATS: R
 BORN: 1/8/1998 in Esperanza, DR

 WEIGHT: 175
 THROWS: R
 RESIDES: -

ORIGINALLY SIGNED BY: Arizona as undrafted free agent, February 11, 2015. SCHOOL: --

HOW OBTAINED: Trade with Arizona with OF Ernie De La Trinidad and OF Gabriel Maciel in exchange for IF Eduardo Escobar, July 27, 2018

2019: Entered the season ranked the seventh best prospect in the Twins system by Baseball America...2018: Traded from Arizona to Minnesota with Ernie De La Trinidad and Gabriel Maciel in exchange for Eduardo Escobar, assigned to Single-A Cedar Rapids...spent most of the season with Single-A Kane County...In his first start with the Kernels on July 30, threw 7.0 scoreless and hittless innings while walking one and striking out eight...named Wins Minor League Pitcher of the Week for the week of July 29-August 5, went 1-0, 2.03 ERA (13.1 IP, 3 ER) with 17 strikeout in two starts...2017: Named Northwest League Pitcher of the Week of August 20, earned the win in his only start after shutting out Eugene on one hit and one walk with five strikeouts over 7.0 linnings...2015: Began professional career with DSD Limonodbacks.

YEAR	TEAM	W-L	ERA	G	GS	CG	SH	SV	IP	H	R	ER	HR	HB	BB	SO	WP	K/9	BAA
2015	DSL Diamondbacks	s 4-1	3.25	12	12	0	0	0	63.2	62	29	23	1	9	22	44	3	6.2	.263
2016	AZL Diamondbacks	1-2	5.85	4	4	0	0	0	20.0	24	13	13	1	3	5	13	0	5.9	.312
	Missoula	0-1	3.55	3	3	0	0	0	12.2	14	9	5	1	0	5	9	4	6.4	.250
2017	AZL Diamondbacks	0-2	7.15	3	3	0	0	0	11.1	19	13	9	0	4	0	13	1	10.3	.352
	Hillsboro	6-3	4.24	11	11	0	0	0	51.0	44	28	24	5	5	17	36	6	6.4	.228
2018	Kane County	5-4	4.73	15	15	0	0	0	64.2	69	41	34	6	3	28	71	4	9.9	.268
	Cedar Rapids	2-1	2.00	6	6	0	0	0	36.0	19	11	8	2	1	10	44	3	11.0	.154
Minor	League Totals	18-14	4.03	54	54	0	0	0	259.1	251	144	116	16	21	91	230	21	8.0	.252

EADES, RYAN NELSON PITCHER

SEE PAGE 67

ENCARNACION, YELTSIN INFIELDER

 HEIGHT:
 5/1
 BATS:
 BORN:
 6/28/1998 in Azua, DR

 WEIGHT:
 170
 THROWS:
 R
 RESIDES:
 Azua, DR

 SIGNED BY:
 Fred Guerrero
 SCHOOL:

HOW OBTAINED: Signed as an undrafted free agent, February 23, 2015.

ENCARNACION, continued... YEAR TEAM AVG ΔR R 2R RRI HR RR nz SR NRP NPS .286 42 147 42 0 15 2 2 22 3 6 .384 2015 DSI Twins 21 3 2 1 2016 **DSL Twins** .220 43 159 22 35 6 0 17 0 3 23 5 .330 600 2017 **DSL Twins** 318 47 29 48 9 8 2 3 0 1 22 20 6 5 .408 931 .307 27 2 1 0 0 7 12 4 0 744 2018 GCL Twins 88 .358 Elizabethton 291 24 79 15 23 6 0 0 11 0 0 6 17 2 4 .341 708 1 177 280 109 175 12 75 6 RN 93 .367 .742 **Minor League Totals** 624 26 3 8 20

ENGLISH, TANNER ALAN

OUTFIELDER

HEIGHT: 5-10 BATS: R BORN: 3/11/1993 in Pittsburgh, PA
WEIGHT: 171 THROWS: R RESIDES: Murrells Inlet, SC
SIGNED BY: Ricky Taylor SCHOOL: University of South Carolina (SC)

SIGNED BY: Ricky Taylor SCHOOL: University of South Carolina (3 HOW OBTAINED: Selected by Twins in 11th round of 2014 First-Year Player Draft.

2018: Played 97 games with Double-A Chattanooga with 42 runs, 17 doubles, six triples, four home runs and 28 RBI...2017: Began season with Double-A Chattanooga. transferred to Single-A Ft. Myers May 15 and finished the season with the Miracle...was third in the Florida State League with 29 stolen bases...2016: Began season with Single-A Ft. Myers...placed on disabled list April 22-August 5 with an eye injury...played three games for the GCL Twins on rehab assignment going 4-for-9 with a home run and three RBI...named Twins minor league Player of the Week August 20 after going 9-for-23 (.391) with two triples, three home runs and eight runs scored in six games...transferred to Triple-A Rochester September 1 and finished season with the Red Wings...rated as having the best outfield arm in Twins organization by Baseball America following the season... 2015: Spent the entire season with Single-A Cedar Rapids as the Kernels primary centerfielder... named the Midwest League Player of the Week August 10 after hitting .520 (13-for-25) with five doubles, a triple, four RBI, eight runs scored and two stolen bases in six games... missed time in late August after being placed on the disabled list with a thumb sprain...finished the season with 37 stolen bases, which led the Twins organization and was fourth in the Midwest League...the 37 steals were the most by a Twins minor leaguer since Byron Buxton had 55 in 2013...his .265 batting average was 10th best among Twins minor leaguers...2014: Spent first professional season with Rookie Elizabethton...played 26 games in centerfield...hit his first career home run in his first game, a solo shot, June 26...went 4-for-5 in that game...PERSONAL: Played for the University of South Carolina from 2012-14, batting .389 (182-for-629) with 26 doubles, eight triples, two home runs, 73 RBI and 42 stolen bases...named to the SEC All-Defensive Team in 2014, SEC All-Freshman Team in 2012 and SEC Academic Honor Roll in 2013 and 14...helped lead St. James High School to Class AAA state championship...was 2011 South Carolina AAA All-State and a SC/NC Select All-Star Game selection...rated No. 50 best high school prospect in the nation and No. 3 best high school prospect in state of South Carolina by Perfect Game USA, No. 3 best high school prospect in the state of South Carolina by Baseball America, No. 1 outfielder in state of South Carolina and No. 5 high school prospect in state of South Carolina by Diamond Prospects...hit. 412 his senior season with seven home runs and 23 RBI with 28 stolen bases...originally selected in the 13th round of the 2011 First-Year Player Draft by Tampa Bay.

		00000000	0000	5550IN	00000														
YEAR	TEAM	AVG	G	AB	R	Н	2B	3B	HR	RBI	SH	SF	HB	BB	SO	SB	CS	OBP	OPS
2014	Elizabethton	.316	32	114	20	36	5	2	3	16	2	0	7	18	27	5	1	.439	.913
2015	Cedar Rapids	.265	104	377	70	100	22	8	5	36	8	2	8	48	87	37	7	.359	.765
2016	GCL Twins	.333	3	9	1	3	0	0	1	3	0	0	0	2	5	0	0	.455	1.122
	Ft. Myers	.235	33	119	24	28	3	4	4	10	1	1	1	20	47	10	0	.348	.777
	Rochester	.294	5	17	1	5	1	0	0	0	1	0	0	1	5	2	0	.333	.686
2017	Chattanooga	.129	24	62	11	8	2	1	0	3	2	1	1	8	26	6	1	.236	.430
	Ft. Myers	.215	92	298	49	64	16	4	8	42	4	2	10	42	113	29	4	.330	.706
2018	Chattanooga	.221	97	299	42	66	17	6	4	28	5	3	3	21	97	13	8	.335	.634
Minor	League Totals	.239	390	1295	218	310	66	25	25	138	23	9	30	160	407	102	21	.335	.722

ENLOW, BLAYNE CHANLAR

PITCHER

PITCHER

HEIGHT: 6-3 BATS: R BORN: 3/21/1999 in St. Amant, LA WEIGHT: 170 THROWS: R RESIDES: St. Amant, LA

SIGNED BY: Greg Runser SCHOOL: St. Amant (LA) High School

HOW OBTAINED: Selected by Twins in 3rd round of 2017 First-Year Player Draft.

2019: Entered the season ranked the eighth best prospect in the Twins system by Baseball America...2018: Was on the 7-day DL twice, once from April 22-May 5 with a lower back strain and again from June 7-16 with a left ankle sprain...career best 6.0 shutbut innings with one hit and six strikeouts against Kane County on May 24...MLB.com's No. 8 ranked Twins prospect...2017: Began professional career with Rookie GCL Twins...ranked the ninth best prospect in the Twins system by Baseball America entering 2018...PERSONAL: Was rated as the 33rd best prospect in the Draft by Baseball America...was named a 2017 Rawlings-Perfect Game First-Team All-America and Southeast All-Region First-Team...a graduate of St. Amant High School in St. Amant, LA...pitched for the US National Team in 2016 and helped them to a gold medal in the Pan-American Games with a 13 scoreless inning streak...as a junior for St. Amant, compiled a 6-4 record with a 1.54 ERA and 93 in 63.2 innings.

YEAR	TEAM	W-L	ERA	G	GS	CG	SH	SV	IP	Н	R	ER	HR	HB	BB	SO	WP	K/9	BAA
2017	GCL Twins	3-0	1.33	6	1	0	0	0	20.1	10	4	3	1	2	4	19	0	8.4	.141
2018	Cedar Rapids	3-5	3.26	20	17	0	0	1	94.0	94	40	34	4	11	35	71	7	6.8	.263
Minor	League Totals	6-5	2.91	26	18	0	0	1	114.1	104	44	37	5	13	39	90	7	7.1	.242

ESCOBAR, ANTHONY DAIVID
HEIGHT: 5-11 BATS: R BORN: 8/25/2000 in Caracas, VZ

WEIGHT: 170 THROWS: R
SIGNED BY: Oswaldo Troconis SCHOOL: --

HOW OBTAINED: Signed as an undrafted free agent, July 3, 2017.

W-L **ERA** GS CG SH SV IP FR HR HR RR Sn WP K/9 BAA 10 0 57.1 29 .144 1.10 0

RESIDES: Caracas, VZ

FAUCHER, CALVIN PITCHER

HEIGHT: 6-1 BATS: R BORN: 9/22/1995 in Chula Vista, CA WEIGHT: 175 THROWS: R RESIDES: Chula Vista, CA

SIGNED BY: John Leavitt SCHOOL: University of California - Irvine (CA)

HOW OBTAINED: Selected by Twins in 10th round of 2017 First-Year Player Draft.

2018: Split the season between Ft. Myers (6 games) and Cedar Rapids (30 games)...2017: Began professional career with Rookie Elizabethton...on disabled list July 16-August 30 with right shoulder bursitis... AMATEUR CAREER: Finished two seasons at UC-Irvine posting a combined record of 6-6 with a 2.77 ERA (65.0 IP. 20 ER). 46 walks and 92 strikeouts in 51 appearances (2 starts)...converted 20 saves, including 12 in 2017, which were fourth all-time in Anteater history...won the Cape Cod League championship with Yarmouth-Dennis in 2016 after going 3-1 with seven saves and a 2.91 ERA (21.1 IP) in 20 relief appearance...attended Southwestern Community College in 2015 and posted a 0.93 ERA with 36 strikeouts in 29 innings... PERSONAL: Graduate of Hilltop High School in Chula Vista, CA where he helped the team to a league championship in 2013 and was named All-San Diego Mesa League Second-Team as a senior.

YEAR	TEAM	W-L	ERA	G	GS	CG	SH	SV	IP	H	R	ER	HR	НВ	BB	SO	WP	K/9	BAA
2017	Elizabethton	3-0	1.23	5	0	0	0	1	7.1	4	- 1	1	1	0	3	13	1	16.0	.148
2018	Cedar Rapids	4-4	3.35	30	0	0	0	3	53.2	49	25	20	5	0	33	- 55	7	9.2	.247
	Ft. Myers	0-0	7.30	6	0	0	0	0	12.1	19	10	10	0	0	3	7	3	5.1	.358
Minor	League Totals	7-4	3.80	41	0	0	0	4	73.1	72	36	31	6	0	39	75	11	9.2	.259

FEATHERSTONE, ZACHARY BRYAN [ZACH]

PITCHER

HEIGHT: 6-2 RATS. I BORN: 12/18/1995 in Cleveland, OH WEIGHT: 215 THROWS: L RESIDES: Tallahassee, FL

SCHOOL: Tallahassee CC (FL) SIGNED BY: Jack Powell

HOW OBTAINED: Selected by Twins in 12th round of 2016 First-Year Player Draft.

YEAR TEAM	AVG	G	AB	R	Н	2B	3B	HR	RBI	SH	SF	НВ	BB	SO	SB	CS	OBP	OPS
2016 GCL Twins	.212	34	99	9	21	5	1	- 0	6	1	1	3	9	42	1	1	.295	.577
Minor League Totals	.212	34	99	9	21	5	1	0	6	1	1	3	9	42	1	1	.295	.577
YEAR TEAM	W-L	ERA	G	GS	CG	SH	SV	IP	Н	R	ER	HR	НВ	BB	SO	WP	K/9	BAA
2017 GCL Twins	0-2	2.93	12	0	0	0	2	15.1	14	9	5	0	2	7	11	4	6.5	.233
2018 GCL Twins	0-0	9.00	3	1	0	0	0	3.0	4	3	3	0	0	4	3	1	9.0	.308
Minor League Totals	0-2	3.93	15	1	0	0	2	18.1	18	12	8	0	2	11	14	5	6.9	.247

FELIZ, JESUS RAMON INFIELDER

HEIGHT: 6-0 BATS: R BORN: 6/7/2000 in Monte Plata, DR WEIGHT: 185 THROWS: R RESIDES: Monte Plata. DR

SCHOOL: -SIGNED BY: Fred Guerrero HOW OBTAINED: Signed as an undrafted free agent, July 2, 2016.

2019: Earned his high school equivalency diploma on January 30 after a two-year course of study to become part of the first graduating class of the Twins'

shall academy in the Deminican Population 2018. Finished second on the team in clustering po

YEAR	TEAM	AVG	G	AB	R	Н	2B	3B	HR	RBI	SH	SF	HB	BB	SO	SB	CS	OBP	OPS
2017	DSL Twins	.248	42	141	19	35	8	5	1	18	1	0	8	6	43	6	5	.316	.713
2018	DSL Twins	.289	38	142	18	41	11	4	3	21	1	2	5	3	25	9	6	.322	.808
Minor	League Totals	269	80	283	37	76	19	9	4	39	2	2	13	9	68	15	11	319	761

FELIZ, RAFAEL PITCHER

HEIGHT: 6-0 BORN: 11/20/2000 in Barahona DR BATS- R

WEIGHT: 160 THROWS: R RESIDES: -

SIGNED BY: Fred Guerrero SCHOOL - -HOW OBTAINED: Signed as an undrafted free agent, February 23, 2018

W-L GS YEAR TEAM FRA G CG SH SV IP H HR RR Sn WP K/9 BAA FR 2018 DSL Twins 12 18.0 23 20 16 15 .295

FINKEL, JARED PITCHER

HEIGHT: 6-3 BORN: 4/27/1996 in Oradell, NJ BATS: R WEIGHT, 205

THROWS: R RESIDES: Oradell, NJ SCHOOL: Iona College (NY) SIGNED BY: John Wilson

HOW OBTAINED: Selected by Twins in 23rd round of 2017 First-Year Player Draft.

2018: Named Midwest League Mid-Season All-Star, was 3-3, 3.82 ERA (30.2 IP, 13 ER) with 12 walks and 20 strikeouts in 18 appearances in the first half of the season...2017: Began professional career with Rookie Elizabethton...finished with the fourth most games finished (14) in the Appalachian League...AMATEUR CAREER: MAAC Relief Pitcher of the Year and MAAC All-Championship Team with lona as a junior in 2017...set a new single-season program record with 11 saves...finished tied for the league-high in saves while notching seven saves in MAAC games, most in the conference...posted a team-best 1.41 ERA throughout 24 appearances...as a sophomore in 2016 was a MAAC All-Academic Team selection... PERSONAL: Member of the Varsity Baseball and Football team at Bergen Catholic...made All-League and honorable mention for Group 4 Non-Public A...finished 16-4 as a starting pitcher...played wide receiver for the football team.

YEAR	IEAM	W-L	ERA	li	65	Uli	2H	SV	IP.	. н	R.	ER	HK	HR	RR	20	WP	K/9	BAA
2017	Elizabethton	2-1	2.18	17	0	0	0	3	33.0	33	13	8	0	1	7	29	1	7.9	.256
2018	Cedar Rapids	5-3	3.39	33	0	0	0	3	63.2	65	32	24	3	7	22	43	10	6.1	.267
Minor	League Totals	7-4	2.98	50	0	0	0	6	96.2	98	45	32	3	8	29	72	. 11	6.7	.263

FUNDERBURK, KODY PITCHER

HEIGHT: 6-4 BORN: 11/27/1996 in Mesa, AZ BATS: I WEIGHT: 230 THROWS: L RESIDES: Mesa, AZ

SIGNED BY: Trevor Brown SCHOOL: Dallas Baptist University (TX)

HOW OBTAINED: Selected by Twins in 15th round of 2018 First-Year Player Draft.

W-L ERA G GS CG SH SV ER BB SO BAA 2-1 4.93 10 9 0 0 0 34.2 45 20 19 2 15 32 5 8.3 .324

GAMEZ, JUAN MANUEL PITCHER

HEIGHT: 5-11 BORN: 3/7/1994 in Tucson, AZ BATS- R WFIGHT- 220 THROWS- R RESIDES: Tucson, AZ

SIGNED BY: Mark Wilson SCHOOL: North Dakota State University (ND) HOW OBTAINED: Selected by Twins in 31st round of 2016 First-Year Player Draft.

2016: Began professional career with GCL Twins...started season as catcher and transferred to pitcher in August...PERSONAL: Played two seasons at North Dakota State University from 2015-16...started 82 games as catcher in two seasons...hit a team-high eight home runs in 2015 as a junior...attended Pima Community College in Tucson, AZ from 2013-14...graduate of Cienega High School in Vail, AZ...selected to the Senior All-Star game after hitting. 475 with five homers and 43 RBI in 32 games played as a senior...batted .406 with eight home runs and 38 RBI in 32 games as a junior...father, Francisco, spent time in Milwaukee's minor league system in 90's and the Mexican League with Monterrey.

YEAR TEAM	W-L	ERA	G	GS	CG	SH	SV	IP	Н	R	ER	HR	НВ	BB	SO	WP	K/9	BAA
2016 GCL Twins	0-0	2.45	3	0	0	0	0	3.2	2	1	1	0	0	3	2	1	4.9	.167
2017 Elizabethton	1-1	6.33	15	0	0	0	2	27.0	25	20	19	1	5	16	21	2	7.0	.253
2018 Elizabethton	1-1	6.00	14	0	0	0	0	24.0	30	21	16	1	2	18	27	3	10.1	.294
Minor League Totals	2-2	5.93	32	0	0	0	2	54.2	57	42	36	2	7	37	50	6	8.2	.268
YEAR TEAM	AVG	G	AB	R	H	2B	3B	HR	RBI	SH	SF	НВ	BB	SO	SB	CS	OBP	OPS
2016 GCL Twins	.150	7	20	2	3	0	0	0	1	1	0	1	2	3	1	0	.261	.411
Minor League Totals	.150	7	20	2	3	0	0	0	100	8610	0	1	2	3	1	0	.261	.411

GARCIA, PEDRO LUIS **PITCHER**

BORN: 7/21/1995 in Santo Domingo Este, DR HEIGHT: 6-2 BATS: R

WEIGHT: 240 THROWS: R RESIDES: San Cristobal, DR

SIGNED BY: Fred Guerrero SCHOOL: -

HOW OBTAINED: Signed as an undrafted free agent, October 11, 2015.

2018: Played entire season with Elizabethton, in 12 games went 4-3 with a 5.40 ERA and one save... 2017: Spent entire season with GCL Twins...his 2.59 ERA was third best among GCL pitchers...posted a 0.88 WHIP and .152 opponent average, both best in the GCL, and tied for GCL lead with six wins...2016: Spent first professional season with the DSL Twins...made 14 starts going 5-1, which were second most wins among DSL Twins...posted 1.01 WHIP, tied for team-lead...his .181 opponent average was fourth best in the DSL and 9.96 K/9.0 IP was third best in the DSL.

YEAR	TEAM	W-I	ERA	G	GS	CG	SH	SV	IP	Н	R	ER	HR	HB	BB	SO	WP	K/9	BAA
2016	DSL Twins	5-1	2.17	14	14	0	0	0	62.1	39	17	15	1	- 5	24	69	2	10.0	.181
2017	GCL Twins	6-2	2.59	10	3	0	0	0	48.2	26	15	14	1	8	17	41	7	7.6	.152
2018	Elizabethton	4-3	5.40	12	5	0	0	1	33.1	25	25	20	2	1	31	29	7	7.8	.207
Minor	League Totals	15-6	3.55	36	22	0	0	1	144.1	90	57	49	4	14	72	139	16	8.7	.178

GARCIA, YEREMI INGINIO **PITCHER** HEIGHT: 6-2 BATS: R BORN: 11/16/1999 in San Felipe, V7 WEIGHT: 185 THROWS: R RESIDES: Palmarejo, VZ SIGNED BY: Marlon Nava SCHOOL: -

HOW OBTAINED: Signed as an undrafted free agent, July 4, 2016

YEAR TEAM W-L **ERA** G GS CG SH SV IP H R ER HR HR BB SO WP K/9 BAA 2017 DSL Twins 3-2 5.13 18 0 0 0 2 26.1 24 26 15 1 4 19 14 7 4.8 245 2 33 15 0 0 0 27 0 28 9 7 0 0 24 7 8.0 .267 2018 DSL Twins 4-0 16 **Minor League Totals** 7-2 3.17 33 0 0 0 3 53.1 52 35 22 4 35 38 14 6.4 .256

GARRY JR., WILLIE JOE OUTFIELDER

HEIGHT: 6-1 BATS: L BORN: 5/29/2000 in Pascagoula, MS

WFIGHT: 170 THROWS- I RESIDES -

SIGNED BY: Derrick Dunbar SCHOOL: Pascagoula High School (MS) HOW OBTAINED: Selected by Twins in 9th round of 2018 First-Year Player Draft.

YEAR TEAM AVG G AB R H 2B 3B RBI SH SF HR RR Sn SB CS OPS 2018 GCL Twins .160 33 81 13 13 0 28 .266 .476

GERMAN, GIOVAHNIEY PITCHER

HEIGHT: 6-2 BATS: R BORN: 10/8/2000 in Lowell, MA THROWS: R RESIDES: Santo Domingo, DR WEIGHT: 165

SIGNED BY: Fred Guerrero SCHOOL -

HOW OBTAINED: Signed as an undrafted free agent, January 19, 2018.

IP H HR SO WP YEAR TEAM W-L **ERA** G GS CG SH SV R ER HB BB K/9 BAA 2018 DSL Twins 2-0 10.26 14 0 0 0 16.2 22 19 19 2 5 17 11 8 5.9 344

GERMAN, OSIRIS PITCHER

 HEIGHT: 6-1
 BATS: R
 BORN: 11/2/1998 in San Cristobal, DR

 WEIGHT: 170
 THROWS: R
 RESIDES: San Cristobal, DR

SIGNED BY: Fred Guerrero SCHOOL: - -

Minor League Totals

HOW OBTAINED: Signed as an undrafted free agent, July 2, 2016.

W-L **ERA** GS SH SV Н ER HB BB SO WP K/9 BAA 2017 **DSL Twins** 1-2 3.13 15 3 0 0 0 31.2 22 14 11 0 6 11 30 2 8.5 .204 0-1 3 2 0 0 9 3 0 2018 DSL Twins 2 53 0 10.2 5 5 16 1 13.5 225 **GCL Twins** 2-2 2.57 17 0 0 0 2 21.0 21 8 6 3 4 23 2 9.9 273

7

20

69 5 9.8 .231

GOMEZ, LUIS JOSE INFIELDER

 HEIGHT: 5-11
 BATS: L
 BORN: 10/22/2000 in Santiago, DR

 WEIGHT: 160
 THROWS: R
 RESIDES: Santiago de los Caballeros, DR

SIGNED BY: Manuel Luciano SCHOOL: - -

3-5 2.84

35 5 0 0 2 63 1 52 27 20 3

HOW OBTAINED: Signed as an undrafted free agent, November 17, 2017 **2018:** Finished second on the team in average and on-base percentage.

AB OPS AVG G 3R HR RRI SH SF HR RR Sn SB CS 2018 DSL Twins 326 138 34 45 3 0 2 31 15 6 453 .874

GOM	IEZ, MOISES ANT	ONIO																PIT	CHER
	70747 UO UO	an undraf	T S	ATS: R HROWS CHOOL: agent, A		2014.				ORN: 2/ Esides		in Vale cia, VZ	ncia, V	Z					(a) (b) (c) (c)
YEAR	TEAM	W-L	ERA	G	GS	CG	SH	SV	IP	H	R	ER	HR	HB	BB	SO	WP	K/9	BAA
2014	DSL Twins	1-2	2.03	9	5	0	0	0	26.2	26	11	6	1	1	10	30	2	10.1	.252
2015	GCL Twins	0-2	3.00	15	0	0	0	0	24.0	17	10	8	1	1	14	12	8	4.5	.210
2016	GCL Twins	4-0	1.19	14	1	0	0	0	37.2	34	7	5	0	3	12	27	4	6.5	.246
2017	Elizabethton	4-1	4.99	12	6	0	0	0	48.2	49	34	27	6	9	25	51	7	9.4	.261
2018	Elizabethton	2-0	3.48	9	0	0	0	0	20.2	17	16	8	4	0	10	26	4	11.3	.215
	Cedar Rapids	0-1	3.77	15	0	0	0	- 2	28.2	26	15	12	2	5	9	24	4	7.5	.271
Minor	League Totals	11-6	3.19	74	12	0	0	2	186.1	169	93	66	14	19	80	170	29	8.2	.246

GORE, JORDAN WALLACE INFIELDER

 HEIGHT: 6-0
 BATS: S
 BORN: 8/3/1994 in Conway, SC

 WEIGHT: 180
 THROWS: R
 RESIDES: Conway, SC

SIGNED BY: Seth Moir SCHOOL: Coastal Carolina University (SC)
HOW OBTAINED: Selected by Twins in 19th round of 2017 First-Year Player Draft.

2018: Career-best 23-game on-base streak from June 5-July 5, hit .338 (24-for-71) with two doubles, two home runs, 15 RBI and 14 walks...2017: Began season with Rookie Elizabethton...transferred to Single-A Cedar Rapids August 2...MMATEUR CAREER: Earned Dean's List recognition at Coastal Carolina three times (Fall 2015, Spring 2016 and Fall 2017)...named to the Big South Presidential Honor Roll for 2015-16 for posting at least a 3.0 GPA for the academic year...earned SEC Academic Honor Roll in 2015...had Tommy John surgery at the end of spring 2016 and sat out the season per NCAA transfer regulations after transfering from South Carolina... played two seasons, 2014-15 with South Carolina...PERSONAL: Graduate of Conway High School and was rated No. 7 best high school prospect in South Carolina by Diamond Prospects...rated No. 11 best high school prospect in South Carolina and No. 391 best high school prospect in the nation by Perfect Game USA...rated No. 13 best overall prospect in South Carolina for 2013 MLB Draft by Baseball America...rated No. 2 best shortstop in South Carolina by Perfect Game USA and Diamond Prospects...2013 South Carolina AAAA All-State 2013 SC/NC Select All-Star...2013 Diamond Prospects Gold Glove team...as a senior in 2013, hit .480 with 30 runs scored...as a junior in 2012, hit .488 with 14 RBI...played for Team South Carolina at 2012 South Atlantic Border Battle.

YEAR	TEAM	AVG	G	AB	R	Н	2B	3B	HR	RBI	SH	SF	HB	BB	SO	SB	CS	OBP	OPS
2017	Elizabethton	.389	18	72	14	28	- 5	0	1	16	1	0	1	6	21	1	0	.443	.943
	Cedar Rapids	.221	27	86	13	19	3	2	1	4	0	1	0	10	33	1	0	.299	.636
2018	Cedar Rapids	.307	63	199	31	61	6	1	2	22	4	1	2	27	44	5	3	.393	.770
	Chattanooga	.250	41	136	24	34	7	3	1	. 18	0	2	0	15	29	1	0	.320	.688
Minor	League Totals	288	149	493	82	142	21	6	5	60	5	4	3	58	127	8	3	364	749

 GRACE, REGI
 PITCHER

 HEIGHT: 6-1
 BATS: L
 BORN: 12/10/1999 in Madison, MS

 WEIGHT: 215
 THROWS: R
 RESIDES: Madison, MS

SIGNED BY: Derrick Dunbar SCHOOL: Madison Central High School (MS)
HOW OBTAINED: Selected by Twins in 10th round of 2018 First-Year Player Draft.

W-L CG IP H YEAR TEAM FRA GS SH FR HR HR RR Sn K/q BAA G 2018 GCL Twins 2-1 5.06 6 0 0 0 10.2 9 6 8 6.8 .310 GRATEROL, BRUSDAR JAVIER PITCHER

 HEIGHT: 6-1
 BATS: R
 BORN: 8/26/1998 in Calabozo, VZ

 WEIGHT: 180
 THROWS: R
 RESIDES: Calabozo, VZ

SIGNED BY: Jose Leon SCHOOL: - -

HOW OBTAINED: Signed as an undrafted free agent, August 29, 2014.

2019: Entered the season ranked the third best prospect in the Twins system by Baseball America...2018: Named Midwest League Mid-Season All-Star, was 2-2, 2.48 ERA (36.1 IP, 10 ER) with six walks and 42 strikeouts in seven starts before the All-Star break...was spent two stints on the 7-day disabled list from May 8-14 with back spasms and May 30-June 6 with a right hand contusion...MLB.com's No. 77 overall prospect. 2017: Ranked the fifth best prospect in the Twins system by Baseball America entering 2018...2015: Had surgery on right elbow June 20.

YEAR	TEAM	W-L	ERA	G	GS	CG	SH	SV	IP	Н	R	ER	HR	НВ	BB	SO	WP	K/9	BAA
2015	DSL Twins	0-1	2.45	4	4	0	0	0	11.0	12	4	3	0	2	1	17	- 1	13.9	.273
2016							D	ID NO	T PLAY -	INJURE	D								10110
2017	GCL Twins	2-0	1.40	5	2	0	0	0	19.1	10	3	3	1	2	4	21	2	9.8	.152
	Elizabethton	2-1	3.92	5	5	0	0	0	20.2	16	9	9	1	1	9	24	1	10.5	.213
2018	Cedar Rapids	3-2	2.18	8	8	0	0	0	41.1	30	12	10	3	4	9	51	4	11.1	.195
	Ft. Myers	5-2	3.12	11	11	0	0	0	60.2	59	22	21	0	5	19	56	4	8.2	.261
Minor	League Totals	12-6	2.71	33	30	0	0	0	153.0	127	50	46	5	14	42	169	12	9.9	.225

GRZELAKOWSKI, TAYLOR JOHN

CATCHER

 HEIGHT 5-11
 BATS: L
 BORN: 12/20/1993 in Fraser, MI

 WEIGHT: 245
 THROWS: R
 RESIDES: Fraser, MI

 SIGNED BY: Bill Millos
 SCHOOL: Madonna University

SIGNED BY: Bill Milos SCHOOL: Madonna Un HOW OBTAINED: Signed as an undrafted free agent, July 31, 2017.

2018: Named Florida State League Mid-Season All-Star, hit. 266 (37-for-139) with eight doubles, six home runs and 16 RBI before the All-Star break...2017: Signed by the Utica Unicorns of the United Shore Professional Baseball League...hit. 306 (33-for-108) with seven doubles, nine home runs and 23 RBI in 29 games...signed by the Twins as an undrafted free agent July 31...reported to Rookie GCL Twins and hit. 222 over 12 games...MARTER CRAEER: Graduate of Madonna University in Livonia, MI.....hit. 426 (75-for-176) with 12 home runs and 60 RBI in 49 games as a sensior in 2017...led the Crusaders in average (348), hits (62), doubles (19), runs batted in (44), slugging percentage (.506), walks (36), and on-base percentage (.462) in 2015...named First-Team All-WHAC..named All-WHAC Honorable Mention in 2014...PERSONAL: Graduate of Fraser High School (MI)... Macomb Area Conference (MAC) all-academic...lettered in baseball and football.named team most valuable player, all-district, all-league and All-MAC as a junior and senior (2011, '12)...hit. 484 with 17 doubles, two home runs and a triple as a senior...ranked at No. 76 in his class by Michigan Baseball Prospects.

YEAR	TEAM	AVG	G	AB	R	H	2B	3B	HR	RBI	SH	SF	HB	BB	SO	SB	CS	OBP	OPS
2017	GCL Twins	.222	12	36	3	8	2	0	1	7	1	1	0	3	7	1	0	.275	.636
2018	Ft. Myers	.298	95	332	46	99	23	3	8	40	1	2	2	37	98	1	2	.370	.828
Minor	League Totals	.291	107	368	49	107	25	3	9	47	2	3	2	40	105	2	2	.361	.809

GUEVARA, JOSE JULIAN PITCHER

 HEIGHT: 6-3
 BATS: R
 BORN: 10/2/1998 in Cumana, VZ

 WEIGHT: 180
 THROWS: R
 RESIDES: Maigualida, VZ

 SIGNED BY: Jose Leon
 SCHOOL: -

HOW OBTAINED: Signed as an undrafted free agent, July 3, 2017.

2019: Earned his high school equivalency diploma on January 30 after a two-year course of study to become part of the first graduating class of the Twins' baseball academy in the Dominican Republic...2018: Played 17 games for the DSL Twins, went 2-2 with an 2.48 ERA (29.0 IP, 8 ER) with 15 walks, 35 strikeouts and six saves

YEAR	TEAM		W-L	ERA	G	GS	CG	SH	SV	IP	H	R	ER	HR	HB	BB	SO	WP	K/9	BAA
2018	DSL Twins		2-2	2.48	17	0	0	0	6	29.0	29	14	8	1	2	15	35	2	10.9	.252
Minor	League Totals	8	2-2	2.48	17	0	0	0	6	29.0	29	14	8	1	2	15	35	2	10.9	.252

GUILMET, PRESTON BLAKE PITCHER

SEE PAGES 78-79

GUZMAN, YOLBY PITCHER

HEIGHT: 6-2 BATS: R BORN: 11/11/2000 in Mao, DR

WEIGHT: 175 THROWS: R RESIDES: Mao, DR

SIGNED BY: Manuel Luciano SCHOOL: --HOW OBTAINED: Signed as an undrafted free agent, July 3, 2017

2018: Played 20 games for the DSL Twins, went 1-0 with a 7.59 ERA (32.0 IP, 27 ER) with 26 walks, 35 strikeouts and six saves.

YEAR TEAM W-L **ERA** G GS CG SH SV IP Н R ER HR HB BB SO WP K/9 BAA 2018 DSL Twins 7.59 20 0 0 0 3 32.0 34 36 27 26 35 12 9.8 .256

PITCHER

HEIGHT: 5-11 BATS: R BORN: 6/28.1994 in Hyde Park, NY WEIGHT: 19 THROWS: R RESIDES: Floral Park, NY

SIGNED BY: John Wilson SCHOOL: St. John's University (NY)

HOW OBTAINED: Selected by Twins in 4th round (123rd overall) of 2016 First-Year Player Draft.

2018: Had three different stints on the 7-day disabled list with a left ankle sprain and right shoulder strain...2017: Began season with Single-A Cedar Rapids working solely in relief...allowed four runs in first two appearances (3.0 IP) and continued to toss 21.0 innings over 14 appearances without allowing an earned run (1 run)... transferred to Single-A Ft. Myers May 31 and finished season with the Miracle...named Florida State League Pitcher of the Week July 9 after going 2-0 with one save and one hit allowed while striking out seven in four appearances (6.0 IP)...pitched for Surprise in the Arizona Fall League going 0-1 with a 2.31 ERA (11.2 IP, 3 ER), seven walks and 10 strikeouts in 10 relief appearances...2016: Began professional career making 21 appearances out of the bullpen with Single-A Cedar Rapids... five saves were second among all Kernels... PERSONAL: Went 7-3, 1.17 ERA (53.2 IP, 7 ER) with eight saves, 19 walks and 71 strikeouts as a senior in 2016...earned Big East Pitcher of the Year, the first reliever to do so since 2005...as a junior went 4-1 with a 1.92 ERA while recording a school record 15 saves and held hitters to a .094 batting average in a Big East Conference leading 35 appearances...was also named First-Team CoSIDA Academic All-District...studied physics at St. John's... was originally drafted in the 15th round of the 2015 First-Year Player Draft by the Mets...attended Archbishop Molloy High School in Briarwood, NY where he was a four-year letter winner and also played basketball...also in chorus, band and science olympiad in high school.

YEAR	TEAM	W-L	ERA	G	GS	CG	SH	SV	IP	Н	R	ER	HR	НВ	BB	SO	WP	K/9	BAA
2016	Cedar Rapids	1-3	2.39	21	0	0	0	5	26.1	21	12	7	1	7	12	26	0	8.9	.223
2017	Cedar Rapids	3-1	1.50	16	0	0	0	6	24.0	11	5	4	0	4	3	28	1	10.5	.133
	Ft. Myers	4-0	1.93	27	0	0	0	7	37.1	19	10	8	0	7	19	43	1	10.4	.148
2018	Ft. Myers	2-4	6.20	16	0	0	0	3	24.2	26	18	17	0	11	16	21	2	7.7	.289
Minor	League Totals	10-8	2.88	80	0	0	0	21	112.1	77	45	36	1	29	50	118	4	9.5	.195

HAMILTON, CALEB BRODERICK CATCHER

HEIGHT: 6-0 BATS: R BORN: 2/5/1995 in Kirkland, WA WEIGHT: 185 THROWS: R RESIDES: Redmond, WA

SIGNED BY: Trevor Brown SCHOOL: Oregon State University HOW OBTAINED: Selected by Twins in 23rd round of 2016 First-Year Player Draft.

2016: Began professional career with Rookie Elizabethton...PERSONAL: Originally drafted by Washington in 38th round of 2013 First-Year Player Draft, but did not sign...played three seasons at Oregon State University...graduated from Woodinville (WA) High School where he lettered for three years...was Seattle Times All-Area as senior after hitting .486 with four home runs...was the quarterback of the football team.

YEAR TEAM	AVG	G	AB	R	Н	2B	3B	HR	RBI	SH	SF	HB	BB	SO	SB	CS	OBP	OPS
2016 Elizabethton	.207	45	140	25	29	7	2	2	15	1	0	3	28	44	2	1	.351	.680
2017 Cedar Rapids	.221	92	307	51	68	18	4	9	42	1	2	3	54	97	3	4	.342	.736
2018 Ft. Myers	.205	91	297	38	61	19	2	4	42	0	6	1	36	72	5	2	.288	.611
Minor League Totals	.212	228	744	114	158	44	8	15	99	2	8	7	118	213	10	7	.323	.676

HARPER, RYNE RICHARD PITCHER

SEE PAGE 80

HEL	MAN, MICHAEL J	AMES																INFIE	LDER
HEIGH	T: 6-1 IT: 190			BATS: R HROWS	: R					ORN: 5/ ESIDES		6 in Lir	coln, N	E					15
HOW C	D BY: Greg Runser BTAINED: Selected b		1th rou				Player [Oraft.		DDI	CII						00	000	ope
YEAR	TEAM	AVG	G	AB	K	н	2B	3B	HR	RBI	SH	SF	НВ	BB	SO	SB	CS	OBP	OPS
2018	Elizabethton	.375	12	40	8	15	0	1	2	7	0	1	2	3	4	6	1	.435	1.010
	Cedar Rapids	.355	27	107	20	38	6	1	2	15	0	2	3	6	14	4	5	.398	.884
Minor	League Totals	.361	39	147	28	53	6	2	4	22	0	3	5	9	18	10	6	.409	.919

HEREDIA, VICTOR E. INFIELDER

HEIGHT: 6-2 BATS: R BORN: 6/1/2000 in Acarigua, VZ WEIGHT: 230 THROWS- R RESIDES: Araure, VZ

SIGNED BY: lose I eon SCHOOL: -

HOW OBTAINED: Signed as an undrafted free agent, July 4, 2016.

2018: Named Mid-Season DSL All-Star...led team in average, slugging, RBI, hits and runs...second in DSL in RBI, sixth in slugging, seventh in the DSL in average and 10th in OPS

YEAR	TEAM	AVG	G	AB	R	Н	2B	3B	HR	RBI	SH	SF	НВ	BB	SO	SB	CS	OBP	OPS
2017	DSL Twins	.257	24	74	10	19	4	0	1	9	1	1	2	10	19	1	0	.356	.707
2018	DSL Twins	.330	60	233	47	77	16	4	8	56	0	8	5	14	40	1	4	.369	.906
Minor	League Totals	.313	84	307	57	96	20	4	9	65	1	9	7	24	59	2	4	.366	.858

HERRERA, EDGAR ADRIAN OUTFIELDER

HEIGHT: 6-0 BATS: I BORN: 4/19/1997 in Guarenas, V7 WFIGHT: 170 THROWS- I RESIDES: Guarenas V7

SCHOOL: -

HOW OBTAINED: Signed as an undrafted free agent, July 4, 2013.

SIGNED BY: Jose Leon

HERRERA, continued... YEAR TEAM AVG ΔR R 2R 3R HR RRI SF HR RR nz SR NRP NPS 2014 **DSL Twins** 259 43 139 17 36 0 15 3 23 23 5 5 .361 2 1 1 663 2015 **DSL Twins** 255 54 192 22 49 0 0 2 4 15 18 4 8 .319 616 8 2 2016 **DSL Twins** 317 51 186 32 59 3 0 14 0 0 2 15 14 2 374 783 5 0 2 0 7 2 2017 GCL Twins 6 0 143 325 2018 **GCL Twins** .220 17 50 2 0 0 5 0 4 10 0 .273 533 11 1 177 267 600 77 160 5 72 12 17 .333 .657 **Minor League Totals** 24 n 8 57

HOWELL. TANNER PITCHER HEIGHT: 6-5 BATS: R BORN: 3/29/1995 in Henderson, NV WEIGHT: 210 THROWS: R RESIDES: - -SIGNED BY: Andrews Ayers SCHOOL: Dixie State College of Utah (UT) HOW OBTAINED: Selected by Twins in 35th round of 2018 First-Year Player Draft. YEAR TEAM W-L **ERA** G GS CG SH SV Н ER HR HB BB SO WP BAA 2018 **GCL Twins** 0-0 0.75 0 3 12.0 8 1 1 0 0 2 14 1 10.5 .190 Elizabethton 1-2 6.20 10 0 0 0 1 20.1 16 14 3 2 8 18 3 8.0 .291 1-2 0 32.1 31 2 2 8.9 .256 Minor League Totals 4 18 17 n n 4 17 15 3 10 32

JAVIER, WANDER JIMENEZ

INFIELDER

 HEIGHT: 6-1
 BATS: R

 WEIGHT: 165
 THROWS: R

 SIGNED BY: Fred Guerrero
 SCHOOL: -

HOW OBTAINED: Signed as an undrafted free agent, July 2, 2015.

2019: Entered the season ranked the fourth best prospect in the Twins system by Baseball America...2018: Missed the season due to surgery on a torn left labrum...2017: Spent entire season with Rookie Elizabethton as the everyday shortstop...finished with the second most runs and doubles, and third most hits among E-Twins...2016: Made his professional debut with DSL Twins...on disabled list twice, June 21-29 and July 2 to end of season...ranked the second best prospect in the Twins system by Baseball America entering 2018...PERSONAL: Rated as the ninth best prospect in the 2015 international class by Baseball America, fifth by Fangraphs and eighth by MLB.com...trained with Josue Mateo...played in the Dominican Prospect League...rated as the 11th best prospect in the Twins system by Baseball America entering 2016.

BORN: 12/29/1998 in Banao, DR

RESIDES: Bonao, DR

YEAR TEAM	AVG	G	AB	R	Н	2B	3B	HR	RBI	SH	SF	НВ	BB	SO	SB	CS	OBP	OPS
2016 DSL Twins	.308	9	26	7	8	3	0	2	6	0	0	0	4	5	0	0	.400	1.054
2017 Elizabethton	.299	41	157	34	47	13	1	4	22	0	1	3	19	49	4	3	.383	.854
2018		121150			HODE	D	D NOT	PLAY -	- INJUR	ED								
Minor League Totals	.301	50	183	41	55	16	1	6	28	0	1	3	23	54	4	3	.386	.883

JAX. JAMES GRIFFIN [GRIFFIN]

PITCHER

 HEIGHT: 6-2
 BATS: R
 BORN: 11/22/1994 in Phoenix, AZ

 WEIGHT: 195
 THROWS: R
 RESIDES: Dallas. TX

SIGNED BY: Ted Williams SCHOOL: U.S. Air Force Academy (CO)

HOW OBTAINED: Selected by Twins in 3rd round (93rd overall) of 2016 First-Year Player Draft.

2018: Spent the season with Single-A Ft. Myers after being activated from the military leave list on June 1...allowed three earned runs or fewer in nine of his first 10 appearances with 3.4 I ERA (60.2 IP, 23 ER)...played for Salt River Rafters of the Arizona Fall League, going 1.1, with a 3.86 ERA (21.0 IP, 9 ER) with 11 walks and 14 strikeouts in six games (5 starts)...2017: Made five starts between Rookie Elizabethton and Single Cedar Rapids...was placed on military leave list July 26 for remainder of season...2016: Began professional career with Rookie Elizabethton...PERSONAL: Was rated the 95th ranked prospect entering the draft by Baseball America...finished his junior season at the U.S. Air Force Academy going 9-2 with a school record 2.05 ERA (105.1 IP, 24 ER), 20 walks and 90 strikeouts in 15 starts... in 2016, was named the Mountain West co-Pitcher of the Year and All-Mountain West First-Team after leading the MWC in ERA, innings, complete games (6) and shutouts (2)...in three season with the Falcons went 15-20 with a 4.28 ERA (298.2 IP, 142 ER), 76 walks and 205 strikeouts in 46 appearances (44 starts)...is the son of former NFL offensive lineman Garth Jax who spent 11 years playing between Arizona and Dallas...was originally drafted by the Phillies in the 12th round of the 2013 First-Year Player Draft after being named the 2013 Gatorade Player of the Year in Colorado and a Louisville Slugger High School First-Team All-American....went 7-1, 1.74 ERA with 57 strikeouts and two walks as a senior for Cherry Creek High School in 2013.

YEAR	TEAM	W-L	ERA	G	GS	CG	SH	SV	IP.	H	R	ER	HR	HB	BB	SO	WP	K/9	BAA
2016	Elizabethton	0-1	4.15	4	0	0	0	0	8.2	15	4	4	2	0	1	8	2	8.3	.385
2017	Elizabethton	0-1	3.86	1	1	0	0	0	4.2	6	5	2	1	0	0	7	0	13.5	.300
	Cedar Rapids	2-1	2.39	4	4	0	0	0	26.1	19	7	7	1	1	7	13	0	4.4	.200
2018	Ft. Myers	3-4	3.70	15	14	0	0	0	87.2	93	44	36	3	6	15	66	- 7	6.8	.274
Minor	League Totals	5-7	3.46	24	19	0	0	0	127.1	133	60	49	7	7	23	94	9	6.6	.269

JAY, TYLER RYAN PITCHER

 HEIGHT: 6-1
 BATS: L
 BORN: 4/19/1994 in Hinsdale, IL

 WEIGHT: 185
 THROWS: L
 RESIDES: St. Petersburg, FL

SIGNED BY: Jeff Pohl SCHOOL: University of Illinois (IL)

HOW OBTAINED: Selected by Twins in 1st round pick (6th overall) in the 2015 First-Year Player Draft.

2018: Was on the 7-day disabled list from April 13-April 22 with a left groin strain... 2017: Began season on the disabled list with left biceps tendinitis, reinstated May 24 and reported to Double-A Chattanooga...made two appearances and was placed on disabled list June 1...made three rehab appearances with the GCL Twins and was reinstated August 25, reporting to Single-A Ft. Myers...played for Surprise in the Arizona Fall League and was named a Rising Star after posting a 5.59 ERA (9.2 IP, 6 ER) with five walks and 11 strikeouts in 10 relief outings...ranked the 10th best prospect in the Twins system by Baseball America entering 2018...2016: Began season with Single-A Ft. Myers in the starting rotation...earned Florida State League Pitcher of the Week honors June 6 after allowing two hits and striking ut 11 in 8.0 innings vs. St. Lucie...named a Florida State League Midseason All-Star after going 5-5, 2.97 ERA (60.2 IP, 20 ER) with 18 walks and 61 strikeouts in 11 starts..transferred to Double-A Chattanooga July 10...made two starts for the Lookouts followed by three relief outings before being placed on disabled list for remainder of the season August 1...named fifth best prospect, and as having the best slider, in Twins organization by Baseball America following the season...2015: Began professional career with Single-A Ft. Myers...made 19 appearances, with 17 of them being 1.0 inning...held left-handers to a .150 (3-for-20) average with just one double, no walks and seven strikeouts..right-handers hit .283 (15-for-53)...rated as the fifth best prospect in the Twins system by Baseball America following the

JAY, continued...

season...PERSONAL: Was rated by Baseball America as having the best breaking ball, best command and closest to the majors in the 2015 First-Year Player Draft... attended the University of Illinois...went 5-2 with a 1.08 ERA (66.2 IP, 8 ER), 76 strikeouts and seven walks in 30 appearances (2 starts) for the Fighting Illini in 2015 and finished his career 10-6 with a 1.68 ERA (128.2 IP, 24 ER), 30 walks and 143 strikeouts in 71 career appearances (2 starts) over three seasons for Illinois...was named the Big Ten Pitcher of the Year, Louisville Slugger First-Team All-American and a semifinalist for the Dick Howser Trophy, Golden Spikes Award and National Pitcher of the Year...was the Illini closer and holds the school record for saves in a single-season (14, 2015) and saves in a career (24).

YEAR	TEAM	W-L	ERA	G	GS	CG	SH	SV	IP	H	R	ER	HR	HB	BB	SO	WP	K/9	BAA
2015	Ft. Myers	0-1	3.93	19	0	0	0	1	18.1	18	10	8	0	0	8	22	0	10.8	.247
2016	Ft. Myers	5-5	2.84	13	13	0	0	0	69.2	64	24	22	5	4	21	68	5	8.8	.248
	Chattanooga	0-0	5.79	5	2	0	0	0	14.0	13	10	9	2	0	5	9	1	5.8	.245
2017	Chattanooga	0-0	4.50	2	0	0	0	0	2.0	1	1	1	1	0	3	2	1	9.0	.143
	GCL Twins	0-0	4.91	3	1	0	0	0	3.2	6	4	2	1	0	1	7	0	17.2	.353
	Ft. Myers	3-0	1.50	3	0	0	0	0	6.0	4	1	1	0	1	0	10	1	15.0	.182
2018	Chattanooga	4-5	4.22	38	2	0	0	2	59.2	74	38	28	7	- 1	20	49	7	7.4	.310
Minor	League Totals	12-11	3.69	83	18	0	0	3	173.1	180	88	71	16	6	58	167	15	8.7	.269

JEFFERS, RYAN MICHAEL CATCHER

HEIGHT: 6-4 BATS: R BORN: 6/3,1997 in Raleigh, NC WEIGHT: 228 THROWS: R RESIDES: Raleigh, NC

SIGNED BY: Matt Williams SCHOOL: University of North Carolina, Wilmington HOW OBTAINED: Selected by Twins in 2nd round of 2018 First-Year Player Draft

2019: Entered the season ranked the ninth best prospect in the Twins system by Baseball America...2018: Began professional career with Rookie Elizabethton, promoted to Single-A Cedar Rapids July 24...named Twins Minor League Player of the Week and Midwest League Player of the Week for the week of July 30-August 5 after hitting .538 (14-for-26) with six doubles, three home runs, five runs scored and eight RBI, including a 4-for-4 performance on July 30 when he hit three doubles and a home run...AMATEUR: First-Team All-CAA in 2017 and 2018...in 2018, led CAA in doubles (22), home runs (16), on-base percentage (.460) and slugging (.635)...named to 2018 NCAA Greenville All-Regional team...three-year letter winner at Sanderson High School in Raleigh, NC.

YEAR	TEAM	AVG	G	AB	R	Н	2B	3B	HR	RBI	SH	SF	HB	BB	SO	SB	CS	OBP	OPS
2018	Elizabethton	.422	28	102	29	43	7	0	3	16	0	0	7	20	16	0	1	.543	1.121
	Cedar Rapids	.288	36	139	19	40	10	0	4	17	0	0	2	14	30	0	0	.361	.807
Minor	League Totals	344	64	241	48	83	17	n	7	33	n	n	9	34	46	n	0010	444	946

JONES, MATTHEW CHRISTOPHER [MATT]

PITCHER

HEIGHT. 6-A RATS. R BORN: 10/16/1998 in Markham, Ontario, CAN WEIGHT: 150 THROWS: L RESIDES: Whitby, Ontario, CAN

SIGNED BY: Walt Burrows SCHOOL: Sinclair Secondary School (CAN)

HOW OBTAINED: Selected by Twins in 28th round of 2016 First-Year Player Draft.

	Missed entire season	440 10 10		p			25000	40000	2000		100		1000004				-		1002990
YEAR	TEAM	W-L	ERA	G	GS	CG	SH	SV	IP.	_ H	R	ER	HR	HB	BB	SO	WP	K/9	BAA
2016	GCL Twins	0-2	17.18	5	0	0	0	0	3.2	2	7	7	- 1	0	8	5	3	12.3	.182
2017	GCL Twins	2-1	3.94	11	2	0	0	2	32.0	29	17	14	0	6	19	19	7	5.3	.242
2018							D	ID NO	PLAY -	INJURE	D								
Minor	League Totals	2-3	5.30	16	2	0	0	2	35.2	31	24	21	- 1	6	27	24	10	6.1	.237

KARCH, ERIC PRESTON PITCHER

HEIGHT: 6-2 BATS: R BORN: 10/15/1991 in Gilroy, CA WFIGHT: 205 THROWS: R RESIDES - -

SIGNED BY: -SCHOOL: Pepperdine University (CA) HOW OBTAINED: Signed as a minor league free agent January 10, 2019.

2018: Played for Explores of Sioux City had a 2.27 ERA (43.2 IP, 11 ER) with Sioux City of the Independent American Association in Iowa from May 17 through September was selected in the 22nd round out of Pepperdine by Pittsburgh in 2014.

YEAR	TEAM	W-L	ERA	G	GS	CG	SH	SV	IP	H	R	ER	HR	HB	BB	SO	WP	K/9	BAA
2014	Jamestown	2-3	3.22	18	0	0	0	3	22.1	22	12	8	1	0	9	16	3	6.4	.250
2015	West Virginia	1-0	5.14	5	0	0	. 0	0	7.0	6	4	4	1	0	2	6	0	7.7	.222
2016	Inland Empire	0-1	3.79	9	. 0	0	0	0	19.0	19	9	8	2	1	5	14	2	6.6	.257
	Burlington	2-6	3.41	17	2	0	0	0	34.1	43	21	13	3	2	8	33	5	8.7	.297
	West Virginia	0-1	5.74	8	0	0	0	0	15.2	14	10	10	1	0	5	18	2	10.3	.255
2017	Mobile	2-2	2.06	19	2	0	0	1	35.0	28	9	8	5	0	5	33	3	8.5	.222
	Inland Empire	1-0	9.35	3	0	0	0	0	8.2	14	10	9	2	0	1	7	0	7.3	.368
Minor	League Totals	8-13	3.80	79	4	0	0	4	142.0	146	75	60	15	3	35	127	15	8.0	.264

KEIRSEY, DASHAWN ROBERT OUTFIELDER

HEIGHT: 6-2 BATS: L BORN: 5/13/1997 in San Diego, CA THROWS: L WEIGHT: 195 RESIDES: San Diego, CA

SIGNED BY: Andrew Ayers SCHOOL: University of Utah (UT) HOW OBTAINED: Selected by Twins in 4th round of 2018 First-Year Player Draft.

2018: Began first professional season with Rookie Elizabethton...from July 1-August 2, hit .383 (18-for-47) with five doubles, seven walks and 10 RBI...AMATEUR: First team All-Pac 12 selection in all three years played at Utah...three-time Pac 12 All-Defensive Team selection...in 2018, led the Pac-12 in doubles (23), third in average (.386), tied for third in hits (78) and tied for sixth in triple (five)...ranked 19th in the country in average...22 multi-hit games in 2018, led the team...named Louisville Slugger Freshman All-American in 2016...first Utah selection to Pac-12 All-Defensive Team since joining the conference...First-Team All-East County as a senior a Helix Charter High School...also earned first team all-league and all-county as a wide receiver in football...PERSONAL: Majored in financial planning.

KEIRSEY, continued... YEAR TEAM AVG AB R 2B 3B HR RRI HR RR Sn SR OBP OPS 2018 Elizabethton 103 20 31 0 0 0 12 20 798 301 26 3 13 4 371 1 **Minor League Totals** 301 103 20 31 3 n 13 n n 12 20 .371 .798 26

KEMMER, JON OUTFIELDER

HEIGHT: 6-2 BATS: L
WEIGHT: 230 THROWS: L
ORIGINALLY DRAFTED BY: Houston in 21st round of 2013 First-Year Player Draft.

BORN: 11/17/1990 in Shippenville, PA
RESIDES: SCHOOL: Brewton-Parker College (GA)

HOW OBTAINED: Trade with Houston in exchange for cash considerations, July 6, 2018.

2018: Started the year in the Houston organization, played in 77 games with Triple-A Fresno and hit .253 (72-for-285) with 13 home runs and 44 RBI...was traded to Minnesota on July 6 in exchange for cash considerations...2017: Was on the 7-day disabled list from August 10-September 27...invited to spring training as a non-roster invite...2016: Invited to spring training as a non-roster invite...2016: Invited to spring training as a non-roster invite...2015: Named Texas League Post-Season All-Star with Corpus Christi, hit .335 (73-for-218) with 10 home runs and 36 RBI in the second half...named Texas League Player of the Month for the month of August, hit .376 (38-for-101) with four home runs, 19 RBI and 22 runs scored...named MiLB.com Organizational All-Star...2013: Began professional career with Rookie Tri-City.

YEAR	TEAM	AVG	G	AB	R	Н	2B	3B	HR	RBI	SH	SF	HB	BB	SO	SB	CS	OBP	OPS
2013	Tri-City	.221	65	199	29	44	7	1	4	16	1	1	7	17	41	1	2	.304	.630
2014	Quad Cities	.289	52	180	29	52	15	1	4	17	1	. 0	3	20	39	3	1	.369	.819
	Lancaster	.294	39	153	32	45	10	1	12	33	0	1	1	4	33	0	1	.314	.922
2015	Corpus Christi	.327	104	364	67	119	28	4	18	65	0	4	12	45	89	9	1	.414	.988
2016	Fresno	.265	120	407	53	108	24	4	18	69	0	2	5	38	128	8	10	.334	.811
2017	Fresno	.299	87	304	68	91	17	3	16	57	0	2	8	44	95	6	2	.399	.932
2018	Fresno	.253	77	285	40	72	16	4	13	44	0	2	5	31	88	3	2	.334	.808
	Rochester	.224	39	125	17	28	8	1	4	18	- 0	0	4	11	37	2	0	.307	.707
Minor	League Totals	.277	583	2017	335	559	125	19	89	319	2	12	45	210	550	32	19	.356	.847
	Rochester	.224	39	125	17	28	8	1	4	18	0	2 0 12	4	11	37	2	0	.307	

KERRIGAN, JAMES PATRICK [JIMMY]

OUTFIELDER

 HEIGHT: 6-1
 BATS: R
 BORN: 3/16/1994 in Philadelphia, PA

 WEIGHT: 215
 THROWS: R
 RESIDES: Philadelphia, PA

SIGNED BY: Bill Milos SCHOOL: Virginia Commonwealth University (VA)

HOW OBTAINED: Signed as an undrafted free agent, July 26, 2017.

2018: Named Florida State League Mid-Season All-Star after hitting. 281 (55-for-196) with 15 doubles, six home runs and 24 RBI in the first half of the season... promoted to Double-A Chattanooga on June 13...nemed Florida State League Player of the Week for the week of April 16-22, hit. 409 (9-for-22) with four doubles, one home run, three runs scored and three RBI...2017: Signed by River City Rascals of the Independent Frontier League...played in 62 games for the Rascals and at time of signing with the Twins led his team in hits, average, home runs, RBI and doubles...was also second in the league in hits...signed by Twins to a minor league contract July 26 and reported to Single-A Cedar Rapids...AMATEUR CAREER: Played at Temple University for two years and then a fler the baseball program was cut, transferred Virginia Commonwealth University where he hit 318 with four home runs and 35 RBI his senior year in 2016...also helped lead the the VCU Rams to a super sergional in 2015 and then in 2016, won the Hammer Strength All-American Award which is given by the Collegiate Strength and Conditioning Coaches Association...PERSONAL: Graduate of Norman-Goretti Catholic High School in Philadelphia, PA...collected First-team All-Catholic accolades his junior and senior years...named to Third-Team All-Southeastern Pennsylvania...three-time Catholic League Championships (2009, 2011, 2012).

YEAR	TEAM	AVG	G	AB	R	Н	2B	3B	HR	RBI	SH	SF	HB	BB	SO	SB	CS	OBP	OPS
2017	River City (Ind.)	.328	62	250	47	82	17	2	10	47	2	3	7	11	46	17	5	.369	.901
	Cedar Rapids	.250	31	124	14	31	2	4	5	20	1	2	3	1	30	1	2	.269	.721
2018	Ft. Myers	.281	53	196	26	55	15	2	6	24	0	3	6	14	59	3	4	.342	.812
	Chattanooga	.226	55	195	21	44	7	0	6	21	0	2	2	10	67	0	3	.268	.622
	Rochester	.300	4	10	2	3	0	0	1	1	0	0	1	2	2	0	0	.462	1.062
Minor	League Totals	.253	143	525	63	133	24	6	18	66	1	7	12	27	158	4	9	.301	.726

KIRILLOFF, ALEXANDER DAVID (ALEX)

OUTFIELDER

SEE PAGE 86

KNII	GHT, DUSTEN																	PIT	CHER
	******************	from the Sa	I	BATS: R THROWS SCHOOL: ISCO Gian	Tahleq			ortion	R	ESIDES	: Tahle	0 in Tahl quah, Ol		OK					
YEAR	TEAM	W-L	ERA	G	GS	CG	SH	SV	IP	H	R	ER	HR	НВ	BB	SO	WP	K/9	BAA
2013	AZL Giants	5-1	1.13	18	0	0	0	2	32.0	24	8	4	1	2	- 11	43	2	12.1	.209
2014	Salem-Keizer	1-3	3.65	24	0	0	0	1	37.0	26	18	15	4	2	20	44	2	10.7	.202
2015	Augusta	7-3	2.69	38	1	0	0	3	73.2	58	26	22	1	8	24	86	14	10.5	212
2016	San Jose	3-1	5.02	43	0	0	0	2	80.2	90	49	45	11	1	20	90	11	10.0	.279
2017	Sacramento	3-2	3.43	31	3	0	0	0	60.1	51	28	23	6	4	31	59	4	8.8	.111
	San Jose	2-0	1.10	8	0	0	0	1	16.1	6	2	2	0	1	1	24	2	13.2	.230
2018	Sacramento	0-0	0.00	4	0	0	0	0	5.2	5	1	0	0	0	2	2	0	3.2	.227
	Richmond	4-1	2.27	20	0	0	0	4	35.2	26	12	9	2	1	10	35	3	8.8	.206
	AZL Giants	0-0	0.00	5	0	0	0	1	6.0	2	0	0	0	1	0	11	0	16.5	.100
Minor	League Totals	25-11	3.11	191	4	0	0	14	347.1	288	144	120	25	20	119	394	39	10.0	.224

KRANSON, MITCHELL JEFFREY CATCHER

HEIGHT: 5-9 BATS: L BORN: 1/11/1994 in Redwood City, CA

WEIGHT: 210 THROWS: R RESIDES: Danville, CA

SIGNED BY: Elliott Strankman SCHOOL: University of California, Berkeley (CA)
HOW OBTAINED: Selected by Twins in 9th round of 2016 First-Year Player Draft.

2018: Was on the 7-day disabled list with a right oblique strain from April 15-May 23...seven game hit streak from July 19-25, hit .480 (12-for-25) with three doubles, one triple, one home run, seven RBI and five runs scored...2017: Began season with Single-A Cedar Rapids...named a Midwest League Midseason All-Star after hitting 2-26 (57-for-216) with 15 doubles and 21 RBI...transferred to Single-A Ft. Wyers June 23...hit walk-off, two-run single for Miracle August 14 in inthi nining...2016: Spent first professional season with Rookie Elizabethton...AMATEUR CAREER: Was ranked as the 86th best prospect in the state of California by Baseball America entering the draft...as a senior at Cal in 2016, earned All-PAc 12 First-Team honors after batting.333 with 71 hits, 15 doubles, five home runs, 36 RBI, 38 runs scored and 15 walks...as a junior batted...273 with a team-high 17 doubles, one triple, six home runs and 21 RBI...named to the College Station Regional All-Tournament Team...in his sophomore year he hit .231 with nine doubles and 11 RBI...batted .279 with five doubles, a home run and 11 RBI his freshman season...PERSONAL: Attended De La Salle High School and as a senior was the East Bay Atthetic League MVP, First-Team All-League, NorCal First-Team and All-California Second-Team... was a member of the 14U USA National Team that traveled to Guatemala City, Gustemala.

YEAR	TEAM	AVG	G	AB	R	Н	2B	3B	HR	RBI	SH	SF	НВ	BB	SO	SB	CS	OBP	OPS
2016	Elizabethton	.245	43	163	23	40	6	0	4	15	0	0	2	13	21	0	0	.309	.665
2017	Cedar Rapids	.268	57	220	24	59	15	1	3	21	0	0	2	14	41	0	0	.318	.704
	Ft. Myers	.254	58	213	26	54	8	0	4	27	1	3	2	20	32	0	1	.319	.666
2018	Ft. Myers	.240	21	75	7	18	5	0	0	14	1	0	0	5	6	0	0	.288	.594
	Chattanooga	.262	56	187	15	49	9	1	3	20	0	4	1	26	36	0	1	.349	.718
Minor	League Totals	.256	235	858	95	220	43	2	14	97	2	7	7	78	136	0	2	.321	.681

LAKSO. BLAIR GRIFFIN PITCHER HEIGHT: 6-2 RATS. R BORN: 8/23/1994 in Buffalo, NY WEIGHT: 225 THROWS. R RESIDES: Hamburg, NY SIGNED BY: Jav Weitzel SCHOOL: University of Buffalo (NY) HOW OBTAINED: Signed as an undrafted free agent, August 26, 2016. YEAR TEAM W-L **ERA** G GS CG H2 SV IP H R FR HR HB BB nz WP K/9 BAA 2017 Elizabethton 1_/ 7 09 16 0 0 0 32 26 Λ 2 24 32 6 87 254

33.0 Elizabethton 3 66 15 0 32 0 2 9 98 233 2018 6-2 0 0 0 27 16 13 1 35 **Minor League Totals** 7-6 5.40 31 n N N 1 65.0 59 43 39 6 3 46 67 15 9.3 .244

LARNACH, TREVOR JOHN OUTFIELDER

HEIGHT: 6-4 BATS: L BORN: 2/26/1997 in Walnut Creek, CA

WEIGHT: 210 THROWS: R RESIDES: - -

SIGNED BY: Kyle Blackwell SCHOOL: Oregon State University

HOW OBTAINED: Selected by Twins in 1st round (20th overall) of 2018 First-Year Player Draft...originally drafted by San Diego in the 40th round of 2015 First-Year Player Draft.

2019: Entered the season ranked the fifth best prospect in the Twins system by Baseball America...2018: Began first professional season with Rookie Elizabethton... hit safely in each of his first five games, hitting .450 (9-for-20) with a double, four runs scored and nine RBI...promoted to Single-A Cedar Rapids August 7, went 1-for-4 with a double and a walk in his first game with the Kernels...AMATEUR: 2018 College World Series Champion at Oregon State University, hit game-tying two run homer run in Game 2 of the CWS to send the game to extra innings...named to 2018 CWS All-Tournament team...hit .348 (89-for-256) with 19 home runs and 77 RBI in his junior year at Oregon State, all career-highs...named to Pac-12 All-Conference team in 2018...named All-Pac-12 Honorable Mention in 2017 as well as Pac-12 All-Academic Honorable Mention...named to the Corvallis Regional All-Tournament team...at College Park High School, rated as the 328th best high school prospect by Perfect Game...three-year letter winner at College Park while also lettering in two seasons as a forward for the basketball team...First-Team All-State as a senior, First-Team All-State as a junior...PERSUNAL: Majored in sociology.

YEAR	TEAM	AV	G	G	AB	R	Н	2B	3B	HR	RBI	SH	SF	HB	BB	SO	SB	CS	OBP	OPS
2018	Elizabethton	.31	1	18	61	10	19	5	0	2	16	0	2	2	10	11	2	0	.413	.905
	Cedar Rapids	.29	7	24	91	17	27	8	1	3	10	0	0	0	11	17	1	0	.373	.878
Minor	League Totals	.30	3	42	152	27	46	13	1	5	26	0	2	2	21	28	3	0	.390	.890

LEACH, LANDON PITCHER

HEIGHT: 6-4 BATS: R BORN: 7/12/1999 in Pickering, Ontario, CAN WEIGHT: 220 THROWS: R RESIDES: Pickering, Ontario, CAN

SIGNED BY: Walt Burrows SCHOOL: Pickering High School (Ontario, CAN)
HOW OBTAINED: Selected by Twins in 2nd round (37th overall) in 2017 First-Year Player Draft.

PERSONAL: Converted from catcher to pitcher prior to the 2017 Draft...played for the Canadian Junior National team and was the closer in 2016...was a member of the Toronto Mets 16U rotation in 2016 as well as being invited to play on the Toronto Blue Jays scout team and Tournament team at the Perfect Game WWBA Championships in 2015...was also a part of the Eastern Ontario Baseball Association team that won the Gold Medal at the Ontario Summer Games in 2014....is fluent in French and played hockey...was the first Canadian player selected in the 2017 First-Year Player Draft.

YEAR	TEAM	W-L	ERA	G	GS	CG	SH	SV	IP	H	R	ER	HR	HB	BB	SO	WP	K/9	BAA
2017	GCL Twins	2-0	3.38	5	2	0	0	0	13.1	11	9	5	0	4	6	10	1	6.8	.220
2018	GCL Twins	0-1	2.18	7	6	0	0	0	20.2	16	9	5	1	2	10	16	6	7.0	.216
Minor	League Totals	2-1	2.65	12	8	0	0	0	34.0	27	18	10	601	6	16	26	7	6.9	.218

LEBLANC, RANDY PAUL PITCHER

HEIGHT: 6-4

BATS: R

BORN: 3/7/1992 in Covington, LA

WEIGHT: 185

THROWS: R

RESIDES: Abita Springs, LA

SIGNED BY: Greg Runser

SCHOOL: Tulane University

HOW OBTAINED: Selected by Twins in 10th round of 2014 First-Year Player Draft.

2018: Named Southern League Mid-Season All-Star, was 6-1 in the first half with a 2.17 ERA (49.2 IP 12 ER) with 40 strikeouts and 13 walks and nine starts...was placed on the 7-day DL on May 21 with a right flexor mass strain, did not return for the rest of the season...2017: Split season between Double-A Chattanooga and Single-A Pt. Myers...began season tossing 14.0 scoreless innings over two starts for the Miracle, allowing eight hits and two walks while striking out 12 in those two starts and being named Florida State League Pitcher of the Week...2016: Began season with Single-A Cedar Rapids...allowed five earned runs in nine starts, including his first career complete game and shutout May 11, allowing four hits and two walks while striking out six in 9.0 innings vs. Kane County...earned Midwest League Player of the Week following that outing...named Twins minor league Pitcher of the Month for May after going 4-0, 0.24 ERA (37.0 IP, 1 ER) in five starts...transferred to Single- A Ft. Myers June 5...transferred to Double-A Chattanooga August 29 and finished the season there...2015: Spent entire season with Single-A Cedar Rapids... began season in the Kernels bullpen...tossed more than 1.0 inning in all but two of his 28 relief appearances...tossed 24.1 scoreless innings over 11 appearances May 13-June 21...finished the season making five starts...went 7-4, 2.48 ERA (65.1 IP, 18 ER) with one save, 19 walks and 53 strikeouts in 28 relief outings compared to 2-1, 4.56 ERA (23.2 IP, 12 ER) with in ine walks and 16 strikeouts in well-starts...transferred to expend the vaer on a season-best 8.2 innings scoreless streak (3 appearances, 1 start) with just six hits, no walks and 11 strikeouts...MATEUR CAREER: Made 14 starts for Tulane as a redshirt junior in 2014, going 4-5, 2.46 ERA (91.1 IP, 25 ER), including two complete games and 66 strikeouts compared to 20 walks...in four seasons with Tulane expended to the 2010 draft out of Covington High School in Abita Springs, LA.

YEAR	TEAM	W-L	ERA	G	GS	CG	SH	SV	IP	Н	R	ER	HR	НВ	BB	SO	WP	K/9	BAA
2014	Elizabethton	1-3	2.70	17	2	0	0	1	36.2	40	20	11	1	5	4	34	7	8.3	.278
2015	Cedar Rapids	9-5	3.03	33	5	0	0	1	89.0	78	35	30	4	8	28	69	10	7.0	.240
2016	Cedar Rapids	6-2	0.74	9	9	1	1	0	61.0	39	6	5	0	7	11	37	5	5.5	.189
	Ft. Myers	5-7	4.70	13	13	1	0	0	69.0	79	40	36	3	6	22	41	3	5.3	.294
	Chattanooga	1-0	0.00	2	1	0	0	1	10.0	5	0	0	0	0	4	9	0	8.1	.161
2017	Ft. Myers	2-2	2.82	8	8	0	0	0	44.2	49	14	14	0	5	11	32	2	6.4	.288
	Chattanooga	5-4	3.99	19	11	0	0	0	79.0	89	38	35	1	4	24	49	4	5.6	.292
2018	Chattanooga	6-1	2.17	9	9	0	0	0	49.2	50	13	12	2	2	13	40	4	7.2	.270
Minor	League Totals	35-24	2.93	110	58	2	1	3	439.0	429	166	143	11	37	117	311	35	6.4	.262

LEE.	, HUNTER																	INFIE	LDER
SIGNE	T: 5-9 IT: 180 D BY: Matt Williams IBTAINED: Selected by	Twins in 2	TI S		High P					ORN: 1/ Esides		6 in Ma	itland,	FL					
YEAR	TEAM	AVG	G	AB	R	Н	2B	3B	HR	RBI	SH	SF	HB	BB	SO	SB	CS	OBP	OPS
2018	GCL Twins	.270	23	63	9	17	3	0	1	7	0	0	3	9	15	0	4	.387	.752
	Elizabethton	.250	10	28	4	7	0	0	1	5	1	0	0	6	8	0	0	.382	.739
Minor	League Totals	.264	33	91	13	24	3	0	2	12	1	0	3	15	23	0	4	.385	.748

LEWIS, ROYCE OLIVER

INFIELDER

SEE DAGE 97

LOPEZ, BRANDON ALEXANDER INFIELDER

HEIGHT: 6-1 BATS: R BORN: 9/9/1993 in Miramar, FL WEIGHT: 190 THROWS: R RESIDES: Miramar, FL

SIGNED BY: Freddie Thon SCHOOL: University of Miami (FL)
HOW OBTAINED: Selected by Twins in 10th round of 2016 First-Year Player Draft.

2018: Played the entire season with Single-A Ft. Myers, in 68 games hit .221 (44-for-199) with 24 runs, eight doubles, 11 RBI and 30 walks. 2017: Split the season between Single-A Cedar Rapids and Single-A Ft. Myers...began season with Kernels and transferred to Ft. Myers June 23...ecorded the first out of the Miracle's first triple play in franchise history on August 30...placed on disabled list September 5 with a left wrist sprain and missed remainder of the season...2016: Split his first professional season between Rookie Elizabethton and Single-A Cedar Rapids...AMATEUR CAREER: Was rated the 57th best prospect in Florida and the 432nd best prospect overall by Baseball America entering the draft...was named Third-Team All-ACC as a senior and earned 2016 Coral Gables Regional All-Tournament Team nonors...one of 11 semifinalists for Brooks Wallace Award honoring nation's top shortstop...as a senior he hit team-best .392 and set career highs in nearly every offensive category, including hits (76), runs (46), doubles (13), home runs (two), RBI (41), total bases (95), slugging percentage (.490) and on-base percentage (.467)...his junior season he batted .303 with nine doubles, two triples and 23 RBI making 47 starts at shortstop...batted .233 with six doubles, one triple, 29 RBI and 23 runs scored in 56 games during his sophomore season...started 58 games at shortstop as a freshman...ranked the No. 13 freshman in the nation by Baseball America entering the 2013 season...PERSONAL: Originally selected by Toronto in the 34th round of the 2012 MLB First-Year Player Draft.

YEAR	TEAM	AVG	G	AB	R	H	2B	3B	HR	RBI	SH	SF	HB	BB	SO	SB	CS	OBP	OPS
2016	Elizabethton	.337	27	92	20	31	5	- 1	0	9	0	1	3	21	19	4	0	.470	.883
	Cedar Rapids	.286	18	70	8	20	3	0	0	7	. 0	1	2	11	16	0	0	.393	.722
2017	Cedar Rapids	.276	53	185	22	51	4	2	0	13	1	1	2	11	32	1	0	.322	.641
	Ft. Myers	.263	59	213	29	56	9	1	0	26	3	4	7	30	56	0	1	.366	.681
2018	Ft. Myers	.221	68	199	24	44	8	0	0	11	9	2	1	30	54	1	4	.323	.585
Minor	League Totals	.266	225	759	103	202	29	4	0	66	13	9	15	103	177	6	5	.361	.676

LUJAN, HECTOR PITCHER

 HEIGHT: 6-3
 BATS: S
 BORN: 8/23/1994 in Corona, CA

 WEIGHT: 230
 THROWS: L
 RESIDES: Mira Loma, CA

SIGNED BY: Taylor Cameron SCHOOL: Westmont College (CA)
HOW OBTAINED: Selected by Twins in 35th round of 2015 First-Year Player Draft.

MACIEL, GABRIEL

2017: Spent entire season with Single-A Cedar Rapids...converted 17-of-19 save opportunities to lead the Midwest League...his 35 games finished were second in the MWL and his 42 appearances were second among Kernels...went 3-for-3 in save opps during Postseason, allowing just one hit and no walks while striking out two in 2.1 IP...2016: Tied for the Appalachian League lead in appearances...AMATEUR CAREER: Was taken three rounds after his college teammate Andrew Vasquez... pitching as a reliever had a 4.30 ERA with 25 strikeouts and 15 walks in 23.0 innings with Westmont College in 2015...attended UC Santa Barbara in 2013 and posted a 7.82 ERA in 12.2 IP...PERSONAL: Graduated from Jurupa Valley (CA) High School...compiled 21 wins and 200 strikeouts between his junior and senior seasons... earned First-Team All-Sunkist League as a junior...awarded League MVP and First-Team All-County as a senior.

YEAR	TEAM	W-L	ERA	G	GS	CG	SH	SV	IP	Н	R	ER	HR	НВ	BB	SO	WP	K/9	BAA
2015	GCL Twins	1-2	5.00	15	0	0	0	1	18.0	20	12	10	0	2	5	16	5	8.0	.286
2016	Ft. Myers	0-1	9.00	1	0	0	0	0	1.0	1	1	1	1	0	0	- 1	0	9.0	.250
	Elizabethton	3-0	5.35	19	0	0	0	3	35.1	39	25	21	5	4	10	30	1	7.6	.271
2017	Cedar Rapids	3-1	1.33	42	0	0	0	17	54.0	41	15	8	3	2	8	54	1	9.0	.215
2018	Ft. Myers	5-5	2.64	38	0	0	0	4	71.2	68	27	21	3	3	22	68	3	8.5	.248
Minor	League Totals	12-9	3.05	115	0	0	0	25	180.0	169	80	61	12	11	45	169	10	8.5	.247

HEIGHT: 5-10 BATS: S BORN: 1/10/1999 in Londrina. Brazil WEIGHT: 170 THROWS: R RESIDES -SIGNED BY: -SCHOOL: -HOW OBTAINED: Traded from Arizona along with RHP Jhoan Duran and OF Ernie De La Trinidad in exchange for IF for Eduardo Escobar in July 27, 2018. YEAR TEAM AVG G AR R Н 2R 3B HR RBI SH SF HB RR Sn SB CS ORP OPS AZI Diamondbacks .650 Missoula .609 3/ Missoula 1/

OUTFIELDER

Kane County .683 Cedar Rapids Minor League Totals .291 .712

MACK, CHARLES INFIELDER

 HEIGHT: 6-0
 BATS: L
 BORN: 11/12/1999

 WEIGHT: 190
 THROWS: R
 RESIDES: Avondale, AZ

SIGNED BY: Nick Venuto SCHOOL: Williamsville East High School (NY) HOW OBTAINED: Selected by Twins in 6th round of 2018 First-Year Player Draft.

2018: Spent first professional season with GCL-Twins....played 30 games with 13 runs, four doubles, one triple, three RBI and 13 walks.

YEAR TEAM G AB R H 2B 3B HR RBI SH SF HR BB SO OPS AVG SB CS **NRP** .314 .588 2018 GCL Twins

MAGGI, DREW JEROME INFIELDER

HEIGHT: 6-0 BATS: R BORN: 5/16/1989 in Phoenix, AZ

WEIGHT: 192 THROWS: R RESIDES: - -

SIGNED BY: - - SCHOOL: Arizona State University (AZ)
HOW OBTAINED: Signed as a minor league free agent in January 15, 2019.

2018: Batted .272/.333/.345 with 12 doubles, one triple, one home run, 14 RBI and 21 walks in 64 games with Triple-A Columbus...Former 15th round pick in 2010 by Pittsburgh out of Arizona State University.

YEAR TEAM AVG AB 2B RBI SH SF SO OBP **OPS** G 3B HR HB BB SB State College .156 .460 Bradenton .000 0.5 .500 .718 West Virginia Altoona .218 .299 .562 Bradenton .352 .660 .671 Altoona C Altoona .722 Arkansas 2/12 n .606 Δ Δ Oklahoma City .275 .352 .725 .376 .778 Tulsa Oklahoma City .367 .759 2018 Columbus .678 Minor League Totals 838 2779

MARIN, ANDRIU AUGUSTO PITCHER

 HEIGHT: 6-1
 BATS: R
 BORN: 7/6/1998 in Barcelona, VZ

 WEIGHT: 205
 THROWS: R
 RESIDES: Barcelona, VZ

SIGNED BY: Jose Leon SCHOOL: --

HOW OBTAINED: Signed as an undrafted free agent, November 17, 2014.

2018: Second season pitching primarily as a starter, went 3-2 with an 5.54 ERA (37.1 IP, 23 ER) with nine walks and 37 strikeouts...2017: First season pitching primarily as a starter...2015: Began professional career with the DSL Twins where he led the club in saves (5).

TEAM	W-L	ERA	G	GS	CG	SH	SV	IP	Н	R	ER	HR	HB	BB	SO	WP	K/9	BAA
DSL Twins	3-0	4.54	20	0	0	0	5	37.2	49	25	19	2	1	7	39	5	9.3	.302
DSL Twins	4-3	2.88	20	0	0	0	4	40.2	40	16	13	2	4	15	36	4	8.0	.248
DSL Twins	4-1	2.09	11	10	0	0	0	47.1	48	20	11	1	3	10	44	3	8.4	.270
GCL Twins	3-2	5.54	9	7	0	0	0	37.1	45	25	23	1	2	9	37	0	8.9	.298
League Totals	14-6	3.64	60	17	0	0	9	163.0	182	86	66	6	10	41	156	12	8.5	.279
	DSL Twins DSL Twins DSL Twins GCL Twins	DSL Twins 3-0 DSL Twins 4-3 DSL Twins 4-1 GCL Twins 3-2	DSL Twins 3-0 4.54 DSL Twins 4-3 2.88 DSL Twins 4-1 2.09 GCL Twins 3-2 5.54	DSL Twins 3-0 4.54 20 DSL Twins 4-3 2.88 20 DSL Twins 4-1 2.09 11 GCL Twins 3-2 5.54 9	DSL Twins 3-0 4.54 20 0 DSL Twins 4-3 2.88 20 0 DSL Twins 4-1 2.09 11 10 GCL Twins 3-2 5.54 9 7	DSL Twins 3-0 4.54 20 0 0 DSL Twins 4-3 2.88 20 0 0 DSL Twins 4-1 2.09 11 10 0 GCL Twins 3-2 5.54 9 7 0	DSL Twins 3-0 4.54 20 0 0 0 DSL Twins 4-3 2.88 20 0 0 0 DSL Twins 4-1 2.09 11 10 0 0 GCL Twins 3-2 5.54 9 7 0 0	DSL Twins 3-0 4.54 20 0 0 0 5 DSL Twins 4-3 2.88 20 0 0 0 4 DSL Twins 4-1 2.09 11 10 0 0 0 GCL Twins 3-2 5.54 9 7 0 0 0	DSL Twins 3-0 4.54 20 0 0 0 5 37.2 DSL Twins 4-3 2.88 20 0 0 0 4 40.2 DSL Twins 4-1 2.09 11 10 0 0 0 47.1 GCL Twins 3-2 5.54 9 7 0 0 0 37.1	DSL Twins 3-0 4.54 20 0 0 5 37.2 49 DSL Twins 4-3 2.88 20 0 0 0 4 40.2 40 DSL Twins 4-1 2.09 11 10 0 0 0 47.1 48 GCL Twins 3-2 5.54 9 7 0 0 0 37.1 45	DSL Twins 3-0 4.54 20 0 0 0 5 37.2 49 25 DSL Twins 4-3 2.88 20 0 0 0 4 40.2 40 16 DSL Twins 4-1 2.09 11 10 0 0 0 47.1 48 20 GCL Twins 3-2 5.54 9 7 0 0 0 37.1 45 25	DSL Twins 3-0 4.54 20 0 0 5 37.2 49 25 19 DSL Twins 4-3 2.88 20 0 0 0 4 40.2 40 16 13 DSL Twins 4-1 2.09 11 10 0 0 0 47.1 48 20 11 GCL Twins 3-2 5.54 9 7 0 0 0 37.1 45 25 23	DSL Twins 3-0 4.54 20 0 0 0 5 37.2 49 25 19 2 DSL Twins 4-3 2.88 20 0 0 0 4 40.2 40 16 13 2 DSL Twins 4-1 2.09 11 10 0 0 0 47.1 48 20 11 1 GCL Twins 3-2 5.54 9 7 0 0 0 37.1 45 25 23 1	DSL Twins 3-0 4.54 20 0 0 0 5 37.2 49 25 19 2 1 DSL Twins 4-3 2.88 20 0 0 0 4 40.2 40 16 13 2 4 DSL Twins 4-1 2.09 11 10 0 0 0 47.1 48 20 11 1 3 GCL Twins 3-2 5.54 9 7 0 0 0 37.1 45 25 23 1 2	DSL Twins 3-0 4.54 20 0 0 5 37.2 49 25 19 2 1 7 DSL Twins 4-3 2.88 20 0 0 0 4 40.2 40 16 13 2 4 15 DSL Twins 4-1 2.09 11 10 0 0 0 47.1 48 20 11 1 3 10 GCL Twins 3-2 5.54 9 7 0 0 0 37.1 45 25 23 1 2 9	DSL Twins 3-0 4.54 20 0 0 0 5 37.2 49 25 19 2 1 7 39 DSL Twins 4-3 2.88 20 0 0 0 4 40.2 40 16 13 2 4 15 36 DSL Twins 4-1 2.09 11 10 0 0 47.1 48 20 11 1 3 10 44 GCL Twins 3-2 5.54 9 7 0 0 0 37.1 45 25 23 1 2 9 37	DSL Twins 3-0 4.54 20 0 0 0 5 37.2 49 25 19 2 1 7 39 5 DSL Twins 4-3 2.88 20 0 0 0 4 40.2 40 16 13 2 4 15 36 4 DSL Twins 4-1 2.09 11 10 0 0 0 47.1 48 20 11 1 3 10 44 3 GCL Twins 3-2 5.54 9 7 0 0 0 37.1 45 25 23 1 2 9 37 0	DSL Twins 3-0 4.54 20 0 0 0 5 37.2 49 25 19 2 1 7 39 5 9.3 DSL Twins 4-3 2.88 20 0 0 0 4 40.2 40 16 13 2 4 15 36 4 8.0 DSL Twins 4-1 2.09 11 10 0 0 0 47.1 48 20 11 1 3 10 44 3 8.4 GCL Twins 3-2 5.54 9 7 0 0 0 37.1 45 25 23 1 2 9 37 0 8.9

MARNON, KEVIN PITCHER

HEIGHT: 6-7 BATS: R BORN: 3/16/1994 in Shelby Township, MI
WEIGHT: 245 THROWS: L RESIDES: Shelby Township, MI
SIGNED BY: Bill Milos SCHOOL: Ball State University (OH)

HOW OBTAINED: Signed as an undrafted free agent, August 1, 2017.

2018: Split the season between Class-A Cedar Rapids and Class-A Ft. Myers, played in 29 games primarily as a reliever, went 3-4 with an 3.46 ERA. 2017: Signed by the Birmingham-Bloomfield Beavers of the USPBL following his collegiate career...appeared in 16 games for the Beavers allowing 17 hits, 10 walks and 29 strikeouts in 18.0 innings...signed by the Twins as an undrafted free agent August 1 and reported to GCL Twins...AMATEUR CAREER: Played two seasons for Ball State University after transferring from East Tennessee State following the school shutting down the baseball program...led the Cardinals in games started (28), innings pitched (143) and strikeouts (109) in two seasons.

YEAR	TEAM		W-L	ERA	G	GS	CG	SH	SV	IP	H	R	ER	HR	НВ	BB	SO	WP	K/9	BAA
2017	GCL Twins	i de	1-0	0.54	7	0	0	0	1	16.2	14	7	1	0	0	4	17	1	9.2	.219
2018	Cedar Rapids		2-0	1.90	11	0	0	0	3	23.2	16	6	- 5	1	1	6	29	3	11.0	.190
	Ft. Myers		1-4	4.76	18	2	0	0	3	28.1	36	24	15	5	1	13	21	2	6.7	.305
Minor	League Totals	17	4-4	2.75	36	2	0	0	7	68.2	66	37	21	6	2	23	67	6	8.8	.248

MAF	RRERO, LEAN CARL	.05																OUTFIE	LDER
WEIGH	T: 5-10 IT: 189 D BY: Freddie Thon			BATS: L Throws School:		rehin ()	nrietian	Acader	R	ESIDES	19/199 : Bayan		yamon,	PR					
200	BTAINED: Selected by	Twins in 1							HR	RBI	SH	SF	НВ	BB	SO	SB	CS	OBP	OPS
2015	GCL Twins	.159	24	63	4	10	0	1	1	3	1	0	0	7	16	5	2	.243	.481
2016	GCL Twins	.290	36	107	10	31	6	1	2	12	2	1	0	5	16	5	3	.319	.740
2017	Cedar Rapids	.200	11	40	1	8	1	1	0	2	0	0	0	3	7	1	1	.256	.531
2018	Elizabethton	.283	51	184	32	52	7	1	2	17	3	0	4	15	36	8	5	.250	.714
Minor	League Totals	.256	122	394	47	101	14	4	5	34	6	- 1	4	30	75	19	11	.315	.665

MAI	RTE, AGUSTIN ADOL	.FO																INFIE	LDER
WEIGH	T: 6-10 HT: 180 D BY: Fred Guerrero DBTAINED: Signed as an	undrafte	I	ATS: S HROWS CHOOL: agent. F	-6	v 25. 20	16.				2/9/199 : Monte		nte Plat DR	a, DR					
YEAR	TEAM	AVG	G	AB	R	H	2B	3B	HR	RBI	SH	SF	HB	BB	SO	SB	CS	OBP	OPS
2016	DSL Twins	.263	46	160	23	42	4	1	0	14	5	0	0	25	37	15	5	.362	.662
2017	DSL Twins	.299	45	167	29	50	11	3	1	29	2	1	2	16	43	11	3	.366	.785
2018	GCL Twins	.243	33	111	17	27	4	0	2	9	2	1	0	8	25	4	1	.292	.625
Minor	League Totals	272	124	438	69	119	19	4	3	52	9	2	2	49	105	30	9	346	700

MARTINEZ, FRANCIS	CO ALBER	TO														- 1	OUTFIE	LDER
HEIGHT: 6-4 WEIGHT: 205 SIGNED BY: Luis Lajara HOW OBTAINED: Signed as	an undrafte	I	ATS: S HROWS CHOOL: agent, J		016.					'25/199 : Bani,		ni, DR						
YEAR TEAM	AVG	G	AB	R	H	2B	3B	HR	RBI	SH	SF	HB	BB	SO	SB	CS	OBP	OPS
2017 DSL Twins	.255	39	145	25	37	8	0	3	17	0	0	1	13	56	2	2	.321	.693
2018 DSL Twins	.278	36	126	19	35	3	8	2	24	0	2	1	13	48	2	2	.345	.821
ZUIU DOL IWIII3																		

MARTINEZ, JOSE MANUEL PITCHER

HEIGHT: 6-2 BATS: R BORN: 10/29/1996 in San Felipe, Yaracuy, VZ
WEIGHT: 192 THROWS: R RESIDES: Palmarejo, Yaracuy, VZ

SIGNED BY: Jose Leon SCHOOL: --

HOW OBTAINED: Signed as an undrafted free agent, August 3, 2013.

2018: Spent third full season with Class-A Cedar Rapids, he went 1-4 with an 4.52 ERA in 34 games as a reliever... 2017: Spent second full season with Elizabethton... pitched solely in relief for the first time in his career...five wins and 17 appearances were tied for team lead...had a 1.11 BB/9.0 IP rate, which was second best in the the Appalachian League...2016: Spent entire season with Rookie Elizabethton in the starting rotation...2015: Spent entire season with the GCL Twins in the starting rotation...11 starts were tied second most in the GCL..ranked fourth in the GCL in BB/9.0 IP (2.81), and was fifth in opponent batting average (.267), K/9.0 IP (6.00) and baserunners/9.0 IP (13.31)...2014: Started career working out of the DSL Twins bullpen...made eight straight relief appearances before starting seven of his final eight games...1-2, 1.59 ERA (34.0 IP, 6 ER) as a starter.

YEAR	TEAM	W-L	ERA	G	GS	CG	SH	SV	IP	Н	R	ER	HR	НВ	BB	SO	WP	K/9	BAA
2014	DSL Twins	2-2	1.91	16	7	0	0	0	56.2	46	22	12	1	5	11	33	3	5.2	.221
2015	GCL Twins	1-5	4.31	11	-11	0	0	0	48.0	50	26	23	1	5	16	32	2	6.0	.267
2016	Elizabethton	1-5	7.88	11	11	0	0	0	48.0	76	49	42	8	2	18	26	6	4.9	.365
2017	Elizabethton	5-1	3.34	17	0	0	0	0	32.1	32	13	12	2	0	7	27	1	7.5	.252
2018	Cedar Rapids	1-4	4.52	34	0	0	0	7	67.2	56	36	34	7	5	25	67	9	8.9	.224
Minor	League Totals	10-17	4.38	89	29	0	0	7	252.2	260	146	123	19	17	77	185	21	6.6	.265

MARZI, ANTHONY PITCHER

 HEIGHT: 6-1
 BATS: L
 BORN: 11/27/1992 in Berlin, CT

 WEIGHT: 205
 THROWS: L
 RESIDES: Berlin, CT

ORIGINALLY SIGNED BY: Yankees as undrafted free agent, February 1, 2015. SCHOOL: University of Connecticut (CT)

HOW OBTAINED: Signed as a minor league free agent July 1, 2017.

2018: Split the season between Class-A Ft. Myers and Double-A Chattanooga, he went 1-9 with an 4.62 ERA (109.0 IP, 56 ER) with 35 walks and 91 strikeouts in 28 games...2017: Signed with the New Britain Bees of the Independent Atlantic League at the beginning of the season, his second season with the Bees...signed by Twins as a minor league free agent July 1...reported to Single-A Cedar Rapids and pitched as a member of the starting rotation...allowed two earned runs-or-less in eight of his nine starts...transferred to Single-AFt. Myers August 29 and finished the season making one start for the Miracle...2016. Released by the Yankees organization March 20...signed with the New Britain Bees of the Independent Atlantic League...2015: Made his professional debut with the GCL Yankees 1, going 2-0 with one save while pitching 7.1 scoreless innings (314, 4BB, 7/6) in six relief appearances...opponents hit. 120 (3-for-25)...AMATEUR CAREER: Played four seasons at UConn where le was 15-22 with a 3.13 ERA and 217 strikeouts in 299 career innings (104 ER)...in the 2013 Big East Champish game against Notre Dame threw 9.0 innings and allowed one run on four hits in a 8-1 wim...PERSOMAL At Berlin High was 17-5, including 9-2 with a 0.78 ERA as a senior, and was twice an All-State selection.

YEAR	TEAM	W-L	ERA	G	GS	CG	SH	SV	IP	H	R	ER	HR	HB	BB	SO	WP	K/9	BAA
2015	GCL Yankees1	2-0	0.00	6	0	0	0	1	7.1	3	0	0	0	0	4	7	0	8.6	.120
2016	New Britain (Ind.)	5-1	3.03	36	4	0	0	1	77.1	70	33	26	4	4	48	49	1	5.7	14
2017	New Britain (Ind.)	5-5	2.84	12	12	2	2	0	69.2	72	26	22	4	1	21	46	2	5.9	
	Cedar Rapids	5-2	1.98	9	9	0	0	0	54.2	42	16	12	3	8	14	36	2	5.9	.211
	Ft. Myers	0-1	1.50	1	1	0	0	0	6.0	4	1	1	0	0	2	5	0	7.5	.182
2018	Ft. Myers	1-1	2.67	6	4	0	0	0	27.0	23	8	6	1	4	5	26	1	8.7	.230
	Chattanooga	0-8	5.49	22	12	0	0	0	82.0	97	55	50	8	5	30	65	8	7.1	.286
Indep	endent League Totals	10-6	2.94	48	16	2	2	- 1	147.0	142	59	48	8	5	69	95	3	5.8	
Minor	League Totals	8-12	3.51	44	26	0	0	1	177.0	169	80	69	12	17	55	139	11	7.1	.247

MASON, RYAN PATRICK PITCHER

HEIGHT: 6-6 BATS: R BORN: 10/4/1994 in Auburn, CA
WEIGHT: 215 THROWS: R RESIDES: Auburn, CA

SIGNED BY: Elliott Strankman SCHOOL: University of California, Berkeley (CA)

HOW OBTAINED: Selected by Twins in 13th round of 2016 First-Year Player Draft.

2018: Spent the season between Single-A Cedar Rapids and Single-A Ft. Myers, he went 10-3 with an 2.77 ERA (74.2 IP, 23 ER) with 12 walks and 67 strikeouts...
2017: Spent the entire season with Single-A Cedar Rapids working in relief...finished with eight holds, second most in the Midwest League...PERSUNAL: Attended
University of California, Berkeley from 2013-16...combined in four seasons for a 3.24 ERA (26.3.2 IP, 95 ER) with 64 walks and 135 strikeouts...graduate of Placer High
School in Auburn, CA...as a senior was 9-0 with a 1.36 ERA and 99 strikeouts, setting a school record with isix consecutive complete games...helped lead Placer High
School to the 2012 Pioneer Valley League title...threw a no-hitter and a one-hitter as a high school sophomore, finishing that year with a 2.26 ERA and 61 strikeouts
in 59.0 innings...earmed 2010 all-league honors and was selected his school's Male Athlete of the Year...in the summer of 2011 was a member of the Colorado Rockies
Scout Team and was selected to the All-Star Scout Team among Sacramento and Bay Area teams, as well as invited to the Rawlings NorCal World Series team for
Sacramento, the Area Code Games in Stockton and the Hard 90 Showcase in Granite Bay.

YEAR	TEAM	W-L	ERA	G	GS	CG	SH	SV	IP	Н	R	ER	HR	НВ	BB	SO	WP	K/9	BAA
2016	Elizabethton	3-2	5.33	11	9	1	0	-1	49.0	58	31	29	5	3	- 8	32	5	5.9	.297
2017	Cedar Rapids	1-2	2.01	29	0	0	0	0	49.1	54	15	11	1	1	11	43	9	7.8	.280
2018	Cedar Rapids	1-0	1.80	3	0	0	0	2	5.0	3	1	1	0	1	0	5	0	9.0	.188
	Ft. Myers	9-3	2.84	36	0	0	0	5	69.2	70	23	22	5	7	12	62	5	8.0	.271
Minor	League Totals	14-7	3.28	79	9	4800	0	8	173.0	185	70	63	11	12	31	142	19	7.4	.279

MATEO, YORDIN PITCHER

BATS: R BORN: 12/10/2000 in Pedro Santana, DR HEIGHT: 6-1 WEIGHT: 165 THROWS: R RESIDES: Pedro Santana, DR

SIGNED BY: Manuel Luciano SCHOOL -

HOW OBTAINED: Signed as an undrafted free agent, July 3, 2017.

W-L ERA G GS SH BB SO CG BAA 2018 DSL Twins 3-1 3.26 12 0 38.2 33 18 14 14 28 5 6.5 .231

MILLA, LUIS JOSE OUTFIELDER

HEIGHT: 6-0 BORN: 9/5/1998 in Barquisimeto, VZ BATS- I WEIGHT: 175 THROWS: R **RESIDES:** Barquisimeto, VZ

SIGNED BY: Fred Guerrero SCHOOL: - -

HOW OBTAINED: Signed as an undrafted free agent, August 16, 2017. YEAR TEAM AVG G AB R H 2B HR RBI SF HB OBP OPS 3B SH RR Sn SB CS 31 2018 DSL Twins .301 52 3 39 391

9

MIRANDA, JOSE FRANCISCO INFIELDER BORN: 6/29/1998 in Vega Alta, PR HEIGHT: 6-2 BATS: R

26 1 2 26

9

.842

WEIGHT: 180 THROWS: R RESIDES: Vega Alta, PR SIGNED BY: Freddie Thon SCHOOL: Leadership Christian Academy (PR)

51 173

HOW OBTAINED: Selected by Twins in Lottery Round B (73rd overall) of 2016 First-Year Player Draft.

2018: Spent the season between Single-A Cedar Rapids and Single-A Ft. Myers, played in 131 games hit .264 (133-for-503) with 27 doubles, one triple, 16 home runs and 31 walks...2017: Spent entire season with Rookie Elizabethton...tied for Appalachian League lead with 11 home runs...posted a 10.29 plate appearance-perstrikeout rate, third best in the Appy League and his 1/20.27 HR/AB ratio was second best in Appy League...named an Appy League Postseason All-Star and a MiLB. com Organizational All-Star...PERSONAL: Miranda was ranked as the 113th best prospect from Puerto Rico in the draft by Baseball America...was a member of the Team Puerto Rico squad that won a gold medal at the 14-U World Championships and a gold medal at the 16-U World Championships...also won back-to-back MVPs as a member of the USSSA Elite World Series Championship team...was also recognized as the Rookie of the Year at the Liga de Béisbol Juvenil Double-A de Puerto Rico (Double-A Youth Baseball League of Puerto Rico) in 2014...in 2015, was named the champion bat at the Double-A Youth League with a batting average of .664.

YEAR	TEAM	AVG	G	AB	R	H	2B	3B	HR	RBI	SH	SF	НВ	BB	SO	SB	CS	OBP	OPS
2016	GCL Twins	.227	55	185	14	42	7	1	1	20	2	3	4	19	36	4	5	.308	.600
2017	Elizabethton	.283	54	223	43	63	8	2	11	43	0	3	5	16	24	2	3	.340	.824
2018	Cedar Rapids	.277	204	401	52	111	22	1	13	72	0	6	6	26	51	0	1	.326	.760
	Ft. Myers	.216	27	102	9	22	5	0	3	10	0	0	6	5	11	0	2	.292	.645
Minor	League Totals	.261	240	911	118	238	42	4	28	145	2	12	21	66	122	6	11	.322	.730

MOLINA. DEREK PITCHER

HEIGHT: 6-3 BATS: L BORN: 7/27/1997 in Atwater, CA WEIGHT: 206 THROWS: R **RESIDES:** Atwater, CA

SIGNED BY: Michael Quesada SCHOOL: Merced College (CA)

MOLINA DODERT ALEONEO

HOW OBTAINED: Selected by Twins in 14th round of 2017 First-Year Player Draft.

AMATEUR CAREER: Attended Merced College and was named the Central Valley Conference MVP this past season for the Blue Devils..hit .356 with 36 RBI and 11 stolen bases...also finished with a 2-0 record on the mound with four saves and a 0.95 ERA...recorded 43 strikeouts in 28.1 innings in 2017.

YEAR	TEAM	W-L	ERA	G	GS	CG	SH	SV	IP	H	R	ER	HR	НВ	BB	SO	WP	K/9	BAA
2017	GCL Twins	1-0	1.08	10	2	0	0	4	16.2	12	2	2	0	0	3	21	5	11.3	.203
2018	Elizabethton	0-0	2.70	8	0	0	0	3	13.1	8	5	4	0	1	8	21	1	14.2	.163
	Cedar Rapids	3-0	2.83	16	0	0	0	2	35.0	25	13	11	9	9	16	47	4	12.1	.194
Minor	League Totals	4-0	2.35	34	2	0	0	9	65.0	45	20	17	0	1	27	89	10	12.3	.190

MILL	.INA, KUDEKI ALI	LUMON																LAII	LHEK
WEIGH SIGNE	T: 5-11 IT: 175 D BY: Jose Leon IBTAINED: Signed as	an undrafti	I	ATS: S HROWS CHOOL: agent. J		2013.							nta Car Icon, VZ	don, Falc	con, VZ				
		AVG	G	AB	R	H	2B	3B	HR	RBI	SH	SF	НВ	BB	SO	SB	CS	OBP	OPS
2014	DSL Twins	.206	43	141	14	29	7	2	0	- 11	0	0	2	20	25	3	2	.313	.597
2015	GCL Twins	.235	37	119	11	28	4	0	1	15	0	0	2	7	16	4	0	.289	.583
2016	Elizabethton	.135	25	74	6	10	1	0	0	5	0	0	2	4	16	0	0	.200	.349
2017	Elizabethton	.253	25	83	8	21	3	1	2	12	1	1	0	3	11	0	0	.276	.662
2018	Elizabethton	.231	18	65	4	15	1	0	2	17	0	0	0	4	9	0	0	.275	614
	Cedar Rapids	.133	5	15	2	2	0	0	0	1	0	0	1	0	5	0	0	.125	.258
	Ft. Myers	.071	4	14	0	1	0	0	0	0	0	0	0	0	2	0	0	.071	.143
Minor	League Totals	.207	157	511	45	106	16	3	5	61	. 1	2	6	38	84	7	2	.269	.549

MONTERO, MICHAEL	FRANCIS	CO															PIT	CHER
HEIGHT: 6-3 WEIGHT: 190 SIGNED BY: Jose Leon HOW OBTAINED: Signed as	an undraf	TI S	ATS: R HROWS CHOOL: agent. J	35	016.					6/2000 : Valend	in Vale cia, VZ	ncia, V	Z					
YEAR TEAM	W-L	ERA	G	GS	CG	SH	SV	IP	H	R	ER	HR	HB	BB	SO	WP	K/9	BAA
2017 DSL Twins	4-1	2.78	13	13	1	0	- 0	58.1	44	21	18	3	5	12	64	3	9.9	.208
2018 GCL Twins	4-1	2.41	12	1	0	0	1	33.2	26	12	9	1	6	10	21	2	5.6	.210
Minor League Totals	8-2	2.64	25	14	1	0	1	92.0	70	33	27	4	11	22	85	11	8.3	.208

MON	ITESINO, ARIEL																	INFIE	LDER
WEIGH Signe	T: 5-10 IT: 188 D BY: Fred Guerrero IBTAINED: Signed as a	n undrafte	T S	ATS: S HROWS CHOOL agent, I	.001	2013.				ORN: 9/ Esides			o, DR						
YEAR		AVG	G	AB	R	Н	2B	3B	HR	RBI	SH	SF	НВ	BB	SO	SB	CS	OBP	OPS
2013	DSL Twins	.270	23	74	10	20	2	3	1	11	1	0	3	12	19	8	2	.393	.812
2014	GCL Twins	.165	43	109	15	18	4	1	0	10	1	1	0	10	24	10	3	.233	.453
2015	Elizabethton	.200	13	45	3	9	2	0	0	5	0	0	0	5	9	1	1	.280	.524
	GCL Twins	.243	28	74	17	18	3	0	1	10	2	2	1	11	6	3	2	.341	.665
2016	Elizabethton	.299	47	187	33	56	4	1	0	13	1	1	0	13	34	7	6	.343	.675
2017	Cedar Rapids	.185	45	151	14	28	7	2	0	5	3	3	0	16	40	3	3	.259	.517
	Elizabethton	.257	35	113	21	29	5	1	3	19	0	2	0	16	18	2	2	.344	.742
	Ft. Myers	.400	2	5	0	2	0	0	0	1	0	0	0	1	1	0	0	.500	.900
2018	Elizabethton	.333	9	35	8	11	3	0	0	5	0	0	1	1	5	3	1	.371	.796
	Cedar Rapids	.184	31	98	12	18	5	1	1	4	2	0	1	7	24	3	0	.245	.531
Minor	League Totals	.235	276	889	133	209	35	9	6	83	10	9	6	92	180	40	20	.308	.623

MORALES, JEFERSON DANIEL		

HEIGHT: 5-8 BATS: R BORN: 5/13/1999 in La Victoria, VZ WEIGHT: 170 THROWS: R RESIDES: La Victoria, VZ SIGNED BY; Oswaldo Troconis SCHOOL: - -

HOW OBTAINED: Signed as an undrafted free agent, October 6, 2016.

2018: Began professional career with DSL Twins...ranked third in the DSL in OBP and seventh in OPS.

YEAR	TEAM	AVG	G	AB	R	H	2B	3B	HR	RBI	SH	SF	HB	BB	SO	SB	CS	OBP	OPS
2017					fiend	D	ID NOT	PLAY -	- INJUR	ED (rig	ht knee)		= 3					2000
2018	DSL Twins	.303	53	178	44	54	15	6	1	22	0	0	13	41	29	17	11	.466	.937
Minor	League Totals	.303	53	178	44	54	15	6	1	22	0	0	13	41	29	17	11	.466	.937

MORAN, JOVANI PITCHER

 HEIGHT: 6-1
 BATS: L
 BORN: 4/24/1997 in Mayaguez, PR

 WEIGHT: 167
 THROWS: L
 RESIDES: Sabana Grande, PR

SIGNED BY: Freddie Thon
SCHOOL: Carlos Beltran Academy (PR)
HOW OBTAINED: Selected by Twins in 7th round of 2015 First-Year Player Draft.

2018: Spent the season between Single-A Cedar Rapids and Single-A Ft. Myers, went 9-3 with an 2.25 ERA (76.0 IP, 29 ER) with 35 walks and 107 strikeouts... 2017: Spent entire season with Rookie Elizabethton...allowed two runs (one earned), both in the same game...allowed 18 baserunners and struck out 45 in 24.2 innings... retired all 12 batters he faced -- striking out seven -- while earning the save in both of his two playoff appearances...2016: Missed season recovering from left elbow surgery...PERSONAL: Was rated as the second best prospect out of Puerto Rico, and the 300th overall prospect, by Baseball America entering the 2015 Draft...attended the Carlos Beltran Baseball Academy in Puerto Rico and was a University of South Florida recruit.

YEAR	TEAM	W-L	ERA	G	GS	CG	SH	SV	IP	Н	R	ER	HR	НВ	BB	SO	WP	K/9	BAA
2015	GCL Twins	0-2	4.12	6	6	0	0	0	19.2	16	9	9	0	1	9	17	2	7.8	.219
2016		Series .					D	ID NO	T PLAY -	NJURE	D								
2017	Elizabethton	3-1	0.36	11	0	0	0	0	24.2	12	2	1	1	0	6	45	4	16.4	.145
2018	Cedar Rapids	3-2	2.03	22	1	0	0	4	44.1	25	11	10	1	1	27	70	6	14.2	.169
	Ft. Myers	6-1	2.56	15	0	0	0	4	31.2	20	10	9	1	3	8	37	2	10.5	.179
Minor	League Totals	12-6	2.17	54	7	0	0	8	120.1	73	32	29	3	5	50	169	14	12.6	.175

MORENO, DANNY AL	EXANDER	1															PIT	CHER
HEIGHT: 6-1			ATS: R	e Suit							99 in H	iguerot	e, VZ		3010			
WEIGHT: 180		T	HROWS	: R				RI	ESIDES:	Buroz,	, VZ							
SIGNED BY: Jose Leon		S	CHOOL															
HOW OBTAINED: Signed as	an undraf	ted free a	egent, J	uly 3, 2	017.													
YEAR TEAM	W-L	ERA	G	GS	CG	SH	SV	IP	Н	R	ER	HR	HB	BB	SO	WP	K/9	BAA
2018 DSI Twins	0-0	1 14	18	1	0	0	7	23.2	13	Δ	3	0	3	Δ	21	Δ	8.0	157

MORIN, MICHAEL [MIKE]

PITCHER

CATCHER

SEE PAGES 96-97

SEE PAGE 100

NAVAS, JUNIOR ALBE	RTO																PIT	CHER
HEIGHT: 6-4 WEIGHT: 185 SIGNED BY: Marlon Nava HOW OBTAINED: Signed as	an undraf	TI S	ATS: R HROWS CHOOL: igent, J	1	016.				ORN: 9/8 Esides:				VZ					
YEAR TEAM	W-L	ERA	G	GS	CG	SH	SV	IP	Н	R	ER	HR	HB	BB	SO	WP	K/9	BAA
2017 DSL Twins	4-0	0.00	11	2	0	0	2	18.2	14	5	0	0	2	10	14	4	6.8	.206
2018 GCL Twins	0-0	1.38	8	0	0	0	1	13.0	13	2	2	0	3	2	10	2	6.9	.283
Minor League Totals	4-0	0.57	19	2	0	0	3	31.2	27	7	2	0	5	12	24	6	6.8	.237

NEFF,	ZACH PETER																	PIT	CHER
HEIGHT:	6-1		В	ATS: L		2			B(DRN: 3/	14/199	6 in Be	lleville,	IL					1033
WEIGHT:	195		TI	HROWS:	L				RI	SIDES									
SIGNED I	BY: Derrick Dunbar		S	CHOOL:	Missis	sippi S	tate Ur	niversit	v (MS)										
HOW OB	TAINED: Selected by	Twins in																	
YEAR 1	ГЕАМ	W-L	ERA	G	GS	CG	SH	SV	IP	Н	R	ER	HR	HB	BB	SO	WP	K/9	BAA
2018 I	Elizabethton	3-2	4.87	14	0	0	0	5	20.1	21	14	11	3	0	6	22	1	9.7	.263
	Cedar Rapids	1-0	0.00	2	0	0	0	0	4.2	- 1	0	0	0	0	0	4	0	7.7	.067
Minor L	eague Totals	4-2	3.96	16	n	n	n	5	25 0	22	14	11	3	0	6	26	1	94	.232

NICOLINO, JUSTIN BRIAN

PITCHER

SEE PAGES 101-102

NUÑ	EZ, ALBERONI																	OUTFIE	LDER
SIGNE	T: 6-1 HT: 180 D BY: Fred Guerrero DBTAINED: Signed as a	ın undrafte	I	ATS: R HROWS CHOOL: agent, J	7.5	016.							nto Dom go Norte	ningo Cei , DR	ntro, DR				
YEAR	TEAM	AVG	G	AB	R	Н	2B	3B	HR	RBI	SH	SF	HB	BB	SO	SB	CS	OBP	OPS
2017	DSL Twins	.352	48	165	35	58	9	7	3	38	0	5	3	20	35	11	8	.420	.965
2018	GCL Twins	.189	46	164	17	31	6	1	1	19	2	1	0	9	53	2	2	.250	.486
Minor	League Totals	.271	94	329	52	89	15	8	4	57	2	6	3	29	88	13	10	.330	.731

OBER, BAILEY **PITCHER**

HEIGHT: 6-8 BATS: R BORN: 7/12/1995 in Huntersville, NC THROWS: R WEIGHT: 215 **RESIDES:** Cornelius, NC

SIGNED BY: Seth Moir SCHOOL: College of Charleston (SC) HOW OBTAINED: Selected by Twins in 12th round of 2017 First-Year Player Draft.

AMATEUR CAREER: Posted a 7-2 record with a 4.50 ERA and 73 strikeouts in 56 innings of work as a redshirt junior in 2017 with College of Charleston...in 10 starts surrendered a career-low 11 walks while going 5-0 at home...compiled a 24-9 record with a 2.91 ERA and 254 strikeouts in 259.2 innings over the course of his career at the College of Charleston...in his freshman season compiled a 10-3 record with a 1.52 ERA and 85 strikeouts...named 2014 NCBWA National Freshman Pitcher of the Year...was also named the 2014 CAA Rookie of the Year and CAA Tournament Most Outstanding Player while helping the Cougars advance to the Super Regionals for the second time...the 2016 All-CAA Second Team selection is tied for second in the program record book with 24 career victories, and also ranks third in strikeouts (254), fourth in ERA (2.91), seventh in innings pitched (259.2), and eighth in winning percentage (.727)...PERSONAL: Was originally selected by the Los Angeles Dodgers in the 23rd round of the 2016 First-Year Player Draft, but elected to return to the College of Charleston for the 2017 season.

YEAR	TEAM	W-L	ERA	G	GS	CG	SH	SV	IP	Н	R	ER	HR	НВ	BB	SO	WP	K/9	BAA
2017	Elizabethton	2-2	3.21	6	4	0	0	0	28.0	24	10	10	2	2	3	35	2	11.3	.229
2018	Cedar Rapids	7-1	3.84	14	14	0	0	0	75.0	71	32	32	7	0	9	88	1	10.6	.249
Minor	League Totals	9-3	3.67	20	18	0	0	0	103.0	95	42	42	9	2	12	123	3	10.7	.244

OLSEN, JON **PITCHER**

HEIGHT: 6-2 BATS: R BORN: 5/13/1997 in Lorna Linda, CA RESIDES: --

WEIGHT: 190 THROWS: R SCHOOL: UCLA SIGNED BY: Seth Moir

HOW OBTAINED: Selected by Twins in 12th round of 2018 First-Year Player Draft.

YEAR TEAM W-L GS CG SH SV R HR BB SO K/9 BAA 2018

DID NOT PLAY - RIGHT ELBOW INJURY

OLSON, BRIAN GRANT CATCHEI

BORN: 1/21/1993 in Renton, WA

HEIGHT: 6-0 BATS: R
WEIGHT: 171 THROWS: R
SIGNED BY: Trevor Brown SCHOOL: Seattle Univ

THROWS: R
SCHOOL: Seattle University (WA)

HOW OBTAINED: Selected by Twins in 34th round of 2015 First-Year Player Draft.

2018: Spent the season with Double-A Chattanooga, hit .207 (12-for-58) with three RBI and eight walks...2017: Began season with Single-A Ft. Myers...placed on disabled list to begin the season with a left thumb sprain...made rehab appearances with GCL Twins and was reinstated from disabled list August 7...transferred to Double-A Chattanooga August 18...2016: Appeared in games with four Twins affiliates...Spent most time with Single-A Cedar Rapids as the clubs catcher...also saw time at first base with the GCL Twins...2016: Began professional career with the GCL Twins...transferred to Rookie Elizabethon July 31...PERSONAL. Attended Seattle University from 2012-15...hit .267 (55-for-206) with 27 runs, 14 doubles, one triple, three home runs, 29 RBI, 38 walks and two stolen bases as a senior in 2015...named First-Team All-WAC as a junior in 2014 after hitting, 320 (65-for-203) with 15 doubles, two triples, three home runs and 47 RBI...graduate of Tahoma High School where he was a three year varsity starter for the Bears...helped the team reach the state playoffs at Safeco Field his sophomore year and the preliminary rounds his junior and senior years...named All-State catcher in 2011 by The Seattle Times and named First-Team All-Division in 2009 and 2011...made the division's second team in 2010...was also given the Underclassman Award, the 2009 Batting Championship and Gold Gloves in 2010 and 2011...hit .485 his sophomore year, and helped the Bears win all but one league game his senior year...was given the All-Academic award his three years on the varsity team...played with the JBA Cubs from 2009 to 2011...was the team captain all three years and helped the team win the Connie Mack State Championships in 2009...played in the Area Code Games, Mariner Cup Fall team, Perfect Game All World team and the Arizona Fall Classic in addition to trying out for BBNW Team USA.

YEAR	TEAM	AVG	G	AB	R	Н	2B	3B	HR	RBI	SH	SF	НВ	BB	SO	SB	CS	OBP	OPS
2015	GCL Twins	.273	17	55	11	15	1	1	0	3	0	1	2	12	10	0	0	.414	.741
	Elizabethton	.333	15	51	9	17	3	0	2	8	0	0	0	7	8	0	0	.414	.924
2016	Cedar Rapids	.211	21	76	13	16	6	0	0	10	0	1	0	7	24	0	0	.274	.563
	GCL Twins	.217	10	23	1	5	3	0	0	0	0	0	0	5	9	0	0	.357	.705
	Ft. Myers	.250	15	32	2	8	2	0	0	3	1	1	0	5	9	0	1	.342	.655
	Rochester	.000	1	3	0	0	0	0	0	0	0	0	0	0	0	0	0	.000	.000
2017	GCL Twins	.156	11	32	1	5	1	1	0	6	0	0	1	2	7	0	0	.229	.479
	Ft. Myers	.300	3	10	1	3	0	0	0	0	0	0	0	0	3	0	0	.300	.600
	Chattanooga	.200	5	15	1	3	1	0	0	1	0	0	2	0	9	0	0	.294	.561
2018	Chattanooga	.207	17	58	8	12	1	0	0	3	1	0	0	8	19	0	0	.303	.527
Minor	League Totals	237	115	355	47	84	18	2	2	34	2	3	5	46	98	n	01.	330	646

OLT, MICHAEL GEORGE INFILDER

HEIGHT: 6-2 BATS: R BORN: New Haven, CT
WEIGHT: 210 THROWS: R RESIDES: - SCHOOL: University of Connecticut. CT

SIGNED BY: -- SCHOOL: University of Connecticut, CT HOW OBTAINED: Signed as a minor league free agent on January 16, 2019

2018: Was in the Red Sox system, appearing in 74 games between Triple-A and Double-A Portland while batting .214/.346/.412 with 37 runs, 14 doubles, 11 home runs, 28 RBI and 45 walks...did not appeared in a game until July 20 after landing on the disabled list with abdominal inflammation...2017: Played for Double-A Portland, in 113 games, hit .245 (96-for-392) with 23 doubles, two triples, 16 home runs, 57 RBI and 48 walks...2016: Split the season between Double-A San Antonio and Triple-A El Paso, hit a combined .253 (42-for-166) with nine doubles, five home runs, 25 RBI and 31 walks in 52 games...2015: Split the season between Double-A Tennessee and Triple-A lowa, hit a combined .273 (60-for-220) with 16 doubles, one triple, nine home runs and 23 walks in 62 games...2014: participated in the second-annual Cubs Rookie Development Program in January, as well as the Cubs Convention...represented by the Wasserman Media Group... began his first full season with Chicago...recorded double-digit home run campaigns in three of his four minor league seasons...2013: traded by the Texas Rangers with a player to be named later (Neil Ramirez on Aug. 23, 2013), C.J. Edwards and Justin Grimm to the Chicago Cubs for Matt Garza on July 22...2012: entered the campaign ranked as the Rangers second-best prospect by Baseball America... made his Major League debut on Aug. 2, 2012 at age 23 and went on to bat .152 (5-for-33) with a double and five RBI in 16 games...selected as the Rangers Tom Grieve Minor League Player of the Year after leading all Double-A players in home runs (28) and OPS (.977) in the Texas League... named Rangers Minor League Player of the Month for May, batting .333 (33-for-99) with 17 walks, seven doubles, five homers, and 23 RBIs in 26 games... played for the U.S. squad in the 2012 Futures Game at Kauffman Stadium during All-Star Weekend...2011: named the Arizona Fall League All-Prospect team after leading the circuit in home runs (13), RBIs (43), total bases (81) and slugging (.764)... left Connecticut as the program's all-time home run leader with 44... 2010: Selected by the Texas Rangers in the first round (No. 49 overall) of the 2010 First-Year Player Draft out of the University of Connecticut... he was named to the Carolina League's postseason All-Star game Entered the Draft rated by Baseball America as the third-best overall college defender...graduated from Branford (Connecticut) High School, where he was a four-year letter-winner and three-time All-State selection.

YEAR	TEAM	AVG	G	AB	R	Н	2B	3B	HR	RBI	SH	SF	HB	BB	\$0	SB	CS	OBP	OPS
2010	Spokane	.293	69	263	57	77	16	1	9	43	0	3	4	40	77	6	0	.390	.854
2011	Myrtle Beach	.267	69	240	39	64	15	0	14	42	0	3	1	48	70	0	1	.387	.891
	AZL Rangers	.214	4	14	2	3	0	. 0	1	4	0	0	0	1	5	0	0	.267	.695
	Surprise	.349	27	106	27	37	5	0	13	43	0	3	3	15	36	0	1	.433	1.197
2012	TEXAS	.152	16	33	2	5	1	0	0	5	0	2	0	5	13	1	1	.250	.432
	Frisco	.288	95	354	65	102	17	1	28	82	0	1	4	61	101	4	0	.398	.977
2013	Round Rock	.213	65	230	37	49	15	0	11	32	0	2	1	35	89	0	0	.317	.739
	lowa	.168	39	131	11	22	3	1	3	8	0	1	0	20	37	0	0	.276	.551
	Frisco	.333	3	12	1	4	2	0	1	2	0	0	0	0	6	0	0	.333	1.083
2014	CHICAGO-NL	.160	89	225	23	36	8	0	12	33	0	5	3	25	100	0	1	.248	.604
	lowa	.302	28	106	16	32	9	0	7	24	0	- 1	0	8	33	1	0	.348	.933
2015	CHICAGO-AL	.203	24	79	6	16	0	0	3	4	0	0	0	7	29	0	1	.267	.584
	CHICAGO-NL	.133	6	15	- 1	2	0	0	- 1	- 1	0	0	1	0	6	0	0	.188	.521
	Iowa	.265	59	211	30	56	14	0	9	25	0	1	2	20	71	0	1	.333	.793
	Tennessee	.444	3	9	5	4	2	1	0	0	0	0	0	3	4	0	0	.583	1.472
2016	El Paso	.200	3	5	0	1	0	0	0	0	0	0	0	0	3	0	0	.200	.400
	San Antonio	.255	49	161	25	41	9	0	5	25	0	- 1	0	31	55	1	0	.373	.777

INFIELDER

OLT. continued... 2017 Portland 392 51 96 23 2 57 2 4 48 117 0 .332 768 245 16 0 2018 Pawtucket 224 71 228 37 51 14 0 11 27 1 3 45 86 0 0 .357 787 .000 3 0 0 0 0 0 0 4 0 0 .083 083 Portland 0 1 1 Minor League Totals 254 673 2366 376 602 139 6 115 372 2 17 20 360 758 12 2 .355 .819 28 **Major League Totals** 168 135 352 32 59 9 0 16 43 2 4 37 148 1 3 .250 580

OZORIA. DANIEL INFIELDER HEIGHT: 5-9 BATS- I BORN: 8/24/2000 in Santo Domingo, DR WEIGHT: 140 THROWS: R RESIDES: Boca Chica, DR SIGNED BY: Domingo Garcia (Angels) SCHOOL: -

HOW OBTAINED: Trade with Los Angeles-AL in exchange for reliever John Curtiss, January 15, 2018 YEAR TEAM AVG HR RBI SH HB BB SO **NRP** OPS G AB R Н 2R 3B SF SB CS 2017 **DSL Angels** .247 60 219 54 3 0 2 2 6 42 10 .332 2018 **AZL Angels** .193 49 197 14 38 3 1 0 12 0 0 2 56 6 6 .243 .461 0 Orem Owlz .333 2 3 1 1 0 0 0 0 0 0 0 1 0 .500 .833 Minor League Totals 222 419 n 2 2 8 16 293 556 111 46 93 9 4 34 35 99 27

PALM, TYLER **PITCHER**

HEIGHT: 6-9 BATS: R BORN: 12/10/1994 in West Branch, MI WEIGHT: 226 THROWS: R RESIDES: - -

SIGNED BY: Billy Milos SCHOOL: Oakland University (MI)

HOW OBTAINED: Signed as an undrafted free agent, June 13, 2018. ERA W-L G GS CG SV ER HR HB BB SO WP K/9 BAA Elizabethton 2-2 4.06 0 0 51.0 60 23 23 11 45 6 70 .306

PAUL, CHRISTOPHER DANA [CHRIS] HEIGHT: 6-2 BORN: 10/12/1992 in Irvine, CA RATS. R

WEIGHT: 200 RESIDES: Aliso Viejo, CA SCHOOL: University of California - Berkeley (CA) SIGNED BY: Elliott Strankman

HOW OBTAINED: Selected by Twins in 6th round of 2015 First-Year Player Draft.

2018: Spent the season with Double-A Chattanooga, in 92 games, hit .254 (86-for-338) with 48 RBI and 21 walks...2017: Spent season with Single-A Ft. Myers...placed on disabled list May 31 with a left wrist sprain...made rehab appearances with GCL Twins and reinstated from DL August 14...played for Surprise in the Arizona Fall League hitting .292 (21-for-72) with three doubles, a triple, two home runs and 10 RBI in 18 games...2016: Began season with Single-A Cedar Rapids...transferred to Single-A Ft. Myers April 14 and finished the season with the Miracle...on disabled list two times with Miracle, July 1-13 and August 16 to end of season...2015: Began season with Rookie Elizabethton...named Twins minor league Player of the Week August 7 after hitting .357 (10-for-28) with three doubles, two home runs and 12 RBI in six games for the E-Twins...transferred to Single-A Cedar Rapids August 9...placed on disabled list August 21; reinstated September 2...PERSONAL: Attended the University of California-Berkeley...was a First-Team All-Pac-12 selection his senior season for the Bears in 2015 after hitting .325 (66-for-203) with nine home runs and a team-high 45 RBI...was twice named Pac-12 Player of the Week in 2015...in four seasons with Cal. hit .236 (151-for-563) with 27 doubles, seven triples, 18 home runs and 12 stolen bases in 166 games...attended Laguna Beach High School where he hit .495 as a senior and was the Orange Coast League MVP as a sophomore.

YEAR	TEAM	AVG	G	AB	R	Н	2B	3B	HR	RBI	SH	SF	НВ	BB	SO	SB	CS	OBP	OPS
2015	Elizabethton	.302	21	86	12	26	7	0	3	16	0	0	6	4	15	2	0	.375	.863
	Cedar Rapids	.244	12	45	3	11	3	1	0	5	0	0	2	0	13	0	0	.277	.633
2016	Cedar Rapids	.346	7	26	6	9	1	1	0	4	0	0	0	3	6	0	0	.414	.876
	Ft. Myers	.219	92	338	33	74	14	3	2	36	2	5	5	22	86	4	0	.273	.569
2017	GCL Twins	.167	3	12	2	2	1	0	0	0	0	0	0	1	2	0	1	.231	.481
	Ft. Myers	.328	61	238	35	78	18	2	4	32	1	3	7	15	44	1	5	.380	.851
2018	Chattanooga	.254	92	338	48	86	22	1	6	48	0	3	4	21	75	2	0	.303	.682
Minor	League Totals	.264	288	1083	139	286	66	8	15	141	3	- 11	24	66	241	9	6	.318	.699

PEARSON. JACOB TAYLOR OUTFIELDER

HEIGHT: 6-1 BATS: L BORN: 6/1/1998 in West Monroe, LA WEIGHT: 185 THROWS: R RESIDES: West Monroe, LA ORIGINALLY DRAFTED BY: Angels in 3rd round of 2017 First-Year Player Draft. SCHOOL: West Monroe High School (LA) HOW OBTAINED: Trade with Los Angeles-AL in exchange for international bonus pool money, December 6, 2017.

2017: Traded to Minnesota December 6 in exchange for international bonus pool money...PERSONAL: 2017 Louisiana Gatorade Player of the Year and MVP of the LSWA's Class 5A All-State team...committed to Mississippi State and switched commitment to LSU prior to senior season...batted .519 as a senior, his second consecutive season with an average of .500 or better, and hit 12 home runs during West Monroe's run to a Class 5A runner-up finish this season...was named The News-Star's All-NELA Player of the Year...

YEAR	TEAM	100 mm	AVG	G	AB	R	Н	2B	3B	HR	RBI	SH	SF	НВ	BB	SO	SB	CS	OBP	OPS
2017	AZL Angels		.226	40	155	20	35	7	1	0	13	4	0	2	15	37	5	3	.302	.586
2018	Cedar Rapids		.237	78	279	51	66	12	3	7	36	1	1	2	29	69	6	5	.312	.688
Minor	League Totals	ail	.233	118	434	71	101	19	4	. 7	49	5	. 1	4	44	106	.11	8	.308	.652

PENA, YELINSON JEROMI INFIELDER

 HEIGHT: 5-11
 BATS: R
 BORN: 9/16/2000 in Santo Domingo Centro, DR

 WEIGHT: 175
 THROWS: R
 RESIDES: Santo Domingo Centro, DR

SIGNED BY: Eury Luis SCHOOL: --

HOW OBTAINED: Signed as an undrafted free agent, July 6, 2017.

AVG G AB 2B 3B BB OPS R 2018 DSI Twins 27 21 3 0 0 0 17 17 3 368 641 239 88 10 1 3

PEREZ, ALEXANDER [ALEX] INFIELDER

 HEIGHT: 5-10
 BATS: L
 BORN: 10/24/1992 in Miami, FL

 WEIGHT: 180
 THROWS: R
 RESIDES: Miami, FL

SIGNED BY: Ricky Taylor SCHOOL: Virginia Tech (VA)
HOW OBTAINED: Selected by Twins in 23rd round of 2015 First-Year Player Draft.

2018: Split the season between Single-A Ft. Myers, Double-A Chattanooga and Tirple-A Rochester, hit. 242 (82-for-339) with 11 doubles, two triples, 34 RBI and 41 walks...2016: Began season with Single-A Ft. Myers...transferred to Double-A Chattanooga June 23...2015: Began season with Single-A Gedar Rapids...transferred to Double-A Chattanooga June 23...2015: Began season with Single-A Edar Rapids...transferred to Single-A Ft. Myers...transferred to Double-A Chattanooga June 23...2015: Began season with Single-A Gedar Rapids...transferred to Single-A Ft. Myers June 10...2015: Began season with Single-A Gedar Rapids...transferred to Single-A Ft. Myers...transferred to Bouble-A Chattanooga June 23...2015: Began season with Single-A Gedar Rapids...transferred to Single-A Ft. Myers...transferred to Single-A Ft. Myers June 10...10 Single-A Ft. Myers June 1

YEAR	TEAM	AVG	G	AB	R	Н	2B	3B	HR	RBI	SH	SF	HB	BB	SO	SB	CS	OBP	OPS
2015	Elizabethton	.239	41	142	21	34	7	1	0	12	0	- 1	3	17	35	0	1	.331	.634
2016	Cedar Rapids	.262	18	61	8	16	1	1	0	10	1	1	1	14	11	0	0	.403	.714
311163	Ft. Myers	.242	69	198	21	48	6	0	0	16	9	0	0	31	41	3	1	.345	.618
2017	Ft. Myers	.252	56	202	26	51	- 7	1	0	15	0	0	2	26	49	1	3	.343	.640
	Chattanooga	.272	40	125	21	34	5	0	0	11	0	4	3	25	27	0	0	.395	.707
2018	Ft. Myers	.208	17	53	4	11	1	0	. 0	3	0	0	0	2	12	3	0	.236	.463
	Chattanooga	.249	69	241	28	60	- 8	2	0	28	0	2	2	35	55	2	0	.346	.645
	Rochester	.244	14	45	7	- 11	2	0	0	3	0	1	0	4	10	0	0	.300	.589
Minor	League Totals	.248	324	1067	136	265	37	5	0	98	10	9	11	154	240	6	6	.346	.639

PEREZ, BRYANT PITCHER

HEIGHT: 6-0 BATS: L BORN: 6/25/2000 in San Felipe, VZ

WEIGHT: 160 THROWS: R RESIDES: --

SIGNED BY: Manuel Luciano SCHOOL: - -

HOW OBTAINED: Signed as an undrafted free agent, February 23, 2018.

2018: Appeared in 10 games with DSL Twins, went 3-0 with an 1.06 ERA (34.0 IP, 4 ER) with 10 walks and 40 strikeouts

W-L G IP H HR YEAR TEAM FRA GS CG SH SV R ER HR RR Sn WP K/9 BAA 2018 DSL Twins 3-0 1.06 10 5 0 0 0 34.0 22 8 Δ 1 2 10 40 8 10.6 .182

PEREZ, J.T. PITCHER

 HEIGHT: 6-4
 BATS: L
 BORN: 10/26/1995 in Orrville, OH

WEIGHT: 215 THROWS: L RESIDES: -

SIGNED BY: Nick Venuto SCHOOL: University of Cincinnati (OH)
HOW OBTAINED: Selected by Twins in 29th round of 2018 First-Year Player Draft.

2018: Split the season between Rookie Elizabethton and GCL Twins, he appeared in 15 games, went 1-1 with an 4.57 ERA (21.2 IP and 11 ER) with 13 walks and 28 strikeouts.

CG SH SV IP YFAR TFAM W-L FRA G GS Н R FR HR HR RR Sn GCI Twins 1-0 2.31 10 0 0 0 0 11.2 14 6 3 0 5 14 0 10.8 298 Elizabethton 0 - 17 20 5 0 0 0 0 100 11 9 8 0 0 8 14 0 126 268 Minor League Totals 4.57 n .284 1-1 15 n n n 21.2 25 15 n 13 28 0 11.6

PEREZ, YEISON ROLANDO

HEIGHT: 5-11
BATS: R
WEIGHT: 200
THROWS: R
ORIGINALLY SIGNED BY: Mariners as an undrafted free agent, July 2, 2014.

SCHOOL: -SCHOOL: -SCHOOL: -SCHOOL: --

ORIGINALLY SIGNED BY: Mariners as an undrafted free agent, July 2, 2014.

HOW OBTAINED: Signed as a minor league free agent, May 26, 2016.

AVG 3B HR RBI SH SF HB BB SO SB CS **OBP** OPS AB 2014 DSL Mariners .184 .354 DSL Mariners1 .281 **DSL Twins** q DSL Twins GCL Twins Minor League Totals .315 .667 n

PHILLIPS, ALEX PITCHER

SCHOOL: Baylor University (TX)

 HEIGHT: 6-4
 BATS: R
 BORN: 12/16/1994 in Nacogdoches, TX

 WEIGHT: 230
 THROWS: R
 RESIDES: -

WEIGHT: 230 SIGNED BY: Billy Milos

SIGNED BY: Billy Milos
HOW OBTAINED: Signed as an undrafted free agent on May 8, 2018.

2018: Began professional career with Single-A Ft. Myers.

 YEAR
 TEAM
 W-L
 ERA
 G
 GS
 CG
 SH
 SV
 IP
 H
 R
 ER
 HR
 HB
 BB
 SO
 WP
 K/9
 BAA

 2018
 Ft. Myers
 1-0
 0.00
 2
 0
 0
 0
 3.1
 0
 0
 0
 0
 0
 3
 2
 15.6
 .000

PINKERTON, SETH PITCHER

HEIGHT: 6-3 BATS: R BORN: 7/26/1996 in Ogdensburg, NY

WEIGHT: 225 THROWS: R RESIDES: -SIGNED BY: Mark Wilson SCHOOL: Hartford University (CT)

HOW OBTAINED: Selected by Twins in 20th round of 2018 First-Year Player Draft.

2018: Appeared in 15 games with Rookie Elizabethton, went 1-1 with an 6.57 ERA (24.2 IP, 18 ER) with 22 walks and 28 strikeouts.

ERA G GS CG SH SV IP H R ER SO K/9 2018 Elizabethton 24.2 10.2 .256

POPPEN, SEAN RUSSELL PITCHER

HEIGHT: 6-3 BATS: R BORN: 3/5/1994 in Virginia Beach, VA
WEIGHT: 205 THROWS: R RESIDES: Chesapeake, VA

SIGNED BY: John Wilson SCHOOL: Harvard University (MA)

HOW OBTAINED: Selected by Twins in 19th round of 2016 First-Year Player Draft.

2018: Split the season between Single-A Ft. Myers and Double-A Chattanooga, went 6-9 with an 3.45 ERA (127.2 IP, 49 ER) with 39 walks and 123 strikeouts...2017: Began season with Single-A Cedar Rapids...named Midwest League Mid-Season All-Star after going 5-1, 2.80 ERA (74.0 IP, 23 ER) with 17 walks and 67 strikeouts...

Transferred to Single-A Ft. Myers July 1 and finished season with the Miracle...named Florida State League Pitcher of the Week July 16...PERSONAL: Graduate of Harvard University...played four seasons with the Crimson, posting a 4.39 ERA (211.1 IP, 103 ER) with 74 walks and 175 strikeouts in 39 appearances, 35 starts...graduate of Cape Henry Collegiate High School...four-year letterwinner at outfield and pitcher...two-time All-Tidewater Conference of Independent Schools selection...two-time all-state including a first team honor as a senior...member of two state championship teams...twe a non-hitter in the title game as a senior and member of Division I title as a senior...member of National Honor Society and National Spanish Honor Society..valedictorian of senior class...National AP Scholar...President of drama club.

YEAR	TEAM	W-L	ERA	G	GS	CG	SH	SV	IP	H	R	ER	HR	HB	BB	SO	WP	K/9	BAA
2016	Elizabethton	2-3	2.97	8	8	0	0	0	36.1	34	18	12	2	6	18	38	4	9.4	.250
	Cedar Rapids	1-1	2.12	4	3	0	0	0	17.0	11	4	4	1	0	6	19	2	10.1	.180
2017	Cedar Rapids	6-2	2.90	14	14	0	0	0	87.0	76	40	28	5	7	17	81	8	8.4	.226
	Ft. Myers	3-2	3.63	11	11	0	0	0	52.0	57	23	21	0	3	8	41	2	7.1	.277
2018	Ft. Myers	1-2	2.41	8	6	0	0	1	33.2	30	12	9	3	4	11	44	3	11.8	.236
	Chattanooga	5-7	3.83	18	14	2	0	0	94.0	88	45	40	11	6	28	79	2	7.6	.254
Minor	League Totals	18-17	3 21	63	56	2	n	- 1	320 0	296	142	114	22	26	88	302	21	8.5	244

QUE	ZADA, JOHAN RA	MON																PIT	CHER
SIGNE	T: 6-6 HT: 200 D BY: Fred Guerrero DBTAINED: Signed as	an undra	T S	ATS: R HROWS CHOOL: agent, S	9.50	er 10,	2012.					14 in Sa Doming		0.7	DR				
YEAR	TEAM	W-L	ERA	G	GS	CG	SH	SV	IP	H	R	ER	HR	HB	BB	SO	WP	K/9	BAA
2013	DSL Twins	0-1	10.29	11	5	0	0	0	14.0	14	21	16	0	2	28	12	14	7.7	.264
2014	DSL Twins	1-0	3.99	18	0	0	0	0	29.1	13	17	13	0	0	46	38	15	11.7	.135
2015	GCL Twins	2-1	3.38	19	0	0	0	7	21.1	14	9	8	1	0	12	23	13	9.7	.189
2016	Elizabethton	2-1	5.04	19	0	0	0	3	30.1	24	21	17	1	4	21	29	15	8.6	.214
2017					DI	D NOT	PLAY	- INJU	RED (rig	ht sho	ulder i	npinge	ment)						
2018	Elizabethton	2-2	2.35	12	0	0	0	2	23.0	18	8	6	0	2	12	21	2	8.2	.207
	Cedar Rapids	1-1	0.93	4	0	0	0	2	9.2	7	3	1	0	0	2	10	1	9.3	.200
Minor	League Totals	8-6	4.30	83	5	0	0	14	127.2	90	79	61	2	8	121	133	59	9.4	.197

SEE PAGE 113

RAMIREZ, RICKEY MARK PITCHER

HEIGHT: 6-0 BATS: R BORN: 10/20/1996 in Walnut Creek, CA
WEIGHT: 170 THROWS: R RESIDES: Marysville, CA

SIGNED BY: Michael Quesada SCHOOL: Fresno State University (CA)

HOW OBTAINED: Selected by Twins in 15th round of 2017 First-Year Player Draft.

2018: Split the season between Rookie-Elizabethton and Single-A Cedar Rapids, went 2-3 with an 4.28 ERA (27.1 IP, 13 ER) with 11 walks and 27 strikeouts...

AMATEUR: As a juinor made 19 appearances on the mound making 13 starts...finished seventh in the Mountain West in innings pitched (88.1) and strikeouts (68)...
posted a 3-6 overall record with a 5.30 ERA (10th in the MW)...earned second-team All-MW honors as a sophomore...appeared in 26 games on the mound with 25 coming in relief and made one start...went 4-1 with a 4.54 ERA and converted four saves on the year...in 12 appearances in Mountain West play, went 1-0 with a 0.45 ERA and picked up all four saves against MW foes...held opponents to a .271 batting average...named Academic All-Mountain West...appeared in 15 games on the mound for the 'Dogs as a freshmam...tossed 16.1 innings posting an 0-2 record with a 7.1 ERA...named Academic All-Mountain West...appeared in 15 games on the work of the control of the con

YEAR	TEAM	W-L	ERA	G	GS	CG	SH	SV	IP	Н	R	ER	HR	НВ	BB	SO	WP	K/9	BAA
2017	Elizabethton	0-0	5.52	15	0	0	0	2	29.1	26	21	18	2	2	13	21	7	6.4	.234
2018	Elizabethton	2-0	0.00	5	0	0	0	1	7.0	0	0	0	0	0	2	9	0	11.6	.000
	Cedar Rapids	0-3	5.75	14	0	0	0	2	20.1	23	13	13	1	1	9	18	2	8.0	.291
Minor	League Totals	2-3	4.92	34	0	0	0	5	56.2	49	34	31	3	3	24	48	9	7.6	.231

RAMIREZ, WILLIAMS LEONEL PITCHER

HEIGHT: 6-1 BATS: R BORN: 8/8/1992 in San Juan de la Maguana, DR
WEIGHT: 200 THROWS: R RESIDES: Esperanza, Valverde, DR

SIGNED BY: Fred Guerrero SCHOOL: - -

HOW OBTAINED: Signed as an undrafted free agent, December 19, 2012.

2018: Spent the season with Double-A Chattanooga, went 2-6 with an 5.67 ERA (54.0 IP; 34 ER) with 34 walks and 76 strikeouts...2017: Spent entire season with Single-A. Ft. Myers...held opponents to a .211 average, second best in the Florida State League...also posted a 9.7 W9.0 IP, which was fifth best in the FSL...2016. Spent entire season with Single-A Cedar Rapids, his first season as a reliever...converted 4-of-6 save opportunities...2015: Spent entire season with the GCL Twins... made one relief appearance to start the season and then transferred to the starting rotation for the remainder of the season...allowed one earned run in his first five starts (24.1 IP)...led the GCL and the Twins organization with a 1.05 ERA, led the GCL with a 0.88 WHIP, 1.45 opponent average, 9.85 strikeouts-per-9.0 IP and 9.12 baserunners-per 9.0 IP, and was third in strikeouts (58)...2014: Spent entire season with the DSL Twins...led the team in starts and had the lowest ERA among DSL Twins...held opponents to a 1.76 batting average, third lowest among DSL pitchers.

YEAR	TEAM	W-L	ERA	G	GS	CG	SH	SV	IP	Н	R	ER	HR	HB	BB	SO	WP	K/9	BAA
2013	DSL Twins	3-1	2.45	17	2	0	0	0	33.0	13	11	9	0	2	25	35	5	9.5	.123
2014	DSL Twins	4-1	1.81	16	15	0	0	0	74.2	46	31	15	1	3	33	81	12	9.8	.176
2015	GCL Twins	4-3	1.05	11	10	0	0	0	51.1	25	10	6	1	6	20	58	4	10.2	.145
2016	Cedar Rapids	3-1	2.62	29	0	0	0	4	55.0	24	16	16	1	4	34	66	5	10.8	.134
2017	Ft. Myers	3-1	2.98	39	0	0	0	0	60.1	43	20	20	0	5	34	65	7	9.7	.211
2018	Chattanooga	2-6	5.67	39	1	0	0	7	54.0	55	38	34	4	4	34	76	11	12.7	.264
Minor	League Totals	19_13	274	151	28	n	n	11	328 1	206	126	100	7	24	100	180	44	10.4	182

RAPP, BRIAN PITCHER

HEIGHT: 6-0 BATS: R BORN: 10/10/1995 in Mendham, NJ

WEIGHT: 197 THROWS: R RESIDES: - -

SIGNED BY: John Wilson SCHOOL: Boston College (MA)
HOW OBTAINED: Selected by Twins in 26th round of 2018 First-Year Player Draft.

2018: Spent the season with Rookie-Elizabethton, went 1-3 with and 3.52 ERA (38.1 IP, 15 ER) with 10 walks and 37 strikeouts.

YEAR TEAM FRA G 22 CG SH SV IP H RR WP BAA 2018 Elizabethton 3.52 10 38.1 46 19 15 10 37 .291

RECORD, JOSEPH BRYAN (JOE) PITCHER

HEIGHT: 6-3 BATS: R BORN: 1/12/1994 in Anaheim, CA
WEIGHT: 210 THROWS: R RESIDES: Placentia. CA

SIGNED BY: Taylor Cameron SCHOOL: University of California - Santa Barbara (CA)

HOW OBTAINED: Selected by Twins in 28th round of 2017 First-Year Player Draft.

YEAR TEAM W-L ERA G GS CG SH SV IP H R ER HR HB BB SO WP K/9 BAA

2017 DID NOT PLAY - INJURED (right UCL injury)
2018 DID NOT PLAY - INJURED (right UCL injury)

REED, JAKE PITCHER

SEE PAGE 116

OUTFIELDER

236 400

1

4 .317 .640

7 17 68

BORN: 7/5/1999 in Berlin, Germany

RESIDES: Fuerth, Germany

HEIGHT: 6-0 BATS: 1 BORN: 3/1/1999 in Santo Domingo Centro, DR THROWS: I WEIGHT: 170 RESIDES: Santo Domingo Norte, DR SIGNED BY: Fred Guerrero SCHOOL: -HOW OBTAINED: Signed as an undrafted free agent, July 2, 2016. AVG G AB R H 2B 3B HR RBI SH HR BB SO SB 23 OBP OPS 2017 .250 36 112 19 28 3 13 5 13 47 5 3 351 744 DSL Twins

0 0 0 0 0 2 4 21 2

PITCHER RIJO, LUIS HEIGHT: 6-1 BATS: R BORN: 9/6/1998, in Valencia, VZ WEIGHT: 200 THROWS- R RESIDES: Valencia V7 SIGNED BY: -SCHOOL: HOW OBTAINED: Via trade with the Yankees in exchange for Lance Lynn and cash consideration. W-I **ERA** G GS CG SH SV R FR HR HR RR SO WP K/9 BAA 2016 DSL Yankees 2 1-2 1.67 9 6 0 0 32.1 30 10 6 2 2 30 8.4 240 2017 GCL Yankees East 4-3 3.50 0 54.0 51 23 21 2 Δ 9 55 9.2 252 1 2 3.00 2 3 4.5 .261 2018 Tampa 1-0 1 1 0 6.0 6 0 0 0 Staten Island 0-0 3.00 1 0 0 0 6.0 8 2 2 0 0 2 3 4.5 348 3-1 2.67 5 3 0 0 0 27.0 28 8 0 26 2 8.7 .257 Pulaski 11 1 1 Elizabethton 2-0 1.27 5 5 0 0 0 21.1 15 8 3 2 4 17 0 7.2 .195 Minor League Totals 11-6 2 58 22 23 1 n 146 2 138 56 42 5 Q 18 134 5 8 2 247

RIMMEL, NIKLAS SEAN PITCHER

HEIGHT: 6-3 BATS: R
WEIGHT: 200 THROWS: R
SIGNED BY: Glenn Godwin SCHOOL: --

REYES, FELIX MANUEL

2018 DSI Twins

Minor League Totals

HOW OBTAINED: Signed as an undrafted free agent, September 13, 2017.

143 19

.217

3 7

35 8 3 1 13 1

49

55 161

PERSONAL: Played for Buchbinder Legionaere Regensburg before signing with the Minnesota Twins...began his baseball career with the Fuerth Pirates in 2009 joined the Buchbinder Legionaere and the Regensburg Baseball Academy in 2014...is the fifth German player after Tim Henkenjohann (2001), Rodney Gessmann (2007), Max Kepler (2009) and Markus Solbach (2011) to sign with the Twins organization and the 12th player overall from the Regensburg Baseball Academy to sign with a MLB organization since 2007...pitched in 10 games for the Buchbinder Legionaere in the German Baseball-Bundesliga in 2017.

GS **ERA** G CG SH SV IP H R HB BB YFAR TFAM FR HR SO 8 2 3.9 .356 2018 GCL Twins 0 - 13.86 8 0 0 0 1 14.0 21 6 0 2 3 6

INFIELDER RINN, ROBBY HEIGHT: 6-1 BATS: L BORN: 10/17/1992 in Warwick, RI WEIGHT: 205 THROWS: L RESIDES: -ORIGINALLY DRAFTED BY: Kansas City in 25th round of 2016 First-Year Player Draft. SCHOOL: Bryant University (RI) HOW OBTAINED: Trade with Kansas City in exchange for cash considerations, March 20, 2018. OPS YEAR TEAM AVG G AB R H 2B 3R HR RRI SH HR RR Sn SB CS **NRP** 50 .341 2016 AZL Royals 280 189 24 53 13 2 31 2 n 18 33 6 728 59 939 2017 Idaho Falls 355 69 282 58 100 2 0 2 2 36 35 3 2 429 .305 26 12 21 .792 2018 Cedar Rapids 48 187 3 0 1 3 15 28 0 .364 254 18 59 2 15 5 0 0 5 0 0 7 19 0 0 .328 .667 Ft. Myers Minor League Totals 314 185 717 110 225 52 5 10 116 2 5 5 76 115 9 3 381 823

RIVERA, ERICK

OUTFIELDER
HEIGHT: 6-0 BATS: 1 BORN: 11/11/2000 in Ponce. PR

 HEIGHT: 6-0
 BATS: L
 BORN: 11/11/2000 in Ponce, PR

 WEIGHT: 183
 THROWS: L
 RESIDES: Ponce, PR

SIGNED BY: Freddie Thon SCHOOL: Superior Urbana (PR)

HOW OBTAINED: Selected by Twins in 14th round of 2018 First-Year Player Draft. YEAR TEAM AVG G AB R H 2B 3B HR RBI SH SF HB BB SO SB CS OBP OPS 2018 GCL Twins .246 7 22 2 .358 .662 23 69 6 17 4 0 0 1 1 11 1

ROBERTO, NELSON OUTFIELDER

 HEIGHT: 6-2
 BATS: R
 BORN: 10/27/2000 in San Pedro de Macrois, DR

 WEIGHT: 170
 THROWS: R
 RESIDES: San Pedro de Macrois, DR

SIGNED BY: Eury Luis SCHOOL: - -

HOW OBTAINED: Signed as an undrafted free agent, March 9, 2018.

2019: Earned his high school equivalency diploma on January 30, 2019 after a two-year course of study to become part of the first graduating class of the Twins' baseball academy in the Dominican Republic...he acquired a suit in order to attend the graduation instead of wearing his baseball uniform...2018: Played with the DSL Twins, in 24 games hit .144 (12-for-77) with eight runs, one double, three triples, seven RBI, four walks and two stolen bases.

YEAR TEAM AVG G AB R H 2B 3B HR RBI SH SF HB BB SO SB OPS 2018 DSL Twins 8 12 156 24 44 212 459 ROBINSON, ALEXANDER PETER (ALEX)

PITCHER

SIGNED BY: John Wilson
SCHOOL: University of Maryland
HOW OBTAINED: Selected by Twins in 5th round of 2015 First-Year Player Draft.

2018: Spent the season with Single-A Ft. Myers, went 1-3 with an 4.98 ERA (34.1 IP, 19 ER) with 23 walks and 45 strikeouts...2017: Split season between Single-A teams Ft. Myers and Cedar Rapids...2015: Began professional career making 10 appearances out of the bullpen for Rookie Elizabethton...PERSONAL: Attended the University of Maryland and was rated as the 74th best prospect by Baseball America entering the 2015 First-Year Player Draft...also rated as the 124th best prospect by MLB.com...made 25 appearances, all in relief, for the Terrapins as a junior in 2015 posting a record of 1-1 with a 1.63 ERA (27.2 IP, 5 ER), 20 walks and 32 strikeouts while collecting three saves...did not allow an earned run through 17.1 innings pitched to begin the season...attended Holy Trinity High School in Hewlett, NY where he was named the ESPN New York Player of the Year and was ranked the third overall prospect in New York by Perfect Game...helped lead his school to the 2012 league championship and won league MVP honors in the process...was a three-time selection as pitcher of the year and All-League...threw four no hitters in his high school career, including a 19-strikeout performance.

YEAR	TEAM	W-L	ERA	G	GS	CG	SH	SV	IP	Н	R	ER	HR	HB	BB	SO	WP	K/9	BAA
2015	Elizabethton	0-3	9.00	10	0	0	0	0	12.0	10	13	12	0	4	16	15	4	11.3	.238
2016	Elizabethton	0-1	3.00	15	2	0	0	0	33.0	19	15	11	2	7	34	52	3	14.2	.162
2017	Cedar Rapids	2-5	2.84	28	0	0	0	2	38.0	29	12	12	2	2	15	51	5	12.1	.207
	Ft. Myers	4-0	4.67	13	- 0	0	0	0	17.1	14	9	9	1	0	13	27	3	14.0	.233
2018	Ft. Myers	1-3	4.98	25	0	0	0	3	34.1	27	22	19	3	3	23	45	6	11.8	.208
Minor	League Totals	7-12	4 21	91	2	0	0	5	134 2	99	71	63	8	16	101	190	21	127	202

RODRIGUEZ, BENJAMIN (BEN)

INFIELDER

HEIGHT: 6-6 BATS: R BORN: 11/9/1994 in Paradise Valley, AZ
WEIGHT: 235 THROWS: R RESIDES: Paradise Valley. AZ

SIGNED BY: Taylor Cameron SCHOOL: Pepperdine University (CA)
HOW OBTAINED: Selected by Twins in 38th round of 2017 First-Year Player Draft.

YEAR	TEAM	AVG	G	AB	R	Н	2B	3B	HR	RBI	SH	SF	НВ	BB	SO	SB	CS	OBP	OPS
2017	GCL Twins	.290	50	162	27	47	11	2	4	40	0	1	8	22	43	4	2	.399	.856
2018	Cedar Rapids	.258	83	279	46	72	21	1	10	44	0	6	2	33	96	2	2	.334	.782
	Ft. Myers	.172	7	29	3	5	0	0	1	3	0	0	0	1	9	0	0	.200	.476
Minor	League Totals	264	140	470	76	124	32	3	15	87	n	7	10	56	148	6	4	350	790

RODRIGUEZ, MIGUEL ALEJANDRO

PITCHER

HEIGHT: 6-2 BATS: R BORN: 2/25/1999 in Petare, VZ
WEIGHT: 180 THROWS: R RESIDES: Maracav. VZ

SIGNED BY: lose Leon SCHOOL: - -

HOW OBTAINED: Signed as an undrafted free agent, July 3, 2017.

YEAR TEAM W-L ERA G GS CG SH SV IP H R FR HR HR RR nz WP RAA 2018 DSL Twins 3-1 4 99 13 5 0 0 30.2 28 19 0 0 12 35 103 235 0

ROOKER, TERRY BRENT (BRENT)

OUTFIELDER

SEE PAGE 123

RORTVEDT, BENJAMIN THOMAS (BEN)

CATCHER

SEE PAGE 124

ROSALES, ADAM MARCOS

INFIELDER

SEE PAGES 125-126

ROSARIO, WILIN ARISMENDY

CATCHER

 HEIGHT: 5-11
 BATS: R
 BORN: 2/23/1989 in Bonao, DR

 WEIGHT: 220
 THROWS: R
 RESIDES: Bonao, DR

SIGNED BY: -- SCHOOL: -- HOW OBTAINED: Signed as a free agent on February 2, 2019.

2018: Spent the season playing in Japan for the Hanshin Tigers, he played in 75 games, hit. 242 (68-for-281) with 28 runs, 13 doubles, eight home runs, 40 RBI, 17 walks and a. 658 0PS...2016/17: In two seasons playing in Korea for the Hanwaha Eagles, he played in 246 games, hit a combined. 330 (309-for-937) with 178 runs, 61 doubles, 70 home runs, 231 RBI and 83 walks...2015: Split the season between Albuquerque and Colorado, in 87 games with the Colorado Rockies, hit. 268 (62-for-231) with 22 runs, 14 doubles, 6 home runs, 29 RBI and eight walks...2014: Split the season between Colorado Springs and Colorado, hit. 267 (102-for-382) for the Rockies with 46 runs, 25 doubles, 13 homer runs, 54 RBI and 23 walks...2013: played in 121 games for the Rockies, hit. 292 (131-for-449) with 63 runs, 22 doubles, 21 homer runs, 79 RBI and 15 valks...2012: Ranked No. 63 among Top 100 Prosets by MILB.Com...2011: Split season between Tulsa and Colorado, made his Major League debut with the Colorado Rockies on Sept. 6 against the Arizona D-backs, ranked No. 41 among Top 50 Prospects by MILB.com entering the season... signed by the Rockies as a non-drafted free agent on Feb. 13, 2006...he is the only catcher in Rockies history to have multiple 20-home run seasons.

YEAR	TEAM	AVG	G	AB	R	Н	2B	3B	HR	RBI	SH	SF	HB	BB	SO	SB	CS	OBP	OPS
2006	DSL Rockies	.249	62	213	28	53	7	0	3	25	1	1	3	16	56	5	2	.309	.633
2007	Casper Rockies	.209	34	115	11	24	4	0	2	9	0	0	1	11	38	2	2	.283	.579
2008	Casper Rockies	.316	66	263	48	83	15	3	12	49	0	3	1	24	57	4	3	.371	.903
2009	Modesto	.266	58	203	17	54	12	2	4	33	3	5	1	10	55	2	1	.297	.701
2010	Tulsa	.285	73	270	42	77	13	1	19	52	2	1	3	21	57	1	0	.342	.894
2010	Tulsa	.285	73	270	42	. 77	13	1	19	52	2	1	3	21	57	1	0	.342	.894

ROSAF	RIO, continued																		
2011	COLORADO	.204	16	54	6	. 11	3	1	3	8	0	- 1	0	2	20	0	0	.228	.691
-1-	Tulsa	.249	102	405	52	101	15	3	21	48	0	1	1	19	91	1	2	.284	.741
2012	COLORADO	.270	117	396	67	107	19	0	28	71	0	4	1	25	99	4	5	.312	.843
2013	COLORADO	.292	121	449	63	131	22	1	21	79	0	1	1	15	109	4	1	.315	.801
2014	COLORADO	.267	106	382	46	102	25	0	13	54	0	5	0	23	70	1	0	.305	.739
	Colorado Springs	.333	2	6	0	2	1	0	0	0	0	0	0	0	1	0	0	.333	.833
2015	COLORADO	.268	87	231	22	62	14	. 1	6	29	1	-1	1	8	56	2	1	.295	.710
	Albuquerque	.297	38	148	18	44	12	1	7	23	0	0	2	5	31	1	1	.329	.863
Minor	League Totals	.270	435	1623	216	438	79	10	68	239	6	- 11	15	106	386	16	11	.317	.774
Major	League Totals	.273	447	1512	204	413	83	3	71	241	1	12	12	73	354	11	7	.306	.779

SALAZAR, CESAR AUG	USTO																OUTFIE	LDER
HEIGHT: 6-1 WEIGHT: 185 SIGNED BY: Oswaldo Troconi HOW OBTAINED: Signed as a	The second second	T S	ATS: L HROWS CHOOL: agent. F	HE.	, 14, 20	017.				/4/2000 : San Fe			do, VZ					
YEAR TEAM	AVG	G	AB	R	Н	2B	3B	HR	RBI	SH	SF	HB	BB	SO	SB	CS	OBP	OPS
2017 DSL Twins	.232	30	95	13	22	3	1	0	7	1	0	3	15	30	4	4	.354	.638
2018	Tarran i ta			D	D NOT	PLAY -	INJUR	ED LEF	T SHOU	JLDER	SPRAIN							
Minor League Totals	.232	30	95	13	22	3	1	0	7	1.	0	3	15	30	4	4	.354	.638

SALVA, KIDANY CATCHER HEIGHT: 5-11 BATS: S BORN: 8/24/1998 in Bayamon, PR WEIGHT: 180 THROWS: R **RESIDES:** Houston, TX SIGNED BY: Greg Runser SCHOOL: Klein Forest (TX) High School HOW OBTAINED: Selected by Twins in 17th round of 2016 First-Year Player Draft. YEAR TEAM OPS AVG G AB R H 2B 3B HR RBI SH SF HB BB SO SB CS OBP 2016 GCL Twins .179 18 56 4 10 1 0 6 0 1 0 13 0 .217 .449 2017 **GCL Twins** .159 17 44 5 0 0 0 0 0 0 8 10 2 2 .288 470 2018 GCL Twins 316 36 104 16 25 0 0 9 0 4 8 17 2 0 .316 .605 1

15

0

n

2

4

19 40

2

.284

5

.534

PITCHER

SAMMONS, BRYAN

 HEIGHT: 6-4
 BATS: L
 BORN: 4/27/1995 in Wilmington, NC

 WEIGHT: 235
 THROWS: L
 RESIDES: Wilmington, NC

25 42

SIGNED BY: Seth Moir SCHOOL: Western Carolina University (NC)
HOW OBTAINED: Selected by Twins in 8th round of 2017 First-Year Player Draft.

.206 71 204

Minor League Totals

2018: Split the season between Single-A Cedar Rapids, Single-A Ft. Myers and Double-A Chattanooga, started 21 games and went 6-8 with an 3.91 ERA (112.2 IP, 49 ER) with 39 walks and 101 strikeouts...2017: Began professional career with Rookie Elizabethton...transferred to Single-A Cedar Rapids July 30...finished season with Kernels making five straight starts, allowing seven earned runs in 22.2 IP (2.78 ERA)...MANTEUR CAREER: Finished his senior season at Western Carolina making 15 appearances (14 starts), with a record of 8-3 with one save and 3.02 collective ERA, fifth in Southern Conference, over 104.1 innings pitched. Tossed over 100 pitches in each of his 14 starts, pitching at least 5.0 innings in each start...recorded a team-leading and career-high 108 strikeouts on the year, which was third in the SoCon...played for Yarmouth-Dennis Red Sox in 2016 Cape Cod League and for SLO Blues of California Collegiate League in summer of 2015...as a freshman for WCU in 2014 was named to the SoCon All-Freshman team and Louisville Slugger Freshman All-American team...was a three-year letter winner for two-time Mideastern Conference champion Hoggard High School in Wilmington, NC, claiming player of the year honors in 2013...posted a 16-1 record with a 1.00 ERA, five shutouts and 98 strikeouts in 63 innings in his senior season, earning Wilmington StarNews All-Area Player of the Year...also played first base, hitting .306 with a home run and 15 RBL...during the summer of 2013, helped guide Wilmington Post 10 to the American Legion World Series, earning MVP honors in the Southeast Regional after tossing a complete game shutout in the championship game.

u com	sicto gaine snatout	iii tiic oila	mbionami	guino.															
YEAR	TEAM	W-L	ERA	G	GS	CG	SH	SV	IP	Н	R	ER	HR	НВ	BB	SO	WP	K/9	BAA
2017	Elizabethton	2-0	1.46	7	3	0	0	0	24.2	14	6	4	1	0	7	31	4	11.3	.161
	Cedar Rapids	3-1	3.51	6	5	0	0	0	25.2	22	13	10	2	0	- 11	35	4	12.3	.222
2018	Cedar Rapids	5-5	2.32	15	15	0	0	0	85.1	71	27	22	4	4	22	75	9	7.9	.225
	Ft. Myers	1-2	8.49	6	5	0	0	0	23.1	32	24	22	1	1	14	20	5	7.7	.323
	Chattanooga	0-1	11.25	1	1	0	0	0	4.0	5	6	5	0	0	3	6	1	13.5	.278
Minor	League Totals	11-9	3.48	35	29	0	0	0	163.0	144	76	63	8	5	57	167	22	9.2	.233

SANCHEZ, FERNANDO	JOSE																PIT	CHER
HEIGHT: 5-10 WEIGHT: 165 SIGNED BY: Marlon Nava HOW OBTAINED: Signed as a	an undraf	TI S	ATS: R HROWS: CHOOL: Igent, J		2016.					'20/200 : Araure	0 in Aca e, VZ	arigua,	VZ					
YEAR TEAM	W-L	ERA	G	GS	CG	SH	SV	IP	Н	R	ER	HR	HB	BB	SO	WP	K/9	BAA
2017 DSL Twins	2-4	7.55	21	- 1	0	0	2	39.1	56	38	33	2	6	18	21	5	4.8	.350
2018 DSL Twins	6-2	4.02	20	0	0	0	2	40.1	27	18	14	1	6	16	28	7	6.2	.191
Minor League Totals	8-6	5.31	41	1	0	0	4	79.2	83	56	47	3	12	34	49	12	5.5	.276

SANDS, COLE PITCHER

HEIGHT: 6-3 BATS: R BORN: 7/17/1997 in Tallahassee, FL WEIGHT: 215 THROWS: R RESIDES: Tallahassee, FL

SIGNED BY: Brett Dowdy SCHOOL: Florida State University (FL)

HOW OBTAINED: Selected by Twins in 5th round of 2018 First-Year Player Draft.

W-L ERA G GS CG SH SV ER HR HB SO WP K/9 BAA BB

2019 WIII be first professional season

SANTANA, RUBEN FERNANDO INFIELDER HEIGHT: 5-9 BATS: S BORN: 11/30/1997 in Monte Plata, DR WFIGHT: 160 THROWS- R RESIDES: Monte Plata, DR SIGNED BY: Fred Guerrero SCHOOL: - -HOW OBTAINED: Signed as an undrafted free agent, September 15, 2015 YEAR TEAM AVG G AB R H 2B 3B HR RBI SH SF HB BB SO SB CS OBP OPS 248 145 36 0 300 .597 2016 **DSL Twins** 44 16 3 2 3 26 5 6 2017 **DSL Twins** 340 159 36 54 0 2 18 5 .871 46 10 4 18 5 18 6 418 2018 **DSL Twins** 324 51 173 11 56 15 6 0 30 1 2 3 23 19 15 6 408 888 Minor League Totals .306 141 477 96 146 28 12 0 4 9 52 63 26 17 .380 .795 61

SAWYER, WYNSTON SELWYN

CATCHER

PITCHER

INFIELDER

SEE PAGE 133

SCHALES, BRIAN INFIELDER HEIGHT: 6-1 BATS: R BORN: 2/13/1996 in Huntington Beach, CA WEIGHT: 180 THROWS- R RESIDES: Huntington Beach, CA SIGNED BY: Robby Corsaro SCHOOL: Edison HS (CA) HOW OBTAINED: Acquired via trade from MIA for Nick Anderson on November 20, 2018 YEAR TEAM AVG G AB R н 2B 3R RBI SH SF HB BB SB 2.3 **NRP** OPS 2014 **GCL Marlins** 243 49 173 24 42 8 0 23 2 4 5 16 28 2 5 .318 .625 122 443 2 2015 Greensboro 260 59 115 21 3 4 45 3 10 38 76 .330 678 2016 Jupiter 194 109 371 38 72 9 1 0 16 5 1 40 77 3 1 284 .508 251 367 41 92 3 6 42 39 95 0 4 .329 681 2017 Jupiter 6 2018 Jacksonville 258 127 422 52 109 27 2 10 49 1 3 7 57 108 4 2 .354 .757 Minor League Totals .242 518 1776 214 430 78 9 21 175 36 190 384 12 14 .325 .657

SCHICK, ALEXANDER EMMERSON (ALEX) BORN: 12/1/1994 in San Diego, CA HEIGHT: 6-6 BATS: R

WEIGHT: 210 THROWS: R RESIDES: San Diego, CA

SIGNED BY: Elliott Strankman SCHOOL: University of California, Berkeley (CA)

HOW OBTAINED: Selected by Twins in 6th round of 2016 First-Year Player Draft.

2018: Missed entire season recovering from surgery on right elbow he had in 2017

H WP W-L **ERA** G GS CG SH SV IP R FR HR HR BR Sn K/9 BAA 2016 Elizabethton 5-2 5.25 8 0 48.0 45 29 28 3 9 15 49 5 9.2 247 2017 1-1 6.10 2 2 0 0 0 10.1 14 7 7 0 2 10 3 8.7 .326 Cedar Rapids 1 2018 DID NOT PLAY - INJURED Minor League Totals 6-3 5.40 13 10 1 0 58.1 59 36 35 4 9 17 59 8 9.1 .262

SCHULFER, AUSTIN PITCHER

HEIGHT: 6-2 BATS: R BORN: 12/22/1995 in Plover, WI

WEIGHT: 175 THROWS: R RESIDES: -

SIGNED BY: Joe Bisenius SCHOOL: University of Wisconsin-Milwaukee (WI)

HOW OBTAINED: Selected by Twins in 19th round of 2018 First-Year Player Draft.

YEAR TEAM W-L ERA G GS CG SH SV IP R ER HR HR BB SO WP K/9 BAA H 2018 Elizabethton 3-0 1.58 11 0 0 40.0 33 13 15 34 7.7 0 1

SEVERINO, YUNIOR GUERRERO

HEIGHT: 6-1 BATS: S BORN: 10/3/1999 in Santo Domingo Este, DR

WEIGHT: 189 THROWS: R RESIDES: Santo Domingo Este, DR SCHOOL -

ORIGINALLY SIGNED BY: Braves as an undrafted free agent, July 2, 2016.

HOW OBTAINED: Signed as a minor league free agent, December 8, 2017.

2019: Entered the season ranked the tenth best prospect in the Twins system by Baseball America... 2018: Spent the season with Elizabethton, in 49 games hit

.263 (113-for-424) with 32 runs, eight doubles, eight home runs, 28 RBI and 17 walks.

OPS YEAR TEAM AVG G AB H 2B 3B HR SF HR ORP R RRI SH RR Sn SB CS **DSL** Braves 2017 .645 .189 37 6 7 2 1 2 0 8 6 0 0 .348 GCL Braves 286 48 189 27 54 17 2 3 0 1 16 61 0 1 .345 .789 49 52 0 52 2018 Elizabethton 263 198 32 8 8 28 0 2 1 0 1 321 .745 Minor League Totals 270 107 113 27 3 N n 3 41 119 2 334 756 426 65 11 57 n

 SMELTZER, DEVIN
 PITCHER

 HEIGHT: 6-3
 BATS: R
 BORN: 9/7/1995 in Voorhees, NJ

 WEIGHT: 185
 THROWS: L
 RESIDES: -

 SIGNED BY: - SCHOOL: San Jacinto JC (TX)

HOW OBTAINED: Acquired via trade from LAD for Brian Dozier on 7/31/2018.

W-L **ERA** G GS CG SH R HR HB BB SO WP K/9 BAA ER **AZL Dodgers** 0-2 7.59 0 0 0 0 10.2 10 9 0 0 6 12 0 10.1 .390 16 0 0 0 5 Rancho Cucamonga 5-4 4.40 16 15 90.0 107 56 44 10 3 18 102 10.2 .287 **Great Lakes** 2-3 3.78 10 10 0 0 52.1 40 23 22 6 12 57 9.8 .211 5-5 94 9 2 7.2 .281 2018 473 23 0 0 83.2 48 11 5 19 67 Tulsa 14 0-0 3.00 10 0 0 0 4 12.0 14 6 4 0 2 16 1 12 .280 Chattanooga Minor League Totals 12-14 70 39 0 0 248.2 10 9.2 .274 4 45 4 271 143 123 25 10 57 254

SMITH, LARON INFIELDER

HEIGHT: 6-2 BATS: R BORN: 9/16/2000 in Spruce Grove, Alberta, CA

WEIGHT: 200 THROWS: R RESIDES: SIGNED BY: Walt Burrows SCHOOL: Foothills Composite High School (Canada)

HOW OBTAINED: Selected by Twins in 25th round of 2018 First-Year Player Draft.

AVG SH **NPS** YEAR TEAM G AR R H 2B HR RRI SF HR RR Sn SB CS ORP 2018 GCL Twins .205 39 3 8 2 0 0 0 9 0 .326 582

BORN: 3/4/1995 in Millersburg, OH

RESIDES.

SNYDER, GABRIEL (GABE)

HEIGHT: 6-5 BATS: L
WEIGHT: 235 THROWS: I

SIGNED BY: Nick Venuto SCHOOL: Wright State University (OH)

HOW OBTAINED: Selected by Twins in 21st round of 2018 First-Year Player Draft.

YEAR TEAM AVG G AB R H 2B RRI SH SF RR Sn SB ORP OPS 2018 GCL Twins 265 48 147 17 39 7 3 25 0 5 Δ 20 36 3 3 358 .732

SOTO, FREDDERI ARCIDES CORDERO

PITCHER

INFIELDER

HEIGHT: 5-11 BATS: L BORN: 6/29/1998 in Bani, DR
WEIGHT: 175 THROWS: L RESIDES: Bani DR

SIGNED BY: Luis Lajara SCHOOL: --

HOW OBTAINED: Signed as an undrafted free agent, January 8, 2015.

2018: Missed entire season due to left shoulder surgery.

YEAR TEAM	W-L	ERA	G	GS	CG	SH	SV	IP	H	R	ER	HR	HB	BB	20	WP	K/9	BAA
2015 DSL Twins	1-0	2.33	11	0	0	0	0	19.1	23	12	5	1	1	8	21	4	9.8	.295
2016 DSL Twins	2-2	4.26	23	0	0	0	4	38.0	37	24	18	4	2	17	15	3	3.6	.264
2017 DSL Twins	1-1	1.34	15	10	0	0	0	53.2	47	12	8	0	1	10	28	2	4.7	.234
2018						D	ID NO	T PLAY -	INJURE	D								
Minor League Totals	4-3	2.51	49	10	0	0	4	111.0	107	48	31	5	4	35	64	9	5.2	.255

STASHAK, CODY WILLIAM PITCHER

HEIGHT: 6-2 BATS: R BORN: 6/4/1994 in Somers Point, NJ
WEIGHT: 169 THROWS: R RESIDES: Mays Landing, NJ

SIGNED BY: John Wilson SCHOOL: St. John's University (NY)

HOW OBTAINED: Selected by Twins in 13th round of 2015 First-Year Player Draft.

2018: Split the season with Single-A Ft. Myers and Double-A Chattanooga, he went 2-1 with an 2.87 ERA (59.2 IP, 19 ER) with 15 walks and 74 strikeouts...2017: Starfed season with Single-A Ft. Myers...placed on disabled list twice: May 22 with a right oblique strain and July 25 with right shoulder impingement..made rehab appearances with GCL Twins...reinstated August 25 and transferred to Double-A Chattanooga...2016: Split time between Single-A Cedar Rapids and Single-A Ft. Myers... combined to go 10-5, 2.80 ERA (122.0 IP, 38 ER) between two levels...pitched 8.0 one-hit innings in 1-0 victory over Wisconsin July 7...eight wins in Cedar Rapids led team...transferred to Fort Myers August 4...placed on disabled list August 15 to August 24...did not allow a run over final 13.2 innings with the Miracle...2015: Made his professional debut with Rookoie Elizabethuton in the starting rotation...allowed one run in his first three starts (15.0 IP)...placed on disabled list August 2 with a right shoulder injury; reinstated August 11...did not allow an earned run in his two starts following reinstatement (10.0 IP), then allowed 10 runs in final two starts of the season (4.2 IP)...PERSONAL: Played his junior season for St. John's University where he went 7-4, 3.57 ERA (85.2 IP, 34 ER) with 69 strikeouts...attended Cumberland County College from 2013-14 and was a Third-Team NICAA Division III All-American and First-Team All-Region XIX selection as a sophomore...made 27 appearances, including 21 starts, in two seasons with the Dukes...went 16-5 with one save and a 2.92 ERA...tossed two no-hitters and seven complete games... totaled 130 strikeouts in 129.1 innings...also hit. 359 (124-for-345) with 23 doubles, seven triples, seven home runs and 91 RBI in 104 games... helped squad win 2014 Region XIX Championship and finished second at 2014 NICAA Division III World Series...team reached No. 1 in national rankings and finished 2014 season with a 49-10 record...graduated from Oakcrest (NI) High School where he was a three-time Cape

YEAR	IEAM	W-L	ERA	li	GS.	Uli	2H	SV	IP.	. н	R	EK	HR	HR	RR	20	WP	K/9	RAA
2015	Elizabethton	5-2	3.43	10	10	0	0	0	44.2	39	19	17	4	2	11	53	3	10.7	.234
2016	Cedar Rapids	8-5	3.16	18	17	0	0	1	105.1	90	38	37	4	3	30	80	- 7	6.8	.233
15 10	Ft. Myers	2-0	0.54	3	3	0	0	0	16.2	13	1	1	0	0	3	10	0	5.4	.217
2017	Ft. Myers	3-4	3.89	16	16	0	0	0	83.1	72	40	36	7	4	20	72	5	7.8	.236
	GCL Twins	1-0	3.18	3	0	0	0	0	5.2	5	2	2	0	1	0	8	0	12.7	.238
	Chattanooga	0-0	0.00	3	0	0	0	0	6.0	4	0	0	0	0	0	10	0	15.0	.190
2018	Ft. Myers	1-0	4.50	2	0	0	0	0	4.0	2	2	2	1	0	2	5	0	11.3	.143
	Chattanooga	1-1	2.75	35	2	0	0	4	55.2	47	18	17	4	1	13	69	3	11.2	.230
Minor	League Totals	21-12	3.14	90	48	0	0	5	321.1	272	120	112	20	11	79	307	18	8.6	.231

310	WELL, DYLAN																	PIT	CHER
	T: 6-2			BATS: R								95 in Mi	ssion Vi	iejo, CA					
	IT: 189 D BY: John Leavitt			THROWS School:		rnia Ra	ntiet II	niversit		ESIDES									
	IBTAINED: Selected t	y Twins in							y										
EAR	TEAM	W-L	ERA	G	GS	CG	SH	SV	IP	Н	R	ER	HR	НВ	BB	SO	WP	K/9	BAA
018	GCL Twins	1-0	3.52	12	1	0	0	2	23.0	21	9	7	1	1	7	21	1	8.2	.236
	Elizabethton	0-1	16.20	2	0	0	0	0	3.1	8	6	6	0	0	2	8	0	21.6	.444
	Ft. Myers	0-0	3.38	1	0	0	0	0	2.2	4	1	1	1	0	1	2	0	6.8	.364
linor	League Totals	1-1	4.34	15	1	0	0	2	29.0	33	16	14	2	1	10	31	1	9.6	.280
CHN	IAGA, CARLOS A	IFIANDO	П			2	1000		14.5							me		DIT	CHER
	T: 6-2	LEJANUN	_	BATS: R					R	NRN. 5	/26/190	7 in Ma	raarita	V7		8 N	8166	FIII	LHER
	IT: 193			HROWS	: R							uncion,		, 12					
	D BY: Jose Leon			CHOOL															
	BTAINED: Signed as TEAM	an undraf	ted free ERA	agent, S G	GS	ber 19,	2014. SH	cv	IP	Н	R	ED	HR	НВ	BB	SO	WP	K/9	BAA
015	DSL Twins	2-1	6.48	23	0	0	0	SV 2	50.0	71	37	ER 36	6	0	6	35	9	6.3	.329
016	DSL Twins	7-3	2.03	16	6	0	0	1	57.2	45	18	13	0	1	13	58	4	9.1	.209
017	Elizabethton	0-0	0.00	1	0	0	0	0	3.1	1	0	0	0	0	0	4	0	10.8	.083
017	GCL Twins	4-0	1.69	11	6	0	0	1	48.0	36	11	9	2	6	12	38	4	7.1	.208
018	Elizabethton	2-1	3.82	9	5	0	0	0	33.0	38	19	14	1	0	9	28	0	7.6	.277
	Cedar Rapids	4-4	3.50	19	2	0	0	2	46.1	38	22	18	5	2	16	40	2	7.8	.229
	Ft. Myers	0-0	3.00	2	0	0	0	1	3.0	1	1	1	0	0	1	2	0	6.0	.111
linor	League Totals	19-9	3.39	81	19	0	0	7	241.1	230	108	91	14	9	57	205	19	7.6	.248
ТАЛ	EMO, VICTOR MA	NIIFI	10.2	. 8.					aro r									INFIE	NER
_	CMO, VICTOR M <i>A</i> T: 6-1	MULL	E	BATS: R					В	ORN: 7	/9/1999	in Vall	e de la	Pascua,	, VZ		8	IMITE	-0151
VEIGH	IT: 170		1	HROWS								de la Pa			XiII.				
	D BY: Marlon Nava	an unda f		CHOOL:		har 20	2015												
	IBTAINED: Signed as TEAM	an undraf		agent, S	eptem. R	ber 30, H	2015. 2B	3B	HR	RBI	SH	SF	НВ	BB	SO	SB	CS	OBP	OPS
016	DSL Twins	.311	51	177	42	55	16	1	1	22	0	1	4	19	22	21	4	.388	.817
017	GCL Twins	.199		151	20	30	4	2	2	22	1	3	3	11	53	5	2	.262	.553
018	GCL Twins	.255		157	11	40	5	0	0	15	1	2	2	10	32	2	2	.304	.591
H	Cedar Rapids	.500		10	2	5	1	0	1	2	0	0	0	1	3	0	0	.545	1.445
	Ft. Myers	.000	2	5	1	0	0	0	0	0	0	0	0	1	4	0	0	.167	.167
	Rochester	.250	1	4	0	1	0	0	0	0	0	0	0	0	1	0	0	.250	.500
linor	League Totals	.260	148	504	76	131	26	3	4	61	2	6	9	42	115	28	8	.24	.672
TEL	IS, TOMAS			3.30			4.16						- 100					CAT	CHER
	AGES 139-140				je d	(Se	file.		28				918	w.S		Jan S	Эди	LAI	JILN
TEN	G, KAI WEI			6	84.2		WE (I	8080				03-5						PIT	CHER
_	T: 6-4	34745	E	BATS: R	No.			e:00u	В	ORN: 1	2/1/199	8 in Tai	chung,	Taiwan				W. T.	3
	IT: 260			HROWS					R	ESIDES	: Taichi	ung, Tai	wan						
	D BY: Cary Broder IBTAINED: Signed as	an undraf		CHOOL:		20 20	17												
EAR	TEAM	W-L	ERA	G G	GS	CG	SH	SV	IP	Н	R	ER	HR	НВ	BB	SO	WP	K/9	BAA
	GCL Twins			10	9	0	0	0	42.2	36	17	17	0	4	15	47	1	9.9	
	GOE IIIIIIO	3-3	3.59	10	,					30	11								.216
018			3.59	10				-		30					de s	-			
1018 TOL	EDO, JESUS ALE			8.0								00:0				7		PIT	.216 Cher
TOL	EDO, JESUS ALE T: 5-11		E	BATS: L					В	ORN: 8	/25/199				Morros, V	Z	000	PIT	
018 TOL IEIGH	EDO, JESUS ALE		E T	8.0	ı.L				В	ORN: 8	/25/199	99 in Sa uan de l			Morros, V	Z		PIT	
TOL EIGH /EIGH IGNE OW O	EDD, JESUS ALE T: 5-11 IT: 180 D BY: Marlon Nava DBTAINED: Signed as	JANDRO an undraf	E T S ted free	BATS: L THROWS SCHOOL: agent, J	: L : uly 8, 2	2016.			B R	ORN: 8,	/25/199 : San Ji	uan de l	os Morr	ros, VZ					CHER
TOL EIGH /EIGH IGNE OW O EAR	EDD, JESUS ALE T: 5-11 IT: 180 D BY: Marlon Nava IBTAINED: Signed as TEAM	JANDRO an undraf W-L	E T S ted free ERA	BATS: L THROWS SCHOOL: agent, J G	: L : uly 8, 2 GS	2016. CG	SH	SV	B R	ORN: 8, Esides H	/25/199 :: San Ji R	uan de l ER	os Morr	ros, VZ HB	ВВ	S0	WP	K/9	CHER Baa
TOL EIGH /EIGH IGNE OW O EAR 017	EDD, JESUS ALE T: 5-11 T: 180 D BY: Marlon Nava IBTAINED: Signed as TEAM DSL Twins	JANDRO an undraf W-L 4-1	ted free ERA 2.38	BATS: L THROWS SCHOOL: agent, J G	: L uly 8, 2 GS 9	2016. CG 0	0	0	B R	ORN: 8, ESIDES	/25/199 :: San Ji R 14	en de l ER 12	os Morr HR 1	ros, VZ HB 8	BB 17	SO 30	5	K/9 6.0	CHER BAA .248
TOL EIGH IGNE IOW OF EAR 017	EDO, JESUS ALE T: 5-11 TI: 180 D BY: Martion Nava BTAINED: Signed as TEAM DSL Twins DSL Twins	an undraf W-L 4-1 2-2	ted free ERA 2.38 3.21	BATS: L THROWS SCHOOL: agent, J G 14	: L uly 8, 2 GS 9	2016. CG 0	0	0	B R	ORN: 8, ESIDES H 40 44	/25/199 :: San Ji R 14 25	ER 12 19	os Morr HR 1 1	HB 8 8	BB 17 21	SO 30 67	5 16	K/9 6.0 11.3	BAA .248 .217
TOL EIGH JEIGH OW O EAR 017	EDD, JESUS ALE T: 5-11 T: 180 D BY: Marlon Nava IBTAINED: Signed as TEAM DSL Twins	JANDRO an undraf W-L 4-1	ted free ERA 2.38	BATS: L THROWS SCHOOL: agent, J G	: L uly 8, 2 GS 9	2016. CG 0	0	0	B R	ORN: 8, ESIDES	/25/199 :: San Ji R 14	en de l ER 12	os Morr HR 1	ros, VZ HB 8	BB 17	SO 30	5	K/9 6.0	BAA .248 .217
TOL HEIGH VEIGH HOUNG VEAR 2017 HOUNG TOR	EDO, JESUS ALE T: 5-11 IT: 180 D BY: Marion Nava IBTAINED: Signed as TEAM DSL Twins DSL Twins League Totals IBIO, SERGIO AN	an undraf W-L 4-1 2-2 6-3	ted free ERA 2.38 3.21 2.83	BATS: L THROWS SCHOOL: agent, J G 14 14 28	: L uly 8, 2 GS 9	2016. CG 0	0	0	IP 45.1 53.1 98.2	ORN: 8, ESIDES H 40 44 84	/25/199 :: San Ji R 14 25 39	ER 12 19 31	HR 1 2	HB 8 8	BB 17 21	SO 30 67	5 16	K/9 6.0 11.3 8.8	BAA .248 .217
TOL VEIGH VEIGH IGNE IOW O EAR 017 018 Minor	EOO, JESUS ALE T: 5-11 TI: 180 D BY: Marion Nava DETAINED: Signed as TEAM DSL Twins DSL Twins League Totals IBIO, SERGIO AN T: 5-11	an undraf W-L 4-1 2-2 6-3	ted free ERA 2.38 3.21 2.83	BATS: L THROWS SCHOOL: agent, J G 14 28	: L uly 8, 2 GS 9 12 21	2016. CG 0	0	0	IP 45.1 53.1 98.2	ORN: 8, ESIDES H 40, 44 84 ORN: 8,	/25/199 :: San Ju R 14 25 39	ER 12 19 31	HR 1 2	HB 8 8	BB 17 21	SO 30 67	5 16	K/9 6.0 11.3 8.8	BAA .248 .217 .231
TOL EIGH /EIGH IGNE OW O EAR 017 018 Ninor	EDO, JESUS ALE T: 5-11 IT: 180 D BY: Marion Nava IBTAINED: Signed as TEAM DSL Twins DSL Twins League Totals IBIO, SERGIO AN	an undraf W-L 4-1 2-2 6-3	ted free ERA 2.38 3.21 2.83	BATS: L THROWS SCHOOL: agent, J G 14 14 28	: L 	2016. CG 0	0	0	IP 45.1 53.1 98.2	ORN: 8, ESIDES H 40, 44 84 ORN: 8,	/25/199 :: San Ji R 14 25 39	ER 12 19 31	HR 1 2	HB 8 8	BB 17 21	SO 30 67	5 16	K/9 6.0 11.3 8.8	BAA .248 .217 .231
TOL IEIGH VEIGH IOW O VEAR O17 O18 Minor TOR IEIGH VEIGH IGNE	EDO, JESUS ALE T: 5-11 T: 180 D BY: Marlon Nava DETAINED: Signed as TEAM DSL Twins DSL Twins League Totals IBIO, SERGIO AN T: 5-11 TI: 170 D BY: Manuel Lucian DBTAINED: Signed as	an undraf W-L 4-1 2-2 6-3 TONIO	ted free ERA 2.38 3.21 2.83	BATS: L THROWS SCHOOL: agent, J G 14 14 28 BATS: S THROWS SCHOOL:	: L : uly 8, 2 GS 9 12 21	2016. CG 0 0	0 0 0	0 0 0	IP 45.1 53.1 98.2	ORN: 8. ESIDES H 40. 44 84 ORN: 8.	/25/199 :: San Ji R 14 25 39 /16/199 :: Moca,	ER 12 19 31	HR 1 2 ca, DR	HB 8 8	BB 17 21 38	SO 30 67	5 16 21	6.0 11.3 8.8	BAA .248 .217 .231
TOL IEIGH VEIGH OTA OTA OTA TOR IEIGH VEIGH IGNE IEIGH VEIGH IGNE IOW O	EDO, JESUS ALE T: 5-11 IT: 180 D BY: Marion Nava BITAINED: Signed as TEAM DSL Twins DSL Twins League Totals IBIO, SERGIO AN T: 5-11 IT: 170 D BY: Manuel Lucian	an undraf	ted free ERA 2.38 3.21 2.83 E 1 S ted free G	BATS: L THROWS SCHOOL: agent, J G 14 14 28 BATS: S THROWS SCHOOL:	: L : uly 8, 2 GS 9 12 21	2016. CG 0 0	0	0	IP 45.1 53.1 98.2	ORN: 8, ESIDES H 40, 44 84 ORN: 8,	/25/199 :: San Ju R 14 25 39	ER 12 19 31	HR 1 2	HB 8 8	BB 17 21	SO 30 67	5 16 21	K/9 6.0 11.3 8.8	BAA .248 .217 .231

INFIELDER

TORRES, FRANDY PITCHER

 HEIGHT: 5-10
 BATS: R
 BORN: 8/4/1994 in Mao, DR

 WEIGHT: 160
 THROWS: R
 RESIDES: Mao, DR

SIGNED BY: Eduardo Soriano SCHOOL: - -HOW OBTAINED: Signed as an undrafted free agent. May 30, 2016.

2017: Spent second professional season with the DSL Twins...led the team in wins and second in ERA.

YEAR	TEAM	W-L	ERA	G	GS	CG	SH	SV	IP	H	R	ER	HR	НВ	BB	SO	WP	K/9	BAA
2016	DSL Twins	1-0	1.80	17	0	0	0	5	30.0	21	6	6	0	1	12	29	3	8.7	.198
2017	DSL Twins	6-0	0.72	23	0	0	0	10	37.2	25	9	3	0	6	13	34	2	8.1	.194
2018	GCL Twins	2-1	3.38	15	- 0	0	0	0	18.2	16	7	7	1	2	11	24	2	11.6	.229
Minor	League Totals	9-1	1 67	55	n	n	n	15	86 1	62	22	16	- 1	9	36	87	7	91	203

URDANETA, NOMAR ENRIQUE

 HEIGHT: 6-0
 BATS: S
 BORN: 11/18/2000 in Barquisimeto, VZ

 WEIGHT: 175
 THROWS: R
 RESIDES: Barquisimeto, VZ

SIGNED BY: Jose Leon SCHOOL: --

HOW OBTAINED: Signed as an undrafted free agent, July 13, 2017.
2019: Earned his high school equivalency diploma on January 30 after a two-year course of study to become part of the first graduating class of the Twins' baseball academy in the Dominican Republic...2018: Played in 38 games for the DSL Twins, hit .261 (31-for-119) with 27 runs, one double, three triples, 13 RBI, 16 walks, 26 strikeouts and two stolen bases.

YEAR TEAM AVG G AB R Н 2B 3B HR RBI SH SF HR BB SO SB CS OBP OPS 2018 DSL Twins .261 119 27 31 3 0 13 2 2 5 16 26 2 .366 .686

UREÑA, ESTAMY GABRIEL INFIELDER HEIGHT: 6-0 BATS: R BORN: 5/27/1999 in Santo Domingo, DR WFIGHT: 175 THROWS- R RESIDES: Santo Domingo Este, DR SIGNED BY: Fred Guerrero SCHOOL: - -HOW OBTAINED: Signed as an undrafted free agent, July 2, 2016. YEAR TEAM AVG G AB R 2B 3B RBI SH SF HB BB SO SB 2.3 **OBP** OPS .306 173 53 36 5 19 803 2017 **DSL Twins** 46 32 3 3 0 1 26 4 4 369 2 2018 GCL Twins .293 41 147 18 43 6 0 21 0 3 11 13 5 340 700 Minor League Totals .300 87 320 50 96 13 5 3 57 0 8 2 30 39 9 5 .356 .756

VALDESPIN, JORDANY INFIELDER

HEIGHT: 6-0 BATS: L BORN: 12/23/1987 in San Pedro De Macoris, DR

WEIGHT: 190 THROWS: R RESIDES: San Pedro De Macoris, DR

SIGNED BY: -- SCHOOL: Liceo Gaston Fernando Deligne (DR)

HOW OBTAINED: Signed as a minor league free agent on January 31, 2019.

2018: Named Basebal/ America's Independent League Payer of the Year and Most Valuable Player of the Atlantic League for Long Island after batting .338/.399/.487 with 18 doubles, seven triples, 12 home runs, 55 RBI, 30 stolen bases and 94 runs scored in 113 games with the Ducks...2017. Spent the entire season playing in the Mexican League...2016: Spent the season with the Toledo Mud Hens, in 101 games hit .239 (70-for-293) with 31 runs, 11 doubles, two triples, three home runs, 25 RBI, 20 walks and 10 stolen bases... originally signed by New York-NL as a non-drafted free agent on June 12, 2007 out of San Pedro

de Macoris in the Dominican Republic...he has batted .216 in 214 career MLB games with the Mets and Marlins from 2012-15.

YEAR	TEAM	AVG	G	AB	R	H	2B	3B	HR	RBI	SH	SF	HB	BB	SO	SB	CS	OBP	OPS
2007	DSL Mets	.245	43	139	23	34	4	3	1	16	0	1	4	24	26	8	4	.369	.707
2008	GCL Mets	.284	34	134	23	38	6	3	3	22	1	2	1	7	10	9	2	.319	.760
2009	Savannah	.322	39	152	30	49	9	3	3	18	0	1	0	11	32	7	2	.366	.846
	Brooklyn	.279	18	68	10	19	3	1	1	5	2	0	1	5	16	4	3	.338	.735
	GCL Mets	.174	6	23	0	4	0	0	0	0	0	0	0	1	3	1	0	.208	.382
2009	DSL Mets	.333	4	15	0	5	0	2	0	5	0	1	0	3	1	1	1	.421	1.021
2010	Binghamton	.232	28	112	8	26	8	0	0	8	2	1	0	2	23	4	2	.243	.547
	St. Lucie	.289	65	270	40	78	16	3	6	33	3	1	6	8	45	13	10	.323	.760
2011	Buffalo	.280	27	107	7	30	8	0	2	9	1	1	0	4	25	4	4	.304	.715
	Binghamton	.297	107	404	62	120	24	3	15	51	7	2	7	21	68	33	14	.341	.824
2012	NEW YORK-NL	.241	94	191	28	46	9	1	8	26	3	0	2	10	44	10	3	.286	.710
	Buffalo	.285	39	151	22	43	2	1	5	23	0	1	1	10	22	10	8	.331	.742
2013	NEW YORK-NL	.188	66	133	16	25	3	1	4	16	0	0	3	8	28	4	3	.250	.566
	Las Vegas	.466	16	58	14	27	4	2	3	24	0	0	1	8	7	2	3	.537	1.296
2014	MIAMI	.214	52	98	8	21	2	1	3	10	6	0	0	9	16	- 1	0	.280	.627
	New Orleans	.270	61	222	39	60	9	2	8	29	3	2	2	36	29	15	10	.374	.811
2015	MIAMI	.000	2	4	0	0	0	0	0	0	0	0	0	0	1	0	0	.000	.000
	New Orleans	.293	76	256	34	75	12	3	2	20	4	3	5	18	31	7	3	.348	.734
2016	Toledo	.239	101	293	31	70	11	2	3	25	2	3	3	20	59	10	4	.292	.612
Minor	League Totals	.287	736	2669	391	766	129	32	56	325	25	19	31	213	431	143	77	.345	.768
Major	League Totals	.216	214	426	52	92	14	3	15	52	9	0	5	27	89	15	6	.271	.639

VAL	DEZ, WANDER																	INFIE	LDER
HEIGH	T: 6-2		E	BATS: R			3800		В	ORN: 1	1/22/19	99 in P	eravia,	DR	3.0	M			100
WEIGH	IT: 200		- 1	HROWS	: R				R	ESIDES	: Peravi	a, DR							
SIGNE	D BY: Luis Lajara			CHOOL:															
HOW C	DBTAINED: Signed as	an undrafte	d free	agent, J	uly 2, 2	016.													
YEAR	TEAM	AVG	G	AB	R	H	2B	3B	HR	RBI	SH	SF	HB	BB	SO	SB	CS	OBP	OPS
2017	DSL Twins	.263	49	167	32	44	12	4	1	22	0	3	2	21	37	4	2	.347	.748
2018	DSL Twins	.260	51	177	32	46	7	5	3	34	0	4	2	26	42	5	3	.354	.761

56 0

4

4 47 79 9 5 .351 .755

VASQUEZ, SAMUEL ELI	AS																OUTFIE	LDER
HEIGHT: 5-9 WEIGHT: 155 SIGNED BY: Manuel Luciano HOW OBTAINED: Signed as al	n undraft	1	BATS: L THROWS CHOOL agent, (2, 201	5.				15/199 : Moca,			le los Ca	ballero	s, DR			
YEAR TEAM	AVG	G	AB	R	H	2B	3B	HR	RBI	SH	SF	HB	BB	SO	SB	CS	OBP	OPS
2016 DSL Twins	.181	49	138	25	25	4	3	0	11	2	2	4	15	35	8	4	.277	.531
2017 DSL Twins	.301	51	166	44	50	4	3	2	17	4	0	2	24	34	26	12	.396	.794
2018 GCL Twins	.240	36	100	23	24	6	0	0	9	2	1	1	14	21	3	1	.336	.636
Minor Loague Totals	245	120	404	02	00	1/	- C	2	27	0	2	7	52	00	27	17	2/10	222

VILLALUBUS,	JANIDJUN																LAI	LUEK
HEIGHT: 5-9 WEIGHT: 195			BATS: R Hrows	. D					ORN: 5/ ESIDES			racaibo	, VZ					
	D BY: San Diego as ade with San Diego	an und	rafted fr	ree age				S	CHOOL:	-200								
YEAR TEAM	AVG	G	AB	R	H	2B	3B	HR	RBI	SH	SF	HB	BB	SO	SB	CS	OBP	OPS
2016 DSL Padre	es .234	24	94	17	22	0	0	1	17	0	4	3	34	19	2	3	.437	.703
2017 AZL Padre	s .275	27	80	12	22	7	1	0	18	0	4	0	14	23	1	0	.367	.755
2018 GCL Twins	.310	31	84	8	26	3	2	0	15	0	0	0	7	11	1	1	.363	.755
Minor League To	tals .271	92	258	37	70	10	3	- 1	50	0	8	3	55	53	4	4	.395	.740

VIZCAYA, ANTHONY PITCHER

HEIGHT: 6-0 BATS- R BORN: 10/24/1993 in Barquisimeto, VZ WEIGHT: 180 THROWS: R **RESIDES:** Barquisimeto, VZ

SIGNED BY: - -SCHOOL: - -HOW OBTAINED: Signed as a minor league free agent January 18, 2019.

.262 100

Minor League Totals

VILLALOPOE JANICEON

344 64 90 19 9

Has appeared in affiliated ball since 2014 with Cleveland's Short-Season A affiliate Mahoning Valley...he was originally signed as a non-drafted free agent by the Indians on March 5, 2012...PERSONAL: Has played last few years 2015-18 in the Venezuelan Winter League with Cardenales de Lara and Navegantes del Magallanes.

YEAR	TEAM	W-L	ERA	G	GS	CG	SH	SV	IP	Н	R	ER	HR	HB	BB	SO	WP	K/9	BAA
2012	DSL Indians	3-2	0.94	13	12	0	0	0	67.0	38	13	7	0	3	19	33	7	4.4	.167
2013	AZL Indians	3-1	6.88	12	3	0	0	0	35.1	52	28	27	2	4	14	33	5	8.4	.340
2014	Mahoning Valley	1-6	10.64	15	1	0	0	0	33.0	54	42	39	3	4	20	27	5	7.4	.380
Minor	League Totals	7-9	4.85	40	16	0	0	0	135.1	144	83	73	5	11	53	93	17	6.2	.275

WATSON, TYLER JAYMES PITCHER

HEIGHT: 6-5 BATS: R BORN: 05/22/1997 in Gilbert, AZ WEIGHT: 200 THROWS: L RESIDES: Gilbert, AZ ORIGINALLY SIGNED BY: Washington in 34th round of 2015 First-Year Player Draft. SCHOOL: Perry High School (AZ)

HOW OBTAINED: Trade with Washington in exchange for RHP Brandon Kintzler, July 31, 2017.

2018: Split 2018 between Single-A Cedar Rapids and Single-A Ft. Myers, went 5-8 with an 4.88 ERA (107.0 IP, 58 ER) with 48 walks and 99 strikeouts...2017: Split 2017 between Single-A Hagerstown and Cedar Rapids after being traded from the Nationals to the Twins halfway through the season...named a South Atlantic League All-Star in 2017...2016: Split the season between Hagerstown and Single-A Auburn...named a New York Penn League All-Star...2016: Spent entire season with GCL Nationals.

YEAR	TEAM	W-L	ERA	G	GS	CG	SH	SV	IP	Н	R	ER	HR	НВ	BB	SO	WP	K/9	BAA
2015	GCL Nationals	1-1	0.00	5	4	0	0	0	13.1	7	1	0	0	0	4	16	1	10.8	.149
2016	Auburn	1-2	1.88	9	9	0	0	0	43.0	30	10	9	1	1	9	48	0	10.0	.189
	Hagerstown	1-1	4.80	3	3	0	0	0	15.0	16	8	8	0	2	6	16	2	9.6	.296
2017	Hagerstown	6-4	4.35	18	17	0	0	0	93.0	92	50	45	7	6	24	98	8	9.5	.258
	Cedar Rapids	1-3	4.28	5	5	0	0	0	27.1	28	15	13	4	1	8	18	2	5.9	.264
2018	Cedar Rapids	5-7	4.76	18	17	1	1	0	87.0	91	55	46	7	2	44	85	15	8.8	.275
	Ft. Myers	0-1	5.40	4	4	0	0	0	20.0	23	15	12	1	1	4	14	3	6.3	.280
Minor	League Totals	15-19	4.01	62	59	1	1	0	298.2	287	154	133	20	13	99	295	31	8.9	.253

.571

302

14 27 11 2 .373 .709

9 38 0 0 .260

HR RR Sn SB CS **NRP**

WEBB. TYLER OUTFIELDER HEIGHT: 6-0 BATS: R BORN: 4/15/1996 in Prosper, TX THROWS: R WEIGHT: 175 RESIDES: Prosper, TX SCHOOL: Prosper High School (TX) SIGNED BY: Derrick Dunbar HOW OBTAINED: Selected by Twins in 40th round of 2018 First-Year Player Draft. YEAR TEAM AVG G AB R H 2B 3R HR RBI SH SF HB BB SO SB 23 OBP OPS GCL Twins 294 31 102 22 30 4 0 1 11 0 2 7 12 15 8 2 398 761 2018

> 0 0 0 5 0 0 0 2 12 3 0

WEISS. ALBEE OUTFIELDER HEIGHT: 6-1 BATS: R BORN: 9/20/1995 in Oak Park, CA THROWS: R WEIGHT: 225 RESIDES: - -SIGNED BY: Seth Moir SCHOOL: California State University, Northridge (CA) HOW OBTAINED: Selected by Twins in 23rd round of 2018 First-Year Player Draft. YEAR TEAM AVG AB R SH OPS

WEISS, ZACK PITCHER HEIGHT: 6-3 BATS: R BORN: 6/16/1992 in Irvine, CA

HR RRI

1

RESIDES: Irvine CA

SIGNED BY: Rex De La Nuez (CIN) SCHOOL: UCLA (CA) HOW OBTAINED: Signed to a minor league contract on 11/1/2018

268

.287 41 143 30 41 4 0 1 16 0 2

200

10 41

G

36 120 8

16 24

THROWS- R

H 2B

Elizabethton

Minor League Totals

2018 Elizabethton

WFIGHT: 210

2018: On disabled list twice before being released by the Reds on September 1...2017: Spent entire season with Single-A Cedar Rapids...finished with 33 stolen bases, which were fifth most in the Midwest League... 2016: Missed the entire season following December 2015 arthroscopic surgery to remove scar tissue in his right elbow... PERSONAL: Pitched in the 2013 College World Series for the Bruins.

YEAR	TEAM	W-L	ERA	G	GS	CG	SH	SV	IP.	H	R	ER	HR	HB	BB	SO	WP	K/9	BAA
2013	Billings	2-4	4.39	10	5	0	0	0	26.2	30	21	13	7	4	4	18	3	6.1	.275
	AZL Reds	0-0	0.00	2	0	0	0	0	2.0	1	1	0	0	1	1	2	0	9	.143
2014	Dayton	2-4	2.42	34	0	0	0	3	63.1	50	18	17	4	3	21	80	8	11.4	.217
2015	Pensacola	1-3	2.42	45	0	0	0	25	52.0	40	16	14	5	0	14	68	2	11.8	.214
	Daytona	0-0	0.00	9	0	0	0	5	11.2	2	0	0	0	0	1	22	2	17	.056
2016							D	ID NO	T PLAY -	INJURE	D								
2017	Pensacola	2-4	2.89	24	0	0	0	9	28.0	22	15	9	2	1	11	37	5	11.9	.210
	Daytona	2-1	2.08	10	0	0	0	1	13.0	8	6	3	1	0	2	19	1	13.2	.178
2018	CINCINNATI	0-0	INF	1	0	0	0	0	0.0	2	4	4	2	0	2	0	0		1.000
	Louisville	2-2	9.00	11	1	0	0	1	11.0	13	14	11	3	0	15	11	0	9	.283
	Pensacola	1-0	1.17	5	0	0	0	0	7.2	5	2	1	0	0	4	9	2	10.6	.192
	AZL Reds	0-1	4.26	5	1	0	0	0	6.1	6	4	3	0	0	1	6	0	8.5	.240
Minor	League Totals	12-19	2.88	155	0	0	0	0	221.1	177	97	71	22	9	74	272	23	11.0	.217
Major	League Totals	0-0	INF	- 43	0	0	0	0	0.0	2	4	4	2	0	2	0	0	0.0	1.000

WELLS. LACHLAN ROBERT PITCHER

BATS: L HEIGHT: 5-8 RORN: 2/27/1997 in Newcastle AUS WEIGHT: 165 THROWS: L RESIDES: Belmont South, AUS SCHOOL: - -SIGNED BY: Howard Norsetter

HOW OBTAINED: Signed as an undrafted free agent, August 11, 2014.

2018: Did not play due to UCL injury in left elbow...2017: Spent entire season with Single-A Ft. Myers...placed on disabled list July 1 with a left elbow strain...rehab assignment with GCL Twins and reinstated August 27...2016: Spent entire season with Single-A Cedar Rapids...assigned to Elizabethton Twins on June 23 but did not make an appearance and was transferred to Cedar Rapids June 24...named Twins Minor League Player of the Week for July 30 after pitching 8.0 innings of two-hit shutout baseball, striking out nine in a win over Dayton on July 25...did not allow an earned run in final four regular season starts August 13 to September 1 (3-1, 24.0 IP)...Won only postseason start September 7 at Wisconsin Rapids (5.0 IP, 3 ER, 9 K)...named 28th best prospect in Twins organization after 2016 season by MLB.com...2015: Began professional career with the GCL Twins...made 10 appearances (9 starts) for the GCL Twins...finished third among Twins minor leaguers in ERA (2.09)...PERSONAL: Identical Twin brother, Alex, is pitcher in the Orioles organization...grew up playing cricket before introduction to baseball at age 10...spent 2013-2015 offseasons playing for Sydney Blue Sox of Australian Baseball League.

YEAR	TEAM	W-L	ERA	G	GS	CG	SH	SV	IP	H	R	ER	HR	HB	BB	20	WP	K/9	BAA
2015	GCL Twins	5-2	2.09	10	9	0	0	0	47.1	35	12	11	4	3	11	49	4	9.3	.207
2016	Cedar Rapids	6-4	1.77	12	12	0	0	0	71.1	57	21	14	4	4	16	63	2	7.9	.218
2017	GCL Twins	0-0	2.25	1	1	0	0	0	4.0	2	1	1	0	0	0	6	0	13.5	.143
	Ft. Myers	4-10	3.98	16	14	1	0	0	81.1	76	42	36	11	2	19	68	3	7.5	.243
2018							D	ID NO	T PLAY -	INJURE	D								
Minor	League Totals	15-16	2.74	39	36	-1	0	0	204.0	170	76	62	19	9	46	186	9	8.2	.225

WELLS. TYLER AUSTIN

HEIGHT- 6-8 BATS- R BORN: 8/26/1994 in Tulsa OK WEIGHT: 265 THROWS: R RESIDES: Canyon Lake, TX SCHOOL: Cal State San Bernardino (LA) SIGNED BY: John Leavitt

HOW OBTAINED: Selected by Twins in 15th round of 2016 First-Year Player Draft.

2018: Split the season between Class-A Ft. Myers and Double-A Chattanooga, went 10-6 with an 2.49 ERA(119.1 IP, 33 R) with 31 walks and 121 strikeouts...2017: Spent entire season with Single-A Cedar Rapids...placed on disabled list two times, May 12-31 and June 29-August 10, both times with a right shoulder strain...rehab assignment with GCL Twins July 29-August 10...2016: Spent first professional season with Rookie Elizabethton...made 10 starts, including first career complete game shutout August 22 (7.0 IP, 1 hit, 2 BB, 14 K)...PERSONAL: Played three seasons at Cal State San Bernardino...finished his senior season leading CCAA in strikeouts (89)...finished with a 4-6 record and 2.84 ERA in 15 games - all starts....ranked third in the conference in innings pitched (92 innings) and ninth in ERA...his 89 strikeouts rank fourth in CSUSB history and innings rank eighth in school history...totaled 191 career strikeouts, ranking third in school history...accolades include striking out a career-high 12 in the season opener at Sonoma State, a one-hit shutout in a 4-0 win over Stanislaus State and two CCAA Pitcher of the Week honors... became Coyotes' first All-CCAA first-team starting pitcher honoree in 10 seasons.

YEAR	TEAM	W-L	ERA	G	GS	CG	SH	SV	IP	Н	R	ER	HR	НВ	BB	SO	WP	K/9	BAA
2016	Elizabethton	5-2	3.23	10	10	- 1	1	0	47.1	40	22	17	0	4	17	59	9	11.2	.223
2017	GCL Twins	0-2	2.63	4	1	0	0	0	13.2	10	7	4	0	1	5	16	2	10.5	.200
	Cedar Rapids	5-3	3.11	14	14	0	0	0	75.1	63	28	26	6	2	22	92	6	11.0	.221
2018	Ft. Myers	8-4	2.80	16	16	1	0	0	86.2	60	28	27	6	2	17	82	3	8.5	.191
	Chattanooga	2-2	1.65	6	5	0	0	1	32.2	23	6	6	1	0	14	39	1	10.7	.205
Minor	League Totals	20-13	2.82	50	46	2	1	1	255.2	196	91	80	13	9	75	288	21	10.1	.209

WHITEFIELD, AARON JAMES OUTFIELDER

HEIGHT: 6-4 BATS- R BORN: 9/2/1996 in Brisbane, Queensland, AUS WEIGHT: 200 THROWS: R RESIDES: Alexandra Hills, Queensland, AUS SIGNED BY: Howard Norsetter SCHOOL -

2018: Played five games with GCL-Twins on a rehab assignment between June 20-29...played 65 games with Single-A Ft. Myers, hit .211 (45-for-213) with 10 RBI and 17 walks...2017: Spent entire season with Single-A Cedar Rapids...finished with 33 stolen bases, which were fifth most in the Midwest League...2016: Spent entire season with GCL Twins...led team in hits, walks and stolen bases...named Gulf Coast League Postseason All-Star...batting average ranked fifth-best in GCL... assigned to Rookie Elizabethton from GCL Twins September 4...2015: Began career with GCL Twins...played in only seven games after visa issues delayed arrival... PERSONAL: Played softball for the Australian national team prior to signing with Twins...spent 2015 offseason playing for Brisbane Bandits of the Australian Baseball League, earning a spot in the ABL All-Star Game.

YEAR	TEAM	AVG	G	AB	R	Н	2B	3B	HR	RBI	SH	SF	НВ	BB	SO	SB	CS	OBP	OPS
2015	GCL Twins	.167	7	18	1	3	0	0	0	1	0	0	0	2	4	1	0	.250	.417
2016	GCL Twins	.298	51	191	30	57	7	0	2	17	1	2	4	19	47	31	9	.370	.736
2017	Cedar Rapids	.262	117	413	66	108	18	6	11	57	1	8	7	31	118	33	9	.318	.732
2018	GCL Twins	.250	5	16	2	4	1	0	0	2	0	0	0	4	4	0	0	.499	.713
	Ft. Myers	.211	65	213	33	45	7	0	2	10	2	3	2	17	56	10	20	.272	.545
Minor	League Totals	.255	245	851	132	217	33	6	15	87	4	13	13	73	229	85	25	.319	.680

PITCHER WIDELL, RYLEY

HEIGHT: 6-3 BATS: L BORN: 6/1/1997 in Haiku, Hawaii WFIGHT: 180 THROWS- I

RESIDES: Haiku, HI

SIGNED BY: Ted Williams SCHOOL: Central Arizona College (AZ) HOW OBTAINED: Selected by Twins in 7th round of 2017 First-Year Player Draft.

HOW OBTAINED: Signed as an undrafted free agent, May 19, 2015.

2017: Spent first professional season with Rookie Elizabethton...PERSONAL: Attended Central Arizona College for one season in 2017 after transferring from Washington State University...8-2 with a 1.98 ERA and 115 strikeouts in 17 appearances (16 starts) over 95.2 innings.

YEAR	TEAM	W-L	ERA	G	GS	CG	SH	SV	IP	Н	R	ER	HR	НВ	BB	SO	WP	K/9	BAA
2017	Elizabethton	0-2	2.43	8	7	0	0	0	29.2	25	14	8	1	5	2	41	4	12.4	.229
2018				0.00			D	ID NO	T PLAY -	INJURE	D								
Minor	League Totals	0-2	2.43	8	8	0	0	0	29.2	25	14	8	- 1	5	2	41	4	12.4	.229

HEIGHT: 6-3 BATS: R BORN: 1/11/1993 in Murfreesboro, TN WEIGHT: 232 THROWS: R RESIDES: Murfreesboro, TN

SIGNED BY: Alan Sandberg SCHOOL: Vanderbilt University
HOW OBTAINED: Selected by Twins in 12th round of 2015 First-Year Player Draft.

2018: Split the season between Double-A Chattanooga and Triple-A Rochester, hit .297 (130-for-437) with 58 runs, 27 doubles, three triples, 10 home runs, 43 walks and 65 RBI...2017: Spent entire season with Single-A Ft. Myers...2016: Assigned to Single-A Cedar Rapids April 3 and spent entire season there...named Twins Minor League Player of the Week July 16 after batting .444 (8-for-18) with three home runs and 12 RBI in five games...named Twins Minor League Player of the Month for July after batting .310 (31-for-100) with nine doubles, eight home runs and 24 RBI...led Midwest League in RBI and finished second in home runs, tied for second in total bases, third in extra-base hits, fourth in runs scored and and fifth in slugging percentage...11 of 86 RBI came in final four regular season games, including two home runs and seven RBI in final game September 5...named Midwest League Offensive Player of the Week for August 29 to September 5, batting .333 (10-for-30) with four home runs, 11 RBI and seven runs...batted .268 (69-for-257) with 15 home runs in second half...batted .411 (7-for-17) with one double and two triples in five postseason games...named Twins Organization All-Star at first base by MiLB.com...2015: Began professional career with Rookie Elizabethton...PERSONAL: Attended Vanderbilt University from 2012-15, redshirting in 2012, led the 'Dores to back-to-back College World Series Title game appearances, losing to the University of Virginia in 2015 and defeating the Cavaliers in 2014...hit a seventh inning home run to break up a no-hit bid and lead Vanderbilt to a 1-0 victory over TCU during the 2015 College World Series...drove in a career-high six runs vs. Radford June 1 in NCAA regional championship game and was named to Nashville NCAA Regional All-Tournament team...hit .316 on the season and led the 'Dores with 68 RBI and tied for the team lead in home runs (15)...hit .260 (61-for-235) with 14 doubles, three triples, five home runs and 44 RBI as a redshirt sophomore...went 3-for-23 with seven walks, three RBI and four runs scored during the College World Series while helping lead Vanderbilt University to their first NCAA baseball championship...earned Freshman All-SEC honors after batting .305 with five doubles, five home runs, 27 RBI and 13 runs scored...father, Randy, played and coached basketball at University of North Carolina and was head basketball coach at UNC-Asheville and Middle Tennessee State.

YEAR	TEAM	AVG	G	AB	R	Н	2B	3B	HR	RBI	SH	SF	HB	BB	SO	SB	CS	OBP	OPS
2015	Elizabethton	.194	13	36	5	7	2	0	1	8	0	1	1	7	13	0	0	.333	.666
2016	Cedar Rapids	.259	128	501	75	130	27	- 8	19	86	3	6	3	55	125	7	1	.333	.792
2017	Ft. Myers	.250	128	452	59	113	30	6	13	67	0	6	6	62	104	8	2	.344	.773
2018	Chattanooga	.311	101	386	53	120	27	2	7	58	0	3	6	40	82	8	4	.382	.827
	Rochester	.196	15	51	5	19	9	1	3	7	0	2	2	3	13	1	0	.259	.670
Minor	League Totals	.266	385	1426	197	380	86	17	43	226	3	18	18	167	337	24	7	.347	.788

WILKINS, ANDY INFIELDER

HEIGHT: 6-1 BATS: L
WEIGHT: 225 THROWS: R
DRAFFED BY: Chicago-AL 5th round of 2010 First-Year Player Draft.
HOW OBTAINED: Signed as a minor league free agent, January 25, 2018.

BORN: 9/13/1988 in Tulsa, OK RESIDES: Prosper, TX SCHOOL: University of Arkansas

2018: Split the season between Double-A Chattanooga and Triple-A Rochester, hit .200 (42-for-210) with 26 runs, seven doubles, triple, 14 home runs, 27 walks and 36 RBI...2017: Split 2017 between independent Sugar Land of the Atlantic League and Double-A Chattanooga...signed with the Twins as a free agent in June 2017, but elected free agency on November 6, 2017...2016: Appeared in 26 games for Milwaukee, managing three hits in 24 at-bats, including one home runs. spent most of the season in Triple-A Colorado Springs, hit .235 with 56 RBI in 91 games...2015: Spent 21 games in Triple-A Buffalo before being traded to Los Angeles-NL for cash considerations...hit .249 in Triple-A Oklahoma City with 18 home runs and 70 RBI...was designated for assignment by Dodgers September 3, was claimed Baltimore, Seattle and Texas, only to be designated for assignment by each team...finally landed in Milwaukee December 23...2014: Made MLB debut with Chicago-AL August 31, went 0-4 against Detroit...hit .140 in 17 games for the White Sox before being optioned back to Triple-A Charlotte...hit .293 for the Knights with 30 home runs and 85 RBI, which both led the team...named White Sox MilB.com Organization All-Star, Baseball America Triple-A All-Star and an International League Postseason All-Star...2013: Split the season between Double-A Birmingham and Triple-A Charlotte, hit .277 between both levels with 17 home runs and 79 RBI... named a Southern League Mid-Season All-Star...2016: Spent first professional season with Rookie Great Falls, hit six home runs and 40 RBI in 53 games...PERSONAL: Helped lead Arkansas to the 2009 College World Series, lost in the CWS semi-finals to LSU...drove in five runs in CWS opener against Cal-State Fullerton...drafted in the 25th round of the 2007 First-Year Player Draft by Texas but opted to go to Arkansas.

YEAR	TEAM	AVG	G	AB	R	Н	2B	3B	HR	RBI	SH	SF	HB	BB	SO	SB	CS	OBP	OPS
2010	Great Falls	.307	53	218	37	67	12	1	6	40	1	3	1	33	31	7	2	.396	.859
2011	Winston-Salem	.278	134	493	72	137	33	0	23	89	3	4	0	56	91	2	2	.349	.834
2012	Birmingham	.239	116	435	68	104	28	1	17	69	0	3	1	63	94	6	4	.335	.760
2013	Birmingham	.288	67	243	37	70	16	0	10	49	0	2	2	38	58	3	0	.386	.863
T LEC	Charlotte	.265	58	215	25	57	13	0	7	30	0	3	2	14	52	2	1	.312	.735
2014	Charlotte	.293	127	491	79	144	38	1	30	85	0	3	1	34	91	0	1	.338	.896
	CHICAGO-AL	.140	17	43	2	6	2	0	0	2	0	0	0	2	22	0	0	.178	.364
2015	Buffalo	.264	21	72	9	19	4	0	0	9	0	2	0	11	13	0	0	.353	.672
	Oklahoma City	.249	105	362	53	90	25	1	18	70	1	13	0	36	81	0	0	.307	.779
2016	Colorado Springs	.235	91	327	44	77	20	2	12	44	0	3	2	41	91	2	0	.321	.740
	MILWAUKEE	.125	26	24	3	3	1	0	1	3	0	0	0	3	10	1	0	.222	.514
2017	Sugar Land (Ind.)	.318	43	154	26	49	11	0	13	34	0	2	1	23	39	2	0	.406	1.048
	Chattanooga	.254	61	232	39	59	15	0	12	44	0	3	2	37	70	1	0	.308	.671
2018	Chattanooga	.221	40	136	21	30	5	1	12	28	0	0	2	21	40	1	0	.333	.870
	Rochester	.162	22	74	5	12	2	0	2	8	0	0	0	6	23	1	0	.225	.495
Minor	League Totals	.263	895	3298	489	866	213	7	149	577	5	40	49	390	735	27	10	.339	.806
Major	League Totals	.134	43	67	5	9	3	0	1	5	0	. 0	0	5	32	1	0	.194	.418

 WILLIAMS, CHRIS

 HEIGHT: 6-1
 BATS: R
 BORN: 11/23/1996 in Garden Grove, CA

 WEIGHT: 225
 THROWS: R
 RESIDES: -

 SIGNED BY: Matt Williams
 SCHOOL Clemson University

HOW OBTAINED: Selected by Twins in 8th round of 2018 First-Year Player Draft. YEAR TEAM AVG G AB R HR RBI SH SF HB BB SB **OPS** 2018 Elizabethton 252 62 214 39 54 6 1 15 51 0 4 3 40 52 2 1 .372 .872 Minor League Totals .252 214 39 54 6 15 0 3 .372 .872 62 51 4

WINDER, JOSH PITCHER

SIGNED BY: Matt Williams SCHOOL: Virginia Military Institute HOW OBTAINED: Selected by Twins in 7th round of 2018 First-Year Player Draft.

2018: Spent the season with Rookie-Elizabethton, went 3-1 with an 3.72 ERA (38.2 IP, 16 ER) with six walks and 42 strikeouts.

YEAR TEAM	W-L	ERA	G	GS	CG	SH	SV	IP	H	R	ER	HR	НВ	BB	SO	WP	K/9	BAA
2018 Elizabethton	3-1	3.72	9	- 9	0	0	0	38.2	37	17	16	1	0	6	42	2	9.8	.248
Minor League Totals	3-1	3.72	9	9	0	0	0	38.2	37	17	16	1	0	6	42	2	9.8	.248

HARMON KILLEBREW AWARD - MINOR LEAGUE COMMUNITY SERVICE

Given annually to a player from each of the full season affiliates. Each player is nominated by their respective general manager for their service within the affiliate's community. A plaque is awarded, in addition to an on-field presentation.

1105

Rochester -- Kyle Gibson New Britain -- Bobby Lanigan Ft. Myers -- Reggie Williams Beloit -- Ryan O'Rourke

2012

Rochester -- JR Towles New Britain -- Shawn Roof Ft. Myers -- Andy Leer Beloit -- Corey Williams

2013

Rochester -- Brian Dinkelman New Britain -- Dan Rohlfing Ft. Myers -- Stephen Wickens Cedar Rapids -- Niko Goodrum

2014

Rochester -- Logan Darnell New Britain -- Tony Thomas Ft. Myers -- Tim Shibuya Cedar Rapids -- Tanner Vavra

2015

Rochester -- Logan Darnell Chattanooga -- Tim Shibuya Ft. Myers -- Tanner Vavra Cedar Rapids -- Jared Wilson

5016

Rochester -- Logan Darnell Chattanooga -- David Hurlbut Ft. Myers -- Trey Vavra Cedar Rapids -- Nelson Molina

2017

Rochester -- DJ Baxendale Chattanooga -- Travis Harrison Ft. Myers -- Kevin Garcia Cedar Rapids -- Hector Lujan

2018

Rochester -- Jake Reed Chattanooga -- Chris Paul Ft. Myers -- Tyler Wells Cedar Rapids -- David Banuelos

PLAYER	AVG	G		AB	R	H	2B	3B	HR	RB
Travis Blankenhorn	.224	17		58	12	13	1	0	0	(
Jaylin Davis	.279	15		61	7	17	2	0	0	
Luke Raley	.214	4		14	3	3	0	1	0	
W-L		SV	ERA	G	IP	Н	R	ER	BB	SI
Adam Bray 1-0		1	2.63	10	13.2	10	5	4	5	- 14
Griffin Jax 1-1		0	3.86	6	21.0	21	10	9	11	14
Devin Smeltzer 1-0		0	5.87	8	7.2	14	7	5	4	1000



TARGET FIELD



The Minnesota Twins moved into their new home, Target Field, prior to the beginning of the 2010 season. The ballpark is a modern architectural expression, a dichotomy of Minnesotans' cosmopolitan lifestyle so rooted in nature and the outdoors. The stone and glass landmark, topped by a metal-clad, sculpted roof canopy, is chiseled into downtown Minneapolis on one of Major League Baseball's smallest sites. The ballpark's urban appeal is enhanced with immediate access to light rail and commuter rail, bridging the site to its urban surroundings and spurring development in the western corner of downtown

Target Field proved to be one of the premier sporting and entertainment venues in the Upper Midwest, and one of the most unique, spectacular parks in all of Major League Baseball. Here is a list of features that helped to make it unlike any other baseball experience in America.

MATERIALS

Native Minnesota limestone forms the mass of the ballpark's exterior façade. Glass and metal details punctuate the limestone surface, creating a sophisticated composition. In addition, whenever possible, the ballpark and surrounding areas incorporated Minnesotanative flowers, trees and shrubs.

SEATING

Target Field features one of the closest seating bowls to the playing field in all of Major League Baseball. Seats in Target Field feature more leg room and are articulated towards the field of play. The ballpark features more aisles with fewer seats per row.

CONCOURSE

The ballpark features a 360-degree open main concourse giving fans an uninterrupted view of the playing field.

Seating in Lower Level	18,640
Seating in Upper Level	14,703
Seating in Club Level	5,201
Concourse Width (main)	40 feet
Concourse Width (upper)	26-44 feet
Restrooms	401 (w) 266 (m)

38.544

Approximate Capacity

CLIMATE/SHELTER

The Twins are committed to providing a comfortable experience for the fans—even when our weather is less than perfect. Fans are able to take advantage of heated concessions, restrooms, and restaurant and lounge areas found on each ballpark level including the Terrace level. Target Field's roof canopy—one of the largest in baseball—provides added protection, while the revamped Gate 34 Experience will provide shelter for fans entering the ballpark's main gate.

CELEBRATING MINNESOTA'S RICH BASEBALL HERITAGE

Target Field celebrates the heritage and history of the game across the Upper Midwest. The ballpark includes tributes to the great Twins teams and players from the past, other Minnesota baseball icons and baseball players, and teams and ballparks of all levels.



TARGET FIELD PROJECT COSTS

BALLPARK Construction	MINNESOTA TWINS	HENNEPIN COUNTY	TOTAL
Original Budget	\$130 million	\$260 million	\$390 million
Ballpark Enhancements	\$50 million	\$0	\$50 million
Infrastructure	\$23 million	\$90 million	\$112 million
Total	\$203 million	\$350 million	\$552 million

- The Minnesota Twins approved increases of \$45.5 million for fan amenities and ballpark enhancements. Additionally, the Twins provided \$4.5 million of funding for Target Plaza, which was matched by Target Corporation.
- The Minnesota Twins provided \$15 million of additional funding for public infrastructure costs in 2009-2010.
- Since Target Field opened in 2010, the Minnesota Twins have exclusively funded more than \$37.5 million in enhancements
 to the ballpark and surrounding areas.
- Over the past few years, the Minnesota Ballpark Authority (MBA) approved allocation of \$6.76 million from the joint MBA-Twins Capital Reserve Fund to cover costs associated with the conversion to LED stadium lights (2017), the expansion of the right field area concourse (2018), and the conversion of Bat & Barrel (2018).

TARGET © FIELD By the Numbers

ADDRESS 1 Twins Way, Minneapolis, MN 55403

OWNERS Minnesota Ballpark Authority

CONCESSIONAIRE Delaware North Sportservice

ARCHITECT Populous (Kansas City), in association with HGA Architects (Minneapolis)

- 297,864 architect hours spent designing the project
- Ballpark size is just over 1 million square feet (10.5 acres) built on an 8-acre site

CONSTRUCTION Mortenson (Minneapolis)

- 55,000 cubic vards of cast-in-place concrete used to build the ballpark
- 4,900 tons of structural steel used
- . 500,000 masonry bricks used
- . 36,000 feet of field tubing to heat the playing field
- 352 miles of cable (a/v, broadcast, fiber optic) in the building
- 66,805 square feet of the canopy over the seating bowl
- 70.419 lineal feet of stadia risers
- 2,000,000 total labor hours; 3,500 total tradespeople; 800 peak workforce

PLAYING FIELD Four-way blend of Kentucky Bluegrass

FIELD LIGHTS LED technology; count of approximately 512

SUITES 48 Suites, 3 Skyline Suites, 8 Event Suites

ELEVATORS AND ESCALATORS 16 elevators / 11 escalators

6 retail stores on site

48 degrees, the minimum temperature at which the playing field is kept in season

46 feet, the height of the Minnie & Paul home run celebration sign

46 feet, the distance from home plate to the first row of seats

827 bicycle storage locations within 200 yards of the ballpark

55,000 flappers on "the Wave" art piece located on Target Plaza









MINNESOTA TWINS - DAKTRONICS SCOREBOARDS

	MAIN VIDEO BOARD	RIGHT FIELD VIDEO BOARD
• Display Size	57' high x 101' wide	28' high x 50' wide
• Resolution	1,080 lines	552 lines by 984 columns

TARGET FIELD VIDEO	DISPLAY SIZE
Ribbon Board	8 displays totaling 1,230 linear feet
Out-of-Town Scoreboard	12' x 109' real-time display
Bullpen Board	8'6" x 16' display showing stats
Twins Tower	100' high x 5' wide x 11' deep 4,300 LED strips on all four sides



TARGET O FIELD Major Non-Twins Events Since opening in 2010, Target Field has hosted several non-Twins related events. Below are some of the more notable:



MINNESOTA PREP CHAMPIONSHIP SERIES

Held Annually Since 2010

2018 Champions: Class A - Heritage Christian, Class AA - Maple Lake

Class AAA - Mahtomedi, Class AAAA - Stillwater

COLLEGE BASEBALL

March 27, 2010 - University of MN vs. LA Tech (2 games) - attendance: 37,757 2011 University of MN home schedule (Metrodome roof collapse)

May 22-25, 2013 - Big Ten Tournament - attendance: 6,444

May 20-24, 2015 - Big Ten Tournament - attendance: 7,384



SOCCER FRIENDLY

Held on June 25, 2016 Minnesota United FC vs. Club Leon Attendance: 18,505

COLLEGE FOOTBALL

Held on September 23, 2017

Saint John's University vs. University of St. Thomas Attendance: 37,355 (all-time NCAA Division III record)



TARGET FIELD CONCERT HISTORY

DATE July 8, 2012	TOUR ATTENDANCE "Brothers of the Sun" tour featuring Kenny Chesney, Tim McGraw with
July 12, 2013	Grace Potter & The Nocturnal and Jake Owen "No Shoes Nation" tour featuring Kenny Chesney, Zac Brown Band, Eli Young Band and
July 26, 2013	Kacey Musgraves The Skyline Music Festival featuring "The LP" tour with Soul Asylum,
August 2, 2014 August 8, 2014	Paul McCartney's "Out There" tour
August 9, 2014	The New Pornographers and Andrew Bird The Skyline Music Festival featuring Melissa Etheridge, O.A.R., The Rembrandts, Gear Daddies
July 18, 2015 July 19, 2015 August 7, 2015	Kenny Chesney's "The Big Revival" tour and Jason Aldean's "The Burn It Down" tour
May 28, 2016	Go Fest '15 featuring Matt and Kim, Cold War Kids, Yelawolf, Big Data, MS MR, Meg Myers, 5,350 Allan Kingdom, Enemy Planes and RAC Zac Brown Band's "Black Out The Sun" tour. 33,642
July 28, 2017 July 29, 2017 June 30, 2018	Billy Joel 40,498 Florida Georgia Line, Backstreet Boys, Nelly, Chris Lane 40,010 Eagles 2018 North American Tour with special guests Jimmy Buffett and The Coral Reefer Band 41,645
July 21, 2018 July 27, 2018	"What Makes You Country" tour featuring Luke Bryan, Sam Hunt, Jon Pardi and Morgan Wallen
August 10, 2018	'Down the Rabbit Hole Live: Zac Brown Band 2018' North American Tour w/ One Republic and Caroline Jones 35,083





TARGET • FIELD Firsts

TARGET FIELD FIRST INFORMATION:

First Game	April 12, 2010 — Boston Red Sox vs. Minnesota Twins65 degrees, partly cloudy
Weather for First Game	
First Pitch	3:13 pm on April 12, Boston Red Sox vs. Minnesota Twins
First Game Attendance	
First Pitcher	
First Batter	
	Jason Kubel, MIN – April 12 vs. BOS off Scott Atchison (7th inn.)
First Home Run by Opponent	
	April 12 vs. BOS – 4th inn., Boston's Mike Cameron foul ball stood as called
	Michael Cuddyer, MIN – April 12 vs. BOS (1st inn.)
First Walk	
First Stolen Base	Nick Punto, MIN – April 12 vs. BOS (2nd inn.) off Lester
First Strikeout	Batter: David Ortiz, BOS, Pitcher: Carl Pavano, MIN– April 12 (2nd inn.)
	Jon Lester, BOS — April 12 vs. MIN (5.0-9-4-4-3-5)
First Complete Game	Nick Blackburn, MIN – May 4 vs. DET (9.0-11-3-3-1-2)
	BAL over MIN, 2-0 (Bergesen/Ohman/Uehara/Simon), May 6
First Triple Play	N/A
First Series Win	April 12-15 – Minnesota over Boston, 2-1 in four days
First Series Sweep	May 3-5 — Minnesota over Detroit in three games
* All dates are from the 2010 season, unless noted	



TARGET FIELD FIRST FOR TWINS PLAYER INFORMATION:

트라이 아름다면 하나 보다 하나 보다 하다 가장말 가장 모양을 받는데 되었다.	
First Pitch	
First Pitcher	
	Orlando Hudson – April 12 vs. BOS off Jon Lester (1st inn.)
	Denard Span – April 12 vs. BOS (1st inn.)
First Double	Joe Mauer – April 12 vs. BOS off Jon Lester (2nd inn.)
First Triple	Justin Morneau – April 17 vs. KC off Gil Meche (5th inn.)
	Jason Kubel – April 12 vs. BOS off Scott Atchison (7th inn.)
First Grand Slam	
First Inside-the-Park Home Run	Eduardo Nuñez – June 2. 2016 vs. TB off Matt Moore (1st inn./leadoff)
First RBI	Michael Cuddyer – April 12 vs. BOS (1st inn.)
	Denard Span – April 12 vs. BOS (1st inn.)
	Orlando Hudson – April 12 vs. BOS (2nd inn.) by Jon Lester
First Stolen Base	Nick Punto – April 12 vs. BOS (2nd inn.) off Jon Lester
First Loss	
	Jon Rauch – April 12 vs. BOS (1.0-0-0-0-0)
First Shutout	
	N/A
First Minnesota Twins Win	
First Minnesota Twins Series Win	April 12-15 – Minnesota over Boston 2-1 in four days

^{*} All dates are from the 2010 season, unless noted

TARGET • FIELD Seating Diagram





Delta SKY360° Club The Deck Event Suites Bat & Barrel

TARGET © FIELD[®] Accolades



GREEN PROJECT OF THE YEAR AWARD

Awarded by Recycling Association of Minnesota to recognize a special green project in Minnesota demonstrating outstanding environmental results and innovation by reducing environmental issues.

#1 SPORTS STADIUM EXPERIENCE IN NORTH AMERICA

Awarded by ESPN The Magazine as the #1 professional sports stadium, from a field of 122 venues.

BALLPARK OF THE YEAR

Awarded by Ballpark Digest for the best developments in baseball, based on nominations from the baseball community. **DESIGN HONOR AWARD**

Awarded from the Minnesota Society of Landscape Architects.

AMERICA'S TRANSPORTATION AWARD

Awarded for Innovative Management for Destination Target Field by American Association of State Highway and Transportation Officials.

ACCESS AWARD

Awarded by Minnesota State Council on Disability on recognition of outstanding contributions on behalf of people with disabilities and for outstanding solutions that eliminate or reduce barriers for persons with disabilities.

LEED SILVER CERTIFICATION FOR CONSTRUCTION AND OPERATIONS

Awarded by U.S. Green Building Council as the first professional sports facility to receive LEED (Leadership in Energy & Environmental Design) Silver Certification for both construction and operations.

SPORTS FACILITY OF THE YEAR AWARD

Awarded by Sports Business Journal and Sports Business Daily to new, renovated or established sports facilities in North America whose primary function is hosting and staging sporting events.

STORMREADY SUPPORTER

Awarded by the National Weather Service as the first sports facility in Minnesota to help arm America's communities with the communication and safety skills needed to save lives and property before and during the event.

GRAND AWARD FOR ENGINEERING EXCELLENCE

Awarded from the American Council of Engineering, Companies. ACEC called it the perfect "squeeze play". Challenged with transforming an 8.5-acre site characterized as "too small and virtually unbuildable," the project team devised structural components that extended the facility over an adjoining rail line, two commuter lines and a major highway.





FOOD RECOVERY CHALLENGE ACHIEVEMENT AWARD

Awarded by United States Environmental Protection Agency for donating food and recycling food scraps to reduce waste, feed the needy and save money. Award winners have prevented more than 350 tons of food scraps from entering landfills.

COMMUNITY INNOVATOR AWARD

Awarded by The Arc Minnesota to an individual, organization, or business that has developed a unique program, service, or idea that increased the community inclusion or self-determination of persons with intellectual and developmental disabilities and their families.



THE CITY OF MINNEAPOLIS - ERIK PETERSON ADVOCACY AWARD

The City of Minneapolis' Advisory Committee on People with Disabilities brings awareness to disability employment issues as well as issues important to residents living with disabilities.





MIDWEST'S BEST PROJECT

Presented by the Engineering News-Record, Target Field Station received an Award of Merit in recognition for outstanding design and construction in the Transportation category.

HONOR AWARD FOR REGIONAL & URBAN DESIGN

Awarded by The American Institute of Architects, Target Field Station received the Institute Honor Award for its role in changing the culture of the transit model, especially as it relates to the ballpark and the surrounding district.



MLB BALLPARK RENOVATION

Awarded by Baseball Digest in recognition of the creation of Bat & Barrel and expansion of the right field concourse.

TOP SPOT

Awarded by Pediatric Home Service in recognition of Target Field being named the best Minnesota sports venue for accommodating families of children with special needs.

MOST VEGAN FRIENDLY

Awarded by PETA in recognition of Target Field's being named the most vegan friendly ballpark in Major League Baseball.







PETA



THE "GREENEST" BALLPARK IN AMERICA

In 2010, the U.S. Green Building Council awarded Target Field **LEED** (Leadership in Energy & Environmental Design) Silver Certification for New Construction, making it the second major league ballpark in the United States to achieve that status. Less than two years after earning LEED Silver certification for New Construction, the Minnesota Twins became the first professional sports franchise to also attain LEED Silver Certification for the Operation and Maintenance of their facility. The LEED Gold certification was earned at Target Field by recertifying via the U.S. Green Building Council's new LEED Performance Path certification option. By utilizing LEED Performance Path, Target Field became the first sports venue in the nation to recertify through this program using Arc. Target Field earned LEED points by taking advantage of credit from the previous certification efforts, as well as tracking and improving operations such as alternative transportation use, energy/water efficiency, waste diversion and recycling, air quality, and human experience.

TWINS SUSTAINABILITY STATEMENT

The Minnesota Twins organization believes our future success-both on and off the field-is built on a business model that embraces operational efficiency, environmental stewardship and social responsibility. We honor the power of sport by leading through example, and we will continue to use sport to inspire, build the best fan experience and cause no unnecessary harm, working with our fans, community, suppliers, partners and employees to have a positive influence in the world.

CAPTURING AND REUSING RAINWATER

Through a custom-designed Rain Water Recycle System provided by Minneapolis-based Pentair, the Minnesota Twins have captured, purified and reused more than 19 million total gallons of rainwater, drastically reducing the use of municipal water at Target Field. The majority of the recycled rainwater was used to wash down the seating bowl attached to the main concourse.

RECYCLING AND CONVERTING WASTE TO ENERGY

Through aggressive recycling and waste-to-energy programs, the Twins have kept more than 10.870 tons of waste out of local landfills from 2011 to 2018.

- 3,520 tons of trash have been sent to the Hennepin Energy Recovery Center.
- 4.151 tons of waste have been recycled from Target Field.
- 3,199 tons of organic materials have been composted and diverted from landfills.
 In 2019, the Twins will seek help from fans in increasing the amount of recycled organic materials, further reducing the amount of waste produced at Target Field.

DONATING UNUSED FOOD TO LOCAL CHARITIES

The Minnesota Twins and concession partner Delaware North Companies Sportservice donate more than 10 tons of food to local charities each season. Through a partnership with Rock and Wrap It Up! Inc., representatives from Joseph's Storehouse in Brooklyn Park box up all prepared but untouched meals at Target Field, donating the unused food from Target Field to local charities. Throughout the partnership, the Twins have donated:

- 307,511 hot dogs and brats
- 50,560 hamburgers
- 24,047 chicken breasts

To date, these efforts have kept more than 53 TONS of waste out of local landfills.

















TARGET • FIELD

Designed by Bill Mack, the Target Field statues depict eight of the greatest influences in Minnesota Twins history. Each person, while standing over seven feet tall, is featured in an iconic pose, from Harmon Killebrew's powerful swing to Kirby Puckett's signature World Series post-home run celebration. Located near the entrances to the ballpark, these Twins statues are on display to greet fans whenever they visit Target Field.

ABOUT THE ARTIST

Bill Mack, who makes his home in Minneapolis, has worked for over 20 years mostly as a commissioned artist. He has created works for the Figure Skating Hall of Fame, the Cowboy Hall of Fame and both the Hockey Hall of Fame in Canada and the U.S. Hockey Hall of Fame.



ROD CAREW

Located outside Gate 29, near 7th Street, Carew's statue was dedicated on April 2, 2010.



HARMON KILLEBREW

Located on Target Plaza, Killebrew's statue was dedicated on April 3, 2010.



KIRBY PUCKETT

Located on Target Plaza, outside Gate 34, Puckett's statue was dedicated on Opening Day, April 12, 2010.



CARL & ELOISE POHLAD

Located on Target Plaza, outside Gate 34, Carl and Eloise Pohlad's statue was dedicated on October 3, 2010.



CALVIN GRIFFITH

Located outside Gate 29, Griffith's statue was dedicated on September 3, 2010.



TONY OLIVA

Located outside Gate 6, Oliva's statue was dedicated on Opening Day, April 8, 2011.



KENT HRBEK

Located outside Gate 14, Hrbek's statue was dedicated on April 14, 2012.



TOM KELLY


Located on Target Plaza, Kelly's statue was dedicated on June 21, 2017.



TARGET OFIELD

Target Field Station

Opened in Spring of 2014, Target Field Station connects people and places, as this multi-modal transportation hub at 5th St. N. and 5th Ave. N. in downtown Minneapolis offers public green spaces, connections to 500 trains daily via the METRO Blue and Green lines, the Northstar Commuter Rail, as well as access to the North Loop community. Target Field Station's more than 104,000 square feet of space includes a public plaza for year-round special events and activities, green space, a 1,000-seat amphitheater, office space, retail shops and a 286-car underground parking garage. The Minnesota Twins, Target and Hennepin County offer programming and special events in the public space.



IT PROVIDES a connection for commuters, baseball fans, downtown visitors and riders connecting to other Metro Transit services — including Blue and Green Line Light Rail service to St. Paul, the airport and Mall of America, the Northstar Commuter Rail Line, as well as bus service from the nearby 5th Street Transit Center. Future transit lines and plans to develop a transportation hub will create additional regional connections for Target Field commuters.



THE PURPOSE of Target Field Station is to provide high-quality transit service, and efficient access to Minneapolis and surrounding communities. This hub encourages greater use of public transportation within the Twin Cities due to a centrally-located facility, and improved multi-modal and pedestrian connections.





LOCATED on the north side of the park, connecting Target Field Station to the North Loop Neighborhood. The name refers to the trolley line that once ran through the area, which is part of Minneapolis' Warehouse District. It connects the North Loop Neighborhood with its roots.



THE BLUE LINE runs from Target Field to the Mall of America. The Central Corridor — Green Line — runs down University Avenue to St. Paul's Union Depot.



TARGET O FIELD

Since opening in 2010, Target Field has undergone several renovations and additions, all done to enhance the ballpark experience for fans, players, staff, and neighbors. Below are some of the major renovations inside Target Field over the last nine-plus seasons:

RIGHT FIELD VIDEO BOARD AND TWINS TOWER - Both built between the 2010 and 2011 seasons. Located next to each other behind the right field grand stand. The video board is 28' high x '50 wide. The Twins Tower is 100' high x 5' wide x 11' deep.





SUPER CUTS SUPER SEATS - Built between the 2012 and 2013 seasons. The Twins replaced regular seating and unveiled the "Super Cuts Super Seats" seating section. Located in the right field corner, is designed to be an exciting destination for both group and single-game ticket purchasers: similar to the Budweiser Roof Deck in left field.

BARRIO - Built between the 2014 and 2015 seasons. The Twins and Barrio announced a new partnership that included branding of a new bar/restaurant, replacing a team store and adding more drink rails. Located adjacent to the left-field foul pole (inside Gate 6).





CATCH AND MINNIE & PAUL'S - Built between the 2015 and 2016 seasons. The Twins and Populous transformed the center field seating area into a multi-level fan gathering space. The upper level, called Minnie & Paul's, is a Twins-themed pub open to all fans. The lower tier, called CATCH, is an all-inclusive club with access to approximately 120 season ticket holders.

LED LIGHTING - Installed between the 2016 and 2017 seasons, the field lighting was upgraded to LED technology reducing fixture count from 746 to approximately 512. Reduces energy use by approximately 55% for the field lighting and provides an improved look for not only fans at the ballpark, but also for television viewers. LED fixtures were also installed to illuminate the underside of the canopy, allowing for flexibility to change colors as desired.



TARGET © FIELD' Renovations, Continued...



BAT & BARREL - Renovated in 2018, the space formerly known as the "Metropolitan Club" was improved to accommodate any fan, making it open to all fans with a game-day ticket. The most expansive renovation to date includes operable glass windows opening the space to the Target Field experience. Additionally, the space features state-of-the-art video elements, Minnesotabased artist murals, and major award history on display.

EXPANDED CONCOURSE AND DRAFTS AT 34 - In 2018, the Twins expanded the main concourse at the intersection of Gates 29 and 34. This renovation expanded the concourse by as much as 40 feet creating enhanced ingress and egress for fans. It also cut down on congestion and provided fans with premium new drink rail standing-room locations. Also included in the concourse renovation was a tap wall known as DRAFTS at 34, which features up to 22 unique beers from across Twins Territory.







GATE 34 EXPERIENCE - Gate 34 and Target Plaza reconstruction took place over the offseason, 2018-19. The new design enhances ingress and egress, while creating a new, must-visit destination for fans inside the revised gate line. The area provides two additional entry points to maximize fan access and decrease crowd congestion. The revised Gate 34 design results in the addition of more than 9,300 square feet of new space inside the ballpark. Included in that space will be approximately 5,600 square feet of turf, making it an inviting destination for fan activities before, during and after Target Field events. The "Market" at Gate 34 will be a multifunctional, versatile space that will provide access to various merchants from across Twins Territory, while also accommodating activities such as autograph signings, food and beverage options and added entertainment.



BATTER'S EYE - "LIVING WALL" - Reconstruction took place over the winter of 2018-19, replacing the previous black backdrop. The Target Field living wall system, which is the fist of its kind for a Major League Baseball batter's eye and, at 2,280 square feet is among the largest in the continental United States, incorporates approximately 5,700 sea green juniper plants, individually installed and secured in a tiered, multiple-tray system. Together, the junipers create a consistent, stationary background without variations in color or texture.



ALL-STAR GAME





MINNESOTA TWINS AND THE * AU-Star Game *

The Minnesota Twins hosted Major League Baseball's All-Star Game in 2014, marking the third time as the host city to one of Major League Baseball's jewel events.

All-Star game events began at the Minneapolis Convention Center on July 11, where the T-Mobile FanFest took place for five days. On July 13, events included the MLB All-Star Charity 5-K & Fun Run, Taco Bell All-Star & Celebrity Softball Game and the SiriusXM Futures Game, where Jose Berríos, Alex Meyer and Kennys Vargas represented the Twins organization. July 14 featured the State Farm Home Run Derby, won by Oakland's Yoenis Céspedes. Brian Dozier represented the Twins, hitting two home runs while former Twin Justin Monreau participated in his third career Home Run Derby. Major League Baseball's 85th All-Star Game took place on July 15, which signified Yankee shortstop Derek Jeter's 14th and final All-Star Game. Jeter went 2-for-2, recording the game's first hit and run in the first inning. The Angels' Mike Trout earned the MVP Award, going 2-for-3 with two RBI and a run scored. The Twins were represented by catcher Kurt Suzuki and closer Glen Perkins, who combined to pitch and catch the ninth inning, giving Perkins the save in the American League's 5-3 victory. The game was played in front of 41,048, while attendance for the three days of events at Target Field was 121,169.

TWINS HOME RUN DERBY	/ PARTICIPANTS
PLAYER	YEAR
Tom Brunansky	1985
Gary Gaetti	1989
Torii Hunter	2002
Justin Morneau	2007
Justin Morneau	2008
Joe Mauer	2009
Brian Dozier	2014
Miguel Sanó	2017
Bold Denotes Home Run D	erby Champion

Metropolitan Stadium hosted the 1965 All-Star Game on July 13, a 6-5 National League victory that featured 18 Hall of Famers, including Harmon Killebrew, Hank Aaron, Roberto Clemente, Bob Gibson, Sandy Koufax, Mickey Mantle, Juan Marichal, Willie Mays, Frank Robinson and Joe Torre. The Twins were represented by six players, marking the most in club history. The two starters for the Twins included Harmon

Killebrew, who played first base and batted third and Earl Battey, who played catcher and batted eighth. Killebrew went 1-for-3 with a two-run homer in the fifth inning off Cincinnati's Jim

Maloney. Twins in a reserve role included Tony Oliva, who went 1-for-2 with the game's only double; Zoilo Versalles; Jimmie Hall; and Jim "Mudcat" Grant, who allowed two runs in 2.0 innings of relief. The game was ultimately decided by a Ron Santo infield single, scoring Willie Mays in the seventh inning. Juan Marichal started for the NL, pitching 3.0 scoreless innings and earned the game's MVP Award. Sandy Koufax was the winning pitcher, Sam McDowell was the loser, and Bob Gibson was credited with the save as the game lasted two hours and 45 minutes and was played in front of 46,706.

On July 16, 1985, the Hubert H. Humphrey Metrodome staged the 56th All-Star Game, a 6-1 NL victory that included Hall of Famers Bert Blyleven, George Brett, Wade Boggs, Carlton Fisk, Tony Gwynn, Rickey Henderson, Paul Molitor, Jim Rice, Cal Ripken Jr., Nolan Ryan, Ryne Sandberg, Ozzie Smith and Dave Winfield. The Twins' lone representative was Tom Brunansky, who grounded out to short in his only at-bat in a reserve role and played one inning in right field. The NL jumped out in front early with a Steve Garvey RBI single in the second inning and held the lead throughout. LaMarr Hoyt started for the NL, allowing one unearned run in 3.0 innings pitched, earning the win and the game's MVP Award. Detroit's Jack Morris was the AL starter and suffered the loss. The game lasted two hours and 54 minutes and was played in front of 54,960.

The Dome also played host to the first ever All-Star Home Run Derby, including the Twins' own Tom Brunansky, who hit four home runs, good for second most among the 10 participants. Other participants were Jack Clark, Carlton Fisk, Steve Garvey, Eddie Murray, Dale Murphy, Home Run Derby Champion Dave Parker, Jim Rice, Cal Ripken Jr. and Ryne Sandberg.

TWINS FUTURE	S GAME SELI	ECTIONS
PLAYER	TEAM	YEAR
Oswaldo Arcia, OF	World	2012
Grant Balfour, RHP	World	2001
Jose Berrios, RHP	World	2014, 2015
Travis Bowyer, RHP	U.S.	2005
Byron Buxton, OF	U.S.	2013
J.T. Chargois, RHP	U.S.	2016
Michael Cuddyer, IF	U.S.	1999
J.D. Durbin, RHP	U.S.	2003
Matt Garza, RHP+	U.S.	2007
Kyle Gibson, RHP	U.S.	2011
Nick Gordon, IF	U.S.	2017
Liam Hendriks, RHP	World	2010, 2011
Luke Hughes, IF	World	2008
Max Kepler, OF+	World	2015
Alex Kirilloff, OF	U.S.	2018
Jason Kubel, OF	U.S.	2004
Francisco Liriano, LHP	World	2005
Trevor May, RHP+	U.S.	2014
Joe Mauer, C	U.S.	2003
Alex Meyer, RHP	U.S.	2014
Justin Morneau, IF	World	2002, 2004
Trent Oeltjen, OF	World	2006
Michael Restovich, OF	U.S.	2002
Ben Revere, OF	U.S.	2010
Luis Rivas, IF	World	2000
J.C. Romero, LHP	World	1999
Miguel Sanó, IF	World	2013
Anthony Slama, RHP	U.S.	2010
Denard Span, OF+	U.S.	2008
Brad Thomas, LHP	World	2000
Lewis Thorpe, LHP	World	2018
Matt Tolbert, IF	U.S.	2007
Rene Tosoni, OF	World	2009
Kennys Vargas, 1B/DH	World	2014
+ Did not participate		
		ALL DESCRIPTION OF THE PARTY OF



* 36th All-Star Game *

TUESDAY, JULY 13, 1965 AT METROPOLITAN STADIUM NATIONAL LEAGUE 6, AMERICAN LEAGUE 5

					00 100 14 0 00		6 5	11	0
		10 m		5.516.5					
National	AB	R	. н.		American	AB	R	H	RBI
Willie Mays, cf	3	2	1	1	Dick McAuliffe, ss				
Hank Aaron, rf					Sam McDowell, p				
Willie Stargell, If					Tony Oliva, ph-rf				
Roberto Clemente, ph-If	2	0	0	0	Brooks Robinson, B, 3b	4	1	1	0
Dick Allen, 3b	3	0	1	0	Max Alvis, 3b	1	0	0	0
Ron Santo, 3b	2	0	1	1	Harmon Killebrew, 1b	3	1	1	2
Joe Torre, c	4	1	1	2	Rocky Colavito, rf	4	0	1	1
Ernie Banks, 1b					Eddie Fisher, p	0	0	0	0
Pete Rose, 2b	2	0	0	0	Joe Pepitone, ph	1	0	0	0
Maury Wills, ss	4	0	1	0	Willie Horton, If				
Leo Cardenas, ss	0	0	0	0	Felix Mantilla, 3b	2	0	0	0
Juan Marichal, p	1	1	1	0	Bobby Richardson, 2b	2	0	0	0
Cookie Rojas, ph	1	0	0	0	Vic Davalillo, cf	2	0	1	0
Jim Maloney, p	0	0	0	0	Zoilo Versalles, ss	1	0	0	0
Don Drysdale, p	0	0	0	0	Earl Battey, c	2	0	0	0
Frank Robinson, ph	1	0	0	0	Bill Freehan, c	1	0	1	0
Sandy Koufax, p	0	0	0	0	Milt Pappas, p	0	0	0	0
Turk Farrell, p	0	0	0	0	Jim 'Mudcat' Grant, p	0	0	0	0
Billy Williams, ph	1	0	0	0	Al Kaline, ph				
Bob Gibson, p					Pete Richert, p				
					Jimmie Hall, ph-cf	2	1	0	0
Totals	36	6	11	6	Totals				

LOB — National 7, American 8. 2B — Oliva. HR — Mays, Torre, Stargell, McAuliffe and Killebrew. SB — Rose. DP — National 1 (Wills, Rose and Banks), American 2 (B. Robinson, Mantilla and Killebrew), (McDowell, Richardson and Killebrew).

PITCHING

National	IP	Н	R	ER	BB	SO		American	IP	H	R	ER	BB	SO
Juan Marichal	3.0	1	0	0	0	0	0000019	Milt Pappas	1.0	4	3	3	1	0
Jim Maloney	1.2	5	5	5	2	1		Jim 'Mudcat' Grant	2.0	2	2	2	1	3
Don Drysdale	0.1	0	0	0	0	0		Pete Richert	2.0	1	0	0	0	2
Sandy Koufax (W)	1.0	0	0	0	2	1		Sam McDowell (L)	2.0	3	1	1	1	2
Turk Farrell	1.0	0	0	0	1	0		Eddie Fisher	2.0	1	0	0	0	0
Bob Gibson (S)	2.0	2	0	0	1	3								
Totals	9.0	8	5	5	6	5		Totals	9.0	. 11	6	6.	3	7

WP — Maloney. Umpires — Stevens, Weyer, DiMuro, Williams, Valentine and Kibler. T — $2{:}45.$ A — $46{,}706$



★ 56th All-Star Game ★

TUESDAY, JULY 16, 1985 AT H.H.H. METRODOME NATIONAL LEAGUE 6, AMERICAN LEAGUE 1

	011 100			6 1	9 5	1 0
National	AB R H RBI	American	AB	R	Н	RBI
Tony Gwynn, If		Rickey Henderson, cf	3	1	1	0
Jose Cruz, If		Paul Molitor, 3b-cf				
Tim Raines, ph-If	00	Lou Whitaker, 2b	2	0	0	0
Tom Herr, 2b		Damaso Garcia, 2b	2	0	1	0
Nolan Ryan, p		George Brett, 3b	1	0	0	1
Tony Pena, c		Phil Bradley, cf	1	0	0	0
Steve Garvey, 1b		Dan Petry, p	0	0	0	0
Jack Clark, 1b		Willie Hernandez, p	0	0	0	0
Dale Murphy, cf		Eddie Murray, 1b	3	0	0	0
Willie McGee, cf		Tom Brunansky, rf	1	0	0	0
Darryl Strawberry, rf		Cal Ripken, ss	3	0	1	0
Dave Parker, rf		Alan Trammell, ss	1	0	0	0
Graig Nettles, 3b		Dave Winfield, rf	3	0	1	0
Tim Wallach, 3b		Donnie Moore, p	0	0	0	0
Terry Kennedy, c		Wade Boggs, 3b	0	0	0	0
Ozzie Virgil, c		Jim Rice, If	3	0	0	0
Fernando Valenzuela, p	000	Carlton Fisk, c	2	0	0	0
Pete Rose, ph		Ernie Whitt, c	0	0	0	0
Jeff Reardon, p	000	Gary Ward, ph	1	0	0	0
Glenn Wilson, ph		Rich Gedman, c	1	0	0	0
Rich Gossage, p	000	Jack Morris, p	0	0	0	0
Ozzie Smith, ss		Jimmy Key, p	0	0	0	0
LaMarr Hoyt, p	1 0 0 0	Harold Baines, ph	1	0	1	0
Garry Templeton, ph		Bert Blyleven, p	0	0	0	0
Ryne Sandberg, 2b	0	Cecil Cooper, ph				
		Dave Stieb, p				
		Don Mattingly, 1b	1	0	0	0
Totals	96	Totals	30	1	5	1

GW RBI — Garvey. E — Kennedy. LOB — National 10, American 7. 2B — Herr, Murphy, Wallach and McGee. SB — Henderson, Strawberry, Winfield, Cruz and Garcia. SF — Brett. DP — National 1 (Pena-Sandberg-Reardon-Wallach).

PITCHING

National	IP	Н	R	ER	BB	SO	American	IP	Н	R	ER	BB	SO
LaMarr Hoyt (W)	3.0	2	1	0	0	0	Jack Morris (L)	2.2	5	2	2	1	1
Nolan Ryan	3.0	2	0	0	2	2	Jimmy Key	0.1	0	0	0	0	0
Fernando Valenzuela	1.0	0	0	0	1	1	Bert Blyleven	2.0	3	2	2	1	1
Jeff Reardon	1.0	1	0	0	0	1	Dave Stieb	1.0	0	0	0	1	2
Rich Gossage	1.0	0	0	0	1	2	Donnie Moore	2.0	0	0	0	0	1

Willie Hernandez......0.2.....1.....0....0.....1.....2

.9.0...... 9...... 6...... 6 7 ..

....9.05....... 1....... 0.......45 WP — Valenzuela. HBP — Strawberry (by Blyleven). Umpires — McCoy, Kibler, Bremigan, Williams, Coble and Marsh. T — 2:54. A — 54,960.



* 85th All-Star Game *

TUESDAY, JULY 15, 2014 AT TARGET FIELD AMERICAN LEAGUE 5, NATIONAL LEAGUE 3

					00000		5	7	0
			J	0	00	Contraction	J	1	U
National	AB	R	н	RBI	American	AB	R	н	RB
Andrew McCutchen, cf	3	0	1	0	Derek Jeter, ss	2	1	2	
Charlie Blackmon, cf	2	0	0	0	Alexei Ramírez, ss	2	1	1	
Yasiel Puig, rf	3	0	0	0	Erick Aybar, ss	0	0	0	
Hunter Pence, rf	1	0	0	0	Mike Trout, If	3	1	2	
roy Tulowitzki, ss	3	0	1	0	Brandon Moss, rf	1	0	0	
Starlin Castro, c	1	0	0	0	Robinson Canó, 2b	2	0	0	
Paul Goldschmidt, 1b	3	0	0	0	José Altuve, 2b	0	0	0	
Freddie Freeman, 1b	1	0	1	0	lan Kinsler, ph-2b				
Giancarlo Stanton, dh	3	0	0	0	Miguel Cabrera, 1b	3	1	1	
Anthony Rizzo, ph-dh	1	0	0	0	José Abreu, 1b	1	0	0	
Aramis Ramírez, 3b					José Bautista, rf	2	0	0	
Todd Frazier, 3b	0	0	0	0	Yoenis Céspedes, If	2	0	0	
Chase Utley, 2b	1	1	1	1	Nelson Cruz, dh	2	0	0	
Dee Gordon, pr-2b					Kyle Seager, ph-dh				
Daniel Murphy, 2b	1	0	0	0	Adam Jones, cf	2	0	0	
Ionathan Lucroy, c	2	0	2	2	Adrián Beltré, 3b	0	0	0	
Devin Mesoraco, c					Josh Donaldson, 3b				
Miguel Montero, c	1	0	0	0	Michael Brantley, cf	1	0	0	
Carlos Gómez, If	2	0	0	0	Salvador Pérez, c	1	0	0	
Josh Harrison, If	2	0	0	0	Derek Norris, c				
					Kurt Suzuki, c	0	0	0	
Totals	35	3	8	3	Totals				

E — Freeman. LOB — National 7, American 4. 2B — Utley, Lucroy (2), Tulowitzki, Ar. Ramírez, Jeter, Trout. 3B — Trout. HR — Cabrera. SF — Altuve. SB — McCutchen, Al. Ramírez.

			P	1	C	H	I
'n	-	-					

National	IP.	н	R	ER	BB	SO	American	IP.	н	R	ER	BB	SO
Adam Wainwright						2	Félix Hernández						2
Clayton Kershaw	1.0	0	0	0	0.	1	Jon Lester	1.0	3	2	2	0	0
Alfredo Simón	1.0	1	0	0.	0.	1	Yu Darvish	1.0	0	0	0	0	1
Zack Greinke	1.0	0	0	0.	0.	2	Chris Sale	1.0	1	1	1	0	1
Pat Neshek (L)	0.1	3	2	2.	0.	0	Max Scherzer (W)	1.0	1	0	0	0	2
Tyler Clippard	0.2	0	0	0.	0.	0	Scott Kazmir	0.2	1	0	0	0	1
Francisco Rodríguez	1.0	0	0	0.	1.	0	Koji Uehara	0.1	0	0	0	0	1
Craig Kimbrel							Greg Holland	1.0	0	0	0	0	1
Tony Watson	0.1	0	0	0.	0.	0	Sean Doolittle	0.2	1	0	0	0	2
Aroldis Chapman	0.2	0	0	0.	0.	0	Fernando Rodney	0.1	0	0	0	1	1
							Glen Perkins (S)	1.0	0	0	0	0	1
Totals	8.0	7	5	5.	1.	9	Totals	9.0	8	3	3.	1	13

WP — Simón, Hernández: HBP — Utley. Umpires — Cederstrom, Nelson, Davidson, Barry. T — 3:13. A — 41,048

★ TWINS ALL-TIME ALL-STAR SELECTIONS ★

Larry Hisle, OF

Tim Laudner, C

Kirby Puckett, OF

Jeff Reardon, RP

Frank Viola, SP

Kirby Puckett, OF

Scott Erickson, SP+

Jack Morris, SP

Kirby Puckett, OF

Butch Wynegar, C

1961 Harmon Killebrew, 1B (x2) 1977 Rod Carew, 1B Camilo Pascual, SP 1962 Earl Battey, C (x2) Jim Kaat, SP 1978 Rod Carew, 1B Camilo Pascual, SP (x2) 1979 Roy Smalley, SS Rich Rollins, 3B (x2) 1980 Ken Landreaux, OF 1963 Bob Allison, OF 1981 Doug Corbett, RP Earl Battey, C 1982 Kent Hrbek, 1B 1983 Gary Ward, OF Harmon Killebrew, OF Zoilo Versalles, SS 1984 Dave Engle, C 1964 Bob Allison, 1B 1985 Tom Brunansky, OF Jimmie Hall, OF 1986 Kirby Puckett, OF Harmon Killebrew, OF 1987 Kirby Puckett. OF Tony Oliva, OF 1988 Gary Gaetti, 3B Camilo Pascual, SP 1965 Earl Battey, C Jim Grant, SP Jimmie Hall, OF Harmon Killebrew, 1B 1989 Gary Gaetti, 3B Tony Oliva, OF Zoilo Versalles, SS 1990 Kirby Puckett, OF 1966 Earl Battey, C 1991 Rick Aguilera, RP Jim Kaat, SP Harmon Killebrew, 3B Tony Oliva, OF 1967 Rod Carew, 2B Dean Chance, SP Harmon Killebrew, 1B Tony Oliva, OF 1968 Rod Carew, 2B Harmon Killebrew, 1B Tony Oliva, OF 1969 Rod Carew, 2B Harmon Killebrew, 3B Tony Oliva, OF John Roseboro, C 1970 Rod Carew, 2B Harmon Killebrew, 3B Tony Oliva, OF Jim Perry, SP 1971 Leo Cardenas, SS Rod Carew, 2B

1992 Rick Aguilera, RP Chuck Knoblauch, 2B Kirby Puckett, OF 1993 Rick Aguilera, RP Kirby Puckett, OF 1994 Chuck Knoblauch, 2B Kirby Puckett, OF 1995 Kirby Puckett, OF 1996 Chuck Knoblauch, 2B 1997 Chuck Knoblauch, 2B 1998 Brad Radke, SP 1999 Ron Coomer, 3B 2000 Matt Lawton, OF 2001 Cristian Guzmán, SS Joe Mays, SP Eric Milton, SP 2002 Eddie Guardado, RP Harmon Killebrew, 1B Torii Hunter, OF Tony Oliva, OF A.J. Pierzynski, C 2003 Eddie Guardado, RP 1972 Rod Carew, 2B 2004 Joe Nathan, RP 1973 Bert Blyleven, SP 2005 Joe Nathan, RP Rod Carew, 2B Johan Santana, SP 1974 Rod Carew, 2B 2006 Francisco Liriano, SP 1975 Rod Carew, 2B Joe Mauer, C 1976 Rod Carew, 1B Johan Santana, SP Butch Wynegar, C 2007 Torii Hunter, OF

Justin Morneau, 1B Johan Santana, SP 2008 Joe Nathan, RP Joe Mauer, C Justin Morneau, 1B 2009 Joe Nathan, RP Joe Mauer, C Justin Morneau, 1B 2010 Joe Mauer, C Justin Morneau, 1B+ 2011 Michael Cuddver, OF 2012 Joe Mauer, C 2013 Joe Mauer, C Glen Perkins, RP 2014 Glen Perkins, RP Kurt Suzuki. C 2015 Glen Perkins, RP Brian Dozier, 2B 2016 Eduardo Nuñez, INF 2017 Brandon Kintzler, RP Miguel Sanó, 3B Ervin Santana, SP 2018 José Berríos, SP **Bold** denotes voted as starter + Did not play due to injury MANAGERS/COACHES 1965 Sam Mele, CH 1966 Sam Mele, MGR 1976 Gene Mauch, CH 1983 Billy Gardner, CH 1988 Tom Kelly, MGR 1991 Tom Kelly, CH 1992 Tom Kelly, MGR 2003 Ron Gardenhire, CH 2007 Ron Gardenhire, CH 2014 Ron Gardenhire, CH

FINAL VOTE NOMINATIONS

2004 Lew Ford OF 2005 Torii Hunter, OF 2006 Francisco Liriano, SP# 2007 Pat Neshek, RP 2010 Delmon Young, OF 2015 Brian Dozier, 2B# 2018 Eddie Rosario, OF

Replaced injured player but was not voted in

TWINS CAREER ALL-STAR SELECTIONS Rod Carew Kirby Puckett10 Tony Oliva8 5. Joe Mauer

Jim Perry, SP

TWINS	CAREER ALL-STAR STARTINE	SELECTIONS
2. Kir 3. Joe Ha	d Carew by Puckett Mauer rmon Killebrew rl Battey	6 4



MISCELLANEOUS



MINNESOTA TWINS IN THE COMMUNITY

The players, coaches, former players and employees of the Minnesota Twins support nonprofit organizations throughout the Upper Midwest and Southwest Florida. Through in-kind and cash donations, player appearances and promotional support, the Twins help raise needed funds for charity.











MINNESOTA TWINS COMMUNITY SUPPORT

- Twins Players » Raise funds for charities with events like TwinsFest, Grand Slam Dinner benefitting the Boys and Girls Clubs of the Twin Cities, Jake Odorizzi and the Animal Humane Society, Kyle Gibson's Big League Impact fantasy football league, Jason Castro and Reading Partners, amongst other various charities as well as hospital, school visits, and community events.
- Former Players » Bert Blyleven, Rod Carew, Kent Hrbek, Torii
 Hunter, Joe Mauer, Justin Morneau, Tony Oliva, Glen Perkins
 and others raise funds for charities through their events and
 appearances.
- Educational Programs » Programs such as Perfect Attendance

 Perfect Game, Reading is Powerful presented by Papa Johns,
 Learning Through Baseball, and partnerships with Athletes
 Committed to Educating Students.
- Youth Recreation/Healthy Living » Programs such as the Hennepin County Step-to-it Challenge, Boys and Girls Clubs of the Twin Cities, and Courage Center and the "Rolling Twins."
- In-Kind Giving » Nearly 3,000 auctions and fundraisers donated to in 2018 (autographs, game experience, etc).



For more information about the Twins Community Fund or a program, please visit www.twinscommunityfund.org or call 800-33-TWINS.

BELLANEOUS

MINNESOTA TWINS IN THE COMMUNITY

2019 TWINS COMMUNITY FUND PROGRAMS

The Minnesota Twins Community Fund was chartered as an independent public charity in 1991 to lead the team's community work. The Fund's mission is:

"To enrich local and regional communities by providing resources for the healthy development of children and families through an association with baseball, softball and the Minnesota Twins."

The work of the Twins Community Fund is made possible by the generous support of the Minnesota Twins Baseball Club, our corporate partners Target, U.S. Bank, Treasure Island Resort & Casino, Delta Air Lines, Twins players and especially Twins fans.

The Fund will meet its mission through the operation of the following programs and activities benefiting Upper Midwest, Southwest Florida and Latin American communities, including the distribution of more than \$1.8 million in 2019.

YOUTH PROGRAMS

- Twins Youth Clinics provide free youth baseball and softball instruction.
- Play Ball! Minnesota is a collaboration of youth baseball and softball organizers working together to promote and improve baseball and softball (www.playballmn.org).
- Twins Reviving Baseball in Inner Cities (RBI) organizes summer youth baseball and softball programs in the cities of Minneapolis and St. Paul. (www.twincitiesrbi.com).
- RBI Academy provides baseball and softball skills training for RBI participants.
- STEM Learning Through Baseball presented by CenturyLink program will provide grants to local schools and youth serving organizations to attend Twins Learning Through Baseball Classes in STEM subjects.

GRANT PROGRAMS

- Fields for Kids grants renovate or construct youth baseball and softball fields.
- Jr. Twins Grants provide youth baseball and softball organizations monetary grants and educational resources they need to train coaches, run their leagues, and get more kids in the game.
- Youth Coaching Grants provide dollars to youth organizations to hire high school or college age coaches or administrators.
- Hennepin County Youth Baseball/Softball Grants provides support to youth baseball and softball capital projects located in Hennepin County.
- Southwest Florida Community Grants provide grants to nonprofits organizations in southwest Florida.

RECOGNITION PROGRAMS

 Carl R. Pohlad Award recognizes the outstanding community involvement and on-field performance of a current Twins player each season. Kirby Puckett Award recognizes a Twins alumni player or coach who best exemplifies Kirby's legacy of community service and involvement

- Play Ball! Minnesota Terry Ryan Award recognizes a member of the Minnesota baseball and/or softball community that is a leader in supporting the game of youth baseball and/or softball by contributing to the advocacy and promotion of the game and its participants.
- Play Ball! Minnesota Mr. Baseball and Ms. Softball Awards honors the top Minnesota high school athlete in baseball and softball.

TICKET DONATION PROGRAM

 TwinsCare is supported by Twins players and corporate partners who donate Twins home game tickets to youth-serving nonprofit organizations.

MAJOR FUNDRAISING EVENTS/INITIATIVES

- TwinsFest (January 25-27)
- Playball! MN Softball Coaching Conference (February 2)
- Playball! MN Baseball Coaching Conference (March 23)
- Welcome Home Luncheon (April 12)
- . Catch on the Field (May 25 & July 6)
- Twins Broadcast Auction (June 4 & 5)
- Swing for the Kids Classic (June 10)
- Town Ball Classic (June 22)
- Twins Hall of Fame Breakfast (August 3)
- Women's Baseball Experience (August 24)
- Twins Community Fund In-Stadium Auctions (Select Home Games at Target Field)
- . Twins Split the Pot Raffle (Home Games at Target Field)



For more information about the Twins Community Fund or a program, please visit www.twinscommunityfund.org or call 800-33-TWINS.

The Minnesota Twins Community Fund is governed by a board of directors comprised of a majority of members from the Upper Midwest. 2019 board members are:

COMMUNITY MEMBERS

Kelly Larson, Chair – Summit Brewing Company Russell Betts – The Minneapolis Foundation John Butcher – Caribou Coffee Amy Dahl – The Toro Company Mike Echols – Carousel Motors J Marie Fieger – Nemer Fieger

Shelly Hotzler – Jackson County Schools Neil Johnson – Shakopee Public Schools Brian Mensink – KPMG
Tom Moudry – Martin Williams
Stacy Schmitt – GreenSlate Group
Tony Sertich – The Northland Foundation
Rajiv Shah – ACES
Aalok Sharma – Stinson Leonard Street

Bob Jossart - RJM Construction

INSTITUTIONAL MEMBERS

Laura Day — Minnesota Twins Maris Castro — Twins Wives Organization

Steve Gibson - US Bank

Corey Koskie – Minnesota Twins Kyle Gibson – Minnesota Twins

TWINS RETIRED NUMBERS



HARMON KILLEBREW

3

One of the greatest home run hitters of all time, Harmon Killebrew will forever be remembered by Twins fans as the 'Killer' for his prolific clouts. A member of the Twins from their inaugural Minnesota season in 1961, Killebrew hit 573 career home runs, 475 of them in his 14 seasons with the Twins, and ranks 12th on the all-time home run list and third (behind Babe Ruth and Alex Rodriguez) in American League history. He hit over 40 home runs on eight occasions, and 30 or more 10 times, while driving in 100 or more runs nine times.

Killebrew was the American League's Most Valuable Player in 1969 when he hit 49 home runs with an amazing 140 RBI and 145 walks, all team records that still stand. He was elected to the Basebel Hall of Fame in 1984, becoming the first Twin to receive the honor. He had his number 3 formally retired on May 4, 1975, and was selected to the Twins 25th Anniversary Team in 1986 and 40th Season

All-Time Team in 2000. He was inducted into the Twins Hall of Fame on August 12, 2000 and named one of the "50 Greatest Twins" in 2010. Killebrew passed away on May 17, 2011.



ROD CAREW

29

No Twins fan will ever forget the graceful power of Rod Carew's hitting stroke. Nor will any baseball enthusiast ever forget the summer of 1977, when Carew made his determined run at the untouchable .400 mark, because, just as Killebrew embodied the power of the game, Carew represented its finesse.

He was a career. 328 hitter over his 19 major league seasons and was the winner of seven American League batting titles, all during his 12 years with Minnesota. Carew hit .300 or better 15 consecutive seasons and finished his career with 3,053 hits, which places him 27th among the all-time hit leaders and makes him one of only 32 players to collect 3,000 or more career hits.

Carew, who won the American League Most Valuable Player award in 1977, was elected to the Baseball Hall of Fame on the first ballot in 1991. He had his number 29 retired July 19, 1987, and was selected to the Twins 25th Anniversary Team in 1986 and the 40th Season Anniversary All-Time

Team in 2000. He was inducted into the Twins Hall of Fame on August 12, 2000 and was named one of the "50 Greatest Twins" in 2010.



TONY OLIVA

6

Pedro 'Tony' Oliva Jr., or 'Tony-O' to those who followed his 24-year career as a Twins player and coach, was a man who seemed to excel in all aspects of the game. He could hit for power and average, run, field and throw, and his versatility made him one of the most feared hitters of his day.

Tony-O collected 1,917 hits and retired with a .304 career average. He is the only player to win batting titles in his first two seasons and was the winner of three in his 15-year career. His prowess as a hitter was demonstrated by the fact that he led the league in hits five times and his 220 career home runs rank fourth all-time among Twins. If not for the knee problems that cut his career short, Oliva would have been a certain choice for the National Baseball Hall of Fame.

Oliva, the 1964 American League Rookie of the Year, began his coaching career in 1976. He now works as a Twins hitting instructor at the major league and minor league level and scouts for the club. He had

his number 6 retired July 14, 1991, and was selected to the Twins 25th Anniversary Team in 1986 and the 40th Season Anniversary All-Time Team in 2000. He was inducted into the Twins Hall of Fame on August 12, 2000 and was named one of the "50 Greatest Twins" in 2010.

DID YOU Know?

...that Rod Carew (Twins and Angels - 29) is one of eight players in baseball with his number retired by two franchises, the others being Casey Stengel (Yankees - 37, Mets - 37), Hank Aaron (Braves - 44, Brewers - 44), Frank Robinson (Reds - 20, Orioles - 20), Rollie Fingers (A's - 34, Brewers - 34), Reggie Jackson (A's - 9, Yankees - 44), Greg Maddux (Braves - 31, Cubs - 31), and Carlton Fisk (Red Sox - 27, White Sox - 72)

KENT HRBEK



Kent Hrbek grew up in the shadows of Metropolitan Stadium in Bloomington and was destined to become a Minnesota Twin. The big kid had more fun than most and treated Twins fans to much excitement from the day he donned a Twins uniform, homering in his major league debut in the 12th inning at Yankee Stadium to give the Twins a win on August 24, 1981. He finished his career with 293 home runs and 1,086 RBI, both good for second most in club history.

Hrbek, who was runner-up to Cal Ripken Jr. for American League Rookie of the Year in 1982, made his only All-Star appearance that season. He was most appreciated by his teammates and Twins fans for his upper-deck power, agility and for being one of the best ever to play first base. He is among club leaders in nearly every offensive category, but may be best remembered for his Game 6 grand slam in the 1987 World Series, or for his tag of Atlanta's Ron Gant in Game 2 of the 1991 World Series.

He had his number 14 formally retired August 13, 1995 and was selected to the Twins 40th Season Anniversary All-Time Team in 2000. He was inducted into the Twins Hall of Fame on August 12, 2000, was selected to the All-Metrodome team in 2009 and was named one of the "50 Greatest Twins" in 2010.



KIRBY PUCKETT

34

Considered by most to be the greatest Twin, 'Puck' was baseball's jewel for 12 incredible seasons. He was a hero from day one, when he became the ninth player in history to collect four hits in his first game on May 8, 1984 at California. The dramatic entrance proved to be just the first of many heroic performances leading up to his shining moment on October 26, 1991, during Game 6 of the World Series against Atlanta. He went 3-for-4, robbed Ron Gant of an extra-base hit, and became the ninth player to end a World Series game with a home run on the final pitch with a drive off Charlie Leibrandt in the 11th inning to force a seventh game.

The 10-time All-Star, six-time Gold Glove Award winner and five-time Silver Slugger Award winner had his career cut short when he awoke with blurred vision caused by glaucoma on March 28, 1996. He was later forced to announce his retirement due to irreversible damage to the retina in his right

eye on July 12. He retired as the Twins' all-time leader in hits (2,304), doubles (414), total bases (3,453), at-bats (7,244) and runs (1,071). Puckett was one of the game's greatest community leaders and was given Major League Baseball's Roberto Clemente Man of the Year Award in 1996. He was elected to the Baseball Hall of Fame on the first ballot in 2001 and became the third-youngest living electee in baseball history (behind Sandy Koufax and Lou Gehrig). He had his number 34 formally retired May 25, 1997 and was selected to the Twins 40th Season Anniversary All-Time Team in 2000. He was inducted into the Twins Hall of Fame on August 12, 2000, was selected to the All-Metrodome Team in 2009 and named one of the "50 Greatest Twins" in 2010. Puckett passed away on March 6, 2006.



BERT BLYLEVEN

85

After breaking into the big leagues at the age of 19, Blyleven would go on to pitch 11 of his 22 major league seasons with the Twins (1970-76 and 1985-88). His knee-buckling curve ball, competitive drive and his knack for being the clubhouse "prankster" are only a few reasons why Blyleven had a successful career.

Blyleven was named the 1970 American League Rookie Pitcher of the Year and was selected to the American League All-Star Team in 1973 and 1985. He finished his Twins career with a record of 149-138 and a 3.28 ERA. His 2,035 strikeouts are the most in Twins history, while his 149 wins rank second.

The winner of two World Series Championships (1979 with Pittsburgh and 1987 with Minnesota), Blyleven ranks fifth on Major League Baseball's all-time strikeouts list with 3,701.

His number 28 was formally retired July 16, 2011, becoming the first Twins pitcher to have his number retired. Blyleven was selected to the Twins 40th Season Anniversary All-Time Team in 2000. He was inducted into the Twins Hall of Fame in 2002, was selected to the All-Metrodome Team in 2009 and named one of the "50 Greatest Twins" in 2010. Blyleven was inducted into the National Baseball Hall of Fame in Cooperstown, NY on July 24, 2011, becoming the first Hall of Famer born in the Netherlands.

DID YOU Know?

...that with the retirement of Joe Mauer's number 7 in 2019, just 10 other MLB franchises will have more retired numbers than Minnesota: New York-AL - 22, St. Louis - 12, Chicago-AL - 11, Atlanta - 10, Boston - 10, Cincinnati - 10, San Francisco - 10, Houston - 9, Los Angeles-NL - 9, and Pittsburgh - 9 (list excluding Jackie Robinson's number 42)

TWINS RETIRED NUMBERS



TOM KELLY

10

"TK" took over the managerial duties for the Twins on September 12, 1986. In his first full season (1987) as the skipper, he led the Twins to their first World Series Championship. He led the club to their second World Series victory in 1991, which marked the first time in major league history that a team went from last place one season to World Champions the next.

The 1991 American League Manager of the Year had a managerial record of 1140-1244, which places him first on Minnesota's all-time list in wins and games managed. At the time of his retirement after the 2001 season, Kelly was the longest tenured manager/coach in all of major sports. His number 10 was formally retired September 8, 2012, becoming the first Twins manager to receive the honor. Kelly was selected manager on the Twins 40th Season Anniversary All-Time Team in 2000 and was named one of the "50 Greatest Twins" in 2010.



JDE MAUER

7

The hometown St. Paul kid and first overall pick in the 2001 First-Year Player Draft came out of Cretin Derham Hall High School to play for the team he watched growing up on the other side of the Mississippi River. Joe Mauer played 15 seasons in a Twins uniform from 2004-18, joining Tony Oliva as the only players in club history to reach that particular feat. During that time, the 2009 American League Most Valuable Player was named to six AL All-Star teams, earned five Louisville Slugger Silver Slugger Awards, three Rawlings Gold Glove Awards and became the only American League catcher to ever win a batting title, having done so three different times in 2006, 2008 and 2009.

The former catcher turned first baseman ranks first on the Twins all-time list in doubles (428) and times on base (3,087); second in games (1,858), hits (2,123) and walks (939); fifth in RBI (923) and 11th in home runs (143). He was selected to the All-Metrodome team in 2009 and was named

one of the "50 Greatest Twins" in 2010. Mauer was a finalist for the Roberto Clemente Award for Outstanding Community service four times in his career, along with countless charitably endeavors from Joe and his family. Mauer's number will be formally retired on June 15, 2019.



JACKIE ROBINSON

42

Jackie Robinson broke baseball's color barrier when Branch Rickey brought him up to the Brooklyn Dodgers in 1947. He brought a dynamic style of play to the game and terrorized the base paths. Robinson also proved to be an excellent hitter and a superb defensive infielder. He was voted the National League MVP in 1949 when he hit a league-leading .342 and drove in 124 runs. He batted .311 in his 10-year career and set several fielding records for second basemen.

In conjunction with the 50th anniversary celebration of Robinson breaking baseball's color barrier, Commissioner Bud Selig announced on April 15, 1997 at Shea Stadium that Major League Baseball would retire his uniform number 42 in perpetuity. The Minnesota Twins officially retired his number on May 23, 1997.



MISCELLANEOUS

MINNESOTA TWINS HALL OF FAME

The Minnesota Twins Hall of Fame, which honors players, coaches and off-field personnel who have contributed to the organization's growth and success since the Twin Cities broke into the major leagues in 1961, was created as part of the club's 40th Season Celebration in 2000.

The inaugural class of Twins Hall of Famers, inducted on August 12, 2000, included Harmon Killebrew, Rod Carew, Tony Oliva, Kent Hrbek, Kirby Puckett and Calvin Griffith. The 2001 class included Herb Carneal and Jim Kaat while Bert Blyleven and Tom Kelly were inducted in 2002. Bob Allison and Bob Casey were inductees for 2003, Earl Battey was honored in 2004, Carl Pohlad and Frank Viola in 2005, Zoilo Versalles in 2006, Gary Gaetti and Jim Rantz in 2007, Rick Aguilera in 2008, Brad Radke and George Brophy in 2009, Greg Gagne in 2010, Jim Perry in 2011, Camilo Pascual in 2012, Eddie Guardado and Tom Mee in 2013, Chuck Knoblauch was elected in 2014, no player or non-player was elected in 2015, Torii Hunter and John Gordon were elected in 2016, Michael Cuddyer and Andy MacPhail in 2017, Johan Santana in 2018, and Joe Nathan and Jerry Bell will be inducted in 2019.

Below is the criteria for the Minnesota Twins Hall of Fame.

Player – Service time of three seasons with Twins and retirement from Major League Baseball. Voting is conducted by a 67-member committee, which includes the fan vote as one "member." All candidates with at least 60% of the vote are elected.

Non-Player – Will be elected by a 27-member veterans committee consisting of all living Twins Hall of Fame members, Twins front office personnel and local Twins historians. Those eligible to be voted into the Twins Hall of Fame via the Veterans Committee balloting include owners, managers, coaches, scouts, broadcasters, media and front office personnel. All candidates with at least 60% of the vote are elected.

* CLASS OF 2000 *

HARMON KILLEBREW

ROD CAREW
SECOND BASEMAN, 1967-78 (SEE PAGE410)

TONY OLIVA OUTFIELDER, 1962-76 (SEE PAGE 410)

KENT HRBEK FIRST BASEMAN, 1981-94 (SEE PAGE 411)

KIRBY PUCKETT OUTFIELDER, 1984-95 (SEE PAGE 411)



CALVIN GRIFFITH PRESIDENT & PRINCIPAL OWNER, 1961-1983

Griffith was instrumental in bringing Major League Baseball to the state of Minnesota. He moved the Washington Senators to the Twin Cities for the 1961 season, providing Minnesota with its first Major League Baseball team.

In his 24 seasons as president and principal owner, the Twins were 1,930-1,887 with two American League

West Division championships (1969 and 1970), one AL pennant (1965) and one All-Star Game (1965), while attracting 25,664,104 fans.

Griffith was involved in baseball for over 60 years and was known not only for his keen eye of baseball talent, but for his deep passion for the game. He was a member of the inaugural class of the Twins Hall of Fame, inducted on August 12, 2000. Griffith passed away from complications from a kidney infection on October 20, 1999. He was memorialized in the Metrodome with a row of seats from Metropolitan Stadium. "Calvin's Seats" hosted underprivileged families at every Twins home game.

* CLASS OF 2001 *



HERB CARNEAL RADIO BROADCASTER, 1962-2006

The dean of American League radio broadcasters, Carneal was a broadcaster of Twins games for 45 years. He was the 1996 recipient of the Ford C. Frick Award, the highest honor given to a baseball broadcaster, which is presented annually to broadcasters who make major contributions to baseball and its fans.

Hired away from the Baltimore Orioles in 1962, where he was part of the play-by-play team for five years, Carneal was behind the microphone for all but the first of the Twins' first 46 seasons in Minnesota. Carneal passed away on April 1, 2007. The H.H.H. Metrodome baseball pressbox was named in his honor, as is the Target Field pressbox.



JIM KAAT LEFT-HANDED PITCHER, 1961-73

Kaat spent 13 of his 25 major league seasons with the Twins and won 10 or more games for the Twins in every season except his first (1961), when he won nine games. Kaat's best season of his career came in 1966, when he was selected to his second of three career All-Star Games (1962 and 75). He finished the season 25-13 with a 2.75 ERA, leading the league in games started, wins, innings pitched and complete games. Kaat won 16

consecutive Rawlings Gold Gloves from 1962 to 1977.

Kaat pitched in the postseason in two separate years for the Twins, the 1965 World Series and the 1970 American League Championship Series. He is the Twins' all-time leader in wins (189), games started (422) and innings pitched (2959.1), and is second in complete games (133), shutouts (23) and strikeouts (1824). Kaat was also selected as the left-handed pitcher on the Twins 25th Anniversary Team in 1986 and the Twins 40th Season Anniversary All-Time Team in 2000. In 2010, he was named one of the "50 Greatest Twins."

* CLASS OF 2002 *

BERT BLYLEVEN RIGHT-HANDED PITCHER, 1970-76 & 85-88 (SEE PAGE 411)

TOM KELLY Manager, 1986-2001 (SEE PAGE 412)

* CLASS OF 2003 *



BOB ALLISON OUTFIELDER, 1961-70

Allison was the American League Rookie of the Year and an All-Star while beginning his career with the Washington Senators in 1959, and continued his success when the franchise moved to Minnesota in 1961. Allison will be remembered most by Twins fans for his diving catch in Game 2 of the 1965 World Series. He was also selected to the All-Star team in 1963 and 1964. Allison was named the leftfielder on the Twins 25th Anniversary

Team in 1986, as an outfielder on the Twins 40th Season Anniversary All-Time Team in 2000 and as one of the "50 Greatest Twins" in 2010. The Twins honored his legacy in 2005 with the creation of the annual Bob Allison Award for Leadership.

Allison passed away after a long battle with ataxia in 1995.



BOB CASEY
PUBLIC ADDRESS ANNOUNCER, 1961-2004

The only public address announcer the team had ever known, Casey was a part of the Twins since their move from Washington in 1961. His voice being a fixture for Twins fans, Casey exuded enthusiasm and excitement game after game, year after year. From the first pitch at Metropolitan Stadium in 1961 to his final game in 2004, Casey was the man behind the microphone.

Casey passed away in 2005 from complications with liver cancer.

* CLASS OF 2004 *



EARL BATTEY CATCHER, 1961-67

Battey spent parts of 13 seasons in the big leagues, including seven with Minnesota from 1961 to 1967. In his seven seasons as a Twin, he batted .278 (768-for-2762) with 76 home runs and 350 RBI in 853 games. He was instrumental in the Twins' 1965 World Series appearance against the Los Angeles Dodgers after batting .297 in 131 games during the regular season.

Battey's numerous accolades include four All-Star appearances (1962, 63, 65 and 66), three Rawlings Gold Glove Awards as a catcher (1960, 61 and 62), three top ten American League MVP Award finishes (1960, 63 and 65) and the 1963 Calvin R. Griffith Award as Most Valuable Twin. Battey was selected as the catcher on the Twins 25th Anniversary Team in 1986 and the Twins 40th Season Anniversary All-Time Team in 2000, and was named one of the "50 Greatest Twins" in 2010.

Battey passed away in 2003 from complications with cancer.

★ CLASS OF 2005 ★



CARL R. POHLAD OWNER, 1984-2009

With the franchise facing a possible move out of state, Pohlad purchased the Twins in 1984. He was motivated by a sense of community responsibility and a feeling that major league sports, particularly baseball, are important assets that contribute to the quality of life in the community.

Pohlad enjoyed great success upon taking ownership of the Twins by providing leadership that resulted in two World Series Championships in 1987 and 1991 and back-to-back American League Central Division Championships from 2002 to 2004. The on-field success of the franchise was largely due to Pohlad's ability to build and manage an exceptional baseball organization with a strong emphasis on player development. In addition, the Pohlad family has given millions of dollars and countless hours of their time back to the community and region through programs in the Twins Community Fund and the Carl and Eloise Pohlad Family Foundation. Pohlad passed away on January 5, 2009.



FRANK VIOLA LEFT-HANDED PITCHER, 1982-89

"Sweet Music" was a mainstay in the Twins starting rotation from 1982 to 1989, winning at least 16 games each season from 1984 to 1988 and helping the Twins to their first World Series Championship in 1987.

Viola was named 1987 World Series MVP, posting wins in Games 1 and 7, and had his finest individual season in 1988 when he posted a 24-7 record with a 2.64 ERA to earn American League Cy Young Award honors.

Viola ranks among the top 10 in several Twins all-time pitching categories, including wins (112, 5th), games started (259, 4th), complete games (54, 6th), shutouts (10, tied for 7th), innings pitched (1,772.2, 5th), and strikeouts (1,214, 5th). Viola was named an American League All-Star in 1988, was selected as a left-handed pitcher on the Twins 40th Season Anniversary All-Time Team in 2000 and was named one of the "50 Greatest Twins" in 2010.

* CLASS OF 2006 *



ZOILO VERSALLES SHORTSTOP, 1961-67

Versalles was a slick-fielding shortstop through his seven seasons (1961-67) as a Twin, winning the American League MVP award in 1965 when he hit .273 with 19 home runs and a career-high 77 RBI. Versalles also earned his second Rawlings Gold Glove Award in 1965 and made the second of his two All-Star Game appearances that same season, leading the Twins to their first World Series appearance.

In 1965, Versalles led the American League in runs (126), total bases (308), doubles (45), triples (12) and extra-base hits (76). He spent 12 seasons in the major leagues, playing in 1,400 games with Washington (1959-60), Minnesota (1961-67), Los Angeles-AL (1968), Cleveland (1969), Washington Senators (1969) and Atlanta (1971). Versalles was named one of the "50 Greatest Twins" in 2010.

Versalles passed away on June 9, 1995.

* CLASS OF 2007 *



GARY GAETTI THIRD BASEMAN, 1981-90

Gaetti, a four-time Rawlings Gold Glove third baseman (1986-89), played 10 seasons for the Twins from 1981 to 1990 and was the Opening Day third baseman for nine consecutive years (1982-90). Gaetti helped guide the Twins to their first World Championship in 1987 as he hit 31 homers and drove in a team-high 109 runs.

During the 1987 ALCS against Detroit, Gaetti hit .300 (6-for-20) with two home runs, five RBI and was named the Series MVP. A two-time American League All-Star, Gaetti ranks eighth in RBI (758), games (1361), at-bats (4989), doubles (252) and home runs (201), and ninth in total bases (2181) and hits (1276) on Minnesota's all-time lists. His .977 fielding percentage in 1988 is still the highest single season percentage by a Twins third baseman.

Gaetti spent 20 seasons in the major leagues, playing in 2,507 games with Minnesota (1981-90), California (1991-93), Kansas City (1993-95), St. Louis (1996-98), Chicago-NL (1998-99) and Boston (2000). He was named one of the "50 Greatest Twins" in 2010.



JIM RANTZ PITCHER & FRONT OFFICE, 1961-2012

Jim Rantz was a member of the Twins from their inception in 1961 to his retirement after the 2012 season. The former Golden Gopher signed his first professional contract with the Washington Senators in 1960, and after spending five years as a player and minor league manager he joined the Twins front office following the 1965 season.

He spent four years as Assistant Public Relations Director before moving into the minor league and scouting department. Rantz was named Director of Minor League Operations in January of 1986 and assumed full administration of the Twins' minor league baseball operations. In 1997, he was the Topps' Long and Meritorious Service Award winner. Under the guidance of Rantz, the Twins organization was named Topps' Organization of the Year in 2000 and was again recognized by Baseball America as Organization of the Year in 2002 and 2004. In 2008, he was selected by Minor League Baseball as the first recipient of the Sheldon "Chief" Bender award for distinguished service, player development and fostering good relationships with an organization's affiliates. In 2015, he was named President of the Association of Professional Ballplayers of America.

* CLASS OF 2008 *



RICK AGUILERA

Aguilera, a three-time All-Star pitcher (1991-93), played in parts of 11 seasons for the Twins from 1989 to 1995 and 1996 to 1999 and is second on the Twins franchise list with 254 saves. Aguilera helped guide the Twins to their second World Championship in 1991, as he posted a 2.35 ERA while recording 42 saves in 63 games. During the 1991 ALCS, "Aggie" recorded a save in three of the Twins' four wins, including the decisive Game 5.

He allowed just one hit in 3.1 scoreless innings during the series.

Aguilera's career-high 42 saves in 1991 ranked third in the American League, and he recorded 30 or more saves in five seasons with the Twins. Aguilera also ranks second all-time among Twins players with 490 career appearances.

He spent 16 seasons in the major leagues, appearing in 732 games (89 starts) with the New York Mets (1985-89), Minnesota, Boston (1995) and the Chicago Cubs (1999-2000). Aguilera's 318 career saves rank 16th on Major League Baseball's all-time saves list. He was named one of the "50 Greatest Twins" in 2010.

★ CLASS OF 2009 ★



BRAD RADKE RIGHT-HANDED PITCHER, 1995-2006

Radke, who was originally drafted in the eighth round of the 1991 First-Year Player Draft, played his entire career with the Twins (1995-2006) and was the Opening Day starter nine times, including seven consecutive seasons from 1999 to 2005. Radke won 11 games in his rookie campaign in 1995 and won a career-high 20 games in 1997. He was named the American League Pitcher of the Month two times in his career, including July of 1997 when he went 6-0 with a 1.57 ERA and again in April of 2001 when he posted a 6-0 record with a 2.23 ERA.

The Wisconsin native, who was named to the 1998 American League All-Star team, ranks second on the Twins all-time list in starts (377), third in wins (148), strikeouts (1,467) and innings pitched (2451.0), and seventh in games (378). Radke had a career 4.22 ERA and went 2-3 with a 3.60 ERA in six Postseason starts, including 2-0 in the 2002 Division Series vs. Oakland. He was named one of the "50 Greatest Twins" in 2010.



GEORGE BROPHY

Brophy was an original member of the Twins organization in 1961. When the Twins replaced the Class AAA Minneapolis Millers and the St. Paul Saints as the featured team in Minnesota in 1961, Brophy, who was the Millers general manager, went to work for Sherry Robertson in the minor league department.

After Robertson's death in 1969, Brophy was named the Twins Vice President in October of 1970 and oversaw the minor league system and scouting departments. Brophy held the position until 1985 when health problems triggered an early retirement from the Twins organization.

Brophy's duties included full administration of the minor league departments, including the working relationships with the Twins minor league affiliates. He was responsible for player moves at the minor league level and for the development of young talent for the major league club. Brophy also handled contract negotiations with minor league players. In 1984, he was named the Topps' Long Meritorious Service Award winner

Brophy, who also served as a special assignment scout for the Houston Astros before he retired in 1996, passed away in 1998 at the age of 72 from complications stemming from aplastic anemia.



GREG GAGNE SHORTSTOP, 1983-92

Gagne, who was originally drafted in the fifth round of the 1979 First-Year Player Draft by the New York Yankees, was traded to Minnesota in April of 1982 and debuted with the Twins the following season.

The 15-year veteran played 10 seasons with the Twins (1983-92) and became the Twins' everyday shortstop in 1985. Gagne appeared in 1,140 games for the Twins, posting a .980 career fielding percentage.

The Massachusetts native was a member of both 1987 and 1991 World Championship teams and did not commit an error in 37 total chances during the seven-game series vs. Atlanta in 1991. In Game 1 of that series, Gagne helped guide the Twins to a 5-2 victory with a three-run home run in the fifth inning off Braves starter Charlie Leibrandt.

In 2009, Gagne, was named to the Twins All-Metrodome Team commemorating the Twins era from 1982 to 2009. He was named one of the "50 Greatest Twins" in 2010.

* CLASS OF 2011 *



JIM PERRY RIGHT-HANDED PITCHER, 1963-72

Perry played 17 seasons in the major leagues, including 10 with the Twins from 1963 to 1972. He made back-toback All-Star appearances in 1970 and 1971 and won the American League Cy Young Award in 1970, leading the league with 24 wins and 40 starts. He became the first Twin to win the award, going 24-12 with a 3.04 ERA and striking out 168 in 278.2 innings pitched.

Perry went 128-90 with a 3.15 ERA during his time with the Twins and ranks fourth on the Twins all-time list in wins and innings pitched (1,883.1), is fifth in starts (249) and complete games (61) and sixth in strikeouts (1,025). His 3.15 ERA is the best among Twins with a minimum of 1,000.0 innings pitched. He posted double-digit victories in six of his 10 seasons with the Twins, including three consecutive seasons of 17-plus wins from 1969 to 1971. The North Carolina native went 12-7 with a 2.63 ERA in 1965, guiding the Twins to their first World Series appearance. He was named to the 40th Anniversary All-Time Team in 2000 and one of the "50 Greatest Twins" in 2010.

Perry pitched in 630 games at the major league level from 1959-75, playing for Cleveland, Minnesota, Detroit and Oakland. Born in 1935, Perry is the second-oldest living member of the Twins Hall of Fame. His brother, Gaylord, was inducted into the National Baseball Hall of Fame in 1991.

* CLASS OF 2012 *



CAMILO PASCUAL

Pascual played 18 seasons in the major leagues, including 13 with the Minnesota Twins and Washington Senators franchise from 1954 to 1966. He was the first ever Twins All-Star in 1961 and has appeared in more All-Star games than any pitcher in franchise history since 1950, playing in five Midsummer Classics from 1959 to 1964. He went 145-141 with a 3.66 ERA during his time with the Twins and Senators, tanking second on the franchise

all-time list in shutouts (31), third in strikeouts (1,885), fourth in innings pitched (2,465.0) and fifth in wins (145) and starts (331). He went 88-57 with a 3.31 ERA in six seasons in a Twins uniform from 1961 to 1966, ranking third in shutouts (18), seventh in strikeouts (994), and eighth in wins (88), innings pitched (1,284.2) and starts (179). He was the Twins' first 20-game winner, recording 20 victories in 1962 and 21 in 1963, while leading the AL in complete games, shutouts and strikeouts in nearly every season from 1959 to 1963. He pitched in 529 games from 1954 to 1971, playing for Washington, Minnesota, the Cincinnati Reds, Los Angeles Dodgers and Cleveland Indians.

Born in 1934, Pascual is the oldest living member of the Twins Hall of Fame. The Havana native is a member of the Latino Baseball Hall of Fame and Cuban Baseball Hall of Fame, ranking second to only Luis Tiant in strikeouts among Cuban-born major leaguers. Pascual was also selected to the Twins 25th anniversary team in 1986, the 40th anniversary team in 2000 and one of the "50 Greatest Twins" in 2010.

* CLASS OF 2013 *



EDDIE GUARDADO LEFT-HANDED PITCHER, 1993-2003 & 08

Guardado played 17 years in the major leagues, including 12 seasons with the Twins from 1993 to 2003 and again in 2008. "Every Day Eddie" is the Twins' all-time leader in games, appearing in 648 throughout his career and recording at least 60 appearances in eight different seasons.

The two-time All-Star was the club's closer from 2001 to 2003 and helped lead the team to two division titles. He led the American League with 45 saves in 2002, while his 116 career saves as a Twin rank fourth-most in club history.

His 83 games in 1996 and 45 saves in 2002 both rank second on Minnesota's all-time single season lists. He is one of just three pitchers in Twins history to record 40 or more saves in consecutive seasons, having done it in 2002 (45) and 2003 (41). Additionally, he is the Twins all-time leader in innings (579.0) for a reliever, and ranks second among Twins relievers in strikeouts (550) and wins (34).

The Stockton, California native was drafted by the Twins in the 21st round of the 1990 First-Year Player Draft and spent parts of his major league career with Seattle, Cincinnati and Texas. The left-hander was named one of the "50 Greatest Twins" in 2010.



TOM MEE MEDIA RELATIONS, OFFICIAL SCORER & BROADCASTER, 1961-2007

Mee began his career in 1957 and was witness to the first Twins baseball game in 1961. Widely regarded as the organization's first employee, Mee had many roles within the organization, including serving as the club's backup radio and television announcer and public address speaker. He was most well-known for his role as Director of Media Relations, a position he held for 30 years.

The St. Paul native received the Robert O. Fishel award for Public Relations excellence in 1988 before retiring in 1991. He was the second recipient of the Herb Carneal Lifetime Achievement Award in 2007. Mee, who also served as the Twins official scorer after retirement, dedicated his life to baseball in Minnesota and is vastly responsible for the Twins' rich history. The Tom Mee Library, which is located in the Baseball Communications office at Target Field, is named in his honor. Mee passed away in December of 2016.

* CLASS OF 2014 *



CHUCK KNOBLAUCH*

Knoblauch played 12 years in the major leagues, including seven seasons with the Twins from 1991 to 1997. He finished his Twins career playing in 1,013 games, with 1,197 hits, 210 doubles, 51 triples, 43 home runs, 391 RBI, 513 walks and holds the Twins' all-time career stolen base record with 272, including a Twins single season record of 62 steals in 1997. Additionally, his 140 runs scored in 1996 are still the single-season club record, as

he hit .341 that year. The four-time All-Star became the club's everyday second baseman in 1991 when he appeared in 151 games, hitting .281 with 24 doubles, 25 stolen bases and a .351 on-base percentage, earning American League Rookie of the Year honors in a World Championship season. His 713 runs scored rank eighth on the Twins all-time list while his career .304 batting average ranks seventh.

The Houston, Texas native was drafted by the Twins in the first round (25th overall) of the 1989 First-Year Player Draft and spent the remainder of his major league career with the Yankees (1998-2001) and Kansas City (2002). The second baseman was named to the All-Metrodome Team in 2009 and was named one of the "50 Greatest Twins" in 2010. He still remains the Twins all-time leader in several offensive categories by a second baseman. *elected but not inducted

* CLASS OF 2016 *



JOHN GORDON RADIO BROADCASTER, 1987-2011

Gordon joined the Twins in 1987 and spent 25 seasons as the Twins' radio play-by-play voice. The Detroit native called both of Minnesota's 1987 and 1991 World Championships and is widely known by Twins fans for his "Touch 'Em All" home run call, specifically Kirby Puckett's walk-off homer in Game 6 of the 1991 World Series.

He began his broadcasting career with the Spartanburg Phillies in 1965 and broadcasted for various sports and

organizations, including the Baltimore Orioles, the University of Virginia, Triple-A Columbus and other affiliates of the Yankees organization.

For his work with the Spartanburg Phillies, Gordon was inducted into the South Atlantic League's Hall of Fame on June 19, 2001. He was also inducted into the Minnesota Broadcasting Hall of Fame on October 10, 2008.

Gordon played a fictional Twins broadcaster, Wally Holland, in the 1994 movie *Little Big League*. He called his final game on September 28, 2011. The Twins honor his legacy by awarding a radio affiliate throughout Twins Territory each season with the John Gordon Award, and the Twins radio booth was named in his honor in 2011.



TORII HUNTER

Hunter played 19 years in the major leagues, including 12 seasons with the Twins from 1997 to 2007 and again in 2015. Hunter, who is considered one of the most popular players in club history both on and off the field, helped lead the Twins to three consecutive AL Central division titles in 2002, 2003 and 2004, then again in 2006. In 2002, Hunter became the first Twin since Kirby Puckett (1995) to start an All-Star Game and created one of the

most iconic moments of his career, robbing Barry Bonds of a first inning home run. Known for his infectious smile and community efforts, Hunter was presented with the Branch Rickey Award in 2009, recognizing excellence in charity work.

He finished his Twins career playing in 1,373 games with 1,343 hits, 281 doubles, 26 triples, 214 home runs, 792 RBI, 739 runs scored, 354 walks and 128 stolen bases. Hunter was a five-time All-Star with the Twins, Angels and Tigers, won nine Rawlings Gold Glove Awards and won two Louisville Slugger Silver Slugger Awards over his 19-year career. He completed his Twins career ranking fifth on the Twins all-time list in home runs, sixth in RBI and extra-base hits (521), and seventh in games, hits, doubles, runs and total bases (2,318).

The Pine Bluff, Arkansas native was drafted as a 17-year-old by the Twins in the first round (20th overall) of the 1993 First-Year Player Draft. He was named one of the "50 Greatest Twins" in 2010 and was named to the "All-Metrodome" Team in 2009.

★ CLASS OF 2017 ★



ANDY MACPHAIL GENERAL MANAGER, 1985-94

MacPhail was named the third General Manager in Twins history following the 1985 season. He spent 10 seasons in the Twins Front Office, including nine seasons as the club's General Manager from 1986 to 1994. During his tenure, he led the Twins to two World Championships, including the club's first in 1987.

He was named The Sporting News Executive of the Year in 1991 as the Twins clinched their second World Series title after a regular season record of 95-67, following 74 wins and a last-place finish the previous season. During his leadership, the Twins compiled a record of 710-699.

MacPhail has since gone on to serve as Chief Executive Officer for the Chicago Cubs from 1994 to 2006, President of Baseball Operations for the Baltimore Orioles from 2007 to 2011, and President of the Philadelphia Phillies since June of 2015.



MICHAEL CUDDYER

Cuddyer played 15 years in the major leagues, including 11 seasons with the Twins from 2001 to 2011. Considered one of the most popular players in the clubhouse and the community during his time in a Twins uniform, Cuddyer was instrumental in helping lead the Twins to six division titles over a nine-year span from 2002 to 2010. He played in 22 postseason games for the Twins, hitting .338 with two home runs and eight RBI.

He finished his Twins career playing in 1,139 games with 1,106 hits, 239 doubles, 35 triples, 141 home runs, 580 RBI, 606 runs scored and 411 walks and was named to the 2011 American League All-Star team. He earned another All-Star berth while playing in Colorado in 2013, leading the National League with a .331 batting average and winning a Louisville Silver Slugger Award.

The Norfolk, Virginia native was drafted by the Twins in the first round (9th overall) of the 1997 First-Year Player Draft and ranks ninth on the Twins all-time list in doubles, 10th in home runs and 11th in RBI. He is one of 23 Twins to play 10 or more seasons with the club.

* CLASS OF 2018 *



JOHAN SANTANA LEFT-HANDED PITCHER, 2000-07

Santana played 12 seasons in the major leagues, including eight with the Twins from 2000-07. He was widely considered as baseball's most dominant pitcher in his final few seasons in a Twins uniform. He finished his Twins career going 93-44 with six complete games and four shutouts while posting a 3.22 ERA in 1308.2 innings pitched, 364 walks and 1,381 strikeouts.

The two-time American League Cy Young Award winner (2004 & 2006) had five straight seasons with at least 12 wins from 2003 to 2008 including a career-best 20 wins in 2004 and an AL-leading 19 wins in 2006. On August 19, 2007, Santana set a Twins record with 17 strikeouts in 8.0 innings against the Rangers, a record still active today.

A native of Tovar, Venezuela, Santana was selected by the Twins in the 1999 Rule 5 Draft and ranks fourth in Twins history in strikeouts, second in ERA (min. 1300 IP), seventh in wins and innings pitched, and ninth in starts. He was named to three AL All-Star teams with the Twins and won the AL Rawlings Gold Glove Award in 2007.

			TWINS H	ALL OF	FAMERS - ST	ATS AS TWI	NS			
PLAYER Killebrew Carew Oliva Hrbek Puckett	.258 .334 .304 .282 .318	2329 1635 1676 1747 1783	78 62 63 61	AB 35 35 01 92	R 1258 950 870 903 1071	H 2024 2085 1917 1749 2304	2B 277 305 329 312 414	3B 24 90 48 18 57	HR 559 74 220 293 207	RBI 1540 733 947 1086 1085
Allison Battey Versalles Gaetti Gagne Hunter Cuddyer	.254 .277 .250 .256 .249 .268 .272	1236 990 1109 1361 1140 1373 1139	39 32 42 49 33 50	26 28 552 89 86 13	648 346 570 646 452 739 606	999 894 1061 1276 844 1343 1106	167 139 190 252 183 281 239	41 12 58 25 35 26 35	211 91 87 201 69 214 141	641 410 406 758 335 792 580
Blyleven Kaat Viola Aguilera Radke Perry Pascual Guardado Santana Nathan	W-L 149-138 190-159 112-93 40-47 148-139 128-90 145-141 37-48 93-44 24-13	5 10 116 1 260	ERA 3.28 3.34 3.86 3.50 4.22 3.14 3.66 4.53 3.22 2.16	348 484 260 490 378 376 432 648 251 460	1P 2566.2 3014.1 1772.2 694.0 2451.0 1883.1 2465.0 704.2 1308.2 463.1	H 2369 2982 1775 641 2643 1711 2283 674 1068 309	R 1044 1343 842 298 1233 736 1127 368 500 118	ER 934 1118 760 270 1150 659 1002 355 468 111	8B 674 729 521 179 445 541 909 270 364 134	\$0 2035 1851 1214 586 1467 1025 1885 610 1381 561

* CLASS OF 2019 *



JOE NATHAN RIGHT-HANDED PITCHER, 2004-11

Nathan pitched 16 seasons in the major leagues, including seven with the Twins from 2004-11. He finished his Twins career with a record of 24-13, a 2.16 ERA (463.1 IP, 111 ER), 134 walks, 561 strikeouts and a clubrecord 260 saves in 460 games.

Nathan was named to the American League All-Star team four times for Minnesota and was the closer on three different American League Central Division championship teams. Regarded as one of baseball's best closers for his era, he saved 35-plus games in six different seasons in Minnesota and led all of baseball in saves over a six-season stretch from 2004-09, saving 246 games during that time. Nathan was named the co-winner of the American League Rolaids Relief Man of the Year Award with New York's Mariano Rivera in 2009 after saving a club-record 47 games. The former right-hander pitched for five different teams over his career (San Francisco, Minnesota, Texas, Detroit and Chicago-NL), compiling 377 saves, ranking him eighth on baseball's all-time list.

The Houston, Tex. native was originally drafted by San Francisco in the sixth round of the 1995 First-Year Player Draft and was acquired by the Twins as part of a four-player trade in exchange for catcher A.J. Pierzynski in November 2003. He was named one of the "50 Greatest Twins" in 2010 and was named to the "All-Metrodome" Team in 2009.



JERRY BELL PRESIDENT/FRONT OFFICE, 1987-2014

Bell was named the third president in Twins history in January 1987. He spent 16 years as Minnesota's Chief Executive, helping lead the team's business operations and he was instrumental in the 1987 and 1991 World Championship seasons.

During his tenure, Bell led the effort to ensure the long-term viability of the Minnesota Twins and specifically oversaw the development, design, construction and opening of Target Field in 2010. Other accomplishments include setting an American League attendance record in 1988, when the Twins became the first AL team to attract more than three million fans. He also led the development and construction of Minnesota's spring training facility, CenturyLink Sports Complex, located in Ft. Myers, Fla., which opened in 1991. In addition, Bell became the fourth recipient of the Herb Carneal Award in 2009 as presented by the Minnesota chapter of the Baseball Writers Association of America.



ISCELLANEUU

TWINS UNIFORM HISTORY



1961-71 Home



1961-71 Road



1972 Home



1972 Road



1973-86 Home



1973-86 Road



1987-2009 Home



1987-2009 Road



1997 Home Alternate



1997-2009 Road Alternate



1999-2009 Home Alternate



2009 Home Alternate

TWINS UNIFORM HISTORY



2006-10 Home Alternate



2010-2013 Home Alternate



2010-14 Home



2010-18 Home Alternate



2010-Present Road



2011-Present Road Alternate



2015-Present Home * Kasota Gold outlines TC on hat



2016-Present Home Alternate * Kasota Gold outlines TC on hat



Home Alternate

* Kasota Gold outlines TC on hat

HISTORY OF THE TWINS PRIMARY LOGO



1961-75



1976-86



1987-93



1994-2009* Change of red in PMS tone



2010-Present

TWINS UNIFORM HISTORY

SLEEVE PATCHES



Home 1961-86 Road 1961-71, 73-86



1969



Road 1972




1986



Home 1987-93



Road 1987-93



1991

MINNESOTA



1994



Home 1994-2001



Road 1994-2009



1997



2000



Post-September 11, 2001



Home 2002-09



2004 Memorial (Eloise Pohlad)



2005





2001

2007 Memorial (Herb Carneal)



August 1, 2008 (I35W Collapse Anniversary) (Metrodome Final Season)



Home 2009



Alternate Home 2009-18



2009 Memorial (Carl Pohlad)



2006 Memorial

(Kirby Puckett)

Home 2010-2014 Alt Home 2010-2013



Road 2010-Present Alt Road 2011-Present



Home and Alternate 2010



Road and Alternate 2010



2011 Memorial (Harmon Killebrew)



2014



2010-Present



2016 Memorial (Jacob Wetterling)



2017





MINNESOTA TWINS BALLPARKS

METROPOLITAN STADIUM



- » Construction began on June 20, 1955 and the facility opened in 1956 as the home of the Minneapolis Millers. Total cost of Metropolitan stadium was \$10.3 million.
- » The Twins' first game in Minnesota was played on April 21, 1961, a 5-3 loss to the Washington Senators.
- » The "Met" played host to the All-Star Game on July 13, 1965. The National League beat the American League 6-5.
- » Met Stadium also played host to the 1965 World Series and playoff games vs. Baltimore in 1969 and 1970.
- » A shared facility, Metropolitan Stadium was also the home of the Minnesota Vikings (1961-1981) and Minnesota Kicks (1976-1981).
- » Met Stadium hosted many memorable outdoor concerts, including The Beatles in 1965 and The Eagles, Pablo Cruz and the Steve Miller Band in 1978.
- » Jack Kralick and Dean Chance tossed the only two no-hitters by Twins pitchers at Metropolitan Stadium. Kralick's was on August 26, 1962 in a 1-0 win vs. Kansas City and Chance's was on August 6, 1967 in a 2-0 win vs. Boston.
- » On June 9, 1966 vs. Kansas City, the Twins set a major league record by hitting five home runs in one inning (Rich Rollins, Zoilo Versalles, Tony Oliva, Don Mincher and Harmon Killebrew).
- » The longest home run ever hit by a Twin was on June 3, 1967 when Harmon Killebrew hit a 520-foot shot off Lew Burdette of the California Angels.
- While playing at Metropolitan Stadium, Twins players won three MVP Awards (Zoilo Versalles in 1965, Harmon Killebrew in 1969 and Rod Carew in 1977), one Cy Young Award (Jim Perry in 1970), three Rookie of the Year Awards (Tony Oliva in 1964, Rod Carew in 1967 and John Castino in 1979), and one Manager of the Year Award (Sam Mele in 1965).
- » On September 22, 1968, Cesar Tovar became the second player in major league history to play all nine positions in a game. He was also the first position player to start a game on the mound.

"MET" FIRSTS

GAME: April 21, 1961 vs. Washington Senators (WAS 5, MIN 3)

ATTENDANCE: 24.606

GAME TIME TEMP: 63 degrees

PITCHER: Camilo Pascual, Minnesota

BATTER: Marty Keough, Washington (singled)

TWINS BATTER: Zoilo Versalles (popped out)

HIT: Single by Keough, 1st inning

RUN: Keough, 1st inning

SINGLE: Keough, 1st inning

DOUBLE: Lenny Green, Minnesota, 6th inning

TRIPLE: Roy Sievers, Chicago White Sox, May 1, 1961 HOME RUN: Dale Long, Washington, 1st inning

GRAND SLAM: Mickey Mantle, Yankees, May 2, 1961, off Pascual

WALK: Danny O'Connell, Washington, 3rd inning

STRIKEOUT: Joe McClain, Washington, 3rd inning

STOLEN BASE: Jim Landis, Chicago White Sox, 7th inning WINNING PITCHER: McClain

TWINS WIN: Saturday, April 22, 1961 (MIN 5, WAS 4)

"MET" LASTS

GAME: September 30, 1981 vs. Royals (KC 5, MIN 2)

ATTENDANCE: 15,900

GAME TIME TEMP: 56 degrees

PITCHER: Fredie Arroyo, Minnesota

BATTER: Roy Smalley, Minnesota (popped out)

TWINS BATTER: Smalley (pop up)

HIT: Single by Gary Ward, 9th inning

RUN: U.L. Washington, Kansas City, 4th inning

SINGLE: Ward in 9th inning

DOUBLE: Washington in 4th inning

TRIPLE: George Brett, Kansas City, September 9, 1981

HOME RUN: Clint Hurdle, Kansas City, 4th inning

GRAND SLAM: Lenny Randle, April 27, 1981, off Don Cooper

WALK: Darryl Motley, Kansas City, 9th inning

STRIKEOUT: Ward, 6th inning


STOLEN BASE: Washington, 2nd inning

WINNING PITCHER: Larry Gura, Kansas City

TWINS WIN: Sunday, September 27 (MIN 5, TEX 2)

MINNESOTA TWINS BALLPARKS

HUBERT H. HUMPHREY METRODOME



- » Opened April 3, 1982, the Hubert H. Humphrey Metrodome was home to the Twins for 28 years. It was the third domed facility in baseball and remained the only air-supported structure of its kind until its demolition in January of 2014.
- The Metrodome is the only stadium in the world to play host to the World Series (1987 and 1991), Major League Baseball's All-Star Game (1985), the Super Bowl (XXVI, 1992) and the NCAA Final Four Basketball Tournament (1992 and 2001).
- » Construction began on December 20, 1979 and was built by the state of Minnesota at a cost of approximately \$68 million.
- » Field dimensions were 343' down the leftfield line, 385' to the leftfield power alley, 408' to dead centerfield, 367' to the rightfield power alley and 327' down the line in right. The fence from left field to center field was 7' high (plexiglass was above the left field wall from 1985-94, which made the wall 13' high) and the "baggie" in right field was 23' high, including 16' of plastic tarp installed in 1983.
- » April 14, 1983: Roof deflated due to tear caused by heavy snow.
- » May 4, 1984: Oakland's Dave Kingman hit a ball into one of roof's drainage holes in a 4th inning at-bat. The ball never came down and Kingman was awarded a ground rule double.
- » April 26, 1986: Roof suffered slight tear due to high winds, causing a nine minute delay in the bottom of the seventh inning vs. California
- » August 29, 1992: A power outage in the third inning caused a 23 minute delay vs. New York.
- » August 5, 2001: A power outage in the area of Minneapolis surrounding the Metrodome caused the air conditioning to shut down, heating the inside of the dome during the game to a temperature of 91 degrees as the Twins fell to the Royals 10-5.
- » October 2, 2004. The Twins and Indians were forced to suspend their game after the 11th inning due to a curfew rule in effect for an upcoming University of Minnesota football game.
- » October 2, 2005: Upon the conclusion of his 50th year of broadcasting baseball, the Twins re-named the baseball pressbox "The Herb Carneal Press Box" in honor of their long-time radio broadcaster. Carneal died on April 1, 2007.
- » August 2, 2007: The Twins and Royals postponed their 12:10 pm game a day after the Interstate 35W bridge collapse in Minneapolis.
- Doctober 11, 2009: The Twins lose to the Yankees in the ALDS, marking the club's final game in the Metrodome.
- » December 19, 2013: The Vikings defeat the Lions 14-13 in the final sporting event played in the Metrodome.
- » January 18, 2014: As a portion of the demolition for the Minnesota Vikings' new stadium, the Metrodome roof is deflated. Demolition was completed in April of 2014.

METRODOME FIRSTS

GAME: April 6, 1982 vs. Seattle (SEA 11, MIN 7)

> POSTSEASON GAME: October 7, 1987 (LCS) vs. Detroit

ATTENDANCE: 52,279

GAME TIME TEMP: 70 in/28 out
PITCHER: Pete Redfern, Minnesota
BATTER: Julio Cruz, Seattle (struck out)
TWINS BATTER: Jim Eisenreich (grounded out)

HIT: Solo home run by Dave Engle, Minnesota, 1st inning

RUN: Engle in 1st inning

SINGLE: Jim Maler, Seattle, 3rd inning DOUBLE: Manny Castillo, Seattle, 3rd inning TRIPLE: Gary Gaetti, Minnesota, 2nd inning

HOME RUN: Engle in 1st inning

GRAND SLAM: Gary Ward, May 10, 1982, off Boston's Mike Torrez

WALK: Castillo in 5th inning STRIKEOUT: Cruz in 1st inning STOLEN BASE: Cruz in 5th inning

WINNING PITCHER: Floyd Bannister, Seattle

TWINS WIN: Wednesday, April 7, 1982 (MIN 7, SEA 5)

METRODOME LASTS

GAME: October 6, 2009 vs. Detroit (MIN 6, DET 5; 12 inn.)
> POSTSEASON GAME: October 11, 2009 (ALDS) vs. New York

ATTENDANCE: 54,088

GAME TIME TEMP: 68 in/43 out PITCHER: Fernando Rodney, Detroit BATTER: Alexi Casilla (walk-off single) TWINS BATTER: Alexi Casilla (walk-off single) HIT: Single by Alexi Casilla, 12th inning

RUN: Carlos Gomez, 12th inning SINGLE: Alexi Casilla, 12th inning

DOUBLE: Brandon Inge, Detroit, 10th inning TRIPLE: Michael Cuddyer, 10th inning HOME RUN: Magglio Ordonez, Detroit 8th inning

GRAND SLAM: Delmon Young, October 2, 2009 off Lenny DiNardo

WALK: Delmon Young, 12th inning

STRIKEOUT: Gerald Laird, Detroit, 12th inning STOLEN BASE: Gomez, October 4, 2009

WINNING PITCHER: Bobby Keppel TWINS WIN: Tuesday, October 6, 2009 (MIN 6, DET 5)

Regular season only

25TH ANNIVERSARY TEAM



In 1986, the Minnesota Twins celebrated 25 years of baseball in Minnesota. As part of that celebration, the Twins held a 25th Anniversary Reunion from July 31 to August 3. The weekend began with a banquet in which the Silver Anniversary Team, voted by fans, was announced. The weekend concluded with an Old Timers game, featuring the 1965 World Series Twins against other former Twins, and a pre-game ceremony honoring the Silver Anniversary Team. Fans were treated to a Camera Night in which they were able to take pictures with their favorite former Twins and received a frameable team poster. Below is the 25th Anniversary Team.

POS	PLAYER	YEARS
LF	Bob Allison	1961-70
CF	Cesar Toyar	1965-72
RF	Tony Oliva	1962-76
3B	John Castino	1979-84
SS	Zoilo Versalles	1961-67
2B	Rod Carew	1967-78
1B	Harmon Killebrew	1961-74
C	Earl Battey	1961-67
LHP	Jim Kaat	1961-73
RHP	Camilo Pascual	1961-66
RP	Al Worthington	1964-69
MGR	Billy Martin	1969

40TH SEASON ANNIVERSARY ALL-TIME TEAM



In 2000, the Minnesota Twins celebrated 40 years of baseball in Minnesota. As part of that celebration, the Twins announced the Twins All-Time Team as part of the ballclub's 40th Season Celebration.

Voting for the Twins All-Time Team was split into three phases to include the fans, Upper Midwest media and former Twins players and coaches. Each group's vote counted one-third toward the final balloting results with the top vote recipients at each position automatically being named to the team. The All-Time Team selection committee reserved the right to name additional players to the final roster based upon overall vote totals.

The All-Time Team took part in an on-field pre-game ceremony on August 12, 2000 and a poster depicting the All-Time Team was given to the first 10,000 fans in attendance, courtesy of the Star Tribune.

A total of 93 Twins players and managers were featured on the All-Time Team ballot, which included categories for manager, catcher, first base, second base, third base, shortstop, outfield, right-handed starting pitcher, left-handed starting pitcher, relief pitcher, designated hitter, pinch hitter and utility player.

The Minnesota Twins 40th Season All-Time Team is comprised of 22 members, including 10 members of the club's 25th Anniversary Team: catcher Earl Battey, first baseman Harmon Killebrew, second baseman Rod Carew, shortstop Zoilo Versalles, leftfielder Bob Allison, centerfielder Cesar Tovar, rightfielder Tony Oliva, right-handed pitcher Camilo Pascual, left-handed pitcher Jim Kaat and relief pitcher Al Worthington. The Minnesota Twins 40th Season Anniversary All-Time Team is listed below:

POS	PLAYER	YEARS	POS	PLAYER	YEARS
MGR	Tom Kelly	1986-01	RHP	Bert Blyleven	1970-76, 85-88
C	Earl Battey	1961-67		Jim Perry	1963-72
1B	Kent Hrbek	1981-94		Camilo Pascual	1961-66
2B	Rod Carew	1967-78	LHP	Jim Kaat	1961-73
3B	Harmon Killebrew	1961-74	The second second	Frank Viola	1982-89
	Gary Gaetti	1981-90	RP	Rick Aguilera	1989-99
SS	Greg Gagne	1983-92		Jeff Reardon	1987-89
	Zoilo Versalles	1961-67		Al Worthington	1964-69
0F	Bob Allison	1961-70	DH	Paul Molitor	1996-98
	Tony Oliva	1962-76	PH	Randy Bush	1982-93
	Kirby Puckett	1984-95	UTIL	Cesar Tovar	1965-72





ALL-METRODOME TEAM

In 2009, the Minnesota Twins celebrated the final season in the Hubert H. Humphrey Metrodome. As part of that celebration, the Twins held a "Farewell To The Metrodome" weekend and announced the All-Metrodome Team.

Voting for the Twins All-Metrodome Team was split into three phases, including the fans, the Upper Midwest media and a veteran's committee made up of Twins alumni, front office representatives and team historians. In total, more than 100,000 votes were cast by the fans at www.twinsbaseball.com.

The All-Metrodome team took part in an on-field ceremony following the Twins' final scheduled regular season home game on October 4, 2009 vs. the Kansas City Royals. Below are the players that made up the Twins All-Metrodome Team:

POS	PLAYER	YEARS	POS	PLAYER	YEARS
SP	Bert Blyleven	1985-89	2B	Chuck Knoblauch	1991-97
SP	Brad Radke	1995-2006	SS	Greg Gagne	1983-92
SP	Johan Santana	2000-07	3B	Gary Gaetti	1982-90
SP	Frank Viola	1982-89	LF	Dan Gladden	1987-91
RP	Rick Aguilera	1989-99	CF	Torii Hunter	1998-2007
RP	Joe Nathan	2004-09	CF	Kirby Puckett	1984-95
C	Joe Mauer	2004-09	RF	Tom Brunansky	1982-88
1B	Ken Hrbek	1982-94	DH	Paul Molitor	1996-98
1B	Justin Morneau	2003-09	MGR	Tom Kelly	1986-2001

ALL-TIME METRODOME LEADERS

STAT	PLAYER	YEARS	TOTAL	STAT	PLAYER	YEARS	TOTAL
Games	Kirby Puckett	1984-95	914	Wins	Brad Radke	1995-2006	85
At-Bats	Kirby Puckett	1984-95	3,689	Win %	Johan Santana	2000-07	.676
Hits	Kirby Puckett	1984-95	1,269	Saves	Joe Nathan	2004-09	125
Runs	Kirby Puckett	1984-95	626	Games	Eddie Guardado	1993-2003, '08	328
2B	Kirby Puckett	1984-95	239	Starts	Brad Radke	1995-2006	197
3B	Kirby Puckett	1984-95	38	CG	Frank Viola	1982-89	28
HR	Kent Hrbek	1982-94	156	IP.	Brad Radke	1995-2006	1.309.1
RBI	Kent Hrbek	1982-94	623	Strikeouts	Brad Radke	1995-2006	839
BB	Kent Hrbek	1982-94	438	ERA	Joe Nathan	2004-09	1.86
AVG	Kirby Puckett	1984-95	.344				





On December 11, 2018, U.S. Bank Stadium unveiled a new plaque on the southwest corner of the stadium's concourse, displaying the original location of the Hubert H. Humphrey Metrodome home plate. Pictured right are (from left to right): University of Minnesota Baseball Coach John Anderson, Kent Hrbek, Tom Kelly and Dave St. Peter. Photo Courtesy of U.S. Bank Stadium/Minnesota Vikings



50 GREATEST TWINS

In 2010, the Minnesota Twins celebrated 50 years of baseball in Minnesota. As part of that celebration, the Twins announced the "50 Greatest Twins." The 50 Greatest Twins players were voted upon by local media and Twins historians. The team was introduced as part of the Twins 50th Anniversary Weekend in an on-field pre-game ceremony on September 3, 2010. Former Twins shortstop Greg Gagne, one of the 50 Greatest Twins, was inducted into the Twins Hall of Fame on September 4. Finally, members of the 50 Greatest Twins and local Twins alumni gathered to play the first ever Twins Legends Game on September 5. Below is a complete list of the 50 Greatest Minnesota Twins:

POSITION	PLAYER	YEARS	POSITION	PLAYER	YEARS
Pitcher	Rick Aguilera	1989-99	Outfield/Infield	Gene Larkin	1987-93
Outfield	Bob Allison	1961-70	Manager	Billy Martin	1969
Catcher	Earl Battey	1961-67	Manager	Gene Mauch	1976-80
Pitcher	Bert Blyleven	1970-76, 85-88	Catcher	Joe Mauer	2004-Present
Outfield	Lyman Bostock	1975-77	Manager	Sam Mele	1961-67
Outfield	Tom Brunansky	1982-88	Designated Hitter	Paul Molitor	1996-98
Infield	Rod Carew	1967-78	First Base	Justin Morneau	2003-13
Infield	John Castino	1979-84	Pitcher	Jack Morris	1991
Outfield/Infield	Michael Cuddyer	2001-11	Pitcher	Joe Nathan	2004-09
Third Base	Gary Gaetti	1981-90	Outfield	Tony Oliva	1962-76
Shortstop	Greg Gagne	1983-92	Pitcher	Camilo Pascual	1961-66
Manager/Coach	Ron Gardenhire	1991-2014	Pitcher	Jim Perry	1963-72
Outfield	Dan Gladden	1987-91	Outfield	Kirby Puckett	1984-95
Pitcher	Dave Goltz	1972-79	Manager	Frank Quilici	1972-75
Pitcher	Jim "Mudcat" Grant	1964-67	Pitcher	Brad Radke	1995-2006
Pitcher	Eddie Guardado	1993-2003, 08	Pitcher	Jeff Reardon	1987-89
Outfield	Larry Hisle	1973-77	Pitcher	Johan Santana	2000-07
First Base	Kent Hrbek	1981-94	Infield	Roy Smalley	1976-87
Outfield	Torii Hunter	1997-2007, '15	Coach	Rick Stelmaszek	1981-2012
Pitcher	Jim Kaat	1961-73	Pitcher	Kevin Tapani	1989-95
Manager	Tom Kelly	1986-01	Utility	Cesar Tovar	1965-72
Third Base	Harmon Killebrew	1961-74	Infield	Zoilo Versalles	1961-67
Second Base	Chuck Knoblauch	1991-97	Pitcher	Frank Viola	1982-89
Pitcher	Jerry Koosman	1979-81	Outfield/DH	Dave Winfield	1993-94
Third Base	Corey Koskie	1998-2004	Pitcher	Al Worthington	1964-69

MISCELLANEOL

TWINS BROADCAST TEAMS

1961:	WCCO & WTCN-TV —	1985:	WCCO —	2005:	WCCO —
	Ray Scott, Herb Carneal, Bob Wolff,		Carneal, Angel	0.00	Carneal, Gordon, Gladden
	Halsey Hall		KMSP-TV —		FSN —
1962:	WCCO & WTCN-TV —		Kurtz, Killebrew	2006:	Bremer, Blyleven WCCO —
1963:	Scott, Carneal, Hall WCCO & WTCN-TV —		SPECTRUM SPORTS — Bremer, Killebrew	2000:	Carneal, Gordon, Gladden
1303.	Scott, Carneal, Hall	1986:	WCCO —		FSN —
1964:	WCCO & WTCN-TV —		Carneal, Angel		Bremer, Blyleven
	Scott, Carneal, Hall		KMSP-TV —	2007:	TRN —
1965:	WCCO & WTCN-TV —		Kurtz, Killebrew	1000	Gordon, Gladden, Jack Morris, Kris Atteberr
1000	Scott, Carneal, Hall	1987:	WCCO —	9.000.00	FSN —
1966:	WCCO & WTCN-TV — Scott, Carneal, Hall		Carneal, John Gordon, John Rooney KMSP-TV —	2008:	Bremer, Blyleven TRN —
1967:	WCCO & WTCN-TV —		Killebrew, Rooney, Gordon	2000.	Gordon, Gladden, Morris, Atteberry
	Scott, Carneal, Merle Harmon, Hall	Translation (Co.)	TWINSVISION —		FSN —
1968:	WCCO & WTCN-TV —	9,3356	Bremer, Quilici	1 30	Bremer, Blyleven
	Scott, Carneal, Merle Harmon, Hall	1988:	WCCO—	2009:	TRN —
1969:	WCCO & WTCN-TV —	4 10	Carneal, Gordon	10.9000	Gordon, Gladden, Morris, Atteberry
1970:	Carneal, Merle Harmon, Hall WCCO —		KMSP-TV — Robinson, Jim Kaat		FSN — Bremer, Blyleven
19/0:	Carneal, Ray Christensen,		TWINSVISION —	2010:	TIBN —
	Al Shaver, Hall	To a second	Bremer, Killebrew	2000	Gordon, Gladden, Morris, Atteberry
	WTCN-TV —	1989:	WCCO —		FSN —
	Carneal, Frank Buetel, Hall		Carneal, Gordon	10.013	Bremer, Blyleven
1971:	WCCO —		WCCO-TV/MSC —		SPANISH RADIO—
	Carneal, Christensen, Hall	1000	Robinson, Kaat, Bremer	2011:	Alfonso Fernandez, Tony Oliva
	WTCN-TV — Buetel, Bob Allison, Hall	1990:	WCCO— Carneal, Gordon	2011:	TIBN — Gordon, Gladden, Morris, Atteberry,
1972:	WCCO —	128	WCCO-TV/MSC —		Bob Kurtz, Ted Robinson
1072	Carneal, Christensen, Hall		Robinson, Kaat, Bremer		FSN —
	WTCN-TV —	1991:	WCCO —		Bremer, Blyleven
	Buetel, Lynn Faris, Hall		Carneal, Gordon		SPANISH RADIO—
1973:	WCCO —		WCCO-TV/MSC —	2012:	Fernandez, Oliva
	Carneal, Christensen WCCO-TV —	1992:	Robinson, Kaat, Bremer WCCO—	2012:	TIBN — Cory Provus, Gladden, Atteberry
	Scott, Ralph Fritz	1332:	Carneal, Gordon		FSN —
1974:	WCCO —		WCCO-TV/MSC —	77 Exx	Bremer, Blyleven, Ron Coomer, Roy Smalley
	Carneal, Larry Calton	100	Robinson, Kaat, Bremer, Tom Mee	100	SPANISH RADIO—
	WCCO-TV —	1993:	WCCO —		Fernandez, Oliva
	Fritz, Calton	4000	Carneal, Gordon, Jim Powell	2013:	TIBN —
1975:	WCCO —		WCCO-TV/MSC — Kaat, Bremer, George Frazier, Mee	10.00	Provus, Gladden, Atteberry FSN —
	Carneal, Calton WTCN-TV —	1994:	WCCO —		Bremer, Blyleven, Coomer, Smalley, Morris
	Scott, Calton, Joe Boyle	1334.	Carneal, Gordon, Powell	olemañ.	SPANISH RADIO—
1976:	WCCO —	1000000	WCCO-TV/MSC —		Fernandez, Oliva
	Carneal, Frank Quilici		Bremer, Al Newman, Tommy John,	2014:	TIBN —
	WTCN-TV —		Bob Carpenter, Chad Hartman	10000	Provus, Gladden, Atteberry
1077	Boyle, Harmon Killebrew	1995:	WCCO —	1000	FSN —
1977:	WCCO — Carneal, Quilici		Carneal, Gordon WCCO-TV/MSC —		Bremer, Blyleven, Morris, Smalley SPANISH RADIO—
	WTCN-TV —		Bremer, John, Hartman, Gene Larkin,		Fernandez, Oliva
	Boyle, Killebrew		Bert Blyleven, Kent Hrbek, Ryan Lefebvre	2015:	TIBN —
1978:	WCCO —	1996:	WCCO —	1,9	Provus, Gladden, Atteberry
	Carneal, Joe McConnell		Carneal, Gordon, Lefebvre	5.00	FSN —
	WTCN-TV —	1,500	WCCO-TV/MSC—	Marie .	Bremer, Blyleven, Morris, Smalley
1979:	Boyle, Killebrew WCCO —	1997:	Bremer, John, Blyleven, Lefebvre WCCO —	0.00	SPANISH RADIO— Fernandez, Oliva
1373.	Carneal, McConnell	1337.	Carneal, Gordon, Lefebvre	2016:	TIBN —
	KMSP-TV —		WCCO-TV/MSC —	2010.	Provus, Gladden, Atteberry
	Bob Kurtz, Larry Osterman, Killebrew		Bremer, Blyleven, Lefebvre		FSN —
1980:	WCCO —	1998:	WCCO —		Bremer, Blyleven, Morris, Smalley
	Carneal, Quilici		Carneal, Gordon, Lefebvre		SPANISH RADIO—
	KMSP-TV — Kurtz, Osterman		KMSP-TV/MSC — Bremer, Blyleven, Lefebvre	2017:	Fernandez, Oliva TIBN —
1981:	WCCO —	1999:	WCCO —	2017:	Provus, Gladden, Atteberry
1001.	Carneal, Quilici	1000.	Carneal, Gordon, Anthony LaPanta		FSN —
	KMSP-TV —		KMSP-TV/MSC —		Bremer, Blyleven, Morris,
	Kurtz, Osterman		Bremer, Blyleven, Paul Molitor		Smalley, LaTroy Hawkins, Torii Hunter
1982:	WCCO —	2000:	WCCO —		SPANISH RADIO—
	Carneal, Quilici	0.00000	Carneal, Gordon, Dan Gladden	2010	Fernandez, Oliva
	KMSP-TV — Kurtz, Osterman	M 2000 C	KMSP-TV/MSC — Bremer, Blyleven	2018:	TIBN — Provus, Gladden, Atteberry
1983:	WCCO —	2001:	WCCO —	13.30	FSN —
	Carneal, Tim Moreland, Ron Weber,	200	Carneal, Gordon, Gladden	1 10 77	Bremer, Blyleven, Hawkins, Hunter, Justin
	Pat Hughes	l value	KMSP-TV/MSC —	Mark and	Morneau, Morris, Smalley
	KMSP-TV —	3.1	Bremer, Blyleven		SPANISH RADIO—
	Kurtz, Osterman	2002:	WCCO —	2010	Fernandez, Oliva
	SPECTRUM SPORTS — Dick Bremer, Hughes	01.000	Carneal, Gordon, Gladden FSN —	2019:	TIBN — Provus, Gladden, Atteberry
1984:	WCCO —	i ozadi	Bremer, Blyleven	100	FSN —
1004.	Carneal, Joe Angel	2003:	WCCO —	1000 100	Bremer, Blyleven, Hawkins, Jim Kaat,
	KMSP-TV —	Non-	Carneal, Gordon, Gladden	500	Morneau, Morris, Smalley
	Kurtz, Ted Robinson		FSN —	100 Se	SPANISH RADIO—
	SPECTRUM SPORTS —		Bremer, Blyleven	100	Fernandez, Oliva
	Bremer, Killebrew	2004:	WCCO — Carneal, Gordon, Gladden	1 E.6	
		7.5		Acres 60	
			Victory Sports —		



TREASURE ISLAND BASEBALL NETWORK



2019 marks the 13th season that the Minnesota Twins control their radio broadcast rights. More than 90 stations in the five-state area carry Twins games and comprise the Treasure Island Baseball Network. In the Minneapolis-St. Paul market, the Twins can be heard on 830 WCCO. The move back to 'CCO and Entercom in 2018 marked the return to their original broadcast partner, the Twins home for their first 46 years. The Twins were broadcast on Go 96.3 for five seasons from 2013-17 and ESPN 1500 for six seasons from 2007-12.

The Twins employ an in-house production team that produces the game broadcasts including pre-game and post-game shows that air on network affiliates. In addition, the network team produces the "Hot Stove Show" that airs Wednesday nights throughout the off-season hosted by pre-and post-game host Kris Atteberry. During the season, fans across Twins Territory can listen to "Inside Twins" which airs prior to Sunday pre-game shows featuring Twins Chief

Baseball Officer Derek Falvey, Twins Manager Rocco Baldelli and other front office staff. This show runs all season and gives fans access into the inner workings of Twins baseball as well as a glimpse through the eyes of the Manager.

In 2007 the Twins, in partnership with the Minnesota News Network, assumed control and development of the Twins Radio Network with Treasure Island Resort & Casino, becoming the first-ever naming rights partner for the network in 2010. Historically, the Treasure Island Baseball Network has been one of the largest in all of Major League Baseball with hometown radio partners bringing Twins baseball to fans across five states.

The Twins also broadcast 50 games in Spanish. Alfonso Fernandez begins his 13th season as play-by-play voice with Tony Oliva as the analyst. Games in Spanish can be heard via a stream on Twinsbeisbol.com and on the SAP channel during FOX Sports North broadcasts.

John Gordon Award — Twins Radio Affiliate of the Year

Named after legendary Twins broadcaster, John Gordon, this honor is awarded annually to the Twins radio affiliate that demonstrates the best of Twins Territory in its commitment to the Minnesota Twins and its community.

2012 -- KMGM in Montevideo, MN 2013 -- WELY in Ely, MN

2014 -- KROC in Rochester, MN

2015 -- WJON in St. Cloud, MN 2016 -- WYRQ in Little Falls, MN 2017 -- KFGO in Fargo, ND 2018 -- KTOE in Mankato, MN

		TRE	ASURE ISLA	ND BASEB	ALL NETWORK			
CITY Minnesota:	STATION	ON DIAL CI	TY orris	STATION KMRS-AM	ON DIAL 1230/107.7 FM	CITY Mason City	STATION KGLO-AM	ON DIAL 1300
Twin Cities	WCCO-AM		w Prague	KCHK-AM	1350	Spencer	KICD-AM	1240/102.5 FM
Aitkin	KKIN-FM		w Ulm	KNUJ-AM	860/97.3 FM	NORTH DAKOTA:		
Albert Lea	KATE-AM	1450 No	rthfield	KYMN-AM	1080/95.1 FM	Bismarck	KXMR AM	710
Alexandria	KULO-FM	94.3 Or	tonville	KDIO-AM	1350	Carrington	KDAK-AM	1600
Austin	KAUS-AM	1480 Ow	vatonna	KRFO-AM	1390	Devils Lake	KDLR-AM	1240/99.7 FM
Bagley/Fosston	KKCQ-FM	96.7 Pa	rk Rapids	KPRM-AM	870/100.5 FM	Dickinson	KLTC-AM	1460
Bemidii	KBUN-AM			WCMP-FM	100.9	Fargo	KFGO-AM	790/94.1 FM
Benson	KBMO-AM		eston	KFIL-FM	103.1	Grand Forks	KNOX-AM	1310/107.9 FM
Blackduck	KBUN-FM	104.5 Re	d Wing	KWNG-FM	105.9	Hettinger	KNDC-AM	1490
Brainerd	KUAL-FM	103.5 Ro	chester	KROC-AM	1340	Jamestown	KQDJ-AM	1400/107.1 FM
Crookston	KROX-AM	1260/105.7 FM Ro	seau	KRWB-AM	1410/102.9 FM	Mayville	KMAV-FM	105.5
Dassel	KARP-FM	106.9 St.	Cloud	WJON-AM	1240	Minot	KCJB AM	910
Detroit Lakes	KDLM-AM	1340/93.1 FM SIG	eepy Eye	KNUJ-FM	107.3	Oakes	KDDR-AM	1220/95.9 FM
Duluth	KDAL-AM	610/103.9 FM Sta	arbuck	KRVY FM	97.3	Valley City	KOVC-AM	1490/96.3 FM
Ely	WELY-FM	94.5 Th	ief River Falls	KTRF-AM	1230	Wahpeton	KBMW-AM	1450/94.3 FM
Ely	WELY-AM	1450 Wa	abasha	WBHA-AM	1190/99.7 FM	SOUTH DAKOTA:		
Eveleth	KRBT-AM	1340 Wa	adena	KWAD-AM	920	Aberdeen	KGIM-AM	1420/107.1 FM
Fergus Falls	KBRF-AM	1250 Wa	alker	KAKK-AM	1570/96.3 FM	Huron	KOKK-AM	1210
Glencoe	KGLB-AM	1310 Wi	llmar	KDJS-AM	1590	Pierre	KGFX-AM	1060/107.1 FM
Glenwood	KMGK-FM	107.1 Wi	indom	KDOM-AM	1580	Sioux Falls	KSOO-AM	1000
Grand Rapids	KOZY-AM		indom	KDOM-FM	94.3	Watertown	KWAT-AM	950
Hibbing	WMFG-AM	1240 Wi	nona	KWNO-AM	1230/98.7 FM	Yankton	WNAX-AM	570/96.9 FM
Int'l Falls	KGHS-AM	1230/95.3 FM Wo	orthington	KWOA-AM	730/100.3 FM	WISCONSIN:		
Little Falls	WYRQ-FM		WA:			Eau Claire	WMEQ-AM	106.3 FM
Mankato	KTOE-AM			KZIA-FM	107.5	Menomonie	WMEQ-AM	880
Marshall	KMHL-AM		s Moines	KBGG-AM	1700			
Montevideo	KMGM-FM		wa Falls	KIFG-AM	1510			
Moose Lake	WMOZ-FM	106.9 lov	wa Falls	KIFG-FM	95.3			

MISCELLANEOUS

TWINS 2019 RADIO BROADCASTERS



CORY PROVUS

Cory Provus joined the Twins radio broadcast team in 2012, sharing play-by-play and analyst duties for all regular, postseason and spring training broadcasts. Provus, 40, was named 2015 Minnesota Sportscaster of the Year by the National Sports Media Association. He spent the previous three seasons (2009-11) in Milwaukee, where he did play-by-play with Hall of Famer Bob Uecker on WTMJ-AM and the Brewers Radio Network.

The Chicago native began his MLB broadcast career in 2007 as the Cubs pre- and post-game show host. He also handled play-by-play duties, backing up Pat Hughes during games and anchored the morning and afternoon drive

sportscasts as a reporter for WGN-AM in Chicago. In the offseason, Provus broadcasts college football and basketball for Big Ten Network and FS1. In June of 2006, Provus was named the voice of the University of Alabama-Birmingham Blazers, where he handled radio play-by-play for UAB football, men's basketball and baseball. While at UAB, he was named the 2006 Radio Sportscaster of the Year by the Alabama Broadcasters Association.

Provus also has various experience hosting studio shows, managing production and doing play-by-play for various International Sports Properties. He handled play-by-play for the Conference USA Football Championship Game, the ACC Men's Basketball Tournament and various play-by-play duties for Georgia Tech, Wake Forest and Virginia Tech baseball, football and basketball.

A graduate of the S.I. Newhouse School of Public Communications at Syracuse University, Provus also worked at WAER-FM in Syracuse from 1996-2000, handling radio play-by-play and acting as studio host for Orange football, basketball and lacrosse. Provus, his wife, Dana, son, Cooper (6/3/13) and daughter, Mia (10/24/15), make their home in Minnetonka, MN. This past year, Provus joined the board of directors for the nonprofit Roots for the Home Team. "Roots" partners with youth garden programs in ethnically diverse areas of the Twin Cities. Additionally, the Provus family has enjoyed participating in projects with Simpson Housing Services-which houses, supports and advocates for families experiencing homelessness.



DAN GLADDEN

Former Twin Dan Gladden enters his 20th year in the Twins radio broadcast booth, his 16th as a full-time analyst. Gladden played in the major leagues for 11 years and retired from professional baseball following the 1994 season. He finished his career batting .270 with 203 doubles, 40 triples, 74 home runs, 446 RBI and 222 stolen bases in 1,197 games.

He made his big league debut in 1983 with the San Francisco Giants, with whom he played for three seasons, and was named to both Topps and Baseball Digest All-Rookie teams in 1984. He was acquired along with pitcher David Blakely by Minnesota in exchange for pitchers Jose Dominguez, Bryan Hickerson and Ray Velasquez on

March 31, 1987 and spent five years with the Twins before signing as a free agent with Detroit in 1992. He spent his last year in professional baseball playing for the Yomiuri Giants of the Japanese Central League in 1994. From there, Gladden was a major league advance scout for the Colorado Rockies from 1996-98 and a minor league roving instructor for San Francisco in 1999.

Gladden was a key ingredient in the Twins 1987 and 1991 World Championship teams. His grand slam home run in Game 1 of the 1987 Series vs. St. Louis capped a seven-run 4th inning and he scored the game-winning run in the 10th inning in Game 7 of the 1991 Series vs. Atlanta. Dan and wife, Janice, make their home in Eden Prairie, MN. His daughter Ashley is married to Joe Gaetti, son of Twins Hall of Famer Gary Gaetti, and lives in San Diego. Daughter Whitney currently lives in Arizona.



KRIS ATTEBERRY

Kris Atteberry begins his 13th season hosting the Pregame Lineup Card and Postgame Download on the Twins Radio Network as well as providing play-by-play and analysis for select games. Kris has also called men's and women's college basketball on CBS SportsNetwork.

Kris joined the Twins after spending five summers (2002-06) calling games on radio and television for the St. Paul Saints. Prior to joining the Saints, Kris spent three seasons as the lead broadcaster for the Sioux Falls Canaries. Additionally, he has broadcast men's basketball at Cal State Fullerton, as well as basketball, volleyball and baseball at Pepperdine

University. From 2002 to 2006 he served as the voice of Montana State football and basketball, twice earning Montana Sportscaster of the Year accolades.

Atteberry, 46, is a native of Bozeman, MT and a 1996 graduate of Stanford University where, in addition to earning a degree in English Literature, he was awarded a National Association of Athletic Directors post-graduate scholarship for his broadcast work with Cardinal athletics.

Kris, wife, Jennifer, and daughter, Jessica, reside in southwest Minneapolis, MN.

THEASURE ISLAND BASEBALL NETWORK PRODUCTION CREW								
Executive Producer Venue Engineer/Director Broadcast Manager	Kyle Hammer	Spanish Broadcast Engineer						



SPANISH LANGUAGE RADIO BROADCAST

The Twins will broadcast 50 Spanish language games through a stream on the homepage of Twinsbeisbol.com. In addition to the stream, these broadcasts will be transmitted via SAP (secondary audio program) on the Twins television partner Fox Sports North. The Twins, who were the first professional sports team in the Twin Cities market to

broadcast games in Spanish, return Twins Hall of Famer and color analyst Tony Oliva, and play-by-play announcer Alfonso Fernandez, to the broadcast booth for their 14th season together. All 50 games will include a 15 minute pre and postgame show.



ALFONSO FERNANDEZ SPANISH RADIO, PLAY-BY-PLAY

Fernandez begins his 14th season in 2019 with the Minnesota Twins serving as the Spanish play-by-play

Fernandez also serves as the Spanish broadcast voice for the Minnesota Timberwolves since 2005.

Fernandez has called the action in Spanish for five other professional sports teams including the Minnesota Vikings (2005-09), the Los Angeles Clippers (1993-95), the Los Angeles Lakers (1988-90) and the Los Angeles Rams (1987-91).

He was the first to broadcast basketball in Spanish in the Los Angeles area and has spent 33 years behind the microphone. Fernandez and his wife, Rosalia, daughter, Angela, and son, Jared, make their home in White Bear Lake, MN.



TONY OLIVA Spanish radio, analyst

Pedro 'Tony' Oliva Jr., or 'Tony-O' to those who followed his 24-year career as a Twins player and coach, was a man who seemed to excel in all aspects of the game. He could hit for power and average, run, field and throw, and his versatility made him one of the most feared hitters of his day.

Tony-O collected 1,917 hits and retired with a .304 career average. He is the only player to win batting titles in his first two seasons and was the winner of three in his 15-year career. His prowess as a hitter was demonstrated in the fact that he led the league in hits five times, and his 220 career home runs rank fourth all-time among

Twins. If not for knee problems which cut his career short, Oliva would have been a certain choice for the National Baseball Hall of Fame. Oliva, the 1964 American League Rookie of the Year, began his coaching career in 1976. He also works as a hitting instructor in the Twins minor league system and scouts for the club. He had his number 6 retired July 14, 1991 and was selected to the Twins 25th Anniversary Team in 1986 and the 40th Season Anniversary All-Time Team in 2000. He was inducted into the Twins Hall of Fame on August 12, 2000, and was named one of the "50 Greatest Twins" in 2010. In 2013, he became the eighth ever recipient of the Herb Carneal "Lifetime Achievement" Award.

Producers	Vanessa Lambert, John Stroh
Directors	
Pre/Post Game Producer	Peter Anderson, Jordan Austir
Pre/Post Game Host	Tom Hanneman, Anthony LaPanta
Sideline Reporters	
Pre/Post Game Analysts	Tim Laudner, Roy Smalley, Justin Morneau
Graphics	Mike Mee, Tom Mee

TWINS 2019 TELEVISION BROADCASTERS



BERT BLYLEVEN TWINS TELEVISION, COLOR ANALYS

This will be the Hall of Famer's 24th full season as color commentator for the Twins. Blyleven pitched in the major leagues for 23 years, including 11 seasons for the Twins, from 1970-92. He was elected to the National Baseball Hall of Fame on January 5, 2011 and was inducted on July 24, 2011 in Cooperstown, NY. The native of Zeist, Holland, Bert is very proud to be the first Dutch born major league player to be inducted into the Baseball Hall of Fame. He served as the pitching coach for Team Netherlands in the 2009 and 2013 World Baseball Classic.

Blyleven is one of only three major league pitchers all-time to win a major league game before his 20th birthday and after his 40th birthday (Herb Pennock and Mike Morgan). He also pitched at the major league level with Texas, Pittsburgh, Cleveland and California. He still holds the Twins club record for total strikeouts (2,035), shutouts (29) and complete games (141). In 1973, he went 20-17 with a 2.52 ERA, tossing 25 complete games in 40 starts, including nine shutouts and 325.0 innings. He posted double-digit wins in 17 different seasons. As a member of the Texas Rangers in 1977, Bert tossed a no-hitter, defeating the Angels at Anaheim Stadium.

On baseball's all-time list, Blyleven ranks fifth in strikeouts (3,701), 10th in games started (685), ninth in shutouts (60), third in complete game 1-0 wins (15), 14th in innings pitched (4,970.0), ninth in home runs allowed (430), and tied for 26th in wins (287). He was voted AL Rookie Pitcher of the Year in 1970 and AL Comeback Player of the Year in 1989. Bert pitched in two All-Star games and was a member of two Championship World Series teams (Pirates in 1979 and Twins in 1987).

Bert and his wife, Gayle, reside in Fort Myers, FL during the off-season and have six children and eight grandchildren. They are involved in helping raise funds for Parkinson's Association and other charitable organizations.



DICK BREMER TWINS TELEVISION, PLAY-BY-PLAY

The 2019 season will be Dick Bremer's 36th season as a broadcaster for the Twins. The Minnesota native graduated from St. Cloud State University in 1978. Following his graduation he worked for three years in Cedar Rapids, IA as a sportscaster for WMT-Radio and TV (now KGAN-TV). While there, he began his play-by-play career doing University of lowa basketball for two years.

He was named weekend sportscaster at WTCN-TV (now KARE-11) in 1981. After two years, he left to begin his Twins play-by-play career with Spectrum Sports in 1983. He remained there until 1985 while also doing Minnesota North Stars games. He rejoined the Twins broadcast team in 1987 and has remained there working for Twinsvision, Midwest

Sports Channel and FS North. In 2013, Dick was the recipient of the Silver Circle Emmy for Broadcast Excellence and inducted into the Minnesota Museum of Broadcasting Hall of Fame.

Throughout his career, he has also done Minnesota Vikings preseason football, University of Minnesota men's hockey, football and basketball, Big Ten basketball, and the Minnesota State High School League's football and girls' and boys' basketball tournaments.

Dick and his wife, Heidi, along with son Erik and daughter Hannah, make their home in St. Michael, MN.



ROY SMALLEY TWINS TELEVISION, COLOR ANALYST

The 2019 season will be Roy Smalley's 17th season overall in some capacity with the Twins television broadcasts. Smalley played in the major leagues for 13 years, including 10 seasons for the Twins, from 1976-82 and '85-87. He was a part of the Twins first World Championship team in 1987 and named to the AL All-Star team in 1979.

Smalley also played at the major league level with Texas, New York-AL and Chicago-AL. As a Twin, he hit .262 with 1,046 hits, 184 doubles, 21 triples, 110 home runs, 485 RBI and 551 runs scored in 1,148 games and ranks near the top of many all-time Twins offensive categories. The Los Angeles, CA native played collegiately at the University of Southern California and was inducted into the USC Athletic Hall of Fame in 2007 and the College Baseball Hall of Fame in 2013.

Smalley currently makes his home in Edina, MN and is Senior Vice President, Portfolio Manager at Morgan Stanley Wealth Management. He serves as President on the Board of Directors for the nonprofit organization Pitch In For Baseball and is an advocate for the Boys & Girls Clubs of the Twin Cities.



JACK MORRIS TWINS TELEVISION ANALYST/TWINS RADIO

Morris begins his 13th season as a broadcaster for the Twins in 2019. The Minnesota native returned home in 2014 after spending 2013 as color analyst for Blue Jays radio broadcasts. He spent 2005-11 as a Twins radio analyst. Morris, 63, is a 1973 graduate of Highland Park High School in St. Paul. He went on to play three seasons at Brigham Young University in Provo, Utah, before being drafted in the fifth round of the 1976 Draft by the Detroit Tigers. He played 14 years for the Tigers, one year for the Twins, two for the Toronto Blue Jays and finished his career in 1994 with the Cleveland Indians. In all, Morris won four World Series championships.

During his 18-year career, Morris had a record of 254-186, 3.90 ERA with 1,390 walks and 2,478 strikeouts in 549 career games (527 starts). He was elected into the National Baseball Hall of Fame during the summer of 2018. He won 10-or-more games 14 times during his career and threw 10-or-more complete games in a season 11 times. A five-time All-Star, he was named the Most Valuable Player of the 1991 World Series after going 2-0 with a 1.17 ERA in three starts vs. the Atlanta Braves, including a 10-inning complete game victory to win Game 7 and the World Series for the Twins.

Jack and his wife, Jennifer, have a son Miles, and reside in Grant, MN. Morris also has two grown children, Austin and Erik.

LATROY HAWKINS

JIM KAAT (SEE PAGE 414) JUSTIN MORNEAU (SEE PAGE 26)

MINNESOTA TWINS MEDIA POLICIES

CREDENTIALS

Credentials for accredited news media are available through https://credentials.mlb.com. All requests must be made at least 24 hours prior to game time. Daily credentials must be picked up at Will Call Windows 1 or 2 near the Cate 29 press gate entrance off 7th Street near the box office on Target Plaza. The press gate will be staffed five hours prior to night games and three hours prior to day games. Daily and season credentials will be issued only to working members of the media and must be displayed at all times while in Target Field. A photo 1D and signature are required to pick up credentials. The pressbox is located on the Club Level (2), while both clubhouses, interview room, press dining and field access are located on the Service Level (-2).

TWINSPRESSBOX.COM

All baseball information, including: media guide, game notes, daily clips, stat packs, minor league report, press releases, headshots and logos will be available at **twinspressbox.com**. This site also provides media with audio and video clips, along with information for the 29 other MLB clubs.

INTERVIEWS

Most interviews may be conducted on the field during batting practice where the manager, players and coaches are usually available, as long as the interview does not interrupt their pre-game routine. Members of the media must stay in foul territory between first and third base. In-depth interviews that require more time with a player should be pre-arranged through the Twins Communications department. Reporters and broadcasters must leave the field, with photographers reporting to their assigned photo positions, no later than one-half hour before game time.

CLUBHOUSE ACCESS

The Twins clubhouse will be open to media with clubhouse credentials until one hour prior to each game and no longer than 10 minutes following each game. All live television broadcast shots must be conducted outside the clubhouse. Television photographers are allowed in the clubhouse prior to batting practice and after games, but not between batting practice and game time. Still photographers are not allowed in the clubhouse at any time. On occasion of a team meeting, the clubhouse will be closed until the conclusion of the meeting. The training room, dining room and weight room are off-limits to everyone except the manager, coaches, players and Twins officials. The dugout is off limits during the game for everyone except the manager, coaches, players, trainers and certain club officials, in accordance with American League rules.

FIELD ACCESS

Members of the media must access the field through the Umpire/Star Dressing Room Tunnel. The tunnel is located between the Twins Communications office and the visiting clubhouse on the Service Level (-2).

HERB CARNEAL PRESSBOX

Space is available for accredited members of the media on assignment only. Guests are not allowed unless prior approval has been granted by the Twins Communications department. Wireless internet is available. To reach the Twins Communications office and visiting clubhouse, take the stairs or elevator down to the Service Level (-2) and turn left. To reach the media dining/interview room (Twins Room) and home clubhouse, turn right.

TWINS ROOM

The Twins Room, located on the Service Level (-2), is available for pre-game meals to media with appropriate credentials, for an \$11 charge, approximately two hours prior to, and up until, game time.

PHOTOGRAPHERS

Due to a lack of on-field photo spots, the first and third base photo pits are limited to local papers, wire services, Twins photographers and whomever is assigned for that particular game. Certain exceptions may be made depending on space availability. An alternative for photographers are the designated photo positions around the concourse. Photographers assigned to the on-field locations should remain in the photo pits at all times during the game. If necessary, photographers should leave between innings only. Photos are allowed during batting practice, but photographers must remain on the dirt in foul territory, between first and third base. No photographs are to be taken from the baseball press box.

PHOTO EDITING ROOM

Photographers can edit images before, during or after the game in the photo editing room located by the field entrance on the Service Level (-2).

AUTOGRAPHS

Credentialed media do NOT ask for autographs. Any media members asking for autographs will have their credentials revoked.

PARKING

There is no on-site parking available at Target Field, but municipal ramps and parking lots are available near the stadium. Because of proximity to the press box, ramp "A" is recommended for media to park in on a game-by-game basis.

FOR MORE INFORMATION regarding policies or questions about interviews, photo requests, statistical information, news releases, etc., call Dustin Morse (612) 659-3472, Mitch Hestad (612) 659-3473, Matt Hodson (612) 659-3475 or Cori Frankenberg (612) 659-3474.

12:10 PM START		1:10 PM START		6:40 PM START	
Twins Hitting	9:40-10:30	Twins Hitting	10:40-11:30	Twins Hitting	4:10-5:00
Visitors Hitting	10:30-11:20	Visitors Hitting	11:30-12:20	Visitors Hitting	5:00-5:50
Twins Infield	11:20-11:30	Twins Infield	12:20-12:30	Twins Infield	5:50-6:00
Visitors Infield	11:30-11:40	Visitors Infield	12:30-12:40	Visitors Infield	6:00-6:10
Field Preparation	11:40-Game Time	Field Preparation	12:40-Game Time	Field Preparation	6:10-Game Time
6:10 PM START		7:10 PM START			
Twins Hitting	3:40-4:30	Twins Hitting	4:40-5:30		
Visitors Hitting	4:30-5:20	Visitors Hitting	5:30-6:20		
Twins Infield	5:20-5:30	Twins Infield	6:20-6:30		
Visitors Infield	5:30-5:40	Visitors Infield	6:30-6:40		
Field Preparation	5:40-Game Time	Field Preparation	6:40-Game Time		

MISCELLANEOUS

CHAIRMEN - TWIN CITIES CHAPTER BASEBALL WRITERS' ASSOCIATION OF AMERICA

1961	Charles Johnson Minneapolis Star and Tribune	1991	Jeff Lenihan	Star Tribune
1962	Bill Boni St. Paul Dispatch-Pioneer Press	1992	Jim Caple	St. Paul Pioneer Press
1963	Tom BriereMinneapolis Tribune	1993	Steve Aschburner	
1964	Arno GoethelSt. Paul Pioneer Press	1994	Bob Sansevere	St. Paul Pioneer Press
1965	Bob Martel United Press International	1995	Scott Miller	St. Paul Pioneer Press
1966	Bill HengenMinneapolis Star	1996	Ron Lesko	Associated Press
1967	Lew FergusonAssociated Press	1997	Dan Barreiro	Star Tribune
1968	Glenn RedmannSt. Paul Dispatch	1998	Jim Souhan	Star Tribune
1969	Sid HartmanMinneapolis Tribune	1999	Greg Johnson	St. Paul Pioneer Press
1970	Mike LameyMinneapolis Star	2000	LaVelle E. Neal III	
1971	Bob FowlerSt. Paul Pioneer Press	2001	Gordon Wittenmyer	St. Paul Pioneer Press
1972	Dick GordonMinneapolis Star	2002	Dave Campbell	Associated Press
1973	Pat ThompsonAssociated Press	2003	LaVelle E. Neal III	
1974	Dan StonekingMinneapolis Star	2004	LaVelle E. Neal III	Star Tribune
1975	Patrick ReusseSt. Paul Pioneer Press	2005	LaVelle E. Neal III	Star Tribune
1976	Jon RoeMinneapolis Tribune	2006	LaVelle E. Neal III	Star Tribune
1977	Carl PetersonSt. Paul Pioneer Press	2007	LaVelle E. Neal III	Star Tribune
1978	Max NicholsMinneapolis Star	2008	LaVelle E. Neal III	Star Tribune
1979	Mike AugustinSt. Paul Pioneer Press	2009	LaVelle E. Neal III	Star Tribune
1980	Scott PapillonAssociated Press	2010	LaVelle E. Neal III	Star Tribune
1981	Doug GrowMinneapolis Star	2011	LaVelle E. Neal III	Star Tribune
1982	Joe SoucherayMinneapolis Tribune	2012	LaVelle E. Neal III	Star Tribune
1983	Charley WaltersSt. Paul Pioneer Press	2013	Pat Borzi	MinnPost.com
1984	Howard SinkerMinneapolis Star and Tribune	2014	Pat Borzi	MinnPost.com
1985	Curt BrownSt. Paul Pioneer Press Dispatch	2015	Pat Borzi	MinnPost.com
1986	Carrie MuskatUnited Press International	2016	Mike Berardino	
1987	Gregg WongSt. Paul Pioneer Press Dispatch	2017	LaVelle E. Neal III	Star Tribune
1988	Mike NadelAssociated Press	2018	Dave Campbell	Associated Press
1989	Mark Vancil Minneapolis Star Tribune	2019	Pat Borzi	MinnPost.com
1990	Tom PowersSt. Paul Pioneer Press Dispatch			

BBWAA - TWIN CITIES CHAPTER

Pat Borzi At Large

Dennis Brackin Honorary Member

Dave Campbell
Associated Press

Chris Carr Star Tribune Joe Christensen

Star Tribune Glen Crevier

Honorary Member Barry Fritz

1994

Katy Feeney.

Barry Fritz Honorary Member **Brian Hall** Associated Press

Dan Hayes The Athletic

Betsy Helfand St. Paul Pioneer Press

Sid Hartman Star Tribune

Chris Miller Star Tribune Phil Miller

Star Tribune

LaVelle E. Neal III Star Tribune

2008

Do-Hyoung Park MLB.com

Tom Powers Honorary Member

Glenn Redmann Honorary Member

Tad Reeve St. Paul Pioneer Press

Patrick Reusse Star Tribune Bob Sansevere

Honorary Member

Howard Sinker Star Tribune **Jim Souhan** Star Tribune

John Shipley St. Paul Pioneer Press

Charley Walters
St. Paul Pioneer Press

Gregg Wong Honorary Member

	NUDENI L	I. FIJNEL A	WAKU - LODLIC KELAIIONJ EYC	ELLENLE		
YEAR	WINNER CLUB	YEAR	WINNER CLUB	YEAR	WINNER CLUB	
1981	Robert O. FischelAL	1995	Howard StarkmanTOR	2009	Patrick CourtneyMLB	
1982	Robert W. Brown BAL	1996	Bill Guifoile HOF	2010	Jay AlvesCOL	
1983	Larry ShenkPHI	1997	Dick BrescianiBOS	2011	Jim TrdinichPIT	
1984	Arthur E. Patterson CAL	1998	Jay HorwitzNYM	2012	Staci SlaughterSF	
1985	Jim FergusonCIN	1999	Bob DiBiasioCLE	2013	Tim HevlySEA	
1986	Fred ClaireLAD	2000	Tim MeadANA	2014	Jason ZilloNYY	
1987	Jim ToomeySTL	2001	Rob MatwickHOU	2015	Brian BartowSTL	
1988	Tom Mee MIN	2002	Mike Swanson ARI	2016	Bart Swain CLE	
1989	Donald DavidsonHOU	2003	Rick VaughnTB	2017	Gene DiasHOU	
1990	Ned CollettiCHC	2004	Jeff IdelsonHOF	2018	Josh RawitchARI	
1991	Phyllis MerhigeAL	2005	Randy Adamack SEA			
1992	Richard GriffinMON	2006	Rob ButcherCIN			
1993	John BlakeTEX	2007	Richard Levin MLB			

Scott Reifert ..

DODEDT O FIGURE ANNADO - DIIDLIP DELATIONE EVPELLENCE

TWINS COMMUNICATIONS STAFF



SENIOR DIRECTOR, COMMUNICATIONS

Dustin Morse was named Senior Director of Communications in 2015. A member of the Twins organization since 2006, he is responsible for all baseball and business communications, day-to-day baseball information, publications, photography, media relations, club archives and all player and alumni relations needs for the Minnesota Twins. He also oversees the Twins Hall of Fame Committee where he continues to grow the Twins brand.

Morse has spent 17 years working in Major League Baseball including an internship at the National Baseball Hall of Fame in Cooperstown, NY and serving as the press liaison for Team Netherlands during the World Baseball Classic. The Twins mark his fourth different Major League organization having previously spent time with the San Diego Padres (2004-05), Classic. The William and his discussion may be considered by the Twins, Morse served as the Baseball Information Coordinator for the Padres where he was responsible for statistical research, day-to-day media relations needs and played a role in the opening of PETCO Park in 2004. In 2003, Morse spent the year working as the Texas Rangers Media Relations Assistant, working on a variety of projects that included baseball information, and alumni relations. Additionally, Morse completed a media relations internship with the Chicago Cubs in 2002. Morse, 39, a graduate of the University of Wisconsin-Madison where he majored in Communications and Legal Studies. He makes his home in Lakeville, MN along with his wife, Meghann, daughter, Madison, and son, Griffin.



SENIOR MANAGER. COMMUNICATIONS

Mitch Hestad was named Senior Manager of Communications in December of 2015. He previously served as Senior Manager of Baseball Information in 2015 and Manager of Baseball Communications in 2014. He interned with the Twins' Baseball Communications department in 2006-07 and was hired as Baseball Communications Coordinator in 2008.

Hestad, 36, assists the Senior Director of Communications in various areas and is responsible for all baseball-related information within the department, including the club's official media guide, season summary, daily game notes and statistics. Additionally, he assists numerous departments within the organization in terms of Twins historical research, proofing and editing.

Prior to joining the Twins, he worked for a year in the University of North Dakota's Sports Information Department and graduated from UND in 2005, earning a degree in Communication with a study of emphasis in Public Relations and Sports Marketing. Mitch currently resides in Eagan, MN with his wife, Megan.



MATT HOUSON MANAGER, COMMUNICATIONS

Matt Hodson joined the Twins Communications Department in January of 2019. In his role, he will help build and support the club's business, corporate and community public relations efforts.

Hodson, 40, joins the Twins organization with extensive strategic communications and public relations experience, including nearly eight years with the San Francisco Giants (2001-08) and roles with several Twin Cities-based organizations. Most recently, he spent the past four years as the Associate Commissioner for Marketing and Communications at the Western Collegiate Hockey Association (WCHA). Hodson also enjoyed successful stints with PR agency Carmichael Lynch Relate, the University of Minnesota

and the Stanford University Athletics Department. Hodson, a graduate of Santa Clara (CA) University with a degree in English, resides in New Brighton, MN with his wife, Betsey, their son, Maxwell and their daughter, Elliotte.



CORI FRANKENBERG COORDINATOR, COMMUNICATIONS

Cori Frankenberg joined the Twins Communications department in February of 2015. She spent 2014 working in the Communications Department for the United States Olympic Committee in Colorado Springs, CO. Prior to that, she worked for WLUK-FOX11 in Green Bay, WI, as a Sports Intern in 2013 and spent five seasons with the Wisconsin Timber Rattlers minor league baseball club in the promotions department from 2008-12

Frankenberg, 26, is responsible for maintaining and managing MLB credentialing, media relations, and general office administration. Additionally, she works closely with the Senior Director of Communications on player and family relation efforts, and assists the Senior Manager of Communications with the distribution of baseball information.

Cori graduated from Northern Illinois University in 2014 with a degree in Communication, where she also played soccer for four years. A native of Appleton, WI, Cori currently resides in Minneapolis, MN.



ELVIS MARTINEZ ASSISTANT, COMMUNICATIONS/TRANSLATOR

Elvis Martinez joined the Twins in January of 2018. Before joining the Twins, Elvis spent 2017 in the St. Louis Cardinals organization serving a Baseball Operations Fellowship in Jupiter, Florida. While there, he assisted International Operations and Player Development. He also served as GCL Cardinals Coordinator, assisting on-field

mentational operations and rayer development. The also served as declarations continuous, assisting on-new personnel with daily logistics, game information, translating and travel accommodations.

Martinez, 32, is responsible for assisting in all aspects of Communications, specifically media interviews and player relations. Additionally, he works closely with the Senior Director of Communications and Senior Manager of Communications to maintain player-media needs while gathering, producing and organizing baseball information.

A native of La Romana, Dominican Republic, Martinez moved to the United States in 2006 where he attended Rochester Institute of Technology

in Rochester, NY, graduating with a Bachelor's Degree in Hospitality and Management with a concentration in International Operations.



BRACE HEMMELGARN COORDINATOR, PUBLICATIONS & PHOTOGRAPHY

Brace Hemmelgarn was named to his full-time role of Team Photographer in January of 2014 after spending the previous three seasons in a part-time role with the club.

Hemmelgarn, 29, is responsible for photography needs throughout the organization, digital archiving, photo requests and graphic design. He also oversees the club's ballpark artwork and publications, such as the yearbook and Twins magazine.

After graduating from St. Cloud Cathedral High School, Hemmelgarn attended Saint John's University in Collegeville, MN, where he played baseball and graduated in 2012 with a degree in Communication. He has shot a variety of sports in a freelance role since 2008, working with the University of Minnesota athletic department along with USA Today Sports Images where he covers Vikings, Wild and Timberwolves. A native of St. Cloud, MN, Brace makes his home in Minnetonka, MN.

CENTURYLINK SPORTS COMPLEX

The Twins will spend their 29th spring training season in Lee County at the recently renovated CenturyLink Sports Complex in 2019. Spurred by their first year in the state-of-the-art facility, the Twins won the 1991 World Series after enjoying their most successful Spring Training camp in history as they posted a record-high 21 wins. In the 28 years, the Twins have drawn at total of 2,961,513 fans for 445 dates, an average of 6,587 per game (total does not include 17 replacement games in 1995 - 49,240 fans).



Located south of the city of Fort Myers near Interstate 75, the CenturyLink Sports Complex is the spring training home to the Twins and their six minor league affiliates. The centerpiece of the facility is an 8,730-seat stadium in which the major league Twins play their exhibition games and conduct some of their daily workouts. The complex

also features five full practice fields and two half-fields.
On August 3, 2004, the Twins signed an extension with Lee County for use of the complex through 2020, and on November 6, 2012 the Lee County Board of County Commissioners approved a \$42.5 million renovation and a new 30-year lease. Combined with the Twins contribution, the total for the renovations increased to \$48.5 million. The renovations prior to the 2015 season increased the seating capacity to k,730 and include a new party deck, expanded gift shop and an outfield boardwalk around the playing field to create a 360-degree walk-around the stadium, similar to Target Field. The plan also renovated previously existing concession stands, restrooms, suites and press box areas. The project was designed by Populous out of Kansas City, Missouri, with designed assistance by Parker Mudgett Smith, based out of Ft. Myers, Florida, and was constructed by Manhattan Construction.



A signature feature of the renovated facilities is the Twins Player Development Academy which includes a 58-room residence hall for players and staff, dining facilities, recreational spaces, meeting rooms, educational classrooms and Champions Hall, a 220 seat tiered theater used by players and staff for meetings, conferences and presentations throughout the year. The Academy contains state of the art technology, Wi-Fi throughout and high-tech video systems for player instruction for both major league and minor league players.

In addition to the Player Development Academy, the entire minor league building was renovated including expanded clubhouse with new lockers for players and staff, new 1,800 square foot training room, high tech video facilities, expanded office space and a new game field

for the minor league teams.

The major league facility, team and player upgrades include new athletic training and strength and conditioning rooms, new lockers for players and staff, dedicated dining room space, state of the art video facilities and complete renovation of all office and meeting rooms. The overall project earned the Twins the Ballpark Digest's Best Major Renovations of 2015.



Continuing the renovations at Hammond Stadium prior to the 2016 season, Lee County and the Twins added a shade structure along the LF line of the Boardwalk and a permanent serving area on the 4th floor Sky Decl

Installed prior to 2017, the old scoreboard was replaced with a new full-feature LED video board. The screen measures 18" x 35" and was installed by Daktronics of Brookings, SD. Additionally, the GCL Twins home playing field has been named "Bill Smith Field" in honor of the

former Twins General Manager. The CLSC is home to two Twins minor league affiliates, housing both the Ft. Myers Miracle of the Single-A Florida State League and the Rookie Level Gulf Coast League Twins



The main stadium was renamed Bill Hammond Stadium late in the 1994 spring season in honor of the longtime Deputy County Manager who was instrumental in getting the complex approved and bringing the Twins to Lee County.

Major league home and visiting clubhouses are included in the stadium proper, and complete facilities for the minor league teams are contained in a building adjacent to their playing fields. Prior to the start of the 2005 spring training, a 6,000 square foot state-of-the-art fitness training room and conference center was built next to the minor league facility.

The major league club's administrative offices are located in the stadium, with the minor league administrative offices in the building adjacent to its fields.

The facility also features a four-field softball complex and other athletic facilities for use by Lee County organizations and visiting amateur baseball and softball teams, plus an 11-acre watermanagement lake.

The Twins trained in Orlando, FL, from 1936 through 1990 (with the exception of the war years of 1943, 44 and 45, when they conditioned in College Park, MD) and their minor league clubs moved to Terry Park in Ft. Myers in 1990, after headquartering in Melbourne, FL, from 1964-89. The entire organization was united for the first time in Lee County in 1991.

The Sports Complex, an \$18.2 million undertaking, was completed in February, 1991. Lescher and Mahoney, an architectural and engineering firm based in Tampa, FL, was the lead architect for the project, with design assistance from Ellerbe-Becket of Kansas City, Missouri. Case Contracting Company of Plant City, FL, was the contractor.



TWINS SPRING TRAINING MEDIA POLICIES

SPRING CREDENTIALS

Credentials for accredited news media for Spring Training games are available through an application at https://credentials.mlb.com. These will be issued only to daily newspaper reporters who will be covering the club, home and road and to area radio and TV sports reporters and camera crews who will be covering on a regular basis. All other media entities will be credentialed on a per-game basis (including parking) through an application at https://credentials.mlb.com.

No fax or email requests will be accepted unless approved by the Twins Communications department. Transfer of working press credential will result in the termination of coverage privileges for the individuals involved. A photo ID and signature are required for credential pick-up at the VIP Window.

FIELD ACCESS

Allowed during batting practice and other workouts during the early training period, but once the game schedule begins the field must be cleared at the end of visitors' batting practice. All reporters must confine themselves to foul territory between 1st and 3rd base. Workouts begin daily at approximately 9:00 a.m.

DINING ROOM ACCESS

Available only to those media credentialed to cover that day's game, for a \$6 charge. This room will open at 11:30 a.m. for day games (4:30 p.m. for night games) and will close at gametime. Working photographers will be permitted in the press dining room on the same basis as other reporters.

PRESSBOX ACCESS

Permitted only to members of the Baseball Writers' Association of America (BBWAA) and to coverage reporters of area daily newspapers and radio and TV stations. Weekly newspapers can be accommodated only on a space-available basis. Wireless internet is available.

CLUBHOUSE ACCESS

Limited to members of the Baseball Writers' Association of America (BBWAA) and to coverage reporters of area daily newspapers and radio and TV stations. The clubhouse will be open prior to and following workouts during the pre-schedule workout period with certain exceptions. During the game schedule, the clubhouses will be closed at the end of batting practice until five minutes after games. Clubhouse access is limited to the player-locker area and the manager's office. The training room, exercise room and equipment rooms are off-limits to all media. No still cameras are allowed in the clubhouse.

INTERVIEWS

Players will accommodate when possible where on-field interviews are concerned. Any in-studio appearances or appearances on the player's own time must be set up through the Twins Communications department.

RADIO & TV

Television cameras will be allowed in the clubhouse prior to games and workouts, as well as after games and workouts. Feature material should be filmed on the field during batting gractice. Post-game interviews may be conducted on the field or in the clubhouse for both TV and radio.

CAMERA POSITIONS

Several camera positions are available for shooting during the game, but no cameras will be allowed on the field itself. The center field position will be for game television cameras only, as will the low home position, unless cleared through the Twins Communications department. High and low, first and third base will be credentialed on a space-available basis. Any photographers shooting from the field photo pits will only be allowed to leave or change positions between innings.

PHOTOGRAPHERS

No still photographers will be allowed on the field during the game or in the clubhouse at any time. There are at least four positions from which photographers may shoot during games. On the first day of full squad workouts, photographers will be allowed the freedom of the field during the exercise period, but must stay in foul territory during the actual workout times. On all other days, all media personnel must stay in foul territory and no farther down the lines than first and third base. No photographs are to be taken from the pressbox.

MEDIA DAY

Will be on Wednesday, February 22, beginning at 7:30 a.m., sharp. All photographers and media seeking head shots and digital content are asked to cooperate by doing this on Media Day, when the players will be made available in an assembly line fashion to accommodate all accredited news services.

AUTOGRAPHS

Professional journalists do NOT ask for autographs. Any media members asking for autographs will have their credentials revoked.

TICKETS

May be purchased by coverage personnel out of a block held for this purpose. These tickets are for personal use only and advance notice is recommended to increase chance of availability.

FOR ADDITIONAL INFORMATION: Call or e-mail Dustin Morse at (612) 325-8184 // dustinmorse@twinsbaseball.com, Mitch Hestad at (952) 240-2953 // mitchhestad@twinsbaseball.com, or Cori Frankenberg at (920) 843-1415 // corifrankenberg@twinsbaseball.com

PRE	E-GAME WORKOUT SCHEDULE AT TH	E CENTURYLINK SPORTS COMPLEX	
1:05 PM Start		6:05 PM Start	
Twins Hitting	10:15 a.m11:15 a.m.	Twins Hitting	3:15-4:15
Visitors Hitting	11:15 a.m12:15 p.m.	Visitors Hitting	4:15-5:15
Twins Infield	12:15-12:30	Twins Infield	5:15-5:30
Visitors Infield	12:30-12:45	Visitors Infield	5:30-5:45
Field Preparation	12:45-1:05	Field Preparation	5:45-6:05
	*All times liste	d as Eastern	

SPRING TRAINING RECORDS

BATTING	INDIVIDU	AL RECORDS	All stats since 1965
Average (25+ AB)	490 Hisle 1977	Wins	
Games			O'Connor, 1983
	Tyner, 2007		Viola, 1985
At-Bats			Lohse 2006
Runs		Losses	4, Grant and Kaat, 1967
Hits			Aldred, 1997
Total Bases		Saves	
Singles			Sanders 1973
Doubles	10. Koskie, 2001	Win Percentage	
	W Damiron 2012		1.000 (4-0), Mays, 2002
Triples	5. Guzman, 2000		1.000 (5-0), Lohse, 2006
Home Runs		FRA (20.0+ IP)	
RBI			
Walks			48, Blyleven, 1971
Strikeouts	22. Carew. 1967		Vecemen 1001
		Runs	28, Grant, 1967
Stolen Bases			26, Rodriguez, 1998
Caught Stealing			
	J. Nettles, 1973		24, Decker, 1975
	Lawton, 1996		
GIDP			
Sacrifice Hits			
Sacrifice Flies			
	111: 0001		3, many players
Hit-by-Pitch	4 Gaetti 1988		
	Cordova, 1996		Morris, 1991
BATTING		RECORDS	PITCHING
Average	327 1983	Wins	21, 1991
At-Bats	1281 1998		
Runs			12, 1972 and 73
Hits	363 1998		
Total Bases	546 2001		2.82, 1972
Singles			322.0, 1998
Doubles			
Triples			220, 1997
Home Runs			195, 1997
RBI			
Walks			123, 1970
Strikeouts			
Stolen Bases			37, 1998
Caught Stealing			2, 1979
GIDP			140, 2004
Sacrifice Hits			5, 1973
Sacrifice Flies			15. 1997 and 2017
Hit-by-Pitch			26, 2001
	MISCELLANE	OUS RECORDS	
One-run games, Won	14, 1989	Attendance, Season	
One-run games, Lost	9, 1988		7 (15), 2010 (two exhibition games at Target Field)
Extra-Innings, Won			118,111 (17), 1988
Extra-Innings, Lost	5. 1967	Florida	
Night games, Won	5. 1973 and 75	Orlando	58,796 (14), 1989
Night games, Lost			
Day games, Won			
Day games, Lost			
Home games, Won		Orlando	
Home games, Lost		Lee County	
Road games, Won	12 2012	Road	7.304 (16), 1996
Road games, Lost		Average Florida	,554 (10), 1330
Vs. Right-handers, Won		Orlando	4,258 (12), 1988
Vs. Right-handers, Lost		Lee County	8,091 (16), 2011
Vs. Left-handers, Won			5,417 (16), 2005
Vs. Left-handers, Lost		Attendance Came High	
Vs. AL, Won		Home Home	
Vs. AL, Wolf		HUIIIC	April 1, 1989 at Metrodome
Y 3. FIL, LUST			April 1, 1303 dt Wettudollie

 Vs. Al., Won
 15, 1991

 Vs. Al., Lost
 15, 1998

 Vs. NL, Won
 11, 1973, 89 and 2004

 Vs. NL, Lost
 13, 1974 and 86

 Double plays, Twins
 41, 1991

 Double plays, Opponent
 49, 1996

 Errors, Team
 44, 1967

 Forrors, Opponent
 47, 1991

 Errors, Individual
 9, Ferrer, 1974 and Meares, 1996

 Left-on-base, Twins
 258, 1998

 Left-on-base, Opponent
 257, 1998

Left-on-base, Opponent

58,796 (14), 1989
129,543 (17), 2008
124,733 (19), 2012
7,443 (16), 1989
7,004 (10), 1330
4,258 (12), 1988
8,091 (16), 201
5,417 (16), 2005
35,100, Chicago-NI
April 1, 1989 at Metrodome
March 30, 1996 at Denve
5,488, Los Angeles, March 29, 1964
10,698, at New York-AL, March 21, 2013

SPRING TRAINING INFORMATION

			TWINS ANNUA	L SPRING REC	ORD		
YEAR	RECORD	YEAR	RECORD	YEAR	RECORD	YEAR	RECORD
1961	15-14	1976	10-5	1991	21-10	2006	19-13
1962	12-13	1977	14-15	1992	12-15-1	2007	14-17
1963	7-20	1978	15-10	1993	17-13	2008	15-15
1964	16-10	1979	13-13	1994	14-18	2009	19-13
1965	11-16	1980	15-6	1995	8-6	2010	16-14
1966	15-13	1981	15-13	1996	18-15	2011	20-12
1967	12-17	1982	9-16	1997	13-21	2012	18-15
1968	12-16	1983	17-6	1998	15-21-1	2013	17-16
1969	12-12	1984	13-13	1999	13-21	2014	9-16-3
1970	7-20	1985	13-16-1	2000	17-17	2015	13-16-3
1971	11-15	1986	11-19	2001	19-14	2016	19-11-2
1972	16-9	1987	14-10	2002	18-14-1	2017	17-13-3
1973	15-14	1988	11-18	2003	19-13	2018	14-14-3
1974	5-22	1989	19-12	2004	20-11	TOTALS	827-813-20
1975	17-13	1990	6-9	2005	15-14-2		

YEAR	DATES	ATTENDANCE	AVERAGE	YEAR	DATES	ATTENDANCE	AVERAGE
1991	18	123,753	6.875	2007	17	129.543	7,620
1992	17	119.920	7,054	2008	16	124,934	7,808
1993	16	90,503	5,656	2009	17	122,555	7.209
1994	15	100,930	6,729	2010	13	104,712	8,054
1995*	7	18,737	2,677	2011	16	129,453	8,091
1996	17	80,027	4,707	2012	16	117,503	7,344
1997	18	89,743	4,986	2013	17	113,845	6,697
1998	19	90,523	4,764	2014	14	107,806	7,700
1999	16	82,527	5,158	2015	16	123,994	7,294
2000	17	99,432	5,849	2016	15	121,005	8,067
2001	18	94,513	5,251	2017	15	108,365	7,224
2002	17	102,238	6,014	2018	16	115,147	7,196
2003	15	106,209	7,081	TOTAL	445	2,961,513	6,655
2004	15	110,331	7,355	* - does no	t include 17 replace	ement games which drew 49	9,240
2005	15	111,691	7,446				
2006	17	121,574	7,151				



HEADQUARTERS:

Four Points by Sheraton 13600 Treeline Avenue South Ft. Myers, FL 33913 239-322-1399

STADIUM: CenturyLink

CenturyLink Sports Complex 14100 Six Mile Cypress Parkway Ft. Myers, FL 33912 239-533-7610 REPORTING DATES:

FIRST WORKOUTS:

MEDIA AND PHOTO DAY:

Pitchers & Catchers, February 13 Position Players, February 17

Pitchers & Catchers, February 14 Position Players, February 18


Wednesday, February 22, 7:30 a.m.

EXHIBITION SCHEDULE -

SATURDAY Sunday MONDAY	TAMPA BAY (SS) at Baltimore (SS)	CENTURYLINK SPORTS COMPLEX	TIBN		5:05 PM
AND DESCRIPTION OF THE PERSON					D:UO PIVI
AND DESCRIPTION OF THE PERSON		Sarasota		-	12:05 pm
MONDAY	at Boston	JetBlue Park	TIBN/WCC0		12:05 pm
MUNDAY	BALTIMORE	CENTURYLINK SPORTS COMPLEX	00 400		12:05 PM
TUESDAY	PITTSBURGH	CENTURYLINK SPORTS COMPLEX	WCCO		12:05 PM
Wednesday	at Philadelphia	Clearwater	44		12:05 pm
Thursday	at Tampa Bay	Port Charlotte			5:35 pm
FRIDAY	BOSTON	CENTURYLINK SPORTS COMPLEX	TIBN/WCCO	FSNo	12:05 PM
Saturday	at Washington	West Palm Beach		4.	12:05 pm
SUNDAY	PHILADELPHIA (SS)	CENTURYLINK SPORTS COMPLEX	TIBN/WCCO	FSNo	12:05 pm
	at Boston (ss)	JetBlue Park		4 183	12:05 pm
MONDAY	BALTIMORE	CENTURYLINK SPORTS COMPLEX	TIBN/WCCO	FSNo	12:05 pm
TUESDAY	TAMPA BAY	CENTURYLINK SPORTS COMPLEX			12:05 PM
Wednesday	OFF DAY				
Thursday	at Boston	JetBlue Park		ESPN	12:05 pm
FRIDAY	TAMPA BAY	CENTURYLINK SPORTS COMPLEX	TIBN/WCCO		12:05 PM
Saturday	at Pittsburgh	Bradenton	TIBN/WCCO		12:05 pm
SUNDAY	TORONTO	CENTURYLINK SPORTS COMPLEX	TIBN/WCCO		12:05 pm
MONDAY	DETROIT	CENTURYLINK SPORTS COMPLEX	TIBN/WCCO	FSNo	12:05 pm
Tuesday	at Pittsburgh	Bradenton	1200000		12:05 pm
		JetBlue Park	TIBN		12:05 pm
THURSDAY			TIBN		12:05 PM
	at Baltimore	Sarasota			12:05 pm
FRIDAY	BALTIMORE	CENTURYLINK SPORTS COMPLEX	TIBN/WCCO	FSNo	12:05 pm
				FSNo	12:05 PM
					12:07 pm
MONDAY	BOSTON	CENTURYLINK SPORTS COMPLEX	TIBN/WCCO	12 20 00	12:05 pm
Tuesday	at Baltimore	Sarasota		1.1	12:05 pm
			TIBN	FSNo	12:05 pm
The second second					12100
		CENTURYLINK SPORTS COMPLEX	TIBN/WCCO	FSNo+	5:05 pm
1.000.000.000					5:05 pm
					12:05 pm
					12:05 pm
			TIRN/WCCO	FSNn	1:05 PM
	TUESDAY Wednesday Thursday FRIDAY Saturday SUNDAY MONDAY TUESDAY Wednesday Thursday FRIDAY Saturday SUNDAY MONDAY Tuesday Thursday FRIDAY Tuesday Wednesday Thursday FRIDAY Saturday Sunday	TUESDAY Wednesday Thursday Thursday Saturday SUNDAY TUESDAY Wednesday THUSDAY Wednesday Wednesday Thursday Thursday Wednesday Thursday Thursday Thursday Saturday Saturday Saturday Saturday Saturday Saturday Saturday TORONTO MONDAY TUESDAY WASHINGTON (SS) At Baltimore FRIDAY Saturday At Tornoto MONDAY TUESDAY WASHINGTON (SS) At Baltimore WEDNESDAY THURSDAY THISBURGH THURSDAY FRIDAY BOSTON Saturday At Baltimore SUNDAY NEW YORK-AL MONDAY ROCHESTER	TUESDAY Wednesday at Philadelphia Thursday at Tampa Bay FRIDAY Saturday at Washington SUNDAY PHILADELPHIA (SS) at Boston (ss) MONDAY TUESDAY Wednesday OFF DAY Thursday At Boston TAMPA BAY Saturday At Boston FRIDAY Saturday At Boston TAMPA BAY Saturday SUNDAY TORONTO TOR	TUESDAY Wednesday at Philadelphia Thursday at Tampa Bay Port Charlotte Thursday at Washington Sunday At Boston Sunday Baltimore FRIDAY Boston Sunday At Boston Sunday Baltimore Sunday Baltimore Thursday At Boston Sunday FRIDAY Boston Sunday Baltimore Sunday Baltimore Sunday Baltimore Toenturylink sports complex Tibn/wcco	TUESDAY Wednesday at Philadelphia Clearwater

NOTE: All times Eastern ... schedule subject to change.

NATIONAL BASEBALL HALL OF FAME INFORMATION



NATIONAL BASEBALL HALL OF FAME AND MUSEUM

25 Main Street, Cooperstown, New York 13326 **Phone:** (607) 547-7200 **Fax:** (607) 547-2044

Public Relations: (607) 547-0215
E-mail Address: info@baseballhalloffame.org

Website: baseballhall.org

Summer Hours: Memorial Day Weekend - Labor Day Weekend: 9 am to 9 pm

Regular Hours: 9 a.m. to 5 p.m.

Holiday Closings: Thanksgiving Day, Christmas Day and New Year's Day.

DIRECTORY

Jane Forbes Clark (Chairman), Joe Morgan (Vice Chairman), Jeff Idelson (President), Jeff Jones (Senior Vice President of Finance and Administration), Sean Gahagan (Vice President, Retail Merchandising & Licensing), Erik Strohl (Vice President of Exhibitions and Collections), Ken Meifert (Vice President, Sponsorship & Development), Jim Gates (Librarian), Jon Shestakofsky (Vice President, Communications & Education) and Craig Muder (Communications Director).

2019 HALL OF FAME WEEKEND - JULY 27-30

Induction Ceremony: Sunday, July 21 at 1:30 p.m. ET, Clark Sports Center — Awards: Saturday, July 20 at 4:30 p.m. ET, Doubleday Field BBWAA Class of 2019: Harold Baines. Roy Halladay, Edgar Martinez, Mike Mussina, Mariano Rivera and Lee Smith

MINNESOTA TWINS IN THE HALL OF FAME

A total of eight former players to earn enshrinement in the Baseball Hall of Fame spent some of their professional careers with the Minnesota Twins, including 2018 electee Jim Thome. 2011 BBWAA electee Bert Blyleven (1970-1976, 1985-1988) joined Rod Carew (1967-1978), Harmon Killebrew (1961-1974) and Kirby Puckett (1984-1995) as Hall of Famers who spent the majority of their careers with the Twins. Paul Molitor (1996-1998), Steve Carlton (1987-1988) and Dave Winfield (1993-1994) also played for the Twins. For more information on Twins in the Hall of Fame, visit the Hall of Famers team pages at www.baseballhall.org.

NOTABLE TWINS ARTIFACTS AT THE HALL OF FAME

- . Helmet worn by Joe Mauer when he recorded his 2,000th career hit on April 12, 2018.
- Jersey worn by Miguel Sanó on July 10, 2017 during the All-Star Home Run Derby.
- Jersey worn by Brian Dozier on Sept. 22, 2016 when he set a new AL record with his 40th homer of the year as a second baseman.
- Cap worn by Phil Hughes when he set a big league record with a strikeout-to-walk ratio of 11.63-to-1 during the 2014 season.
- Cap and ball from Francisco Liriano's no-hitter on May 3, 2011 against the White Sox.
- Jim Thome's 587th home run bat from Sept. 11, 2010 to become eighth on the all-time list.
- Bat used by Jason Kubel to hit the first home run at Target Field on April 12, 2010.
- Dirt taken from the playing surface of Target Field on April 12, 2010, where the Twins played their first regular-season outdoor home game since Sept. 30, 1981.
- · Bat and jersey worn by 2009 AL MVP and batting champion Joe Mauer.
- Ticket, ball and third base from Game #163 when the Twins earned the division title in the final regular-season game at the Metrodome on Oct. 6, 2009.
- Bat used by Michael Cuddyer to hit for cycle on May 22, the second Twin to hit for the cycle and one of the record-tying eight in the Majors during the 2009 season.
- Bat used by Joe Mauer during the final game of 2006, to seal the AL batting title.
- Spikes worn by Paul Molitor when he collected his 3,000th career hit on Sept. 16, 1996.
- Bat used by Hall of Famer Kirby Puckett to go 6-for-6 on Aug. 30, 1987, giving him an AL record 10 straight hits.
- . Batting gloves used by Hall of Famer and seven-time batting champion Rod Carew.
- Program and tickets from first game in the Metrodome, April 6, 1982 vs. the Mariners.

A LOOK AHEAD TO 2019

Ballots for the 2020 Hall of Fame/BBWAA election will be distributed following the 2019 season with results from the voting scheduled to be announced in January 2020. A partial list of first-year candidates for election includes: Derek Jeter, Paul Konerko, Cliff Lee and Alfonso Soriano. Historical information on past BBWAA elections and the election process can be accessed at www.baseballhall.org or by contacting the Hall of Fame Communications department.

CONNECT TO COOPERSTOWN

- For up-to-the-minute news from Cooperstown, visit at www.baseballhall.org. Stay up-to-date on all the activity at the Hall of Fame's official site
 and through social networking on Facebook, Instagram, Twitter and YouTube.
- If you would like to receive interesting stories and timely news items direct from the Hall of Fame and get the inside track on the latest happenings
 in Cooperstown, sign up for Inside Pitch. There's no cost to receive our weekly electronic newsletter in your e-mail box at home or work and it's
 easy to enroll: Just log on to www.baseballhall.org/support.
- If you have an interest in receiving Around The Horn, the Hall's monthly media newsletter, please send an e-mail to info@baseballhall.org. Be sure
 to include your name, name of organization and e-mail address. Or visit www.baseballhall.org/media-info.

RESEARCH ASSISTANCE

The Hall of Fame is pleased to provide assistance in baseball research and members of the media are encouraged to utilize this valuable baseball resource whenever necessary by calling the Public Relations department at (607) 547-0215, or the Library Reference desk at (607) 547-0330.

MINNESOTA TWINS MAJOR LEAGUE ROSTER

NO.	PITCHERS (20):	B-T	Ħ	W.	BORN	BIRTHPLACE	RESIDENCE	2018 CLUB	-	ERA	5	es	SV	₫	=	~	ž	2		MLS
	José Berríos	R-R	0. 9	185	5/27/1994	Bayamón, PR	Bayamón, PR	MINNESOTA	12 11	3.84	32	32	0	192.1	159	83			2	4
	Tyler Duffey	R-R	6.3	220		Houston, TX	Houston, TX	AAA Rochester	4 4	2.90	31	0	es	59.0	48	24		20 63		6
								MINNESOTA	2 2	7.20	13	-	0	25.0	56	22			9	
	Kyle Gibson	R-R	9.9	215	10/23/1987	Greenfield, IN	Ft. Myers, FL	MINNESOTA	10 13	3.62	32	32	0	196.2	111	88	79		179 5.039	36
59 St	Stephen Gonsalves	⊐		213	7/8/1994	San Diego, CA	San Marcos, CA	AA Chattanooga	3 0	1.77	4	4	0	20.1	=	4		10 2	5 0.042	42
								AAA Rochester	6	2.96	19	82	0	100.1	59	33				
								MINNESOTA	2 2	6.57	1	4	0	24.2	28	22	18	22 1		
	Trevor Hildenberger	R-R	6.2"	211	12/15/1990	Mountain View, CA	San Jose, CA	MINNESOTA	4 6	5.42	73	0	7	73.0	75	46			1.101	6
52 Ze	Zack Littell	R-R	6.4"	220	10/5/1995	Burlington, NC	Mebane, NC	AA Chattanooga	0 3	5.87	5	5	0	23.0	82	15			2 0.031	3
								AAA Rochester	9 9		19	15	0	106.0	100	47	42	40 6	8	
								MINNESOTA			&	2	0	20.1	22	11			4	
Σ	Matt Magill	R-R	6.3	210	11/10/1989	Simi Valley, CA	Oceanside, CA	AAA Rochester	0 0	00.00	5	0	2	8.2	2	0			3 1.031	3
								MINNESOTA	3 3	3.81	4	0	0	56.2	88	24		23 5		
65 Tr	Trevor May	R-R	9	240	9/23/1989	Longview, WA	Kelso, WA	A Ft. Myers	0 0		-	-	0	3.0	-	0			5 4.012	-
								AAA Rochester	0 4	4.00	13	4	2	27.0	24	14	12			
								MINNESOTA	4	3.20	24	-	က	25.1	7	6			36	
49 Ac	Adalberto Mejía	R-L	6.3	195	6/20/1993	Bonao, DR	Bonao, DR	AAA Rochester	5 3	3.27	15	12	0	63.1	22	25	23	20 E	2 1.052	3
								MINNESOTA	2 0	2.01	S	4	0	22.1	11	2				
9	Gabriel Moya	Ξ	0.9	175	1/9/1995	Cabimas, VZ	Cabimas, VZ	AAA Rochester	1 1	1.90	56	4	4	42.2	88	=	6	12 5	0.111	-
								MINNESOTA	3.1	4.71	32	9	0	36.1	35	19				
12 Ja	Jake Odorizzi	R-R		190	3/27/1990	Breese, II.	Tampa, FL	MINNESOTA	7 10	4.49	32	32	0	164.1	151	83			2 5.042	4
	Blake Parker	R-R	6.3	225	6/19/1985	Fayetteville, AR	Fayetteville, AR	LOS ANGELES-AL	2 1	3.26	67	0	14	66.1	æ	24	24		70 4.036	~
	Martín Pérez	二	0.9	200	4/4/1991	Guanare, VZ	Guanare, VZ	A Hickory	0 0	00.00	-	-	0	5.0	2	0	0	0	9 6.038	3
								AA Frisco	1 0	0.00	-	-	0	0.9	2	0	0	က	4	
								AAA Round Rock	1 0	1.42	-	1	0	6.1	9	1	-	0	9	
								TEXAS	2 7	6.22	22	5	0	85.1	118	83	29		7	
35 M	Michael Pineda	R-R	9	260	1/18/1989	Yaguate, DR	Yaguate, DR	GCL TWINS	0 0	00.00	-	-	0	2.0	-	0	0	_	3 7.099	6
								A Ft. Myers	0	1.50	2	2	0	0.9	7	-	-	0	4	
								AAA Rochester	1 0	2.25	T	0	0	4.0	2	1	T	2	2	
								MINNESOTA				ā	NOT PLA	NOT PLAY-INURE	0					0.3
A	Addison Reed	L-R	6.4"	230	12/27/1988	Montclair, CA	Canton, OH	AAA Rochester	0 0	113	2	0	0	2.0	2	1			1 7.001	0
1								MINNESOTA	1 6	4.50	22	0	0	26.0	8	30				
55 Ta	Taylor Rogers	7	6.3,,	170		Littleton, CO	Littleton, CO	MINNESOTA	1 2	2.63	72	•	2	68.1	6	20		16	37	4
	Fernando Romero	R-R		215	12/24/1994	San Juan de la Maguana, DR	San Juan de la Maguana, DR	AAA Rochester	5 6	3.57	16	13	0	90.2	82	40			9 0.054	S
								MINNESOTA	3	4.69	=	=	0	55.2	8	31	29		45	15.3
53 Ko	Kohl Stewart	R-R	6.3	195	10/7/1994	Houston, TX	Tomball, TX	AA Chattanooga	3.4	4.76	14	14	0	0.89	æ	41		21 7	0.050	5
								AAA Rochester	0 3	3.98	7	2	0	40.2	45	19				
								MINNESOTA	2 1	3.68	®	4	0	36.2	ষ্ক	16		18		
- Le	Lewis Thorpe	R-L	9	160	11/23/1995	Melbourne, AUS	Melbourne, AUS	AA Chattanooga	∞	3.58	22	21	0	108.0	105	57			0.000	0
								AAA Rochester	0 3	3.32	4	4	0	21.2	20	Ξ				
62 Ar	Andrew Vasquez	古	9.9	228	9/14/1993	Riverside, CA	Rancho Cucamonga, CA	A Ft. Myers	0 2	1.38	19	0	5	33.2	24	∞			0.030	8
								AA Chattanooga	1 0	1.16	17	-	0	31.0	21	6	4	4	6	M 3
								AAA Rochester	0 0	1.59	4	0	-	5.2	2	1	1	4	2	
								MINNESOTA	-	5.40	6	0	0	5.0	2	7		2	2000	

Willians Austudillo	R-R	2.6.	225	10/14/1991	Barcelona Anzoategui, VZ	Barcelona Anzoategui, VZ	AAA Rochester	.276	28	286		79 17	-	12	88			0.061
							MINNESOTA	.355	8	83	6		-	က	21			
Jason Castro	L-R	6.3	215	6/18/1987	Castro Valley, CA	Houston, TX	MINNESOTA	.143	19	æ			0	-	က	9 26	0	8.104
Mitch Garver	R-R	6.1"	220	1/15/1991	Albuquerque, NM	Albuquerque, NM	MINNESOTA	.268	103	302	88	81 19		7	8			1.045
INFIELDERS (9):	B-T	Ħ	W.	BORN	BIRTHPLACE	RESIDENCE	2018 CLUB	AVG	5	AB			38	≆	RBI) SB	MLS
Ehire Adrianza	S-R	1.9	170	8/21/1989	Guarenas, Miranda, VZ	Guarenas, Miranda, VZ	MINNESOTA	.251	114	335		84 23	-	9	æ	24 82		4.131
Luis Arraez	L-R	5.10"	155	4/9/1997	San Felipe, VZ	San Felipe, VZ	A Ft. Myers	.320	09	228		73 14	က	-	02			0.000
							AA Chattanooga	.298	48	178			0	2	91			
Tyler Austin	R-R	6.2"	220	9/6/1991	Conyers, GA	Conyers, GA	AAA Rochester	.263	6	38			-	m	00			1.159
							AAA Scranton/WB	.253	92	66		25 9	0	9	14		0	
							NEW YORK-AL	.223	ਝ	121			0	80	23	8 53		
							MINNESOTA	.236	32	123		29 4	0	6	24		0 4	
C.J. Cron	R-R	6.4"	235	1/5/1990	Fullerton, CA	Scottsdale, AZ	TAMPA BAY	.253	140	501		27 28	-	30	74	٦		4.097
Nick Gordon	L-R	0.9	160	10/24/1995	Avon Park, FL	Winter Garden, FL	AA Chattanooga	.333	42	162			e	2	20		7	0.000
							AAA Rochester	.212	66	382				2	63	23 82	13	
Jorge Polanco	S-R	5.11	200	7/5/1993	San Pedro de Macorís, DR	San Pedro de Macorís, DR	A Ft. Myers	.333	2	9			0	1	-			2.024
							AAA Rochester	.462	4	13		0 9	-	0	0		2 0	
							MINNESOTA	.288	Ш	302			3	9	42	Q		
Miguel Sanó	R-R	6.4"	260	5/11/1993	San Pedro de Macorís, DR	San Pedro de Macorís, DR	A Ft. Myers	.328	19	75	11	21 2		2	12	13 21		3.066
							AAA Rochester	.267	6	30				2	2		0	
							MINNESOTA	.199	11	266		53 14		13	14	1		
Jonathan Schoop	R-R	6.1	225	10/16/1991	Willemstad, Curacao	Willemstad, Curacao	A Frederick	.333	-	m			0	0	2	-	0 0	5.027
							AA Bowie	000	-	2	0	0 0		0	0	0	0	
							AAA Norfolk	.125	2	∞	0	1 0	0	0	0		5 0	
							BALTIMORE	.244	88	349	45	85 18	-	17	40	12 74		
							MILWAUKEE	.202	46	124		25 4	0	4	21	7 41		
Ronald Torreyes	R-R	5.8.	151	9/2/1992	Libertador, VZ	Libertador, VZ	A Tampa	.286	4	14		4 0	0	0	-		0 0	2.139
							AAA Scranton/Wilkes-Barre	.247	92	97	6	24 3	0	0	∞	7 11	0	
							NEW YORK-AL	.280	4	100			-	0	7	2 16		
OUTFIELDERS (8):	B-T	Ħ	WT.	BORN	BIRTHPLACE	RESIDENCE	2018 GLUB	AVG	5	AB		Н 28	38	¥	RBI	BB SI	SB	MLS
Byron Buxton	R-R	6.2	190	12/18/1993	Baxley, GA	Baxley, GA	A Ft. Myers	000	-	4		0 0	0	0	0		0 0	2.160
	01.						AAA Rochester	.272	35	136	22	37 11	-	4	14	9 42	4	
							MINNESOTA	.156	78	8		14 4	0	0	4		3 5	
Jake Cave	1	0.9	200	12/4/1992	Hampton, VA	Hampton, VA	AAA Rochester	.269	29	216		58 9	1	9	28		4	0.113
							MINNESOTA	.269	91	283		Γ	2	13	45			
Nelson Cruz	R-R	6.2	230	7/1/1980	Las Matas de Santa Cruz, DR	Las Matas de Santa Cruz, DR	SEATTLE	.256	#	519	70 13	33 18	-	37	97		_	11.082
Zack Granite	1	6.1	175	9/17/1992	Staten Island, NY	Staten Island, NY	AAA Rochester	.211	88	237		50 8	0	0	4		8	0.067
Max Kepler]	6.4"	205	2/10/1993	Berlin, Germany	San Francisco, CA	MINNESOTA	.224	156	532		19 30	4	20	28	71 96		2.152
Michael Reed	R-R	0.9	215	11/18/1992	Maplewood, MN	Cedar Park, TX	AA Mississippi	.314	4	140			0	4	14		9 8	0.076
							AAA Gwinnett	.363	53	193			0	7	25			
							ATLANTA	.286	7	7				0	0		0	
Eddie Rosario	L-R	6.1"	180	9/28/1991	Guayama, PR	Сиауата, PR	MINNESOTA	.288	138	559		61 31	2	24	11		8	3.120
LaMonte Wade	3	6.1	189	1/1/1994	Baltimore, MD	Owings Mill, MD	AA Chattanooga	.298	94	171	30	51 2	-	7	27	26 20	5	0.000

LACE ter, MA			BUKN	WI. BUKN	WI. BUKN
Midlothian, VA		Worcester, MA			
			8/21/1989 Worcester, MA	168 8/21/1989 Worcester, MA	577 168 8/21/1989 Worcester, MA Midlothian, VA
Inno Reach CA		Long Beach CA	12/24/1993 Long Reach CA	Long Beach CA	12/24/1993 Long Reach CA
9		8	9	9	9
Slidell, LA		Slidell, LA	12/15/1991 Slidell, LA	Slidell, LA	12/15/1991 Slidell, LA
Newcastle, CA		Roseville, CA	7/27/1987 Roseville, CA	Roseville, CA	7/27/1987 Roseville, CA
Clarksville, TN		Clarksville, TN	3/27/1989 Clarksville, TN	Clarksville, TN	3/27/1989 Clarksville, TN
Leawood, KS		Andover, MN	5/3/1991 Andover, MN	220 5/3/1991 Andover, MN	5/3/1991 Andover, MN
Orlando, FL		Orlando, FL	11/22/1991 Orlando, FL	195 11/22/1991 Orlando, FL	195 11/22/1991 Orlando, FL
La Mesa, CA		Tucson, AZ	9/29/1992 Tucson, AZ	190 9/29/1992 Tucson, AZ	190 9/29/1992 Tucson, AZ
RECIDENCE		RIPTHPI ACE	ROBN RITH PLACE	WT ROPN RIPTHPLACE	ROBN RITH PLACE
			200,000,000	200000000000000000000000000000000000000	200000000000000000000000000000000000000
Mow Clonic WI		Marona WI	0.25,23,1334 BayalliUli FR 0.25,71007 Verena Wi	220 122211334 Bayalliuli, FR 190 0/25/1007 Merona Wi	0.25,23,1334 BayalliUli FR 0.25,71007 Verena Wi
5		7			
San Diego, CA		San Diego, CA	11/14/1991 San Diego, CA	205 11/14/1991 San Diego, CA	11/14/1991 San Diego, CA
VZ Anzoategui, VZ		Tigre Estado Anzoategui, VZ	6/18/1991 Tigre Estado Anzoategui, VZ	Tigre Estado Anzoategui, VZ	6/18/1991 Tigre Estado Anzoategui, VZ
RESIDENCE		BIRTHPLACE	BORN BIRTHPLACE	WT. BORN BIRTHPLACE	WT. BORN BIRTHPLACE
Mokena, IL		Harvey, IL	11/24/1986 Harvey, IL	180 11/24/1986 Harvey, IL	11/24/1986 Harvey, IL
Santo Domingo, DR	Santo Domingo	Santo Domingo, DR Santo Domingo	1/11/1995 Santo Domingo, DR Santo Domingo	180 1/11/1995 Santo Domingo, DR Santo Domingo	1/11/1995 Santo Domingo, DR Santo Domingo
Riverside, CA		Los Angeles, CA	2/3/1986 Los Angeles, CA	255 2/3/1986 Los Angeles, CA	2/3/1986 Los Angeles, CA
Aliso Viejo, CA		Aliso Viejo, CA	6/5/1999 Aliso Viejo, CA	Aliso Viejo, CA	6/5/1999 Aliso Viejo, CA
Mesa, CA		Chicago, IL	5/20/1983 Chicago, IL	Chicago, IL	5/20/1983 Chicago, IL
RESIDENCE		BIRTHPLACE	BORN BIRTHPLACE	WT. BORN BIRTHPLACE	WT. BORN BIRTHPLACE
Venice, FL		Pittsburgh, PA	11/9/1997 Pittsburgh, PA	195 11/9/1997 Pittsburgh PA	11/9/1997 Pittsburgh, PA
Painesville, 0H		Mayfield Heights, OH	9/19/1994 Mayfield Heights, OH	Mayfield Heights, OH	9/19/1994 Mayfield Heights, OH
Eads, TN		Germantown, TN	11/1/1994 Germantown, TN	215 11/1/1994 Germantown, TN	11/1/1994 Germantown, TN

SHARE THE GAME WITH THE NEXT GENERATION GET INVOLVED AT PLAYBALL.org

















































