
# SAN DIEGO PADRES



2019 MEDIA GUIDE

# petco



### **TABLE OF CONTENTS**

PADRES IN THE COMMUNITY	2	2-6
2019 FRONT OFFICEFront Office Directory	<b>8-</b>	23
Fowler, Ron		
Seidler, Peter		.13
Greupner, Erik		.14
Preller, A.J.		.15
Preller, A.J. Executives Baseball Operations	20	-19
2019 SAN DIEGO PADRES	25-1	82
Green, Andy	26	-27
Coaching StaffBaseball Support Staff	20	-36
Medical Staff		.37
Player Bios	39-1	182
Allen, Austin Allen, Logan		.40
Ailen, Logan Avila, Pedro	41	-42 13
Bednar, David		
Bollinger, Ryan	45	-46
Castillo, José	47-	-48
Cordero, Franchy	49	-50
Craig, Allen Diaz, Miguel Dickerson, Alex	51	-55 -55
Dickerson, Alex	56	-57
Enns, Dietrich	58	-59
Erlin, Robbie	60	-61
Espinoza, Anderson		63
France, Ty Garcia, Greg	64	-65
Guerra, Greg Guerra, Javy Hedges, Austin	66	-67
Hedges, Austin	68	-69
Higgins, TylerHosmer, Eric	71	.70
Jankowski, Travis	7 1·	-7 <del>4</del> -76
Keel Jerny		77
Kennedy, Brett	78	-79
Kennedy, Brett Kinsler, lan Lamet, Dinelson Lauer, Eric	80	-83
Lamet, Dineison	84 86	-85 -87
Loup, Aaron	88	-89
Lucchesi, Joey	90-	-91
Machado, Manny	92	-96
Makita, Kazuhisa Margevicius, Nick	97-	-98
Margot Manuel	100-1	101
Maton, Phil	102-1	03
Margot, Manuel Maton, Phil McGrath, Kyle	.104-1	105
Mejía, Francisco Mejias-Brean, Seth	.106-1	107
Mitchell Bryan	1100-1	111
Mitchell, Bryan Myers, Wil. Naylor, Josh. Nix, Jacob. Olivares, Edward	112-1	115
Naylor, Josh	. 116-1	117
Nix, Jacob	. 118-1	119
Paddack, Chris	I	120
Perdomo, Luis	122-1	23
Pirela, Jose	.124 - 1	126
Potte Hudeon	- 1	127
Powell, Boog. Quantrill, Cal Quiroz, Esteban. Reed, Buddy	.128-1	129
Quiroz. Esteban	.131-1	32
Reed, Buddy	1	33
Rentroe. Hunter	.134-1	136
Reyes, Franmil	.137-1	138
Reyes, Gerardo Richards, Garrett		141
Rivas, Webster		
Rodriguez, Aderlin	.144-1	145
Scavuzzo, Jacob	.146-1	147
Scholtens, Jesse Stammen, Craig	140.1	148
Stewart, Chris	152-1	154
Stock, Robert	.155-1	156
Stout Fric	- 1	157
Strahm, Matt Tatis Jr., Fernando	158-1	159
Torrens, Luis	162-1	163
Torres, Carlos	164-1	166
Urías, Luis	.167-1	168
Vosler, Jason		
Warren, Adam Weir, TJ		
Wieck Brad	 174-1	175

Wingenter, Trey	176
Yates, Kirby	178-180
40-Man Roster	181
Building the 40-Man Roster/Non Roster Invitees	182
HISTORY AND RECORDS	. 183-241
Padres Hall of Fame	184-188
Padres in Cooperstown Local Award Winners National Award Winners Annual All-Star Selections	189
Local Award Winners	190
National Award Winners	191
Annual All-Star Selections Annual Standings & Attendance Padres Expansion Draft Selections Interleague Play Results San Diego Rainouts & Delays Annual Records vs. Opponents All-Time Records vs. Opponents Attendance Records Opening Day History Annual Batting Totals Retired Numbers Annual Pitching Totals Annual Batting Leaders Annual Pitching Leaders Career Batting Leaders Career Pitching Leaders Career Pitching Leaders	102
Padrae Expansion Draft Selections	103
Interleague Play Results	193
San Diego Rainoute & Delaye	194
Annual Records vs. Opponents	195
All-Time Records vs. Opponents	196
Attendance Records	196
Opening Day History	197-200
Annual Batting Totals	201
Retired Numbers	201
Annual Pitching Totals	202
Annual Batting Leaders	203-205
Annual Pitching Leaders	206-208
Career Batting Leaders	209
Career Pitching Leaders	210
Single-Season Batting Leaders	211
Career Batting Leaders Career Pitching Leaders Single-Season Batting Leaders Single-Season Pitching Leaders Low-Hit Games Home Run History Single-Season Records Single-Game Records	212
Low-Hit Games	213
Home Run History	214
Single-Season Records	215-217
Ingle-Game Records	218-220
Inning Records Doubleheader Records	221
Consocutive Pecerds	າາາ
Rookie Records	223
Batting Records By Position	224
Batting Records By Position	224
Batting Records By Position	224
Rookie Records.  Batting Records By Position.  Relief Pitching Records The Last Time It Happened	224 224 225-226 226
Imple Plays	220
Longest Games In Padres History Longest Winning Streaks Longest Padres Hitting Streaks The First Cycle Postseason History (By Year) All-Time Roster	
Imple Plays	
Longest Games In Padres History Longest Winning Streaks Longest Padres Hitting Streaks The First Cycle Postseason History (By Year) All-Time Roster	
Longest Games In Padres History Longest Winning Streaks Longest Padres Hitting Streaks The First Cycle Postseason History (By Year) All-Time Roster	
Longest Games In Padres History Longest Winning Streaks Longest Padres Hitting Streaks The First Cycle Postseason History (By Year) All-Time Roster  OPPONENTS  SCOUTING & PLAYER DEVELOPMENT	. 226 . 227 . 227 . 227 . 228-235 . 236-241 . 243-246
Longest Games In Padres History Longest Winning Streaks Longest Padres Hitting Streaks The First Cycle Postseason History (By Year) All-Time Roster  SCOUTING & PLAYER DEVELOPMENT Scouting & Player Development Staff	. 227 
Longest Games In Padres History Longest Winning Streaks Longest Padres Hitting Streaks The First Cycle Postseason History (By Year) All-Time Roster  SCOUTING & PLAYER DEVELOPMENT Scouting & Player Development Staff	. 227 
Longest Games In Padres History Longest Winning Streaks Longest Padres Hitting Streaks The First Cycle Postseason History (By Year) All-Time Roster  OPPONENTS  SCOUTING 6 PLAYER DEVELOPMENT Scouting & Player Development Staff Scouts Award Winners, All-Stars & Organizational Leaders.	.226 .227 .227 .227 .228-235 .236-241 .243-246 .248-251 .252-255 .256-257
Inple Flays Longest Games In Padres History Longest Winning Streaks Longest Padres Hitting Streaks The First Cycle Postseason History (By Year) All-Time Roster  OPPONENTS  SCOUTING & PLAYER DEVELOPMENT Scouting & Player Development Staff Scouts Award Winners, All-Stars & Organizational Leaders. El Paso Chihuahuas (Triple-A)	. 226 . 227 
Inple Flays Longest Games In Padres History Longest Winning Streaks Longest Padres Hitting Streaks The First Cycle Postseason History (By Year) All-Time Roster  OPPONENTS  SCOUTING & PLAYER DEVELOPMENT Scouting & Player Development Staff Scouts Award Winners, All-Stars & Organizational Leaders. El Paso Chihuahuas (Triple-A)	. 226 . 227 
Inple Flays Longest Games In Padres History Longest Winning Streaks Longest Padres Hitting Streaks The First Cycle Postseason History (By Year) All-Time Roster  OPPONENTS  SCOUTING & PLAYER DEVELOPMENT Scouting & Player Development Staff Scouts Award Winners, All-Stars & Organizational Leaders. El Paso Chihuahuas (Triple-A)	. 226 . 227 
Inple Flays Longest Games In Padres History Longest Winning Streaks Longest Padres Hitting Streaks The First Cycle Postseason History (By Year) All-Time Roster  OPPONENTS  SCOUTING & PLAYER DEVELOPMENT Scouting & Player Development Staff Scouts Award Winners, All-Stars & Organizational Leaders. El Paso Chihuahuas (Triple-A)	. 226 . 227 
Inple Flays Longest Games In Padres History Longest Winning Streaks Longest Padres Hitting Streaks The First Cycle Postseason History (By Year) All-Time Roster  OPPONENTS  SCOUTING & PLAYER DEVELOPMENT Scouting & Player Development Staff Scouts Award Winners, All-Stars & Organizational Leaders. El Paso Chihuahuas (Triple-A)	. 226 . 227 
Inple Flays Longest Games In Padres History Longest Winning Streaks Longest Padres Hitting Streaks The First Cycle Postseason History (By Year) All-Time Roster  OPPONENTS  SCOUTING & PLAYER DEVELOPMENT Scouting & Player Development Staff Scouts Award Winners, All-Stars & Organizational Leaders. El Paso Chihuahuas (Triple-A)	. 226 . 227 
Inple Flays Longest Games In Padres History Longest Winning Streaks Longest Padres Hitting Streaks The First Cycle Postseason History (By Year) All-Time Roster  OPPONENTS  SCOUTING & PLAYER DEVELOPMENT Scouting & Player Development Staff Scouts Award Winners, All-Stars & Organizational Leaders. El Paso Chihuahuas (Triple-A)	. 226 . 227 
Inple Flays Longest Games In Padres History Longest Winning Streaks Longest Padres Hitting Streaks The First Cycle Postseason History (By Year) All-Time Roster  OPPONENTS  SCOUTING & PLAYER DEVELOPMENT Scouting & Player Development Staff Scouts Award Winners, All-Stars & Organizational Leaders. El Paso Chihuahuas (Triple-A)	. 226 . 227 
Inple Flays Longest Games In Padres History Longest Winning Streaks Longest Padres Hitting Streaks The First Cycle Postseason History (By Year) All-Time Roster  OPPONENTS  SCOUTING & PLAYER DEVELOPMENT Scouting & Player Development Staff Scouts Award Winners, All-Stars & Organizational Leaders. El Paso Chihuahuas (Triple-A)	. 226 . 227 
Inple Flays Longest Games In Padres History Longest Winning Streaks Longest Padres Hitting Streaks The First Cycle Postseason History (By Year) All-Time Roster  OPPONENTS  SCOUTING & PLAYER DEVELOPMENT Scouting & Player Development Staff Scouts Award Winners, All-Stars & Organizational Leaders. El Paso Chihuahuas (Triple-A)	. 226 . 227 
Inple Flays Longest Games In Padres History Longest Winning Streaks Longest Padres Hitting Streaks The First Cycle Postseason History (By Year) All-Time Roster  OPPONENTS  SCOUTING & PLAYER DEVELOPMENT Scouting & Player Development Staff Scouts Award Winners, All-Stars & Organizational Leaders. El Paso Chihuahuas (Triple-A)	. 226 . 227 
Inple Flays Longest Games In Padres History Longest Winning Streaks Longest Padres Hitting Streaks The First Cycle Postseason History (By Year) All-Time Roster  OPPONENTS  SCOUTING & PLAYER DEVELOPMENT Scouting & Player Development Staff Scouts Award Winners, All-Stars & Organizational Leaders. El Paso Chihuahuas (Triple-A)	. 226 . 227 
Inple Flays Longest Games In Padres History Longest Winning Streaks Longest Padres Hitting Streaks The First Cycle Postseason History (By Year) All-Time Roster  OPPONENTS  SCOUTING & PLAYER DEVELOPMENT Scouting & Player Development Staff Scouts Award Winners, All-Stars & Organizational Leaders El Paso Chihuahuas (Triple-A) Amarillo Sod Poodles (Double-A) Lake Elsinore Storm (Single-A) Fort Wayne TinCaps (Single-A) Tri-City Dust Devils (Short-A) Arizona League Padres (Rookie) DSL Padres (Rookie) DSL Padres (Rookie) Dominican Republic Baseball Park 2018 First-Year Player Draft 2018 Non-Drafted Free Agent Signings All-Time First-Round Draft Picks Padres Affiliate History Minor League Players.	
Inple Flays Longest Games In Padres History Longest Winning Streaks Longest Padres Hitting Streaks The First Cycle Postseason History (By Year) All-Time Roster  OPPONENTS  SCOUTING & PLAYER DEVELOPMENT Scouting & Player Development Staff Scouts Award Winners, All-Stars & Organizational Leaders El Paso Chihuahuas (Triple-A) Amarillo Sod Poodles (Double-A) Lake Elsinore Storm (Single-A) Fort Wayne TinCaps (Single-A) Tri-City Dust Devils (Short-A) Arizona League Padres (Rookie) DSL Padres (Rookie) DSL Padres (Rookie) Dominican Republic Baseball Park 2018 First-Year Player Draft 2018 Non-Drafted Free Agent Signings All-Time First-Round Draft Picks Padres Affiliate History Minor League Players.	
Iniple Flays Longest Games In Padres History Longest Winning Streaks Longest Padres Hitting Streaks The First Cycle Postseason History (By Year) All-Time Roster  OPPONENTS  SCOUTING 6 PLAYER DEVELOPMENT Scouting & Player Development Staff Scouts Award Winners, All-Stars & Organizational Leaders. El Paso Chihuahuas (Triple-A) Amarillo Sod Poodles (Double-A) Lake Elsinore Storm (Single-A) Fort Wayne TinCaps (Single-A) Tri-City Dust Devils (Short-A) Arizona League Padres (Rookie) DSL Padres (Rookie) DSL Padres (Rookie) Dominican Republic Baseball Park 2018 First-Year Player Draft 2018 Non-Drafted Free Agent Signings All-Time First-Round Draft Picks Padres Affiliate History Minor League Players.  MISCELLANEOUS  Petco Park Information	
Iniple Flays Longest Games In Padres History Longest Winning Streaks Longest Winning Streaks Longest Padres Hitting Streaks The First Cycle Postseason History (By Year) All-Time Roster  OPPONENTS  SCOUTING & PLAYER DEVELOPMENT Scouting & Player Development Staff Scouts Award Winners, All-Stars & Organizational Leaders El Paso Chihuahuas (Triple-A) Amarillo Sod Poodles (Double-A) Lake Elsinore Storm (Single-A) Fort Wayne TinCaps (Single-A) Tri-City Dust Devils (Short-A) Arizona League Padres (Rookie) DSL Padres (Rookie) DSL Padres (Rookie) Dominican Republic Baseball Park 2018 First-Year Player Draft 2018 Non-Drafted Free Agent Signings All-Time First-Round Draft Picks Padres Affiliate History Minor League Players  MISCELLANEOUS Petco Park Information Communications Staff	
Iniple Flays Longest Games In Padres History Longest Winning Streaks Longest Winning Streaks Longest Padres Hitting Streaks The First Cycle Postseason History (By Year) All-Time Roster  OPPONENTS  SCOUTING & PLAYER DEVELOPMENT Scouting & Player Development Staff Scouts Award Winners, All-Stars & Organizational Leaders El Paso Chihuahuas (Triple-A) Amarillo Sod Poodles (Double-A) Lake Elsinore Storm (Single-A) Fort Wayne TinCaps (Single-A) Tri-City Dust Devils (Short-A) Arizona League Padres (Rookie) DSL Padres (Rookie) DSL Padres (Rookie) Dominican Republic Baseball Park 2018 First-Year Player Draft 2018 Non-Drafted Free Agent Signings All-Time First-Round Draft Picks Padres Affiliate History Minor League Players  MISCELLANEOUS Petco Park Information Communications Staff	
Iniple Flays Longest Games In Padres History Longest Winning Streaks Longest Winning Streaks Longest Padres Hitting Streaks The First Cycle Postseason History (By Year) All-Time Roster  OPPONENTS  SCOUTING & PLAYER DEVELOPMENT Scouting & Player Development Staff Scouts Award Winners, All-Stars & Organizational Leaders El Paso Chihuahuas (Triple-A) Amarillo Sod Poodles (Double-A) Lake Elsinore Storm (Single-A) Fort Wayne TinCaps (Single-A) Tri-City Dust Devils (Short-A) Arizona League Padres (Rookie) DSL Padres (Rookie) DSL Padres (Rookie) Dominican Republic Baseball Park 2018 First-Year Player Draft 2018 Non-Drafted Free Agent Signings All-Time First-Round Draft Picks Padres Affiliate History Minor League Players  MISCELLANEOUS Petco Park Information Communications Staff	
Iniple Flays Longest Games In Padres History Longest Winning Streaks Longest Winning Streaks Longest Padres Hitting Streaks The First Cycle Postseason History (By Year) All-Time Roster  OPPONENTS  SCOUTING & PLAYER DEVELOPMENT Scouting & Player Development Staff Scouts Award Winners, All-Stars & Organizational Leaders El Paso Chihuahuas (Triple-A) Amarillo Sod Poodles (Double-A) Lake Elsinore Storm (Single-A) Fort Wayne TinCaps (Single-A) Tri-City Dust Devils (Short-A) Arizona League Padres (Rookie) DSL Padres (Rookie) DSL Padres (Rookie) Dominican Republic Baseball Park 2018 First-Year Player Draft 2018 Non-Drafted Free Agent Signings All-Time First-Round Draft Picks Padres Affiliate History Minor League Players  MISCELLANEOUS Petco Park Information Communications Staff	
Iniple Flays Longest Games In Padres History Longest Winning Streaks Longest Padres Hitting Streaks The First Cycle Postseason History (By Year) All-Time Roster  OPPONENTS  SCOUTING 6 PLAYER DEVELOPMENT Scouting & Player Development Staff Scouts Award Winners, All-Stars & Organizational Leaders. El Paso Chihuahuas (Triple-A) Amarillo Sod Poodles (Double-A) Lake Elsinore Storm (Single-A) Fort Wayne TinCaps (Single-A) Tri-City Dust Devils (Short-A) Arizona League Padres (Rookie) DSL Padres (Rookie) DSL Padres (Rookie) Dominican Republic Baseball Park 2018 First-Year Player Draft 2018 Non-Drafted Free Agent Signings All-Time First-Round Draft Picks Padres Affiliate History Minor League Players.  MISCELLANEOUS  Petco Park Information	
Iniple Flays Longest Games In Padres History Longest Winning Streaks Longest Winning Streaks Longest Padres Hitting Streaks The First Cycle Postseason History (By Year) All-Time Roster  OPPONENTS  SCOUTING & PLAYER DEVELOPMENT Scouting & Player Development Staff Scouts Award Winners, All-Stars & Organizational Leaders El Paso Chihuahuas (Triple-A) Amarillo Sod Poodles (Double-A) Lake Elsinore Storm (Single-A) Fort Wayne TinCaps (Single-A) Tri-City Dust Devils (Short-A) Arizona League Padres (Rookie) DSL Padres (Rookie) DSL Padres (Rookie) Dominican Republic Baseball Park 2018 First-Year Player Draft 2018 Non-Drafted Free Agent Signings All-Time First-Round Draft Picks Padres Affiliate History Minor League Players  MISCELLANEOUS Petco Park Information Communications Staff	

The San Diego Padres are committed to making a meaningful impact by supporting youth, military and first responder and underserved communities throughout the San Diego and Baja region.

#### **PADRES PEDAL THE CAUSE**

Padres Pedal the Cause has quickly become one of San Diego's leading cancer fundraisers and is the signature charitable event for the San Diego Padres. In 2018, Padres Pedal the Cause continued to grow its cycling and running event, raising more than \$2.9 million for translational cancer research and clinical trials. All expenses are underwritten so that 100% of the funds raised go directly to local cancer research. The Padres contribute a variety of resources to Padres Pedal the Cause, including the use of Petco Park, resulting in increases in funding, participants, volunteers and community engagement. The Padres are proud to have played a significant role in helping the organization raise more than \$10 million for collaborative, ground-breaking cancer research that will accelerate cures at San Diego's world-class cancer institutions.



Petco Park will again host Padres Pedal the Cause on Saturday, November 16, 2019. For information about how
you can get involved, visit: www.gopedal.org.

### **PADRES VOLUNTEER TEAM**

- The Padres Volunteer Team, presented by Toyota, is a regional volunteer force which calls upon Padres fans to donate their time to the San Diego and Baja region's non-profits and civic organizations.
- The mission of the Padres Volunteer Team is to build awareness of, and inspire participation in serving the greater San Diego community. Launched in February 2015, the Padres Volunteer Team consists of more than 5,180 volunteers who have collectively given upwards of 24,000 hours to over 80 local non-profit organizations.
- In 2018, the Padres Volunteer Team continued its focus on serving the Tijuana and Baja region. Volunteer efforts
  included helping pack food bags at the Banati Food Bank in Tijuana, raising funds for a dental clinic at Hospital
  Infantil and supporting a Little League at Liga Municipal de Tijuana. The Padres Volunteer Team has supported
  more than a dozen non-profits and dedicated more than 800 hours to San Diego's neighboring region in Mexico.
- For more information visit: www.padres.com/volunteer.

### **FUTURE PADRES: YOUTH BASEBALL AND SOFTBALL**

#### #FuturePadres Youth Baseball and Softball Program Powered by US Bank

- For the eighth consecutive year, more than 21,000 youth baseball and softball players representing 68 leagues in the San Diego area received Padres-branded uniforms at no cost to their league.
- With support from US Bank, the Padres' investment in local youth baseball and softball has saved leagues over \$4 million. By providing jerseys, caps and socks, these youth leagues are able to reallocate funds towards other areas of need such as field maintenance, landscaping equipment and concession stand improvements. In some cases, leagues have been able to significantly lower or eliminate registration fees, creating an opportunity for more kids have the opportunity to play and come to love baseball and softball.

#### Padres Baseball & Softball Camps

- In 2016 the Padres launched a series of summer baseball camps across San Diego County for boys and girls of all skill levels, ages 4-12. Nearly 400 campers enjoyed the experience at the week-long camps. In 2019 campers can look forward to another year of exceptional instruction, competition and games, an official Padres Baseball Camp uniform, a signed photo, meet and greet with current or former Padres players and coaches and two tickets to a Padres game for an on-field experience at the end of the summer.
- For more information, visit: www.padres.com/playball.



#### RBI (Reviving Baseball in Inner Cities)

- The Padres, in partnership with Mission Federal Credit Union, provide free baseball and softball opportunities to more than 1,000 underserved youth through the RBI program.
- The RBI program engages kids ages 5 to 18 in a program designed to teach life lessons and build self-esteem
  through both baseball and softball. The Padres host Jr. RBI and RBI through relationships with military and community
  organizations throughout the region, including the only RBI site on a local military installation.
- For more information, visit www.padres.com/playball.

### STAR/PAL (SPORTS, TRAINING, ACADEMICS AND RECREATION/POLICE ATHLETIC LEAGUE)

With the support of the Padres, STAR/PAL annually facilitates approximately 10 youth baseball skills clinics throughout
the county for youth in underserved areas. Clinic instructors are volunteers from the county's law enforcement
agencies, providing children with a positive experience with the law enforcement community in a fun environment.

### HONORING THOSE WHO SERVE – OUR MILITARY AND FIRST RESPONDER COMMUNITY



Since joining Major League Baseball in 1969, the San Diego Padres have prioritized honoring and supporting San Diego's over 900,000 veterans, active duty and retired service members and their families. The Padres are widely regarded as MLB's "Team of the Military," and the club is known as the first Major League team to have a dedicated Military Affairs department. In the city with the largest military footprint in the world, the Padres are committed to ensuring that baseball in San Diego will continue to remain an affordable family venue for our entire military community.

- Military Sundays: The Padres dedicate every Sunday home game at Petco Park as a "Military Salute," honoring and thanking our military, veterans, their families and the non-profit organizations who support them. This year, 13 Military Appreciation Sundays begin with "Military Opening Day" on March 31, celebrating San Diego's extensive military community that includes many of our hometown heroes. Each Military Sunday has a related theme and serves as an opportunity to recognize our local military community that comprises over 30 percent of the San Diego population. In 2019, the club will celebrate each branch of the Armed Services, Veterans, Prisoners of War & Missing in Action, the 75th Anniversary of D-Day, Military Families and Military Spouses. Every Sunday will also feature the Padres wearing a version of their camouflage jerseys.
- Marine Recruit Sundays: The Padres will continue their long-standing tradition of hosting recruits from the Marine
  Corps Recruit Depot at Sunday home games prior to their graduation from boot camp. These visits are significant
  because they represent the first time the recruits are permitted to attend a social event away from their rigorous
  training schedule and wear their USMC uniforms in public.
- Freedom Reserve Section: In 2018, the Padres created the Freedom Reserve Section at Petco Park in order to
  provide an affordable ticket option for active duty service members and their families. Included in this special offer is
  access to a suite provided by the Padres' partnership with USO San Diego that includes information on all services
  USO locations provide to our military community. Tickets are available for \$5 from Monday through Thursday games
  and \$10 for Friday through Sunday games.
- Reenlistments & Promotions: The Padres are proud to host service members who choose to reenlist and continue
  to serve our country. Formal reenlistment and promotion ceremonies can be held on the field at Petco Park prior
  to a home game—another small way in which the Padres thank our service members and their families for their
  continued dedication to our nation.
- For more information about the Padres' military outreach initiatives and military ticket discounts, visit: www.padres. com/military.
- Salute to First Responders: The Padres are proud to support and recognize the outstanding contributions made by San Diego's First Responder community, including San Diego's many police officers, firefighters, Sheriff's deputies and many others. This multifaceted program includes special pre-game ceremonies, in-game recognition, ticket donations and financial support. The Padres and their sponsors also support and raise awareness for the non-profit organizations dedicated to helping those who serve and protect San Diego County on a daily basis.
- For more information, visit: www.padres.com/firstresponder.







### QUE PADRE ("HOW COOL")

- Hispanic Celebrations at the Ballpark: During the year, the Padres will showcase Baja California and Hispanic
  culture and traditions at Petco Park with food, drinks, exhibitions, performances, recognitions and many other fun
  activities for all to enjoy. Hispanic Heritage Weekend will take place from September 20-22, 2019 with activations
  and events planned throughout the weekend.
- Padres "Estrellas" presented by ARCO: The Padres, in partnership with local school districts and non-profits, recognize and celebrate students who go above and beyond in the areas of civic leadership, academic excellence and improvement. Once a month, the Padres Estrellas will be hosted by the team to watch batting practice, meet Padres players and be recognized during a pre-game ceremony.
- Comunidad Awards: For the eighth consecutive year, the Padres will be presenting the Hispanic Heritage
  Comunidad Awards. The awards honor community leaders or organizations that have made significant contributions
  to the region's Hispanic community within the Padres Foundation's four focus areas: LIVE (health & mentorship),
  LEARN (education), PLAY (recreation) and SERVE (volunteerism, military and first responders). One nominee will
  be selected from each category by the Padres Hispanic Community Advisory Council. The Padres donate \$2,500 to
  each of the four non-profits chosen by the Comunidad winners during a pre-game ceremony on September 21, 2019.
- Cross Border Partnership: The Padres will continue to partner with Tijuana non-profit organizations through
  appearances by players, the Swingin' Friar and Pad Squad, support from the Padres Volunteer Team (Equipo de
  Voluntarios Padres) and donations to different organizations. Tijuana community partners include: local Boys and
  Girls Clubs, youth baseball and softball leagues, the local sports institute IMDET (Instituto Municipal del Deporte en
  Tijuana), Fundación Castro Limon, Fundación Teletón, Hospital General, Hospital Infantil de las Californias, local
  food bank Banati and others.

The Padres host an annual baseball and softball clinic and deliver Padres branded jerseys and hats in Tijuana for over 200 boys and girls in partnership with IMDET (Tijuana's Sports Institute). In 2019, the Padres will continue to host this annual event and support youth baseball and softball in the region. For more information, visit: <a href="https://www.padresbeisbol.com">www.padresbeisbol.com</a>.





### **CHARITY TICKET PROGRAM**

The Padres Charity Ticket Program provides complimentary tickets to non-profit organizations with a primary focus on disadvantaged youth who otherwise would not be able to attend a baseball game. Every season, the Padres team up with Major League Baseball's "Commissioner's Community Initiative" and "Players Give Back" to donate complimentary tickets to deserving nonprofit organizations. The Padres are proud to work with Tickets for Kids to assist with the distribution of our charity tickets.

For more information, visit: https://www.mlb.com/padres/community/padres-foundation.

### **PADRES FAMILY ASSOCIATION**

In order to inspire team fellowship and further expand the philanthropic efforts of Padre players' and coaches' wives and significant others, Alexis Fowler (wife of Executive Chairman Ron Fowler) and Jessie Green (wife of Manager Andy Green) formed the **Padres Family Association.** 

Each season, in partnership with the Padres Foundation, the Padres Family Association participates in activities that raise funds and awareness for community groups throughout San Diego. Under the leadership of Alexis and Jessie, the group has contributed to organizations such as the Monarch School, which serves homeless youth, and the San Diego Ronald McDonald House, which provides temporary housing for families with children being treated at Rady Children's Hospital. During the 2018 season, the group was responsible for funding wishes for children and families from the Make-A-Wish Foundation San Diego.



The group's activities include the Players Favorite Things Basket fundraiser, which involves donating, assembling and auctioning gift baskets to fans. The baskets consist of Padres players' and coaches' favorite items, ranging from signed memorabilia to food items and gift certificates.

Members of the Padres Family Association volunteer at Feeding San Diego, assist with the Padres Mystery Ball fundraiser, participate in the annual Celebration of Champions for Rady Children's Hospital and host the Padres Back-to-School shopping event for under-privileged children.





#### **APPEARANCES IN THE COMMUNITY**

Padres players and alumni make hundreds of appearances in the San Diego and Baja Community in support of club initiatives and local non-profits. These appearances give fans a chance to connect with players and alumni and tighten the bond between the Padres and their community. Appearances include the Padres Holiday Giving initiative, the annual Padres Thanksgiving Turkey Distribution, the Celebration of Champions and Shoot to Cure HD. During the season, Padres players visit with members of the Armed Forces both at Petco Park and on military bases, ships and hospitals located throughout San Diego County.

#### **50TH ANNIVERSARY CELEBRATION: #PADRESTHANKSD**

In 2019, the Padres are celebrating 50 years as San Diego's Major League baseball team. With the fans and their community of 50 years serving as an integral part of the club's history, the Padres and the Padres Foundation have partnered with fellow community fixture, the Sycuan Band of the Kumeyaay Nation, to express their gratitude and make a positive impact on the San Diego community through their 50th Anniversary "Padres Thank SD" initiative. The Padres Foundation, Sycuan and other contributers will support charitable projects totaling over \$1 million during 2019. Organizations supported through this initiative include Big Brothers Big Sisters, Marine Corps Recruit Depot San Diego, Rady Children's Hospital, Make-A-Wish San Diego and others.

### PADRES FANTASY CAMP

New in 2019, the Padres offered a week-long Fantasy Camp experience at the Peoria Sports Complex in Peoria, AZ. Campers spent the week getting the full big-league Spring Training experience while receiving instruction on the fundamentals of hitting, fielding, pitching and baserunning from notable Padres alumni and coaches. As part of this once-in-a-lifetime opportunity, each participant began their day by putting on their own authentic Padres uniform in the Padres clubhouse and ended the day sharing stories at the local watering hole with Padre greats. Proceeds from the Fantasy Camp benefit the Padres Foundation. For more information on the experience, visit: www.padres.com/fantasycamp.





#### **PADRES FOUNDATION**

The Padres Foundation, a 501(c)(3), compliments the club's outreach initiatives in the areas of Live, Learn, Play and Serve. The Foundation raises funds through a number of programs in which fans can participate including the 50/50 Raffle, the annual Garage Sale, Shirts Off Their Backs, the Mystery Ball fundraiser and many others.

#### PADRES FOUNDATION 50/50 RAFFLE

During all Padres home games, fans can purchase 50/50 raffle tickets for a chance to win 50% of the raffle jackpot. Net proceeds support various Padres Foundation community initiatives. Tickets may be purchased at raffle kiosks located on each level of Petco Park or from roaming raffle sales representatives. Raffle tickets are on sale from the time gates open until the end of the sixth inning. Participants must be at least 18 years old to play.

# SHARE THE GAME WITH THE NEXT GENERATION GET INVOLVED AT PLAYBALL.org



















































2019 Major League Baseball Properties, Inc. All rights reserved. Major League Baseball trademarks and copyrights are proprietary to MLB entities. Visit MLB.com

### THREE COMMITMENTS OF PADRES OWNERSHIP

- 1) To field a team worthy of the fans support with the goal of competing for a World Series Championship each season.
- 2) To provide a fun, affordable and entertaining experience at Petco Park and to market that experience to a diverse fan base throughout the entire San Diego and Baja California region.
- 3) To be active and vital members of the community.

SENIOR EXECUTIVES											
Executive Chairman General Partner President of Business Operations Executive Vice President, General Manager. Senior Vice President, Ballpark Operations/General Manager Petco Park Senior Vice President, Chief Marketing Officer Senior Vice President, Chief Financial Officer. Senior Vice President, Chief Financial Officer. Senior Vice President, Community & Military Affairs Senior Vice President, Corporate Partnerships Senior Vice President, General Counsel	Erik Greupner										
EXECUTIVE SUPPORT STAFF											
Executive Assistant to the Executive Chairman Special Advisor to the Executive Chairman Executive Assistant, Ownership Executive Assistant to the President of Business Operations Executive Assistant to the Senior Vice President, Chief Financial Officer.	Virginia Schang										

ACCOUNTING & FINANCE	
Director, Accounting	Chris James
Manager, Accounting Senior Financial Analyst Senior Accountant	Devin Carr
Senior Financial Analyst	Kara Vermeulen
Senior Accountant	Gina Jarin
Accountant, Ticketing & Special Events	Corey Bystedt
Staff Accountant, Accounts Payable	
Staff Accountant, Accounts Receivable	Donna King
Supervisor, Payroll	Joann Castillo
Specialist Payroll	Gwen Hamel
Coordinator, Purchasing & Diverse Business Partner	Doris Middleton
Accounts Payable Clerk	Jennifer Rutland

BALLPARK MANAGEMENT											
Senior Director, Event Operations Senior Director, Guest Experience	Ken Kawachi										
Senior Director, Guest Experience	Erin Sheehan										
Senior Director, Security & Transportation	Leonard Davey										
Director, Field Operations	Mat Balough										
Director, Field Operations Director, Guest Experience Director, Security & Transportation	Christina Hall										
Director, Security & Transportation	Matt Kennedy										
Manager, Event Operations	Roberto Castro										
Manager, Event Operations	Christian Mua										
Manager, Ballpark Security	Jim Aladits										
Supervisor, Guest Services	Lauren Sjursen										
Coordinator, Guest Accessibility Services	Robin Smith										
Coordinator, Loading Dock	Gabe Soto										
Assistant Director, Field Operations Manager, Event Operations Manager, Event Operations Manager, Bulpark Security. Supervisor, Guest Services. Coordinator, Guest Accessibility Services. Coordinator, Loading Dock. Administrative Coordinator, Event Operations. Assistant Coundries on Services.	Kimberly Leth										
Assistant Groundskeeper	Tyler Beckas										
Assistant Groundskeeper Assistant Groundskeeper Assistant Groundskeeper Assistant Groundskeeper	Robert Gladwell										
Assistant Groundskeeper	Michael Soper										

### PRODUCED BY THE SAN DIEGO PADRES COMMUNICATIONS DEPARTMENT

Darren Feeney - Editor Brennan Scott & Alexa Nasland- Graphic Designers

DESIGN/EDITORIAL ASSISTANCE

Danny Sanchez Varies

Nicole Miller Wayne Partello Bill Center Craig Hughner Vanessa Dominguez J.P. Nolan Tom Seidler Jesse Agler Connor Novak Andrea Anderson Katie Jackson

INTERIOR PHOTOGRAPHY

Andy Hayt Scott Wachter Kevin Dodge

**PRINTING** 

Ben Franklin Press • Tempe, AZ

STATISTICS

Stats LLC Baseball-Reference.com MiLB.com Retrosheet.org (Dave Smith) MLB Baseball Information System Elias Sports Bureau

The information contained within the 2019 San Diego Padres Media Guide is accurate as of March 10, 2019. It is intended for use by accredited media members. Those desiring to use this information for commercial purposes must contact the Padres Media Relations Department at (619) 795-5265.

For more information about the Padres visit:

www.padres.com/friarwire www.padresbeisbol.com www.facebook.com/padres www.padres.com www.twitter.com/padres www.twitter.com/lospadres

### **DIRECTORY**

Randy McWilliams

Director, Facilities Services Chief Engineer. Senior Facilities Engineer Senior Facilities Engineer Senior Facilities Engineer	John Cooper David Craven
Senior Facilities Engineer Senior Facilities Engineer. Senior Facilities Engineer.	David Craven
Senior Facilities Engineer	Jose Garcia
Senior Facilities Engineer	
0 1 5 70 5 7	Steve Heimer
Senior Facilities Engineer	
Facilities Engineer	l amar l ane
Facilities Engineer	
Facilities Engineer	
Facilities Administrator	
BASEBALL OPERATIONS	
Vice President, Assistant General Manager	
Assistant General Manager	Josh Stein
Senior Advisor, Baseball Operations	
Senior Advisor to the General Manager/Director, Player Personnel	
Senior Director, Player Development	Nick Ennie
Director, Amateur Scouting	Mark Conner
Director, Baseball Research & Development	Adam Esquer
Director, International Scouting/Field Coordinator	
Director, Player Development	
Director, Professional Scouting	Pete DeYoung
Director, Baseball Information Services.	
Director, Baseball Systems Director, Pacific Rim Operations	VVeils Oliver
Director, Player Health & Performance	Don Tricker
Director, Player & Staff Services	
Special Assistant to the GM & Scouting	
Special Assistant to the General Manager	James Keller
Special Assistant, Baseball Operations	
Special Assistant, Player Development	
Special Assistant	Steve Finley
Assistant Director, Baseball Operations	David Cameron
Developer, Baseball Systems.	
Manager, Baseball Administration & Special Asst. to GM	Michaelene Courtis
Manager, Baseball Research & Development	Tristan Sandler
Manager, Advance Scouting & Video Operations	Patrick Coghlan
Manager, Amateur Scouting	
Manager, Professional Scouting	Preston Mattingly
Coordinator, Amateur Scouting & Baseball Operations	Layne Gross
Coordinator, Video Scouting & Baseball Operations	
Coordinator, Video Scouting & Player Development	
Analyst, Baseball Research & Development	Nathan Landau
Analyst, Baseball Research & Development	Cody Zupnick
Head Athletic Trainer	
Major League Physical Therapist	Scott Hacker
Major League Strength & Conditioning Coach	
Major League Assistant Athletic Trainer  Major League Assistant Athletic Trainer	
Major League Massage Therapist	
Manager, Clubhouse & Equipment	Spencer Dallin
Manager, Visiting Clubhouse	TJ Laidlaw
Manager, Minor League Equipment & Peoria Clubhouse	
Manager, Peoria Operations & Spring Training	Todd Stephenson
Assistant Equipment Manager & Umpire Room Attendant	Tony Petricca
Coordinator, Major League Nutrition Services	Jason Cook
Clubhouse Assistant – Home	James Rigler
Clubhouse Assistant – Home	
BROADCASTERS	
Broadcaster	Jesse Agler
Broadcaster	
Broadcaster	
Broadcaster	
Broadcaster	Carlos Hernandez
Broadcaster	
Broadcaster	
Broadcaster	
Broadcaster	oo ocanian
BUSINESS ANALYTICS	
Director, Business Strategy & Analytics	Scott Robish
Senior Manager, CRM Operations	
	Matt Sullivan
Manager, Business Strategy & Analytics	

BALLPARK FACILITIES MANAGEMENT

Senior Director, Facility Services.....

COMMUNICATIONS	
Director, Communications	Craig Hughne
Senior Manager, Business Communications & Spanish Media Relations	Danny Sanche
Senior Manager, Media Relations & Baseball Information	
Manager, Media Relations & Baseball Information	JP Nola
Coordinator, Business Communications	
COMMUNITY RELATIONS	
Manager, Community Relations & Hispanic Outreach	Veronica Nogueira
Manager, Community Outreach & Padres Foundation	Vincent Delgado
Manager, Community Outreach & Padres Foundation	Connor Nova
Manager, Military & Community Outreach	
CONTENT	
Director, Content	
Manager, Social Media	Maddie Gritscl
Analyst, Multimedia	Bill Cente
CORPORATE PARTNERSHIP	S
Director, Partnership Services	
Director, Partnership Development	
Senior Manager, Partnership Development	
Manager, Partnership Development	
Manager, Partnership Development	
Manager, Partnership Fulfillment	
Manager, Partnership Services	
Manager, Partnership Services	
Assistant, Partnership Services	
CREATIVE SERVICES	
Director, Creative Services	
Manager, Creative Services	
Producer, Editor & Animator	
Graphic Designer	
Producer, Editing & Post-Production	Nial Nelson-Hopkin
Videographer/Producer	Randy Wesle
ENTERTAINMENT, BROADCASTING &	ARCHIVES
Senior Director, Entertainment, Broadcasting & Archives	Frik Meve
Senior Manager, Entertainment & Community Marketing	
Manager, Production Engineer	Hendrik Jaehi
Manager, Archives	
Manager, Scoreboard Operations	Jeff Praugh
Manager, Video Board Operations	
HUMAN RESOURCES	
Vice President, Human Resources	
Manager, Benefits	
Generalist, Human Resources	
Assistant, Human Resources	
Supervisor, Mailroom	Alan Valantin
Front Desk Receptionist	Monica Silva
INFORMATION TECHNOLOG	Υ
Vice President, Information Technology	Ray Cha
Manager, Information Technology	
Network Manager	
Application Developer	
Application Developer	Michael Kell
Systems & Telecom Administrator	Hector Orteg
Desktop Support Specialist	Eduardo Ramire
Desktop Support Specialist	
Coordinator, Information Technology	Bridget McCab
LEGAL	
Associate General Counsel & Baseball Operations Compliance Officer	Stenhanie Wilk
	otephanie Wilk
MARKETING	
Vice President, Marketing	
Senior Manager, Advertising	
Manager, Marketing & Fan Development	Rocky Dudum
Coordinator, Marketing	Hannah Ogdei
MILITARY AFFAIRS	
MILITARY AFFAIRS  Advisor, Military Affairs Rear Admiral	JJ Quinn USN (Ret.

# **DIRECTORY**

PADRES AUTHENTICS	
lanager, Game Used MemorabiliaPETCO PARK EVENTS	Russell Wuerf
enior Director, Petco Park Events	Jaclyn I a
irector, Petco Park Events	
irector, Petco Park Events.	
irector, Petco Park Events.	
lanager, Petco Park Events	
lanager, Petco Park Events	
oordinator, Petco Park Events	
ssistant, Petco Park Events	
ssistant, Petco Park Events	Emileeann Mor
PUBLIC AFFAIRS  irector, Public Affairs	Diana Duy
TICKET SALES	
enior Director. Ticket Sales & Membership Services	Curt Wau
Director, Tourism & Corporate Events	
coordinator, Sales Operations	
PREMIUM SALES	
irector, Premium, Membership & Suite Sales	Jeff Gou
lanager, Premium Sales	
lanager, Premium Sales	
lanager, Premium Sales	Connor Soich
oordinator, Suite Operations	·
GROUP TICKETS AND HOSPITAI irector, Group Tickets & Hospitality	Mott Cla
lanager, Group Programs	Ionna 9
enior Account Executive & Team Lead Group Tickets & Hospitality	Dyan Eif
enior Account Executive & Team Lead, Group Tickets & Hospitalityenior Account Executive, Group Tickets & Hospitality	Logan Washbu
count Executive, Group Tickets & Hospitality	Tara Bla
ccount Executive, Group Tickets & Hospitality	Brandon Drechs
ccount Executive, Group Tickets & Hospitality	
ccount Executive, Group Tickets & Hospitality	
ccount Executive, Group Tickets & Hospitality	
ccount Executive, Group Tickets & Hospitality	Cameron Matsumi
ccount Executive, Group Tickets & Hospitality	James Or
ccount Executive, Group Tickets & Hospitality	Derek Pha
MEMBERSHIP DEVELOPMEN	
Manager, Membership Sales	
lanager, Inside Sales	
lanager, Inside Sales	
ccount Executive, Membership Development	Ryan Crawfo
ccount Executive, Membership Development	
ccount Executive, Membership Development	Duncan MacPh
ccount Executive, Membership Development	
ccount Executive, Membership Development	Julia Persone
ccount Executive, Membership Development	Jack Spo
MEMBERSHIP SERVICES	•
irector, Membership Services	Sindi Edelste
lanager, Membership Services	Steve Car
lanager, Rookie Services	Abby Krem
enior Account Specialist, Membership Services	Hans Hod
enior Account Specialist, Membership Services	Marisa Keziri
enior Account Specialist, Membership Services	
enior Account Specialist, Membership Services	
ccount Specialist, Membership Services	Jenna Bau
ccount Specialist, Membership Services	Jesse Corre
ccount Specialist, Membership Services	Will Gra
	Sean Hor
ccount Specialist, Membership Services	
ccount Specialist, Membership Services	
ccount Specialist, Membership Services	
ccount Specialist, Membership Services. ccount Specialist, Membership Services. ccount Specialist, Rookie Services	Ashley Guifoy
ccount Specialist, Membership Services ccount Specialist, Membership Services ccount Specialist, Rookie Services ccount Specialist, Rookie Services	Ashley Guifo
ccount Specialist, Membership Services	Ashley Guifo Natalie Quija Jim Kiersnow
count Specialist, Membership Services. ccount Specialist, Membership Services. ccount Specialist, Rookie Services ccount Specialist, Rookie Services  TICKET OPERATIONS enior Director, Ticket Operations enior Manager, Ticket Operations.	Ashley Guifo Natalie Quija Jim Kiersnow Gabriel Kun
ccount Specialist, Membership Services ccount Specialist, Rookie Services ccount Specialist, Rookie Services ccount Specialist, Rookie Services  TICKET OPERATIONS  enior Director, Ticket Operations enior Manager, Ticket Operations enior Manager, Ticket Systems	Ashley Guifo Natalie Quija Jim Kiersnow Gabriel Kun Ellen Lopre
enior Director, Ticket Operations enior Manager, Ticket Operations enior Manager, Ticket Systems lanager, Box Office & Ticket Operations.	Ashley Guifo Natalie Quija Jim Kiersnow Gabriel Kun Ellen Lopre Ben Colem
ccount Specialist, Membership Services. ccount Specialist, Rookie Services. ccount Specialist, Rookie Services. ccount Specialist, Rookie Services  CCOUNT Specialist, Rookie Services  TICKET OPERATIONS  enior Director, Ticket Operations enior Manager, Ticket Operations. enior Manager, Ticket Systems. lanager, Box Office & Ticket Operations. ssistant Manager, Box Office & Ticket Operations.	Ashley Guifo Natalie Quija  Jim Kiersnow Gabriel Kun Ellen Lopre Ben Colem Geoffrey Cli
ccount Specialist, Membership Services ccount Specialist, Rookie Services ccount Specialist, Rookie Services ccount Specialist, Rookie Services  TICKET OPERATIONS  enior Director, Ticket Operations enior Manager, Ticket Operations enior Manager, Ticket Systems	Ashley Guifo Natalie Quija  Jim Kiersnow: Gabriel Kun Ellen Lopre Ben Colem Geoffrey Cle Emily Gro

# **த** ownership



### RON FOWLER EXECUTIVE CHAIRMAN

- Ron Fowler is the Executive Chairman and co-owner of the San Diego Padres and the Chairman and CEO of Liquid Investments, Inc. He is a principal and board member of Columbia Distributing in Oregon and Washington. Recognized as a beverage industry leader, Ron has chaired or been a member of numerous corporate and association boards over the past 40 years.
- Ron was named to the Major League Baseball (MLB) Executive Council in 2017 and currently sits on MLB's Pension Committee and Labor Policy Committee. From 2015-2016, he served as chairman of the Labor Policy Committee's negotiation with the MLB Player's Association on the new Collective Bargaining Agreement that ensures labor peace through 2021
- Ron's special interest is higher education. In 2016, Ron and his wife, Alexis, pledged a \$25 million endowment gift to San Diego State University's (SDSU) College of Business Administration that will provide scholarships and professorships, develop a lecture series, and provide international experiences and expanded programming for SDSU business students. Additionally, he was the primary financial contributor and chaired the successful campaign to create the Entrepreneurial Management Center at SDSU and served as the first chairman of its board of governors. He is chairman emeritus of the SDSU Campanile Foundation and past chairman of the SDSU President's Advisory Board. In 2005, Ron received an honorary doctorate from SDSU. Ron served on the University of San Diego's (USD) Board of Trustees from 1996 2016, served as Chair of the Board for six years, and was awarded Chair Emeritus in 2016. Ron is also actively involved and supportive of his alma mater, the University of St. Thomas (Minnesota). Ron served on the St. Thomas Board of Trustees from 2009 2014 and on the Athletic Advisory Board from 2011 2014. In 2008, Ron received the John F. Cade Award in Entrepreneurship. And in 2014, he received the Distinguished Alumnus Award, both from the University of St. Thomas.
- An avid sports enthusiast, Ron is chairman emeritus of the San Diego Sports Association. From 1987-1991, he was the Owner/Managing General Partner of the San Diego Sockers professional soccer team. In 1991, he was recognized as "San Diego Sports Businessman of the Year." He chaired the Mayor's Task Force on Padres Planning, helping deliver a new ballpark for San Diego. He was the founding chair of the San Diego International Sports Council and also chaired the San Diego Super Bowl Task Force and the 2003 Super Bowl Host Committee. Ron's efforts were instrumental in San Diego being awarded the 2016 Major League Baseball All-Star game.
- Ron has been recognized many times for his leadership roles in athletics, entrepreneurship and community service. In recent years, he received the first Chairman's Award from the San Diego County Board of Supervisors. He was named Herb Klein Civic Leadership Honoree by the Regional EDC, received the Downtown San Diego Partnership's Alonzo Award and was Big Brothers/Big Sisters of San Diego County's Person of the Year. In 2013, he was honored with the Guthrie Award by the Huntington's Disease Society of America. The San Diego Hall of Champions named him "Sportsman of the Year" and his generosity led to the construction of Fowler Park, the 1,700-seat ballpark on the campus of the University of San Diego (USD). In 2015, Ron was honored by the San Diego Chamber of Commerce with the Herb Klein Spirit of San Diego Award. In 2018, the Hall of Champions' annual Community Champion Award was renamed the Ron Fowler Community Champion Award in honor of Ron's "unending generosity to San Diego, the Hall and its community programs."
- Ron and his wife, Alexis, are the parents of five children and grandparents of two girls.



### OWNERSHIP



### PETER SEIDLER

**GENERAL PARTNER** 

• Peter Seidler is the General Partner of the San Diego Padres and the lead investor in the ballclub. Peter and the Padres' ownership group have made a long-term commitment to San Diego, with a focus on (1) building a consistently exciting, championship-caliber team primarily through homegrown players, (2) providing a best-in-class, fan-friendly experience at Petco Park and (3) making a substantial, positive and lasting impact on the greater San Diego community. Seidler currently sits on Major League Baseball's Ownership Committee and Investment Committee.

 Seidler is a founder and Managing Partner of Seidler Equity Partners ("SEP"), a familyoriented private equity fund that provides capital and management support to growing

entrepreneurial companies across the United States and Australia. SEP was established in 1992 and manages equity capital with a market value of approximately \$3 billion. SEP has backed proven entrepreneurs with strategic support and equity capital in a variety of industries, including health/fitness, advertising, scuba diving/recreation, printing equipment, children's clothing and automotive products. The firm's philosophy is to apply a long-term and patient-strategic approach in helping entrepreneurs and the companies they have founded and built continue on a path of success, job creation and excellence. In 2018, SEP (in partnership with Major League Baseball and the Seidler family) acquired Rawlings Sporting Goods Company Inc.

- Peter formed a "Tuesday Group" that meets weekly to address San Diego's homeless problem. This coalition of business, political and philanthropic leaders focuses on helping the most vulnerable segments of the homeless population. His efforts to push San Diego to "best practices" on homelessness resulted in recognition as the 2017 San Diego Public Official of the Year by the Building Owners and Managers Association, the 2017 San Diego Nice Guy of the Year, the National Conflict Resolution Center 30th Annual Peacemaker Award (2018), the 2018 San Diego Chamber of Commerce Award for Regional Collaboration, and the 2018 San Diego Downtown Partnership Founder Award.
- As a two-time cancer survivor (Non-Hodgkin's Lymphoma), Peter and his wife, Sheel, focus their philanthropic activities on health and medical matters. They support numerous charities, including The Juvenile Diabetes Research Foundation, The American Cancer Society, The Turning Point Home (a San Diego facility dedicated to treating young women with addiction-related diseases) and various health and wellness initiatives at The Mayo Clinic in Rochester, Minn. Peter is a significant donor and a founding member of the Stand Up To Cancer Legacy Endowment Circle and a primary donor to the Lucky Duck Foundation (San Diego's leading homelessness charity). Seidler is a member of the Board of Trustees and chairs the Student Affairs Committee at The University of San Diego. He also is a member of the Board of Trustees at Sanford Burnham Prebys Medical Discovery Institute (SBP), an independent nonprofit medical research organization in La Jolla, CA.
- Seidler earned a bachelor's degree in commerce from the University of Virginia and a Master of Business Administration from the University of California, Los Angeles.



# **த** EXECUTIVES



### **ERIK GREUPNER**

### PRESIDENT OF BUSINESS OPERATIONS

- Erik Greupner was promoted to his current post of president of business operations in December 2018. Working together with executive chairman Ron Fowler, Greupner has dayto-day management responsibility for the Padres' business operations and leads the growth and development of the Padres' business and culture. 2019 marks his ninth season in San Diego after joining the club in December 2010.
- Prior to assuming the role of president of business operations, Greupner served as chief
  operating officer from November 2016 to November 2018. While in that post, he oversaw the
  team's business operations, including all revenue generation. During this time the Padres set
  sponsorship, group ticketing, single game, opening series and non-baseball event revenue
  and attendance records. Also, during this time Petco Park was renovated and improved

while earning USA Today's ranking as the No. 1 ballpark in Major League Baseball.

- Prior to assuming the role of chief operating officer, Greupner served in various roles for the Padres from December 2010 to November 2016. During this time, he led the lobbying efforts and negotiations that resulted in the Padres amending its lease with the City of San Diego to significantly increase the number of non-baseball events at Petco Park and create a positive economic impact on the City. Greupner also led the negotiations of a new long-term lease and construction of the Padres' new Spring Training facility and renovated stadium in Peoria, Arizona. Finally, Greupner's efforts during this time were instrumental in securing the 2016 Major League Baseball All Star game in San Diego.
- Prior to joining the Padres, Greupner worked as a corporate and transactional attorney with the international law firm Gibson, Dunn & Crutcher LLP. While at Gibson Dunn, he advised senior management of public and private companies in general corporate matters, acquirers and targets in mergers and acquisitions transactions, and institutional investors and fund sponsors in the formation and operation of private investment funds.
- Prior to his time with Gibson Dunn, Greupner worked in sales management roles with Goldman Sachs & Company, Scudder Weisel Capital, LLC and Life Time Fitness.
- Greupner earned his Juris Doctor degree magna cum laude from the University of San Diego School of Law, where he was a member of the Order of the Coif. He served as a judicial intern for the Honorable M. Margaret McKeown, U.S. Court of Appeals, Ninth Circuit.
- A native of Minneapolis, Minn., Greupner graduated cum laude from Wheaton College, Illinois with a Bachelor of Arts
  degree in philosophy and communications. He currently serves as the Chairman of the advisory board of trustees of
  Rady Children's Hospital Foundation and on the board of directors of the San Diego Regional Chamber of Commerce.
  He and his wife, Laura, have a son, Thomas, and two daughters, Ella and Kate.



### **EXECUTIVES**



# A.J. PRELLER EXECUTIVE VICE PRESIDENT/GENERAL MANAGER

- A.J. Preller was named executive vice president/general manager of the San Diego Padres on August 6, 2014. He joined the Padres from the Texas Rangers, where he previously served as assistant general manager, overseeing the player development and scouting departments and serving as a key advisor on all player acquisitions. Since becoming general manager, Preller has made several key additions to the club in multiple areas, including the Major League roster, the player development system and the baseball operations department.
- Since 2016, Preller has overseen the acquisition of a significant level of talent that has bolstered the club's farm system rating from No. 20 to consensus No. 1 overall entering the 2019 season. The Padres made history this year with a record-breaking 10 players

on MLB Pipeline's Top 100 Prospects list (574 points). Midseason trades have yielded a talent haul including SS Fernando Tatis Jr., baseball's No. 2 overall prospect according to MLB Pipeline, as well as C Francisco Mejía (No. 26), RHP Chris Paddack (No. 34), INF/OF Josh Naylor and RHP Anderson Espinoza.

- Under Preller's leadership, the amateur scouting department has drafted and signed each of the last two Gatorade Male High School Athlete of the Year award winners. In the first round of the 2017 First-Year Player Draft, the Padres selected LHP MacKenzie Gore, who is currently ranked No. 13 overall on MLB Pipeline's Top 100 Prospects list for 2019. In 2018, San Diego picked LHP Ryan Weathers (No. 93), the son of 19-year big leaguer David Weathers, seventh overall. The Padres' 2016 draft netted LHPs Eric Lauer and Joey Lucchesi, RHPs Cal Quantrill and Reggie Lawson, INF Hudson Potts and OF Buddy Reed. Preller and his staff made an unprecedented number of international signings in 2016 as well, including Luis Patiño (No. 48 overall), Adrian Morejon (No. 49), Michel Baez (No. 72), Jeisson Rosario and Tirso Ornelas.
- Shortly after the 2015 season came to an end, Preller hired new field manager Andy Green to lead the Major League team and build the Major League coaching staff. After standing firm at the 2015 trade deadline, Preller later acquired four of the Red Sox organization's top prospects in exchange for Craig Kimbrel, including LHP Logan Allen (No. 74 overall on MLB Pipeline's Top 100 list), OF Manuel Margot and INFs Carlos Asuaje and Javier Guerra.
- In his first offseason with the Padres, Preller acquired OFs Matt Kemp, Justin Upton and Wil Myers, as well as C Derek Norris, all in a span of 24 hours on December 19, 2014. Those moves were among a total of 30 transactions in that timeframe, a Major League record for a day's worth of transactions. In addition, he acquired RHP Brandon Maurer via trade. Preller made key acquisitions while retaining top prospects Austin Hedges, who went on to make his Major League debut in 2015, and Hunter Renfroe, who made his debut in 2016.
- Preller has made key additions to the Padres baseball operations department, including Senior Advisor to GM/ Director of Player Personnel Logan White, Senior Director of Player Development Sam Geaney and International Scouting Director Chris Kemp, as well as Special Assistants Moises Alou, Dave Post and James Keller. Preller also promoted Mark Conner to director of amateur scouting, Pete DeYoung to director of professional scouting and Ben Sestanovich to director of player development.
- Over 10 years in Texas, Preller held various baseball operations roles and oversaw multiple departments. He
  was integral to the Rangers' efforts to upgrade the talent level throughout the system, playing an instrumental role in
  the club's consecutive World Series appearances in 2010-11, as well as in the construction and organization of the
  Rangers' development program in the Dominican Republic. From 2010-13, he served as a senior director of player
  personnel, overseeing professional,
- Prior to joining the Rangers, Preller spent three years in the baseball operations department of the Los Angeles Dodgers, working with the professional, amateur and international scouting departments. He also was heavily involved in salary arbitration work for the Dodgers.

international and amateur scouting.

• A native of Huntington Station, N.Y., Preller graduated Summa Cum Laude from Cornell University in 1999. He began his baseball career with an internship for the Philadelphia Phillies before taking a position with the Arizona Fall League where he worked under Hall of Famer Frank Robinson, whom he later joined at Major League Baseball for two years, aiding Robinson in several areas and working closely with the Labor Relations Department on salary arbitration issues.





### SERGIO DEL PRADO

### SENIOR VICE PRESIDENT, CORPORATE PARTNERSHIPS

- Sergio del Prado enters his fifth season with the Padres after joining the club in June 2015
  as vice president, corporate partnerships, a role in which he oversees corporate sponsorship
  sales and service. Del Prado came to San Diego from Los Angeles, where he spent nine
  seasons with the Dodgers prior to starting his own sports marketing consulting business,
  del Prado Group Sports Marketing Consulting.
- With the Dodgers, del Prado most recently served as vice president, sales, overseeing
  ticket sales, sponsorship sales and service, Spanish broadcast sales and service and
  premium sales and service. Prior to joining the Dodgers, del Prado spent two years as
  general manager of the Los Angeles Galaxy soccer team. Under his watch, the team led
  Major League Soccer in attendance and sponsorship revenue, while playing for the MLS Cup.
- del Prado previously worked with the Women's World Cup and spent nine years with the Los Angeles Kings of the National Hockey League, ultimately serving as director of marketing and corporate sales.
- Born in Havana, Cuba, Del Prado earned a Bachelor of Science degree in business administration from California State University, Long Beach. He and his wife, Leslie, have two children: Monica and Eric.



### MARK GUGLIELMO

#### SENIOR VICE PRESIDENT, BALLPARK OPERATIONS/GM - PETCO PARK

- The longest tenured employee with the Padres, Mark Guglielmo enters his 34th season in San Diego. He was promoted to his current role in December 2016, after serving as vice president, ballpark operations/general manager, Petco Park since November 2010. He is responsible for all facility management and event operations at Petco Park, while also overseeing engineering, building maintenance and repairs, cleaning and janitorial services, playing field and exterior landscape maintenance, broadcast and transmission operations, guest services, ticket operations, security and transportation and capital projects.
- Guglielmo has overseen the organization's major capital projects over the last six years, including the right- and left- field group space renovations and corresponding outfield fence realignment, the Sun Diego Beach and Ballast Point Craft Pier, Petco Park's LED sports

lighting retrofit and the Padres Hall of Fame.

- Guglielmo joined the Padres in 1985 as scoreboard supervisor. He was named director of video operations and special projects in 1988 and director of stadium operations in 1995.
- Guglielmo earned a Business Administration degree from the University of Redlands and studied communications at the University of California, San Diego. He resides in the Mission Hills area of San Diego with his wife, Chris. He has three grown children: daughters Meghan, Mallory and son, Dominic.



### WAYNE PARTELLO SENIOR VICE PRESIDENT, CHIEF MARKETING OFFICER

- Wayne Partello enters his sixth season in the role of senior vice president, chief marketing
  officer. He joined the Padres in October 2013, overseeing all aspects of the club's marketing
  and communications platforms encompassed by the following departments: marketing,
  creative services, communications, entertainment & production, broadcasting and content.
- Partello came to San Diego after spending four years with the Miami Dolphins, where he
  was responsible for a wide footprint of marketing and media areas, including but not limited
  to the development and oversight of The Finsiders (the Dolphins' integrated media arm),
  the team's advertising and creative efforts and the organization's game day entertainment
  experience
- Prior to joining the Dolphins, Partello spent 11 years at Entercom Communications in his hometown of Boston in a variety of marketing and digital media roles, including work on the Boston Red Sox radio network. Partello and his wife, Kristen, have two daughters: Julia and Emily.

### **EXECUTIVES**



### **CAROLINE PERRY**

### SENIOR VICE PRESIDENT, GENERAL COUNSEL

- Caroline Perry was promoted to her current position of senior vice president, general counsel in December 2018. The 2019 season marks her ninth with the Padres after originally joining the club in April 2011. In her current role, Perry oversees the Padres' legal and risk management areas.
- Perry has been involved in many large-scale projects for the Padres, including negotiations
  with the City of San Diego surrounding the All-Star Game and the management of Petco
  Park, extension of the Padres' Peoria Spring Training lease and the sale of the team to the
  current ownership group in 2012.
- Prior to joining the Padres, Perry worked as a corporate attorney for Davis Polk & Wardwell LLP in the Bay Area and Cravath Swaine & Moore LLP in New York, where she focused primarily on corporate finance and general corporate matters. Prior to graduating from law school, Perry was an account management associate at BlackRock, the world's largest asset manager.
- A native of San Diego, Perry graduated with honors from Stanford University with a Bachelor of Arts degree in Human Biology. Perry earned her law degree from Columbia University, where she was a James Kent scholar and managing editor of the Columbia Business Law Review. She serves on the board of directors of the New Children's Museum, the Jackie Robinson Family YMCA and the Association of Corporate Counsel. Perry and her husband, Adam, live in Pacific Beach with their two daughters, Adeline and Amelia.



### **RONDA SEDILLO**

### SENIOR VICE PRESIDENT, CHIEF FINANCIAL OFFICER

- Ronda Sedillo enters her seventh season as senior vice president, chief financial officer after joining the Padres in January 2013. She is one of the four female CFO's in Major League Baseball and sits on the league's CFO Insurance Task Force.
- Recognized as a 2016 San Diego Business Journal CFO of the Year Award Winner, Sedillo brings 30 years of experience in the accounting industry to her role. She spent 12 years at Arrowhead General Insurance Agency, Inc. (AGIA), serving as chief accounting officer for seven years. Prior to her time at AGIA, Sedillo spent seven years at PricewaterhouseCoopers, serving as a tax manager for the final three years.
- A San Diego native and life-long Padres fan, Sedillo received a Bachelor of Science degree
  in accounting from San Diego State University. She remains active at her alma mater, serving
  on the Campanile Foundation Athletics Committee and as a guest lecturer and mentor for the Sports MBA program.
- She currently serves on the Board of Directors for the San Diego chapter of the American Red Cross and is a Red Coat for the San Diego Bowl Games Association. She is a member of the California Society of CPA's, the San Diego CFO Roundtable and the CFO Leadership Council of San Diego.
- Sedillo and her husband, Chris, reside in Tierrasanta. They have two grown children: Ashley, a 2006 graduate of SDSU and Dustin. a 2010 graduate of CSU Fullerton.



### TOM SEIDLER

#### SENIOR VICE PRESIDENT, COMMUNITY & MILITARY AFFAIRS

• Tom Seidler enters his 29th season in professional baseball, his seventh with the Padres and fifth as senior vice president, community and military affairs, a role in which he oversees the club's community relations and military outreach efforts, as well as Hispanic community engagement. Seidler oversaw the launch of the Padres Volunteer Team, a regional volunteer force created to give back to the greater San Diego area. In four years, the Volunteer Team has engaged over 5,000 members of the community and provided over 24,000 volunteer hours and \$900,000 of value to local non-profits. In 2016, the Padres joined forces with an existing local fundraiser to create Padres Pedal the Cause, the largest local athletic fundraiser in San Diego, supporting more than 30 collaborative cancer research projects to date. Over the last six years, Padres Pedal the Cause has raised more than \$10,000,000 for cancer

research and treatment centers in San Diego. As President of the Padres Foundation, Seidler is managing a series of 50th Anniversary community projects, 'Padres Thank SD', the biggest single-year charitable initiative for the franchise.

- Prior to joining the Padres, Seidler owned and/or operated minor league baseball clubs. His final stint was as President of the Visalia Rawhide (California League). Under Seidler's leadership, the Rawhide went from having the lowest attendance among all 120 full-season minor league teams to breaking a 62-year-old attendance record in 2009, the first of four consecutive years of all-time record attendance. Seidler was twice named Executive of the Year in the California League. He previously held management roles with professional baseball teams in Port St. Lucie, Kissimmee, Great Falls, Stockton, and Caracas, Venezuela.
- Seidler earned a Bachelor of Arts degree from the University of Notre Dame and a Master of Business Administration
  from the Owen School at Vanderbilt University. He currently serves on the board of directors of Big Brothers Big Sisters
  of San Diego County, Padres Pedal the Cause, and the San Diego Regional Economic Development Corporation. He
  and his wife, Josie and son Finn, reside in San Diego.



### RAY CHAN VICE PRESIDENT, INFORMATION TECHNOLOGY

- Ray Chan enters his ninth season with the San Diego Padres and his third as vice president, information technology. Chan originally joined the Padres in January 2011 as director, information technology. In his current role, Chan is responsible for overseeing all areas of information technology for the Padres and Petco Park, including the organization's technology strategy and budget. He manages a team that maintains, administers, and secures all aspects of the network/server infrastructure within Petco Park, the team's Spring Training facility in Peoria, Ariz., and the organization's Dominican Republic Academy.
- Chan's prior experience includes more than 15 years in the technology field for organizations including Enterprise Partners Venture Capital, Pepsi Bottling Group, ideaEDGE Ventures, Gateway Computers, Wells Fargo Bank and Alvarado Medical Center.
- Since joining the Padres, Chan has overseen a full network infrastructure overhaul, implementation of a venue-wide DAS/Wi-Fi system and VOIP telecom system upgrade. Additional projects over the past five years include company-wide migration to Microsoft Office 365, Corporate Cybersecurity program, ull server farm virtualization, Mitel telephone integration, POS loyalty program, mobile device management system and iBeacon rollout. Ray sits on the board of Computers 2 San Diego Kids. He and his wife, Christine, have three children: Phoebe, Emily and Ruby.



# SARA GREENSPAN VICE PRESIDENT, HUMAN RESOURCES

- Sara Greenspan enters her eighth season as the head of human resources for the Padres, her first as vice president. She was promoted to her current role in late 2018 after joining the Padres in May 2012 as director, human resources. Greenspan is responsible for developing and implementing the overall human capital strategy, including organizational and leadership development, talent acquisition, compensation, benefits, diversity, and labor relations.
- Greenspan brings 20 years of human resources experience to her role. She has held leadership roles at large consumer organizations such as Pepsi Bottling Group, Kyocera America, and most recently, Yum Brands! -KFC, the largest restaurant company in the world.
- Greenspan serves on the Executive Committee of the Board of Directors of Boys and Girls Club of Greater San Diego and as an advisor on the USD Employer Advisory Board.

She holds a bachelor's degree from Northeastern University, a Senior Professional in Human Resources (SPHR) and SHRM-SCP certification, a certificate of human resources from U.C. San Diego, and a Lean Six Sigma Green Belt from SDSU. Greenspan and her husband, Mike, reside in Scripps Ranch with their three children: Gavin, Amelia, and Stella.



## KATIE JACKSON VICE PRESIDENT, MARKETING

- Katie Jackson was promoted to Vice President, Marketing in December 2018 after originally joining the Padres as Director of Marketing & Brand Activation in March 2014. In her current role, Jackson oversees the day-to-day marketing efforts of the Padres, including advertising, promotions, video production, creative services, loyalty programs, experiential marketing, fan engagement, community marketing and brand.
- Prior to joining the Padres, Jackson filled several roles with the ACTIVE Network from 2012-14 and spent nearly two years with Sports Illustrated as their Property Sales & Strategic Marketing Manager. She began her career in sports with the Kansas City Chiefs in 2006 as a video production coordinator before being promoted to Group Sales Manager (2008) and Corporate Events Sales Manager (2009).
- Jackson is a 2006 graduate of the University of Kansas where she majored in Journalism and Mass Communications. She resides in the South Park neighborhood of San Diego with her husband, Bobby.

### **EXECUTIVES**



## SCOTT MARSHALL VICE PRESIDENT, CHIEF HOSPITALITY OFFICER

- Scott Marshall enters his seventh season with the Padres, his fifth as vice president, chief hospitality officer. Marshall was promoted to his current role in November 2014 after joining the Padres in January 2013 as vice president, concessions and retail. In his current role, Marshall is charged with developing and implementing the overall hospitality strategy for the Padres and Petco Park by building brands, creating new concepts and driving fan experience.
- Prior to the Padres, Marshall spent 25 years with Centerplate, one of the largest hospitality
  companies in the world, with more than 250 North American sports, entertainment and
  convention venues. Most recently, he served as senior vice president of innovation and fan
  engagement, directing the company's overall strategy for CRM promotions & programs,
  best practices, new innovation and emerging technologies.
- Marshall currently serves on the Board of Directors of Make-a-Wish San Diego. He earned his Bachelor of Business
  Administration in finance from the University of San Diego. He also attended and played football at the University of
  Southern California. He and his wife, Nicol, reside in San Diego. They have three daughters: Taylor, Madison and Riley.



# FRED UHLMAN, JR. VICE PRESIDENT, ASSISTANT GENERAL MANAGER

- A veteran of 34 seasons in professional baseball, Fred Uhlman, Jr. has spent the past 24
  years with the San Diego Padres. He was promoted to his current post of vice president/
  assistant general manager in November 2008.
- Uhlman joined the Padres in March 1995 as a special assistant to the general manager, following 10 years in the Baltimore Orioles' scouting and player development departments. He was named assistant general manager the following season, in January 1996.
- Uhlman's responsibilities involve assisting Executive Vice President/General Manager A.J.
   Preller in all areas of baseball operations, including evaluation of talent at the Major, minor and amateur levels, player transactions and contract negotiations. Additionally, he works closely

with scouting and player development on the day-to-day operations of the Padres' player development department.

• Raised in Georgetown, Texas, Uhlman moved to Baltimore in 1985 and joined the Orioles as a part-time assistant in player development and scouting. He attained full-time status in 1987 and was promoted to assistant to the director

of scouting two years later. In 1991, he was named Baltimore's assistant director of scouting.

Uhlman resides in San Diego.



# BILL JOHNSTON SPECIAL ADVISOR TO THE EXECUTIVE CHAIRMAN

- Bill Johnston joined the Padres in June 2017 as Special Advisor to the Executive Chairman. Working together with Ron Fowler, Johnston spearheads special projects and advises Padres ownership.
- Johnston spent the previous 27 years (1990-2017) serving as director of public relations for the San Diego Chargers. In that role, he was responsible for managing the public image and overall communications strategy for the Chargers, including media relations and all organizational messaging. He was the team's primary liaison with the NFL's broadcast partners as well as local and national media outlets. Johnston originally joined the Chargers as an intern in 1979 and was named public relations assistant in 1981. He also served as assistant director of public relations (1984-87) and director of community relations (1988-89)

during his 38 seasons with the team.

- Among the Chargers many connections with the San Diego community, Johnston oversaw the creation of the Charger Girls in 1990. In 1995, he set up the team's charitable foundation. Johnston oversaw the creation of the Alex Spanos All-Star Classic high school football game, which is currently the longest-running all-star game in California, as well as the team's long-running shoe distribution which benefitted tens of thousands of deserving youths.
- Born in La Mesa, Ca., Johnston attended Helix High School and graduated from San Diego State University in 1981 with a bachelor's degree in journalism. Bill and his daughter, Hayley, were named National Fundraisers of the Year in 2013 by the Huntington's Disease Society of America and he was also honored by the national HDSA in October 2008 for his support of the organization. While serving as president of the HDSA's board of directors, the San Diego Chapter was named the national HDSA Chapter of the Year in 2005 and '07. An avid runner, Johnston has run and raised money in 17 marathons, collecting nearly \$1 million to cure Huntington's disease. Through his running and other events he created, his efforts have led to more than \$4 million raised for the cause. Johnston and his wife, Ramona, have a son, Jared, and a daughter, Hayley.

# BASEBALL OPERATIONS



### JOSH STEIN ASSISTANT GENERAL MANAGER

- Josh Stein enters his sixth season as assistant general manager after being promoted to the post in December 2013. Stein's primary responsibilities include assisting executive vice president/general manager A.J. Preller in all areas of baseball operations, including player procurement, contract negotiations, roster management and player development. He also manages the Padres' research and development initiatives and Major League advance scouting operations.
- 2019 marks Stein's 17th season with the Padres. He first joined the club as a baseball operations intern in the summer of 2003. He interned through the 2005 season and was named advance scouting coordinator in 2006. Following the 2009 season, Stein was named director of baseball operations.
- A 2000 graduate of the University of California, Berkeley with a degree in psychology, Stein traveled and taught English in South America before earning his Juris Doctor from the University of California, Hastings College of Law in 2005. Stein and his wife, Laura, reside in San Diego with their daughters, Emma and Jessie.



### LOGAN WHITE SENIOR ADVISOR TO THE GM/DIRECTOR. PLAYER PERSONNEL

- Logan White enters his fifth season with the Padres after joining the organization in October 2014 as senior advisor to the general manager/director, professional scouting. In his current role as senior advisor to the general manager/director, player personnel, White is responsible for evaluation of all players at the Major, minor, amateur and international levels, as well as advising General Manager A.J. Preller.
- In January 2019, White was honored with the Legends in Scouting Award by the Professional Baseball Scouts Foundation for his 31 years of excellence in the scouting community.
- White joined the Padres following 13 seasons with the Los Angeles Dodgers, joining in December 2001 as director of amateur scouting before being promoted to assistant general
- manager, amateur and international scouting in 2006 and vice president, amateur and international scouting in 2011. White most recently held the title of vice president, amateur scouting for the last two seasons. In that capacity, his primary responsibilities were overseeing the organization's amateur scouting efforts, including the annual First-Year Player Draft, along with assisting the general manager in various capacities.
- Since White began overseeing the Dodgers' amateur draft in 2002, more than 50 selections have reached the Major Leagues, including a stretch of eight first-round picks from 2002-08, a group that includes James Loney (2002), Chad Billingsley (2003) and Clayton Kershaw (2006). Under White's direction, the Dodgers also drafted All-Star caliber players in later rounds, including Matt Kemp in the sixth round (2003), Nathan Eovaldi in the 11th round (2008) and Russell Martin the 17th round (2002). Later, White was instrumental in drafting and signing future NL Rookie of the Year winners Corey Seager (1st round, 2012) and Cody Bellinger (4th round, 2013).
- In addition, White headed the Dodgers' international scouting efforts from 2006-12, and was instrumental in helping sign outfielder Yasiel Puig (Cuba), and pitchers Pedro Baez (Dominican Republic), Julio Urias (Mexico), Hyun-Jin Ryu (Korea), Takashi Saito (Japan) and Hiroki Kuroda (Japan).
- With White in charge of amateur scouting, the Dodgers' 2004 First-Year Player Draft was rated by Baseball America
  as the best draft in the National League and second best in baseball. Its 2003 draft was tabbed as the best in the Major
  Leagues by the publication, and its 2002 draft was rated as the fourth-best in baseball. The Dodgers were the only
  team to have their draft rated in the top five in each of those three seasons.
- Beginning his scouting career in 1988, White first served as an associate scout with the Seattle Mariners before
  moving on to be an area scout with the Baltimore Orioles from 1990-92. Prior to joining the Dodgers, he also served
  as the west coast supervisor for the San Diego Padres from 1993-95 and the west coast supervisor for the Orioles
  from 1996-2001.
- Originally selected by the Seattle Mariners in the 23rd-round of the 1984 First-Year Player Draft out of Western New Mexico University, White played three seasons in the Mariners system prior to his scouting career.
- A native of Portales, N.M., White graduated from Western New Mexico University with honors and was an Academic All-American in 1984. He was inducted into the school's Hall of Fame in 1996. Logan married his high school sweetheart, Deena...their son, Logan, Jr., is currently attending the University of California San Diego and is a catcher for the baseball program.

### **BASEBALL OPERATIONS**



### **NICK ENNIS**

### DIRECTOR, BASEBALL OPERATIONS

- Nick Ennis enters his fifth season as director of baseball operations after being promoted
  to the post in November 2014. Ennis' primary responsibilities include assisting in player
  acquisitions, roster management, professional scouting and contract negotiations. He is also
  involved in the club's analytics research initiatives and the application of new technologies
  throughout the department's activities.
- 2019 marks Ennis' 10th season with the Padres. He first joined the club as an intern in the summer of 2010. He interned through the 2011 season before being promoted to advance scout/baseball operations assistant in 2012. Following the 2013 season, Ennis was named manager of baseball operations.
- A 2004 graduate of Georgetown University, Ennis worked in the venture capital industry before receiving his Master of Business Administration from Columbia Business School in 2010. Ennis and his wife, Erin, reside in San Diego with their son, Kieran.



### TREVOR HOFFMAN

#### SENIOR ADVISOR, BASEBALL OPERATIONS

- Trevor Hoffman enters his fifth season as senior advisor to baseball operations, after spending the 2014 season as upper-level pitching coordinator, evaluating and helping coordinate all pitchers throughout the organization from the Double-A level through the Major League level.
- Hoffman served the previous three seasons (2011-13) as special assistant to the president and chief executive officer, following his retirement from the playing field in January 2011.
- The former pitcher had an 18-year Major League career that included parts of 16 seasons with the San Diego Padres, as well as time with the Florida Marlins and Milwaukee Brewers.
- Hoffman was inducted to the National Baseball Hall of Fame in July 2018, along with Chipper Jones, Jim Thome and Vladimir Guerrero. He is the third player in Major League history to be enshrined in Cooperstown as a Padre, joining Dave Winfield (2001) and Tony Gwynn (2007).
- With the second-most career saves in Major League Baseball's history (601 in 677 opportunities), Hoffman completed his career with a 61-75 record, 2.87 ERA (347 ER/1089.1 IP), .211 opponent batting average and 1,133 strikeouts in 1,035 relief appearances. The seven-time All-Star also finished in the top 10 in Cy Young voting and in the top 25 in Most Valuable Player voting on four occasions each. He was the first player in MLB history to reach the 500 and 600 save milestones and his nine total season of 40-plus saves are tied with Mariano Rivera for the most all-time. He recorded 40-plus saves in four consecutive seasons twice (1998-2001 and 2004-07), the only pitcher to ever accomplish the feat twice. He also recorded a single season franchise record 53 saves during the 1998 National League title season.
- In 2014, Hoffman was inducted into the San Diego Padres Hall of Fame. In 2011, the Padres retired his no. 51, an
  honor bestowed upon only four other Padres (Steve Garvey, Tony Gwynn, Randy Jones, Dave Winfield) and Jackie
  Robinson, whose number was retired in 1997 by Major league Baseball. Hoffman was immortalized with a statue at
  Petco Park in August 2018.
- Also in 2014, Commissioner Allan H. (Bud) Selig announced that Major League Baseball will annually honor the
  top relief pitchers in the game with the "Mariano Rivera American League Reliever of the Year Award" and the "Trevor
  Hoffman National League Reliever of the Year Award," to honor Baseball's all-time leaders in saves, both of whom
  spent their entire careers in one League: the 13-time A.L. All-Star Rivera (652 saves) and the seven-time N.L. All-Star
  Hoffman (601 saves).
- A California native, Hoffman has been heavily involved in the local community since first joining the Padres in 1993.
   He has worked extensively with the National Kidney Foundation and Rady Children's Hospital, while also donating his time and resources to numerous community and military outreach programs. Hoffman and his wife, Tracy, reside in Rancho Santa Fe. They have three sons, Brody, Quinn and Wyatt.
- Hoffman and his wife, Tracy, reside in Rancho Santa Fe. They have three sons, Brody, Quinn and Wyatt.



### A.J. ELLIS

#### SPECIAL ASSISTANT, BASEBALL OPERATIONS

- A.J. Ellis enters his first season as special assistant, baseball operations. He joins San Diego's front office after announcing his retirement from playing Major League Baseball in February 2019.
- A veteran catcher of 11 Major League seasons with the Los Angeles Dodgers (2008-16), Philadelphia Phillies (2016), Miami Marlins (2017) and Padres (2018), Ellis batted .239 (466-for-1948) with 82 doubles, three triples, 44 home runs, 229 RBI and 194 runs scored in 672 career games. Known for his ability to call a game, Ellis posted a .997 career fielding percentage and caught Clayton Kershaw's no-hitter on June 18, 2004. In his lone season with the Padres, Ellis hit .272 (41-for-151) with a .378 OBP in 66 games.
- Ellis was originally selected by the Dodgers in the 18th round of the 2003 First-Year Player Draft out of Austin Peay State University. He and his wife, Cindy, reside in Muskego, Wis. and have three children: daughters Ainsley and Audrey and son, Luke.

# **あ BASEBALL OPERATIONS**



DAVID POST
SPECIAL ASSISTANT TO THE GM. SCOUTING

- David Post joined the Padres in September 2014 as special assistant to the General Manager, scouting. In his role with the Padres, Post assists Executive Vice President/ General Manager A.J. Preller in scouting operations and is involved in all aspects of amateur, professional and international scouting.
- Prior to joining the Padres, Post spent seven seasons with the Houston Astros as national
  crosschecker. During his time with the Astros, Houston drafted a number of notable firstround selections including All-Star catcher Jason Castro (2008), outfielders Delino DeShields
  (2010) and George Springer (2011) and 2015 American League Rookie of the Year Carlos
  Correa (2012, first overall) as well as 2015 American League Cy Young Award Winner Dallas

Keuchel (2009, seventh round).

- Post began his scouting career with the Marlins in 2004, covering the Northwest from 2004-06 and then Florida in 2007, before joining the Astros.
- As a player, Post was originally signed by the Los Angeles Dodgers as a 10th-round selection in the 1992 First-Year Player Draft out of Kingston High School (NY). Over a minor league playing career that spanned 12 seasons, he hit .272 (882-for-3248) with 171 doubles, 26 triples, 46 home runs, 377 RBI, 498 runs scored and 103 stolen bases in 987 games played for the Dodgers (1992-95, 2001), Montreal Expos (1996-2000) Cleveland Indians (2000), Pittsburgh Pirates (2002), New York Yankees (2003) and Colorado Rockies (2003) organizations.
- A native of Kingston, N.Y., Post currently resides in Canton, Ga., with his wife, Donna, and their two daughters, Gianna and Gabriella.



# JAMES KELLER SPECIAL ASSISTANT TO THE GM

- Keller enters his third season with the Padres after spending the previous four seasons (2014-17) with the Texas Rangers, where he served in a comprehensive scouting role that included both pro and international assignments.
- James was a national pitching crosschecker and pro scout for the Baltimore Orioles from 2010-13.
- Keller previously worked as a scout and minor league pitching coach in the Arizona Diamondbacks organization (2007-09) and as a minor league pitching coach with the Toronto Blue Jays (2005-06).
- James and his wife, Ciana, reside in Sacramento, Calif., with their three children: Cade, Josie and Jenna.



# DON TRICKER DIRECTOR, PLAYER & HEALTH PERFORMANCE

- Tricker enters his second season with the Padres after spending the previous seven years as the High Performance Manager for New Zealand Rugby.
- With New Zealand Rugby, Tricker led their High Performance Program with the scope of his role including talent Identification, player development, coach development, referee development, performance analysis and sport science. Tricker was a mentor for the All Blacks coaches and was tasked with recruiting and managing Super Rugby coaches (coaches of the five professional teams which feed into the All Blacks). He facilitated the development of the All Blacks plans for the 2011, 2015 and 2019 Rugby World Cups, as well as NZ's Sevens Team's Rio and Tokyo Olympic Campaigns.
- In 2002, Tricker was headhunted to join SPARC (Sport and Recreation New Zealand; NZ's equivalent of the USOC) as Senior Advisor High Performance Coaching. He was tasked with building a team that provided support and development for New Zealand's High Performance coaches. In January 2004, he led the development of New Zealand's Coaching strategy. In 2007, his role at SPARC changed to Performance Consultant in the High Performance team. The sports that he provided High Performance consultancy included: Bike, Swimming, Cricket, Netball and Rugby. Tricker attended the Olympic Games in Athens in 2004 and Beijing in 2008 in a coaching mentor and support role.
- Don played softball for New Zealand's national team from 1985 to 1991 and took part in the 1988 World Championships where his team finished second to the United States. He coached the Black Sox (NZ's national men's team) from 1998 to 2004, leading them to World Titles in 2000 and 2004.
- Among his many career accomplishments, Tricker was inducted to the New Zealand Softball Hall of Fame and the International Softball Federation Hall of Fame. He was named New Zealand's coach of the year in 2000. He was also honored in 2004 with an Officer of the New Zealand Order of Merit.
- Tricker and his wife, Carey, have three children: Mitchell, Bronte and Georgia.

### **BASEBALL OPERATIONS**

### ADDITIONAL BASEBALL OPERATIONS STAFF



MATT KLOTSCHE Director. **Baseball Information** Services



**ADAM ESOUER** Director. Baseball Research & Development



**WELLS OLIVER** Director, **Baseball Systems** 



**DAVID LONGLEY** Assistant Director. **Baseball Operations** 



**DAVE CAMERON** Senior Analyst



TRISTAN SANDLER MICHAELENE COURTIS Manager, Baseball Research & Development



Manager. **Baseball Administration &** Special Assistant to the General Manager



PATRICK COGHLAN Manager. Major League Advance Scouting & Video Operations



**GARRETT DOE** Developer. **Baseball Systems** 



**NATHAN LANDAU** Analyst. Baseball Research & Development



CODY ZUPNICK Analyst. Baseball Research & Development



**LAYNE GROSS** Coordinator. Amateur Scouting & **Baseball Operations** 



**BRETT BECKER** Coordinator, **Baseball Operations** 



# MANAGER & STAFF





### **ANDY GREEN**

**MANAGER** 

BORN: July 7, 1977 in Lexington, KY
OPENING DAY AGE: 41
RESIDENCE: San Diego, CA
NAMED AS MANAGER: October 29, 2015
MAJOR LEAGUE POSITION: Infielder
MAJOR LEAGUE COACHING CAREER: Third Base Coach, Arizona Diamondbacks
(2015); Manager, San Diego Padres (2016-present)

#### **COACHING CAREER**

- Enters his fourth season with the Padres as the manager after being named to the position on October 29, 2015.
- · Selected as a coach for the 2016 All-Star Game at Petco Park in San Diego.
- Joined the Padres after spending the 2015 season as the third base coach for the Arizona Diamondbacks, his first season as a Major League coach and 12th season overall in the Diamondbacks organization.
- Prior to joining Arizona's Major League staff he compiled a 219-189 (.537) record in four seasons as manager in the Diamondbacks' farm system with the club's Rookie-Level affiliate in 2011, Rookie-Level Missoula in 2012 and Double-A Mobile from 2013-14.
- Named the Southern League Manager of the Year in 2013-14 after leading the Mobile Baybears to back-to-back postseason berths.
- Also named the "Best Manager Prospect" in the Southern League by Baseball America in both 2013 and 2014.
- · Led Rookie-Level Missoula to the Pioneer League Championship in 2012.
- Began his managerial career with the Diamondbacks Rookie-Level affiliate in 2011.
- Assisted the Diamondbacks Major League coaching staff in September 2014.

### **PLAYING CAREER**

- Played in 140 games across parts of four Major League seasons with the Diamondbacks (2004-06) and New York Mets (2009), hitting .200 (46-230) with seven doubles, one triple, two home runs, 12 RBI and 33 runs scored.
- Made his Major League debut for the Diamondbacks on June 12, 2004 at Toronto as a pinch-runner...collected his
  first career hit a couple days later on June 15, 2004 vs. New York-AL with a pinch-hit home run off of Jose Contreras.
- Over parts of 10 minor league seasons he hit .295 (984-3340) with 229 doubles, 35 triples, 67 home runs, 418 RBI, 578 runs scored and 126 stolen bases to go along with a .375 on-base percentage and .444 slugging percentage.
- Also played in 18 games for the Nippon-Ham Fighters in the Japanese Pacific League in 2007.
- Named the 2005 Pacific Coast League Most Valuable Player after hitting .343 (182-530) with 46 doubles, 13 triples, 19 home runs, 80 RBI and 125 runs scored in 135 games for Triple-A Tucson.
- Selected by Baseball America as the California League's Best Defensive Second Baseman in 2002.
- Originally signed by the Diamondbacks as a 24th-round selection in the 2000 First-Year Player Draft.

- Full name is Andrew Mulligan Green...he and his wife, Jessica, have three daughters, Anna, Emily and Lainey, and make their home in San Diego, Calif.
- Graduated from the University of Kentucky with a Finance degree...was college teammate of former Diamondbacks pitcher Brandon Webb...earned First-Team GTE Academic All-American honors as a senior.
- Currently ranks as the Wildcats' career all-time leader in games (228), games started (225), at-bats (908), runs scored (199) and hits (277).
- Graduated from Lexington Christian Academy in Lexington, Ky. in 1996 as his class' valedictorian and Kentucky High School Athlete of the Year.

# **MANAGER**

	ANDY GREEN'S CAREER BATTING RECORD												
YEAR	CLUB	AVG.	G	AB	R	Н	2B	3B	HR	RBI	ВВ	so	SB
2000	South Bend	.000	3	9	1	0	0	0	0	0	0	1	0
	Missoula	.229	23	83	10	19	2	1	0	16	12	9	8
2001	South Bend	.300	128	477	76	143	18	6	5	59	59	50	51
2002	Tucson	.222	27	99	13	22	8	0	1	13	9	17	2
	Lancaster	.309	102	401	74	124	36	4	6	50	60	59	15
2003	El Paso	.302	126	490	70	148	38	2	2	51	38	51	17
2004	Tucson	.327	77	309	56	101	31	3	9	45	34	45	10
	ARIZONA	.202	46	109	13	22	2	1	1	4	5	17	1
2005	Tucson	.343	135	530	125	182	46	13	19	80	68	82	9
	ARIZONA	.226	17	31	5	7	1	0	0	2	7	3	0
2006	ARIZONA	.186	73	86	15	16	4	0	1	6	13	20	1
	Tucson	.240	18	75	10	18	3	0	1	6	4	14	0
2007	Nippon-Ham	.197	18	61	2	12	5	0	0	3	6	12	0
2008	Louisville	.233	71	262	43	61	15	2	5	19	30	43	4
	New Orleans	.331	52	178	35	59	10	2	8	28	38	36	3
2009	Buffalo	.259	50	174	24	45	7	1	4	20	18	32	3
	GCL Mets	.167	2	6	1	1	0	0	0	2	3	1	0
	Brooklyn	.304	7	23	4	7	0	0	1	2	5	2	1
	NEW YORK-NL	.250	4	4	0	1	0	0	0	0	1	1	0
2010	St. Lucie	.333	2	6	1	2	0	0	1	3	2	2	0
	Buffalo	.239	78	218	35	52	15	1	5	24	22	45	3
Major L	eague Totals	.200	140	230	33	46	7	1	2	12	26	41	2
Minor League Totals		.295	901	3340	578	984	229	35	67	418	402	489	126



Padres named Andy Green manager on October 29, 2015

	PADRES YEAR-BY-YEAR MANAGERIAL HISTORY											
YEAR	MANAGER	RECORD	PCT.	POS.	GB		MANAGER	RECORD	PCT.	POS.	GB	
1969	Preston Gomez	52-110	.321	6	41.0	1992	Greg Riddoch	78-72	.520	-	-	
1970	Preston Gomez	63-99	.389	6	39.0		Jim Riggleman	4-8	.333	3	16.0	
1971	Preston Gomez	61-100	.379	6	28.5	1993	Jim Riggleman	61-101	.377	7	43.0	
1972	Preston Gomez	4-7	.364	-	-	1994	Jim Riggleman	47-70	.402	4	12.5	
	Don Zimmer	54-88	.380	6	36.5	1995	Bruce Bochy	70-74	.486	3	8.0	
1973	Don Zimmer	60-102	.370	6	39.0	1996	Bruce Bochy	91-71	.562	1	+1.0	
1974	John McNamara	60-102	.370	6	42.0	1997	Bruce Bochy	76-86	.469	4	14.0	
1975	John McNamara	71-91	.438	4	37.0	1998	Bruce Bochy	98-64	.605	1	+9.5	
1976	John McNamara	73-89	.451	5	29.0	1999	Bruce Bochy	74-88	.457	4	26.0	
1977	John McNamara	20-28	.417	-	-	2000	Bruce Bochy	76-86	.469	5	21.0	
	Bob Skinner	1-0	1.000	-	-	2001	Bruce Bochy	79-83	.488	4	13.0	
	Alvin Dark	48-65	.425	5	29.0	2002	Bruce Bochy	66-96	.407	5	32.0	
1978	Roger Craig	84-78	.519	4	11.0	2003	Bruce Bochy	64-98	.395	5	36.5	
1979	Roger Craig	68-93	.422	5	22.0	2004 2005	Bruce Bochy	87-75 82-80	.537 .506	3 1	6.0 +5.0	
1980	Jerry Coleman	73-89	.451	6	19.5	2005	Bruce Bochy	88-74	.543	1	+5.0	
1981	Frank Howard	23-33	.411	6	12.5		Bruce Bochy			-	4.5	
	Frank Howard - 2	nd Half 18-36	.333	6	15.5	2007 2008	Bud Black	89-74 63-99	.546	3 5	1.5 21.0	
1982	Dick Williams	81-81	.500	4	8.0	2008	Bud Black		.389			
1983	Dick Williams	81-81	.500	4	10.0	2009	Bud Black	75-87 90-72	.463	4	20.0	
1984	Dick Williams	92-70	.568	1	+12.0	2010	Bud Black Bud Black	90-72 71-91	.568	2 5	23.0	
1985	Dick Williams	83-79	.512	T-3	12.0	2011	Bud Black	71-91 76-86	.438 .469	4	18.0	
1986	Steve Boros	74-88	.457	4	22.0	2012	Bud Black	76-86	.469	T-3	16.0	
1987	Larry Bowa	65-97	.401	6	25.0	2013	Bud Black	77-85	.475	3	17.0	
1988	Larry Bowa	16-30	.348	-	-	2014	Bud Black	32-33	.473	3	17.0	
	Jack McKeon	67-48	.583	3	11.0	2015	Dave Roberts	0-1	.000	-	-	
1989	Jack McKeon	89-73	.549	2	3.0		Pat Murphy	42-54	.438	4	18.0	
1990	Jack McKeon	37-43	.463	_	_	2016	Andy Green	68-94	.420	5	23.0	
	Greg Riddoch	38-44	.463	T-4	16.0	2017	Andy Green	71-91	.438	4	33.0	
	C. Sg Maddoll	00 - <del>11</del>	00	1 -7	10.0	2018	Andy Green	66-96	.407	5	25.5	
1991	Greg Riddoch	84-78	.519	3	10.0	010	,, 0.0011	30 00	. 101	O	_0.0	



### DARREN BALSLEY

PITCHING COACH

BORN: October 27, 1964 in Newport Beach, CA OPENING DAY AGE: 54 RESIDENCE: Knoxville, TN NAMED TO STAFF: May 17, 2003

PLAYING POSITION: Right-Handed Pitcher

MLB COACHING CAREER: Pitching Coach, San Diego Padres (2003-present)

#### **COACHING CAREER**

- · In his 17th season and 16th full season as Padres pitching coach after joining staff on May 17, 2003.
- Is the longest tenured pitching coach in the National League and is tied with Chicago White Sox' Don Cooper among all MLB pitching coaches.
- Since the beginning of his first full season in 2004, the Padres have posted a 4.01 ERA, tied for the eighth-best
  mark in baseball in that span and tied for the seventh-best among National League teams.
- In 2017, the Padres staff ranked tied for first in the Majors in forcing opponents to ground into double plays (156), second in ground balls induced (1,998) and third in ground ball percentage (48.2).
- In 2015, the Padres staff recorded a franchise-record 1,393 strikeouts, the fourth-most in Major League Baseball
  that season...the rotation itself recorded a franchise-record 890 strikeouts with four starting pitchers reaching 160
  strikeouts, including James Shields (216), Tyson Ross (212), Ian Kennedy (174) and Andrew Cashner (165).
- In 2014, the Padres posted the fourth-best team ERA in the Majors and second-best in franchise history with a 3.27 ERA, behind only the 1971 club's 3.22 ERA...the 2014 squad's 1,284 strikeouts were also second-most in team history behind 2010's 1,295 strikeouts...the 2014 team's 3.56 runs allowed per game allowed was the lowest mark in team history.
- The Padres boasted the third-best team ERA in the Majors with a 3.42 mark in 2011.
- The 2010 club posted a 3.39 ERA, ranking second in the Majors and was the lowest ERA among Padres staffs since 1989...both the 2007 and 2010 clubs recorded a franchise-record 20 shutouts under his guidance.
- Guided the San Diego staff to a Major League-best 3.70 ERA in 2007 and a National League-best 3.87 ERA in 2006, marking the first two times in franchise history the team has led the league in ERA.
- Began the 2003 season as the pitching coach for Double-A Mobile before being promoted to Major League staff on May 17...spent all of 2002 and the beginning of 2003 at Mobile where he guided the BayBears pitching staff to a 3.37 ERA, second-best in the Southern League.
- Served as pitching coach at Single-A Lake Elsinore in 2001, his second season in the Padres organization...named
  a corecipient of the 2001 Jack Krol Award (along with Craig Colbert) for contributions in player development in the
  Padres organization.
- Joined the Padres in 2000 after 10 years in the Toronto Blue Jays system where he served as a minor league pitching instructor, minor league coach and Major League advance scout.
- Began his coaching career at Single-A St. Catharines in 1990 and 1991 before moving to Single-A Myrtle Beach in 1992 and Single-A Hagerstown in 1993...from 1994-1995, he served as the manager at Rookie-Level Medicine Hat before returning to Hagerstown in 1996...between stints at Single-A Dunedin (1997) and Double-A Knoxville (1999), he was the Blue Javs Maior League advance scout (1998).

### **PLAYING CAREER**

- · A third-round selection by the Oakland A's in the 1984 First-Year Player Draft.
- Pitched at Rookie-level Idaho Falls, Single-A Modesto and Rookie-level Pocatello in the A's chain.
- Registered career highs in starts (20), innings pitched (115.0) and strikeouts (70), while going 6-5 with a 4.38 ERA at Modesto in 1986.
- Moved on to the Blue Jays organization after being selected in the 1986 minor league draft...saved a career-high nine games at Dunedin in 1987.
- Final professional season came in 1989 when he went 3-3 for Double-A Knoxville.
- Teammate with Padres bullpen coach Willie Blair in 1987 on the Single-A Dunedin Blue Jays, as well as 1988 in Double-A Knoxville.

	DARREN BALSLEY'S CAREER PITCHING RECORD													
YEAR	CLUB	W-L	ERA	G	GS	CG	SHO	sv	IP	Н	R	ER	ВВ	so
1984	Idaho Falls	3-6	5.59	14	13	0	0	0	77.0	84	63	48	40	68
1985	Modesto	0-0	1.26	3	2	0	0	0	14.0	12	5	2	9	8
	Pocatello	1-3	5.27	8	8	1	0	0	41.0	59	38	24	20	41
1986	Modesto	6-5	4.38	23	20	1	0	0	115.0	123	76	56	59	70
1987	Dunedin	3-5	3.29	43	0	0	0	9	79.0	67	35	29	30	49
1988	Knoxville	4-3	2.35	36	1	0	0	3	77.0	55	31	20	25	62
1989	Knoxville	3-3	7.36	13	1	0	0	0	22.0	20	19	18	13	21
Minor	League Totals	20-25	4.17	140	45	1	0	12	425.0	420	267	197	196	319

### **COACHES**



### **ROD BARAJAS**

**BENCH COACH** 

BORN: September 5, 1975 in Ontario, CA

**OPENING DAY AGE:** 43

RESIDENCE: Irvine, CA

NAMED TO STAFF: October 31, 2018

**PLAYING POSITION: Catcher** 

MLB COACHING CAREER: San Diego Padres (2019)

### **COACHING CAREER**

- · Enters his sixth season in the Padres organization and his first as bench coach for the Major League club.
- Served as manager for Triple-A El Paso for the previous three seasons, leading the Chihuahuas to three consecutive Pacific Coast League division titles and a franchise-best 82-57 record in 2018.
- Barajas spent the 2015 season as hitting coach for Single-A Lake Elsinore before taking over as manager of Double-A San Antonio that June...began the 2014 campaign as manager of the organization's Rookie-Level affiliate in Peoria, Ariz., and finished the season with Lake Elsinore as hitting coach.

### **PLAYING CAREER**

- Played parts of 14 Major League seasons with the Arizona Diamondbacks (1999-2003), Texas Rangers (2004-06), Philadelphia Phillies (2007), Toronto Blue Jays (2008-09), New York Mets (2010), Los Angeles Dodgers (2010-11) and Pittsburgh Pirates (2012).
- Hit a combined .235 (812-for-3460) with 187 doubles, one triple, 136 HR, 480 RBI and 396 runs scored in 1,114 career Major League games.
- Originally signed by Arizona as a minor league free agent in 1996, he made his big league debut for the Diamondbacks in 1999 and was a member of the 2001 World Series Championship team.
- Played for Team Mexico in the 2009 World Baseball Classic and was honored as Toronto's nominee for the 2009 Heart and Hustle Award.

### **PERSONAL**

Full name is Rodrigo Richard Barajas...resides in Rancho Santa Fe, Calif. with his wife, Stacie, and their eight
children: Andrew, Bryce, Rod Jr., Jace, Aunalilia, Aubrielle, Starlette and Emiko...a native of Ontario, Calif...graduated
from Santa Fe High School (CA) and attended Cerritos Junior College in Nowalk, Calif.

	ROD BARAJAS' CAREER BATTING RECORD												
YEAR	CLUB	AVG.	G	AB	R	Н	2B	3B	HR	RBI	BB	so	SB
1996	Visalia (A)	.162	27	74	6	12	3	0	0	8	7	21	0
	Lethbridge (R)	.337	51	175	47	59	9	3	10	50	12	24	2
1997	High Desert (A)	.266	57	199	24	53	11	0	7	30	8	41	0
1998	High Desert (A)	.303	113	442	67	134	26	0	23	81	25	81	1
1999	ARIZONA	.250	5	16	3	4	1	0	1	3	1	1	0
	El Paso (AA)	.318	127	510	77	162	41	2	14	95	24	73	2
2000	ARIZONA	.231	5	13	1	3	0	0	1	3	0	4	0
	Tucson (AAA)	.226	110	416	43	94	25	0	13	75	14	65	4
2001	ARIZONA	.160	51	106	9	17	3	0	3	9	4	26	0
	Tucson (AAA)	.321	45	162	23	52	13	0	9	32	9	23	3
2002	ARIZONA	.234	70	154	12	36	10	0	3	23	10	25	1
	Tucson (AAA)	.438	5	16	2	7	1	0	1	1	1	2	0
2003	ARIZONA	.218	80	220	19	48	15	0	3	28	14	43	0
	Tucson (AAA)	.438	4	16	3	7	1	0	1	4	1	1	0
	Lancaster (A)	.417	3	12	2	5	0	0	0	3	1	2	0
2004	TEXAS	.249	108	358	50	89	26	1	15	58	13	63	0
2005	TEXAS	.254	120	410	53	104	24	0	21	60	26	70	0
2006	TEXAS	.256	97	344	49	88	20	0	11	41	17	51	0
2007	PHILADELPHIA	.230	48	122	16	28	8	0	4	10	21	24	0
	Reading (A)	.200	2	5	0	1	0	0	0	0	0	0	0
	Lakewood (A)	.375	6	16	0	6	2	0	0	2	3	6	0
2008	TORONTO	.249	104	349	44	87	23	0	11	49	17	61	0
2009	TORONTO	.226	125	429	43	97	19	0	19	71	20	76	1
2010	New York-NL	.225	74	249	30	56	11	0	12	34	8	39	0
	LOS ANGELES-NL	.297	25	64	9	19	3	0	5	13	5	15	0
	St. Lucie (A)	.235	4	17	1	4	0	0	0	2	0	2	0
	Mets (R)	.250	1	4	1	1	0	0	1	3	0	1	0
2011	LOS ANGELES-NL	.230	98	305	29	70	13	0	16	47	22	71	0
	Rancho Cucamonga		4	18	4	7	2	0	1	2	1	2	0
2012	PITTSBURGH	.206	104	321	29	66	11	0	11	31	29	69	0
	eague Totals	.235	1114	3460	396	812	187	1	136	480	207	638	2
Minor L	eague Totlas	.290	559	2082	300	604	134	5	80	388	106	344	12

# 句 COACHES



### **DOUG BOCHTLER**

**BULLPEN COACH** 

BORN: July 5, 1970 in West Palm Beach, FL

OPENING DAY AGE: 48 RESIDENCE: Maryville, TN

NAMED TO STAFF: December 2, 2015
PLAYING POSITION: Right-Handed Pitcher

MLB COACHING CAREER: Bullpen Coach, San Diego Padres (2016-present)

### **COACHING CAREER**

- Enters his fourth season with the Padres after making his Major League coaching debut in 2016, returning to San Diego where he made his Major League debut as a player in 1995.
- Spent the previous five seasons with the Arizona Diamondbacks organization, serving as pitching coach for Single-A
  Yakima from 2011-12, Single-A Missoula in 2013, Single-A South Bend in 2014 and Single-A Kane County in 2015.
- In 2018, the Padres bullpen had the most innings pitched (635.0), strikeouts (720), highest SO/9 IP (10.20) and highest SO/BB ratio (3.48) of any relief crew in San Diego history... their 2.93 BB/9 IP and 1.19 WHIP both led the NL and ranked third in the ML and their 3.51 ERA ranked sixth in the majors and third in the NL.
- In his first three seasons guiding the bullpen, the Padres rank tied for third in opponent grounded into double plays
  per nine innings pitched (0.87) and fourth in ground ball percentage (46.8).
- From July 2014 to March 2018, the Padres won 127 consecutive games at home when leading entering the ninth inning, which was the longest active streak in the majors over that span.

### **PLAYING CAREER**

- Originally signed by the Montreal Expos as a ninth-round selection in the 1989 First-Year Player Draft out of Indian River Community College (Fort Pierce, FL).
- Made his Major League debut for the Padres in 1995, going 4-4 with a 3.57 ERA (18 ER, 45.1 IP) and 45 strikeouts against 19 walks with one save in 34 relief appearances that season.
- Enjoyed his best Major League season with San Diego in 1996 for the National League West Champions, going 2-4 with a career-best 3.02 ERA (22 ER, 65.2 IP) and a career-high 68 strikeouts against 39 walks along with three saves over a career-high 63 relief appearances.
- Over six Major League seasons total with the Padres (1995-97), Detroit Tigers (1998), Los Angeles Dodgers (1999) and Kansas City Royals (2000) he went 9-18 with a 4.57 ERA (132 ER, 260.0 IP) and 215 strikeouts against 166 walks with six saves in 220 relief appearances.
- Pitched in one postseason game for the Padres in the 1996 National League Division Series against the St. Louis Cardinals, taking the loss in his lone appearance on October 3, 1996 at St. Louis after allowing one run in 0.1 innings pitched.

- · Full name is Douglas Eugene Bochtler...he and his wife, Darcy, have two sons, Colton and Cade.
- Is one of 19 players out of Indian River Community College to reach the Major Leagues and one of three to do so as a Padre, joining right-hander Ed Wojna in 1985 and Cory Spangenberg in 2014.

	DOUG BOCHTLER'S CAREER PITCHING RECORD													
YEAR	CLUB	W-L	ERA	G	GS	CG	SHO	sv	IP	Н	R	ER	ВВ	so
1989	Gulf Coast Expos	2-2	3.21	9	9	1	0	0	47.2	46	22	17	20	45
1990	Rockford	9-12	3.50	25	25	1	1	0	139.0	142	82	54	54	109
1991	West Palm Beach	12-9	2.92	26	24	7	2	0	160.1	148	63	52	55	109
1992	Harrisburg	6-5	2.32	13	13	2	1	0	77.2	50	25	20	36	89
1993	Central Valley	3-1	3.40	8	8	0	0	0	47.2	40	23	18	28	43
	Colorado Springs	1-4	6.93	12	11	0	0	0	50.2	71	41	39	26	38
	Las Vegas	0-5	5.22	7	7	1	0	0	39.2	52	26	23	11	30
1994	Las Vegas	3-7	5.20	22	20	2	1	0	100.1	116	67	58	48	86
1995	Las Vegas	2-3	4.25	18	2	0	0	1	36.0	31	18	17	26	32
	SAN DIEGO	4-4	3.57	34	0	0	0	1	45.1	38	18	18	19	45
1996	SAN DIEGO	2-4	3.02	63	0	0	0	3	65.2	45	25	22	39	68
1997	SAN DIEGO	3-6	4.77	54	0	0	0	2	60.1	51	35	32	50	46
1998	DETROIT	0-2	6.15	51	0	0	0	0	67.1	73	48	46	42	45
1999	Albuquerque	3-4	3.18	18	0	0	0	3	22.2	16	9	8	11	25
	Syracuse	4-0	2.63	14	0	0	0	0	27.1	18	9	8	10	28
	LOS ANGELES (NL)	0-0	5.54	12	0	0	0	0	13.0	11	8	8	6	7
2000	Omaha	2-1	4.02	27	0	0	0	2	40.1	37	19	18	28	28
	KANSAS CITY	0-2	6.48	6	0	0	0	0	8.1	13	6	6	10	4
2001	Wichita	0-0	2.90	15	2	0	0	4	31.0	26	10	10	9	38
	Edmonton	2-5	2.76	34	1	0	0	3	45.2	41	16	14	19	65
2002	Edmonton	7-4	3.68	34	9	1	0	0	88.0	71	41	36	44	79
2003	Albuquerque	5-3	5.37	23	5	0	0	1	53.2	61	33	32	18	40
Major I	League Totals	9-18	4.57	220	0	0	0	6	260.0	231	140	132	166	215
Minor League Totals		61-65	3.79	305	136	15	5	14	1007.2	966	504	424	443	884



### **DAMION EASLEY**

**INFIELD/ASSISTANT HITTING COACH** 

**OPENING DAY AGE: 49** 

**BORN:** November 11, 1969 **RESIDENCE:** Glendale. AZ

NAMED TO STAFF: October 31, 2018

**PLAYING POSITION: Infielder** 

MLB COACHING CAREER: San Diego Padres (2019-present)

### **COACHING CAREER**

- Enters his eighth season with the Padres organization and first as a coach at the Major League level...will work primarily with infielders and serve as assistant hitting coach.
- Joins the Major League coaching staff after spending the previous seven seasons with the Padres in Peoria, Ariz., holding the title of rehab hitting coach since 2015.

### **PLAYING CAREER**

- Played in 1,706 games over parts of 17 Major League seasons, compiling 287 doubles, 27 triples, 163 home runs, 684 RBI, 735 runs scored and 114 stolen bases between the California Angels (1992-96), Detroit Tigers (1996-2002), Tampa Bay Devil Rays (2003), Florida Marlins (2004-05), Arizona Diamondbacks (2006) and New York Mets (2007-08).
- All-Star and Silver Slugger Award winner in 1998 while with the Detroit Tigers.
- · Originally selected in the 30th round by the California Angels in the 1988 First-Year Player Draft.

- Full name is Jacinto Damion Easley...he and his wife, Dawn, have three sons, Rocky, Nathaniel and Jayce, and one
  daughter, Jazmin...Nathaniel is an outfielder in the Padres organization...Jayce was drafted by Texas this past June.
- Born in New York, NY...graduated from Lakewood (CA) High School in 1987...played baseball at Long Beach (CA)
   City College in 1987 and 1988...was named to the All-South Coast Community College Conference and All-Southern
   California first teams...in addition, he was his team's Most Valuable Player and a second-team All-State selection.

	DAMION EASLEY'S CAREER BATTING RECORD												
YEAR	CLUB	AVG.	G	AB	R	Н	2B	3B	HR	RBI	ВВ	so	SB
1989	Bend (A)	.298	36	131	34	39	5	1	4	21	25	21	9
1990	Quad Cities (A)	.274	103	365	59	100	19	3	10	56	41	60	25
1991	Midland (AA)	.254	127	452	73	115	24	5	6	57	58	67	23
1992	CALIFORNIA	.258	47	151	14	39	5	0	1	12	8	26	9
	Edmonton (AAA)	.289	108	429	61	124	18	3	3	44	31	44	26
1993	CALIFORNIA	.313	73	230	33	72	13	2	2	22	28	35	6
1994	CALIFORNIA	.215	88	316	41	68	16	1	6	30	29	48	4
1995	CALIFORNIA	.216	114	357	35	77	14	2	4	35	32	47	5
1996	CALIFORNIA	.156	28	45	4	7	1	0	2	7	6	12	0
	DETROIT	.343	21	67	10	23	1	0	2	10	4	13	3
	Vancouver (AAA)	.313	12	48	13	15	2	1	2	8	9	6	4
	Midland (AA)	.429	4	14	1	6	2	0	0	2	0	0	1
1997	DETROIT	.264	151	527	97	139	37	3	22	72	68	102	28
1998	DETROIT	.271	153	594	84	161	38	2	27	100	39	112	15
1999	DETROIT	.266	151	549	83	146	30	1	20	65	51	124	11
2000	DETROIT	.259	126	464	76	120	27	2	14	58	55	79	13
	Toledo (AAA)	.231	4	13	3	3	1	0	1	4	4	2	0
2001	DETROIT	.250	154	585	77	146	27	7	11	65	52	90	10
2002	DETROIT	.224	85	304	29	68	14	1	8	30	27	43	1
	Toledo (AAA)	.115	8	26	5	3	1	0	0	0	5	0	0
2003	TAMPA BAY	.187	36	107	8	20	3	1	1	7	2	18	0
2004	FLORIDA	.238	98	223	26	53	20	1	9	43	24	36	4
2005	FLORIDA	.240	102	267	37	64	19	1	9	30	26	47	4
2006	ARIZONA	.233	90	189	24	44	6	1	9	28	21	30	1
2007	NEW YORK-NL	.280	76	193	24	54	6	0	10	26	19	35	0
2008	NEW YORK-NL	.269	113	316	33	85	10	2	6	44	19	38	0
Major L	eague Totals	.253	1706	5484	735	1386	287	27	163	684	510	935	114
Minor League Totals		.274	402	1478	249	405	72	13	26	192	173	200	88



### **GLENN HOFFMAN**

THIRD BASE COACH

20

BORN: July 7, 1958 in Orange, CA
RESIDENCE: Anaheim Hills, CA
NAMED TO STAFF: November 3, 2005
PLAYING POSITION: Infielder
MLB COACHING CAREER: Manager, Los Angeles Dodgers (1998); Bullpen Coach, Dodgers (1999); Third Base Coach, Dodgers (1999-2005); Third Base Coach, San Diego Padres (2006-present)

### **COACHING CAREER**


- Is in his 44th year in professional baseball, 21st as a Major League coach and 14th as the Padres third base coach.
- Served in the same capacity with the Los Angeles Dodgers during the 1999-2005 seasons.
- Began the 1999 season as the Dodgers bullpen coach before he was reassigned to third base coach on May 26.
- Guided the Dodgers to a 47-41 record and third place finish in 1998 after taking over as manager on June 21.
- Compiled a 246-302 (.449) mark in five seasons as a manager in the Dodgers minor league system (1991-93, '97-98)...served as the Dodgers minor league field coordinator from 1994-96.

### **PLAYING CAREER**

- Infielder played parts of nine seasons in the Major Leagues as an infielder with the Boston Red Sox (1980-87), Dodgers (1987) and California Angels (1989)...batted .242 with 106 doubles, 23 home runs, 210 RBI and 247 runs in 766 games.
- Member of Boston's American League Championship team in 1986, opening the season as the starting shortstop before spraining his right ankle in the second game of the season on April 9 at Detroit.
- Named to the Topps and Baseball America All-Rookie teams in 1980.
- · Was Boston's second-round selection in the June 1976 First-Year Player Draft.

- Full name is Glenn Edward Hoffman...he and his wife, Cheryl, have five children: Sarah, Stacy, Sabrina and twins, Drake and Dylan.
- Earned All-League and All-County honors at Savanna High School in Anaheim, Calif. where he set school records
  for hits and doubles...won three letters in basketball as a guard and was an All-League selection as a senior when
  he set a school career scoring record.
- · His younger brother is former Padres Hall of Fame closer Trevor Hoffman.
- His mother was the recipient of the George and Barbara Bush Little League Parents of the Year Award on August 26, 2002 at Williamsport, PA...Mikki Hoffman accepted the award on behalf of herself and her late husband, Eddie, at the annual CAN Little League Baseball Awards breakfast...the Hoffmans were deeply involved at various levels of volunteerism at Northwest Anaheim Little League while their sons were involved.
- His father, Ed, was a United States Marine as well as a former usher at Anaheim Stadium who sang professionally
  and often performed the National Anthem before Angels games...Glenn had it written into his first professional contract with the Red Sox that his father would have the opportunity to perform the National Anthem before a game at
  Fenway Park, which he did before Glenn's first career Opening Day in 1981...that performance was later presented
  on the video screen to conclude the retirement ceremony of Trevor Hoffman at Petco Park in 2012.

	GLENN HOFFMAN'S CAREER BATTING RECORD												
YEAR	CLUB	AVG.	G	AB	R	Н	2B	3B	HR	RBI	BB	so	SB
1976	Elmira	.272	60	191	29	52	7	2	3	34	23	9	2
1977	Winter Haven	.289	126	425	51	123	17	2	3	61	51	23	1
	Pawtucket	.444	4	9	2	4	1	0	0	2	1	1	0
1978	Pawtucket	.282	131	411	27	116	17	1	2	48	23	51	4
1979	Pawtucket	.285	139	520	70	148	13	3	11	54	29	66	1
1980	BOSTON	.285	114	312	37	89	15	4	4	42	19	41	2
1981	BOSTON	.231	78	242	28	56	10	0	1	20	12	25	0
1982	BOSTON	.209	150	469	53	98	23	2	7	49	30	69	0
1983	BOSTON	.260	143	473	56	123	24	1	4	41	30	76	1
1984	BOSTON	.189	64	74	8	14	4	0	0	4	5	10	0
1985	BOSTON	.276	96	279	40	77	17	2	6	34	25	40	2
1986	BOSTON	.217	12	23	1	5	2	0	0	1	2	3	0
	New Britain	.250	4	8	1	2	0	0	0	1	0	1	0
1987	BOSTON	.200	21	55	5	11	3	0	0	6	3	9	0
	Pawtucket	.231	46	160	18	37	7	0	2	22	14	19	2
	LOS ANGELES	.220	40	132	10	29	5	0	0	10	7	23	0
1988	Pawtucket	.240	109	366	38	88	14	0	3	33	36	48	2
1989	CALIFORNIA	.212	48	104	9	22	3	0	1	3	3	13	0
1990	Albuquerque	.302	24	63	7	19	3	1	0	10	2	9	1
Major L	eague Totals	.242	766	2163	247	524	106	9	23	210	136	309	5
Minor League Totals		.274	643	2153	243	589	79	9	24	265	179	227	13



### SKIP SCHUMAKER

FIRST BASE COACH

OPENING DAY AGE: 39

**BORN:** February 3, 1980 in Torrance, CA **RESIDENCE:** Ladera Ranch, CA

NAMED TO STAFF: November 13, 2017

PLAYING POSITION: Outfielder and Second Baseman

MLB COACHING CAREER: San Diego Padres (2018-present)

### **COACHING CAREER**

• Enters his fourth year with the Padres organization and second on the Major League coaching staff as first base coach after serving as an assistant to baseball operations and player development from 2016-17.

### **PLAYING CAREER**

- Played professionally for a total of 15 years, including 11 seasons in the Major Leagues with the Cardinals (2005-12), Dodgers (2013) and Reds (2014-15)...hit a combined .278 (905-for-3252) with 169 doubles, 13 triples, 28 home runs, 284 RBI and 416 runs scored in 1,149 big league games.
- · Selected by St. Louis in the fifth round of the 2001 MLB Draft
- A two-time World Series Champion in 2006 and 2011 with the Cardinals, Schumaker was an integral part of their 2011 title, appearing in six World Series games against Texas, including starts in center field in Game Five, Six and Seven...finished the postseason with a .381 (8-for-21) average with four RBI and two runs scored in 11 games.
- In both 2014 and 2015, was the Cincinnati' Reds nominee for the MLBPA's Marvin Miller Man of the Year award.

#### **PERSONAL**

Full name is Jared Michael "Skip" Schumaker...he and his wife, Lindsey, have a son, Brady, and a daughter,
Presley...resides in Ladera Ranch, Calif... attended the University of California, Santa Barbara and had 100 total
hits for a batting average of an even .400 in 2001...played for the Team USA Squad that went 8-1 and qualified
for the 2008 Olympic Games by beating Cuba in the qualifying tournament where he hit .405 with a home run and
eight RBI in nine games.

	SKIP SCHUMAKER'S CAREER BATTING RECORD												
YEAR	CLUB	AVG.	G	AB	R	Н	2B	3B	HR	RBI	ВВ	so	SB
2001	New Jersey	.253	49	162	22	41	10	1	0	14	29	33	11
2002	Potomac	.287	136	551	71	158	22	4	2	44	45	84	26
2003	Tennessee	.251	91	342	43	86	20	3	2	22	37	54	6
2004	Tennessee	.316	138	516	78	163	29	6	4	43	60	61	19
2005	Memphis	.287	115	443	66	127	24	3	7	34	29	54	14
	St. Louis	.250	27	24	9	6	1	0	0	1	2	2	1
2006	Memphis	.306	95	369	47	113	13	3	3	27	23	48	11
	St. Louis	.185	28	54	3	10	1	0	1	2	5	6	2
2007	Memphis	.306	59	232	34	71	16	0	7	31	27	37	2
	St. Louis	.333	88	177	19	59	12	2	2	19	8	20	1
2008	St. Louis	.302	153	540	87	163	22	5	8	46	47	60	8
2009	St. Louis	.303	153	532	85	161	34	1	4	35	52	69	2
2010	St. Louis	.265	137	476	66	126	18	1	5	42	43	64	5
2011	St. Louis	.283	117	367	34	104	19	0	2	38	27	50	0
2012	Memphis	.286	7	21	5	6	2	0	0	0	4	3	1
	St. Louis	.276	107	272	37	75	14	4	1	28	27	50	1
2013	Los Angeles (NL)	.263	125	319	31	84	16	0	2	30	28	54	2
2014	Louisville	.417	4	12	1	5	4	0	0	3	1	3	0
	Cincinnati	.235	83	247	22	58	12	0	2	22	18	50	2
2015	Cincinnati	.242	131	244	23	59	20	0	1	21	23	51	2
	eague Totals	.278 .291	1149	3252	416	905	169	13	28	284	280	476	26
Minor L	Minor League Totals		694	2648	367	770	140	20	25	218	255	377	90



### JOHNNY WASHINGTON

**OPENING DAY AGE: 34** 

BORN: May 6, 1984 in Long Beach, CA RESIDENCE: Long Beach, CA NAMED TO STAFF: January 16, 2017

PLAYING POSITION: Infielder

HITTING COACH

MLB COACHING CAREER: First Base Coach, San Diego Padres (2017), Assistant Hitting Coach, San Diego Padres (2018), Hitting Coach, San Diego Padres (2019-present)

### **COACHING CAREER**

- Johnny Washington enters his third season with the Padres organization and first as hitting coach...served as assistant hitting coach for the Padres in 2018 and first base coach in 2017.
- Served as hitting coach for Double-A San Antonio in 2016.
- Prior to joining San Diego, he spent the previous eight seasons in the Los Angeles Dodgers organization, with the last seven in a coaching capacity.
- After serving three seasons (2009-11) as hitting coach with Ogden, Washington served as a coach at Camelback Ranch in 2012 and as hitting coach for Single-A Rancho Cucamonga in 2013...in 2014 he served as hitting coach for Single-A Great Lakes... served the 2015 season as hitting coach for Triple-A Oklahoma City.

### **PLAYING CAREER**

- Originally signed by the Texas Rangers as a 27th-round selection in the 2003 First-Year Player Draft out of Mount San Jacinto (CA) Junior College.
- Enjoyed a seven-year professional career as an infielder in the Texas Rangers (2003-06) and Dodgers (2008-09) organizations, in addition to three seasons of independent league baseball...retired as a player early in the 2009 season and immediately joined the coaching ranks as hitting coach for Rookie-Level Ogden.

#### **PERSONAL**

Originally from Compton, Calif., he and his wife, Patrice, have three children, Jaya and twins Jayce and Jaymie.

	JOHNNY WASHINGTON'S CAREER BATTING RECORD												
YEAR	CLUB	AVG.	G	AB	R	Н	2B	3B	HR	RBI	ВВ	so	SB
2003	Rangers (R)	.222	21	63	11	14	2	0	1	8	9	15	4
2004	Rangers (R)	.219	12	32	7	7	1	0	0	3	8	13	2
	Bakersfield	.083	4	12	1	1	0	0	0	3	1	5	0
	Spokane	.100	10	20	2	2	1	0	0	0	2	8	0
	Clinton	.194	31	98	7	19	3	0	1	5	13	37	3
2006	Spokane	.167	6	18	2	3	1	0	0	2	0	7	1
	Bakersfield	.139	16	36	3	5	2	0	0	0	2	11	0
2007	South Georgia	.246	89	260	55	64	9	2	3	43	66	72	18
2008	Florence	.186	20	59	12	11	1	0	1	7	17	14	1
2009	Inland Empire	.286	2	7	1	2	0	0	0	0	0	0	0
	Joliet	.286	6	14	3	4	2	0	0	0	2	4	0
	River City	.118	5	17	1	2	1	0	0	3	1	5	1
Minor L	Minor League Totals		102	286	34	53	10	0	2	21	35	96	10
Independent Totals		.231	120	350	71	81	13	4	4	53	86	95	20



### **MARK ROGOW**

**HEAD ATHLETIC TRAINER** 

- Mark Rogow, 49, enters his fourth season with the Padres as their Head Athletic Trainer.
- Mark joined the Padres after five years with the United States Department of Defense, serving as Sports Medicine Program Manager for Naval Special Warfare (Navy SEALs) at NSW Group 1 - NAB Coronado.
- Prior to working for the D.O.D., Mark spent 20 years working in professional baseball, most recently as the Minor League Medical Coordinator for the New York Mets for five seasons (2006-10).
- · Prior to the Mets, he worked for the Pittsburgh Pirates organization from 1991-2005. He was the Pirates' Major League Assistant Athletic Trainer and Assistant Strength and Conditioning Coordinator for five seasons (2001-05) and in 2002 he and the Pirates' Major League Athletic Training Staff were voted by their peers as Major League Athletic Training Staff of the Year...prior to being with the major league club he served as their Minor League Athletic Training/Rehab/Strength and Conditioning Coordinator for four seasons (1997-2000).
- · He also served as their athletic trainer for the Carolina Mudcats (1996), Bradenton Pirates (1991-95) and in the offseason worked as an athletic trainer for the Chandler Diamondbacks (1994) in the Arizona Fall League and with the Honolulu Sharks (1996) of the Hawaiian Winter League.
- · Mark graduated with honors from the University of Florida with a Bachelor of Science in Exercise and Sport Sciences in 1991 and earned his certification in massage therapy from the Florida School of Massage in 1991.
- He is a Certified Athletic Trainer (ATC) with the National Athletic Trainers' Association as well as a Certified Strength and Conditioning Specialist (CSCS) with the National Strength and Conditioning Association.
- · Mark resides in Carlsbad, Calif with his wife, Cheryl, and their three children, Spencer, Preston and Hayden.

# SUPPORT STAFF

### **BASEBALL SUPPORT STAFF**



# JOHN PHILBIN

#### **HEAD STRENGTH AND CONDITIONING COACH**

John Philbin, 62, enters his first season with the Padres after spending the last two seasons as strength, conditioning and rehabilitation coordinator in player development for the Yankees. Prior to joining NYY, he spent the previous seven seasons as head Major League strength and

conditioning coach for the Washington Nationals.
•From 2003-2009, he owned and operated Philbin's Athletic Performance Centers in Maryland and Northern Virginia, training thousands of youth, college, Olympic and professional athletes.

•Philbin spent 2000-2003 in Big Bear Lake, CA, training World Championship boxers (was affiliated with 12 WBA Championships titles on HBO-PPV, and he spent the previous eight years

as the director of speed and agility with the Washington Redskins (1992-2000).

- He served as the Olympic head coach and director of sports science and conditioning for the U.S. Bobsled Team (1988-1992), and he was as director of strength & conditioning at the United Olympic Training Center from 1982-1984. Philbin is the founder and president of the National Strength Professionals Association (1985-present), and he has
- lectured on speed and conditioning in 18 countries.
- An accomplished author, Philbin has written a multitude of articles and books, and he sits on numerous professional strength & conditioning advisory boards.
- Before becoming a member of the 1984 U.S. National bobsled team, he was an All-American decathlete and football player at Frostburg State University (MD), where he was inducted into their Hall of Fame. Philbin earned his Master's Degree in Physical Education and served as strength coach at the University of Maryland,
- where he continues to teach in the Kinesiology Department. Philbin and his wife, Kazzy, reside in Damascus, Maryland, and they have a daughter, Bailey, and a son, JC.



# MICHAEL SALAZAR

### ASSISTANT ATHLETIC TRAINER

- ·Michael Salazar, 43, enters his first season as an Assistant Athletic Trainer for the Padres after spending the last seven seasons as an Assistant Athletic Trainer and Athletic Training Coordinator for the Cleveland Indians.
- ·Salazar spent 11 seasons as a minor league athletic trainer for the Cleveland Indians at all levels from 2000-2011.
- Prior to working with the Tribe, Michael spent one season in the Atlanta Braves organization as a minor league athletic trainer.
- Michael was also appointed to the position of Head Athletic Trainer for the Dominican Team during the first two World Baseball Classics.
- He spent two offseasons (2004 & 2011) working for the Aguilas, a winter ball team in the Dominican Republic. In 2016 he shared the honor of being named to the "Major League Athletic Training Staff of the Year" along with
- Lonnie Soloff, James Quinlan, and Jeff Desjardins. Michael obtained his undergraduate degree at Manchester University, in North Manchester, IN and completed his graduate work at the University of Alabama at Birmingham.
- Most recently, Michael completed his Doctor of Athletic Training degree (DAT) from A. T. Still University in December 2018. A native of Chicago, Salazar currently resides in Columbus, OH.



## KEVIN PILLIFANT ASSISTANT ATHLETIC TRAINER

- · Kevin Pillifant, 41, enters his first season with the Padres as the second Assistant Athletic Trainer. Kevin joins the Padres after spending five years with The Steadman Clinic in Vail, CO, serving as an Áthletic Trainer.
- While working with Dr. Steadman in Vail, Kevin was responsible for providing post-surgical rehabilitation...in addition to the clinic, he has worked with the United States National Ski and Snowboard Teams as well as the United States Paralympic Ski Team in the capacity of the teams' Head Athletic Trainer...he had the honor to be a part of the medical staff for the 2010 Winter Paralympic Games in Vancouver.
- Kevin spent 14 years working in professional baseball with the Chicago White Sox in the minor leagues...while with the White Sox, he worked in various capacities mainly working at the lower levels and assisting with rehabilitation responsibilities...he was voted by his peers as Athletic Trainer of the Year for the Pioneer League in 2008. In the offseason, Kevin is contracted by the NFL as a concussion spotter (since 2016) as well as continues to be a part of the medical staff for the ESPN X Games in Aspen (since 2008).
- Kevin graduated with honors from Bluefield College with a Bachelor of Science in Sports Medicine/Athletic Training and earned his Master's in Kinesiology from San Jose State University.

  He is a Certified Athletic Trainer (ATC) with the National Athletic Trainers' Association (since 1999).
- Kevin resides in Eagle, CO with his wife, Jocelyn, and their daughter, Aveline.



# SCOTT HACKER

#### MAJOR LEAGUE PHYSICAL THERAPIST

- •Scott Hacker enters his third season as the Padres Major League Physical Therapist, joining the team in February 2017.
- Hacker served as a contracted physical therapist for the Padres organization during the 2015-2016 baseball seasons.
- Scott earned a Bachelor of Science degree in Human Biology from University California San Diego in 2010 and completed his Doctor of Physical Therapy Degree at University of St. Augustine in San Diego in 2013.
- Scott, his wife, Karras, their son, Hudson and daughter, Maeson reside in San Diego, Calif.

# **SUPPORT STAFF**

## **BASEBALL SUPPORT STAFF**



T.J. LASITA
DIRECTOR,
TEAM AND STAFF SERVICES



SCOTT CLINE
ASSISTANT STRENGTH &
CONDITIONING COACH



ATSUSHI NAKASONE MASSAGE THERAPIST



KEITH WERMAN MAJOR LEAGUE DEVELOPMENT COORDINATOR



GRIFFIN BENEDICT BULLPEN CATCHER



PETER SUMMERVILLE BULLPEN CATCHER



JOE MCALPIN
BULLPEN CATCHER



SPENCER DALLIN
MANAGER, EQUIPMENT &
CLUBHOUSE



TONY PETRICCA
ASSISTANT EQUIPMENT
MANAGER/UMPIRE ROOM
ATTENDANT



JASON COOK
COORDINATOR, MAJOR
LEAGUE NUTRITION
SERVICES



JAMES BIGLER
CLUBHOUSE ATTENDANT



JOSH VERNETTI CLUBHOUSE ATTENDANT

### **UC SAN DIEGO HEALTH**



# CATHERINE M. ROBERTSON, MD

#### **BOARD-CERTIFIED ORTHOPEDIC SURGEON**

- . Dr. Robertson is the Padres head team physician.
- Is a board-certified orthopedic surgeon who specializes in treating injuries of the shoulder, knee and hip using
  minimally invasive techniques for restoring joint function and to treat complex ligament, tendon, cartilage and
  meniscus injuries.
- Completed her residency training at UC San Diego School of Medicine and her fellowship training in sports medicine and shoulder surgery at the Hospital for Special Surgery in New York City.
- Dr. Robertson is Chief of Sports Medicine at UC San Diego Health. She was associate team physician for the San Diego Chargers from 2013-2017. She is also team physician for the San Diego Sea Lions women's professional soccer team and UC San Diego Tritons, as well as the lead physician for the partnership between UC San Diego Health and the US Olympic Committee.



# KENNETH S. TAYLOR, MD

## BOARD CERTIFIED IN FAMILY & SPORTS MEDICINE

- Dr. Taylor is a Padres team physician, serving as the lead primary care physician for the club.
- Is a board-certified family medicine doctor who specializes in sports medicine. His expertise includes diagnosing, treating and preventing athletic injuries. Dr. Taylor has a special interest in using musculoskeletal ultrasound to perform diagnostic and therapeutic treatments.
- Dr. Taylor completed a fellowship and residency at UC San Diego School of Medicine, where he also earned his medical degree.
- He is a co-team physician for the San Diego Sockers and the head team physician for UC San Diego intercollegiate and club athletics. Dr. Taylor also serves as the medical director for the International Surfing Association.



# MATTHEW MEUNIER, MD

### **BOARD-CERTIFIED ORTHOPEDIC SURGEON**

- Dr. Meunier is a Padres associate team physician.
- Is a board-certified orthopedic surgeon specializing in hand, upper extremity and microvascular surgery. He holds a Certificate of Added Qualification in Hand Surgery and specializes in managing unique injuries and disorders of the hand, elbow and shoulder.
- Dr. Meunier completed his orthopedic surgery residency at the Hospital for Special Surgery in New York City, and his fellowship training in hand surgery at Washington University in St. Louis.
- Has served as a consultant physician for the San Diego Chargers.



# DANIEL SLATER, MD

#### **BOARD CERTIFIED IN FAMILY MEDICINE**

- Dr. Slater is a Padres associate team physician.
- Is board certified in both family medicine and integrative medicine, and is a fellow of the American Academy of Family Physicians (FAAFP).
- Dr. Slater completed a fellowship in integrative medicine at the University of Arizona and a residency in family medicine at UCLA Medical Center, Santa Monica. He earned his medical degree from UC San Diego.
- A professor in the Department of Family Medicine and Public Health, Dr. Slater trains medical students and residents at UC San Diego School of Medicine.



# **BRYAN LEEK, MD**

### **BOARD CERTIFIED IN SPORTS MEDICINE**

- Dr. Leek is a Padres associate team physician.
- He is a board-certified orthopedic surgeon specializing in sports medicine and upper extremity surgery. He has advanced training in both sports medicine and surgical management of injuries to the shoulder, elbow, hand, wrist.
- Dr. Leek completed his Orthopedic Surgery residency at UC San Diego School of Medicine and his fellowship training in Sports Medicine at the San Diego Sports Medicine and Arthroscopy Fellowship. His upper extremity fellowship was completed at the CV Starr Hand Center, Roosevelt Hospital in New York City.



# **AMY LEU, DO**

### **BOARD CERTIFIED IN FAMILY & SPORTS MEDICINE**

- Dr. Leu is a Padres associate team physician.
- She is board certified in family medicine with specialty training in sports medicine. Her expertise includes the diagnosis and treatment of athletic injuries as well as general primary care.
- Dr. Leu completed her fellowship training at UC San Diego and her residency at UC Irvine. She completed her medical degree at Touro University.
- She also serves as a team physician for UC San Diego Intercollegiate and Club Sports Athletics, and is a team
  physician for the US Figure Skating Association.

# **動 NOTES**

# 2019 SAN DIEGO PADRES





# AUSTIN ALLEN

@DoubleAA41

HEIGHT/WEIGHT: 6-2/219 SERVICE TIME: 0.000

**OUICK HITS** 

Rated as the No. 16 prospect by Baseball

· Organization SD All-Star by MiLB.com

· Baseball America Double-A All-Star

 Earned MiLB.com Midwest League Player of the Month for April 2016, California

League Player of the Month for July 2017

and Texas League Player of the Month

America entering the 2019 season.

(2017, 2018)

for April 2018.

(2018).

BORN: January 16, 1994 in St. Louis, MO

RESIDENCE: Orlando, FL

**OPENING DAY AGE: 25** 

BATS/THROWS: L/R

ACQUIRED: Signed as a fourth-round selection in the 2015 First-Year Player Draft

### CAREER

2018: Spent the entire campaign with San Antonio (AA) and recorded exactly 31 doubles, 22 HR and 131 total hits for the second consecutive season, slashing .290/.351/.506.

- Earned Texas League Mid-Season and Post-Season All-Star honors, leading the TL in SLG and ranking tied for third in doubles, fifth in HR and eighth in AVG.
- Also named a MiLB.com Organization All-Star for SD for the consecutive season while being tabbed a Double-A All-Star by Baseball America
- Named MiLB.com TL Player of the Month for April, slashing .364/.423/.773 with 12 2B, eight HR and 15 RBI in 23 games.
- Earned TL Player of the Week honors for the week of 4/22, hitting .500/.577/.909 with five multi-hit efforts in six games.
- Started all eight postseason games for the Missions (seven at C, one as DH) and hit .143 (4-for-28) with one HR and three RBI.
- Played for the Arizona Fall League champion Peoria Javelinas
   following the account and bit 263 (45 for 57) with three doubles, two UP, 13.
- following the season and hit .263 (15-for-57) with three doubles, two HR, 13 RBI and 10 runs scored across 15 games.
- Rated as the No. 16 prospect in the Padres system by Baseball America entering the 2019 season.

# 2017: Finished among the leaders in several offensive categories in the California League and earned several accolades while with Lake Elsinore (A).

- Among CAL hitters, ranked third in SLG (.497), fourth in HR (22) and OPS (.849), sixth in total bases (230), tied for sixth in doubles (31) and seventh in RBI (81).
- Named an MiLB.com Organization All-Star for SD.
- Earned MiLB.com CAL Player of the Month honors in July, including Player of the Week honors in back-to-back weeks for the weeks of 7/16 and 7/23...his three four-hit games and 32 RBI during the month were the second-most in professional baseball...also slashed .374/.398/.691 with 10 HR and 27 runs scored during the month

# 2016: Split the season between Fort Wayne (A) and San Antonio (AA), posting a combined .319 average (134-for-420) with 30 extra-base hits, 62 RBI and 53 runs...earned Midwest League Mid and Post-Season All-Star honors.

• Earned Midwest League Player of the Month for April, including Player of the Week honors for the week ending in 4/17...posted a .460/.539/.603 mark over 18 games in April with seven XBH, 14 RBI, 15 runs and 10 BB.

2015: Made his professional debut with Tri-City (A) and started all 51 games he worked in...hit .280 (23-for-82) in 22 games after the All-Star break.

#### **PERSONAL**

Austin Michael Allen...is the son of Mike and Kim...has two brothers, Tyler and Trevor, and one sister, Ashley...earned Perfect Game Underclass Honorable Mention (2011) and Perfect Game Central Region Honorable Mention (2012)... enjoys fishing and has a labradoodle dog named Griffey...his favorite food is his mom's spaghetti and also frequents Chipotle...his favorite movie is *Wolf of Wall Street*...all-time favorite baseball players are Chipper Jones and Manny Ramirez...roots for the Los Angeles Lakers.

				AUS	TIN	ALL	EN'	S CA	REE	R B	ATTI	NG F	REC	ORD						
YR	CLUB	AVG	G	AB	R	Н	2B	3B	HR	RBI	SH	SF	HP	BB	so	SB	CS	OBP	SLG	E
2015	Tri-City (A)	.240	53	196	23	47	10	1	2	34	0	3	2	21	38	1	2	.315	.332	-5
2016	Fort Wayne (A)	.320	109	409	52	131	22	0	7	61	0	10	5	29	69	0	0	.364	.425	0
	San Antonio (AA	().273	3	11	1	3	0	0	1	1	0	0	0	0	0	0	0	.273	.545	7
2017	Lake Elsinore (A	().283	121	463	71	131	31	1	22	81	0	2	7	44	109	0	1	.353	.497	9
2018	San Antonio (AA	1).290	119	451	59	131	31	0	22	56	0	3	7	37	97	0	3	.351	.506	8_
Minor	League Totals	.290	405	1530	206	443	94	2	54	233	0	18	21	131	313	1	6	.350	.459	29
*Led le	ague +Tied for leag	ue lead	@Reh	ab assig	nment															

### CAREER TRANSACTIONS

2015......Signed by the Padres as a fourth-round selection in the First-Year Player Draft.

@Logan\_Allen



# **LOGAN ALLEN**

**LEFT-HANDED PITCHER** 

BATS/THROWS: R/L

HEIGHT/WEIGHT: 6-2/221 SERVICE TIME: 0.000

BORN: May 23, 1997 in West Palm Beach, FL

RESIDENCE: Bradenton, FL

**OPENING DAY AGE: 21** 

**ACQUIRED:** Acquired from BOS along with INF Carlos Asuaje, INF Javier Guerra, and OF Manuel Margot in exchange for RHP Craig Kimbrel.

#### **NON-ROSTER INVITEE**

#### **CAREER**

2018: Split the year with El Paso (AAA) and San Antonio (AA) and earned MiLB.com Organization All-Star and Texas League Pitcher of the Year honors.

- His 151 strikeouts led the Padres system (majors and minor leagues).
- His 10 wins with SA (10-4) are the most he's had with a single team in a season...his 14 wins between SA and ELP set a career high.
- Combined with reliever Jason Jester for the club's 13th no-hitter in franchise history as SA blanked Tulsa 6-0 on 5/31.
- Earned TL Mid-Season All-Star honors after going 8-3 with a 2.78 ERA with SA.
- At the time of his promotion to ELP on 8/10, led the TL in wins (10), ERA (2.75), SO (125), WHIP (1.05) and opponent average (.205).
  Following his promotion to ELP, went 4-0 with a 1.63 ERA (5 ER,
- 27.2 IP), 26 SO and .206 opponent average.
- His 2.54 ERA was his lowest in a single year since he posted a 1.11 ERA in his first professional season (2015).
- Became the 11th SA hurler to win the TL Pitcher of the Year accolade and the first since Josh Geer in 2007...notable pitchers from SA to earn the honor include Bob Turley (1951), Dennis Eckersley (1974), Sid Fernandez (1983), Eric Gagne (1999) and Travis Blackley (2003).

## **QUICK HITS**

- Entered 2019 rated as the No. 74 overall prospect by MLB Pipeline, No. 80 by ESPN.com and No. 92 by Baseball America.
- Among prospect rankings in the Padres farm system, he was tabbed No. 8 by Baseball America and ESPN.com and No. 9 by MLB Pipleine.
- In 2018, became the first pitcher from SA to win Texas League Pitcher of the Year honors since Josh Geer (2007).
- Combined with Jason Jester to throw SA's 13th no-hitter in club history on 5/31/18 in their 6-0 win over Tulsa.
- Mid-Season All-Star (2017 for FW, 2018 for SA).
- Worked a career-high 7.2 IP on 7/18 vs. Midland...tossed 7.0+ innings on six separate occasions in 2018.
- Fanned a career-high 12 batters on 5/20 at Midland...his 151 SO split between ELP and SA set a career high in a season.
- Awarded TL postseason All-Star honors for the first time in his career.
- Made his second-career postseason performance (first with GCL Rex Sox in 2015) in the semi-final round vs.
   Fresno with ELP...saddled with the loss after working 4.1 innings of three-run ball, allowing 10 hits with four SO.
- Hit .333 with ELP (2-for-6) and .273 (3-for-11) between ELP and SA...collected his first-career hit on 5/31 at Tulsa.
- Entered 2019 rated as the No. 74 prospect by MLB Pipeline, No. 80 by ESPN.com and No. 92 by Baseball America.
- Among prospect rankings in the Padres farm system, he was tabbed No. 8 by Baseball America and ESPN.com and No. 9 by MLB Pipeline.

2017: Earned Midwest League Mid-Season All-Star honors after posting a 4-4 record and a 2.02 ERA (14 ER, 62.1 IP) with Fort Wayne (A)...split the season with FW and Lake Elsinore (A), combining for a 7-9 recond and a 2.95 ERA.

- · His 10.2 SO/9 IP between FW and LE set a career high in a single year...struck out 142 in 524 batters faced.
- With FW, owned a 2.11 ERA (16 ER, 68.1 IP) and held opponents to a .201 clip.
- While with LE, posted a 2-1 record in six appearances (five starts) at home with a 0.82 ERA...went 0-4 with an 8.37 ERA in five appearances (all starts) on the road.

2016: Split the season between AZL Padres (R), Tri-City (A) and Fort Wayne (A), owning a 3-5 record with a 3.47 ERA (24 ER, 62.1 IP).

- · Allowed just two home runs and threw just three wild pitches in 263 batters faced.
- · Walked 24 batters, his fewest in a year besides walking one batter in his eight appearances in 2015.

2015: Made eight appearances in his first professional campaign between GCL Red Sox (R) and Lowell (A), posting a 1.11 ERA (3 ER, 24.1 IP) and 0.78 WHIP.

 Made the first postseason performance of his professional career with the GCL Red Sox...started one game and pitched 4.0 innings, allowing two runs (earned) on six hits with three strikeouts.

# **D** PLAYERS

### **PERSONAL**

Logan Shane Allen...regards his disabled big brother, Philip, as his source of inspiration...considers his 2018 Texas League Pitcher of the Year honor and his combined no-hitter his two biggest baseball accomplishments...his favorite TV show is *Game of Thrones*, favorite movie is *Good Will Hunting* and favorite artist is Post Malone...roots for the Miami Dolphins and Georgia Bulldogs... has two pet teacup pigs named Rocky and Rambo...his favorite San Diego restaurant is the Volcano Rabbit...attended IMG Academy in Bradenton, FL...committed to the University of South Carolina prior to signing with the Red Sox in the 2015 First-Year Player Draft.

			L	OGAN	I AL	LEN	'S CA	REE	R PITC	HIN	G RE	COR	D						
YR	CLUB	W-L	ERA	G	GS	CG	SHO	sv	IP	Н	R	ER	HR	НВ	ВВ	so	WP	BK	AVG
2015	GCL Red Sox (R)	0-0	0.90	7	7	0	0	0	20.0	12	2	2	0	0	1	24	1	0	.171
	Lowell (A)	0-0	2.08	1	1	0	0	0	4.1	6	1	1	0	0	0	2	0	0	.300
2016	AZL Padres (R)	0-0	3.00	3	3	0	0	0	6.0	5	2	2	0	0	1	8	0	0	.217
	Tri-City (A)	0-1	7.71	1	1	0	0	0	2.1	4	2	2	0	0	1	4	0	0	.364
	Fort Wayne (A)	3-4	3.33	15	11	0	0	0	54.0	48	22	20	2	3	22	47	3	0	.242
2017	Lake Elsinore (A)	2-5	3.97	11	10	0	0	0	56.2	60	29	25	2	0	18	57	2	0	.271
	Fort Wayne (A)	5-4	2.11	13	13	0	0	0	68.1	49	16	16	1	6	26	85	3	0	.201
2018	El Paso (AAA)	4-0	1.63	5	5	0	0	0	27.2	21	7	5	4	0	13	26	1	0	.206
	San Antonio (AA)	10-6	2.75	20	19	0	0	0	121.0	89	41	37	7	5	38	125	4	0	.205
Mino	League Totals	24-20	2.75	76	70	0	0	0	360.1	294	122	110	16	14	120	378	14	0	.222
*Led I	eague +Tied for le	eague le	ead @	Rehab	assigi	nmer	nt												

**CAREER TRANSACTIONS** 

2015......Signed by the Boston Red Sox as an eighth-round selection in the First-Year Player Draft, June 21.

2015......Acquired by San Diego from Boston along with INF Carlos Asuaje, INF Javier Guerra, and OF Manuel Margot in exchange for RHP Craig Kimbrel, November 13.



# **PEDRO AVILA**

**RIGHT-HANDED PITCHER** 

HEIGHT/WEIGHT: 5-11/210

BATS/THROWS: R/R
OPENING DAY AGE: 22

SERVICE TIME: 0.000

BORN: January 14, 1997 in Caracas, Venzuela

RESIDENCE: Caracas, Venzuela

ACQUIRED: From WSH in exchange for C Derek Norris: December 2, 2016

### CAREER

2018: Avila (pronounced AH-vee-lah) spent the entire season with Lake Elsinore (A), going 7-9 with a 4.27 ERA (62 ER, 130.2 IP) across 24 appearances (20 starts).

- Earned California League Mid-Season All-Star honors and logged a career-high 130.2 IP...his 142 SO led all LE hurlers, ranked second in the CAL and third in the Padres' system.
- Allowed three earned runs-or-fewer in eight of his 10 outings (3.72 ERA) in the first two months of the season from 4/8-5/31.
- For LE, earned the win in each of his six outings (three starts) from 7/5-8/5...went 4-0 with a 2.67 ERA (9 ER, 30.1 IP) and 33 SO against eight BB over the stretch.
- Recorded four double-digit SO games, including a season-high 11 punchouts in his season finale on 8/29 at Inland Empire.

## **QUICK HIT**

- Struck out a Fort Wayne (A) record 17 batters with no walks on August 8, 2017.
- His 142 SO in 2018 ranked second in the California League and third in the Padres' system while his 170 SO in 2017 led all SD farmhands.
- California League Mid-Season All-Star for Lake Elsinore (2018)

2017: Split the season between Lake Elsinore (A) and Fort Wayne (A) after being acquired in the offseason from WSH in exchange for C Derek Norris.

- Pitched to a combined 8-5 record between LE and FW with a 3.70 ERA (53 ER, 129.0 IP) across 24 appearances (23 starts)...his 170 SO led the Padres' farm system.
- Began the season with LE where he made 10 appearances (nine starts), posting a 4.98 ERA (24 ER, 43.1 IP).
- Assigned to FW on 6/12 where he went 7-1 with a 3.05 ERA (29 ER, 85.2 IP) with 117 SO against 15 BB...the TinCaps were 11-3 in his 14 appearances (all starts).
- Went 2-1 with a 7.40 ERA through his first four starts before going 5-0 with a 1.66 ERA through his final 10 starts.
- Recorded four double-digit SO games, including a franchise-best 17 punchouts and no walks on 8/8 at Great Lakes, retiring the final 19 batters he faced and striking out nine of his last 10.
- Tabbed by Baseball America has having the best curveball in the Padres' system following the season.

2016: Spent the entire season with Hagerstown (A) of WSH, going 7-7 with a 3.48 ERA (36 ER, 93.0 IP) with 92 SO against 38 BB across 20 appearances (all starts).

2015: Made his professional debut with the DSL Nationals (R) while also making one appearance for the GCL Nationals (R), going a combined 7-3 with a 2.12 ERA (15 ER, 63.2 IP), 92 SO against 18 BB and a .203 opponents average.

#### PERSONAL

Pedro Manuel Avila

			P	EDRO	O AV	ILA'	'S CA	REE	R PITC	HING	RE	CORI	כ						
YR	CLUB	W-L	ERA	G	GS	CG	SHO	sv	IP	Н	R	ER	HR	НВ	BB	SO	WP	BK	AVG
2015	DSL Nationals (R)	6-3	2.26	13	13	0	0	0	59.2	46	22	15	1	5	17	87	8	0	.211
	GCL Nationals (R)	1-0	0.00	1	0	0	0	0	4.0	1	0	0	0	1	1	5	1	0	.077
2016	Hagerstown (A)	7-7	3.48	20	20	0	0	0	93.0	86	41	36	10	7	38	92	3	0	.249
2017	Lake Elsinore (A)	1-4	4.98	10	9	0	0	0	43.1	50	31	24	2	2	18	53	12	2	.284
	Fort Wayne (A)	7-1	3.05	14	14	0	0	0	85.2	74	31	29	3	5	15	117	2	1	.231
2018	Lake Elsinore (A)	7-9	4.27	24	20	0	0	1	130.2	136	69	62	8	5	54	142	13	0	.270
Mino	r League Totals	29-24	3.59	82	76	0	0	1	416.1	393	194	166	24	25	143	496	39	3	.249
*Led I	eague +Tied for le	eague le	ead @l	Rehab	assig	nmer	nt												

#### **CAREER TRANSACTIONS**

2014......Signed by the Washington Nationals as an international free agent, July 5.

2016......Acquired by the San Diego Padres from the Washington Nationals in exchange for C Derek Norris, December 2.



# DAVID BEDNAR

RIGHT-HANDED PITCHER

@david\_bednar

BATS/THROWS: L/R **OPENING DAY AGE: 24**  HEIGHT/WEIGHT: 6-0/243 SERVICE TIME: 0.000

BORN: October 10, 1994 in Pittsburgh, PA

RESIDENCE: Pittsburgh, PA

ACQUIRED: Signed as a 35th-round selection in the 2016 First-Year Player Draft

### **NON-ROSTER INVITEE**

#### **CAREER**

2018: Spent the season with Lake Elsinore (A), owning a 2.73 ERA (21 ER, 69.1 IP) and tying for second on the club in appearances (47).

- Set career highs with 10 saves, 47 appearances and 96 strikeouts.
- · His 2.73 ERA ranked fourth in the California League among relievers (min. 40 appearances).
- Was the only hurler for LE to make more than 35 appearances and own a sub-3.00 ERA.
- · His 21 games finished ranked second on the club behind Dauris Valdez's 27, and his 12.5 SO/9 IP ranked sixth.

### **OUICK HIT**

- Posted career highs in 2018 in ERA (2.73), appearances, (47), IP (69.1), SO (96) and SO/9 IP (12.5).
- · Across parts of three minor league seasons in the SD organization, entered 2019 with a 2.62 ERA (47 ER, 161.2 IP) and 12.1 SO/9 IP.

### 2017: Split the season between Fort Wayne (A) and Lake Elsinore (A), going 1-4 with a 2.64 ERA (18 ER, 61.1 IP).

- Appeared in 24 games for FW (all in relief), owning a 1.87 ERA (7 ER, 33.2 IP), 0.86 WHIP and .154 opponent AVG.
- · Combined for 11 saves (nine with FW and two with LE), converting 11 of 13 save opportunities.
- Posted a career-high 13.4 SO/9 IP with his 81 strikeouts in 61.1 innings of work.

#### 2016: In his first professional campaign, split the season between Tri-City (A) and Fort Wayne (A), combining for a 2.32 ERA (8 ER, 31.0 IP) in 23 appearances (all in relief).

- · Converted all four of his save opportunities (two with TC and two with FW).
- Fanned 40 batters and walked just four for a 10.00 SO/BB ratio...had 11.6 SO/9 IP and 1.2 BB/9 IP.

#### **PERSONAL**

David Bednar...named MVP as a junior and senior at Mars High School (PA) and was a 2012-13 All-Pittsburgh Post Gazette and All-Section selection...attended Lafayette College (PA), and in his junior year in 2016, led Lafayette in ERA (3.92), IP (59.2), complete games (five), strikeouts (70) and opponent clip (.241).

			D	AVID	BED	NAF	e's c	ARE	ER PIT	CHIN	G RE	COR	D						
YR	CLUB	W-L	ERA	G	GS	CG	SHO	sv	IP	Н	R	ER	HR	НВ	BB	SO	WP	BK	AVG
2016	Tri-City (A)	1-0	0.00	8	0	0	0	2	10.0	7	0	0	0	1	0	15	1	0	.189
	Fort Wayne (A)	3-4	3.43	15	0	0	0	2	21.0	20	10	8	0	0	4	25	3	0	.244
2017	Lake Elsinore (A)	0-3	3.58	21	0	0	0	2	27.2	27	12	11	1	4	9	31	0	0	.257
	Fort Wayne (A)	1-1	1.87	24	0	0	0	9	33.2	18	7	7	1	1	11	50	3	0	.154
2018	Lake Elsinore (A)	2-4	2.73	47	0	0	0	10	69.1	65	29	21	4	4	29	96	10	0	.246
Mino	r League Totals	7-12	2.62	115	0	0	0	25	161.2	137	58	47	6	10	53	217	17	0	.226
*Led I	league +Tied for le	eague le	ead @	Rehab	assig	nmer	nt												

### **CAREER TRANSACTIONS**

2016.......Signed by the San Diego Padres as a 35th-round selection in the First-Year Player Draft, June 13.



# RYAN BOLLINGER

**LEFT-HANDED PITCHER** 

@ryan\_bollinger

**74** 

 BATS/THROWS:
 L/L
 HEIGHT/WEIGHT:
 6-5/235

 OPENING DAY AGE:
 28
 SERVICE TIME:
 0.002

BORN: February 4, 1991 in Maple Grove, MN

**RESIDENCE**: Maple Grove, MN

ACQUIRED: Signed as a minor league free agent: November 22, 2018

#### **NON-ROSTER INVITEE**

#### **CAREER**

2018: Bollinger (pronounced bole-in-ger, with a "hard g") split the year between Trenton (AA) and Scranton/Wilkes-Barre (AAA) in the NYY organization and Brisbane in the Australian Baseball League.

- Posted an 8-6 record and a 4.11 ERA (48 ER, 111.2 IP) in 20 appearances (all starts) between TRE and SWB.
- Awarded Eastern League Pitcher of the Week honors with TRE on 8/12.
- His 20 games started between Double-A and Triple-A tied with his 20 in 2015 with Trois-Rivieres (IND) for the most in any season.
- Contract was purchased by NYY on 5/23 at TEX...upon being selected to the 25-man roster, had combined with SWB and TRE to go 3-1 with a 1.86 ERA (6 ER/29.0 IP) in five starts...optioned to TRE following the game, having not made his debut.
  - the Independent Frontier League.

**OUICK HIT** 

· Has played professional baseball in three

 Would become the first player to have played in the Baseball-Bundesliga in

Germany to make a ML appearance...

promoted to NYY on 5/23/18 at TEX, but

· Converted from 1B to pitcher in 2010 in

Germany and Australia.

did not appear in the game.

continents, including stops in Canada,

In 10 appearances with BB (all in relief), went 1-1 with a 1.00 WHIP, a 1.93 ERA (3 ER, 14.0 IP) and a 20.00 SO/BB ratio (one walk to 20 strikeouts).

# 2017: Divided the season between Brisbane in the Australian Baseball League and Munich-Haar of the Baseball-Bundesliga in Germany.

- Made 14 appearances (13 starts) for Munich-Haar, going 10-1 with six complete games, a 0.76 ERA (9 ER, 106.0 IP) and 178 SO.
- Led Baseball-Bundesliga in wins and was one of three pitchers with a sub-2.00 ERA...was the only pitcher to log more than 100.0 innings and fan more than 100 hitters.
- Made nine appearances (all starts) for BB, going 5-1 (.883 winning percentage) with a 3.48 ERA (21 ER, 54.1 IP).
- Tossed two complete games with BB and owned a 12.4 SO/9 IP ratio.
- Signed by NYY as a minor league free agent on 12/16.

2016: Made 22 appearances (18 starts) with Trois-Rivieres of the Independent Canadian-American Association, going 2-11 with a 4.87 ERA (61 ER, 112.2 IP).

2015: Spent the season with Trois-Rivieres of the Independent Canadian-American Association, going 11-7 with a 3.68 ERA (52 ER, 127.1 IP) in 20 starts.

2014: Split the year with Trois-Rivieres (Independent Canadian-American Association), St. Paul (Independent American Association) and Winnipeg (Independent American Association) to combine for a 8-7 record with a 5.30 ERA (54 ER, 91.2 IP) in 24 appearances (14 starts).

• Joined the independent leagues after being released by CWS on 3/25.

2013: In 29 relief appearances with Kannapolis (A), went 0-1 with a 3.17 ERA (19 ER, 54.0 IP), 52 SO and three saves

Posted a 5.48 ERA (13 ER, 21.1 IP) in his first 14 appearances...owned a 1.65 ERA (32.2IP, 6ER) in his final 15 games.

2012: Made 17 appearances (three starts) for Great Falls (R), posting a 4-3 record with one save and a 3.56 ERA (19 ER, 48.0 IP) with 36 SO and just one HR allowed.

2011: Made 12 starts with Bristol (R), going 5-2 with a 4.23 ERA...named Appalachian League Pitcher of the Week from 7/18-24.

2010: Released by PHI on 6/15 and converted to pitching from first base in the Independent Frontier League, making six scoreless relief appearances for Windy City (IND).

Signed by CWS as a minor league free agent on 10/7.

2009: Made his professional debut as a first baseman with the GCL Phillies (R), batting .174 (4-for-23) with two runs scored, one double and two walks in seven games.

#### **PERSONAL**

Ryan Michael Bollinger...is the son of Todd and Laurie...has one sister, Samantha...has two dogs named Murphy and Gracie...if he was not a professional baseball player he would be pursuing a career as a professional fisherman...is a big fan of the rock band Queen...roots for the Minnesota Vikings...his favorite TV show is *The Office*...graduated from Minot High School (ND)...has played professional baseball in three continents, including stops in Germany, Canada and Australia, and considers travelling around the world to play baseball as his biggest baseball accomplishment thus far...released by PHI on 6/15/10 and converted to pitching in the Independent Frontier League, making six scoreless relief appearances for Windy City (IND).

			RY	AN BO	OLLI	NGE	R'S (	CARI	EER PI	ТСНІ	NG F	ECO	RD						
YR	CLUB	W-L	ERA	G	GS	CG	SHO	sv	IP	Н	R	ER	HR	НВ	BB	SO	WP	BK	AVG
2011	Bristol (R)	5-2	4.23	12	12	0	0	0	61.2	58	31	29	2	4	26	65	2	0	.247
2012	Great Falls (R)	4-3	3.56	17	3	0	0	1	48.0	61	21	19	1	1	9	36	5	0	.310
2013	Kannapolis (A)	0-1	3.17	29	0	0	0	3	54.0	57	23	19	5	1	13	52	3	0	.269
2014	Trois-Rivieres (IN	ID)4-7	4.73	13	10	0	0	0	64.2	78	42	34	6	2	10	49	2	1	.284
	St. Paul (IND)	1-0	9.00	7	0	0	0	0	6.0	14	9	6	1	0	3	3	0	1	.424
	Winnipeg (IND)	3-0	6.00	4	4	0	0	0	21.0	29	15	14	2	0	5	11	1	0	.326
2015	Trois-Rivieres (IN	ID)11-7	3.68	20	20	2	0	0	127.1	125	58	52	5	10	46	108	2	0	.260
2016	Trois-Rivieres (IN	ID)2-11	4.87	22	18	0	0	0	112.2	139	76	61	10	4	36	96	4	0	.305
2017	Brisbane (FGN)	5-1	3.48	9	9	2	1	0	54.1	58	27	21	5	2	12	75	0	0	.271
2018	Brisbane (FGN)	1-1	1.93	10	0	0	0	1	14.0	13	3	3	0	1	1	20	0	0	.239
	Scranton-WB (AA	AA)0-1	3.00	3	3	0	0	0	15.0	12	6	5	1	2	5	10	1	0	.246
	Trenton (AA)	8-5	4.00	17	17	0	0	0	96.2	90	45	43	6	4	28	87	1	0	.235
	r League Totals	17-12	3.76	78	35	0	0	4	275.1	278	126	115	15	12	81	250	12	0	.262
	Trenton (AA)	8-5 <b>17-12</b>	4.00 <b>3.76</b>	17 <b>78</b>	17 <b>35</b>	0	0	0	96.2	90	45	43	6	4	28	87	1 1 12	0	.23

\*Led league +Tied for league lead @Rehab assignment

#### **CAREER TRANSACTIONS**

2009......Signed by the Philadelphia Phillies as a 47th-round selection in the First-Year Player Draft, August 2.

2010......Signed by the Chicago White Sox as a minor league free agent, October 7.

2017......Signed by the New York Yankees as a minor league free agent, December 16.

2018......Signed by the San Diego Padres as a minor league free agent, November 22.



# JOSÉ CASTILLO

**LEFT-HANDED PITCHER** 

BATS/THROWS: L/L
OPENING DAY AGE: 23

HEIGHT/WEIGHT: 6-5/267 SERVICE TIME: 0.121

**OUICK HIT** 

· Became the third pitcher in SD history to

his ML debut on 6/2/18 at CIN.

Baseball Classic.

strikeout the first three batters he faced in

Represented Venezuela in the 2017 World

First ML Win: June 6, 2018 vs. ATL

BORN: January 10, 1996 in Valencia, Venezuela RESIDENCE: Camaguan, Guarico, Venezuela

**ACQUIRED:** From TB in a three-team, 11-player trade along with WSH: December 18, 2014.

### CAREER

2018: Split the season between San Antonio (AA), El Paso (AAA) and SD, making his ML debut on 6/2 and recording 37 appearances out of the SD bullpen.

- Made 12 appearances out of the SA bullpen to begin the season, posting a 3.00 ERA (5 ER, 15.0 IP) with five saves before being promoted to ELP on 5/14.
- His only earned run with ELP came in his AAA debut on 5/14 at Reno...did not allow an earned run across his next nine outings (10.1 IP) with three saves before earning his first call up to the big leagues on 6/2.
- Became the third pitcher in SD history to strike out the first three batters he faced in his ML debut on 6/2 vs. CIN (also: Jeremy Fikac in 2001 and Tommy Layne in 2012).
- Earned his first ML victory in his second career outing on 6/6 vs. ATL, tossing 1.2 IP of one-hit ball in SD's 3-1 victory.
- Was scoreless in 10 of his first 13 outings from 6/2-7/4 with a 2.84 ERA (4 ER, 12.2 IP) before being placed on the 10-day DL on 7/7 with a strained right hamstring.
- Did not allow an earned run across three rehab outings for ELP...was reinstated from the DL on 7/28.
- Posted a career-best 9.2 scoreless-IP streak across nine outings from 8/21-9/12.
- Struck out each of the three batters he faced on 9/12 at SEA...his three strikeouts were part of a franchise-best nine
  consecutive strikeouts among relievers, along with Robert Stock, Craig Stammen and Trey Wingenter.
- His .170 opponent average led the SD bullpen and ranked sixth among all NL arms that made at least 35 appearances.
- Did not allow a run in 27 of his 37 outings for SD.
- Posted a 3.22 ERA (8 ER, 22.1 IP) and a .154 opponent average on the road compared to a 3.38 ERA (6 ER, 16.0 IP) and a .193 average at home.
- Posted a 1.69 ERA (3 ER, 16.0 IP) and a .130 opponent average against NL West opponents.
- Limited opposing hitters to a .146 AVG with a 1.54 ERA (2 ER, 11.2 IP) in one-run games.
- Allowed just one hit to the 24 batters he faced in full 3-2 counts...his .056 opponent average in those scenarios ranked 10th best among all NL arms.
- Allowed just one hit, a walk and no runs in his 3.0 IP in extra innings.
- Relied on four pitches: four-seamer (54.9%), slider (44.8%), changeup (0.2%) and cutter (0.2%).

# 2017: Split the season between Lake Elsinore (A) and San Antonio (AA), pitching to a combined 4-2 record and a 2.88 ERA (18 ER, 56.1 IP) with 59 SO against 26 BB in 47 relief appearances.

- Spent the majority of the season with LE where he went 3-2 with a save and a 2.87 ERA (15 ER, 47.0 IP).
- Allowed nine earned runs across his first six outings and 8.0 IP (10.13 ERA) from 4/6-21 for LE...allowed just six earned runs in his remaining 33 appearances and 39.0 IP (1.38 ERA) from 4/25-8/5 for the Storm.
- Promoted to SA on 8/9 and did not allow a run in his first six appearances for the Missions...allowed three earned runs across his final two appearances.
- Tossed 0.2 scoreless innings in his lone postseason appearance in Game 1 of the Texas League semifinals on 9/9 at Midland.
- Represented Venezuela in the 2017 World Baseball Classic in March...earned the save in Venezuela's first win
  of the tournament, an 11-10 first round victory in 10 innings over Italy...in the opening game of the second round
  against the United States, entered in the sixth inning and struck out Christian Yelich and Nolan Arenado to end the
  frame and protect a then 1-0 lead.
- Following the season, played for Navegantes del Magallanes of the Venezuelan Winter League and posted a 3.52 ERA (3 ER, 7.2 IP) in nine relief appearances.

# **D** PLAYERS

2016: Split the season between Tri-City (A), Fort Wayne (A) and Lake Elsinore (A), pitching to a combined 2-2 record and 2.03 ERA (9 ER, 40.0 IP) with 49 SO against 12 BB in 20 relief appearances, working exclusively in relief for an entire season for the first time in his career.

- Began the season with TC and was scoreless in four of his five relief appearances before being assigned to FW on 7/4.
- Tossed multiple innings in eight of his nine appearances and also allowed an earned run in six of his nine appearances with FW posting a 2.28 ERA (6 ER, 23.2 IP) with 35 SO to just four BB.
- Struck out a career-high nine in 4.2 IP and earned the win in the TinCaps' 4-3 victory in 15 innings on 7/30 vs. Lansing.
- Assigned to LE on 8/15 and allowed just one earned run in two of his seven appearances, posting a 1.59 ERA (2 ER, 11.1IP).
- Following the season, played for Navegantes del Magallanes of the Venezuelan Winter League and did not allow a run in 14 relief appearances.

2015: Split the season between Tri-City (A) and Fort Wayne (A), posting a 4-2 record with a 3.74 ERA (33 ER, 79.1 IP) in 19 appearances (18 starts).

2014: Made three relief appearances for the GCL Rays (R) and posted a 3.86 ERA (2 ER, 4.2 IP)

 Acquired by SD from TB along with INF Wil Myers, C Ryan Hanigan and RHP Gerardo Reyes as part of an 11-player, three-team trade that sent RHP Burch Smith, C Rene Rivera and INF Jake Bauers to TB and RHP Joe Ross and a player to be named later (INF Trea Turner) to WSH on 12/18.

2013: Made his professional debut for the GCL Rays and posted a 2-2 record with a 5.87 ERA (20 ER, 30.2 IP) in 12 appearances (three starts).

#### **PERSONAL**

José Gregorio Castillo...his favorite place to eat is Chipotle and his favorite show is Family Guy...his all-time favorite athletes are Jose Altuve and Cristiano Ronaldo...considers representing Venezuela in the 2017 World Baseball Classic as his biggest baseball accomplishment...originally signed by Rays scouts Marlon Roche and Ronnie Blanco.

			JC	ISE C	AST	ILLO	o's c	ARE	ER PIT	CHIN	IG RE	COF	SD.						
YR	CLUB	W-L	ERA	G	GS	CG	SHO	SV	IP	Н	R	ER	HR	НВ	BB	SO	WP	BK	AVG
2013	GCL Rays (R)	2-2	5.87	12	3	0	0	0	30.2	34	21	20	1	1	8	25	5	1	.288
2014	GCL Rays (R)	0-0	3.86	3	0	0	0	0	4.2	3	2	2	0	0	2	4	1	1	.188
2015	Fort Wayne (A)	1-1	4	6	6	0	0	0	27	25	14	12	2	1	16	16	1	1	.255
	Tri-City (A)	3-1	3.61	13	12	0	0	0	52.1	54	26	21	1	5	16	35	5	0	.269
2016	Tri-City (A)	0-1	1.8	4	0	0	0	1	5	5	1	1	1	1	3	7	0	0	.278
	Fort Wayne (A)	1-1	2.28	9	0	0	0	1	23.2	23	7	6	0	1	4	35	0	0	.256
	Lake Elsinore (A)	1-0	1.59	7	0	0	0	0	11.1	15	9	2	1	2	5	7	1	0	.326
2017	Lake Elsinore (A)	3-2	2.87	39	0	0	0	1	47	38	19	15	0	3	22	49	3	0	.220
	San Antonio (AA)	1-0	2.89	8	0	0	0	0	9.1	8	3	3	1	0	4	10	0	0	.235
2018	SAN DIEGO	3-3	3.29	37	0	0	0	0	38.1	23	14	14	3	3	12	52	1	0	.170
	El Paso (AAA)	1-0	0.79	10	0	0	0	3	11.1	6	3	1	1	0	2	13	2	0	.150
	San Antonio (AA)	2-1	3.00	12	0	0	0	5	15.0	14	7	5	0	0	8	26	2	0	.246
Major	League Totals	3-3	3.29	37	0	0	0	0	38.1	23	14	14	3	3	12	52	1	0	.170
Minor	League Totals	15-9	3.34	123	21	0	0	11	237.1	225	112	88	8	14	90	227	20	3	.253

\*Led league +Tied for league lead @Rehab assignment

#### **CAREER TRANSACTIONS**

2011......Signed by the Tampa Bay Rays as an international free agent, July 7

2014......Acquired by San Diego from Tampa Bay along with INF Wil Myers, C Ryan Hanigan and RHP Gerardo Reyes as part of an 11-player, three-team trade that sent RHP Burch Smith, C Rene Rivera and INF Jake Bauers to TB and RHP Joe Ross and a player to be named later (INF Trea Turner) to Washington, December 18.

# @FranchyCordero



# FRANCHY CORDERO

**OUTFIELDER** 

HEIGHT/WEIGHT: 6-3/231

BATS/THROWS: L/R SERVICE TIME: 1.038 **OPENING DAY AGE: 24** 

BORN: September 2, 1994 in Azua, Dominican Republic

RESIDENCE: Azua, Dominican Republic

ACQUIRED: Signed as a minor league free agent: November 1, 2011

### CAREER

2018: Began the season on the 10-day DL with a left abductor strain before appearing in 40 games (36 starts) with SD... underwent season-ending surgery in July to remove a bone spur in his right elbow.

- · Sent on a rehab assignment to El Paso (AAA) on 4/6 and hit safely in all four games (.412 average) before being reinstated from DL on 4/11.
- Slashed .237/.307/.439 for SD with five doubles, one triple, seven home runs, 19 RBI and 19 runs scored.
- · Made 36 starts in the outfield, including 22 in LF, 10 in CF and four in RF...posted a .955 fielding percentage with three errors and two outfield assists.
- · Hit a 489-foot HR on 4/20 vs. ARI at Chase Field, the secondlongest HR in the majors in 2018...his 439-foot HR average (min. 80 batted ball events) led the majors.
- · Homered in back-to-back games for the second time in his career on 4/27-28 vs. NYM at Petco Park...his 459-foot HR on 4/28 was his second-longest of the season and the 116.9 mph exit velocity was the hardest hit ball by a Padre in 2018.
- · Hit six balls with an exit velocity of 115.0 or higher in April, which were six of the seven hardest hit balls by a Padre in 2018.
- Hit safely in 18 of his first 26 games from 4/11 to 5/10, posting a .281/.349/.500 line with three doubles, six HR, 15 RBI and 14

## QUICK HITS

- · Hit a 489-foot HR on 4/20 vs. ARI at Chase Field, the second-longest HR in the majors in 2018.
- · His 439-foot HR average (min. 80 batted ball events) led the majors in 2018.
- His 21 triples between EL Paso (AAA) and SD led all of professional baseball in 2017.
- Following the 2017 season, earned MVP and Rookie of the Year honors of the Dominican Winter League after hitting .323 with a .393 on-base percentage.
- ML Debut: May 27, 2017 at WSH
- First MLL Hit: May 28 at WSH, single off Joe Ross
- First ML Home Run: June 12, 2017 vs. CIN, solo off Bronson Arroyo
- Slashed .140/.213/.302 over his final 14 games from 5/11-27 before being placed on the 10-day DL on 5/28 with a right forearm strain.
- · Appeared in three rehab games for ELP from 6/14-17 before being transferred to the 60-day DL on 6/21.
- · Hit .263 (10-for-38) with RISP and .368 (7-for-19) with RISP/2 out.
- · Following the season, played for Estrellas de Oriente in the Dominican Winter League, helping the club to their first championship in more than half a century...hit .232 with nine XBH across 26 DWL games.

### 2017: Spent the majority of the season with El Paso (AAA) and received his first action at the ML level, appearing in 30 games for SD.

- Began the season with ELP, hitting .289 (50-for-173) and leading the Chihuahuas in hits at the time of his call-up.
- Made his MLB debut on 5/27 at WSH as a pinch-hitter.
- · Recorded his first ML hit and multi-hit game on 5/28 at WSH during his first start as a Padre...went on to hit in five consecutive games from 5/28-6/2, batting .368 (7-for-19) with one double, one triple, five runs and one SB.
- Hit his first ML HR on 6/12 vs. CIN before hitting two additional homers the following day on 6/13 vs. CIN, marking his first-career multi-HR game and the first time he homered in back-to-back games.
- During a three-game span from 6/12-14, went 7-for-14 (.500) with one double, three homers, five RBI and five runs scored.
- Recalled from ELP for his second stint of the season with the Padres on 7/19.
- · Grounded into one double play in 2017 while with ELP, tying the record and becoming just the third qualifying batter in Pacific Coast League history with only one GIDP.
- · Hit 18 triples with ELP, a Chihuahuas' single-season record and tied for the most in minors with Double-A Midland's
- · Led all of professional baseball in triples with 21, including the three he hit for the Padres.
- · Contributed to ELP's postseason run, posting a .355/.417/.516 line with two doubles, one HR, two RBI and three runs scored.
- Following the season, was named Most Valuable Player and Rookie of the Year of the Dominican Winter League... hit .323 (60-for-186) with a .393 OBP and seven doubles, five triples, five HR, 25 RBI and 30 runs scored in 50 games for Leones del Escogido...hit .296 with a .367 OBP in 17 games during the playoffs

2016: Split the season between Lake Elsinore (A), San Antonio (AA) and El Paso (AAA), hitting a combined .290 (161-for-555) with 24 doubles, 16 triples, 11 HR, 54 RBI, 79 runs scored and 23 SB.

- Spent the majority of the season with LE, hitting .286 (85-for-297) with 16 doubles, eight triples, five HR and 35 RBI with 47 runs scored.
- · Made a four-game stint with ELP, scoring one run with one hit and three walks.
- Named the Texas League Player of the Week on 8/7 after batting .400 (8-for-20) with three doubles, a triple and five RBI in five games while with SAL.
- · Named a MiLB.com Organizational All-Star for SD.

2015: Spent the entire season with Fort Wayne (A), hitting .243 (117-for-481) with 13 doubles, one triple, five home runs, 34 RBI and 59 runs scored.

2014: Split the season between Eugene (A) and Fort Wayne (A), hitting a combined .255 (83-for-325) with 10 doubles, five triples, nine home runs, 44 RBI, 45 runs and 16 stolen bases over 83 games.

 Named a Northwest League Mid-Season All-Star...rated by Baseball America as the seventh-best prospect in the league.

2013: Appeared in 35 games for the AZL Padres (R), batting .333 (47-for-141) with four doubles, six triples, three HR, 17 RBI, 23 runs scored and 11 SB.

- Tied for the AZL lead in slugging (.511), tied for second in triples and fourth in average.
- Named to the AZL All-Star team...ranked No. 3 prospect in the AZL by Baseball America.

2012: Made his professional debut with the DSL Padres (R), batting .270 (62-for-230) with nine doubles, six triples, one home run, 38 RBI and 39 runs scored in 61 games.

#### **PERSONAL**

Franchy Vargas Cordero...signed by Padres scouts Felix Feliz, Martin Jose and Randy Smith.

			FI	RANC	HY (	COR	DER	10'S	CAF	REER	BAT	TIN	G R	ECOI	RD					
YR	CLUB	AVG	G	AB	R	Н	2B	3B	HR	RBI	SH	SF	HP	ВВ	SO	SB	CS	OBP	SLG	Е
2012	DSL Padres (R)	.270	61	230	39	62	9	6	1	38	1	1	1	37	73	14	4	.372	.374	44
2013	AZL Padres (R)	.333	35	141	23	47	4	6	3	17	2	2	2	10	33	11	0	.381	.511	11
2014	Eugene (A)	.279	61	240	40	67	8	4	9	35	1	0	4	14	75	13	5	.329	.458	34
2015	015 Fort Wayne (A) .243 126 481 59 117 13 1 5 34 5 3 4 31 121 22 11 .293 .306 22																			
2016	Lake Elsinore (A	).286	74	297	47	85	16	8	5	35	0	1	5	19	83	11	8	.339	.444	12
	San Antonio (AA	).306	59	245	31	75	8	8	6	19	0	0	2	17	67	12	6	.356	.478	8
	El Paso (AAA)	.077	4	13	1	1	0	0	0	0	0	0	0	3	4	0	0	.250	.077	2
2017	El Paso (AAA)	.326	93	390	68	127	21	18*	17	64	2	0	4	23	118	15	4	.369	.603	3
	SAN DIEGO	.228	30	92	15	21	3	3	3	9	1	0	0	6	44	1	1	.276	.424	2
2018	SAN DIEGO	.237	40	139	19	33	5	1	7	19	- 1	0	0	14	55	5	2	.307	.439	3
	El Paso (AAA)@	.259	7	27	3	7	1	0	1	1	0	0	0	4	10	3	0	.355	.407	0
Major	League Totals	.234	70	231	34	54	8	4	10	28	2	0	0	20	99	6	3	.295	.433	5
Mino	League Totals	.281	542	2149	316	604	82	52	47	252	12	9	24	162	620	104	41	.337	.433	143
*Led le	ague +Tied for leag	ue lead	@Reh	ab assig	nment															

#### **CAREER TRANSACTIONS**

2011......Signed by the San Diego Padres as a minor league free agent, November 1.



# **ALLEN CRAIG**

INFIELDER/OUTFIELDER

BATS/THROWS: R/R

**OPENING DAY AGE: 34** 

BORN: July 18, 1984 in Mission Viejo, CA

RESIDENCE: Temecula, CA

ACQUIRED: Signed as a minor league free agent: December 18, 2018

### NON-ROSTER INVITEE

#### **CAREER**

# 2018: Spent the entire campaign with El Paso (AAA), hitting .293 (93-for-317) with 18 doubles, 13 HR, 59 RBI and 52 runs scored across 92 games.

- Opened the season hitting a .248 (29-for-117) between April and May...went on to hit .320 (64-for-200) from 6/1 through 9/2.
- Recorded a professional career-high five hits on 7/25 at Colorado Springs, going 5-for-5 at the dish with two HR and five RBI and finishing a triple shy of the cycle...the five RBI matched his career high for the fifth time and second of the season (also: 7/6)...had not had a five-RBI game since April 2012.
- Hit .305 (50-for-164) with 10 doubles and four HR at home as opposed to a .281 clip (43-for-153) with nine HR and eight doubles on the road.
- Appeared in 92 games and made 63 starts at 1B and seven in LF.
- Started in all five of the Chihuahuas postseason games (two at 1B, three as DH) and hit safely in four contests, batting .250 (4-for-16) at the dish with one double, one HR, three RBI, five BB and four runs scored.

### 2017: Spent the entire season in Pawtucket (AAA) and slashed .253/.352/.316 in 47 games.

- · Made 14 appearances at 1B, 26 as DH, three in RF and two in LF...did not make an error in 109 total chances.
- His eight XBH were the most he had since 2015 with Pawtucket...logged seven doubles, one HR, 14 RBI, 18 runs scored and 22 BB.

#### 2016: Split the season between Pawtucket (AAA) and Lowell (A), playing a total of 29 games.

- In 22 games with Pawtucket, hit .173 (13-for-75) with three doubles, a triple, a home run and six RBI...in seven
  games with Lowell, he hit .250 (5-for-20), recording one double and three RBI.
- · Spent approximately three months on the DL with oblique and knee injuries.

# 2015: Made 15 starts and played in 36 games over two stints with BOS...spent the majority of the season with Pawtucket (AAA), ranking third in the International League in OBP (.368).

- Made his first Opening Day roster with BOS...split time defensively between RF (nine games, five starts), LF (seven games, four starts), and 1B (six games, three starts)...also made three starts as DH.
- Made his season debut on 4/6 at PHI, recording a PH single and scoring a run in BOS' Opening Day victory.
- Hit his only HR of the season on 5/1 vs. NYY, breaking a 1-1 tie in the fourth inning and snapping a homerless stretch
  of 106 at-bats...recorded his 500th career hit on 5/4 vs. TB, a sixth inning single.
- Optioned to Pawtucket following 5/9 at TOR...outrighted to Pawtucket on 5/18.
- Played 93 games (all starts) with the PawSox, appearing defensively at 1B (46 games), DH (24 games), RF (21 games) and LF (two games)...posted a .993 fielding percentage at 1B (three errors in 427 total chances) and did not commit an error as an outfielder.
- Ranked among Pawtucket leaders in hits (2nd, 94), doubles (2nd, 14), walks (2nd, 49) and RBI (T-3rd, 30).
- Selected to the ML roster from Pawtucket on 9/1.

# 2014: Hit .215 (99-for-461) with 20 doubles, one triple, eight HR and 46 RBI in 126 games between STL and BOS...acquired by BOS at the non-waiver trade deadline.

- Defensively between the two clubs, appeared in RF (82 games, 78 starts), 1B (41 games, 37 starts) and LF (11 games, three starts)...was one of three players in MLB to play at least 1,000 defensive innings without committing an error (also BAL's Nick Markakis and TB's Desmond Jennings).
- Began the season playing 97 games for STL, hitting .237 (87-for-367)...batted .270 (48-for-178) with 11 doubles, a triple, five HR and 28 RBI in 47 games at Busch Stadium, compared to .180 (51-for-283) with nine doubles, three homers and 18 RBI in 79 games on the road.
- Acquired by BOS from STL with RHP Joe Kelly in exchange for RHP John Lackey, LHP Corey Littrell and cash considerations on 7/31.
- Added to the active ML roster on 8/1 and made his Red Sox debut that night vs. NYY.

## **QUICK HITS**

HEIGHT/WEIGHT: 6-2/213

SERVICE TIME: 4.154

- Named an NL All-Star in 2013 with St. Louis when he hit .315 (8th in NL) with a .373 on-base percentage (11th in NL).
- ML Debut: April 8, 2010 at CIN
- First ML Hit: April 11, 2010 at MIL, single off Carlos Villanueva
- First ML HR: July 19, 2010 vs. PHI, solo off Kyle Kendrick

# **தி PLAYERS**

- Placed on the 15-day DL on 8/5 (retro 8/2) with a left foot sprain...played in two games on rehab for Pawtucket (AAA).
- Hit his first homer as a member of the Red Sox on 8/26 at TOR, a two-run shot in the 11th inning...accounted for his only RBI with the club...marked his first career extra-inning home run.

# 2013: Set career highs in games (134), at-bats (508), hits (160), triples (two), RBI (97), walks (40), and OBP (.373), earning his first career All-Star selection.

- · Began the season as STL's Opening Day first baseman.
- · Was a manager's selection to the NL All-Star team.
- Led the majors with a .454 AVG (59-for-130) with RISP while tying for third with 83 RBI with RISP...had the third-highest AVG with RISP since data began being tracked in 1974, trailing only George Brett (.469, 1980) and Tony Gwynn (.459, 1997).
- Ranked among NL leaders in RBI (8th, 97), AVG (8th, .315), HBP (T-11th, 10), OBP (11th, .373), three-hit games (T-14th, 12) and multi-hit games (T-15th, 47).
- · Hit his first career grand slam on 8/26 vs. CIN to give STL an 8-5 lead and eventual win...was his 50th career HR.
- Missed final 22 games of the season as well as the Division Series and League Championship Series with a left foot sprain, suffered in the third inning on 9/4 at CIN.
- Added to the World Series roster after missing the NLDS and NLCS recovering from a foot injury...batted .375 (6-for-16) in six games and hit safely in five of those contests, including two as a pinch hitter.

# 2012: Ranked sixth among NL leaders in average (.307), fifth in SLG (.522) and T-15th in RBI (92)...led STL in SLG despite being limited to 119 games due to two trips to the DL

- Led MLB with a .400 AVG (50-for-125) with RISP...finished the season with 92 RBI in 119 games for an NL-leading 5.1 AB/RBI.
- Made 86 starts at first base, 21 in right field and five in left...primarily served as STL's cleanup hitter.
- Posted a .512 average (21-for-41) when swinging at the first pitch, ranking sixth in the NL.
- · Had 17 go-ahead RBI, third most on the club...had eight game-winning RBI.
- Started the season on the DL, recovering from off-season knee surgery (fractured right knee cap) and was activated on 5/1 after missing 22 games.
- Had two multi-home run games (7/2 vs. COL and 8/7 vs. SF), the third and fourth of his career.
- Had his first career walk-off hit with an RBI single in the 10th vs. MIL on 9/9.

# 2011: In his first full ML season, hit .315 (63-for-200) and contributed to the Cardinals' World Series title... appeared in only 75 regular season games (47 starts) due to two DL stints, but played in all 15 postseason games.

- Was on the DL from 4/17-5/2 (strained left groin) and from 6/8-8/10 (right knee contusion).
- Made appearances at 2B, 3B, LF, CF, RF and 1B...did not commit an error at any of those six positions in 102 total chances.
- Tied for the team lead with seven pinch hits...ranked second on the club with four RBI as a pinch-hitter.
- Had the second-most home runs (11) in the NL for a player with no more than 200 at-bats.
- Belted a two-run homer off SF's Tim Lincecum on 6/1 for his first career pinch-hit homer.
- Tallied first two career multi-homer games (8/17 at PIT and 9/18 at PHI).
- Hit .243 (9-for-37) with a triple, four home runs, eight RBI, and eight walks in 15 postseason games, including eight starts, as STL won the World Series...hit four homers in the postseason, including three in the WS, tying Albert Pujols' 2011 franchise record.
- · Underwent right knee surgery after the season.

# 2010: Started the season on the big league roster for the first time in his career and appeared in 44 games over five ML stints...was the only player on the STL Opening Day roster without prior ML time.

- · Had three game-winning RBI, the most among STL rookies.
- Made ML debut on 4/8 at CIN as the Cardinals' starting right fielder (went 0-for-4)...recorded his first ML hit on 4/11 at MIL off Carlos Villanueva.
- Hit his first homer off Kyle Kendrick on 7/19 vs. PHI as part of STL's three-home run inning.
- Batted .382 (13-for-34) after his last recall of the season on 9/18, including a .647 SLG with two HR and six RBI
- Played in 83 games at Memphis (AAA) and had a team-leading 81 RBI.

# 2009: Named Cardinals' Minor League Player of the Year after batting .322 with an organization-best 26 HR and 83 RBI at Memphis (AAA)...also led all STL minor leaguers in hits (152), runs scored (78), and SLG (.547).

- Ranked third in the Pacific Coast League in total bases (258) and was fourth in the PCL in ACG, HR and hits.
- Honored as the Cardinals' Minor League Player of the Month for July (.392, 10 HR, 26 RBI).

# 2008: Spent the entire season with Springfield (AA) and was named to the Texas League's Mid-and Post-Season All-Star teams.

 His 154 hits paced Cardinals farmhands and ranked third in the TL...his .304 average was ninth best in the league and also hit 22 HR, fifth most in the league.

2007: Spent most of the season at Palm Beach (A) and was named to the Florida State League's Post-Season

### All-Star team...also played seven games for Springfield (AA).

- His 224 total bases were second most in the FSL...finished third in the FSL with a .312 AVG (132-for-423), 21 homers and a .530 SLG...ranked fifth in the league with 77 RBI.
- Named MVP of the High-A Florida State League All-Star Game (went 2-for-4 with a HR).
- Participated in the FSL All-Star Game Home Run Derby, finishing third after falling in a tie-breaker to Palm Beach teammate Mark Hamilton.
- Selected as Cardinals Minor League Player of the Month for June (.337 AVG, 33-for-98).

2006: Began his professional career at State College (A), playing mostly third base (35 games)...also played three games at shortstop and one at second base.

#### **PERSONAL**

Allen Thomas Craig...married his wife, Marie, two weeks after Game 7 of the 2011 World Series...the couple has a daughter, Eden...his hometown of Temecula, CA celebrated "Allen Craig Day" on 1/10/11 following the 2011 World Series win...attended the University of California at Berkeley...was named to the Academic First Team All-Pac 10 Team...graduated from Chaparral High School in Temecula, CA in 2002, where he played both baseball and basketball...played for the 2002 USA Junior National Team in Canada...originally signed by St. Louis Cardinals scout Dane Walker.

				ALL	EN (	CRA	IG'S	CA	REE	R BA	TTI	IG R	ECO	RD						
YR	CLUB	AVG	G	AB	R	Н	2B	3B	HR	RBI	SH	SF	HP	BB	SO	SB	CS	OBP	SLG	Е
2006	State College (A)	.257	48	175	21	45	13	0	4	29	1	5	7	13	28	0	0	.325	.400	9
2007	Palm Beach (A)	.312	112	423	77	132	25	2	21	77	0	4	6	35	79	8	3	.370	.530	17
	Springfield (AA)	.292	7	24	5	7	2	0	3	3	0	0	0	1	6	0	0	.320	.750	2
2008	Springfield (AA)	.304	129	506	84	154	30	0	22	85	0	4	10	48	87	2	1	.373	.494	17
2009	Memphis (AAA)	.322	126	472	78	152	26	1	26	83	0	6	6	37	95	3	0	.374	.547	5
2010	Memphis (AAA)	.320	83	306	57	98	24	2	14	81	0	6	4	34	59	1	0	.389	.549	5
	ST. LOUIS	.246	44	114	12	28	7	0	4	18	0	1	0	9	26	0	1	.298	.412	1
2011	Springfield (AA)	.000	2	6	0	0	0	0	0	1	0	1	0	1	1	0	0	.125	.000	0
	Memphis (AAA)	.286	10	35	9	10	2	1	1	5	0	0	1	3	3	0	0	.359	.486	0
	ST. LOUIS	.315	75	200	33	63	15	0	11	40	1	2	1	15	40	5	0	.362	.555	0
2012	Palm Beach (A)	.364	3	11	1	4	0	0	1	1	0	0	0	1	2	0	0	.417	.636	0
	Memphis (AAA)	.353	4	17	3	6	0	0	2	7	0	0	0	0	2	0	0	.353	.706	0
	ST. LOUIS	.307	119	469	76	144	35	0	22	92	0	7	1	37	89	2	1	.354	.522	4
2013	ST. LOUIS	.315	134	508	71	160	29	2	13	97	0	5	10	40	100	2	0	.373	.457	1
2014	ST. LOUIS	.237	97	367	34	87	17	1	7	44	0	2	3	26	77	1	1	.291	.346	0
	Pawtucket (AAA)	.200	2	5	1	1	0	0	0	2	0	0	0	1	1	0	0	.333	.200	0
	BOSTON	.128	29	94	7	12	3	0	1	2	0	0	4	9	36	1	0	.234	.191	0
2015	Pawtucket (AAA)	.274	93	343	29	94	14	0	4	30	0	3	4	49	70	0	0	.368	.350	3
	BOSTON	.152	36	79	6	12	1	0	1	3	0	0	2	7	26	0	0	.239	.203	0
2016	Lowell (A)	.250	7	20	2	5	1	0	0	3	0	1	0	6	4	0	0	.407	.300	1
	Pawtucket (AAA)	.173	22	75	5	13	3	1	1	6	0	1	1	7	16	0	0	.250	.280	0
2017	Pawtucket (AAA)	.253	47	158	18	40	7	0	1	14	0	0	2	22	40	0	2	.352	.316	0
2018	El Paso (AAA)	.293	92	317	52	93	18	1	13	59	0	3	4	39	73	0	0	.375	.479	4
Major	League Totals	.276	534	1831	239	506	107	3	59	296	1	17	21	143	394	11	3	.333	.435	6
Minor	League Totals	.295	787	2893	442	854	165	8	113	486	1	34	45	297	566	14	6	.366	.475	63

\*Led league +Tied for league lead @Rehab assignment

#### **CAREER TRANSACTIONS**

2006.......Signed by the St. Louis Cardinals as an eighth-round selection in the First-Year Player Draft, June 13.
2014 ......Acquired by the Boston Red Sox with RHP Joe Kelly in exchange for RHP John Lackey, LHP Corey Littrell and cash considerations, July 31.

<sup>2018......</sup>Signed by the San Diego Padres as a minor league free agent, January 22.

<sup>......</sup>Signed by the San Diego Padres as a minor league free agent, December 18.



# MIGUEL DIAZ **RIGHT-HANDED PITCHER**

HEIGHT/WEIGHT: 6-0/224

QUICK HITS

Did not allow a baserunner through his

first four ML games, tied for the longest such streak in the majors since data was

BATS/THROWS: R/R **OPENING DAY AGE: 24** 

SERVICE TIME: 1.047

recorded in 1913.

• ML Debut: April 3, 2017 vs. LAD

First ML Win: April 10, 2017 at COL

BORN: November 28, 1994 in San Cristobal, Dominican Republic RESIDENCE: San Cristobal, Dominican Republic

ACQUIRED: From MIN in exchange for RHP Justin Haley and a player to be named later or cash considerations: December 8, 2016

#### **CAREER**

2018: Split the season between San Antonio (AA), El Paso (AAA) and SD...went 1-0 with a 4.82 ERA (10 ER, 18.2 IP) in 11 relief

- appearances with the Padres. • Began the season with SA and was transferred to ELP on 5/18.
- Assigned to SA on 6/13 before being recalled by SD on 7/8... optioned the next day to SA before being recalled by SD on 8/17. remaining with the big-league club for the rest of the season.
- Went 5-2 with a 2.35 ERA (17 ER, 65.0 IP) in his 19 appearances (nine starts) for the Missions...limited the opposition to a .195 average while also converting his two save opportunities.
- Posted an 0-3 record with an 8.10 ERA (12 ER, 13.1 IP) and a

### .304 opponent average in his five appearances (two starts) for ELP. • In his season debut with SD on 7/8 at ARI, struck out five in his 2.0 IP...Craig Stammen also struck out five in his 2.0 IP on 7/15 at CHC...the last Padre to strike out at least five in 2.0 IP-or-less was Tyson Ross in 2013 on 6/9 at

- SF (1.2 IP). Allowed at least one run in his next six relief appearances for SD from 8/17-9/7, posting a 7.36 ERA (9 ER, 11.0
- IP) and a .289 opponent average. Allowed just two hits and one run across his final four outings from 9/15-28, owning a 1.59 ERA (1 ER, 5.2 IP) and
- a .111 opponent average. · Earned his second big league win on 9/26 at SF, tossing 2.0 IP of hitless ball in SD's 3-2 victory.
- Posted a 3.55 road ERA (5 ER, 12.2 IP) compared to a 7.50 mark (5 ER, 6.0 IP) at home.
- Limited lefties to a .188 (6-for-32) average while righties hit .256 (10-for-39).
- Limited leadoff hitters to a .125 clip (2-for-16).
- · Opponents hit .188 (6-for-32) against him with runners on base, .143 (3-for-21) with RISP and .077 (1-for-13) with RISP/2 out.
- Relied on five pitches: four-seamer (53.6%), slider (23.9%), changeup (20.5%), sinker (1.7%) and curve (0.3%)

### 2017: Acquired by SD in the 2016 Rule 5 Draft and spent the entire season on the Major League roster, appearing in 31 games (three starts).

- Selected by MIN from MIL first overall in the Major League Phase of the Rule 5 Draft and then acquired by SD from MIN in exchange for RHP Justin Haley and cash on 12/8/16.
- Made his ML debut on 4/3 at LAD, tossing 1.1 perfect innings in relief with one strikeout.
- · Did not allow a baserunner through his first four games to begin his ML career, tied for the longest such streak in the majors since data was recorded in 1913.
- Earned his first ML win on 4/10 at COL.
- Made his first career start on 6/10 vs. KC, tossing 2.0 IP with one hit, three BB and one SO...made two additional starts on the season (6/16 at MIL and 6/21 at CHC).
- Placed on the 10-day DL on 6/23 with a strained right forearm and was transferred to the 60-day DL on 8/26.
- · Sent on a rehab assignment to the AZL Padres (R) on 8/15 and Lake Elsinore (A) on 8/20 before being reinstated on 8/29...his first appearance back from the DL came on 9/5 vs. STL.
- Following the season, made four relief appearances for Toros del Este of the Dominican Winter League and posted a 7.71 ERA (2 ER. 2.1 IP).

2016: Made 26 appearances (15 starts) for Wisconsin (A), going 1-8 with a 3.71 ERA (39 ER, 94.2 IP) and 91 SO to 29 BB while limiting opposing hitters to a .226 (83-for-368) average.

• In his 15 starts, went 1-6 with a 3.31 ERA (24 ER, 65.1 IP) and 61 SO to 16 BB while limiting the opposition to a .203 (51-for-251) average.

2015: Made seven appearances (five starts) for the AZL Brewers (R), going 0-3 with a 2.21 ERA (5 ER, 20.1 IP) and 23 SO to five BB.

2014: Made 13 appearances (five starts) for the AZL Brewers (R), going 4-2 with a 4.21 ERA (22 ER, 47.0 IP) and 53 SO against 20 BB.

### 2013: Made 11 appearances (nine starts) for the DSL Brewers (R), going 3-2 with a 2.40 ERA (13 ER, 48.2 IP).

 Tossed a career-high tying 7.0 innings on two occasions...allowed no runs on just three hits and two BB while striking out five on 7/18 vs. the DSL Jays...allowed two runs on two hits and one BB while striking out three on 8/8 vs. the DSL Yankees.

# 2012: Made his professional debut for the DSL Brewers (R), making 15 relief appearances (one start) with a 4.62 ERA (13 ER, 25.1 IP).

. Allowed just one run and four hits over his first six relief outings, posting a 1.00 ERA (1 ER, 9.0 IP)

#### PERSONAL

Miguel Angel Diaz...his all-time favorite baseball player is Pedro Martinez...signed by Brewers' scout Fernando Arango.

			N	1IGUI	EL DI	ΑZ	S CA	REE	R PITC	HING	REC	CORE	)						
YR	CLUB	W-L	ERA	G	GS	CG	SHO	sv	IP	Н	R	ER	HR	НВ	BB	SO	WP	BK	AVG
2012	DSL Brewers	0-3	4.62	15	1	0	0	1	25.1	27	20	13	0	3	15	21	3	0	.278
2013	DSL Brewers	3-2	2.40	11	9	0	0	0	48.2	36	17	13	0	3	21	34	2	1	.211
2014	AZL Brewers	4-2	4.21	13	5	0	0	0	47.0	42	24	22	3	3	20	53	5	1	.232
2015	AZL Brewers	0-3	2.21	7	5	0	0	0	20.1	20	12	5	1	0	5	23	1	0	.270
2016	Wisconsin (A)	1-8	3.71	26	15	0	0	3	94.2	83	49	39	7	5	29	91	12	3	.226
2017	SAN DIEGO	1-1	7.34	31	3	0	0	0	41.2	44	35	34	11	3	25	33	5	1	.275
	AZL Padres (R)@	1-0	0	1	0	0	0	0	2	0	0	0	0	0	1	2	0	0	.000
	Lake Elsinore (A)(	@ 0-0	3.68	2	2	0	0	0	7.1	8	3	3	0	0	3	5	0	0	.296
2018	SAN DIEGO	1-0	4.82	11	0	0	0	0	18.2	16	11	10	2	0	12	30	1	0	.225
	El Paso (AAA)	0-3	8.10	5	2	0	0	0	13.1	17	12	12	2	0	13	15	3	1	.304
	San Antonio (AA)	5-2	2.35	19	9	0	0	2	65.0	45	21	17	4	2	30	66	4	2	.195
Major	League Totals	2-1	6.56	42	3	0	0	0	60.1	60	46	44	13	3	37	63	6	1	.260
Minor	League Totals	14-23	3.45	99	48	0	0	6	323.2	278	158	124	17	16	137	310	30	8	.230

\*Led league +Tied for league lead @Rehab assignment

### **CAREER TRANSACTIONS**

2011......Signed by the Milwaukee Brewers as a non-drafted free agent, December 1.

2016.......Selected by the Minnesota Twins from the Milwaukee Brewers in the first round (first overall) in the Major League Phase of the 2016 Rule 5 Draft, December 8.

......Acquired by the San Diego Padres from the Minnesota Twins in exchange for RHP Justin Haley, December 8.



# ALEX DICKERSON

**OUTFIELDER** 

BATS/THROWS: L/L OPENING DAY AGE: 28

BORN: May 26, 1990 in Poway, CA

RESIDENCE: Poway, CA

ACQUIRED: Signed as a minor league free agent: December 10, 2018

### **NON-ROSTER INVITEE**

#### CAREER

2018: Missed the entire season after undergoing Tommy John surgery in March during Spring Training.

2017: Missed the entire season after undergoing surgery to remove bulging disc material from his lower back on 6/28.

# 2016: Split the season between El Paso (AAA) and SD, playing in 84 games and making 67 starts, with 65 in LF and two as the DH.

- Started the season with EI Paso and was recalled on 5/2 and optioned back to the Chihuahuas on 5/14...recalled again from EI Paso on 6/28 and remained with the ML club for the remainder of the season.
- Played in 62 total games for the Chihuahuas and hit .382 (83for-217) with 16 doubles, three triples, 10 HR, 51 RBI and 14 BB.
- Per STATS, became the first Padre to ever hit a pinch-hit grand slam for his first career home run on 5/10 at Chicago (NL) and
- just the sixth Padre to ever hit a grand slam for his first career HR.

  Became the only Padres rookie in team history to homer in four
- consecutive games from 7/24-27, just the 14th time in SD history that a player has hit a HR in four straight games.
- Had a career-high three hits in back-to-back games (7/24 at WSH and 7/25 at TOR).
- His HR on 7/25 at the Rogers Centre traveled to the fifth deck, 20 years ago to the day that then-bench coach Mark McGwire also hit a HR to the same level on 7/25/96.
- Hit .254 (49-for-193) with nine of his 10 HR coming against RHP compared to a .267 (16-for-60) mark against lefties.
- At home in 2016 he hit .294 (32-for-109) in 40 games compared to a .229 (33-for-144) mark in 44 games on the road.
- As a pinch hitter he hit .313 (5-for-16) with two home runs and six RBI.
- Hit safely in 14 of his 15 games with a plate appearance from 7/24-8/13 and hit .364 (20-for-55) with six doubles, five HR, 12 RBI, three walks and two stolen bases over that span.
- Over 22 games in July, hit .303 (20-for-66) with four doubles, five home runs, 13 RBI and 12 runs scored.

# 2015: Spent the majority of the season with El Paso (AAA), earning 2015 Pacific Coast League Rookie of the Year honors while also making his ML debut for San Diego.

- Recalled by Padres for first time in his career on 8/6 when Will Venable was placed on the paternity leave list...
  made his ML debut that day with a pinch-hit appearance at MIL.
- · Collected his first career hit the next day on 8/7 with a PH single in the bottom of the 11th inning vs. PHI.
- Optioned back to ELP the next day on 8/8 before being recalled for a second stint on 9/2, spending the remainder
  of the season with the ML club.
- Over 125 games for ELP, hit .307 (141-for-459) with 36 doubles, nine triples, 12 HR, 71 RBI and 82 runs scored, leading the Chihuahuas in hits, doubles and triples.
- Named to the All-PCL team and earned PCL Rookie of the Year honors...award was the second Rookie of the Year award for his career, also winning the award from the Eastern League in 2013 as a member of the Altoona Curve (Pittsburgh)...was the second Padres minor leaguer to win the PCL award, joining Sean Burroughs who won the award in 2001.
- Owned the PCL's 10th-best batting average while ranking tied for second in triples (nine), third in runs (82) and fourth in extra-base hits (57).

# 2014: Played in 41 games, including 34 with San Antonio (AA), missing a majority of the season with a left ankle injury.

- · Suffered a sprained ankle late in Spring...underwent surgery on his left heel to remove a bone cyst on 4/3.
- Began a rehab assignment with the AZL Padres (R) on 7/16, playing in four games before transferring his rehab to Eugene (A) on 7/20 for three games.
- Reinstated from the DL on 7/24, joining SA where he hit .321 (44-for-137) over 34 games.

## QUICK HITS

24

ML Debut: August 6, 2015 at MIL

HEIGHT/WEIGHT: 6-3/228

**SERVICE TIME: 2.146** 

- First ML Hit: August 7, 2015 vs. PHI, pinchhit single off Hector Neris
- Became the first Padre to hit a pinch-hit grand slam for his first career home run on May 10, 2016 at CHC (off Adam Warren)
- Became the only Padres rookie in team history to homer in four consecutive games from July 24-27, 2016.
- Pacific Coast League Rookie of the Year with El Paso (2015).

2013: Spent the entire season with Altoona (AA), earning Eastern League Rookie of the Year and Post-Season All-Star honors after hitting .288 (130-for-451) with a career-high 17 HR and 68 RBI.

- Named Eastern League Player of the Week twice (7/8-14 and 7/22-28).
- Named a MiLB.com Organization All-Star for PIT after the season.

2012: In his first full professional season, spent the entire campaign with Bradenton (A), being named the Florida State League's Player of the Year after hitting .295 (144-for-488) with 13 HR and 90 RBI.

- · Became the first player in Marauders history to be named FSL Player of the Year.
- Also named an Organization All-Star by MiLB.com for PIT and a FSL Post-Season All-Star.
- Led all FSL first basemen in double plays (107)...finished second in the FSL in RBI and third in hits and total bases (220).

2011: Made his professional debut with State College (A), playing in 41 games for the Spikes after signing with PIT as a third-round selection in the First-Year Player Draft.

• Finished second among all Short-Season players with 16 doubles for State College.

#### **PERSONAL**

Alexander (Alex) Ross Dickerson...son of Ross and Carol...has one sister, Kelsie, who played soccer at UC Berkeley from 2013-15...graduated from Poway High School in nearby Poway, Calif., where he was named All-San Diego Division I Player of the Year by the San Diego Baseball Advisory Committee and All-San Diego by the Union-Tribune... also named All-District 8 by American Baseball Coaches Association at Poway High...also picked up First Team All-Palomar League honors...attended Indiana University, where he hit .367 (79-for-215) with 10 doubles, nine home runs, 49 RBI, 33 runs scored and a .540 slugging percentage in 54 games as a senior...named the First-Team All-Big Ten Designated Hitter in 2011...was the 2010 Big Ten Triple Crown winner (.419 average, 24 home runs, 75 RBI) and First-Team All-American...ranked tied for first in school history in career home runs (47)... was a unanimous 2010 selection as Big Ten Player-of-the-Year...became the first player in conference history to pick up Freshman-of-the-Year and Player-of-the-Year honors in consecutive years...has a dog named Lucy...favorite all-time movie is Forrest Gump...signed by Pirates' scout Jerry Jordan.

			1	ALEX	DIC	KER	SON	's c	ARI	ER I	BATI	ΓING	RE	CORI	D					
YR	CLUB	AVG	G	AB	R	Н	2B	3B	HR	RBI	SH	SF	HP	BB	so	SB	CS	OBP	SLG	Е
2011	State College (A)	.313	41	150	25	47	16	1	3	19	0	2	5	16	28	0	0	.393	.493	6
2012	Bradenton (A)	.295	129	488	65	144	31	3	13	90	2	5	7	39	93	12	7	.353	.451	17
2013	Altoona (AA)	.288	126	451	61	130	36	3	17	68	2	3	8	27	89	10	7	.337	.494	1
2014	AZL Padres (R)@	.286	4	14	3	4	1	2	0	0	0	0	0	0	3	0	0	.286	.643	0
	Eugene (A)	.300	3	10	3	3	1	0	0	2	0	0	0	3	2	0	0	.462	.400	0
	San Antonio (AA)	.321	34	137	20	44	11	2	3	24	0	0	1	9	28	0	1	.367	.496	1
2015	El Paso (AAA)	.307	125	459	82	141	36	9	12	71	0	7	8	45	96	4	0	.374	.503	5
	SAN DIEGO	.250	11	8	0	2	0	0	0	0	0	0	0	0	3	0	0	.250	.250	0
2016	El Paso (AAA)	.382	62	217	50	83	16	3	10	51	0	4	5	14	27	0	0	.425	.622	1
	SAN DIEGO	.257	84	253	39	65	16	2	10	37	0	2	4	26	44	5	1	.333	.455	3
2017								Did No	ot Pla	у										
2018								Did No	ot Pla	у										
Major	League Totals	.257	95	261	39	67	16	2	10	37	0	2	4	26	47	5	1	.331	.448	3
Minor	League Totals	.309	524	1926	309	596	148	23	58	325	4	21	34	153	366	26	15	.367	.501	31
*Led le	ague +Tied for leag	ue lead	@Reh	ab assig	nment															

### CAREER TRANSACTIONS

2008	Selected by the Washington Nationals in the 48th round of the First-Year Player Draft (did not sign)	

<sup>2011......</sup>Signed by the Pittsburgh Pirates as a third-round selection in the First-Year Player Draft, July 14.

<sup>2013......</sup>Acquired by the San Diego Padres from the Pittsburgh Pirates in exchange for RHP Miles Mikolas and OF Jaff Decker, November 25.

<sup>2018......</sup>Signed by the San Diego Padres as a minor league free agent, December 10.



# DIETRICH ENNS LEFT-HANDED PITCHER

@DietrichEnns

**OUICK HITS** 

MiLB.com Organization All-Star (NYY,

Eastern League Mid-Season All-Star

• ML Debut: August 10, 2017 at MIL (w/MIN)

· First ML Strikeout: August 15, 2017 vs.

CLE, Yan Gomes in the eighth.

All-Star (2013)

(2016) and Southern League Mid-Season

**75** 

 BATS/THROWS: L/L
 HEIGHT/WEIGHT: 6-1/216

 OPENING DAY AGE: 27
 SERVICE TIME: 0.027

BORN: May 16, 1991 in Frankfort, IL

RESIDENCE: Frankfort, IL

ACQUIRED: Signed as minor league free agent: November 28, 2018

#### **NON-ROSTER INVITEE**

#### **CAREER**

2018: Divided the season between Chattanooga (AA) and Rochester (AAA), combining for 106 strikeouts in 25 appearances (22 starts) with a 4.60 ERA (66 ER, 129.0 IP).

- Began the season with ROC and was assigned to CHA on 6/28.
- His 4.69 SO/BB ratio with CHA (61 SO against 13 BB) was his highest with a single club in a season since his 4.93 mark in 2013 with Charleston (A).

2017: Began the season with Scranton/Wilkes-Barre (AAA) of NYY before being acquired by MIN, making his ML debut on 8/10 at MIL.

- Began the season making two starts with SWB, allowing two runs in 11.0 IP.
- · Missed two months with a right shoulder strain and made one rehab start with GCL Yankees (R).
- Reinstated on 7/1 and made five starts with SWB, posting a 2.54 ERA (8 ER, 28.1 IP).
- Acquired by MIN along with Zack Littell from NYY on 7/30 in exchange for LHP Jaime García.
- Made one start for ROC, allowing two runs in 6.0 IP...recalled on 8/10, making his ML debut at MIL, allowing two
  runs (one earned) on five hits in 2.1 IP...recorded first career hit, an infield single off Zach Davies in the third.
- Placed on 10-day DL on 8/17 with a left shoulder strain, ending his season.

2016: Began the season with Trenton (A) and went 7-2 with a 1.93 ERA (15 ER, 70.0 IP), en route to being selected to the Eastern League Mid-Season All-Star Team.

- Set a TRE record for a season-opening scoreless streak (23.2 IP).
- On 4/22 vs. Akron, recorded a career-high 11 SO over 6.0 scoreless IP, as his no-hit bid was broken up in the sixth.
- Named EL Player of the Month for April after going 3-0 and tossing 23.2 scoreless IP over four starts.
- Moved to the bullpen on 8/16 and owned a 1-0 record and a 3.86 ERA (3 ER, 7.0 IP) in four relief appearances.
- Recorded a save and tossed 3.1 scoreless IP in two postseason appearances...added to NYY 40-man roster on 11/11.

2015: Combined with the GCL Yankees 2 (R) and Tampa (A) to go 2-1 with a 0.61 ERA (4 ER, 58.2 IP) in 13 appearances (12 starts).

- Posted an 8.44 K/9.0 IP ratio and had the lowest ERA among all minor leaguers who threw at least 50.0 IP.
- Began the season with the GCL Yankees 2 and did not allow an earned run in three starts, going 1-0 in 11.1 IP with six BB against 15 SO.
- Transferred to TAM on 7/12 and went 1-1 with a 0.76 ERA (47.1 IP, 4ER) in 10 games (nine starts).

2014: Spent the entire season with Tampa (A), going 3-2 with a 1.42 ERA (4 ER, 25.1 IP) and 10 walks against 26 strikeouts in 13 appearances...held opponents to a .184 (16-for-87) batting average.

2013: With Charleston (A) and Tampa (A), combined to go 4-6 with one save and a 2.94 ERA (27 ER, 82.2 IP) with 112 strikeouts in 28 appearances (eight starts).

- Selected to the South Atlantic League Mid-Season All-Star Team...named SAL Pitcher of the Week from 5/20-26, going 2-0 in two games and allowing just three hits, no walks and no runs.
- Promoted to TAM on 6/17 and went 0-5 with a 5.63 ERA (38.1 IP, 24 ER) in nine games (seven starts).

2012: Made his professional debut, going 2-0 with a 2.11 ERA (42.2 IP, 34 H, 10 ER, 15 BB, 33K) in 22 relief appearances with Staten Island (A)...held opponents to a .218 (34-for-156) batting average.

## **PERSONAL**

Dietrich Enns...grew up in Frankfort, IL, where he attended Lincoln-Way East High School...played three seasons at Central Michigan (2010-12)...as a freshman in 2010, earned Louisville Slugger Freshman All-America and First-Team All MAC, and was named MAC Freshman of the Year after going 7-0 with a 2.12 ERA (14 ER, 59.1 IP) in 20 appearances...named to the 2011 Cape Cod League All-Star Team.

			D	IETRI	CHI	ENN	S' CA	REE	R PITC	HINO	a RE	COR	0						
YR	CLUB	W-L	ERA	G	GS	CG	SHO	SV	IP	Н	R	ER	HR	НВ	BB	SO	WP	BK	AVG
2012	Staten Island (A)	2-0	2.11	22	0	0	0	0	42.2	34	10	10	0	0	15	33	0	1	.218
2013	Charleston (A)	4-1	0.61	19	1	0	0	1	44.1	23	5	3	0	3	14	69	0	0	.151
	Tampa (A)	0-5	5.63	9	7	0	0	0	38.1	36	34	24	4	2	21	43	1	0	.248
2014	Tampa (A)	3-2	1.42	13	1	0	0	0	25.1	16	4	4	1	1	10	26	1	0	.184
2015	GCL Yankees 2 (R)	1-0	0.00	3	3	0	0	0	11.1	6	2	0	0	0	6	15	0	0	.150
	Tampa (A)	1-1	0.76	10	9	0	0	0	47.1	27	10	4	0	1	14	40	4	0	.163
2016	Trenton (AA)	7-2	1.93	12	12	1	0	0	70.0	55	15	15	3	1	30	74	0	0	.221
	Scranton-WB (AAA	) 7-2	1.52	14	10	0	0	1	65.0	47	13	11	3	2	26	50	1	0	.208
2017	Scranton-WB (AAA	.) 1-1	2.29	7	7	0	0	0	39.1	30	11	10	1	2	10	37	0	0	.207
	GCL Yanks East (R	1-0	0.00	1	0	0	0	0	6.0	2	0	0	0	0	0	10	1	0	.095
	Rochester (AAA)	0-1	2.31	3	1	1	0	1	11.2	13	3	3	2	0	4	9	0	0	.289
	MINNESOTA	0-0	6.75	2	1	0	0	0	4	7	4	3	2	0	1	2	0	0	.350
2018	Rochester (AAA)	5-7	5.14	14	13	1	0	0	68.1	76	40	39	8	3	30	45	4	0	.259
	Chattanooga (AA)	4-5	4.01	11	9	0	0	0	60.2	60	28	27	4	0	13	61	3	0	.285
Minor	League Totals	36-27	2.55	138	73	3	0	3	530.1	425	175	150	26	15	193	512	15	1	.220
Major	League Totals	0-0	6.75	2	1	0	0	0	4	7	4	3	2	0	1	2	0	0	.350

<sup>\*</sup>Led league +Tied for league lead @Rehab assignment

### **CAREER TRANSACTIONS**

2012......Signed by the New York Yankees as a 19th-round selection in the First-Year Player Draft, June 9.

2018......Signed by the San Diego Padres as a minor league free agent, November 28.

<sup>2017.......</sup>Acquired by the Minnesota Twins along Zack Littell from the New York Yankees in exchange for LHP Jaime Garcia, July 30.



# ROBBIE ERLIN

@RobbieErlin27

41

HEIGHT/WEIGHT: 5-11/199 SERVICE TIME: 4.078

**OUICK HITS** 

Led all ML relievers in SO/BB ratio (11.00)

· In relief in 2018, had a 2.05 ERA (12 ER,

and BB/9 IP (0.68) in 2018.

52.2 IP) and .210 opponent clip

• First ML Win: June 1, 2013 vs. TOR

• ML Debut: April 30, 2013 at CHC

OPENING DAY AGE: 28 SERVICE TIME: 4.078
BORN: October 8. 1990 in Oakland. CA

RESIDENCE: Santa Cruz, CA

BATS/THROWS: R/L

**ACQUIRED:** From TEX along with RHP Joe Wieland in exchange for RHP Mike Adams: July 31, 2011

#### **CAREER**

# 2018: Spent the entire season with SD, making his first appearance since April 2016.

- Set career highs in starts (12), appearances (39), IP (109.0) and induced GIDP (11)...his four wins tied his career high (four in 2014).
- Led all ML relievers in SO/BB ratio (11.00) and BB/9 IP (0.68)... finished the year having walked just 12 of his 439 batters he faced.
- 27 of his first 29 appearances came in relief from 3/31-4/24 before making 10 consecutive starts to close the season from 8/2-9/25.
- In relief, had a 2.05 ERA (12 ER, 52.2 IP) and a .210 opponent clip...had a 6.23 ERA as a starter (39 ER, 56.1 IP) with a .311 opponent average.
- On 8/2 at CHC, earned his first ML win as a starter since 9/26/15 vs. ARI...held CHC to two hits and one run in 5.0 innings of work.
- Worked a career-high 6.0 innings in his start on 8/15 vs. LAA, allowing two runs (earned) on eight hits and two strikeouts without a walk...fanned a career-high seven batters on 9/1 vs. COL.
- At home, posted a 3.02 ERA (20 ER, 59.2 IP), and on the road, posted a 5.66 ERA (31 ER, 49.1 IP).
- His spin rate on his curveball (2,481 revolutions per minute) was the highest spin rate of any of his pitches in a season since data was available in '15...opponents hit just .197 against his curve in 2018.
- In the first inning, he posted a 0.75 ERA (1 ER, 12.0 IP) compared to a 12.41 ERA (17 ER, 12.1 IP) in the second inning.
- Relied on six pitches: four-seamer (31%), sinker (28.5%), curve (18.6%), changeup (16.9%), slider (4.9%) and cutter (0.1%).
- · At the plate, had a career-high five hits (.217 average), second-most among all SD pitchers (Tyson Ross had six).

#### 2017: Missed the entire season recovering from Tommy John surgery on his left elbow.

# 2016: Began the year with El Paso (AAA) but did not pitch in a game for the Chihuahuas, being called up by SD on 4/8 and making three starts before undergoing season-ending Tommy John surgery on his left elbow on 5/17.

- Optioned to ELP on 4/3 as the Padres set their Opening Day roster and was called up on 4/8 after RHP Tyson Ross landed on the 15-day DL following his Opening Day start.
- Made his first start on 4/8 at COL, working 3.2 scoreless IP that day.
- Landed on the 15-day DL on 4/21 with a left elbow strain, missing the remainder of the season.
- Transferred to the 60-day DL on 5/11...underwent season-ending Tommy John surgery on his left elbow on 5/17

# 2015: Spent most of the year with El Paso (AAA) where he made 24 starts for the Chihuahuas, going 7-6 with a 5.60 ERA (78 ER, 125.1 IP) before making three starts for SD.

- Started Game 3 in the best-of-five Pacific Coast League Pacific Conference Championship series for the Chihuahuas
  against Fresno and extended the series as he earned the win after allowing four runs (three ER) on eight hits with
  three strikeouts against one walk over 6.0 IP...it was the first playoff win in El Paso franchise history.
- Made three ML appearances (all starts) after being recalled from ELP on 9/14...made his first start on 9/19 at COL and took the loss after he allowed seven runs on nine hits over 3.0 IP...allowed a combined two runs over his final two starts, going 1-1 with a 1.29 ERA (2 ER, 14.0 IP) and eight SO to one BB.
- Took a no-hit bid into the sixth inning of his start on 9/26 vs. ARI before allowing a triple to Ender Inciarte with two outs.
- Became the first LHP to start a game for SD in 2015 with his start on 9/19 and the first Padre to do so since his last start for the Padres on the final game of the 2014 season (9/28/14 at SF)...the Padres used a right-handed starter in each of the first 148 games of the season before his start on 9/19.

# 2014: Made his first career Opening Day roster, seeing action in 13 games (11 starts) for SD...missed most of the season with left elbow soreness.

- Over his 11 starts for SD, went 4-5 with a 4.76 ERA (31 ER, 58.2 IP) and 45 SO against 15 BB.
- In his two relief outings, allowed three runs in 2.2 IP (10.13 ERA).
- Landed on the 15-day DL on 5/22 (retro 5/18) with left elbow soreness...transferred to the 60-day DL on 6/26.
- Made four rehab starts between the AZL Padres (R) and San Antonio (AA) from 7/27-8/17, posting a 2.92 ERA (4 ER, 12.1 IP) and 15-to-4 SO/BB ratio.
- Reinstated from the DL on 8/18 and optioned to El Paso (AAA) where he went 0-1 with a 9.28 ERA (11 ER, 10.2 IP) in two starts before being recalled on 9/1.

# 2013: Made his ML debut for SD, splitting the season between SD and Tucson (AAA) for 31 combined appearances (29 starts).

- Was 3-3 with a 4.12 ERA (25 ER, 54.2 IP) with 40 SO in 11 games (nine starts) during four stints with the Padres.
- Finished the season with SD by going 2-1 with a 1.97 ERA (7 ER, 32.0 IP) with 24 SO over his final five starts... began his ML career posting a 1-2 record with a 7.15 ERA (18 ER, 22.2 IP) with 16 SO in six games (four starts).
- Called up to the majors from TUC on 4/24...made his ML debut on 4/30 at CHC, allowing two runs in 1.0 IP.
- Recorded his first ML win in his first career start on 6/1 vs. TOR, limiting TOR to two ER in 6.1 IP with seven SO.
- Posted a 2.18 ERA with 30 SO in five starts at Petco Park...was 1-3 with a 7.06 ERA with 10 SO on the road.
- · Picked up his first ML hit on 9/3 vs. SF off Madison Bumgarner.

# 2012: Spent the majority of the season with San Antonio (AA), going 3-1 with a 2.92 ERA (17 ER, 52.1 IP) in just 11 starts for the Missions, missing time due to a stint on the disabled list.

- Began the season with SA and averaged 12.4 SO/9 IP while also posting a 5.14 SO/BB ratio in his 11 starts.
- Landed on the DL on 5/15 with left elbow tendinitis...made three starts for the AZL Padres (R) on a rehab assignment...
   reinstated from the DL on 8/18.

# 2011: Acquired by SD at the trade deadline from TEX along with RHP Joe Wieland in exchange for RHP Mike Adams...pitched for Myrtle Beach (A), Frisco (AA) and San Antonio (AA).

- Entered the season as TEX's No. 4 prospect according to Baseball America.
- Posted a 1.38 ERA (4 ER, 26.0 IP) in six starts after joining San Antonio...allowed no runs in three of his starts for the Missions...struck out 31 while walking just four, averaging 10.7 SO/9 IP.

## 2010: Spent the entire season with Hickory (A) and was named to the South Atlantic League All-Star game.

- · His 0.92 WHIP led all full-season minor league pitchers while his 2.12 ERA ranked third.
- Opened the season as a reliever, allowing just one earned run over his first eight appearances (20.1 IP)...joined the starting rotation 5/18, retiring all 15 batters he faced in his first start.

#### 2009: Made his professional debut with the AZL Rangers (R), working 4.0 IP over three relief outings.

• Ranked as the 155th-best prospect prior to the 2009 First-Year Player Draft by Baseball America.

#### **PERSONAL**

Robert (Robbie) Joseph Erlin...son of Rick and Sue...has two brothers, Matt, who served in the United States Marine Corps, and Tom, who played baseball at Cal Poly, San Luis Obispo from 2009-11...his grandfather, Dick, also served in the USMC and his other grandfather, Steve, served in the Army...graduate of Scotts Valley (CA) High School, where he went 9-1 with a 0.63 ERA his senior season and was named Sentinel All-County Player of the Year...originally committed to play at Cal Poly, San Luis Obispo...enjoys golfing and his favorite TV show is *It's Always Sunny in Philadelphia*...is a fan of Leonardo DiCaprio movies...roots for the Golden State Warriors and the Oakland Raiders... originally signed by Texas Rangers' scout Butch Metzger.

				neel	E ED	LIM	'S C A	DEE	R PITO	HIM	2 DE	CUBI	n .						
YR	CLUB	W-L	ERA	G	GS	CG	SHO	SV	IP	Н	R	ER	HR	HB	BB	SO	WP	BK	AVG
2009	AZL Rangers (R)	0-0	2.25	3	0	0	0	0	4.0	5	1	1	0	0	1	9	0	0	.294
2010	Hickory (A)	6-3	2.12	28	17	0	0	1	114.2	89	37	27	9	4	17	125	4	0	.213
2011	Myrtle Beach (A)	3-2	2.14	9	9	0	0	0	54.2	25	15	13	7	3	5	62	1	0	.132
	Frisco (AA)	5-2	4.32	11	10	0	0	0	66.2	73	34	32	9	2	7	61	1	2	.282
	San Antonio (AA)	1-0	1.38	6	6	0	0	0	26.0	26	4	4	2	0	4	31	0	0	.265
2012	San Antonio (AA)	3-1	2.92	11	11	0	0	0	52.1	53	21	17	6	3	14	72	1	0	.255
	AZL Padres (R)@	0-2	2.16	3	3	0	0	0	8.1	7	7	2	0	0	2	8	1	0	.206
2013	Tucson (AAA)	8-3	5.07	20	20	0	0	0	99.1	125	65	56	11	1	34	84	4	1	.307
	SAN DIEGO	3-3	4.12	11	9	0	0	0	54.2	53	26	25	6	0	15	40	3	0	.255
2014	SAN DIEGO	4-5	4.99	13	11	Ō	Ō	Ō	61.1	71	34	34	6	1	15	46	4	Ō	.293
	AZL Padres (R)@	0-0	0.00	1	1	0	0	0	2.0	1	0	0	0	0	0	5	1	0	.111
	San Antonio (AA)@		3.48	3	3	0	0	Ô	10.1	12	4	4	1	0	4	10	Ô	Ô	.293
	El Paso (AAA)	0-1	9.28	2	2	0	0	0	10.2	21	12	11	2	0	2	8	1	0	.438
2015	El Paso (AAA)	7-6	5.60	24	24	1	1	0	125.1	151	90	78	22	6	37	105	5	n	.297
2010	SAN DIEGO	1-2	4.76	3	3	Ó	ò	Õ	17.0	16	9	9	1	1	2	10	1	n	.258
2016	SAN DIEGO	1-2	4.02	3	2	0	Ô	Ö	15.2	12	7	7	3	Ö	3	13	2	0	.218
2017	SAN DIEGO	1-2	4.02	3	_	U	•	_	ot Pitch	12	,	,		U	3	13	_	U	.210
2017	SAN DIEGO	4-7	4.21	39	12	0	0	0 0	109.0	112	57	51	12	0	12	88	2	4	.267
		13-19	4.40	69	37	0	0	0	257.2	264	133	126	28	2	47	197	12	4	
	League Totals					- 0		<u> </u>										1	.268
winoi	r League Totals	33-20	3.84	121	106	1	1	1	574.1	588	290	245	69	19	127	580	19	3	.263

<sup>\*</sup>Led league +Tied for league lead @Rehab assignment

#### **CAREER TRANSACTIONS**

2009.......Signed by the Texas Rangers as a third-round selection in the First-Year Player Draft, July 29.

2011......Acquired by the San Diego Padres along with RHP Joe Wieland from the Texas Rangers in exchange for RHP Mike Adams, July 31.



# **ANDERSON ESPINOZA**

RIGHT-HANDED PITCHER

BATS/THROWS: R/R

HEIGHT/WEIGHT: 6-0/205

OPENING DAY AGE: 21 SERVICE TIME: 0.000

BORN: March 9, 1998 in Caracas, Venezuela

RESIDENCE: Caracas, Venezuela

ACQUIRED: From BOS in exchange for LHP Drew Pomeranz: July 14, 2016

#### CAREER

2018: Espinoza (pronounced es-pee-NO-sa) missed the entire season recovering from Tommy John surgery in August 2017.

 Entered 2019 rated by Baseball America as the No. 12 prospect in the SD system.

2017: Missed the first three months of the season with a forearm strain before being diagnosed with a torn ulnar colateral ligament...underwent Tommy John surgery in Dallas in August.

## **OUICK HITS**

@paarking

- Entered 2019 rated by Baseball America as the No. 12 prospect in the Padres system.
- Rookie All-Star team selection by Baseball America (2015)

2016: Made 25 appearances (24 starts) between Greenville (A) and Fort Wayne (A)...acquired by SD from BOS in exchange for LHP Drew Pomeranz on 7/14.

- Made 17 starts for GVL, going 5-8 with a 4.38 ERA (4 ER, 5.0 IP).
- Went 1-1 with a 2.45 ERA (5 ER, 18.1 IP) with 20 SO against five BB in his first four starts from 4/8-23.
- Struck out a career-high 11 batters on 5/5 vs. Augusta.
- Acquired by SD on 7/14 and assigned to FW...at the time of the trade, he was ranked the No. 15 prospect in all of baseball, the No. 4 pitching prospect by Baseball America and became the SD's top prospect by to MLB Pipeline.
- Made eight appearances (seven starts) for FW, going 1-3 with a 4.73 ERA (17 ER, 32.1 IP).
- Allowed three earned runs or fewer in 18 of his 24 starts, two or fewer in 14 starts, one or fewer 10 times and no runs five times.

2015: Made 15 starts between the Dominican Summer League Red Sox (R), Gulf Coast League Red Sox (R) and Greenville (A), going 0-2 with a 1.23 ERA (8 ER, 58.1 IP) and a .193 opponent average.

 Named to the Rookie All-Star team by Baseball America while with the GCL Red Sox...posted a 0.68 ERA (3 ER, 40.0 IP) with 40 SO against nine BB with the GCL Sox.

#### **PERSONAL**

Anderson Jose Espinoza...is the son of Jose Espinoza and Dameli Dominguez...has one brother, Jackson...his favorite artist is Tego Calderón...enjoys Denzel Washington movies and his favorite show is *El Chavo del Ocho.*..his all-time favorite baseball player is José Alutve.

			ANDE	RSO	N ES	PIN	OZA	S CA	REER	PITCI	HING	i RE	COR	D					
YR	CLUB	W-L	ERA	G	GS	CG	SHO	sv	IP	Н	R	ER	HR	НВ	BB	SO	WP	BK	AVG
2015	Greenville (A)	0-1	8.10	1	1	0	0	0	3.1	4	3	3	0	0	2	4	1	0	.267
	DSL Red Sox2 (R)	0-0	1.20	4	4	0	0	0	15.0	13	6	2	0	2	3	21	1	1	.232
	GCL Red Sox (R)	0-1	0.68	10	10	0	0	0	40.0	24	5	3	0	4	9	40	1	2	.170
2016	Greenville (A)	5-8	4.38	17	17	0	0	0	76.0	77	39	37	2	2	27	72	11	0	.269
	Fort Wayne (A)	1-3	4.73	8	7	0	0	0	32.1	38	17	17	1	3	8	28	4	0	.290
2017						- 1	Did Not	Play	- Injured										
2018							Did Not	Play	- Injured										
Minor	League Totals	6-13	3.35	40	39	0	0	0	166.2	156	70	62	3	11	49	165	18	3	.248

#### CAREER TRANSACTIONS

2014......Signed by the Boston Red Sox as a international free agent, August 15.

2016......Acquired by the San Diego Padres from the Boston Red Sox in exchange for LHP Drew Pomeranz, July 14.



# TY FRANCE

INFIELDER

BATS/THROWS: R/R

**OPENING DAY AGE: 24** 

BORN: July 13, 1994 in Downey, CA

**RESIDENCE:** Duarte, CA

ACQUIRED: Signed as a 34th-round selection in the 2015 First-Year Player Draft

HEIGHT/WEIGHT: 5-11/215

SERVICE TIME: 0.000

CAREER

2018: Played 112 games for San Antonio (AA) before being promoted to El Paso (AAA), playing 25 games with the Chihuahuas and posting a .914 OPS.

- His 137 games played, 136 hits, 30 doubles, 22 HR and 96 RBI between SA and ELP set single season career highs.
- While with SA, ranked second in the Texas League in AB/RBI (5.39), fifth in RBI (77), tied for fifth in sacrifice flies (five), sixth in PA/K (6.84), eighth in SLG (.448) and 10th in OPS (.798).
- Earned TL Mid-Season All-Star honors, batting .253/.364/.441 with 17 doubles, one triple, 10 HR and 51 RBI in the first half with SA.
- · Slashed .287/.382/.532 in 25 games with ELP, logging eight doubles, five homers, 19 RBI and 13 BB.
- Logged his first multi-HR game as a professional on 5/2 at Frisco.
- Entered 2019 rated as the No. 28 prospect in the Padres system by Baseball America.

# **OUICK HITS**

- · Attended San Diego State University, where he was coached by Tony Gwynn.
- Texas League Mid-Season All-Star (2017, 2018).
- · MiLB.com Organization All-Star (SD, 2016).
- · Entered 2019 rated as the No. 28 prospect in the Padres system by Baseball America

### 2017: Divided the season between Lake Elsinore (A) and San Antonio (AA), en route to being named a Texas League Mid-Season All-Star.

- Between the two clubs, played in 127 games and hit .278 (132-for-474) with a .353 OBP, 24 doubles, three triples, five HR, 58 RBI and 29 BB.
- Named a TL Mid-Season All-Star, batting .295/.351/.442 with 12 doubles and three HR in the first half with SA.
- Hit .288 (32-for-111) with a .389 OBP for LE prior to his promotion...among players who had at least 100 AB in the California League, his .389 OBP ranked eighth.
- Though he played just 97 games for SA, France's 100 hits were fourth-most on the club and his 20 doubles tied for third.

### 2016: Split the year between Fort Wayne (A) and Lake Elsinore (A), earning MiLB.com Organization All-Star honors, playing a combined 128 games and slashing .271/.287/.420.

- Began the season with FW, hitting .237 (52-for-219) with a .400 OBP and 44 walks in 69 games from 4/7-6/28...his .400 OBP ranked sixth in the Midwest League (min. 200 AB).
- · Following his promotion to LE, proceeded to hit .304 (68-for-224) in 60 games with 16 doubles, nine HR, 38 RBI, 15 BB and 12 HBP.
- · Started in 59 of the 60 games in which he appeared for LE...the Storm went 32-28 in games in which he played (went 37-43 in games in which France did not play).

#### 2015: Spent his first professional season with Tri-City (A), playing 66 games and hitting .294 (69-for-235) with a .425 OBP.

• Led TC in doubles (20) and finished second in hits, XBH (21), RBI (36), BB (43), average, OBP and SLG (.391).

### **PERSONAL**

Tyler Lawrence France...San Diego State product developed under the tutelage of Tony Gwynn...when speaking about his former coach as SDSU, Tony Gwynn, France said, "His big thing was don't overdo things. If it's working, stick with it. I've been keeping that in the back of my head and going off that. One of the things that he said was, 'Know who you is,' kind of jokingly. I base my role off of that."

				TY	FR/	ANC	E'S	CAR	REER	BAT	ΓΤΙΝ	G RE	COF	RD.						
YR	CLUB	AVG	G	AB	R	Н	2B	3B	HR	RBI	SH	SF	HP	ВВ	SO	SB	CS	OBP	SLG	E
2015	Tri-City (A)	.294	66	235	36	69	20	0	1	36	0	2	12	43	50	4	2	.425	.391	4
2016	Lake Elsinore (A	A).304	60	224	39	68	16	0	9	38	1	4	12	15	47	3	4	.373	.496	11
	Fort Wayne (A)	.237	68	219	35	52	8	0	5	35	1	1	16	44	49	3	3	.400	.342	5
2017	Lake Elsinore (A	A).288	30	111	10	32	4	2	0	19	0	1	12	7	16	1	0	.389	.360	1
	San Antonio (AA	1).275	97	363	42	100	20	1	5	39	0	2	15	22	68	1	0	.341	.377	11
2018	San Antonio (AA	1).263	112	415	66	109	22	2	17	77	1	5	25	33	70	3	4	.349	.448	12
	El Paso (AAA)	.287	25	94	18	27	8	0	5	19	0	1	2	13	19	0	0	.382	.532	3
Mino	r League Totals	.275	458	1661	246	457	98	5	42	263	3	16	94	177	319	15	13	.374	.416	47
*Led le	ague +Tied for lead	ue lead	@Reh	nab assid	nment															

CAREER TRANSACTIONS

2015......Signed by the San Diego Padres as a 34th-round selection in the First-Year Player Draft, June 16.



# **GREG GARCIA**

**INFIELDER** 

BATS/THROWS: L/R OPENING DAY AGE: 29

BORN: August 8, 1989 in El Cajon, CA

RESIDENCE: Santee, CA

ACQUIRED: Claimed off waivers from STL: November 6, 2018

#### CAREER

### 2018: Spent the entire season with STL, recording the secondmost PH at-bats (49) and plate appearances (57) in the majors.

- Ended the season with 181 career PH plate appearances, which tied for 12th among active players with LAD's Justin Turner.
- Played in 100+ games in consecutive seasons for the first time in his career (133 in 2017 and 114 in 2018).
- · His three stolen bases set a career high in a season.
- Recorded a career-high two-HR game on 4/14 at CIN, going 3-for-4 with a double, three RBI and three runs scored...hit both HR off LHP Brandon Finnegan, his first and second-career HR off a LHP.
- Appeared in 114 games and made 34 starts, including 16 at 2B, 13 at SS and three at 3B.
- Averaged 4.39 pitches/PA as a pinch-hitter (14th in MLB).
- Against NL West clubs, hit .292 (7-for-24) with a .320 OBP.
- · Hit .167/.200/.417 vs. LHP and .229/.324/.287 against RHP.
- Made his first-career pitching performance on 6/21 at MIL in the eighth...worked a scoreless inning, allowing one hit in a 11-3 loss.

# OUICK HITS

HEIGHT/WEIGHT: 5-11/198

**SERVICE TIME: 3.083** 

- Played in 100+ games in consecutive seasons for the first time in his career (133 in 2017 and 114 in 2018).
- Enters 2019 having played in 105 games at 2B, 91 at 3B, 72 at SS and one as pitcher at the ML level.
- ML Debut: April 28, 2014 vs. MIL
- First ML Hit: April 30, 2014 vs. MIL, a double off Wei-Chung Wang.
- First ML HR: June 26, 2015 vs. CHC, off Pedro Strop.

# 2017: Played in a career-high 133 games with STL while making 52 starts (23 at 3B, 21 at 2B and eight at SS)... posted career highs in hits (61), RBI (20) and triples (two).

- · His .365 OBP at the season's end was more than 100 points higher than his batting average (.253).
- Hit .222 (10-for-45) as a pinch-hitter, tying for second-most pinch hits (10) on the club...reached base safely in five consecutive PH appearances (9/20-24).
- Hit a 462-foot HR on 5/28 at COL off German Marquez, the longest of his career.

# 2016: Made his first-career Opening Day roster and set career highs in a multitude of offensive categories, including average (.276), OBP (.393) and OPS (.762).

- Hit .600 (6-for-10) in 10 games before being optioned to Memphis (AAA) on 4/17.
- Recalled on 5/26 and remained on the roster the duration of the season.
- Batted .348 (8-for-23) as a pinch-hitter, the fourth-best clip in the majors.
- Set a career-high seven-game hitting streak (10-for-17, .588) from 4/15-5/30.
- Hit .269 with eight RBI and a .350 OBP in 30 games with MEM from 4/19-5/25.

# 2015: Split the year between Memphis (AAA) and STL, making three separate stints with the big-league club during the season...named to his first-career postseason roster.

- · Went 9-for-26 (.391) in PH role, and his nine pinch hits led STL and ranked tied for 13th in the NL.
- While with STL, made seven starts at SS, six at 2B and one at 3B...hit .350 (7-20) in 16 games during his first two
  recalls.
- Hit .294 over 94 games with MEM, ranking 20th in the Pacific Coast League.
- Named the STL Minor League Player of the Month after his May performance when he hit .361 over 27 games.
- Rated having the "Best Strike Zone Judgement" in the PCL in Baseball America's Best Tools Survey after the season.
- Recorded three PH appearances in the NL Division Series vs. CHC (went 0-for-3)...also appeared in Games 2, 3 and 4.

#### 2014: Split the year with Memphis (AAA), Springfield (AA) and SLT, making his ML debut on 4/28 vs. MIL.

- Of his 106 games with MEM, played 2B (90 games), SS (13) and 3B (one) with two PH at-bats...led the Pacific Coast League with 209 putouts at 2B.
- · Recalled on 4/28 to STL and made his ML debut with a PH at-bat (a walk) vs. MIL.
- Started his first ML game at 2B on 4/30 vs. MIL...logged his first ML hit with a double in the fifth off Wei-Chung Wang.
- Drew a bases-loaded HBP in the 12th inning of a 4-3 win vs. CHC (5/13) to give STL their first "walk-off" HBP in over 25 years.

#### 2013: Spent the season with Memphis (AAA), appearing in 116 games and starting 73 at SS, 21 at 2B and 13 at 3B.

• Reached base in a team-high 25 straight games to finish the year, posting a .390 clip and .495 OBP during the streak.

2012: Spent the year with the Texas League Champion Springfield (AA)...ranked third in the TL in walks (80) and OBP (.408).

- His 80 walks were the most of any STL minor leaguer and his 81 runs scored ranked fourth among STL farmhands.
- · Led TL shortstops with 92 double plays and 425 assists.

2011: Split the year between Quad Cities (A) and Palm Beach (A), ranking tied for second among STL minor leaguers in triples (six), sixth in OBP (.384) and ninth in BB (48)...named a Midwest League Mid-Season All-Star.

2010: Played 58 games for Johnson City (R) and was the top fielding second baseman in the Appalachian League with a .985 percentage.

#### **PERSONAL**

Greg Joseph Garcia...graduated from Valhalla High School in El Cajon (CA) in 2007... his grandfather, Dave Garcia, served as a coach on the Padres' big league staff in the 1970s, and managed in the minors for the Padres, Giants and Angels...Dave also managed the big league clubs for the California Angels (1977-78) and Cleveland Indians (1979-82), going 307-310 as manager...Greg and his wife, Hannah, reside in Santee, Calif., with their daughter, Olivia... played SS at the University of Hawaii and was first team all-WAC his junior year (2010), batting a team-high .358... his brother, Drew, was an infielder in the Chicago White Sox and Colorado Rockies organizations...enjoys California Burritos and his favorite TV show is *The Office*.

				GRE	GG	ARC	CIA'S	CA	REE	R BA	ATTI	NG R	RECO	DRD						
YR	CLUB	AVG	G	AB	R	Н	2B	3B	HR	RBI	SH	SF	HP	ВВ	SO	SB	CS	OBP	SLG	Е
2010	Johnson City (R)	.286	58	220	49	63	15	1	4	24	3	1	9	18	36	7	5	.363	.418	5
2011	Palm Beach (A)	.290	59	210	36	61	11	5	2	16	7	1	8	31	42	4	4	.400	.419	4
	Quad Cities (A)	.273	46	150	20	41	10	1	0	10	2	1	4	17	24	4	2	.360	.353	2
2012	Springfield (AA)	.284	124	412	81	117	20	3	10	51	4	1	7	80	83	10	5	.408	.420	20
2013	Memphis (AAA)	.271	116	354	50	96	23	4	3	35	10	0	11	49	70	14	2	.377	.384	12
2014	ST. LOUIS	.143	14	14	2	2	1	0	0	1	0	0	3	1	6	0	0	.333	.214	0
	Memphis (AAA)	.272	106	382	60	104	12	3	8	40	5	2	11	41	95	7	5	.358	.382	8
	Springfield (AA)	.333	4	15	2	5	2	0	0	1	0	1	0	1	4	1	0	.353	.467	1
2015	ST. LOUIS	.240	49	75	7	18	5	0	2	4	1	0	1	10	12	0	0	.337	.387	4
	Memphis (AAA)	.294	94	330	47	97	19	2	0	36	4	1	5	48	55	16	3	.391	.364	17
2016	ST. LOUIS	.276	99	214	33	59	11	0	3	17	0	1	4	38	50	1	1	.393	.369	8
	Memphis (AAA)	.269	30	104	13	28	4	1	0	8	3	0	2	11	20	2	2	.350	.327	4
2017	ST. LOUIS	.253	133	241	27	61	9	2	2	20	5	1	6	37	64	2	1	.365	.332	6
2018	ST. LOUIS	.221	114	181	15	40	6	0	3	15	1	2	4	20	37	3	1	.309	.304	5
Major	League Totals	.248	409	725	84	180	32	2	10	57	7	4	18	106	169	6	3	.356	.339	23
Mino	r League Totals	.281	637	2177	358	612	116	20	27	221	38	8	57	296	429	65	28	.380	.390	73
*Led le	ague +Tied for leag	ue lead	@Reh	ab assig	nment															

				GR	EG G	iAR	CIA	'S N	LCS	BAT	TING	G RE	COF	RD.						
YR	CLUB	AVG	G	AB	R	Н	2B	3B	HR	RBI	SH	SF	HP	BB	SO	SB	CS	OBP	SLG	Ε
2015	STL vs. CHC	.000	3	3	0	0	0	0	0	0	0	0	0	0	1	0	0	.000	.000	0

#### **CAREER TRANSACTIONS**

2010......Signed by St. the Louis Cardinals as a seventh-round selection in the First-Year Player Draft, June 12.

2018.......Claimed off waivers by San Diego Padres from the St. Louis Cardinals, November 6.



# **JAVY GUERRA INFIELDER**

@JavyGuerra54

BATS/THROWS: L/R OPENING DAY AGE: 23

HEIGHT/WEIGHT: 6-0/184 SERVICE TIME: 0.023

BORN: September 25, 1995 in David, Panama

RESIDENCE: David, Panama

ACQUIRED: From BOS along with OF Manuel Margot, INF Carlos Asuaje and LHP Logan Allen in exchange for RHP Craig Kimbrel: November 13, 2015

#### **CAREER**

2018: Javy Guerra (pronounced HA-vee GEHR-uh) spent the majority of the season with El Paso (AAA) while making his ML debut with SD, playing in eight games (five starts at SS).

- · Led ELP with a career-high nine triples and ranked second on the club in games played (122), at-bats (430), fourth in hits (96) and tied for fifth in runs scored (42)...also hit .223 (96-for-430) with 18 doubles, 13 HR and 55 RBI, and his 166 strikeouts were third-most in the Pacific Coast League.
- · Collected his second-career multi-triple game on 4/14 vs. Las Vegas.
- Recalled by SD as the 26th man allowed in an international series on 5/4 in Monterrey, Mexico vs. LAD for his first big-league callup...made two PH appearances during the series, becoming the first Padre in club history to debut internationally (not including Canada) and the first ML player to do so since ARI's Bo Schultz in 2014 vs. LAD in Australia.
- Returned to ELP on 5/7, where he played for the remainder of the season before being recalled by SD on 9/11.
- Recorded a minor league career-high-tying four hits twice (7/27 at Oklahoma City and 8/22 vs. Albuquerque).
- Started all five postseason games at shortstop for ELP, going 2-for-16 (.105) at the dish.
- Recorded his first ML hit on 9/15 vs. TEX, a single off RHP Ariel Jurado.
- · Scored his first ML run on 9/28 vs. ARI and collected his first RBI on 9/29 vs. ARI.
- Following the season, was named Caribbean Series MVP for Panama, helping lead Panama to their first Caribbean title since 1950...Panama had not played in the Series since 1960...slashed .389/.389./.722 across five games with three doubles, a HR and three RBI.

### 2017: Split the season between Lake Elsinore (A) and San Antonio (AA), hitting a combined .222 (107-for-481) with 24 doubles, five triples, nine HR, 53 RBI and 56 runs scored in a career-high 128 games.

- Recorded his first multi-hit game of the season in his 21st game on 4/29.
- Hit safely in 20 of his 27 games in May with a .257 (28-for-109) average...closed the month on an eight-game hitting streak from 5/23-31 with four multi-hit efforts and 10 RBI over the stretch.
- Hit .211 (20-for-95) in June but hit safely in a season-high nine consecutive games from 6/18-29, hitting .371 (13for-25) over that stretch.
- Promoted to SA on 7/19 and hit .212 (28-for-132) with six doubles, three HR, 15 RBI and 18 runs scored in 39 games with the Missions.
- · Hit safely in three of his four postseason games for SA at a .267 (4-for-15) clip with a double, a triple, two RBI, two runs scored and two SB.
- · Tabbed as having the best infield arm in the SD organization by Baseball America after the season.
- · Played for the Peoria Javelinas of the Arizona Fall League following the season and hit .261 (12-for-46) with a double, triple, home run and seven runs scored in 12 games.

### 2016: Played the entire season with Lake Elsinore (A), hitting .202 (79-for-391) in 105 games with 41 RBI and 49 runs scored in 105 games.

- Landed on the DL on 8/10 and missed the remainder of the season.
- · Ranked by Baseball America as the 87th-best prospect in all of baseball in their mid-season ranking update in July and as the No. 7 prospect in the Padres organization by MLB.com after the season.

- Earned Caribbean Series MVP honors for Panama in February 2019...Panama had not played in a series since 1960 but won the title for the first time since 1950.
- · Made his ML debut on May 4, 2018 vs. LAD in an international series in Monterrey, Mexico vs. LAD.
- · Tabbed as having the best infield arm in the Padres organization by Baseball America after the 2017 season.
- Following his trade to San Diego in November 2015, was ranked by Baseball America as the No. 1 prospect in the Padres farm system.
- · First ML Hit: September 15, 2018 vs. TEX, single off Ariel Jurado

2015: Had a breakout campaign for Greenville (A), hitting .279 (121-for-434) in 116 games with 23 doubles, three triples, 15 home runs, 68 RBI, 64 runs scored and 30 walks in 116 games.

- Named to the Mid-Season South Atlantic All-Star team for GVL and a MiLB.com Organization All-Star for BOS.
- Earned South Atlantic Player of the Week honors (7/6-12), hitting .520 with three home runs, seven RBI and six runs while posting a .536 on-base percentage during the stretch.
- Tabbed as the No. 52 prospect in baseball by Baseball America, following his trade to SD, was ranked by Baseball America as the No. 1 prospect in the Padres farm system.

2014: Played the entire season with the GCL Red Sox (R), hitting .269 (54-for-201) with 20 extra-base hits, 26 RBI and 21 runs scored in 51 games.

- Hit safely in a career-high 15 consecutive games from 6/27-7/17
- Ranked as the 13th-best prospect in the Red Sox Organization and the GCL seventh-best prospect after the season.

2013: Made his professional debut with the DSL Red Sox (R), hitting .248 (52-for-210) with 23 RBI and 27 runs scored in 60 games.

· Following the season, was tabbed as the No. 23 prospect in the Red Sox farm system.

#### **PERSONAL**

Javier Alexis Guerra...originally signed by Red Sox scout Cristobal Garibaldo.

			JAV	Y Gl	JERI	RA'S	CA	REE	R B	ATTI	NG F	RECC	ORD						
CLUB	AVG	G	AB	R	Н	2B	3B	HR	RBI	SH	SF	HP	BB	so	SB	CS	OBP	SLG	Е
DSL Red Sox	.248	60	210	27	52	9	0	0	23	6	1	3	33	40	7	4	.356	.290	14
GSL Red Sox	.269	51	201	21	54	14	4	2	26	1	0	0	5	42	1	5	.286	.408	11
Greenville (A)	.279	116	434	64	121	23	3	15	68	6	3	4	30	112	7	9	.329	.449	27
Lake Elsinore (A	A).202	105	391	49	79	19	1	9	41	3	3	0	34	141	4	4	.264	.325	30
Lake Elsinore (A	A).226	89	349	38	79	18	5	6	38	2	2	1	19	113	2	1	.267	.358	13
San Antonio (AA	۸).212	39	132	18	28	6	0	3	15	4	0	1	8	46	0	3	.262	.326	11
SAN DIEGO	.125	13	16	2	2	0	0	0	1	0	0	0	3	9	0	0	.263	.125	2
El Paso (AAA)	.223	122	430	52	96	18	9	13	55	6	1	0	27	166	2	0	.269	.398	13
League Totals	.125	13	16	2	2	0	0	0	1	0	0	0	3	9	0	0	.263	.125	2
League Totals	.241	460	1717	217	413	89	13	35	211	22	9	9	129	494	21	26	.296	.3691	106
	DSL Red Sox GSL Red Sox Greenville (A) Lake Elsinore (A Lake Elsinore (A San Antonio (AA SAN DIEGO	DSL Red Sox .248 GSL Red Sox .269 Greenville (A) .279 Lake Elsinore (A).202 Lake Elsinore (A).212 SAN DIEGO .125 El Paso (AAA) .223 League Totals .125 League Totals .241	DSL Red Sox	CLUB         AVG         G         AB           DSL Red Sox         .248         60         210           GSL Red Sox         .269         51         201           Greenville (A)         .279         116         434           Lake Elsinore (A).202         105         391           Lake Elsinore (A).226         89         349           San Antonio (AA).212         39         132           SAN DIEGO         .125         13         16           El Paso (AAA)         .223         122         430           League Totals         .125         13         16	CLUB         AVG         G         AB         R           DSL Red Sox         .248         60         210         27           GSL Red Sox         .269         51         201         21           Greenville (A)         .279         116         434         64           Lake Elsinore (A).222         105         391         49           Lake Elsinore (A).226         89         349         38           San Antonio (AA).212         39         132         18           SAN DIEGO         .125         13         16         2           League Totals         .125         13         16         2           League Totals         .241         460         1717         217	CLUB         AVG         G         AB         R         H           DSL Red Sox         .248         60         210         27         52           GSL Red Sox         .269         51         201         21         54           Greenville (A)         .279         116         434         64         121           Lake Elsinore (A).202         105         391         49         79           Lake Elsinore (A).226         89         349         38         79           SAN DIEGO         .125         13         16         2         2           SI Paso (AAA)         .223         122         430         52         96           League Totals         .125         13         16         2         2           League Totals         .241         460         1717         217         413	CLUB         AVG         G         AB         R         H         2B           DSL Red Sox         .248         60         210         27         52         9           GSL Red Sox         .269         51         201         21         54         14           Greenville (A)         .279         116         434         64         121         29           Lake Elsinore (A).202         105         391         49         79         19           Lake Elsinore (A).226         89         349         38         79         18           San Antonio (AA).212         39         132         18         28         6           SAN DIEGO         .125         13         16         2         2         0           El Paso (AAA)         .223         122         430         52         96         18           League Totals         .125         13         16         2         2         0           League Totals         .241         460         1717         217         413         89	CLUB         AVG         G         AB         R         H         2B         3B           DSL Red Sox         .248         60         210         27         52         9         0           GSL Red Sox         .269         51         201         21         54         14         4           Greenville (A)         .279         116         434         64         121         23         3           Lake Elsinore (A).222         105         391         49         79         19         1           Lake Elsinore (A).226         89         349         38         79         18         5           San Antonio (AA).212         39         132         18         28         6         0           SAN DIEGO         .125         13         16         2         2         0         0           League Totals         .125         13         16         2         2         0         0           League Totals         .241         460         1717         217         413         89         13	CLUB         AVG         G         AB         R         H         2B         3B         HR           DSL Red Sox         .248         60         210         27         52         9         0         0           GSL Red Sox         .269         51         201         21         54         14         4         2           Greenville (A)         .279         116         434         64         121         23         3         15           Lake Elsinore (A).202         105         391         49         79         19         19         19           Lake Elsinore (A).212         39         349         38         79         18         5         6           San Antonio (AA).212         39         132         18         28         6         0         3           SAN DIEGO         .125         13         16         2         2         0         0         0           El Paso (AAA)         .223         122         430         52         96         18         9         13           League Totals         .125         13         16         2         2         0         0         0 <td>CLUB         AVG         G         AB         R         H         2B         3B         HR         RBI           DSL Red Sox         .248         60         210         27         52         9         0         0         23         3         23         3         15         68         121         24         44         4         2         26         66         121         23         3         15         68         18         18         18         19         14         49         79         19         19         41         9         49         79         18         5         6         38         38         79         18         5         6         38         38         79         18         5         6         38         38         79         18         5         6         38         38         79         18         5         6         38         38         78         18         6         0         3         15         58         15         15         38         15         58         18         18         18         15         16         2         2         0         0         0</td> <td>CLUB         AVG         G         AB         R         H         2B         3B         HR         RBI         SH           DSL Red Sox         .248         60         210         27         52         9         0         0         23         6           GSL Red Sox         .269         51         201         21         54         14         4         2         26         1           Greenville (A)         .279         116         434         64         121         33         31         5         68         6         12         33         31         5         68         6         12         33         31         5         68         34         79         19         1         9         41         3           Lake Elsinore (A).226         89         349         38         79         18         5         6         38         2           SAN DIEGO         .125         13         16         2         28         6         0         3         15         6           El Paso (AAA)         .223         122         430         52         96         18         9         13         55</td> <td>CLUB         AVG         G         AB         R         H         2B         3B         HR         RBI         SH         SF           DSL Red Sox         .248         60         210         27         52         9         0         0         23         6         1           GSL Red Sox         .269         51         201         21         54         14         4         2         26         1         0           Greenville (A)         .279         116         434         64         121         23         3         15         68         6         3           Lake Elsinore (A).226         89         349         38         79         18         5         6         38         2         2           SAN DIEGO         .125         13         16         2         2         0         0         0         1         0         0           El Paso (AAA)         .223         122         430         52         96         18         9         13         55         6         1           League Totals         .125         13         16         2         2         0         0         0&lt;</td> <td>CLUB         AVG         G         AB         R         H         2B         3B         HR         RBI         SH         FF         HP           DSL Red Sox         .248         60         210         27         52         9         0         0         23         6         1         3           GSL Red Sox         .269         51         201         21         54         14         4         2         26         1         0         0           Greenville (A)         .279         116         434         64         121         23         3         15         68         3         4           Lake Elsinore (A).202         105         391         49         79         19         1         9         41         3         3         4           Lake Elsinore (A).226         89         349         38         79         18         5         6         38         2         2         1           SAN DIEGO         .125         13         16         2         2         0         0         0         1         0         0         0           EI Paso (AAA)         .223         122         &lt;</td> <td>DSL Red Sox</td> <td>CLUB         AVG         G         AB         R         H         2B         3B         HR         RBI         SH         FF         HP         BB         SO           DSL Red Sox         .248         60         210         27         52         9         0         0         23         6         1         3         33         40           GSL Red Sox         .269         51         201         21         54         14         4         2         26         1         0         0         5         42           Greenville (A)         .279         116         434         64         121         23         3         15         68         6         3         4         0         12           Lake Elsinore (A).222         105         391         49         79         19         1         9         41         3         3         0         14         14           Lake Elsinore (A).226         89         349         38         79         18         5         6         38         2         2         1         19         113           SAN DIEGO         .125         13         16         2<!--</td--><td>CLUB         AVG         G         AB         R         H         2B         3B         HR         RBI         SF         HP         BB         SO         SB           DSL Red Sox         .248         60         210         27         52         9         0         0         23         6         1         3         33         40         7           GSL Red Sox         .269         51         201         21         54         14         4         2         26         1         0         0         5         42         1           Greenville (A)         .279         116         434         64         121         23         3         15         68         6         3         4         30         112         1         4         4         2         26         1         0         43         112         1         1         4         4         2         26         6         3         4         30         112         4         4         4         2         26         8         3         112         4         4         4         2         2         3         8         2         2<td>CLUB         AVG         G         AB         R         H         2B         3B         HR         RBI         SH         SF         HP         BB         SO         SB         CS           DSL Red Sox         .248         60         210         27         52         9         0         0         23         6         1         3         33         40         7         4           GSL Red Sox         .269         51         201         21         54         14         4         2         26         1         0         0         5         42         1         5           Greenville (A)         .279         116         434         64         121         23         3         15         68         6         3         4         30         112         7         9           Lake Elsinore (A).202         105         391         49         79         18         5         6         38         2         2         1         19         113         2         1           San Antonio (AA).212         39         132         18         28         6         0         0         1         0         <t< td=""><td>CLUB         AVG         G         AB         R         H         2B         3B         HR         RBI         SH         FHP         BB         SO         SB         CS         OBP           DSL Red Sox         .248         60         210         27         52         9         0         0         23         6         1         3         33         40         7         4         .356           GSL Red Sox         .269         51         201         21         54         14         4         2         26         1         0         0         5         42         1         5         .286           Greenville (A)         .279         116         434         64         121         3         3         15         68         6         3         4         30         112         7         9         .329           Lake Elsinore (A).226         89         349         38         79         18         5         6         38         2         2         1         19         113         2         1         .267           San Antonio (AA).212         39         132         18         28         6<td>CLUB         AVG         G         AB         R         H         2B         3B         HR         RBI         SF         HP         BB         SO         SB         CS         OBP         SLG           DSL Red Sox         .248         60         210         27         52         9         0         0         23         6         1         3         33         40         7         4         .356         .290           GSL Red Sox         .269         51         201         21         54         14         4         2         26         1         0         0         5         42         1         5         .286         .408           Greenville (A)         .279         116         434         64         121         23         3         15         68         6         6         3         4         30         112         7         9         .329         .449           Lake Elsinore (A)         .226         89         349         98         79         18         5         6         38         2         2         1         19         113         2         1         .267         .358</td></td></t<></td></td></td>	CLUB         AVG         G         AB         R         H         2B         3B         HR         RBI           DSL Red Sox         .248         60         210         27         52         9         0         0         23         3         23         3         15         68         121         24         44         4         2         26         66         121         23         3         15         68         18         18         18         19         14         49         79         19         19         41         9         49         79         18         5         6         38         38         79         18         5         6         38         38         79         18         5         6         38         38         79         18         5         6         38         38         79         18         5         6         38         38         78         18         6         0         3         15         58         15         15         38         15         58         18         18         18         15         16         2         2         0         0         0	CLUB         AVG         G         AB         R         H         2B         3B         HR         RBI         SH           DSL Red Sox         .248         60         210         27         52         9         0         0         23         6           GSL Red Sox         .269         51         201         21         54         14         4         2         26         1           Greenville (A)         .279         116         434         64         121         33         31         5         68         6         12         33         31         5         68         6         12         33         31         5         68         34         79         19         1         9         41         3           Lake Elsinore (A).226         89         349         38         79         18         5         6         38         2           SAN DIEGO         .125         13         16         2         28         6         0         3         15         6           El Paso (AAA)         .223         122         430         52         96         18         9         13         55	CLUB         AVG         G         AB         R         H         2B         3B         HR         RBI         SH         SF           DSL Red Sox         .248         60         210         27         52         9         0         0         23         6         1           GSL Red Sox         .269         51         201         21         54         14         4         2         26         1         0           Greenville (A)         .279         116         434         64         121         23         3         15         68         6         3           Lake Elsinore (A).226         89         349         38         79         18         5         6         38         2         2           SAN DIEGO         .125         13         16         2         2         0         0         0         1         0         0           El Paso (AAA)         .223         122         430         52         96         18         9         13         55         6         1           League Totals         .125         13         16         2         2         0         0         0<	CLUB         AVG         G         AB         R         H         2B         3B         HR         RBI         SH         FF         HP           DSL Red Sox         .248         60         210         27         52         9         0         0         23         6         1         3           GSL Red Sox         .269         51         201         21         54         14         4         2         26         1         0         0           Greenville (A)         .279         116         434         64         121         23         3         15         68         3         4           Lake Elsinore (A).202         105         391         49         79         19         1         9         41         3         3         4           Lake Elsinore (A).226         89         349         38         79         18         5         6         38         2         2         1           SAN DIEGO         .125         13         16         2         2         0         0         0         1         0         0         0           EI Paso (AAA)         .223         122         <	DSL Red Sox	CLUB         AVG         G         AB         R         H         2B         3B         HR         RBI         SH         FF         HP         BB         SO           DSL Red Sox         .248         60         210         27         52         9         0         0         23         6         1         3         33         40           GSL Red Sox         .269         51         201         21         54         14         4         2         26         1         0         0         5         42           Greenville (A)         .279         116         434         64         121         23         3         15         68         6         3         4         0         12           Lake Elsinore (A).222         105         391         49         79         19         1         9         41         3         3         0         14         14           Lake Elsinore (A).226         89         349         38         79         18         5         6         38         2         2         1         19         113           SAN DIEGO         .125         13         16         2 </td <td>CLUB         AVG         G         AB         R         H         2B         3B         HR         RBI         SF         HP         BB         SO         SB           DSL Red Sox         .248         60         210         27         52         9         0         0         23         6         1         3         33         40         7           GSL Red Sox         .269         51         201         21         54         14         4         2         26         1         0         0         5         42         1           Greenville (A)         .279         116         434         64         121         23         3         15         68         6         3         4         30         112         1         4         4         2         26         1         0         43         112         1         1         4         4         2         26         6         3         4         30         112         4         4         4         2         26         8         3         112         4         4         4         2         2         3         8         2         2<td>CLUB         AVG         G         AB         R         H         2B         3B         HR         RBI         SH         SF         HP         BB         SO         SB         CS           DSL Red Sox         .248         60         210         27         52         9         0         0         23         6         1         3         33         40         7         4           GSL Red Sox         .269         51         201         21         54         14         4         2         26         1         0         0         5         42         1         5           Greenville (A)         .279         116         434         64         121         23         3         15         68         6         3         4         30         112         7         9           Lake Elsinore (A).202         105         391         49         79         18         5         6         38         2         2         1         19         113         2         1           San Antonio (AA).212         39         132         18         28         6         0         0         1         0         <t< td=""><td>CLUB         AVG         G         AB         R         H         2B         3B         HR         RBI         SH         FHP         BB         SO         SB         CS         OBP           DSL Red Sox         .248         60         210         27         52         9         0         0         23         6         1         3         33         40         7         4         .356           GSL Red Sox         .269         51         201         21         54         14         4         2         26         1         0         0         5         42         1         5         .286           Greenville (A)         .279         116         434         64         121         3         3         15         68         6         3         4         30         112         7         9         .329           Lake Elsinore (A).226         89         349         38         79         18         5         6         38         2         2         1         19         113         2         1         .267           San Antonio (AA).212         39         132         18         28         6<td>CLUB         AVG         G         AB         R         H         2B         3B         HR         RBI         SF         HP         BB         SO         SB         CS         OBP         SLG           DSL Red Sox         .248         60         210         27         52         9         0         0         23         6         1         3         33         40         7         4         .356         .290           GSL Red Sox         .269         51         201         21         54         14         4         2         26         1         0         0         5         42         1         5         .286         .408           Greenville (A)         .279         116         434         64         121         23         3         15         68         6         6         3         4         30         112         7         9         .329         .449           Lake Elsinore (A)         .226         89         349         98         79         18         5         6         38         2         2         1         19         113         2         1         .267         .358</td></td></t<></td></td>	CLUB         AVG         G         AB         R         H         2B         3B         HR         RBI         SF         HP         BB         SO         SB           DSL Red Sox         .248         60         210         27         52         9         0         0         23         6         1         3         33         40         7           GSL Red Sox         .269         51         201         21         54         14         4         2         26         1         0         0         5         42         1           Greenville (A)         .279         116         434         64         121         23         3         15         68         6         3         4         30         112         1         4         4         2         26         1         0         43         112         1         1         4         4         2         26         6         3         4         30         112         4         4         4         2         26         8         3         112         4         4         4         2         2         3         8         2         2 <td>CLUB         AVG         G         AB         R         H         2B         3B         HR         RBI         SH         SF         HP         BB         SO         SB         CS           DSL Red Sox         .248         60         210         27         52         9         0         0         23         6         1         3         33         40         7         4           GSL Red Sox         .269         51         201         21         54         14         4         2         26         1         0         0         5         42         1         5           Greenville (A)         .279         116         434         64         121         23         3         15         68         6         3         4         30         112         7         9           Lake Elsinore (A).202         105         391         49         79         18         5         6         38         2         2         1         19         113         2         1           San Antonio (AA).212         39         132         18         28         6         0         0         1         0         <t< td=""><td>CLUB         AVG         G         AB         R         H         2B         3B         HR         RBI         SH         FHP         BB         SO         SB         CS         OBP           DSL Red Sox         .248         60         210         27         52         9         0         0         23         6         1         3         33         40         7         4         .356           GSL Red Sox         .269         51         201         21         54         14         4         2         26         1         0         0         5         42         1         5         .286           Greenville (A)         .279         116         434         64         121         3         3         15         68         6         3         4         30         112         7         9         .329           Lake Elsinore (A).226         89         349         38         79         18         5         6         38         2         2         1         19         113         2         1         .267           San Antonio (AA).212         39         132         18         28         6<td>CLUB         AVG         G         AB         R         H         2B         3B         HR         RBI         SF         HP         BB         SO         SB         CS         OBP         SLG           DSL Red Sox         .248         60         210         27         52         9         0         0         23         6         1         3         33         40         7         4         .356         .290           GSL Red Sox         .269         51         201         21         54         14         4         2         26         1         0         0         5         42         1         5         .286         .408           Greenville (A)         .279         116         434         64         121         23         3         15         68         6         6         3         4         30         112         7         9         .329         .449           Lake Elsinore (A)         .226         89         349         98         79         18         5         6         38         2         2         1         19         113         2         1         .267         .358</td></td></t<></td>	CLUB         AVG         G         AB         R         H         2B         3B         HR         RBI         SH         SF         HP         BB         SO         SB         CS           DSL Red Sox         .248         60         210         27         52         9         0         0         23         6         1         3         33         40         7         4           GSL Red Sox         .269         51         201         21         54         14         4         2         26         1         0         0         5         42         1         5           Greenville (A)         .279         116         434         64         121         23         3         15         68         6         3         4         30         112         7         9           Lake Elsinore (A).202         105         391         49         79         18         5         6         38         2         2         1         19         113         2         1           San Antonio (AA).212         39         132         18         28         6         0         0         1         0 <t< td=""><td>CLUB         AVG         G         AB         R         H         2B         3B         HR         RBI         SH         FHP         BB         SO         SB         CS         OBP           DSL Red Sox         .248         60         210         27         52         9         0         0         23         6         1         3         33         40         7         4         .356           GSL Red Sox         .269         51         201         21         54         14         4         2         26         1         0         0         5         42         1         5         .286           Greenville (A)         .279         116         434         64         121         3         3         15         68         6         3         4         30         112         7         9         .329           Lake Elsinore (A).226         89         349         38         79         18         5         6         38         2         2         1         19         113         2         1         .267           San Antonio (AA).212         39         132         18         28         6<td>CLUB         AVG         G         AB         R         H         2B         3B         HR         RBI         SF         HP         BB         SO         SB         CS         OBP         SLG           DSL Red Sox         .248         60         210         27         52         9         0         0         23         6         1         3         33         40         7         4         .356         .290           GSL Red Sox         .269         51         201         21         54         14         4         2         26         1         0         0         5         42         1         5         .286         .408           Greenville (A)         .279         116         434         64         121         23         3         15         68         6         6         3         4         30         112         7         9         .329         .449           Lake Elsinore (A)         .226         89         349         98         79         18         5         6         38         2         2         1         19         113         2         1         .267         .358</td></td></t<>	CLUB         AVG         G         AB         R         H         2B         3B         HR         RBI         SH         FHP         BB         SO         SB         CS         OBP           DSL Red Sox         .248         60         210         27         52         9         0         0         23         6         1         3         33         40         7         4         .356           GSL Red Sox         .269         51         201         21         54         14         4         2         26         1         0         0         5         42         1         5         .286           Greenville (A)         .279         116         434         64         121         3         3         15         68         6         3         4         30         112         7         9         .329           Lake Elsinore (A).226         89         349         38         79         18         5         6         38         2         2         1         19         113         2         1         .267           San Antonio (AA).212         39         132         18         28         6 <td>CLUB         AVG         G         AB         R         H         2B         3B         HR         RBI         SF         HP         BB         SO         SB         CS         OBP         SLG           DSL Red Sox         .248         60         210         27         52         9         0         0         23         6         1         3         33         40         7         4         .356         .290           GSL Red Sox         .269         51         201         21         54         14         4         2         26         1         0         0         5         42         1         5         .286         .408           Greenville (A)         .279         116         434         64         121         23         3         15         68         6         6         3         4         30         112         7         9         .329         .449           Lake Elsinore (A)         .226         89         349         98         79         18         5         6         38         2         2         1         19         113         2         1         .267         .358</td>	CLUB         AVG         G         AB         R         H         2B         3B         HR         RBI         SF         HP         BB         SO         SB         CS         OBP         SLG           DSL Red Sox         .248         60         210         27         52         9         0         0         23         6         1         3         33         40         7         4         .356         .290           GSL Red Sox         .269         51         201         21         54         14         4         2         26         1         0         0         5         42         1         5         .286         .408           Greenville (A)         .279         116         434         64         121         23         3         15         68         6         6         3         4         30         112         7         9         .329         .449           Lake Elsinore (A)         .226         89         349         98         79         18         5         6         38         2         2         1         19         113         2         1         .267         .358

\*Led league +Tied for league lead @Rehab assignment

#### **CAREER TRANSACTIONS**

2012......Signed as an international free agent by the Boston Red Sox, July 2.

2015.......Acquired by the San Diego Padres along with OF Manuel Margot, INF Carlos Asuaje and LHP Logan Allen from the Boston Red Sox in exchange for RHP Craig Kimbrel, November 13.



# AUSTIN HEDGES

@austinhedges18

18

BATS/THROWS: R/R HEIGHT/WEIGHT: 6-0/219
OPENING DAY AGE: 26 SERVICE TIME: 2.166

BORN: August 18, 1992 in San Juan Capistrano, CA

RESIDENCE: San Diego, CA

ACQUIRED: Signed as a second-round selection in the 2011 First-Year Player Draft

#### **CAREER**

# 2018: Made a club-leading 80 starts behind the plate for SD, setting career highs in AVG (.231), OBP (.282) and SLG (.429).

- Among NL catchers, he ranked fourth in HR (14), seventh in XBH (30) and tied for ninth in RBI (37).
- Had a career-high five RBI on 4/28 vs. NYM, going 3-for-4 with a double...had four three-hit efforts, the most he accrued in a season.
- Hit .173/.235/.293 with 30 SO against six BB between March and April before being placed on the 10-day DL on 5/1 with right elbow tendonitis
- Played in 11 rehab games for El Paso (AAA) and Lake Elsinore (A), missing 44 games with SD before being reinstated from the DL on 6/24.
- Hit .308 in July with a .366 OBP and a .538 SLG...was his highest average, OBP and SLG in a calendar month in his big league career, and his four HR in that time tied for second-most of any NI catcher
- Hit safely in a then-career-high seven consecutive games from 8/4-12 before hitting safely in a career-high eight straight from 8/29-9/9.
- Tripled twice during the course of the season, logging his firstcareer three-bagger on 8/30 vs. COL.
- career three-bagger on 8/30 vs. COL. Took 50.8 percent of the pitches he saw, the highest mark in a season in his career (previous: 47.9 in 2015).
- Made 9.29 putouts per nine innings, ranking sixth-most of any catcher in the ML and second-most of any NL catcher behind LAD's Yasmani Grandal's 9.67.
- His 11 errors were the most he made in a single season (previous was 10 in '17), and they tied for the most of any
  catcher in 2018 with CHC's Willson Contreras and PHI's Jorge Alfaro.
- Owned a .400 AVG when swinging at the first pitch (12-for-30) with three doubles, one triple, two HR and eight RBI.

# 2017: Made his first career Opening Day roster and made 109 starts behind the plate, appearing in 120 games total.

- His 18 HR ranked tied for eighth among all ML catchers and tied for fourth in the NL...the 18 long balls tied for the
  fourth-most in a season by a Padres catcher and the most by an SD backstop since Mike Piazza set the franchise
  record with 22 homers in 2006.
- · Started the season 0-for-24 at the plate and responded by going 15-for-54 (.278 average) to close out April.
- Became the first catcher in Padres history to hit six HR in a nine-game span from 4/15 to 4/24 (ELIAS)...during
  the stretch, homered in back-to-back games on 4/15 and 4/17 and in three consecutive games from 4/20-22...also
  homered in three-straight games later in the season from 5/30-6/3.
- His 10th homer in the Padres' 56th game of the season on 6/2 vs. COL marked the fastest a Padres club has ever had four players reach double digit homers (also: Wil Myers, Hunter Renfroe and Ryan Schimpf), passing the previous record of 67 games in the 2000 season.
- Recorded his first career multi-HR game on 7/7 at PHI and collected the game-winning RBI on a sacrifice fly in the top of the ninth inning in SD's 4-3 win.
- Delivered the game-winning RBI for the second straight game on 7/8 at PHI with a RBI single in the seventh inning...
  per ELIAS, it had been over four years since the last time a SD catcher had the game winning RBI in back-to-back
  team games (Nick Hundley in 2013)...before that, it had not happened since Mike Piazza did so in May of 2006.
- Posted a .990 fielding percentage (10 errors in 987 total chances).

# 2016: Spent most of the season with El Paso (AAA), hitting .326 in 82 games for the Chihuahuas before being recalled on 9/21 and playing in eight games for the Padres, including seven starts behind the plate.

- Played in 82 games for ELP and hit a career-best .326 (102-for-313) with 20 doubles, 21 HR, 82 RBI and 55 runs.
- Became the first player since 2009 to be earn back-to-back Pacific Coast League Player of the Week honors for the weeks of 6/20-26 and 6/27-7/3.
- Hit .316 (12-for-38) in the PCL playoffs this season during El Paso's championship run with three doubles, two homers, six runs and five RBI.
- · Named to the PCL Post-Season All-Star team.

## **QUICK HITS**

- His 18 HR in 2017 ranked tied for fourth among NL catchers and were most by a SD backstop since Mike Piazza set the franchise record with 22 in 2006
- In 2016, became the first player Pacific Coast League player since 2009 to earn back-to-back Player of the Week honors, hitting .556 with 10 HR and 28 RBI over the 12-game span.
- ML Debut: May 4, 2015 at SF
- First ML Hit: May 6, 2015 at SF, RBI-single off of Chris Heston
- First ML Home Run: June 16, 2015 vs. OAK, solo off Scott Kazmir

#### 2015: Made his ML debut and played in 56 games for SD, including 41 starts behind the plate.

- Began the year with El Paso (AAA), playing in 21 games having his contract selected on 5/4 for his first career callup, after hitting .324 in 21 games for the Chihuahuas...spent the remainder of the season with the big-league club.
- His .324 average with El Paso at the time of his call-up ranked fourth-best among catchers in the Pacific Coast League, while his .914 OPS for El Paso ranked third-best among PCL catchers.
- Made his ML debut the day of his call-up on 5/4 with a pinch-hit appearance at SF.
- In his second career game on 5/6 at SF, made his first career start behind the plate with lan Kennedy pitching, and collected his ML hit while catching all nine innings of SD's 9-1 victory.
- Hit his first ML home run on 6/16 vs. OAK in the SD's 6-5 loss...at 22 years, 302 days old, was the fourth-youngest catcher in Padres history to hit a home run.
- Padres pitchers pitched to a 3.85 ERA (150 ER, 350.2 IP) with him behind the plate, the third-best catcher ERA among
  rookie catchers in the majors in 2015 and third-best ever by a Padres rookie catcher (minimum 300 innings caught).
- Rated by Baseball America as the No. 4 prospect in the Padres organization heading into the season.
- Rated by MLB.com as the fourth-best catching prospect in all of baseball heading into the season.
- Following the season, played in 21 games for Leones del Escogido in the Dominican Winter League, hitting .236 (17-for-72) with three home runs and five RBI.

#### 2014: Spent the entire season with San Antonio (AA), playing in a minor league career-high 113 games.

• Entered 2014 as the No. 24 prospect in baseball according to MLB.com.

### 2013: Split his season between Lake Elsinore (A) and San Antonio (AA), spending most of the year with the Storm.

- Began the season with LE, playing in 66 games with the Storm before being promoted to SA on 8/1.
- Selected US Team roster in the SiriusXM All-Star Futures Game at Citi Field in New York, NY.
- Won the 2013 Captain's Catcher's Award, honoring the most outstanding catcher in the minors.
- Played for Peoria in the Arizona Fall League following the season and was a Fall Stars Game selection.

# 2012: Spent his first full professional season with Fort Wayne (A), hitting .279 (94-for-337) with 28 doubles, 10 HR and 56 RBI in 96 games for the TinCaps.

- Honored as a Midwest League Mid-Season and Post-Season All-Star.
- Led all MWL catchers in doubles (28) and RBI (56) and ranked fourth in HR (10).
- Named the No. 6 prospect as well as the best defensive catcher in the Padres organization by Baseball America
  prior to the start of the season.

# 2011: In his first professional season, played in nine games between the AZL Padres (R) and Eugene (A) after signing as a second-round selection in the First-Year Player Draft.

#### **PERSONAL**

Austin Charles Hedges...son of Charlie and Pam...signed a letter of intent to play at UCLA before signing with the Padres as a second-round selection in the 2011 First-Year Player Draft...graduated from Junipero Serra High School (CA)...rated as the second-best catching prospect and 12th-best position player prospect in the 2011 Draft Class by Baseball America...his favorite restaurant in San Diego is Juniper & Ivy...his favorite musical artist is Kygo and his favorite TV shows are Game of Thrones and How I Met Your Mother...his all-time favorite baseball player is Pudge Rodriguez...roots for the New England Patriots...signed by Padres scout Josh Emmerick.

				AUS'	ΓIN	HED	GES	i' C/	AREI	ER B	ATTI	NG I	REC	ORD						
YR	CLUB	AVG	G	AB	R	Н	2B	3B	HR	RBI	SH	SF	HP	ВВ	so	SB	CS	OBP	SLG	Е
2011	AZL Padres (R)	.313	5	16	3	5	0	0	1	4	0	0	1	5	1	1	0	.500	.500	2
	Eugene (A)	.100	4	10	0	1	1	0	0	0	0	0	0	2	3	0	0	.250	.200	0
2012	Fort Wayne (A)	.279	96	337	44	94	28	0	10	56	2	4	7	23	62	14	9	.334	.451	12
2013	Lake Elsinore (A)	.270	66	233	34	63	22	1	4	30	1	4	6	22	45	5	4	.343	.425	11
	San Antonio (AA)	.224	20	67	4	15	3	0	0	8	1	0	1	6	9	3	1	.297	.269	3
2014	San Antonio (AA)	.225	113	427	31	96	19	2	6	44	2	2	3	23	89	1	3	.268	.321	15
2015	El Paso (AAA)	.324	21	71	12	23	8	0	2	15	0	0	0	8	8	1	0	.392	.521	2
	SAN DIEGO	.168	56	137	13	23	2	0	3	11	3	3	1	8	38	0	0	.215	.248	4
2016	El Paso (AAA)	.326	82	313	55	102	20	1	21	82	0	5	3	13	51	1	1	.353	.597	6
	SAN DIEGO	.125	8	24	2	3	1	0	0	1	0	1	1	0	7	0	1	.154	.167	1
2017	SAN DIEGO	.214	120	387	36	83	17	0	18	55	1	3	3	23	122	4	1	.262	.398	10
	AZL Padres (R)@	.000	1	3	0	0	0	0	0	0	0	0	0	0	2	0	0	.000	.000	0
2018	SAN DIEGO	.231	91	303	29	70	14	2	14	37	0	1	1	21	90	3	0	.282	.429	11
	Lake Elsinore (A)@	.333	4	12	1	4	1	0	0	1	0	1	0	1	1	0	0	.357	.417	0
	El Paso (AAA)@	.407	7	27	7	11	3	0	3	11	0	1	0	3	9	0	0	.452	.852	1
Major	League Totals	.210	275	851	80	179	34	2	35	104	4	8	6	52	257	7	2	.258	.378	26
Mino	League Totals	.273	419	1516	191	414	105	4	47	251	6	17	21	106	280	26	18	.326	.441	52
*Led le	ague +Tied for leagu	ie lead	@Reh	ab assigr	nment															

CAREER TRANSACTIONS

2011......Signed by the San Diego Padres as a second-round selection in the First-Year Player Draft, August 15.



# **TYLER HIGGINS**

**RIGHT-HANDED PITCHER** 

BATS/THROWS: R/R

OPENING DAY AGE: 27

BORN: April 22, 1991 in Alma, MI

RESIDENCE: Shepherd, MI

ACQUIRED: Signed as a minor league free agent: November 13, 2018

HEIGHT/WEIGHT: 6-3/218

SERVICE TIME: 0.000

# NON-ROSTER INVITEE

### **CAREER**

2018: Posted a 2.83 ERA (11 ER, 35.0 IP) for Tacoma (AAA) in his first season in the SEA organization, making 28 appearances out of the bullpen...pitched for New Britain (IND) in the Atlantic League prior to being signed by SEA.

- For NB, made 14 appearances and posted a 1.88 ERA (3 ER, 14.1 IP).
- Logged 18 SO against four walks for a 11.3 SO/9 IP ratio for NB and had a career-high 4.22 SO/BB ratio (38 SO/9 BB).
- Signed a minor league contract with SEA on 6/2...converted three of his four save opportunities for TAC.
- His 2.83 ERA was the lowest in his career since his 2.57 mark in 2012 between GCL Marlins (R) and Jupiter (A).
- Following the season, made four appearances for the Naranjeros de Hermosillo in the Mexican Winter League.

2017: Had a 3.43 ERA (23 ER, 60.1 IP) for Jacksonville (AA), spending the full season with the club and making 34 appearances (one start).

- Fanned a career-high seven batters across 4.1 IP in his first-career start on 8/22 vs. Birmingham.
- Made his third-career postseason performance (previously: two appearances for Jupiter in 2012)...worked 1.1 innings
  of two-hit and no-run ball in the semi-final game vs. Pensacola on 9/8.

2016: Made 44 relief appearances for Jacksonville (AA), working a career-high 73.0 IP and owning a 3.45 ERA.

• His 73.0 IP were the most of any reliever on the club and his 44 appearances out of the bullpen ranked second.

2015: Split the season between Jupiter (A) and Jacksonville (AA), posting a collective 3.55 ERA (20 ER, 50.2 IP) in 34 relief appearances.

- Had a 3.00 ERA in 16 games with JUP, and had a 0.96 WHIP in that time while opponents posted a .238 clip.
- Converted a career-high six saves (in eight save opportunities).

2014: Spent the entire year with Jacksonville (AA), appearing in 15 games and going 2-0 with 17 SO against eight BB.

2013: In his first full season as a professional, owned a 4.01 ERA (26 ER, 58.1 IP) for Jupiter (A)...set career highs in SO (64) and appearances (45).

2012: Split the season between GCL Marlins (R) and Jupiter (A), going 2-1 with a 2.57 ERA (10 ER, 35.0 IP) in 23 relief appearances...made his first-career postseason appearances (9/5 at St. Lucie and 9/8 vs. Lakeland).

2011: Appeared in two games with GCL Marlins (R), working 1.1 IP and allowing four runs (earned) with three BB.

#### **PERSONAL**

Tyler Higgins...originally signed by MIA scout Kevin Ibach.

			T	YLER	HIG	GIN	S' CA	<b>AREE</b>	R PITO	CHIN	G RE	COR	D						
YR	CLUB	W-L	ERA	G	GS	CG	SHO	sv	IP	Н	R	ER	HR	ΗВ	BB	SO	WP	BK	AVG
2011	GCL Marlins (R)	0-0	27.00	2	0	0	0	0	1.1	2	4	4	1	0	3	1	0	0	.286
2012	GCL Marlins (R)	1-0	3.24	7	0	0	0	2	8.1	4	3	3	0	1	5	8	3	0	.143
	Jupiter (A)	1-1	2.36	16	0	0	0	0	26.2	21	10	7	3	1	7	19	6	0	.210
2013	Jupiter (A)	2-7	4.01	45	0	0	0	0	58.1	63	35	26	5	0	26	64	6	0	.268
2014	Jacksnville (AA)	2-0	4.97	15	0	0	0	0	29.0	40	18	16	4	2	8	17	1	0	.336
2015	Jupiter (A)	0-0	3.00	16	0	0	0	1	27.0	24	10	9	1	2	2	21	2	0	.238
	Jacksnville (AA)	0-2	4.18	18	0	0	0	5	23.2	22	11	11	2	0	8	20	2	0	.250
2016	Jacksnville (AA)	3-5	3.45	44	0	0	0	0	73.0	65	31	28	6	5	19	45	3	0	.243
2017	Jacksnville (AA)	3-3	3.43	34	1	0	0	0	60.1	62	26	23	7	0	17	47	5	0	.277
2018	Tacoma (AAA)	1-1	2.83	28	0	0	0	3	35.0	32	12	11	4	1	9	38	3	0	.242
Minor	r League Totals	13-19	3.62	225	1	0	0	11	342.2	335	160	138	33	12	104	280	31	0	.257
*Led le	eague +Tied for leagu	ie lead (	@Rehab a	assignme	ent														

CAREER TRANSACTIONS

2011......Signed by the Florida Marlins as a 23rd-round selection in the First-Year Player Draft, June 16.

2018......Signed by the Seattle Mariners as a minor league free agent, June 2.

......Signed by the San Diego Padres as a minor league free agent, November 13.



### **ERIC HOSMER**

@TheRealHos305

30

INFIELDER

BATS/THROWS: L/L
OPENING DAY AGE: 29

HEIGHT/WEIGHT: 6-4/232 SERVICE TIME: 7.146

BORN: October 24, 1989 in South Miami, FL

RESIDENCE: Cooper City, FL

ACQUIRED: Signed as a Major League free agent: February 19, 2018 CONTRACT STATUS: Signed through 2025 (opt-out clause after 2022)

#### CAREER

2018: Led the Padres in runs (72), hits (155), RBI (69), at-bats (613), XBH (51), total bases (244), BB (62), multi-hit games (44) and times on base (218)...tied with Freddy Galvis for the team lead with 31 doubles and ranked third with 18 HR.

- Made the second-most starts (155) among all ML first basemen and ranked third in innings played (1378.0), tied for third in fielding percentage (.997) and fourth in total chances (1,341), putouts (1,231) and assists (106).
- Since entering the league in 2011, he ranks first among all ML first basemen in hits (1,273), games played (1,186) and at-bats (4,548), second in SB (67), fourth in runs (611), total bases (1,972) and triples (18), fifth in RBI (627), sixth in doubles (231), XBH (393) and BB (411), eighth in HR (144) and 10th in AVG (.280).
- His 72 hits to the opposite field led the majors...his .490 clip going the other way (min. 100 PA) led the NL and tied for the highest in the majors (also: TEX Shin-Soo Choo).
- His six doubles through the team's first nine games were the most by a Padre in team history.
- Hit .290 (29-for-100) in his first 26 games between March/April with 12 multi-hit efforts, tied for the most in the ML with four others in that time.
- Recorded a career-high four walks and went 2-for-2 at the dish on 4/23 at COL, becoming the first Padre to reach base six times in a single game since Adrian Gonzalez on 8/11/09 vs. MIL.
- Collected multi-hit efforts in a career-high-tying five consecutive games from 4/28-5/2 for the third time in his career, slashing .524/.583/.952 over the stretch...it was the longest multi-hit game
- .524/.583/.952 over the stretch...it was the longest multi-hit game streak by a Padre since Wil Myers in 2016 (6/4-8).
- Had two separate nine-game hitting streaks (7/23-8/2 and 8/12-21).
- Homered in a career-high three consecutive games from 9/7-9 at CIN.
- Slashed .295/.368/.462 with 23 doubles and 14 HR vs. righties compared to a .179/.240/.287 line with eight doubles and four HR vs. lefties.
- Hit .286 with 20 doubles and eight HR at Petco Park compared to a .223 clip with eight HR on the road...went 2-for-9
  during the Mexico Series vs. LAD at Monterrey Stadium, with both of his hits being home runs.
- In Padres wins, he slashed .323/.402/.494, while in Padres losses, he slashed .202/.262/.329.
- · Collected a career-high 10 intentional walks and struck out a career-high 142 times.
- Took advantage of first pitches and being ahead in the count, hitting .310 (26-for-84) in 0-0 counts, .488 (20-for-41) in 1-0 counts, .438 (14-for-32) in 2-1 counts and .538 (7-for-13) in 3-1 counts.

2017: Played in all 162 games (160 starts) for KC, setting career highs in hits (192), average (.318), on-base percentage (.385), slugging (.498), OPS (.882), total bases (300), walks (66) and WAR (4.0), while tying career highs in home runs (25), runs (98) and fielding percentage (.997)

- Made 160 starts, including 155 at first base and five as the designated hitter...he was one of five players in the
  Majors in 2017 to play in 162 games, joining KC's Alcides Escobar, CIN's Joey Votto, TEX's Rougned Odor and
  PHI's Freddy Galvis...he was only the sixth Royal to play ever play in all 162 games.
- Finished among the AL leaders in hits (second), average (tied for third), on-base percentage (fourth) and multi-hit games (53, tied for fourth).
- The only players in MLB in 2017 to match his combination of home runs (25), RBI (94) and average (.318) were COL's Charlie Blackmon and CIN's Joey Votto.
- Ranked second in the Majors with a .335 average (137-for-409) vs. RHP, trailing only Jose Altuve (.344).
- Ranked third in the AL with a .326 road average (102-for-313).
- Hit 16 of his 25 home runs at home, setting the single-season home run record at Kauffman Stadium by a lefthanded batter.

### QUICK HITS

- Since entering the league in 2011, he ranks first among all ML first basemen in hits (1,273), games played (1,186) and atbats (4,548), second in SB (67), fourth in runs (611), total bases (1,972) and triples (18) and fifth in RBI (627).
- Four-time Gold Glove award winner (2013-15, 2017)
- · Silver Slugger Award (2017)
- 2016 All-Star Game Most Valuable Player at Petco Park.
- Won a Gold Medal with Team USA in the 2017 World Baseball classic and was named to the All-WBC team.
- ML Debut: May 6, 2011 vs. OAK
- First ML Hit: May 7, 2011 vs. OAK, single off Brandon McCarthy
- First ML Home Run: May 11, 2011 at NYY, solo off A.J. Burnett

# **D** PLAYERS

#### 2017 continued...

- · Had 37 RBI in the seventh inning or later, second most in the AL behind only Justin Upton (38).
- Hit .185 (12-for-65) through his first 17 games, but hit .335/.400/.528 (180-for-145) from 4/23 through season's end.
- Recorded his 1,000th career hit on 5/31 vs. DET and finished the year with 1,132 for his career, ninth-most in Royals
  history and third among left-handed batters, trailing George Brett (3,154) and Alex Gordon (1,337).
- · Had a 16-game hitting streak from 6/24-7/14 (.391, 25-for-64), matching the second-longest streak of his career.
- Went a career-best 5-for-5 with five runs, six RBI and his first career grand slam on 7/26 at DET...he also stole a
  base...became one of three players since at least 1913 with five runs, five hits, six RBI and a steal in a game, joining
  Yoenis Cespedes (2015) and Reb Russell (1922).
- Hit his first career walk-off HR on 8/23 vs. COL, a three-run shot off former teammate Greg Holland.
- Reached safely in 21 consecutive games from 8/6-27, matching the second-longest streak of his career...hit .347/.449/.573 with five HR and 17 RBI over the stretch.
- Had a hit in nine consecutive at-bats from the eighth inning on 9/8 through the second inning on 9/11...according to ELIAS, it matched Danny Valencia for the longest streak in the majors in 2017.
- Hit .786/.813/1.143 (11-for-14) vs. MIN from 9/7-10...his 11 hits were one shy of the club record in a four-game series, trailing George Brett vs. California in 1975.
- Ended the season with a 31-game on-base streak in Interleague play dating back to 6/22/16, the longest active streak in the Majors since MIN's Joe Mauer reached in 31 straight from 5/21/13-6/15/15.
- Named the Royals' Heart and Hustle Award winner by the Major League Baseball Players Alumni Association (MLBPAA) for the second straight season.
- Won a Gold Medal with Team USA in the World Baseball Classic in March, unanimously earning All-World Baseball Classic Team honors...batted .385/.500/.615 (10-for-26) and matched the team lead with 10 hits and tied for second in runs (six) and RBI (five)...hit a game-winning, two-run HR in the eighth inning in a 4-2 win over Venezuela in the second round at Petco Park.

## 2016: Played in 158 games for KC, matching his 2015 total...named the Most Valuable Player of the All-Star Game in San Diego at Petco Park.

- Hit a career-high-tying 25 home runs...his 104 RBI were the most by a Royals left-handed hitter since George Brett (112) in 1985.
- Collected 34 go-ahead RBI, tying for second in the majors and trailing only Albert Pujols (35).
- Enjoyed a career-best 18-game hitting streak from 4/10-29, batting .366 (26-for-71).
- Reached base safely in 30 straight games from 9/27/15-4/29/16.
- Recorded an RBI in six straight games (14 total) from 5/25-31...also had a seven-game RBI streak (eight total) from 8/15-21.
- Recorded his fourth career multi-homer game on 6/10 at CWS, taking LHP Chris Sale deep twice...became the first left-handed hitter to homer off Sale since 2012, snapping a 518 homerless at-bat streak vs. lefties.
- In the 2016 All-Star Game at Petco Park, hit a second-inning home run and an RBI single in the third, becoming the second Royal to earn All-Star Game MVP honors, joining Bo Jackson.
- Recorded 23 RBI in 19 games vs. the White Sox...among AL players, only Robinson Cano (25 RBI vs. Houston) and Khris Davis (24 RBI vs. Texas) had more RBI against a single opponent.
- · Named the Royals' Heart and Hustle Award winner by the MLBPAA.

# 2015: Crowned a World Series champion with KC, their second WS title and first since 1985...earned a Rawlings Gold Glove for the third time in as many seasons, becoming the first AL first baseman to win three straight since Rafael Palmeiro (1997-99).

- Tied for the AL lead among first basemen with a .997 fielding percentage.
- Tied for eighth in the AL in runs scored (98) and finished tied for 12th in RBI (93).
- Recorded an RBI in 10 straight games from 8/7-16, the longest such streak in MLB in 2015...his 22 RBI during the
  month of August tied for fifth in the AL.
- Tied with teammate Lorenzo Cain for fourth in the league with 67 two-out hits...he also ranked second in the AL in runs scored with two outs (46), trailing only TOR's Jose Bautista (47).
- Recorded 21 RBI vs. CLE, tying for second-most by any one player against an opponent in 2015, trailing only COL's Nolan Arenado's 24 RBI vs. SF.
- His 17 RBI in 16 postseason games set a KC record and were four RBI shy of the MLB record, set by STL's David Freese (21) in 2011.
- Had at least one RBI in 11 of his last 13 postseason games, including six straight from Game 4 of the ALDS to Game 4 of the ALCS.
- · Had three game-winning RBI during the postseason run, a go-ahead single in the eighth inning of Game 6 of the
- ALCS vs. TOR...plated the winning run in the 14th inning in Game 1 of the World Series vs. NYM, collecting a sac
  fly...broke up a 1-1 tie with an RBI single in the bottom of the fifth inning in Game 2 of the World Series in KC's
  eventual 7-1 win.
- Scored the tying run in the ninth inning of Game 5 of the World Series, coming in from third on a Salvador Perez
  ground out.

2014: Earned his second consecutive Gold Glove Award, becoming the first AL first baseman to earn the honor in back-to-back seasons since Mark Texeira (2009-10)... advanced to the World Series vs. SF, eventually falling one game shy of the WS title

- Began the season hitting .246 (83-for-338) from 3/31-6/30...hit .321 (53-for-165) with 14 doubles, a triple, five homers and 23 RBI after 7/1.
- Recorded his 40th career stolen base on 6/18 at DET to become the Royals' all-time leader in steals by a first baseman, passing George Brett (39).
- Suffered a hairline fracture in his right hand and missed 29 games, being placed on the disabled list on 8/2...batted
   .290 (27-for-93) with a .495 slugging percentage after he returned from the DL
- Hit .351 (20-for-57) with three doubles, a triple, two homers and 12 RBI...his RBI total set a KC postseason record, which he topped with 17 RBI during the 2015 postseason.
- Recorded three hits in three different postseason games...his six multi-hit games during the postseason tied for third-most with Alcides Escobar and Hunter Pence in 2014.
- · Scored the tying run in the 12th inning of the 2014 Wild Card Game after reaching on a one-out triple.
- Hit the go-ahead home run in the 11th inning in Game 2 of the ALDS at LAA.

### 2013: Earned his first Gold Glove and hit .302 on the season with 34 doubles, 17 HR and 79 RBI in 159 games.

- Finished first in the AL in multi-hit games (60)...ranked seventh in MLB in hits (188) and ninth in batting average (.302).
- Hit .317 with 30 doubles, 16 HR and 68 RBI from 5/19 through the end of the season...his hit total (156) after 5/19
  was the highest in MLB.
- Became first Royal since 1998 (Dean Palmer) to homer in both games of a doubleheader on 8/16 at DET.

#### 2012: Hit .232 in his second full year in the big leagues with 22 doubles, 14 homers and 60 RBI.

• Recorded a career-high 16 stolen bases, which tied Jeff King (1997) for most by a KC first basemen.

### 2011: Opened the season in Omaha (AAA) and was leading all minor league players in average (.439) and onbase percentage (.525) when his contract was selected on 5/6...spent the remainder of the season in KC and finished third in the AL Rookie of the Year voting (38 points).

- Led all qualified MLB rookies (min. 3.1 PA/game) in average (.293), go-ahead RBI (26) and game-winning RBI (13)...
   led AL rookies in hits (153), runs (66) and multi-hit games (42) while ranking second in RBI (78), doubles (27), total bases (243) and extra-base hits (49) and third in HR (19) and BB (34).
- Named the AL Rookie of the Month twice (July, September)...in July, led all rookies with 34 hits and 12 doubles...
  in September, hit .349 with five HR and 19 RBI.
- Entered 2011 rated as the top prospect in the Royals' system and the "Best Hitter for Average" according to Baseball
   America...ranked by ESPN.com as the fifth-best prospect in all of baseball and eighth by MLB.com.

### 2010: Started at first base for the U.S. at the XM All-Star Futures Game in Anaheim on 7/11 and went 4-for-5 with two RBI and two runs scored.

- One of a record six Royals farmhands to represent Team USA at the 2010 Pan American Games Qualifying Tournament...hit .389 with two doubles, two triples, one HR and seven RBI as Team USA finished tied for third and qualified for the 2011 Pan Am Games as well as the 2011 World Cup.
- Split the season between Wilmington (A) and Northwest Arkansas (AA), hitting a combined .338 with 43 doubles, nine triples, 20 HR, 86 RBI and 87 runs scored in 137 games.
- Named an Mil.B.com Organization All-Star for KC and earned Mid-Season and Post-Season Carolina League All-Star honors...also named a Baseball America Minor League All-Star.
- Played in the Arizona Fall League following the season and was named to the Rising Stars and All-Prospect Team.

2009: Split the season between Burlington (A) and Wilmington (A), hitting .241 (91-for-377) with 19 doubles, four triples, six home runs and 59 RBI and 40 runs scored in 106 games.

### 2008: Made his professional debut with Idaho Falls (R) and hit .364 (4-for-11) with two doubles, two RBI and two runs scored in three games.

• Rated as the "Best Hitter for Average" in the Royals' system by Baseball America entering the 2009 season.

# **D** PLAYERS

### PERSONAL

Eric John Hosmer...is the son of Mike and Ileana...has one brother, Michael...hosted Step Up to the Plate with Eric Hosmer in 2013 and 2014 to help recruit "bigs" for Big Brothers, Big Sisters...graduated from American Heritage High School (FL), batting .470 with 11 home runs, 27 RBI, 49 runs and 14 stolen bases as a senior to earn Player of the Year honors from the South Florida Sun-Sentinel... played in the Aflac All-American High School Baseball Classic in 2007... prior to the 2008 draft, was rated as the high school player with the best power and the prep talent that is closest to the Majors by Baseball America...his favorite TV show is Entourage and favorite movie is Ocean's Eleven...his all-time favorite baseball player is Ken Griffey Jr. and he roots for the New York Giants.

				ERI	C HO	SM	ER'S	CA	REE	R BA	ATTI	NG R	ECC	DRD						
YR	CLUB	AVG	G	AB	R	Н	2B	3B	HR	RBI	SH	SF	HP	ВВ	SO	SB	cs	OBF	SLO	E
2008	Idaho Falls (R)	.364	3	11	2	4	2	0	0	2	0	0	1	3	2	0	0	.533	3 .545	5 0
2009	Burlington (A)	.254	79	280	31	71	17	2	5	49	0	3	0	44	68	3	2	.352	2 .382	2 4
	Wilmington (A)	.206	27	97	9	20	2	2	1	10	0	0	1	9	22	0	0	.280	.299	9 1
2010	Wilmington (A)	.354*	87	325	48	115	29	6	7	51	0	4	2	44	39	11	1	.429	* .545	5 8
	Northwest Arkansas (	(AA).31	3 50	195	39	61	14	3	13	35	0	0	1	15	27	3	1	.36	5 .615	5 2
2011	Omaha (AAA)	.439	26	98	21	43	5	0	3	15	0	1	0	19	16	3	0	.52	5 .582	2 3
	KANSAS CITY	.293	128	523	66	153	27	3	19	78	0	5	1	34	82	11	5	.334	4 .46	5 8
2012	KANSAS CITY	.232	152	535	65	124	22	2	14	60	0	5	2	56	95	16	1	.304	4 .359	10
2013	KANSAS CITY	.302	159	623	86	188	34	3	17	79	1	4	1	51	100	11	4	.353	3 .448	3 8
2014	KANSAS CITY	.270	131	503	54	136	35	1	9	58	0	6	3	35	93	4	2	.318	398.	3 10
	Omaha (AAA)@	.300	2	10	2	3	0	0	1	3	0	0	0	1	3	0	0	.364	4 .600	0
2015	KANSAS CITY	.297	158	599		178	33	5	18	93	1	3	3	61	108	7	3	.363		
	KANSAS CITY	.266	158	605		161	24	1	25	104	Ö	4	1	57	132	5	3	.328		
2017 KANSAS CITY .318 *162 603 98 192 31 1 25 94 0 2 0 66 104 6 1 .385 .498 4 2018 SAN DIEGO .253 157 613 72 155 31 2 18 69 0 1 1 62 142 7 4 .322 .398 4 Minor League Totals .312 274 1016 152 317 69 13 30 165 0 8 5 135 177 20 4 .393 .494 18																				
2018 SAN DIEGO .253 157 613 72 155 31 2 18 69 0 1 1 62 142 7 4 .322 .398 4 Minor League Totals .312 274 1016 152 317 69 13 30 165 0 8 5 135 177 20 4 .393 .494 18																				
2018 SAN DIEGO .253 157 613 72 155 31 2 18 69 0 1 1 62 142 7 4 .322 .398 4 Minor League Totals .312 274 1016 152 317 69 13 30 165 0 8 5 135 177 20 4 .393 .494 18 Major League Totals .280 1205 4604 619 1287 237 18 145 635 2 30 12 422 856 67 23 .340 .433 54																				
Minor League Totals .312 274 1016 152 317 69 13 30 165 0 8 5 135 177 20 4 .393 .494 18																				
	Major League Totals .280 1205 4604 6191287 237 18 145 635 2 30 12 422 856 67 23 .340 .433 54 Led league +Tied for league lead @Rehab assignment																			
LCui	Led league +Tied for league lead @Rehab assignment  ALL-STAR																			
Léd league +Tied for league lead @Rehab assignment  ALL-STAR																				
/R	Led league +Tied for league lead @Rehab assignment  ALL-STAR																			
	ALL-STAR																			
		,	-		_		_	_				_	_		_					
								WIL	D C/	ARD										
YR	CLUB	AVG	i (	G A	В	R	Н	2B	3B	HR	RBI	SH	SF	HP	BB	SO	SB	CS	OBP	SLG
2014	KC vs. OAK	.750	)	1	4	2	3	0	1	0	1	0	0	0	2	0	0	1	.833 1	.250
							DIV	/ICI	ONG	ERI	EC									
YR	CLUB	AVG			В	R	Н	2B	3B	HR	RBI	SH	SF	HP	BB	SO	SB	CS		SLG
	KC vs. LAA	.400			10	3	4	1	0	2	4	0	0	0	3	4	0	0	.538 1	
	KC vs. HOU	.190			21	3	4	0	0	1	5	0	0	0	0	4	0	0	.190	.333
Divisi	ion Series Totals	.258	3	8 3	31	6	8	1	0	3	9	0	0	0	3	8	0	0	.324	.581
						CI	LAM	BIO	иен	ID C	ERIE	6								
YR	CLUB	AVG			.B	R	<u>H</u>	2B	3B	HR		SH	SF	HP	BB	so	SB	CS	OBP	SLG
	KC vs. BAL	.400			15	0	6	0	0	0	3	0	0	0	2	4	0	0	.471	.400
	KC vs. TOR	.250			24	4	6	1	0	0	6	0	1	0	1	6	0	0	.269	.292
Cham	pionship Series	Totals	.3081	0 3	39	4	12	1	0	0	9	0	1	0	3	10	0	0	.349	.333
			_		_	_	W	UBL	n sı	ERIE	S .	_	_		_			_		
VD.	CLUB	AVIO		C 4	D	П						CLI	65	ШС	DE	20	CD	22	OPP	CI C
YR	CLUB	AVG			.B	R_	<u> </u>	2B	3B	HR		SH	SF	HP	BB	SO_	SB	CS		SLG
2014		.250			28	3	7	2	0	0	4	0	0	0	2	8	0	0	.300	.321
	KC vs. NYM	.190			21	3	4	1	0	0	6	0	2		2		1_	0	.240	.238
World	d Series Totals	.224	1	2 4	19	6	11	3	0	0	10	0	2	0	4	15	1	0	.273	.286
		_		_		C.A	DEE	D T	DAM	SAC	TION	IC _				_			_	
2008	Oissand by "	1/	0::	. D '										-4 \/-	- DI-	D	G A.		-	
บบช	Signed by the	Kansa	as Cit	v Koval	s as a	TITST-	round	sele	ction	inird (	overal	ı) ın th	ie Fir	si-yea	r Plav	er Dra	m. Aπ	1UST 1	D.	

2008......Signed by the Kansas City Royals as a first-round selection (third overall) in the First-Year Player Draft, August 15. 2018......Signed by the San Diego Padres as a Major League free agent, February 19.

HEIGHT/WEIGHT: 6-2/190

**QUICK HITS** 

His 30 stolen bases in 2016 ranked

second among all rookies, eighth in the NL and 10 in the ML...they were also the

fifth-most ever by a Padre rookie.

at SF, solo off of Mike Leake

• First ML Hit: August 21, 2015 vs. STL. single off of John Lackey (ML Debut)

First ML Home Run: September 13, 2015

SERVICE TIME: 2.169



# TRAVIS JANKOWSKI

@FreddyJ 6

OUTFIELDER

BATS/THROWS: L/R **OPENING DAY AGE: 27** 

BORN: June 15, 1991 in Lancaster, PA

RESIDENCE: Lancaster, PA

ACQUIRED: Signed as a supplemental-round selection (44th overall) in the 2012

First-Year Player Draft

### **CAREER**

2018: Led the Padres in stolen bases (24) and hit leadoff a clubhigh 70 times, setting career highs in hits (90), at-bats (347), AVG (.259), triples (three), HR (four) and RBI (17).

- Began the season with El Paso (AAA) and slashed .363/.452/.450 across 22 games with the Chihuahuas...earned Pacific Coast League Player of the Week honors on 4/29 and had multi-hit efforts in eight consecutive games from 4/20-28.
- Recalled from ELP on 4/29, spending the remainder of the season
- Hit safely in 14 of his first 18 games with SD from 4/29-5/19 and slashed .390/.471/.508...his .471 OBP over the stretch ranked as the highest mark in the NL and second-highest in the majors, behind only LAA Mike Trout.
- Went on to slash .211/.290/.270 in 46 games from 5/20-7/15 leading up to the All-Star break.
- Slashed .257/.318/.360 in his 53 post-All-Star break games.
- Swiped a career-high four bases on 8/12 vs. PHI, becoming the first Padre to have a four-steal game since Everth Cabrera on 9/30/12 vs. SF.
- Appeared in 117 games total and made 78 starts in the SD outfield, including 29 in RF, 27 in CF and 22 in LF.
- Posted a .989 fielding percentage (two errors in 189 total chances).
- Slashed .276/.345/.371 with nine doubles, all three of his triples and four HR vs. righties...slashed .188/.278/.234 against lefties.
- · Accrued 20 leadoff hits, the most of any player on the club (Freddy Galvis' five leadoff base hits were the secondmost on the club)...his 20 leadoff knocks ranked as the eighth-most of any outfielder this year.
- · Went 4-for-7 (.571) with six RBI with the bases loaded.
- In Padres wins, he hit .287, and in Padres losses, he hit .233.
- · His son, Bentley Jaxon Jankowski, was born on 9/18.

### 2017: Split the season between SD and El Paso (AAA)...missed 87 games with a right foot bone bruise.

- · Made his second consecutive Opening Day roster and played 27 games with the Padres, making 22 total starts with 17 in LF, three in CF and two in RF.
- Placed on the 10-day DL on 4/23, transferred to the 60-day DL on 6/6 and was officially reinstated from the 60-day DL on 8/4.
- Hit .278 (5-for-18) in five rehab assignment games for the AZL Padres and then .266 (37-for-139) in 35 games for El Paso before being recalled by the Padres on 9/18.
- · Stole eight of nine attempted bases while with the Chihuahuas and had multi-hit efforts in five of the team's last seven regular season games, hitting .400 (14-for-35) over the stretch.

### 2016: Made his first career Opening Day roster and played in 131 games, making 82 total starts with 77 in CF, three in LF and two in RF.

- · His 30 stolen bases ranked tied for 10th in the majors, eighth in the NL and second among all rookies, the fifth-most ever by a Padre in their rookie season.
- Also ranked tied for second in BB (42) and tied for seventh in runs scored (53) among all ML rookies.
- Reached base safely (via hit, walk or HBP) in 24 straight games from 7/31-8/26, the longest by a Padre in 2016 and the second-longest by a NL rookie, behind only a 26-game hit streak for STL's Aledmys Diaz...hit .315 (29-for-92) with 19 runs scored, 11 walks and 11 stolen bases over that span.
- · Became just the fourth Padre to ever post a streak of reaching base safely in 24-or-more straight games during their rookie season and first to do so since Roberto Alomar had a 25-game streak in 1988...only others to do so were Benito Santiago (34 in 1987) and Gene Richards (28 in 1977).
- When leading off an inning, he hit .306 (41-for-134) with 19 BB and an .773 OPS (.392 OBP, .381 SLG)...his .392 OBP when leading off an inning ranked 24th-best among qualifying ML hitters, 16th in the NL and third among all rookies.
- Hit .275 (69-for-251) against right-handed pitching compared to a .155 (13-for-84) average against lefties.
- In games in which he stole a base this season the Padres were 19-7 (.731).
- Hit .308 (32-for-104) with five doubles, one HR, three RBI, 11 BB and 18 runs scored over 27 games in August.
- Entered the 2016 campaign rated as the No. 6 prospect in the Padres organization by Baseball America.

2015: Made his ML debut for the Padres, playing in 34 games total for SD...split the rest of the season between San Antonio (AA) and El Paso (AAA).

- Began the year with SA, hitting .316 (89-282) with 23 stolen bases and 50 runs scored in 73 games.
- Named a Texas League Mid-Season All-Star, starting the game for the TL South team batting leadoff in center field...
  went 2-for-4 with an RBI and a run scored in the game on 6/30.
- After the TLAII-Star Game, missed time with SA from 7/1-21 while playing for Team USA in the Pan-Am games in TOR, hitting .385 (15-for-39) for Silver-Medal Winning Team USA, the second-best AVG for behind Tyler Pastornicky (.419).
- After returning from the Pan-Am games played in one game for SA on 7/21 before being promoted to ELP on 7/22, hitting .392 (38-97) with nine SB and 19 runs scored in 24 games for the Chihuahuas.
- Had his contract selected by SD on 8/19 for his first career ML call-up, spending the remainder of the season with SD.
- Made his ML debut on 8/21 vs. STL at Petco Park, batting ninth in center field...went 2-for-4 with an RBI and run scored.
- With hits in his first two plate appearances in his debut, became the third Padre to have two hits in his first two PA
  in his first game and first since Wiki Gonzalez on 8/14/99 (also: John Sipin on 5/24/69).
- Went 5-for-9 over his first three career games from 8/21-23, the first Padre to have five hits in his first three career games since Donaldo Mendez in 2001.
- With runners in scoring position for SD, hit .304 (7-for-23), including .364 (4-for-11) with RISP and two outs.
- Hit his first career HR on 9/13 at SF, a solo shot off of Mike Leake.

### 2014: Played in just 46 games on the season, missing time while on the DL.

Began the season with San Antonio (AA), hitting .254 over 16 games before landing on the seven-day DL on 4/24...
reinstated from the DL on 7/31 after a rehab assignment before being placed back on the seven-day DL on 8/28,
missing the remainder of the season.

# 2013: Spent the entire season with Lake Elsinore (A), hitting .286 (141-for-493) with 19 doubles, six triples, one home run, 38 RBI, 89 runs scored and 71 stolen bases in 122 games played.

- His 71 stolen bases led the California League and finished fourth-most overall in minor league baseball...were the ninth-most in Padres minor league history.
- · Named a California League Post-Season All-Star as well as a MiLB.com Organization All-Star for SD.

### 2012: Made his professional debut by hitting .280 (69-for-246) over 61 games, with 59 for Fort Wayne (A) and two for the AZL Padres (R)

 Selected by SD 44th-overall in the First-Year Player Draft while still playing for Stony Brook in the College World Series, advancing to the Baton Rouge Super Regional where the club fell short to Louisiana State University.

#### **PERSONAL**

Travis Paul Jankowski...is the son of Paul and Kelly...has one brother, Tyler, who serves in the US Navy, and one sister, Mandy...got married in October 2017 to Lindsey...graduated from Lancaster Catholic High School (PA) where he was a two-time All State selection...led Lancaster to District 3 Double-A Championship, hitting .471 with 20 RBI and 25 runs scored as a senior with 24 stolen bases...also played four years of varsity football as wide receiver...attended Stony Brook University (NY)...named ABCA/Rawlings National Co-Player of the Year...was Stony Brook's first ever first-round selection...selected as a Louisville Slugger second team All-American by Collegiate Baseball, leading the nation in hits, runs scored and triples and ranking in the top 10 in the country in batting average and stolen bases in 2012...set school record for hits, runs scored, triples and stolen bases in a season...set school Division I record for batting average in a season and had highest batting average at Stony Brook since 1991...his all-time favorite baseball player is Ken Griffey Jr...favorite movie is *The Hangover*...signed by Padres' scout Jim Bretz.

			TI	RAVIS	AL 8	NKO	WS	KI'S	CAI	REER	BAT	ΓΤΙΝ	G R	ECO	RD					
YR	CLUB	AVG	G	AB	R	Н	2B	3B	HR	RBI	SH	SF	HP	BB	SO	SB	CS	OBP	SLG	Е
2012	AZL Padres (R)	.250	2	8	1	2	0	0	0	4	0	1	0	0	1	0	0	.222	.250	0
	Fort Wayne (A)	.282	59	238	32	67	10	4	1	23	1	3	1	13	44	17	7	.318	.370	2
2013	Lake Elsinore (A)	.286	122	493	89	141	19	6	1	38	3	4	2	54	96	71*	14	.356	.355	2
2014	San Antonio (AA)	.240	29	100	14	24	4	1	0	10	1	2	1	8	14	10	2	.297	.300	2
	AZL Padres (R)@	.429	4	14	5	6	1	0	0	3	0	0	1	1	1	2	1	.500	.500	0
	Eugene (A)@	.182	8	33	6	6	0	0	0	1	0	0	0	3	5	4	0	.250	.182	0
	Lake Elsinore (A)	.167	5	18	2	3	1	0	0	1	1	0	0	6	3	1	0	.375	.222	0
2015	San Antonio (AA)	.316	73	282	50	89	11	5	1	13	2	0	1	36	40	23	8	.395	.401	1
	El Paso (AAA)	.392	24	97	19	38	6	2	0	12	1	1	1	13	10	9	3	.464	.495	3
	SAN DIEGO	.211	34	90	9	19	2	2	2	12	2	0	0	4	24	2	1	.245	.344	1
2016	SAN DIEGO	.245	131	335	53	82	13	2	2	12	3	0	2	42	100	30	12	.332	.313	1
2017	SAN DIEGO	.187	27	75	10	14	2	0	0	1	2	0	1	9	28	4	0	.282	.213	0
	El Paso (AAA)	.266	35	139	20	37	5	1	0	11	0	0	0	18	28	8	1	.350	.317	1
	AZL Padres (R)@	.286	2	7	3	2	1	0	0	0	0	0	1	2	1	1	0	.500	.429	0
	AZL Padres 2 (R)@	.273	3	11	2	3	1	0	0	2	0	0	1	0	4	0	1	.333	.364	1
2018	SAN DIEGO	.259	117	347	45	90	12	3	4	17	2	0	- 1	37	73	24	7	.332	.346	2
	El Paso (AAA)	.363	22	80	17	29	4	0	1	11	1	0	2	11	21	4	3	.452	.450	2
Majo	r League Totals	.242	309	847	117	205	29	7	8	42	9	0	4	92	225	60	20	.319	.321	4
Mino	r League Totals	.294	388	1520	260	447	63	19	4	129	10	11	11	165	268	150	40	.365	.368	14
*Led I	league +Tied for le	eaque	elead	@Reh	ab as	siann	nent													

**OUICK HITS** 

Texas League Mid-Season All-Star (2018)

In 43 career appearances as a reliever,

.258 opponent batting average.

owns a 3.05 ERA (29 ER, 85.2 IP) and a



# JERRY KEEL LEFT-HANDED PITCHER

@TheKeelDeal

50

 BATS/THROWS: L/L
 HEIGHT/WEIGHT: 6-5/260

 OPENING DAY AGE: 25
 SERVICE TIME: 0.000

BORN: September 26, 1993 in Lancaster, CA

RESIDENCE: Palmdale, CA

**ACQUIRED:** Signed as a ninth-round selection in the 2015 First-Year Player Draft

#### **NON-ROSTER INVITEE**

### **CAREER**

2018: In 28 appearances between San Antonio (AA) and El Paso (AAA), set career highs in wins (10), games started (24) and IP (148.2) en route to earning Texas League Mid-Season All-Star honors.

- Prior to the TLAII-Star game, had a 6-2 record and a 4.55 ERA (44 ER, 87.0 IP) in 15 games (all starts)...in that time, also had a .214 opponent average and 0.86 WHIP against left-handed batters.
- Promoted to ELP on 7/5 and went 4-1 in 12 appearances (eight starts) with a 4.68 ERA (30 ER, 57.2 IP)...ELP went 10-2 in games in which he pitched.
- Made his second-career postseason performance (first: 9/8/15) and appeared in three games, allowing two runs (earned) and one hit in 1.1 IP.

# 2017: Divided the season between Fort Wayne (A), Lake Elsinore (A) and San Antonio (AA), posting a 3.41 ERA (48 ER, 126.2 IP) and a 7-8 record across 23 appearances (19 starts).

- His collective 3.41 ERA was his lowest in a single year since his 3.00 ERA in 2015 with Tri-City (A).
- Fanned a career-high 124 batters and walked 32...his 3.88 SO/BB ratio was his highest in a single season.
- Posted a 1.08 WHIP with SA, and his 1.14 WHIP between the three clubs set a career high in a season.
- Logged a career-high 11 SO on 5/21 vs. Great Lakes...2017 marked the only season in which he's had multiple 10+ strikeout games (also: 10 SO on 9/4 at Rancho Cucamonga).

# 2016: Split the season between Fort Wayne (A), Lake Elsinore (A) and San Antonio (AA), going 7-14 in 32 appearances (16 starts) with a collective 4.16 ERA (53 ER, 114.2 IP).

- With FW, owned a 2.97 ERA (25 ER, 75.2 IP) across 25 appearances (nine starts) with 62 strikeouts.
- Despite making seven more appearances between LE and SA, his 25 appearances with FW tied for the secondmost on the club.

2015: In his first professional season, spent the entire season with Tri-City (A), posting a 3-1 record in 19 relief appearance with a 3.00 ERA (11 ER, 33.0 IP) and 28 strikeouts against eight walks...made one postseason appearance on 9/8 vs. Everett, getting the win in 2.2 IP with no runs allowed and two strikeouts.

### **PERSONAL**

Jerry Wesley Keel...married to Claudia and the couple has a corgi named London...favorite movie is *Remember the Titans* and idolized Nolan Ryan growing up...is a fan of the Oakland Raiders, Los Angeles Lakers and Kings and UCLA Football...would be working in law enforcement if he was not a professional baseball player...attended Palmdale High School (CA) where he was a three-year varsity starting pitcher and led the club to their 2010 Championship...attended Cal State Northridge, where he was named Big West Conference Freshman of the Year...in his senior year, posted a 2.66 ERA with 80 strikeouts and led the team in IP (91.1)...graduated with a degree in Criminology.

				<b>JERR</b>	Y KE	EL'	S CAI	REEF	R PITCH	HING	REC	ORD							
YR	CLUB	W-L	ERA	G	GS	CG	SHO	sv	IP	Н	R	ER	HR	НВ	BB	SO	WP	BK	AVG
2015	Tri-City (A)	3-1	3.00	19	0	0	0	0	33.0	34	16	11	1	2	8	28	1	1	.268
2016	16 Lake Elsinore (A) 2-2 6.14 4 4 0 0 0 22.0 23 16 15 5 2 9 16 1 0 .277 San Antonio (AA) 0-2 6.88 3 3 0 0 0 17.0 24 15 13 2 1 8 11 1 0 .338																		
	San Antonio (AA) 0-2 6.88 3 3 0 0 0 17.0 24 15 13 2 1 8 11 1 0 .338																		
	Fort Wayne (A)	5-10	2.97	25	9	0	0	0	75.2	79	35	25	1	0	21	62	3	0	.262
2017	Lake Elsinore (A)	3-4	4.48	12	9	1	0	1	60.1	59	32	30	4	0	13	60	1	0	.261
	San Antonio (AA)	1-2	1.02	3	2	0	0	0	17.2	14	3	2	0	1	5	14	1	0	.222
	Fort Wayne (A)	3-2	2.96	8	8	0	0	0	48.2	39	19	16	4	2	14	50	1	0	.219
2018	El Paso (AAA)	4-1	4.68	12	8	0	0	0	57.2	63	32	30	7	0	19	35	0	0	.278
	San Antonio (AA)	6-3	4.55	16	16	0	0	0	91.0	99	46	46	9	1	22	73	2	0	.282
	League Totals league +Tied for l	<b>27-27</b> eague le	<b>4.00</b> ead @	102 Rehab	59 assig	1 nmen	<b>o</b> nt	1	423.0	434	214	188	33	9	119	349	11	1	.267

### **CAREER TRANSACTIONS**

2015......Signed by the San Diego Padres as a ninth-round selection in the First-Year Player Draft, June 13.



### **BRETT KENNEDY**

RIGHT-HANDED PITCHER

BATS/THROWS: R/R

**OPENING DAY AGE: 24** 

BORN: August 4, 1994 in Pomona, NJ

RESIDENCE: Pomona, NJ

ACQUIRED: Signed as an 11th-round selection in the 2015 First-Year Player Draft

@ALLDAY BK

HEIGHT/WEIGHT: 6-1/219

SERVICE TIME: 0.055

### CAREER

2018: Split the season between El Paso (AAA) and SD, making his ML debut on 8/8 at MIL...became the 12th Padre to make his ML debut in 2018 and the fourth to do so as a starting pitcher.

- Made 16 starts for ELP, going 10-0 with a 2.72 ERA (27 ER, 89.1 IP), striking out 80 and walking 23, while limiting opposing hitters to a .233 average...finished the year as the only pitcher in all minor league baseball to have made at least 15 starts and have a 1.000 winning percentage.
- At the time SD selected his contract on 8/7, he ranked first among the Pacific Coast League Southern Division-leading ELP staff in ERA (2.72), wins (10) and ranked second behind only Walker Lockett in IP (89.1), GS (16) and SO (80)...allowed just six HR in the PCL, and at the time, was one of just eight pitchers to have tossed at least 89.0 IP and allowed six HR or fewer in the PCL.
- ELP won each of his last eight starts from 6/19-7/8...in that time, he was 7-0 with a 2.47 ERA (13 ER, 47.1 IP)...allowed three earned runs-or-fewer in 13 of his 16 outings and earned PCL Mid-Season All-Star honors.

### **OUICK HIT**

- · Went 10-0 in his 16 starts for El Paso (AAA) in 2018, the only pitcher in all of minor league baseball to have 15 GS and have a 1.000 winning percentage.
- · Pacific Coast League Mid-Season All-Star (2018)
- Texas League Post-Season All-Star (2017)
- ML Debut: August 8, 2018 at MIL
- First ML Win: August 31, 2018 vs. COL

- In his ML debut on 8/8 at MIL, was saddled with the loss after working 4.0 innings and allowing six runs (earned) on 11 hits with three SO...five of the six runs he allowed came in the first inning...after MIL scored five runs in the first, proceeded to hold them to just one run in his last 3.0 innings.
- Was one of 16 Padres to debut in 2018 and one of five to do so as a starting pitcher.
- Became the first pitcher in the Modern Era (since 1900) to allow back-to-back-to-back HR in the first inning of his debut.
- · Fanned a career-high five batters on 8/25 at LAD...worked 5.0 innings of five-hit ball.
- Recorded his first-career win in his penultimate start of the season on 8/31 vs. COL...worked a career-high 6.0 innings in the contest, allowing just four hits and no runs.
- · Following his final start of the season on 9/7 at CIN, he underwent season-ending left knee surgery.
- Worked 5.0-or-more innings in four of his six starts...when he went at least 5.0 innings in a game, he fostered a 4.29 ERA (10 ER, 21.0 IP).
- · In his six starts, did not get three-or-more runs of support from the SD offense...received two runs of support on just two occasions (8/19 vs. ARI and 9/7 at CIN).
- Relied on three primary pitches: four-seamer (67.4%), slider (24.1%) and changeup (8.5%)...his fastball averaged at 91.4 mph...opposing bats hit .167 against his changeup, but they hit .333 against his slider and .359 off his four-seamer.

### 2017: Spent the entire campaign with San Antonio (AA), earning a career-high 13 wins over 26 starts.

- Named Texas League Pitcher of the Week for the week ending in 5/7 after tossing 13.0 shutout-innings in back-toback starts, allowing just seven hits and two walks while earning the win in both appearances.
- Went 4-2 over six starts in May while pitching to a 2.14 ERA (8 ER, 33.2 IP) with 32 SO against six BB.
- Made one start during the SA's postseason run, earning the win after pitching 5.1 IP of three-run ball on seven hits with four strikeouts.
- · Named a TL Post-Season All-Star.

2016: Split the season between Fort Wayne (A) and Lake Elsinore (A), pitching to a combined 8-11 record and a 3.55 ERA (56 ER, 142.0 IP) with 147 SO against 51 BB.

- Earned California League Pitcher of the Week for LE for the week ending in 7/17, earning the win in back-to-back starts after allowing just one earned run over 12.1 IP with 15 SO.
- His 3.80 ERA finished fifth among CL pitchers.
- Posted a 2-1 record with a 2.54 ERA (8 ER, 28.1 IP) in six starts for FW before being promoted to LE.

2015: Made his professional debut with Tri-City (A), pitching to a 2.70 ERA (9 ER, 30.0 IP) over 12 games (nine starts) while limiting hitters to a .173 batting average.

- Pitched to a 1.08 ERA (2 ER, 16.2 IP) over six starts at home while holding opponents to a .132 clip.
- Made his first professional start on 7/7 at Salem-Keizer, allowing two earned runs on three hits over 2.2 IP with 3 SO.

### PERSONAL

Brett Kennedy...son of Bernie and Cindy...has one brother, Chase, who played baseball at Haverford College...his two grandfathers served in the Navy and the Army...attended Fordham University (NY) where he ranked second in strikeouts in Fordham history after three seasons and led the Atlantic 10 Conference in strikeouts (2015)...graduated from Atlantic City High School (NJ) and earned All-Cape Atlantic Honorable Mention as well as the "Mr. Baseball" award for the team...his favorite TV show is *Westworld* and his favorite movie is *Forrest Gump...*his all-time favorite baseball player is Roberto Clemente...roots for the Dallas Cowboys and Pittsburgh Penguins.

			BR	ETT	KENI	NED	Y'S C	ARE	ER PIT	CHII	NG R	ECO	RD						
YR	CLUB	W-L	ERA	G	GS	CG	SHO	sv	IP	Н	R	ER	HR	HB	BB	SO	WP	BK	AVG
2015	Tri-City (A)	0-2	2.70	12	9	0	0	0	30.0	18	10	9	0	1	11	38	4	0	.173
2016	Fort Wayne (A)	2-1	2.54	6	6	0	0	0	28.1	29	11	8	2	0	7	38	1	0	.269
	Lake Elsinore (A)	6-10	3.80	22	22	0	0	0	113.2	114	57	48	9	3	44	109	17	0	.260
2017	San Antonio (AA)	13-7	3.70	26	26	0	0	0	141.0	133	62	58	16	7	38	134	7	0	.248
2018	SAN DIEGO	1-2	6.75	6	6	0	0	0	26.2	36	20	20	6	2	12	18	1	0	.330
	El Paso (AAA)	10-0	2.72	16	16	0	0	0	89.1	77	32	27	6	4	23	80	3	0	.233
Mino	League Totals	31-20	3.36	82	79	0	0	0	402.1	371	172	150	33	15	123	399	32	0	.245
Major	League Totals	1-2	6.75	6	6	0	0	0	26.2	36	20	20	6	2	12	18	1	0	.330
*Led le	ague +Tied for league	e lead @	Rehab a	assignm	ent														

### **CAREER TRANSACTIONS**

2015......Signed by the San Diego Padres as an 11th-round selection in the First-Year Player Draft, June 16.



### IAN KINSLER

**INFIELDER** 

BATS/THROWS: R/R OPENING DAY AGE: 36 BORN: June 22, 1982 in Tucson, AZ

RESIDENCE: Dallas, TX

ACQUIRED: Signed by San Diego as a Major League Free Agent: December 20, 2018.

CONTRACT STATUS: Signed through 2020

### CAREER

# 2018: Acquired by the World Series Champion Boston Red Sox a day before the July 31 trade deadline from LAA.

- Won his second-career Gold Glove Award after finishing tied for first among all AL second basemen in defensive runs saved (10), second in SABR Defensive Index (8.4) and third in zone rating (.832).
- In 128 games between LAA (91) and BOS (37), hit .240 (117-for-487) with 26 doubles, 14 HR, 48 RBI, 66 runs and 40 BB compared to 64 SO.
- Is one of three players to play 100+ games in each of the last 13 seasons since 2006 (also: Nick Markakis and Yadier Molina)...is the only player to do so in the AL.
- Became one of four players with 100+ hits in each of the last 13 seasons...Adrián Beltré, Nick Markakis, and Albert Pujols have also done so...is the only player with 10+ SB in each of those seasons
- Is one of four players with 20+ 2B in each of the last 13 years (also: Adrián Beltré, Robinson Canó, and Nick Markakis).
- Is the only player in the majors to have scored 60+ runs in each of the last 13 years.
- Played all 128 games at 2B in 2018, including 124 starts...finished the season ranked third among active players with 1,741 career starts at 2B (Robinson Canó, 1,991; Brandon Phillips, 1,808).
- Turned 89 double plays at 2B, 2nd-most in the AL.
- Hit two leadoff HR, both with LAA (4/12 at KC and 6/19 vs. ARI)...his 48 career leadoff HR are the fourth-most in ML history, trailing only Rickey Henderson (81), Alfonso Soriano (54), and Craig Biggio (53).
- Made his season debut in the LAA's second game on 3/30 at OAK and was placed on the 10-day DL the following day with a left adductor strain.
- Returned from the DL on 4/12 and hit his 47th career leadoff HR in his first at-bat that day at KC...hit his 48th career leadoff HR on 6/19 vs. ARI.
- Hit six HR over an 11-game span from 5/29-6/9, batting .356 with 10 runs, four 2B, 11 RBI, and an .844 SLG in that time.
- Homered in consecutive games on 6/1-2 vs. TEX, his former club.
- From 6/6-9, homered in three straight games...became the first LAA 2B to homer in three straight games since Howie Kendrick in 2011.
- Hit game-winning HR on 6/8 & 6/9 at MIN...marked the first time in his career he hit go-ahead HR on consecutive days.
- In his final 50 games of the season (beginning 7/12), hit .289 (52-for-180) with 11 doubles, three HR, 25 RBI and 30 runs...hit .328 (41-for-125) with a .384 OBP vs. RHP.
- Acquired by BOS on 7/30 and made his team debut on 7/31 vs. PHI.
- In his second game with BOS on 8/2 vs. NYY, went 3-for-6 with two runs, a double and two RBI...scored his 1,200th career run.
- Missed time on the 10-day DL with a left hamstring strain from 8/4-16.
- Recorded his 400th career double as part of the Sox' 11-run 7th inning on 8/29 vs. MIA...hit an RBI single later in the inning...became one of 11 active hitters with 400+ 2B.
- Appeared in 11 of BOS' 14 postseason games during their World Series run and made eight starts at 2B...hit .206 (7-for-34) with three doubles, three RBI and four runs scored.

# 2017: Completed 12th big-league season, fourth with DET...his 90 runs scored ranked fourth in the AL by a 2B while his 22 homers ranked sixth.

- One of just five 2B in the majors to log 20 HR, 25 doubles and 90 runs scored: Jose Altuve, Brian Dozier, Daniel Murphy and Jonathan Schoop.
- Marked the fifth time tallying a 20 HR/25 2B season, which ranked third all-time by an AL 2B: Robinson Cano (eight seasons) and Joe Gordon (six).
- Posted a .983 fielding % and committed just 10 errors...led AL 2B with six defensive runs saved and a 6.1 UZR.
- Named the Tigers recipient of the Heart and Hustle Award by the MLB Players Alumni Association for the second consecutive season.

J

### **QUICK HITS**

2018 World Series Champion (BOS)

HEIGHT/WEIGHT: 6-0/202

SCHOOL: University of Missouri

SERVICE TIME: 13.000

- Four-time All-Star (2008, 2010, 2012, 2014)
- Two-time Gold Glove Award winner (2016, 2018)
- His 45 postseason starts at 2B are the third-most among active players.
- · His 48 leadoff HR are fourth-most all time.
- Is one of three players to play 100+ games in each of the last 13 seasons, one of four with 20+ doubles and the only player with 60+ runs and 10+ SB.
- First ML Hit: April 3, 2006 vs. STL, single off of Curt Schilling (ML Debut)
- First ML Home Run: April 6, 2006 vs. DET, solo off of Nate Robertson

# 2016: Won the AL Gold Glove Award as a second baseman during his third season with DET...posted a .988 fielding percentage and was tied for the AL lead with 12 defensive runs saves as a second basemen.

- Appeared in 150 or more games for the third straight season...ranked fourth in the AL in runs scored (117) and tied for seventh in multi-hit games (55).
- Hit his 200th career home run on 7/3 at TB...became the 40th player all-time to amass 200 HR, 1,000 runs, 1,600 hits and 200 SB and the seventh fastest to reach the marks, trailing Willie Mays, Bobby Bonds, Barry Bonds, Alex Rodriguez, Larry Walker and Carlos Beltran.
- His 28 HR tied Lou Whitaker for the most in a single season by a DET 2B.
- Named the Tigers recipient of the Heart and Hustle Award by the MLB Players Alumni Association.

## 2015: In his second season with DET, was tabbed as the best defensive 2B in the majors by Fielding Bible and selected as a finalist for the Gold Globe Award.

- · Led the majors with 61 multi-hit games...in the AL, ranked fourth in hits (185), 10 in runs (94) and 12th in average (.296).
- Notched 300th career double on 5/20 to become the 40th 2B in baseball history to log 300 doubles.
- Recorded the 1,500th hit of his career on 9/10 at CLE, becoming the 77th 2B to reach the 1,500-hit mark.
- Joined Robinson Cano as the only two AL players to register at least 30 doubles seven times since the start of the 2008 season...Cano did so in each season from 2008-15.

# 2014: Set career highs in games played (161), hits (188) and RBI (92) in his first season with DET...ranked third in the AL in games played, tied for fourth in hits (188) and doubles (40), fifth in runs (100) and tied for fifth in multi-hit games (55).

- · Named to the American League All-Star roster for the for the fourth time in his career.
- Won the Wilson Defensive Player of the Year Award at 2B...his .988 fielding % ranked third among AL 2B.
- · Started in all three of DET's games during the Division Series vs. BAL, going 1-for-12 (.083).

## 2013: Played in 136 games in his eighth and final season with TEX, appearing in at least 135 games for the third straight season and fourth time in the previous five years.

- Ranked second on the club in doubles (31), hits (151), runs (85) and RBI (72).
- Hit his first career inside-the-park HR on 8/23 at U.S. Cellular Field.

# 2012: Appeared in a then career-best 157 games during his seventh season with TEX...finished third in the AL with 105 runs, eclipsing the century mark in runs scored for the fourth time in the previous five seasons.

- · Tabbed as an AL All-Star for the third time in his career.
- Became just the fifth player in TEX history to tally 40 doubles, five triples and 15 HR in a season and the only to amass those numbers with 20 SB.
- . In the 2012 AL Wild Card Game, went 2-for-3 with a walk and a run scored in TEX's 5-1 loss to BAL.

# 2011: In his sixth season with TEX, scored a career-high 121 runs, good for second in the AL...ranked fifth in the AL with 89 walks, tied for fifth with 32 HR and tied for ninth in SB.

- Became the first Ranger to log multiple 30 HR/30 SB seasons...was one of four Major Leaguers that season to hit 30 HR, steal 30 bases and score 100 runs (also: Ryan Braun, Jacoby Ellsbury and Matt Kemp).
- During TEX's 2011 run to the World Series and their eventual loss in seven games to STL, combined to hit .308 (20-for-65) with five doubles, a HR and 11 RBI.
- During the World Series vs. STL, hit .360 (9-for-25) with a double, two RBI, two runs scored, seven walks and a stolen base...the seven walks were the most in a single postseason series in TEX history (Josh Hamilton, eight BB during 2010 ALCS) while his nine hits were tied for the most.

### 2010: Despite limited playing time due to injury in fifth season with TEX, was named to his second career All-Star team.

- Recorded his seventh 20 SB/15 HR season, the most in Rangers franchise history.
- Made his postseason debut during the first of TEX's back-to-back World Series runs...during the ALDS vs. TB, hit .444
  (8-for-18) with three HR and six RBI, homering in Games 2, 3 and 5...drove in three RBI and collected a double and
  a triple during the ALCS vs. NYY...went 3-for-16 (.188) during TEX's defeat in five games to SF in the World Series.

### 2009: In his fourth season with TEX, set a then career high with 86 RBI, becoming just the sixth Ranger 2B all time with an 85+ RBI season.

- Finished seventh in the AL with 31 SB and 10th in runs scored (101).
- Hit for the cycle on 4/15 vs. BAL, going 6-for-6 in the contest...became the first player in ML history (since 1900) to have a six-hit cycle in a nine-inning game...also tied the ML for hits in a nine-inning game.
- Named the AL Co-Player of the Week with Zack Greinke for period ending on 4/19.

# 2008: Hit a career-high .319 at the dish in his third season with TEX...was the fourth-highest average in franchise history by a 2B and the highest since Frank Catalantto (.330) in 2001.

- Ranked in the AL Top 10 in average (.319, 4th), runs (102, T-8th) and SB (26, T-8th).
- · Tabbed as an AL All-Star for the first time in his career.

2012 TEX vs. BAL

.667

2007: Completed his second season with TEX and was one of five AL players with 20 HR and 20 SB...became the youngest Ranger in club history to log a 20 HR/20 SB season.

• Named AL Player of the Week for period ending 4/15, the first such honor of his career.

2006: Made his first career Opening Day roster and named Rangers Rookie of the Year by the Dallas-Fort Worth BBWAA.

- Led AL rookies with 27 doubles and ranked third in runs (65), XBH (42) and RBI (55), fourth in average (.286), HR (14) and total hits (121).
- Made his ML debut on Opening Day, 4/3 vs. BOS...first hit came that afternoon, a single off Curt Schilling...connected for first ML HR on 4/6 vs. DET.

2005: Spent the entire campaign with Oklahoma City (AAA) and hit .274 with a 28 doubles, 102 runs scored and a minor league career-high 23 HR...earned Pacific Coast League Mid-Season All-Star honors.

2004: Split the season between Clinton (A) and Frisco (AA)...combined to hit .345 with 51 doubles, 20 HR, 98 RBI and 103 runs scored en route to earning Midwest League Post-Season honors.

2003: Made his professional debut with Spokane (A), hitting .277 with 10 doubles, six triples, one HR and 32 runs scored in 51 games played.

#### **PERSONAL**

lan Michael Kinsler...was a teammate of Brian Anderson, Chris & Shelly Duncan, and Scott Hairston at Canyon Del Oro H.S. (AZ)...team won state titles in 1997 and 2000...First-Team All-State and First-Team All-League during his senior campaign...also named to Arizona's All-State team in soccer as a senior...attended Central Arizona College in 2001, Arizona State University in 2002 and University of Missouri in 2003...was a business communications major in college...leads up a charity called Kinsler's Kids in partnership with the Birthday Party Project, which brings joy to homeless children through the magic of birthdays, celebrated at his home ballpark...met with select graduates for the Gang Resistance Education and Training (G.R.E.A.T) in Detroit...served as the Tigers Strikeout Bullying representative in 2014 and 2015...his father, Howard, played basketball at the University of Arizona as a freshman and once worked as a prison warden.

				IAI	N KIN	ISLE	ER'S	CA	REE	R BA	TTIN	IG R	ECO	RD						
YR	CLUB	AVG	G	AB	R	Н	2B	3B	HR	RBI	SH	SF	HP	ВВ	SO	SB	cs	OBP	SLG	Е
2003	Spokane (A)	.277	51	188	32	52	10	6	1	15	0	4	4	20	34	11	3	.352	.410	7
2004	Frisco (AA)	.300	71	277	51	83	21	1	9	46	1	1	15	32	47	7	4	.400	.480	20
	Clinton (A)	.402	60	224	52	90	30	1	11	52	1	2	3	25	36	16	5	.465	.692	14
2005	Oklahoma (AAA	.274	131	530	102	145	28	2	23	94	2	3	9	53	89	19	5	.348	.464	21
2006	TEXAS	.286	120	423	65	121	27	1	14	55	1	7	3	40	64	11	4	.347	.454	18
	Oklahoma (AAA	.256	10	39	7	10	3	0	2	6	0	0	0	2	5	1	1	.293	.487	2
2007	TEXAS	.263	130	483	96	127	22	2	20	61	8	4	9	62	83	23	2	.355	.441	17
														0	.357	.385	0			
2008 TEXAS .319 121 518 102 165 41 4 18 71 7 7 6 45 67 26 2 .375															.517	18				
2009	TEXAS	.253	144	566	101	143	32	4	31	86	3	6	6	59	77	31	5	.327	.488	11
	Frisco (AA)	.000	2	7	1	0	0	0	0	0	0	0	1	1	1	0	0	.222	.000	0
2010	TEXAS	.286	103	391	73	112	20	1	9	45	2	4	7	56	57	15	5	.382	.412	7
	Frisco (AA)	.263	6	19	3	5	0	1	0	6	0	1	1	2	3	2	0	.348	.368	1
2011	TEXAS	.255	155	620	121	158	34	4	32	77	4	2	8	89	71	30	4	.355	.477	11
2012	TEXAS	.256	157	655	105	168	42	5	19	72	1	5	10	60	90	21	9	.326	.423	18
2013	TEXAS	.277	136	545	85	151	31	2	13	72	3	7	8	51	59	15	11	.344	.413	13
	Frisco (AA)	.000	2	8	0	0	0	0	0	0	0	0	0	1	3	0	0	.111	.000	0
2014	DETROIT	.275	161	684	100	188	40	4	17	92	3	5	5	29	79	15	4	.307	.420	9
2015	DETROIT	.296	154	624	94	185	35	7	11	73	0	5	3	43	80	10	6	.342	.428	13
2016	DETROIT	.288	153	618	117	178	29	4	28	83	0	3	13	45	115	14	6	.348	.484	9
2017	DETROIT	.236	139	551	90	130	25	3	22	52	0	0	7	55	86	14	5	.313	.412	10
2018	LOS ANGELES (AL	.).239	91	355	49	85	20	0	13	32	0	2	4	30	40	9	4	.304	.406	7
	BOSTON	.242	37	132	17	32	6	0	1	16	0	1_	0	10	24	7	3	.294	.311	2
	r League Totals:	.271	1801		1215		404	41	248	887	32	58	89	674	992	241	70	.339	.443	
	r League Totals:		336	1305	249	390	92	11	46	222	4	12	33	136	219	58	18	.376	.492	65
*Led le	ague +Tied for leag	ue lead	@Reh	ab assig	nment															

							AL	L-Si	ΓAR										
YR CLUB	AVG	G	AB	R	Н	2B	3B	HR	RBI	SH	SF	HP	ВВ	SO	SB	CS	OBP	SLG	Е
2008 TEXAS	.200	1	5	0	1	0	0	0	0	0	0	0	0	1	1	1	.200	.200	0
2010 <b>TEXAS</b>	.000	1	1	0	0	0	0	0	0	0	0	0	1	0	0	0	.500	.000	0
2012 <b>TEXAS</b>	.000	1	2	0	0	0	0	0	0	0	0	0	0	1	0	0	.000	.000	0
2014 DETROIT	.000	1	1	0	0	0	0	0	0	0	0	0	0	1_	0	0	.000	.000	0
All Star Totals	.111	4	9	0	1	0	0	0	0	0	0	0	1	3	1	1	.200	.111	0
							WIL	D C	ARD										
YR CLUB	AVG	G	AB	R	Н	2B	3B	HR	RBI	SH	SF	HP	BB	SO	SB	CS	OBP	SLG	Е

1 0 0 0

.667 0

2 0 0 0 0 0 0 0

							DI۱	/ISI	ON S	SERII	ES									
/R	CLUB	AVG	G	AB	R	Н	2B	3B	HR	RBI	SH	SF	HP	ВВ	SO	SB	CS	OBP	SLG	Е
	TEX vs. TB	.444	5	18	5	8	0	0	3	6	0	0	0	2	2	0	0	.500	.944	2
	TEX vs. TB	.250	4	16	2	4	2	0	1	3	0	0	0	3	3	1	0	.368	.563	(
	DET vs. BAL	.083	3	12	0	1	0	0	0	0	0	0	0	1	3	0	0	.154	.083	(
	BOS vs. NYY	.308	4	13	3	4	2	0	0	2	0	0	0	1	7	1_	0	.357	.462	_(
ALDS	Totals	.288	16	59	10	17	4	0	4	11	0	0	0	7	15	2	0	.364	.559	2
						CH	ΙAΜ	PIOI	NSH	IP SI	ERIE	S								
/R	CLUB	AVG	G	AB	R	Н	2B	3B	HR	RBI	SH	SF	HP	ВВ	SO	SB	CS	OBP	SLG	E
2010	TEX vs. NYY	.250	6	20	1	5	1	1	0	3	1	1	0	3	3	2	1	.333	.400	(
2011	TEX vs. DET	.292	6	24	6	7	2	0	0	6	0	0	1	4	2	1	1	.414	.375	(
	BOS vs. HOU	.182	4	11	1	2	1	0	0	0	0	0	0	0	4	0	0	.182	.273	(
ALCS	Totals:	.255	16	55	8	14	4	1	0	9	1	1	1	7	9	3	2	.344	.364	(
							W	ORL	D S	ERIE	S									
/R	CLUB	AVG	G	AB	R	Н	2B	3B	HR	RBI	SH	SF	HP	ВВ	SO	SB	CS	OBP	SLG	E
2010	TEX vs. SF	.188	5	16	1	3	1	0	0	0	0	0	0	3	2	1	0	.316	.250	(
2011	TEX vs. STL	.360	7	25	2	9	1	0	0	2	0	0	0	7	4	1	3	.500	.400	2
	BOS vs. LAD	.100	3	10	0	1_	0	0	0	1_	0	0	0	0	3	0	0	.100	.100	_
NS To	otals:	.255	15	51	3	13	2	0	0	3	0	0	0	10	9	2	3	.377	.294	3
						C#	ARE	ER F	POS	TSE	ASOI	N								
CLUBS	3	AVG	G	AB	R	Н	2B	3B	HR	RBI	SH	SF	HP	BB	SO	SB	CS	OBP	SLG	E
EX, I	DET, BOS	.274	48	168	22	46	10	1	4	23	1	1	1	25	33	7	5	.369	.417	ļ
						CA	REE	R T	RAN	SAC	TION	IS								
2000	Selected by	the Arizo	ona Di	amond	backs	in the	e 29tl	n roui	nd of	the Fir	st-Yea	ar Pla	yer D	raft (d	id not	sign).				
2001	Selected by	the Arizo	ona Di	amond	backs	in the	e 26tl	n rour	nd of	the Fir	st-Yea	ar Pla	yer D	raft (d	id not	sign).				
2003	Signed by th	e Texas	Range	ers in th	ne 17t	h rou	nd of	the F	First-Y	ear Pl	ayer [	Oraft,	June	24.		•				
013	Acquired by	the Detr	roit Tig	ers fror	n the	Texas	Ran	igers	for IN	IF Prin	ice Fie	elder	and ca	ash co	nsider	ations	, Nove	mber 2	.0	
017	Acquired by	the Los	Angel	es Ang	els of	Anah	eim 1	from t	the D	etroit <sup>-</sup>	Tigers	in ex	chang	e for	RHP V	Vilkel I	Hernai	ndez ar	nd OF 1	Γrα
	Montgomery	, Decem	nber 13	3.							-									
	Acquired by																			

Williams Jerez, July 30.

Signed by the San Diego Padres as a Major League free agent, December 20.



# **DINELSON LAMET**

**RIGHT-HANDED PITCHER** 

BATS/THROWS: R/R HEIGHT/WEIGHT: 6-3/227

OPENING DAY AGE: 26 SERVICE TIME: 1.130

BORN: July 18, 1992 in Santiago, Dominican Republic

RESIDENCE: Santiago, Dominican Republic

ACQUIRED: Signed as an international free agent: June 10, 2014

### **CAREER**

2018: Dinelson Lamet (pronounced dee-NEL-son luh-MET) missed the entire season after undergoing season-ending Tommy John surgery in April.

# 2017: Split the season between El Paso (AAA) and SD, making his MLB debut on 5/25 at NYM.

- Averaged 10.94 SO/9 IP, the fourth-best mark by a rookie all-time (minimum 20 starts)...Kerry Wood posted a 12.58 mark in 1998, followed by Dwight Gooden (11.39 in 1984) and Hideo Nomo (11.10 in 1995).
- Became just the 18th rookie in SD history to make at least 20 starts in a season...besides Luis Perdomo's 20 starts in 2016, the most recent SD rookie to make 20-or-more starts was Justin Germano in 2007 when he took the ball 23 times.

### **OUICK HITS**

@LametRHP

- In 2017, averaged 10.94 strikeouts per nine innings, the fourth-best mark by a rookie-all time (minimum 20 starts).
- Struck out a career-high 12 batters on 6/17 at MIL, the second-highest single-game total by a Padres rookie in franchise history.
- First ML Win: May 25, 2017 at NYM (ML debut)
- Allowed three earned runs or less in 15 of his 21 starts, posted 139 SO to 54 BB and limited opposing hitters to a .210 average.
- Among pitchers with at least 20 games started this season, Lamet's 10.94 SO/9 IP ratio ranked eighth in the majors
  and fourth in the NL, behind only ARI's Robbie Ray (12.11), WSH's Max Scherzer (12.02) and LAD's Rich Hill
  (11.01)...his .210 opponent batting average ranked ninth in the majors and fifth in the NL.
- Made his ML debut on 5/25 at NYM at Citi Field, tossing 5.0 IP of one-run ball, allowing just three hits and striking
  out eight in the Padres' 4-3 victory...became only the second player in club history to earn the win and strike out at
  least eight in their ML debut...Bob Shirley earned the win and struck out 11 in his 8.2 IP on 4/10/77 at CIN (ELIAS).
- In his next start, he improved to 2-0 in his Petco Park debut on 5/30 vs. CHC, tossing 5.0 IP of two-run ball, allowing five hits and one walk while striking out eight in the Padres' 6-2 victory...per ELIAS, with his eight strikeouts, he became the first rookie since 2014 to fan eight batters in each of his first two MLB starts since NYY's Masahiro Tanaka in 2014...he was the 13th rookie to accomplish the feat in the modern era (1900-present).
- Struck out a career-high 12 on 6/17 at MIL, the second-highest single-game total by a Padres rookie in franchise history, behind only Oliver Perez's 13 on 7/7/02 at COL..the 12 strikeouts matched the highest single-game total by any rookie in 2017 (also: CIN's Amir Garrett on 4/19/17 vs. BAL).
- Earned the win in three consecutive starts from 7/23-8/6, posting a 1.96 ERA, 18 SO against six BB and a .172 opponent batting average...joined Jhoulys Chacin and Luis Perdomo as the only Padre hurlers to earn a win in three consecutive outings in 2017.
- Allowed three earned runs or less in 10 consecutive starts from 7/23-9/13, just the fifth Padres starter to allow three
  earned or less in at least 10 straight since 2015...over the stretch, he went 4-3 with a 2.44 ERA (16 ER, 59.0 IP)
  with 66 SO to 28 BB with a .185 opponent average.
- Limited right-handed hitters to a .155 (32-for-206) average while lefties hit .263 (56-for-213).
- Allowed 11 home runs in his first nine starts from 5/25 to 7/18 and seven over his final 12 starts from 7/23 to 9/26.

2016: Split the season between El Paso (AAA), San Antonio (AA) and Lake Elsinore (A), pitching to a combined 12-10 record with a 3.00 ERA (50 ER, 150.0 IP), 158 SO against 61 BB while limiting opposing hitters to a .229 average in 28 games (all starts).

- Began the season with LE and earned California League Mid-Season All-Star honors...posted a 7-1 record with a 2.35 ERA (17 ER, 65.0 IP) in 12 starts for the Storm.
- · Assigned to SA on 6/6 and made 14 starts, going 5-7 with a 3.39 ERA (28 ER, 74.1 IP) with 91 SO against 31 BB.
- Earned Texas League pitcher of the Week honors for 8/8-14...went 2-0 with a 0.00 ERA, striking out 16 batters while
  walking just one over 12.0 IP in a pair of 4-0 victories for the Missions.
- Assigned to ELP on 8/24 and made two starts, going 0-2 with a 4.22 ERA (5 ER, 10.2 IP).
- Tossed 5.2 IP of relief in the postseason during the Chihuahua's Pacific Coast League title run, including 1.2 scoreless
   IP in the Triple-A Championship against Scranton/Wilkes-Barre of the New York Yankees.
- · Named an MiLB.com Organization All-Star for SD.

2015: Appeared in 26 games (24 starts) for Fort Wayne (A), going 5-8 with a 2.99 ERA (35 ER, 105.1 IP) with 120 SO to 44 BB while limiting opposing hitters to a .214 (82-for-384) average.

2014: Made his professional debut with the DSL Padres (R), making two relief appearances of 2.0 innings, allowing one unearned run and striking out eight while walking none.

### **PERSONAL**

Dinelson (Hernandez) Lamet...his all-time favorite baseball player is Pedro Martinez...his favorite TV show is *Reimon y Miguel* and his favorite movie is *Acción y Chiste*...enjoys listening to Antony Santos...originally signed by Padres scouts Randy Smith, Felix Feliz, Emenegildo Diaz and Jose Salado.

			DIN	ELSC	ON L	AME	T'S	CAR	EER PI	тсні	NG F	RECO	RD						
YR	CLUB	W-L	ERA	G	GS	CG	SHO	sv	IP	Н	R	ER	HR	ΗВ	BB	SO	WP	BK	AVG
2014	DSL Padres (R)	0-0	0.00	2	0	0	0	0	4.0	2	1	0	0	0	0	8	0	0	.143
2015	Fort Wayne (A)	5-8	2.99	26	24	0	0	0	105.1	82	42	35	9	9	44	120	9	6	.214
2016	El Paso (AAA)	0-2	4.22	2	2	0	0	0	10.2	13	7	5	2	0	4	13	0	0	.302
	San Antonio (AA)	5-7	3.39	14	14	0	0	0	74.1	57	32	28	2	2	31	91	8	1	.207
	Lake Elsinore (A)	7-1	2.35	12	12	0	0	0	65.0	56	17	17	4	4	26	54	9	1	.241
2017	El Paso (AAA)	3-2	3.23	8	8	0	0	0	39	32	17	14	2	1	20	50	2	0	.222
	SAN DIEGO	7-8	4.57	21	21	0	0	0	114.1	88	63	58	18	6	54	139	9	0	.210
2018	SAN DIEGO							Did N	ot Play -	Injured	i								
Major	League Totals	7-8	4.57	21	21	0	0	0	114.1	88	63	58	18	6	54	139	9	0	.210
Minor	League Totals	20-20	2.99	64	60	0	0	0	298.1	242	116	99	19	16	125	336	28	8	.221

\*Led league +Tied for league lead @Rehab assignment

#### **CAREER TRANSACTIONS**

2014......Signed by the San Diego Padres as an international free agent, June 10.



ERIC LAUER

@ e\_lauer10

46

BATS/THROWS: R/L OPENING DAY AGE: 23 BORN: June 3, 1995 in Elyria, OH

DAY AGE: 23 SERVICE TIME: 0.160

RESIDENCE: Elyria, OH

ACQUIRED: Signed as a first-round selection (25th overall) in the 2016 First-Year

Player Draft

#### **CAREER**

2018: Lauer (pronounced: LOUW-er, rhymes with "hour") became just the second pitcher of the entire 2016 draft class to make their ML debut, making 23 starts for SD after just 35 career minor league appearances (34 starts).

- Became the 20th rookie in SD history to reach the 20-start plateau in a single season...teammate Joey Lucchesi became the 19th rookie to do so earlier in 2018, marking the first time SD has had two rookies make 20-or-more starts since 1977...it's now been done so five times (also: 1969, 1972 and 1974).
- His 100 SO, along with Lucchesi's 145 SO, accounted for the first pair of SD rookies to surpass the 100-SO mark in the same season since Bob Shirley and Bob Owchinko in 1977.
- His 10 pickoffs led MLB, three more than the next closest hurler (SEA Marco Gonzales' seven)...Lauer (10) and Lucchesi (three) combined for 13 pickoffs, the most by a Padre rookie duo in tranship history. SD's 20 pickoffs and proposed that first in the mointenance.

### **QUICK HITS**

HEIGHT/WEIGHT: 6-3/228

- Led the majors with 10 pickoffs in 2018 and recorded a pickoff in a franchise-best five consecutive games.
- 2017 California League Mid-Season All-Star for Lake Elsinore (A)
- MiLB.com Organization All-Star for SD (2016)
- ML Debut: April 24, 2018 at COL
- First ML Win: May 6, 2018 vs. LAD
- franchise history...SD's 20 pickoffs ranked tied for first in the majors with CHC.
- Recorded pickoffs in five straight starts from 5/22-6/13, the longest pickoff streak in SD history and tied for the second-longest in ML history with four others.
- Made three starts with ELP to begin the season, going 2-1 with a 3.00 ERA (6 ER, 18.0 IP) and a .172 opponent
  average before having his contract selected by SD on 4/24.
- Became just the seventh opponent and 27th pitcher overall to make their big league debut as a starter at Coors
  Field on 4/24...only one other Padre did so (Anthony Bass on 6/13/11)...allowed a career-high seven runs (six
  earned) in 3.0 IP in SD's 8-0 defeat.
- Recorded his first ML victory in his third career start on 5/6 vs. LAD in Monterrey, Mexico, working 6.0 innings
  without allowing a run on seven hits...he became the first Padre pitcher to get his first career ML win in a game
  played outside the US and Canada.
- After posting a 7.67 ERA from April-May through his first seven starts, he tallied a 2.76 mark in June (his next six starts) for a -4.91 ERA differential...his -4.91 ERA differential ranked first among all ML pitchers that tossed at least 25.0 IP from March-May and also at least 25.0 IP in June.
- Allowed three earned runs or fewer in eight consecutive starts from 6/2-7/10...his 2.33 ERA from 6/2-7/10 was the 10th-lowest mark among all ML starters, the sixth-lowest in the NL and second-lowest among all rookies.
- On 7/10 vs. LAD, was one out shy of becoming the first Padre rookie to throw a complete game shutout since Clay
  Hensley in 2006...he tossed 8.2 IP of four-hit ball, allowing one run behind a career-high 115 pitches and matching
  a career high with eight SO.
- Placed on the 10-day DL on 7/31 with a left forearm strain and missed the team's next 26 games before being reinstated on 8/30.
- Over his final five starts from 8/30-9/28, went 1-0 with a 1.07 ERA (3 ER, 25.1 IP) and a .174 opponent average.
- In his 10 starts vs NL West opponents, posted a 4-1 record with a 2.62 ERA (16 ER, 55.0 IP).
- In his three starts vs. LAD, he went 3-0 with a 0.92 ERA (2 ER, 19.2 IP)...with his three straight wins vs. LAD, he
  became the first Padre rookie to win three straight starts against any single divisional opponent since Jimmy Jones
  vs. ATL in 1987 (ATL was in NL West at the time).
- Did not factor into the decision in either of his two interleague starts (6/19 vs. OAK and 9/15 vs. TEX), despite posting a combined 1.64 ERA (2 ER, 11.0 IP).
- Opponents hit .225 (25-for-111) against him with RISP and .189 (10-for-53) with RISP/2 out.
- Tossed at least 5.0 IP in 16 of his 23 starts, owning a 6-2 record, a 2.21 ERA (22 ER, 89.2 IP), .254 opponent
  average and 1.30 WHIP...when he tossed less than 5.0 IP, he went 0-5 with a 12.90 ERA (32 ER, 22.1 IP), a .394
  opponent average and a 2.51 WHIP.
- When he received three-or-more runs of support (eight starts), he owned a 4-0 record with a 2.93 ERA (14 ER, 43.0 IP)...when he received two runs of support or fewer (15 starts), he went 2-7 with a 5.22 ERA (40 ER, 69.0 IP).
- Relied on five pitches this season: four-seamer (59.3%), cutter (18.8%), curve (11.4%), slider (6.8%) and changeup (3.6%).

2017: Split the season between Lake Elsinore (A) and San Antonio (AA), posting a combined 6-8 record and a 3.30 ERA (45 ER, 122.2 IP).

- Named a California League Mid-Season All-Star for Lake Elsinore...prior to the All-Star game, he owned a 2.15 ERA (15 ER, 62.2 IP).
- Struck out a career-high 10 hitters on 6/20 vs. Rancho Cucamonga but was tagged with the loss in the Storm's 5-3 defeat.
- Promoted to San Antonio on 6/28 and made 10 appearances (nine starts), posting a 4-3 record with a 3.93 ERA (24 ER, 55.0 IP) with 48 SO against 17 BB.
- In his Double-A debut on 7/2, tossed a career-high 7.2-shutout innings and earned the win at Northwest Arkansas, striking out nine and walking none in the Missions' 1-0 victory.
- In his final five appearances (four starts) in August from 8/1-31, went 2-1 with a 1.00 ERA (3 ER, 27.0 IP) with 26 SO to nine BB and limited the opposition to a .181 average.
- Made his first career postseason performance with San Antonio on 9/9 at Midland in Game 4 of the Texas League semifinals...allowed seven hits and one run in 4.2 IP in the Missions' 6-3 defeat.

### 2016: Made two starts with the AZL Padres (R), seven with Tri-City (A) and one with Fort Wayne (A), owning a cumulative 2.03 ERA (7 ER, 31.0 IP) with 37 SO against nine BB.

- · Named an Organization All-Star for San Diego by MiLB.
- In seven starts with Tri-City, had a 1.44 ERA (4 ER, 25.0 IP) with 28 strikeouts against seven BB.

#### **PERSONAL**

Eric Lance Lauer...son of Rick and Carole Lauer...has an older sister, Carli...was a three-year letter award winner at Kent State...as a junior in 2016, was named Collegiate Baseball National Player of the Year, College Baseball Hall of Fame Pitcher of the Year and a 2016 Golden Spikes Award Semifinalist...his 0.69 ERA while going 10-2 in 2016 was the nation's lowest ERA in more than 30 years...was the 505th overall pick by the Toronto in the 2013 First-Year Player Draft but did not sign...lettered four years at Midview High School, winning the conference championships in 2012 and 2013...as a high school senior, was team captain, All-County, All-Conference, First Team All-State, team MVP, Pitcher of the Year and Lorain County D1 Player of the Year...has a pet dog, Taz, and two cats, Snickers and Sampson... enjoys golfing and playing the guitar...his favorite TV show is Family Guy and favorite actors are Will Ferrell and Mark Wahlberg...roots for the Cleveland Cavaliers, the Cleveland Browns and New England Patriots...originally signed by Padres scout Matt Maloney.

				ERIC	LAU	ER'	S CAI	REEF	R PITCH	HING	REC	ORD							
YR	CLUB	W-L	ERA	G	GS	CG	SHO	sv	IP	Н	R	ER	HR	НВ	BB	SO	WP	BK	AVG
2016	AZL Padres (R)	0-1	6.75	2	2	0	0	0	4.0	7	5	3	1	0	1	7	0	0	.368
	Tri-City (A)	1-0	1.44	7	7	0	0	0	25.0	17	4	4	0	0	7	28	2	0	.191
	Fort Wayne (A) 0-0 0.00 1 1 0 0 0 2.0 0 0 0 0 1 2 0 0.000																		
2017	Lake Elsinore (A)	2-5	2.79	12	12	0	0	0	67.2	65	25	21	4	3	19	84	3	0	.250
	San Antonio (AA)	4-3	3.93	10	9	0	0	0	55.0	52	25	24	6	0	17	48	0	0	.251
2018	SAN DIEGO	6-7	4.34	23	23	0	0	0	112.0	127	61	54	15	6	46	100	2	1	.285
	El Paso (AAA)	2-1	2.53	4	4	0	0	0	21.1	13	6	6	1	1	9	22	0	0	.173
	Lake Elsinore (A)@	0-0	0.00	1	1	0	0	0	3.0	3	0	0	0	0	1	4	0	0	.300
Minor	League Totals	9-10	2.93	37	36	0	0	0	178.0	157	65	58	12	4	55	195	5	0	.236
	League Totals	6-7	4.34	23	23	0	0	0	112.0	127	61	54	15	6	46	100	2	1	.285
*Led le	ague +Tied for league	lead @	@Rehab a	assignm	ent														

#### **CAREER TRANSACTIONS**

2016...... Signed by the San Diego Padres as a first-round selection (25th overall) in the First-Year Player Draft, June 20.



# **AARON LOUP**

**LEFT-HANDED PITCHER** 

HEIGHT/WEIGHT: 6-0/228 SERVICE TIME: 6.040

BORN: December 19, 1987 in Raceland, LA

RESIDENCE: Hahnville, LA

BATS/THROWS: L/L

**OPENING DAY AGE: 31** 

ACQUIRED: Signed as a Major League free agent: February 17, 2019 CONTRACT STATUS: Signed through 2019 with a club option for 2020

#### CAREER

2018: Made 59 relief appearances between TOR and PHI, pitching to a combined 4.54 ERA (20 ER, 39.2 IP), a 3.61 FIP (FanGraphs) and 9.98 S0/9.0 IP ratio (44 strikeouts)...acquired by PHI from TOR on 7/31 in exchange for RHP Jake Waguespack.

- Limited left-handers to a .268 AVG and .341 SLG with no home runs allowed.
- Posted scoreless outings in 20 of his first 25 appearances from 3/29 through 5/29, recording a 2.82 ERA (7 ER, 22.1 IP).
- Allowed just three hits and one unearned run over 11.0-scoreless IP and 12 appearances from 5/5 to 5/29.
- Went on to allow a 9.53 ERA (6 ER, 5.2 IP) in 12 June appearances and a 5.87 ERA (5 ER, 7.2 IP) in 13 July appearances.
- After being acquired by PHI on 7/31, tossed eight scoreless outings in his nine relief appearances with a 4.50 ERA (2 ER, 4.0 IP).
- Tossed 1.0 IP-or-more in 22 of his 59 combined appearances and 2.0 IP on two occasions.

### **OUICK HIT**

- Allowed only 26.6% of inherited runners to score with TOR from 2012-18 (237 IR, 63 scored), which was the 10th-lowest mark among all AL relievers over that stretch.
- Appeared in 369 games for TOR, which entered 2019 ranked first all-time among Blue Jay left-handed relievers (fourth overall).
- ML Debut: July 14, 2012 vs. CLE
- First ML Win: April 10, 2013 at DET
- First ML Save: April 12, 2013 at KC

2017: In his first full season in the majors since 2014, struck out a career-high 64 batters and made 70 relief appearances, one shy of his career-high 71 from the 2014 campaign.

- Struck out a career-high five in his second outing of the season on 4/7 at TB.
- On 5/5 at TB, earned his first win since 6/13/15 at BOS (64 appearances apart).
- Appeared in his 300th career game on 8/14 vs. TB, the eighth different TOR pitcher of all-time to make at least 300
  relief appearances.
- On 9/23 vs. NYY, had a streak of 14 straight batters without allowing a hit snapped.
- Posted a 1.08 ERA (16.2 IP, 2 ER, 8 BB, 22 K) with just two XBH over his final 22 appearances.

# 2016: Split the season between TOR, Buffalo (AAA) and Duendin (A)...began the season on the 15-day DL with left elbow soreness (4/3-5/27).

- · Made his season debut on 5/28 vs. BOS after being reinstated from the DL...struck out both batters he faced.
- Designated for assignment on 8/27 and was sent back to BUF the following day...re-joined the Blue Jays on 9/6
  after the Bisons' season ended.
- Named to three postseason rosters (ALWC, ALDS, ALCS) but did not appear in a game.

### 2015: Made 60 relief appearances for TOR and five for Buffalo (AAA).

- Began the season with TOR and made 48 relief appearances before being optioned to BUF on 8/17...recalled to the big league club on 9/1 and made 12 scoreless appearances.
- Made his postseason debut on 10/9 vs. TEX (0.2 IP, 0 R, 0 H)...stranded six of his seven inherited runners during the postseason.
- Did not appear in the ALCS due to leaving the team to attend to personal matters.

# 2014: Spent the entire season with TOR, going 4-4 with a 3.15 ERA (24 ER, 68.2 IP)...recorded a ML career-high four saves in nine opportunities.

• Inherited 66 runners, the most among all ML relievers in 2014...stranded 51 (77.3%).

# 2013: Spent his first full season in the big leagues, going 4-6 with a ML-career best 2.47 ERA and a career-high 69.1 IP.

- Made 44 consecutive appearances from 7/14/12 to 4/26/13 before surrendering the first HR of his career on 4/30/13, setting a club record for longest stretch to begin a career.
- Among all AL pitchers, was T-2nd with five pickoffs...teammate Mark Buehrle was first with six...was the only pitcher
  in the top 10 to not have at least one start.
- · Raked sixth among AL relievers with 1.69 BB/9.0IP

2012: Split the season between New Hampshire (AA) and TOR...made his ML debut on 7/14 vs. CLE, tossing 2.0 perfect IP.

2011: Spent the entire season with Dunedin (A), going 4-3 with a 4.66 ERA across 48 appearances...his five saves were a minor league career high.

2010: Made the only five starts of his professional career as part of his 35 appearances in 2010, going 3-2 with a 4.54 ERA.

2009: Made his professional debut with the Gulf Coast League Blue Jays, going 2-1 with a 3.86 ERA and 19 SO against three BB.

#### **PERSONAL**

Aaron Christopher Loup...son of Chris and Ineta...has one brother, Logan...he and his wife, Leighann, have two children, Sophie (born 8/23/13) and Wyatt (10/20/15)...if he was not a professional baseball player his career choice would be a pro bass angler...enjoys watching Major League Fishing...enjoys Eric Church music and his favorite song is Rodeo by Garth Brooks...roots for the New Orleans Saints...attended Hahnville High School in Louisiana...named a two-time First-Team All-District 6-5A and all-metro...helped lead Hahnville to four state playoff appearances behind a combined 32-7 record and 121 strikeouts...attended Tulane University and majored in digital design.

			F	ARO	N LO	UP'	S CA	REE	R PITC	HING	RE	CORE	)						
YR	CLUB	W-L	ERA	G	GS	CG	SHO	SV	IP	Н	R	ER	HR	НВ	BB	SO	WP	BK	AVG
2009	GCL Blue Jays (R	) 2-1	3.86	13	0	0	0	3	16.1	17	9	7	0	3	3	19	1	0	.274
2010	Lansing (A)	3-2	4.54	35	5	0	0	2	73.1	79	37	37	4	5	22	73	3	0	.283
2011	Dunedin (A)	4-3	4.66	48	0	0	0	5	65.2	67	38	34	6	6	27	56	6	1	.269
2012	TORONTO	0-2	2.64	33	0	0	0	0	30.2	26	10	9	0	0	2	21	1	1	.232
	New Hampshire (AA	A) 0-3	2.78	37	0	0	0	3	45.1	46	19	14	4	5	14	43	3	1	.263
2013	TORONTO	4-6	2.47	64	0	0	0	2	69.1	66	23	19	5	7	13	53	2	0	.258
2014	TORONTO	4-4	3.15	71	0	0	0	4	68.2	50	25	24	4	6	30	56	5	0	.207
2015	TORONTO	2-5	4.46	60	0	0	0	0	42.1	47	24	21	6	6	7	46	0	0	.275
	Buffalo (AAA)	0-0	4.50	5	0	0	0	0	6.0	9	3	3	0	1	4	5	0	1	.360
2016	TORONTO	0-0	5.02	21	0	0	0	0	14.1	15	8	8	2	3	4	15	3	0	.288
	Buffalo (AAA)	3-0	1.83	20	0	0	0	1	19.2	21	4	4	0	0	3	26	0	0	.333
	Dunedin (A)	0-1	18.00	3	0	0	0	0	2.0	3	4	4	0	0	4	2	0	0	.333
2017	TORONTO	2-3	3.75	70	0	0	0	0	57.2	59	27	24	4	6	29	64	3	0	.262
2018	TORONTO	0-0	4.54	50	0	0	0	0	35.2	44	21	18	4	3	13	42	0	0	.299
	PHILADELPHIA	0-0	4.50	9	0	0	0	0	4.0	4	2	2	0	1	1	2	0	0	.267
Major	r League Totals	12-20	3.49	378	0	0	0	6	322.2	311	140	125	25	32	99	299	14	1	.255
Minor	r League Totals	12-10	4.06	161	5	0	0	14	228.1	242	114	103	14	20	77	224	13	3	.276

*Led league	+Tied for league lead	@Rehab assignment
-------------	-----------------------	-------------------

					Ш	IVIS	SIUN	SERI	ES RE	CORE								
YR	CLUB	W-L	ERA	G	GS	CG	SHO	SV	IP	Н	R	ER	HR	ΗВ	BB	SO	WP	BK
2015	TOR vs. TEX	0-0	0.00	2	0	0	0	0	1.0	0	0	0	0	0	0	0	0	0
	CHAMPIONSHIP SERIES RECORD																	
YR	CLUB	W-L	ERA	G	GS	CG	SHO	SV	IP	Н	R	ER	HR	ΗВ	BB	SO	WP	BK
2015	TOR vs. KC	0-0	9.00	2	0	0	0	0	1.0	1	1	1	0	0	2	0	0	0

### **CAREER TRANSACTIONS**

2009......Signed by the Toronto Blue Jays as a ninth-round selection in the First-Year Player Draft, July 1.

2018......Acquired by the Philadelphia Phillies in exchange for RHP Jacob Waguespack, July 31.

2019...... Signed by the San Diego Padres as a Major League free agent, February 17.

\$

**JOEY LUCCHESI** 

**LEFT-HANDED PITCHER** 

BATS/THROWS: L/L

**OPENING DAY AGE:** 25

BORN: June 6, 1993 in Newark, CA

RESIDENCE: Newark, CA

ACQUIRED: Signed as a fourth-round selection in the 2016 First-Year Player Draft

SERVICE TIME: 1.000

HEIGHT/WEIGHT: 6-4/233

#### **CAREER**

2018: Lucchesi (pronouced: loo-KAY-see) was selected to the ML roster on 3/30 and started SD's second game of the season that same day vs. MIL, becoming the first pitcher of the 2016 draft class to make their ML debut.

- Led the SD staff in SO (145) and ranked second in starts (26) and IP (130.0)
- Among all ML rookies, ranked third in SO, tied for fourth in starts, tied for fifth in wins (eight) and sixth in IP.
- Became the 19th rookie in Padres history to reach the 20-start plateau in a single season...teammate Eric Lauer became the 20th rookie to do so later in 2018, marking the first time SD has had two rookies make 20-or-more starts since 1977...it has now been done five times (also: 1969, 1972 and 1974).
- His 145 SO, along with Lauer's 100 SO, accounted for the first pair of SD rookies to surpass the 100-SO mark in the same season since Bob Shirley and Bob Owchinko in 1977.
- The 13 pickoffs between Lucchesi (three) and Lauer (10) were the most by a Padre rookie duo in franchise history.
- Among all ML pitchers who tossed at least 130.0 IP and made 25 starts-or-more, he allowed the fourth-fewest baserunners (172), I
- starts-or-more, he allowed the fourth-fewest baserunners (172), behind only Chris Sale (150), Jordan Zimmerman (168) and Clayton Kershaw (170).
- Earned his first ML victory in his third career start on 4/10 at COL, allowing two unearned runs on four hits and
  one walk with eight SO...became just the seventh pitcher in SD history to not allow a single earned run in at least
  6.0 IP at Coors Field (last: Christian Friedrich, 6/12/16)...it has been done so eight total times, with Oliver Perez
  accomplishing the feat twice (7/7/02 and 9/7/02).
- Logged a 1.66 ERA and a 2-0 record through his first four starts from 3/30-4/15...the last SD pitcher to have a sub-2.00 ERA over his first four ML starts was Odrisamer Despaigne in 2014 (1.35).
- Went on to allow three earned runs or fewer in eight of his first nine career outings from 3/30-5/14, posting a 3-2 record with a 3.23 ERA (17 ER, 47.1 IP) and 9.13 SO/9 IP.
- Placed on the 10-day DL on 5/15 with a right hip strain and missed the club's next 32 games before being reinstated on 6/20...made one rehab start for Lake Elsinore (A) on 6/14 vs. Rancho Cucamonga.
- Went 1-3 with a 3.60 ERA (8 ER, 20.0 IP) over his final five starts of the first half from 6/20-7/11, limiting hitters to a .187 average and 9.45 SO/9 IP.
- Optioned to El Paso (AAA) on 7/12 to make a start over the All-Star break (7/18 at Albuquerque) before being recalled by SD on 7/23.
- Went 4-4 with a 4.88 ERA (34 ER, 62.2 IP) over his 12 second half starts, posting 76 SO against 18 BB with a .280 opponent average.
- When tossing at least 5.0 IP, he went 8-4 with a 2.86 ERA (33 ER, 103.2 IP) with the Padres 11-8 in those 19 outings...
   when tossing 6.0 IP-or-more he went 4-0 with a 1.47 ERA (6 ER, 36.2 IP) with the Padres 5-1 in those six outings...
   when he tossed less than 5.0 IP, he went 0-5 with a 8.89 ERA (26 ER, 26.1 IP) with SD 0-7 in those seven outings.
- His 81 runs of support were tied with Clayton Richard for the most on the club...received three runs of support or more on 14 occasions, posting an 8-0 record with a 2.61 ERA (22 ER, 76.0 IP) in those starts.
- Went 5-4 with a 3.89 ERA (32 ER, 74.0 IP) across 15 starts at Petco Park, 3-4 with a 4.24 ERA (24 ER, 51.0 IP) in 10 road starts and 0-1 with a 5.40 ERA (3 ER, 5.0 IP) in his one start at Monterrey Stadium.
- His 4.90 ERA (41 ER, 75.1 IP) against the NL West was his highest ERA against a single division.
- Opponents hit .230 (20-for-87) against him with RISP, .195 (8-for-41) with RISP/2 out and 0-for-5 against him with the bases loaded.

2017: Named Padres Minor League Pitcher of the Year, pitching to a combined 11-7 record with a 2.20 ERA (34 ER, 139.0 IP), 148 SO against 33 BB and a .200 opponent batting average in 24 appearances (23 starts) between Lake Elsinore (A) and San Antonio (AA).

- Began the season with LE and earned California League Mid-Season All-Star honors, going 6-4 with a 2.52 ERA (22 ER, 78.2 IP) and 95 SO against 19 BB while limiting opposing hitters to a .194 average.
- Struck out a career-high 12 hitters on 6/4 at Stockton

@ JoeyFuego44

**37** 

### OUICK HITS

- Became the first pitcher from the 2016 draft class to make their ML debut (March 30, 2018 vs. MIL).
- Padres Minor League Pitcher of the Year (2017)
- Named an Organization All-Star for San Diego by MiLB.(2017)
- California League Mid-Season All-Star for Lake Elsinore (2017)
- Baseball America Short-Season All-Star and Northwest League Post-Season All-Star for Tri-City (2016)
- First ML Win: April 10, 2018 at COL

#### 2017 continued...

- Promoted to San Antonio on 7/1 where he lowered his ERA, pitching to a 1.79 mark (12 ER, 60.1 IP) while striking out 53 and walking just 14 and limiting the opposition to a .208 clip.
- Tossed a career-high 8.0 IP twice (7/22 at Frisco and 8/23 vs. Frisco).
- Allowed three earned runs or less in 22 of his 23 starts, two or less in 17 starts, one or less in 12 and no earned runs in seven.
- Earned the win and gave the Missions a 2-1 series lead over three-time defending champion Midland on 9/8 in the Texas League semifinals...he tossed 7.0-shutout innings, allowing six hits and one walk while striking out six in the 9-0 victory.

# 2016: Spent the majority of the season with Tri-City (A), going 0-2 with a 1.35 ERA (6 ER, 40.0 IP) with 53 SO against just two BB.

- Named a Short-Season All-Star by Baseball America and earned Northwest League Post-Season All-Star honors.
- Did not allow an earned run in 10 of his 14 outings with Tri-City.

#### PERSONAL

Joseph George Lucchesi...son of Kenneth and Michelle Lucchesi...nickname is "Joey Fuego"...2011 graduate of Newark (CA) Memorial High School...played two seasons at Chabot College in Hayward, Calif., and helped guide his team to the Golden Coast Division Championship in 2013...transferred to Southeast Missouri State and became the first pitcher in Ohio Valley Conference history to win OVC Pitcher of the Year in back-to-back seasons...as a senior, named a Second Team All-American by the National Collegiate Baseball Writers Association as well as a Second Team All-South Selection by the American Baseball Coaches Association and Rawlings...also earned first team honors from Louisville Slugger and Collegiate Baseball as well as a third team selection from Baseball America.. his 149 strikeouts his senior year set a new school and Ohio Valley Conference record and his 242 career strikeouts broke the Southeast Missouri all-time record...he concluded his two-year career at Southeast Missouri with a 17-7 record, a 2.62 ERA and a .216 opponent batting average in 199.0 innings pitched...he became the highest draft pick (4th round, 114 overall) in school history...originally signed by Padres scout Troy Hoerner.

			Jo	EY L	UCC	HES	i's c	ARE	ER PIT	CHIN	G RI	COF	SD.						
YR	CLUB	W-L	ERA	G	GS	CG	SHO	sv	IP	Н	R	ER	HR	НВ	BB	SO	WP	BK	AVG
2016	Tri-City (A)	0-2	1.35	14	10	0	0	1	40.0	27	7	6	0	0	2	53	5	1	.189
	Fort Wayne (A)	0-0	0.00	1	0	0	0	0	2.0	4	0	0	0	0	1	3	1	0	.444
2017	Lake Elsinore (A)	6-4	2.52	14	14	0	0	0	78.2	56	26	22	9	2	19	95	6	2	.194
	San Antonio (AA)	5-3	1.79	10	9	0	0	1	60.1	46	17	12	3	1	14	53	3	1	.208
2018	SAN DIEGO	8-9	4.08	26	26	0	0	0	130.0	125	63	59	23	4	43	145	4	0	.254
	Lake Elsinore (A)@	0-0	0.00	1	1	0	0	0	4.0	0	0	0	0	1	0	6	0	0	.000
	El Paso (AAA)	0-1	23.63	1	1	0	0	0	2.2	7	7	7	1	1	4	2	1	0	.538
Mino	r League Totals	11-10	2.25	41	35	0	0	2	187.2	140	57	47	13	5	40	212	16	4	.204
	r League Totals	8-9	4.08	26	26	0	0	0	130.0	125	63	59	23	4	43	145	4	0	.254
*Led le	eague +Tied for league	e lead (	@Rehab a	ssignm	ent														

### **CAREER TRANSACTIONS**

2016......Signed by the San Diego Padres as a fourth-round selection in the First-Year Player Draft, June 14.



### **MANNY MACHADO**

**INFIELDER** 

BATS/THROWS: R/R OPENING DAY AGE: 26 BORN: July 6, 1992 in Miami, FL

RESIDENCE: Hialeah, FL

ACQUIRED: Signed as a Major League free agent: February 21, 2019 CONTRACT STATUS: Signed through 2028 (opt-out clause after 2023)

#### CAREER

2018: Acquired by LAD from BAL on 7/18, a day after the All-Star Game for their postseason run...appeared in the playoffs for the third time and first since 2016 with BAL.

- In 162 combined games between BAL and LAD, recorded his first career 100+ RBI season (107) and matched his career high with 37 HR (also: 2016)...hit .297 (188-for-632) with 35 doubles, three triples and 84 runs scored along with 14 SB, .905 OPS and a 6.2 WAR (FanGraphs).
- One of only seven players to play in all 162 games in 2018 while also ranking among the Top 10 in several categories, including intentional walks (18, 3rd), hits (188, T-3rd), total bases (340, 4th), multi-hit games (54, T-6th), game-winning RBI (14, T-7th), RBI (T-8th), home runs (T-9th), and runs created (116, 10th).
- Held the longest on-base streak in the majors in 2018 with a career-high 33-game mark from 6/27-8/2...during the run, he posted a .328/.427/.566 slash line with six doubles, one triple, seven HR, 15 RBI, 17 runs and five SB.
- Selected to his fourth All-Star Game (also: 2013 and '15-16) and named the starting shortstop (second All-Star start) after batting .315 with 21 doubles, 24 HR and 65 RBI in 96 games for BAL before the All-Star break.
- In the first half of the season, he ranked among AL leaders in RBI (T-4th), SLG (.575, 5th) OPS (.963, 5th), hits (115, T-5th), AVG (6th), HR (6th) and OBP (.387, 9th)...according to ESPN Stats and Info, Machado joined Alex Rodriguez, Arky Vaughan, and Cal Ripken, Jr. as the only players to start an All-Star Game at third base and shortston.
- Acquired by LAD from BAL on 7/18 in a six-player trade...led LAD in the second half of the regular season in hits (73), RBI (42) and at-bats (267) while ranking tied for the club lead in HR (13), second in runs (36) and games (66) and tied for second in doubles (14).
- LAD went 40-28 in the second half after acquiring Machado and he finished the regular season with a 10-game hitting streak, going 13-for-40 (.325) with two doubles, one triple, two HR, 11 RBI, five runs and a .947 OPS.
- Hit a two-run HR in the first inning in Game 2 of the NLDS against ATL for his second-career postseason longball and his first since 10/10/12 in Game 3 of the ALDS at NYY with BAL.

inning-or-later were fifth-most in the AL.

- Recorded his first-career multi-hit postseason game in Game 4 of the NLDS, including a three-run HR to seal the
  victory in the seventh inning.
- Hit his third HR of the postseason to give LAD a 1-0 lead in the second inning in Game 1 of the NLCS at MIL, making him the fourth player in Dodgers' history to homer in three of the team's first five postseason games, joining Manny Ramirez (2008), Davey Lopes (1978), Steve Garvey (1978), and Duke Snider (1955).
- Drove in three of the four Dodger runs in Game 1 of the World Series...reached base safely in 13 out of 16 postseason games.
- Put up similar numbers versus right and left-handed pitchers, posting a .297/.386/.535 slash line against southpaws and a .298/.358/.593 slash line against righties...his batting average and .921 OPS against lefties both ranked the seventh best in the majors (min. 200 PA).
- Hit .331 with RISP, which ranked seventh in the majors (min. 150 PA in that situation)...also batted .303 with runners
  on base...in close and late situations, he hit .309 (30-for-97), while posting a .333 AVG in the seventh inning or later.

# 2017: Completed is fifth full big league season...his 95 RBI ranked 13th in the AL and his 33 RBI in the seventh

 Appeared in all six of the Dominican Republic's World Baseball Classic games in March...hit .321 (7-for-26) with one HR, two doubles, two RBI, and four runs scored.

### **QUICK HITS**

HEIGHT/WEIGHT: 6-3/215

**SERVICE TIME: 6.056** 

- Four-time All-Star (2013, 2015, 2016, 2018)
- Two-time Gold Glove Award winner (2013, 2015)
- His 637 games played and 2,808 plate appearances from 2015-18 ranked first in the majors.
- In his six full ML seasons, has played in 155-plus games five times and has logged all 162 games twice.
- Ended 2018 and his age-25 season with a 33.8 career WAR (wins above replacement), which is higher than Joe DiMaggio (33.6), Barry Bonds (33.3), Willie Mays (32.5) or Lou Gehrig (31.7) had amassed through their age-25 seasons.
- Is the fourth player to ever start an All-Star Game at third base and shorstop.
- Following the 2017 World Baseball Classic when he represented the Dominican Republic, he was given the nickname "El Ministro de Defensa."
- 2015 Home Run Derby participant
- In 2012, became the first player since at least 1918 to homer in three of his first four career games at age 20 or younger.
- First ML Hit: August 9, 2012 vs. KC, triple off of Will Smith (ML Debut)
- First ML Home Run: August 10, 2012 vs. KC, solo off of Luke Hochevar

#### 2017 continued...

- Became one of three infielders in baseball (excluding first basemen) to hit 30-or-more home runs in three-straight seasons from 2015-17 (also: Josh Donaldson and Nolan Arenado).
- · Hit four home runs over the 4/28-5/4 road trip (seven games), matching his career high for a single road trip.
- His home run on 6/2 vs. BOS (Porcello) reached the second deck in left field of Oriole Park...it was the first home
  run by an Oriole that reached the second deck in left field since Mark Reynolds did so on 8/7/11 vs. TOR (Romero).
- In 26 games in July, he hit .327 (34-for-104) with eight doubles, three home runs, 16 runs, and 15 RBI.
- Named AL Player of the Month for August, his second career AL Player of the Month award (also: April 2016).
- In 29 games in August, he hit .341 (43-for-126) with six doubles, one triple, 12 HR and 35 RBI...he ranked first in RBI, extra-base hits (19) and total bases (87), and tied for first in HR in the AL during the span.
- Named AL Player of the Week for the week of 8/14-20, hitting .385/.370/.885 (10-for-26) with HR and 12 RBI.
- Matched his single-game career high with three HR and seven RBI on 8/18 vs. LAA (also: 8/7/16 at CWS).
- Homered five times in the six-game homestand (8/18-23), including two walk-off home runs (8/18 and 8/23)...his 12 home runs in August were a career high for a single month.
- Hit a walk-off grand slam on 8/18 vs. LAA, his third homer of the game...he became the 13th player in ML history
  with three home runs in a game with the last one being a walk-off.
- · Hit three grand slams in 2017...his six grand slams from 2016-17 were the most in the majors.
- · Became just the 10th player in ML history to hit three grand slams in one calendar month.
- · Hit a ML-leading three walk-off home runs in 2017 (8/18 vs LAA, 8/23 vs. OAK and 9/5 vs. NYY).

# 2016: Selected to his second consecutive and third career All-Star Game (also: 2013 and 2015) and elected the starting third baseman by fan balloting...finished fifth in AL MVP voting.

- Hit 11 home runs as a shortstop and 26 home runs as a third baseman, becoming the second player in ML history to homer at least 10 times as a shortstop and 20 times as a third baseman in the same season (also: Howard Johnson, NYM in 1989; 26 HR as 3B, 10 HR as SS).
- According to the Elias Sports Bureau, his three grand slams were the second-most by an Oriole in a season...four
  other Orioles have hit at least three grand slams in a season: Jim Gentile (five in 1961), Reggie Jackson (three in
  1976), Eddie Murray (three in 1985), and Chris Hoiles (three in 1998)...
- Posted a career-high 16-game hitting streak from 4/4-23 (.397/.446/.779), becoming the first Oriole to hit safely in the club's first 16 games of a season.
- Named AL Player of the Month for April, batting .344 (33-for-96) with 10 2B, seven HR, 16 RBI, and 20 runs over 23 games.
- Went 3-for-6 with three HR and a career-high-tying seven RBI on 8/7 at CWS, homering in the first, second, and third innings...according to STATS, LLC., became the second player in ML history to homer in each of the first three innings of a game (also: CWS Carl Reynolds on 7/2/30 at NYY)...also became the ninth player in ML history to homer in three consecutive innings and first since Kevin Mench (TEX) on 6/30/05 vs. LAA (STATS, LLC.).
- Played his 500th career game on 5/30 vs. BOS...logged 211 extra-base hits within his first 500 games, passing Cal Ripken, Jr. (208) for the Orioles record (STATS, LLC.).
- One of four Orioles to homer in the first inning on 8/19 vs. HOU before the Astros recorded an out (first time in ML history since 1900, according to STATS, LLC.).
- Hit his 100th career home run on 8/30 vs. TOR, becoming the fastest Oriole (in terms of age) to reach the 100 career home run plateau at 24.055...Eddie Murray (1980) did so at age 24.177.
- Served a four-game suspension after charging the mound following being hit by a pitch on 6/7 vs. KC by Yordano Ventura.
- Logged four games with five or more RBI, his only multiple five-RBI games he's had in a season besides his two such games in 2017.

# 2015: Earned his second career Rawlings Gold Glove Award and second All-Star game selection, finishing fourth in AL MVP voting.

- Led all AL 3B in total chances (488), double plays (38), Range Factor per 9.0 innings (3.09) and Range Factor per game (3.01)...also ranked second in assists (337) and putouts (132), as well as fourth in zone rating (.810).
- According to FanGraphs, he finished second among AL 3B with 14 defensive runs saved and third in defensive runs above average (10.8) and ultimate zone rating (8.4).
- Was the only player in the majors to play in all 162 regular season games and posted the second 30/20 season (HR/SB) in Orioles history (also: B. Anderson in 1996, 50/21).
- Ranked 10th among AL hitters in home runs (35), 11th in slugging percentage (.502), 19th in on-base percentage (.359), and 20th in AVG (.286).
- (.365), and 20th in AVG (.266).

  Led AL qualifying hitters with 42 hits in June...finished second in AVG (.365), fourth in RBI (22), tied for fifth in OBP (.411) and fifth in SLG (.635).
- Named AL Player of the Week for the period ending on 6/14 after batting .458 (11-for-24) with one 2B, two HR, and five RBI (second career AL POW honor, also: 8/12/12).
- Named a player selection to the 2015 All-Star Game, his second career All-Star Game selection (also: 2013) and went 1-for-2 with an RBI-double and a run scored, driving in Brock Holt in the seventh inning to give the AL a 4-2 lead.
- Competed in the Home Run Derby (No. 5 seed) and was defeated by Joc Pederson (No. 4 seed) in the first round
  of the bracket format, 13-12.
- · Hit his second career walk-off HR on 8/14 vs. OAK (also: 7/29/14 vs. LAA), marking his third career walk-off hit.

# **தி PLAYERS**

#### 2015 continued...

- Made his first ML appearance at shortstop in the top of the 12th inning on 8/23 vs. MIN and made his first ML start
  at shortstop on 8/31 vs. TB (his first professional start at shortstop since 8/8/12 with Double-A Bowie).
- Logged his 500th career hit with a single in the fifth inning on 9/22 at WSH...became the youngest Oriole to reach 100 career doubles (23.057), surpassing Cal Ripken, Jr. (23.332).
- Homered in a career-high four consecutive games from 9/30 (G2)-10/3 (five homers in that span).

# 2014: Played in just 82 games after beginning the season on the 15-day DL (retro 3/21) while recovering from left knee surgery.

- Reinstated from the DL on 5/1 and made his season debut that night in the second game of a doubleheader vs. PIT.
- Hit .210/.263/.276 in his first 26 games (5/1-30), before finishing the season batting .311/.353/.505 with 10 HR and 27 RBI in his final 56 games (5/31-8/11).
- Hit his first career grand slam on 6/1 vs. HOU.
- Had a then-career-high 19-game on-base streak from 6/22-7/20 during which he batted .389/.436/.694.
- Suspended five games, 6/30-7/5 (G1) for "intentionally throwing his bat on the field" in the eighth inning on 6/8 vs. OAK.
- Collected a career-high five hits on 7/7 after turning 22 years old the day before, becoming the youngest Oriole (22.001) with a five-hit game since Cal Ripken, Jr. (21.363) on 8/22/82.
- Hit his first career walk-off home run on 7/29 vs. LAA, giving BAL a 7-6 win in 12 innings.
- Suffered a right knee injury on 8/11 vs. NYY and was placed on the 15-day DL (retro 8/12) with a right knee sprain.
- Had surgery on 8/27 and was transferred to the 60-day DL on 9/2.

### 2013: Led the AL and became the second player in ML history to record 50-plus doubles (51) in a season during which he was 20 years old, joining Alex Rodriguez (54 in 1996).

- Named to his first career All-Star team as reserve 3B (0-for-1), collecting the ninth-most votes in the AL (4,101,089).
- Won his first career Gold Glove Award, the first Orioles 3B to win the award since Brooks Robinson in 1975...led all AL 3B in fielding percentage (.973), assists (355), double plays turned (42) and Range Factor per game (3.02).
- · Finished 2nd in putouts (116)...won the Platinum Glove, given annually to the best individual defender in each league.
- His 32 Total Zone Runs (the number of runs above or below average the player was worth based on the number
  of plays made) was the highest total for any defender in the majors and tied for the 12th-best season of all-time..it
  was the highest number of TZR by an AL infielder since Mark Belanger's 35 in 1975.
- Posted 4.4 Defensive Wins Above Replacement, pacing all AL defenders and ranking third-highest in the majors in 2013...it was the eighth highest single-season total of all-time for any position.
- Finished the season leading the AL in doubles (51) and at-bats (667), sixth in hits (189), seventh in multi-hit games (55), tied for seventh in XBH (68), 10th in total bases (288) and tied for 16th in runs (88).
- · Made his first career Opening Day roster and became the fourth Oriole to start on Opening Day at 20-or-younger.
- Was the first player with three straight three-hit games (5/10-12) since Rennie Stennett (PIT, 9/3-5/71)
- Snapped his 1,206 consecutive innings played streak on 6/27 vs. CLE (first career ejection).
- On 6/30, hit first home run since 5/5, snapping a 219 at-bat homerless streak.
- Had 38 doubles before 7/1, the second-most in the majors since 1921 (Edgar Martinez, 39 in 1996).
- Suffered a torn medial patellofemoral ligament in his left leg on 9/23 at TB...placed on 60-day DL on 9/24 for
  the remainder of the season...on 10/14 in California, Dr. Neal ElAttrache performed an arthroscopy and open
  reconstruction of the medial patellar femoral ligament...a hamstring tendon was used to graft a replacement for
  the ruptured ligament.

### 2012: Began the season playing in 109 games for Bowie (AA) before having his contract selected by BAL on 8/9 and making his ML debut that night against KC.

- Went 2-for-4 with a triple in his ML debut, becoming the first Orioles position player to debut before age 21 since Eugene Kingsale (9/3/96).
- Homered twice in his second ML game at 20 years, 35 days old...became the first player in modern ML history (since 1900) to hit two homers and a triple in his first two career games in the majors...also became the youngest player in ML history to have a multi-HR game in either his first or second career game.
- Became the 12th-youngest player since 1918 to have a multi-homer game, with the most recent player at the time to do so being Mike Trout (20.023), who homered twice on 8/30/11.
- Recorded his second career multi-HR game on 9/26 vs. BAL, becoming the first AL player with two multi-HR games
  at the age of 20 or younger since Ken Griffey, Jr. in 1989...the previous youngest was Manny Ramirez on 9/3/93,
  when Ramirez (21.096) hit two HR in his second career game at Yankee Stadium off Melido Perez and Paul Gibson.
- Hit .375 (6-for-16) with a 2B, 3B, three HR, five runs, seven RBI, and a 1.500 OPS in his first four ML League games
- · Posted extra-base hits in each of his first four ML games, becoming the fifth player since 1918 to accomplish the feat.
- Became the third player in the AL to do it in 2012, joining Yoenis Cespedes (3/28-4/7) and Will Middlebrooks (5/2-7)...in the 94 seasons prior to 2012, only Enos Slaughter (4/19-23/38) and Coco Laboy (4/8-11/69) had recorded extra-base hits in their first four ML games.
- · Became the first player since at least 1918 to hit three homers in his first four career games at age 20 or younger.
- Named American League co-Player of the Week with BOS Adrian Gonzalez for the week ending 8/12, becoming the
  youngest POW winner in either league and in the 10-year history of MLB's Player of the Week Award...also became
  the first position player to be honored in his first week of eligibility and the youngest player ever to win the award.

#### 2012 continued...

- Homered twice on 9/26...teammate Jim Thome (born 8/27/70) also homered...according to home run historian
  David Vincent, the pair were the first players in AL history, and the third in ML history, to homer in the same inning
  while having an age difference of 20-plus years...the other pairs were Julio Franco and Kelly Johnson of the 2005
  Atlanta Braves and Orlando Cepeda and Hank Sauer of the 1958 San Francisco Giants...the age difference between
  Thome and Machado (21.314 days) is the second-largest age difference of those three duos, behind Franco and
  Johnson (23.183 days).
- · Hit all seven home runs at Oriole Park.
- · Hit a walk-off RBI-single in the 14th inning on 9/13 vs. TB.
- Went 1-for-3 with an RBI in AL Wild Card Game at TEX...went on to hit .125 (2-for-16) in five games of the ALDS vs. NYY.
- Became second-youngest player (20.096) in ML history to homer in the postseason when he went deep in Game 3 of the ALDS at NYY on 10/10/12 at 20.096...was passed on the list by Bryce Harper two days later on 10/12/12 (19.362).
- Named Eastern League Player of the Week for the week ending on 8/5 prior to his call-up to the big leagues.
- · Selected to his second consecutive US Roster for the Futures Game in Kansas City.

### 2011: Split the season between Delmarva (A) and Frederick (A)...in the second half with the Keys, was 58-for-237 (.245) with three triples, five home runs, 22 walks and eight stolen bases in 63 games.

- Ranked as the second-best prospect in the Orioles system and the No. 11 prospect in all of baseball by Baseball
   America following the season.
- Named the MVP of the Mills Cup with a home run and seven RBI...overall in the playoffs, he went 11-for-32 (team-high .344) with nine RBI, 11 hits, four 2B, a HR, five XBH, a .447 OBP, .563 SLG, and eight runs scored.
- Selected to his first career US roster for the Futures Game in Phoenix.

### 2010: Named the best prospect in the Orioles organization by *Baseball America* following his first professional stint...homered for his first professional hit in his second career game on 8/28 vs. DSL Rays.

Promoted to Aberdeen on 8/29 and hit safely in all seven games with the IronBirds, including three multi-hit contests.

#### **PERSONAL**

Manuel Arturo Machado...married to Yainee, who is the sister of former Padres first baseman and current member of the Chicago White Sox, Yonder Alonso...Yonder, who Manny considers his best friend, introduced Manny to Yainee in 2009, when the three of them went to lunch one day after classes at the University of Miami...Yonder had taken Manny under his wing and while they were training for the season together, Manny and Yainee became friends...in 2011, Yonder invited Manny to join them on a family vacation in Spain, and it was at that time when Yainee and Manny started dating...the couple married on in the offseason in 2014 in Angers, France, right outside of Paris...they have one dog named "Kobe" (named after Kobe Bryant)...he graduated from Brito Miami Private High School and was drafted third overall by the Orioles in 2010 after batting .639 his senior season...Manny's grandfather, Francisco Nuñez, had the largest impact on his passion for baseball...he passed away during his senior year of high school and Machado writes his initials (FN) in the infield dirt as he takes the field every game.

			1	MANN	Y M	ACH	ADC	)'S	CAR	EER	BAT"	TINE	RE	COR	D					
YR	CLUB	AVG	G	AB	R	Н	2B	3B	HR	RBI	SH	SF	HP	BB	SO	SB	CS	OBP	SLG	Е
2010	Aberdeen (A)	.345	7	29	2	10	1	1	0	3	0	0	0	3	2	0	0	.406	.448	1
	Orioles (R)	.143	2	7	1	1	0	0	1	2	0	0	0	0	1	0	0	.143	.571	0
2011	Frederick (A)	.245	63	237	24	58	12	3	5	26	0	1	0	22	48	8	5	.308	.384	12
	Delmarva (A)	.276	38	145	24	40	8	2	6	24	0	1	1	23	25	3	1	.376	.483	7
2012	BALTIMORE	.262	51	191	24	50	8	3	7	26	1	1	0	9	38	2	0	.294	.445	5
	Bowie (AA)	.266	109	402	60	107	26	5	11	59	1	2	6	48	70	13	4	.352	.438	23
2013	BALTIMORE	.283	156	667*	88	189	51*	3	14	71	9	3	2	29	113	6	7	.314	.432	13
2014	BALTIMORE	.278	82	327	38	91	14	0	12	32	2	2	3	20	68	2	0	.324	.431	9
	Frederick (A)	.667	3	12	5	8	4	1	0	2	0	0	0	1	1	1	0	.692	1.167	1
2015	BALTIMORE	.286	162*	633	102	181	30	1	35	86	2	4	4	70	111	20	8	.359	.502	21
2016	BALTIMORE	.294	157	640	105	188	40	1	37	96	0	5	3	48	120	0	3	.343	.533	13
2017	BALTIMORE	.259	156	630	81	163	33	1	33	95	0	9	1	50	115	9	4	.310	.471	14
2018	BALTIMORE	.315	96	365	48	115	21	1	24	65	0	3	0	45	51	8	1	.387	.575	8
	LOS ANGELES-NL	.273	66	267	36	73	14	2	13	42	0	2	2	25	53	6	1	.338	.487	5
Major	r League Totals	.282	926	3720	522	1050	211	12	175	513	14	29	15	296	669	53	24	.335	.487	88
Mino	r League Totals	.269	222	832	116	224	51	12	23	116	1	4	7	97	147	25	10	.349	.442	45
*Led le	ague +Tied for leag	ue lead	@Reha	ab assigi	nment															

								AL	L-S1	ΓAR										
YR	CLUB	AVG	G	AB	R	Н	2B	3B	HR	RBI	SH	SF	HP	BB	SO	SB	CS	OBP	SLG	Е
2013	BALTIMORE	.000	1	1	0	0	0	0	0	0	0	0	0	0	1	0	0	.000	.000	0
2015	BALTIMORE	.500	1	2	1	1	1	0	0	1	0	0	0	0	0	0	0	.500	1.000	0
2016	BALTIMORE	.000	1	3	0	0	0	0	0	0	0	0	0	0	0	0	0	.000	.000	0
2018	BALTIMORE	.000	1	2	0	0	0	0	0	0	0	0	0	0	0	0	0	.000	.000	0
								WIL	D C	ARD										
YR	CLUB	AVG	G	AB	R	Н	2B	3B	HR	RBI	SH	SF	HP	BB	so	SB	CS	OBP	SLG	Е
2016	BAL vs. TOR	.250	1	4	0	1	0	0	0	0	0	0	0	0	0	0	0	.250	.250	0
2012	BAL vs. TEX	.333	1	3	0	1	0	0	0	1	1	0	0	0	1	0	0	.333	.333	0

							\L D	AL DIVISION SERIES  YR CLUB AVG G AB R H 2B 3B HR RBI SH SF HP BB SO SB CS OBP SLG E														
YR	CLUB	AVG	G	AB	R	Н	2B	3B	HR	RBI	SH	SF	HP	BB	SO	SB	CS	OBP	SLG	Е		
2012	BAL vs. NYY	.125	5	16	2	2	1	0	1	1	1	0	0	2	5	0	0	.222	.375	0		
						N	IL D	IVIS	SION	SEF	RIES											
CLUB	S	AVG	G	AB	R	Н	2B	3B	HR	RBI	SH	SF	HP	ВВ	SO	SB	CS	OBP	SLG	Е		
2018	LAD vs. ATL	.176	4	17	2	3	1	0	2	6	0	0	0	1	7	0	0	.222	.588	2		
	NL CHAMPIONSHIP SERIES																					
YR	CLUB	AVG	G	AB	R	Н	2B	3B	HR	RBI	SH	SF	HP	ВВ	SO	SB	CS	OBP	SLG	Е		
2018	LAD vs. MIL	.296	7	27	5	8	1	0	1	3	0	0	1	2	6	1	0	.367	.444	0		
							W	ORL	.D S	ERIE	S											
YR	CLUBS	AVG	G	AB	R	Н	2B	3B	HR	RBI	SH	SF	HP	ВВ	SO	SB	cs	OBP	SLG	Е		
2018	LAD vs. BOS	.182	5	22	2	4	0	0	0	3	0	1	0	1	5	0	0	.208	.182	0		
						CA	REE	R T	RAN	SAC	TION	IS										
2010. 2018. 2019.	Acquired by Kremer and	the Los / Rylan Ba	Angele annon,	s Dodg July 18	ers fro 8.	om th	ie Ba	ltimo	re Ori	oles in	exch	ange	for Br						Pop, D	ear		

### **PADRES GET THEIR MAN-NY**

On February 21, 2019, the Padres signed infielder Manny Machado to 10-year, \$300-million contract through the 2028 season, which at the time was the largest for a free agent in Major League history.



"Manny Machado is a generational talent, and we're ecstatic that he's chosen to spend his prime years in a San Diego Padres uniform," Padres Executive Chairman Ron Fowler and General Partner Peter Seidler said in a joint statement. "This momentous agreement speaks volumes to the direction of our organization, as well as our commitment to bringing a World Series Championship to the Friar Faithful and the City of San Diego."

"Manny is one of the truly elite players in baseball and impacts the game on both sides of the ball," said Executive Vice President/General Manager A.J. Preller. "The resume that Manny has built at such a young age puts him in an exclusive club of big league talent, and we feel fortunate to have the support of Ron, Peter and the entire ownership group to make this deal possible. We've spent the last several years building a foundation of talent throughout our system that allows us to make a landmark signing such as this. Our scouting, front office and research & development groups all believe that Manny is the right player at the right time for us. His combination of youth, experience and ability makes him a perfect fit for the Padres both now and in the future as we work to build a perennial contender at the Major League level."



HEIGHT/WEIGHT: 5-10/208

**OUICK HITS** 

· Four-time Nippon Professional Baseball

2011 Japan Pacific League Rookie of

· Served as the closer for bronze medal-

winning Japan in the World Baseball

All-Star (2011, 2013, 2016-17).

Classic in both 2013 and 2017.

· ML Debut: March 30, 2018 vs. MIL

the Year.



### KAZUHISA MAKITA

**RIGHT-HANDED PITCHER** 

BATS/THROWS: R/R OPENING DAY AGE: 34

OPENING DAY AGE: 34 SERVICE TIME: 0.101 BORN: November 10, 1984 in Yaizu, Japan

RESIDENCE: Tokyo, Japan

ACQUIRED: Signed as a Major League free agent: January 6, 2018

**CONTRACT STATUS:** Signed through 2019

#### **NON-ROSTER INVITEE**

#### **CAREER**

2018: Makita (prounounced ka-zoo-HEE-sah MAH-kee-tah) split the season between SD and El Paso (AAA), making his first-career Opening Day roster and his ML debut on 3/30 vs. MIL... became the first Japanese born player to pitch for SD since Akinori Otsuka in 2005.

- Among pitchers who threw at least 300 pitches in 2018, his 77.3 average velocity was the second-lowest behind BOS Steven Wright's 76.1 mph average...his fastball averaged at 80.6 mph and his slider averaged at 70.0 mph.
- Optioned to ELP five times throughout the course of the season.
- Posted a 1.69 ERA (1 ER, 5.1 IP) through his first six appearances (3/30,4/13)
- From 4/16 through the end of the season, owned a 6.07 ERA (20
  ER, 29.2 IP)...finished the season with four scoreless appearances in which opponents hit .111 and allowed just one extra-base hit (a double).
- Tossed more than 1.0 IP on 10 occasions, owning a 2.08 ERA and a .113 opponent average in those outings... worked a career-high 3.1 innings on 8/16 vs. ARI.
- On the road, pitched to a 2.87 ERA (5 ER, 15.2 IP) and a .164 opponent average...at Petco Park, he had an 8.31 ERA (16 ER, 17.1 IP) with a .319 opponent clip.
- Had a 9.51 SO/9 IP, and among players who also made at least 27 appearances, his 65.1 first-pitch strike percentage ranked fifth among SD hurlers.
- Pitched seven times on 3-5 days of rest, in which he had a 0.79 ERA (1 ER, 11.1 IP) with a .111 opponent clip.
- Relied on five pitches: four-seamer (63.8%), slider (17.1%), sinker (11.5%), curve (5%) and changeup (2.6%).

# 2017: Worked exclusively in relief for the second consecutive season for the Saitama Seibu Lions of Nippon Professional Baseball in the Japan Pacific League, going 3-3 with a 2.30 ERA (16 ER, 62.2 IP) and 35 SO against five BB in a career-high 58 relief appearances.

- Earned his fourth career and second consecutive NPB All-Star selection.
- Began the season with 16 consecutive scoreless appearances.
- Among JPL relievers, he ranked fifth in innings pitched, sixth in ERA and holds (28) and tied for sixth in appearances
- · Allowed just four home runs despite facing the fourth-most batters (248) among JPL relievers.
- · His five walks allowed were the fewest free passes among JPL relievers who tossed at least 35 innings.
- Did not throw a wild pitch or balk for the second consecutive season, one of only three Pacific League relievers to accomplish the feat in 2017 (min. 35.0 IP).
- Served as the closer for bronze-medal winning Japan in the World Baseball Classic in March, going 1-0 with two saves and a 3.00 ERA (2 ER, 6.0 IP) in five relief appearances.

### 2016: Earned his third career NPB All-Star selection and worked exclusively in relief for the Seibu Lions, posting a 7-1 record and a career-best 1.60 ERA (14 ER, 78.2 IP) while striking out 43 and walking 16 in 50 appearances.

- Among Pacific League relievers, he ranked first in innings pitched, tied for second in wins, third in holds (25) and fourth in ERA.
- · Allowed a career-low three home runs while facing the second-most batters (312) among JPL relievers.
- One of only two JPL relievers to not throw a wild pitch or balk (.min 32.0 IP).

## 2015: Worked as both a reliever and a starter for Seibu, posting a 9-11 record and three saves along with a 3.66 ERA (56 ER, 137.2 IP) in 34 appearances (21 starts).

Also made two scoreless relief appearances for Japan in the 2015 World Baseball Softball Confederation Premier12
when they captured the bronze medal.

2014: Worked exclusively as a starter for the third consecutive season, posting a 8-9 record and a 3.74 ERA (71 ER, 170.2 IP) in 26 starts for Seibu.

- Among Pacific League leaders, he ranked fourth in innings pitched and was one of only two starters to not throw a wild pitch or balk
- Also pitched for the national team, Samurai Japan, in the 2014 MLB Japan All-Star Series and contributed to a
  combined no-hit shutout of the MLB All-Stars in Game 3 of Samurai Japan's eventual 3-2 series win.

# 2013: Named an NPB All-Star for the second time in his career, posting an 8-9 record with a 2.60 ERA (48 ER, 166.0 IP) in 26 starts for Seibu, including a career-high-tying three complete games.

- His 2.60 ERA ranked third among Pacific League starters...Masahiro Tanaka's 1.27 mark led the pack...also ranked tied for fourth in complete games and tied for eighth in starts.
- Served as the closer for bronze-medal winning Japan in the World Baseball Classic in March, going 1-0 with a save and five strikeouts against one walk in three scoreless relief appearances.

# 2012: Posted career highs in wins (13), innings pitched (178.0) starts (27) and strikeouts (108) along with a 2.43 ERA...his three complete games also tied a career high.

- Among Pacific League leaders, he ranked third in wins, tied for third in starts, fifth in innings pitched, seventh in ERA and tied for eighth in strikeouts and complete games.
- · His four home runs allowed tied with Masahiro Tanaka for the second-fewest allowed among Pacific League starters.
- Recorded five consecutive quality starts from 4/17-5/16, including two complete games...went 2-3 with a 1.42 ERA (7 ER. 44.1 IP) over the stretch.

# 2011: Made his Nippon Professional Baseball debut for Seibu at the age of 26 and earned Pacific League Rookie of the Year and NPB All-Star honors, posting a 2.61 ERA (37 ER, 127.2 IP) while converting 22 saves.

- Drafted in the second round by Seibu from the Nippon Express of the Japan Amateur Baseball Association.
- In his first NPB start on 4/15 vs. the Fukuoka Softbank Hawks, threw 7.1 innings of one-run ball but did not complete
  the game due to a blister on his hand.
- · Recorded his first NPB win on 5/6 against the Rakuten Golden Eagles, the first rookie in 2011 to earn a win.
- Collected his first NPB save on 6/26 against Rakuten.
- · His 22 saves ranked fourth in the Pacific League.

#### **PERSONAL**

Kazuhisa Makita...son of Yoshiyuki (father) and Shigeko (mother)...has one older sister, Akeno...attended Heisei Kokusai University where he studied Business Law before being signed by the Nippon Express of the Japan Amateur Baseball Association, the same team that former Padres relief pitcher Akinori Otsuka played for...after playing in high school and college in Japan, many players go to the Japan Amateur Baseball Association, including current Padres advisor for baseball operations and former National League Rookie of the Year Hideo Nomo...Nippon Professional Baseball began timing pitchers at the beginning of the 2016 season and he averaged the quickest time to pitch after receiving the ball from the catcher in both 2016 and 2017...after his playing career, he would like to continue working in baseball, possibly as a coach...follows soccer worldwide and is interested in the National Football League, although he does not know NFL rules well yet...enjoys golfing and playing video games...is a fan of the Fast and the Furious series...enjoys listening to Taylor Swift..his favorite restaurant in San Diego is Water Grill...his high school baseball coach, Mr. Yabuzaki, is the person who has influenced him the most.

			KAZ	ZUHIS	SA M	AKI	TA'S	CAR	EER P	ITCH	ING I	RECO	DRD						
YR	CLUB	W-L	ERA	G	GS	CG	SHO	sv	IP	Н	R	ER	HR	НВ	BB	SO	WP	BK	AVG
2011	Seibu (JPPL)	5-7	2.61	55	10	2	1	22	127.2	105	39	37	5	9	16	86	0	1	
2012	Seibu (JPPL)	13-9	2.43	27	27	3	1	0	178.0	175	55	48	4	9	36	108	0	1	
2013	Seibu (JPPL)	8-9	2.60	26	26	3	1	0	166.0	169	54	48	13	9	39	87	2	0	
2014	Seibu (JPPL)	8-9	3.74	26	26	0	0	0	170.2	170	74	71	10	12	50	89	0	0	
2015	Seibu (JPPL)	9-11	3.66	34	21	1	0	3	137.2	143	68	56	7	11	44	66	1	0	
2016	Seibu (JPPL)	7-1	1.60	50	0	0	0	0	78.2	54	15	14	3	10	16	43	0	0	
2017	Seibu (JPPL)	3-3	2.30	58	0	0	0	0	62.2	59	18	16	4	3	5	35	0	0	
2018	SAN DIEGO	0-1	5.40	27	0	0	0	0	35.0	32	23	21	7	2	12	37	0	0	.241
	El Paso (AAA)	1-1	3.76	24	0	0	0	0	26.1	23	12	11	1	2	10	22	2	0	.235
Minor	League Totals	1-1	3.76	24	0	0	0	0	26.1	23	12	11	1	2	10	22	2	0	.235
Major	League Totals	0-1	5.40	27	0	0	0	0	35.0	32	23	21	7	2	12	37	0	0	.241
	rofessional Baseball Totals ague +Tied for leagu		2.83 @Rehab	276 assignm	110 ent	0	0	1	921.1	875	323	290	46	63	206	514	3	2	

### **CAREER TRANSACTIONS**

2018......Signed by the San Diego Padres as a Major League free agent, January 6

HEIGHT/WEIGHT: 6-4/224

**OUICK HITS** 

· His 146 strikeouts in 2018 ranked second

Midwest League Mid-Season All-Star for

Logan Allen's 151.

Fort Wayne (2018)

in the Padres' farm system, trailing only

SERVICE TIME: 0.000

@NMarge25



### NICK MARGEVICIUS

**LEFT-HANDED PITCHER** 

BATS/THROWS: L/L

**OPENING DAY AGE: 22** 

BORN: June 8, 1996 in Cleveland, OH

RESIDENCE: Cleveland, OH

ACQUIRED: Signed as a seventh-round selection in the 2017 First-Year Player Draft

### NON-ROSTER INVITEE

2018: Margevicius (pronounced mahr-GAH-vih-chus) split the season between Fort Wayne (A) and Lake Elsinore (A), pitching to a combined 10-8 record with a 3.60 ERA (54 ER, 135.0 IP) and 146 SO against 17 BB across 23 appearances (22 starts).

- · Made 13 starts to begin the season with FW, posting a 5-5 record with a 3.07 ERA (26 ER, 76.1 IP) and 87 SO against nine BB in 13 appearances (all starts) from 4/5 to 7/1.
- · Earned Midwest League Mid-Season All-Star honors for FW.
- Assigned to LE on 7/5 where he went on to make 10 appearances (nine starts), posting a 5-3 record with a 4.30 ERA (28 ER, 58.2 IP) with 59 SO against eight BB.
- · Struck out a career-high 11 on 8/14 at Rancho Cucamonga.
- His 146 SO ranked second in the Padres' system, trailing only Logan Allen's 151.
- Struck out eight or more in eight of his 23 appearances and issued more than one walk on just three occasions.

### 2017: Split his first professional season between the AZL Padres (R) and Tri-City (A), going 4-1 with a 1.31 ERA (7 ER, 48.0 IP) and 62 SO against eight BB across 11 appearances (10 starts).

- Earned the save in his first professional outing on 6/27 at the AZL Royals.
- · Assigned to the Dust Devils on 7/25.

### **PERSONAL**

Nick Phillip Margevicius...is the son of Mark and Marigene...has one sister, Chrissy...as a freshman in 2017 at Rider University, he led the team in strikeouts (79), IP (87.1), wins (six), ERA (2.89) and complete games (two) en route to earning First Team All-MAAC honors as well as an MAAC All-Academic Team accolade...listens to music by Luke Combs...his favorite TV show is Billions and his favorite movie is Bull Durham...roots for the Cleveland Browns and Cavaliers, as well as the Ohio State Buckeyes...his all-time favorite baseball player is Jim Thome...his favorite restaurant in San Diego is Volcano Rabbit...originally signed by Padres' scout John Stewart.

			NIC	K MA	RGE	VIC	IUS'	CAR	EER PI	TCHI	NG F	RECC	RD						
YR	CLUB	W-L	ERA	G	GS	CG	SHO	sv	IP	Н	R	ER	HR	НВ	BB	SO	WP	BK	AVG
2017	AZL Padres 1 (R)	1-1	1.42	5	4	0	0	1	19.0	19	7	3	0	0	4	30	3	0	.250
	Tri-City (A)	3-0	1.24	6	6	0	0	0	29.0	20	5	4	1	1	4	32	1	0	.189
2018	Lake Elsinore (A)	5-3	4.30	10	9	0	0	0	58.2	69	31	28	5	2	8	59	1	0	.297
	Fort Wayne (A)	5-5	3.07	13	13	0	0	0	76.1	79	32	26	5	3	9	87	4	0	.261
Mino	League Totals	14-9	3.00	34	32	0	0	1	183.0	187	75	61	11	6	25	208	9	0	.261
*Led	league +Tied for I	eague l	lead @	Rehab	assia	nmer	ıt												

### **CAREER TRANSACTIONS**

2017......Signed by the San Diego Padres as a seventh-round selection in the First-Year Player Draft, June 23.

MANUEL MARGOT OUTFIELDER BATS/THROWS: R/R **OPENING DAY AGE: 24** BORN: September 28, 1994 in San Cristobal, Dominican Republic

@manuelmargot

**HEIGHT/WEIGHT: 5-10/209** SERVICE TIME: 2.012

RESIDENCE: San Cristobal, Dominican Republic

ACQUIRED: From BOS along with INF Javier Guerra, INF Carlos Asuaje and LHP Logan Allen in exchange for RHP Craig Kimbrel: November 13, 2015

#### **CAREER**

2018: Margot (pronounced: mahr-GO) led all SD outfielders in games played (141), starts (123), innings played (1111.0), fielding percentage (.990), total chances (291) and putouts (286).

- · Missed nine games on the 10-day DL with bruised ribs from 4/11-20
- · Collected multi-hit efforts in a career-high-tying four consecutive games from 6/20-23 for the second time in his career.
- · Collected a career-high five hits on 7/8 at ARI, surpassing his previous career high of three hits (14 times)...it matched Freddy Galvis' five hits on 6/15 at ATL for the club's single-game high in 2018...prior to Margot's and Galvis' five-hit games, the last Padre to do so was Jon Jay on 6/2/16 vs. SEA.
- Hit safely in a career-high 10 consecutive games from 7/13-29, slashing .378/.425/.595 with 10 runs scored over the stretch.
- Slashed .301/.349/.444 in 44 day games and .219/.264/.355 in 97 night games.
- Slashed .271/.312/.390 in 73 away games and .217/.269/.376 in 68 home games.
- Hit .304 (56-for-184) with runners on base, .313 (30-for-96) with RISP and .282 (11-for-39) with RISP/2 out.
- In Padres wins, he hit .324 (59-for-182), while hitting .197 (58for-295) in losses.

### **QUICK HITS**

- In 2017, hit his first two ML home runs in his first two at-bats in the Padres home opener on 4/8 vs. SF, becoming the third Padre in club history to hit his first two ML home runs in consecutive at-bats within the same game.
- · National League Player of the Week (July 30, 2017).
- Named MVP of the Pacific Coast League playoffs during Triple-A El Paso's 2016 championship run.
- ML Debut: September 21, 2016 vs. ARI
- First ML Hit: September 24, 2016 vs. SF, RBI-single off Derek Law
- First ML Home Run: April 7, 2017 vs. SF. lead-off off Matt Cain

2017: Made his first career Opening Day roster and led the club and all NL rookies in multi-hit games (39), singles (90) and triples (seven)...also led all NL rookies in stolen bases (17) and ranked third in at-bats (487), fifth in total bases (199) and sixth in runs (53), extra-base hits (38) and games played (126).

- His seven triples tied for fifth-most in a single season by a SD rookie and the most since Everth Cabrera's eight in 2009.
- · His 39 multi-hit efforts tied for the fifth-most by a Padres rookie and his 90 singles tied for the 11th most, the highest rookie marks since Yonder Alonso collected 42 multi-hit games and 102 singles in 2012.
- · Hit his first two ML home runs in his first two at-bats in the Padres' home opener on 4/8 vs. SF...he became the third player in Padres history to hit his first two ML long balls in consecutive at-bats within the same game, joining Mark Parent (1988) and Yasmani Grandal (2012), per ELIAS....Margot became the fourth youngest player to have a multi-home run game for SD and the only Padres rookie to hit multiple home runs in a home opener...only one other Padre hit multiple home runs in a home opener (Carmelo Martinez, two home runs on 4/15/85 vs. SF).
- · Homered to lead off the game on 4/11 at COL, his second leadoff homer of the season...per ELIAS, no Padres player had ever had two-or-more leadoff homers within the team's first nine games of a season...the last rookie to hit two-or-more leadoff home runs in the team's first nine games was Lou Brock of the Chicago Cubs in 1962.
- Hit his third leadoff HR of the season on the first pitch on 5/13 at CWS, a night after teammate Matt Szczur hit a leadoff HR of his own on the first pitch...it marked just the second time the Padres have ever hit a leadoff HR in two straight games...in 2005, Damian Jackson led off both games on 6/26 and 6/27 with a home run...the last MLB team to hit a first-pitch leadoff home run in two straight games was CHC in 2007 on 9/19 and 9/21 (Alfonso Soriano both games).
- Placed on the 10-day DL on 5/27 (retro 5/25) and missed 28 games with a strained right calf...sent on a five-game rehab assignment with El Paso (AAA) before being reinstated on 6/27.
- Reinstated from the paternity leave list on 7/23 after the birth of his baby boy, Diamond Manuel Margot...recorded multi-hit efforts in each of his next four games, twice threatening to hit for the cycle.
- Hit his fourth leadoff home run on 7/27 vs. NYM, which finished the season ranked tied for ninth-most in the majors and tied for third-most in the NL...the four leadoff long balls were the second-most in a season in team history, behind only the five Will Venable hit in 2011.
- Earned NL Player of the Week honors for the week of 7/30 after going 12-for-24 with two 2B, a 3B, three HR, six runs and a SB...was the first Padre to earn the honor since Hunter Renfore closed the 2016 season with the award.
- Scored a career-high-tying three runs on 8/22 at STL (also, 6/28 at ATL) in the Padres' 12-4 victory.
- · Collected a career-high four RBI on 9/8 at ARI in the club's 10-6 victory.
- Against LHP he hit .285 (35-for-123) with three HR but 10 of his 13 home runs came off RHP, hitting .255 (93-for-364).
- With the bases loaded he was 4-for-5 (.800) with a double and nine RBI.

#### 2017 continued...

- Hit .261 (29-for-111) in April and .257 (19-for-74) in May before being placed on the 10-day DL with a strained right calf on 5/27 (retro 5/25), missing 28 games...reinstated on 6/27 and hit a combined .320 (33-for-103) for the remainder of June and through July...hit .231 (25-for-108) in August and .242 (22-for-91) in September.
- Following the season, played in seven games for Toros del Este of the Dominican Winter League and hit .467 with two 2B, four RBI and four runs.

## 2016: Spent the majority of the season with El Paso (AAA) and was named MVP of the Pacific Coast League playoffs during the Chihuahuas' championship title run before making his MLB debut for SD.

- Recalled from ELP on 9/21 vs. ARI and made his ML debut as a pinch runner that same night...made his first ML start the next day on 9/22 vs. SF and made eight starts total, with seven in CF and one in RF
- · Recorded his first ML hit on 9/24 vs. SF with an RBI single in the seventh inning.
- · Recorded his first multi-hit game with a career-high three hits as well as his first ML stolen base on 9/25 vs. SF.
- Hit .304 in 124 games for ELP and led all Triple-A players in 3B (12) and ranked tied for first in the Pacific Coast League with teammate Carlos Asuaje in runs scored (98)...also hit 21 2B, six HR and 55 RBI along with 30 SB
- Named MVP of the PCL playoffs, hitting .350 with three 2B, three 3B, a HR, two SB, eight runs and four RBI.
- · Named to the PCL Post-Season All-Star team.
- Started in center field for World Team for the second consecutive year in MLB's 2016 All-Star Futures Game at Petco Park, batting leadoff and going 1-for-4 with an RBI and two runs scored

# 2015: Split the season between Salem (A) and Portland (AA), hitting a combined .276 (121-for-439) with 27 doubles, nine triples, six home runs, 50 RBI, 73 runs scored and 39 stolen bases in 110 games played.

- Began the season with SAL, hitting .282 (51-for-181) in 46 games before earning a promotion to POR on 6/22.
- Selected to play in MLB's 2015 All-Star Futures Game, starting in center field for the World Team.
- On 9/6 hit for the cycle for POR, going 4-for-5 with five RBI.
- Following the season, played for Este in the Dominican Winter League, hitting .218 (17-for-78) in 25 games.

# 2014: Hit a combined .293 (123-for-420) with 25 doubles, five triples, 12 home runs, 59 RBI, 65 runs scored and 42 stolen bases in 115 total games played between Greenville (A) and Salem (A).

- Began the season with GVL, hitting .286 (106-for-370) with 35 extra-base hits, 45 RBI, 61 runs scored and 39 stolen bases in 99 games before earning a promotion to SAL, where he hit .340 across 16 games.
- · Named an Organization All-Star for the Red Sox by MiLB.com following the season.

# 2013: Spent the entire season with Lowell (A), playing in 49 games total and hitting .270 (50-for-185) with 11 extra-base hits, 21 RBI, 29 runs scored and 18 stolen bases.

 Had a streak of 27-straight games reaching base from 6/19-7/18, hitting .292 (28-for-96) over that streak...tied for the longest on-base streak in the New York-Penn League.

# 2012: Made his professional debut with the DSL Red Sox (R), hitting .285 (74-for-260) with 21 extra-base hits, 45 RBI and 49 runs scored with 33 stolen bases in 68 games played.

- Ranked third in the DSL in stolen bases...named a DSL All-Star after the season.
- In his first professional game, went 3-for-5 with a triple, home run and six RBI on 6/2.

#### **PERSONAL**

Manuel Margot Gomez...is the son of Emmanuel...has nine brothers and two sisters...three of his brothers also signed minor league deals in the states: Emilio (LAD), "Junior" (CLE) and Pedro (OAK)...he and his wife, Rachell, have one son, Diamond Manuel Margot...his main hobbies include listening to music and horseback riding...if he was not a professional baseball player he would be pursuing a career in soccer...signed with the Red Sox as an international free agent on July 2, 2011 by Red Sox scouts Manny Nanita and Craig Shipley.

	MANUEL MARGOT'S CAREER BATTING RECORD																			
YR	CLUB	AVG	G	AB	R	Н	2B	3B	HR	RBI	SH	SF	HP	BB	SO	SB	CS	OBP	SLG	Е
2012	DSL Red Sox (R)	.285	68	260	49	74	10	7	4	45	0	5	8	36	25	33	9	.382	.423	3
2013	Lowell (A)	.270	49	185	29	50	8	2	1	21	5	3	1	22	40	18	8	.346	.351	4
2014	Greenville (A)	.286	99	370	61	106	20	5	10	45	4	0	2	37	49	39	13	.355	.449	2
	Salem (A)	.340	16	50	4	17	5	0	2	14	1	2	1	2	5	3	2	.364	.560	0
2015	Salem (A)	.282	46	181	35	51	6	5	3	17	2	3	1	11	15	20	5	.321	.420	3
	Portland (AA)	.271	64	258	38	70	21	4	3	33	0	2	1	21	36	19	8	.326	.419	2
2016	El Paso (AAA)	.304	124	517	+98	157	21	*12	6	55	5	4	4	36	64	30	11	.351	.426	5
	SAN DIEGO	.243	10	37	4	9	4	1	0	3	0	0	0	0	7	2	0	.243	.405	0
2017	SAN DIEGO	.263	126	487	53	128	18	7	13	39	1	4	2	35	106	17	7	.313	.409	3
	El Paso (AAA)@	.150	5	20	1	3	0	1	0	4	0	0	0	3	4	2	0	.261	.250	1
2018	SAN DIEGO	.245	141	477	50	117	26	8	8	51	1	7	2	32	88	11	10	.292	.384	3
Major	League Totals	.254	277	1001	107	254	48	16	21	93	2	11	4	67	201	30	17	.300	.397	6
Minor	League Totals	.287	471	1841	315	528	91	36	29	234	17	19	18	168	238	164	56	.349	.423	20

\*Led league +Tied for league lead @Rehab assignment

### **CAREER TRANSACTIONS**

2011......Signed by the Boston Red Sox as an international free agent, July 2

2015.......Acquired by the San Diego Padres along with INF Javier Guerra, INF Carlos Asuaje and LHP Logan Allen from the Boston Red Sox in exchange for RHP Craig Kimbrel. November 13.



# PHIL MATON RIGHT-HANDED PITCHER

BORN: March 25, 1993 in Paducah, KY

@PhilMaton7

88

BATS/THROWS: R/R HEIGHT/WEIGHT: 6-2/206
OPENING DAY AGE: 26 SERVICE TIME: 1.107

RESIDENCE: Chatham, IL

ACQUIRED: Signed as a 20th-round selection in the 2015 First-Year Player Draft

#### **CAREER**

2018: Maton (pronounced: MAY-tohn, as in "on deck") spent most of the season with SD, making 45 relief appearances out of the SD bullpen.

- Began the season with El Paso (AAA) but did not make an appearance before being recalled by SD on 4/4.
- In his first 15 appearances (4/5-5/12) had a 0.56 ERA (1 ER, 16.0 IP) with 17 SO against seven BB.
- Fanned a career-high five batters and worked a career-high 2.2 innings on 4/11 at COL.
- Placed on the 10-day DL on 5/13 with a right lat strain...made six rehab appearances between Lake Elsinore (A) and San Antonio (AA), missing 35 games before being reinstated on 6/21.
- Made two appearances for SD before being optioned to ELP on 6/24...recorded six relief appearances for ELP, owning a 2.84 ERA
- First ML Win: June 21, 2017 at CHC

against 19 BB.

QUICK HIT

Became the first player selected by the Padres in the 2015 draft class to make his

big league debut (June 11, 2017 vs. KC).

a 2.77 ERA (15 ER, 48.2 IP) with 54 SO

In 46 career games at Petco Park, owns

- First ML Save: June 17, 2017 at MIL
- before recalled by SD on 7/9, remaining with the big-league club for the rest of the season.

  Prior to the All-Star break, owned a 2.49 ERA (6 ER, 21.2 IP) in 20 appearances with no HR...following the All-Star
- break, had a 5.96 ERA (17 ER, 25.2 IP) in 25 games, allowing three HR.

  Had a 3.71 ERA (11 ER, 26.2 IP) at home, and in 46 career games at Petco Park, owns a 2.77 ERA (15 ER, 48.2
- IP) with 54 SO against 19 BB.
  Nicknamed "Spin Rate" on the back of his jersey for Players' Weekend, led SD with an average spin rate of 2,634
- Relied on two primary pitches: four-seamer (61.6%) and slider (38.4%).

revolutions per minute (min. 200 pitches thrown).

# 2017: Split the season between El Paso (AAA) and SD, making his ML debut on 6/11 vs. KC and becoming the first player selected by the Padres in the 2015 Draft to make the big leagues.

- At the time of his call-up to the big-league squad on 6/11, he ranked tied for the Pacific Coast League lead with 13 saves in 13 opportunities and pitched to a 2.84 ERA (8 ER, 25.1 IP) with 31 SO against nine BB...did not allow a run over his final nine appearances and 10.1 IP for ELP.
- Tossed a perfect eighth inning against the heart of the Royals' order on 6/11 in the seven-pitch big league debut.
- Began his ML career with an 8.1-scoreless inning streak in his first 10 relief appearances from 6/11-30 with 11 SO against no walks and limiting opposing hitters to .167 overage.
- During the scoreless streak, earned his first ML save on 6/17 at MIL and his first ML win on 6/21 at CHC.
- Allowed six runs (all earned) over his next four outings and 3.2 IP (14.73 ERA) from 7/2-9...responded by allowing
  just one earned run over his next 10 outings and 10.2 IP from 7/14-8/4 (0.84 ERA).
- Earned his second big league win on 7/21 at SF in SD's 12-9 extra-inning victory, tossing a career-high-tying 2.0
  IP and allowing no hits across just 17 pitches.
- Allowed seven runs (all earned) over his four outings and 3.1 IP from 8/5-12, but closed the season allowing just eight runs (six earned) over his final 17.0 IP and 18 outings from 8/14 to 10/1.
- Posted a 1.57 ERA (4 ER, 23.0 IP) at Petco Park as opposed to a 7.20 ERA (16 ER, 20.0 IP) on the road.
- Righties hit just .211 (20-for-95) off him while lefties hit .300 (21-for-70).
- Held the opposition to a .229 (8-for-35) average with RISP and a .167 (2-for-12) average in extra-innings.

2016: Split the season between Fort Wayne (A), Lake Elsinore (A) and El Paso (AAA), pitching to a combined 5-3 record with a 1.74 ERA (10 ER, 52.2 IP) and 78 SO against 11 BB while limiting opponents to a .173 batting average in 38 relief appearances.

- Converted all three of his save opportunities in three of ELP's six postseason victories during their Pacific Coast League title run...scoreless in all four of his outings, allowing just three hits in 4.1 IP.
- Missed some time with FW while on the seven-day DL from 4/9-5/10.

2015: Made his professional debut with Tri-City (A), pitching to a 4-2 record with a 1.38 ERA (5 ER, 32.2 IP) and 58 SO to five BB while limiting opponents to a .192 batting average in 23 relief appearances.

- Named to the Northwest League Short-Season All-Star Team by Baseball America.
- Following the season, was tabbed as the 26th-best prospect in the Padres farm system by MLB.com.

#### **PERSONAL**

Phillip Louis Maton III...son of Phil and Ellen...has three brothers, Marc, who ran track and field at Southeast Missouri State, Nick, who is in the Phillies minor league system, and Jake, who is committed to play baseball at Coastal Carolina University...attended Louisiana Tech University where he led Conference USA and LA Tech with 90 strikeouts on the season in his senior year...ranked second-all time in LA Tech baseball history in strikeouts (324) while ranking in the top 10 in career wins (21) and appearances as a pitcher (67)...named to the Second Team All-Conference by Conference USA in 2015...named First Team All-Western Athletic Conference in 2013 by CollegeSportsMadness. com and the league's 10 coaches...also during the 2013 season, led the WAC in strikeouts while ranking second in ERA...ranked among the top 50 Division I pitchers in the country that same year...attended Glenwood High School (IL) where he led the Titans to a state title and was named 3A Championship Player of that game...his hobbies include golfing and fishing...his all-time favorite baseball player is Nolan Ryan...favorite movie is *Top Gun*.

				PHIL	MAT	ON'	S CAI	REEF	RPITCH	IING	REC	ORD							
YR	CLUB	W-L	ERA	G	GS	CG	SHO	sv	IP	Н	R	ER	HR	НВ	BB	SO	WP	BK	AVG
2015	Tri-City (A)	4-2	1.38	23	0	0	0	6	32.2	23	6	5	0	0	5	58	1	0	.192
2016	El Paso (AAA)	1-0	1.50	5	0	0	0	1	6.0	1	1	1	1	0	2	12	0	0	.053
	Lake Elsinore (A)	3-2	1.91	25	0	0	0	9	33.0	17	9	7	2	0	8	47	3	0	.149
	Fort Wayne (A)	1-1	1.42	8	0	0	0	1	12.2	14	3	2	0	0	1	19	1	0	.269
2017	El Paso (AAA)	1-1	2.84	23	0	0	0	13	25.1	22	10	8	1	0	8	31	1	0	.234
	SAN DIEGO	3-2	4.19	46	0	0	0	1	43	41	23	20	10	1	14	46	0	0	.248
2018	SAN DIEGO	0-2	4.37	45	0	0	0	0	47.1	50	25	23	3	2	23	55	4	0	.269
	El Paso (AAA)	0-0	2.84	6	0	0	0	2	6.1	5	2	2	0	1	1	10	0	0	.200
	San Antonio (AA)@	0-0	1.59	5	0	0	0	0	5.2	5	1	1	1	0	1	7	0	0	.227
	Lake Elsinore (A)@	0-0	0.00	1	0	0	0	0	1.0	2	0	0	0	0	1	2	0	0	.400
Mino	League Totals	10-6	1.91	96	0	0	0	32	122.2	89	32	26	5	1	27	186	6	0	.197
Major	League Totals	3-4	4.28	91	0	0	0	1	90.1	91	48	43	13	3	37	101	4	0	.259
*Led le	ague +Tied for league	e lead	@Rehab a	assignm	ent														

#### **CAREER TRANSACTIONS**

2015......Signed by the San Diego Padres as a 20th-round selection in the First-Year Player Draft, June 16.



### **KYLE MCGRATH LEFT-HANDED PITCHER**

@kylemcgrath35

QUICK HIT

Diego by MiLB.com (2016)

Best Relief Pitcher in 2016

• MLB Debut: July 30, 2017 vs. PIT

Named an Organization All-Star for San

· Earned the MiLB.com Fans' Choice for

BATS/THROWS: L/L

HEIGHT/WEIGHT: 6-1/189 **OPENING DAY AGE: 26** SERVICE TIME: 0.078

BORN: July 31, 1992 in Louisville, KY

RESIDENCE: Louisville, KY

ACQUIRED: Signed as a 36th-round selection in the 2014 First-Year Player Draft

### **NON-ROSTER INVITEE**

### **CAREER**

2018: Made his first-career Opening Day roster before spending the majority of the season with El Paso (AAA).

- Held opponents scoreless in three of his four ML outings (4.50)
- Optioned to ELP on 4/3...recalled by SD on 4/13 before being optioned to ELP on 4/17, where he remained for the rest of the
- Tossed a career-high-tying 2.0 IP on 4/15 vs. SF (also, 8/9/17 at CIN).
- · ML hitters were just 3-for-15 (.200) against him...lefties were just 1-for-8 (.125).
- In his 43 appearances for ELP, posted a 7-3 record and a 2.75 ERA (16 ER, 52.1 IP) with 42 SO against 18 BB...
- his seven wins set a career high. • Did not allow a run over a span of 12 consecutive games from 5/19-6/26.
- Designated for assignment by SD on 5/27...outrighted to ELP on 6/2.
- After the All-Star break, went 4-1 over 16 appearances with a 1.00 ERA (2 ER, 18.0 IP) and limited opponents to a .164 average.
- Tossed a season-high 3.0 IP on 8/15, allowing just one hit to earn the winning decision.
- · His nine holds finished the season tied for fifth-most in the Pacific Coast League.
- Appeared in three postseason games for ELP, giving up three earned runs in 3.1 IP.
- Relied on three pitches: changeup (50%), four-seamer (48.5%) and curve (1.5%).

#### 2017; Split the season between San Antonio (AA), El Paso (AAA) and SD, making his ML debut on 7/30 vs. PIT.

- Began the season with SA and made 20 relief appearances, going 1-1 with a 2.66 ERA (7 ER, 23.2 IP) with 27 SO to four BB.
- Received his first call-up to the majors on 7/27 and made his ML debut on 7/30 vs. PIT, tossing a scoreless seventh inning and striking out two of the three batters he faced.
- Made four more appearances for SD before being optioned to ELP on 8/22, where he tossed four scoreless outings in his five total appearances, allowing just one run and limiting the opposition to a .143 average.
- Recalled to SD on 9/1 and was scoreless in 10 of his 12 appearances form 9/1-10/1, posting a 1.46 ERA (2 ER, 12.1 IP).
- On the season for SD he posted a 2.84 ERA (6 ER, 19.0 IP) in 17 relief appearances and limited opposing hitters
- Posted a 3.68 ERA (3 ER, 7.1 IP) at Petco Park as opposed to a 2.31 ERA (3 ER, 11.2 IP) on the road.
- Posted a 1.86 ERA (2 ER, 9.2 IP) against NL West opponents.
- Left-handed hitters hit just .167 (4-for-24) while right-handers hit .233 (10-for-43).

### 2016: Split the season between Lake Elsinore (A), San Antonio (AA) and El Paso (AAA), posting a combined 2-2 record with a 0.93 ERA (7 ER, 67.2 IP) and 78 SO to 10 BB while limiting opponents to a .174 batting average in 45 appearances.

- Made six relief appearances for ELP during their Pacific Coast League title run, posting a 1.04 ERA (1 ER, 8.2 IP) in six games with 10 SO to two BB.
- Appeared in the Triple-A National Championship for the Chihuahuas against the Scranton/Wilkes-Barre RailRiders, pitching a scoreless eighth inning.
- Earned the MiLB.com Fan's Choice award for Best Relief Pitcher.
- Named an Organizational All-Star for San Diego by MiLB.com.

2015: Split his first professional season between Fort Wayne (A) and San Antonio (AA), pitching to a combined 3-1 record with a 2.17 ERA (17 ER, 70.2 IP) and 81 SO against nine BB in 42 games.

2014: Made his professional debut with the AZL Padres (R), going 1-1 with a 0.79 ERA (2 ER, 22.2 IP) and 22 SO to six BB in 13 games.

### PERSONAL

Kyle Daniel McGrath...son of James and Melissa McGrath...he and his wife, Jessica, welcomed their baby boy, Cooper, into the world this past offseason...he has two siblings, Kaitlyn and Kolin...attended University of Louisville (KY) where he pitched two scoreless relief outings in the NCAA Regional and two shutout innings in the victory over Kentucky in the title game (2014)...attended Eastern Kentucky University before transferring to Louisville, where he played one season...earned an All-State honorable mention at Butler Traditional High School (KY), including All-Regional and All-District honors...set the single-game state tournament record with 16 strikeouts against Boone County in his senior year at Butler Traditional.

			K١	LE M	ICGR	ATI	H'S C	ARE	ER PIT	CHIN	G RE	COF	SD.						
YR	CLUB	W-L	ERA	G	GS	CG	SHO	sv	IP	Н	R	ER	HR	НВ	ВВ	so	WP	BK	AVG
2014	AZL Padres (R)	1-1	0.79	13	0	0	0	2	22.2	8	3	2	0	1	6	22	1	0	.110
2015	San Antonio (AA)	0-1	18.00	1	0	0	0	0	2.0	5	4	4	0	0	1	2	1	0	.455
	Fort Wayne (A)	3-0	1.70	41	0	0	0	3	68.2	56	15	13	3	2	8	79	1	0	.219
2016	Lake Elsinore (A)	1-0	0.00	11	0	0	0	0	17.1	8	1	0	0	1	1	26	1	0	.138
	El Paso (AAA)	0-0	0.00	1	0	0	0	0	1.2	1	2	0	0	0	1	2	0	0	.143
	San Antonio (AA)	1-2	1.29	33	0	0	0	1	48.2	32	8	7	4	2	8	50	1	1	.188
2017	SAN DIEGO	0-0	2.84	17	0	0	0	0	19.0	14	6	6	2	0	6	16	1	0	.209
	El Paso (AAA)	0-0	1.50	5	0	0	0	0	6.0	3	1	1	1	1	0	5	0	0	.143
	San Antonio (AA)	1-1	2.66	20	0	0	0	0	23.2	16	10	7	2	1	4	27	0	0	.182
2018	SAN DIEGO	0-0	4.50	4	0	0	0	0	4.0	3	2	2	2	0	3	4	0	0	.200
	El Paso (AAA)	7-3	2.75	43	0	0	0	0	52.1	42	19	16	6	0	18	42	3	1	.219
Mino	r League Totals	14-8	1.85	168	0	0	0	6	243.0	171	63	50	16	8	47	255	8	2	.195
Major	r League Totals	0-0	3.13	21	0	0	0	0	23.0	17	8	8	4	0	9	20	1	0	.207

\*Led league +Tied for league lead @Rehab assignment

### **CAREER TRANSACTIONS**

2014......Signed by the Padres as a 36th-round selection in the First-Year Player Draft, June 30.



# FRANCISCO MEJÍA

@FranMejia95

27

BATS/THROWS: S/R OPENING DAY AGE: 23 HEIGHT/WEIGHT: 5-8/190 SERVICE TIME: 0.062

BORN: October 27, 1995 in Bani, Dominican Republic

RESIDENCE: Bani, Dominican Republic

ACQUIRED: From CLE in exchange for LHP Brad Hand and RHP Adam Cimber, July

19, 2018

### CAREER

2018: Split the season between Columbus (AAA), El Paso (AAA), CLE and SD...acquired by SD from CLE on 7/19 in exchange for LHP Brad Hand and RHP Adam Cimber.

- Began the season with Columbus (AAA) and appeared in 79 games, making 40 starts at catcher, 19 in LF and five in RF... slashed .279/.328/.426 with 22 doubles, seven HR, 45 RBI and 32 runs scored.
- Earned International League Mid-Season All-Star honors and was named IL Player of the Week on 7/1.
- Selected to the World roster for the SiriusXM All-Star Futures game for the third consecutive year.
- Recalled by CLE on 7/14 and went 0-for-2 with two walks as the DH that same day vs. NYY before being optioned to Columbus the next day.
- Acquired by SD on 7/19 and optioned to ELP...made 26 starts at catcher for the Chihuahuas and slashed .328/.364/.582, hitting safely in 24 of his 31 games played.
- Hit safely in 15 of his last 17 games with ELP from 8/12-9/3, slashing .356/.368/.712 with six doubles, one triple, six HR, 18 RBI and 16 runs scored.
- Recalled by SD on 9/4 and made 10 starts behind the dish and one as the DH, slashing .185/.241/.389 with a 1.000 fielding percentage (no errors in 107 total chances).
- Hit his first two career ML home runs on 9/6 at CIN, becoming the first Padre to ever hit a home run in his first two at-bats in his first start with SD...he became the second Padre in club history to homer in two of his first three at-bats with the team (also: Seth Smith, two HR in 2014)...in the last 10 years, he's one of just four players to homer in each of his first two at-bats in his first start with a team (PHI Daniel Nova in 2017, CLE George Kottaras in 2014 and DET Jhonny Peralta in 2010).
- Slashed .163/.226/.265 over his remaining 18 games with 17 SO against three BB.
- Hit a walk-off grand slam in the bottom of the ninth inning on 9/16 vs. TEX, becoming the second rookie in Padre history to ever hit a walk-off GS (first: Everth Cabrera on 8/9/09 vs. NYM) and the seventh Padre overall to ever hit a walk-off GS (last: Derek Norris on 5/29/15 vs. PIT)...the only other rookie to hit a walk-off GS in 2018 was CHC's David Bote on 8/12 vs. WSH.

### **OUICK HITS**

- Entered 2019 rated as the No. 26 overall prospect by MLB Pipeline, No. 29 by ESPN.com and No. 32 by Baseball America.
- Among prospect rankings in the Padres system entering 2019, he was rated No. 3 by ESPN.com and No. 4 by Baseball America and MLB Pipeline.
- Also entered 2019 rated as the No. 2 catching prospect overall by MLB Pipeline and No. 3 by Baseball America.
- Became the first Padre to hit a HR in his first two at-bats in his first start on 9/6/18 and one of just four in MLB since 2008 to homer in each of his first two at-bats in his first start with a team.
- Hit safely in 50 consecutive games in 2016, the longest hitting streak in the minors since 1954 and tied for the fourth longest in minor league history.
- Selected to the World roster for the SiriusXM All-Star Futures Game three times from 2016-18.
- 2017 Eastern League Rookie of the Year and Baseball America Minor League All-Star
- ML Debut: September 1 at DET (Game 2)
- First ML Hit: September 4, 2017 at CHW, single off James Shields
- First ML Home Run: September 6, 2018, solo off Luis Castillo
- Following the season, played in 19 games for the Dominican Winter League champion Estrellas de Oriente, their first championship in more than half a century.
- Entered 2019 rated as the No. 26 overall prospect by MLB Pipeline, No .29 by ESPN.com and No. 32 by Baseball America.
- Among prospect rankings in the Padres system entering 2019, he was rated No. 3 by ESPN.com and No. 4 by Baseball America and MLB Pipeline.
- Also entered 2019 rated as the No. 2 catching prospect overall by MLB Pipeline and No. 3 by Baseball America.

# 2017: Spent the majority of the season with Akron (AA), earning Eastern League Rookie of the Year honors... also got his first taste of ML action, appearing in 11 games for CLE.

- Hit .297 (103-for-347) for AKR with 21 doubles, two triples, 14 HR, 52 RBI, 52 runs scored and seven steals across 92 games played.
- Named EL Rookie of the Year and earned EL Mid-Season and Post-Season All-Star honors in his first year at the Double-A level.
- Finished sixth in the EL in average, eighth in SLG (.490) and OPS (.835)...led all EL catchers in assists and threw out 30 percent (18-of-60) of potential basestealers.

#### 2017 continued...

- Earned TL Player of the Week honors for the week ending on 6/11, hitting .609/.640/1.391 with five multi-hit efforts, including two career-high four hit games on 6/7 and 6/11.
- Selected to the World roster for the SiriusXM All-Star Futures game for the second consecutive year.
- Hit .352 (32-for-91) off LHP and .299 (29-for-97) with RISP.
- Had 33 hits over an 18-game span (5/26-6/7).
- Hit .361 (30-for-83) in June with six HR, 19 RBI and 18 runs scored in 22 games.
- Recalled by CLE on 9/1 and made his ML debut in the night game of a doubleheader as a PH.
- Made his first defensive appearance at catcher on 9/3 and started at DH at CHW on 9/4.
- Made three appearances at catcher for CLE...was 1-for-7 as a PH and collected his first hit on 9/4 at CHW, a single
  off James Shields (his lone start at DH in September).
- Named an MiLB.com Organization All-Star for CLE and was named to the Baseball America Postseason Double-A All-Star team.

## 2016: Split the season between Lake County (A) and Lynchburg (A) and hit a combined .342 (139-for-407) with 29 doubles, 4 triples, 11 HR, 80 RBI and 63 runs across 102 games.

- Hit safely in 50 consecutive games from 5/27-8/13, the longest hitting streak in the minors since 1954 and tied for fourth longest in minor league history.
- Led all CLE farmhands in average and OPS (.896) and ranked fifth in RBI and hits...his .342 average was also fifth-highest in the minors (min. 400 plate app).
- Selected to the World roster for the SiriusXM All-Star Futures game.
- Hit .333 (92-for-276) vs. RHP with 19 doubles, three triples, seven HR, 47 RBI compared to a .359 (47-for-131) clip vs. LHP with 10 doubles, one triple, four HR & 33 RBI (.932 OPS).
- Hit .419 (39/93) in June with seven doubles, six HR and 22 RBI in 23 games on his way to Topps June Player of the Month honors.
- Named an MiLB.com Organization All-Star for CLE and entered 2017 as the top organizational prospect and best hitter for average in the system according to Baseball America.

### 2015: Appeared in 109 of Lake County's (A) 137 games...his 53 RBI were second-most among Captains players.

 Entered 2016 ranked as the 10th-best prospect and Best Defensive Catcher in the CLE organization by Baseball America.

# 2014: Started 52 games at catcher for Mahoning Valley and hit .319 (23-for-72) with RISP with six doubles, two triples, one HR and 33 RBI.

• Led MV in hits (70), triples (4) and total bases (101).

2013: Signed as a non-drafted free agent in July and made his professional debut with the AZL Indians, leading the club in average (32-for-105), nine doubles, a triple, 4 HR, 24 RBI and a .872 OPS (.348 OBP/.524 SLG).

### **PERSONAL**

Franisco Jose Mejía...married to Sorivel and the couple has a son, Francisco Miguel, and a daughter, Sorianny... studied at Las Carreras de Bani...idolizes Robinson Canó and Manny Ramirez.

			F	RAN	CISC	:O M	EJÍ/	4'S	CAR	EER	BAT	TING	i RE	COR	D					
YR	CLUB	AVG	G	AB	R	Н	2B	3B	HR	RBI	SH	SF	HP	ВВ	so	SB	CS	OBP	SLG	Е
2013	AZL Indians (R)	.305	30	105	16	32	9	1	4	24	1	0	2	5	18	3	1	.348	.524	2
2014	Mahoning Valley (A)	.282	66	248	32	70	17	4	2	36	0	3	5	18	47	2	4	.339	.407	11
2015	Lake County (A)	.243	109	391	45	95	13	0	9	53	5	2	10	38	78	4	1	.324	.345	14
2016	Lake County (A)	.347	60	239	41	83	17	3	7	51	1	3	1	15	39	1	0	.384	.531	4
	Lynchburg (A)	.333	42	168	22	56	12	1	4	29	0	2	1	13	24	1	2	.380	.488	5
2017	CLEVELAND	.154	11	13	1	2	0	0	0	1	0	0	0	1	3	0	0	.214	.154	0
	Akron (AA)	.297	92	347	52	103	21	2	14	52	1	6	5	24	53	7	2	.346	.490	5
2018	CLEVELAND	.000	1	2	0	0	0	0	0	0	0	0	0	2	0	0	0	.500	.000	0
	SAN DIEGO	.185	20	54	6	10	2	0	3	8	0	0	1	3	19	0	0	.241	.389	0
	Columbus	.279	79	305	32	85	22	1	7	45	4	3	6	18	58	0	0	.328	.426	0
	El Paso (AAA)	.328	31	122	22	40	8	1	7	23	0	2	1	7	25	0	0	.364	.582	1
Minor	League Totals	.293	509	1925	262	564	119	13	54	313	12	21	31	138	342	18	10	.347	.452	42
Major	League Totals	.174	32	69	7	12	2	0	3	9	0	0	1	6	22	0	0	.250	.333	0

\*Led league +Tied for league lead @Rehab assignment

### **CAREER TRANSACTIONS**

2012......Signed by the Cleveland Indians as an international free agent in the First-Year Player Draft, July 2.

2018......Acquired by the San Diego Padres from the Cleveland Indians in exchange for LHP Brad Hand and RHP Adam Cimber, July 19.



# SETH MEJIAS-BREAN

@smejiasb5

HEIGHT/WEIGHT: 6-2/216

**QUICK HITS** 

· His 32 XBH in 2018 were the most he's

with SEA, 2013-14 with CIN)

had since his 34 in 2014

MiLB.com Organization All-Star (2018

**78** 

BATS/THROWS: R/R OPENING DAY AGE: 27

OPENING DAY AGE: 27 SERVICE TIME: 0.000
BORN: April 5, 1991 in Tucson, AZ

RESIDENCE: Chandler, AZ

ACQUIRED: Signed as a minor league free agent: November 9, 2013

### **NON-ROSTER INVITEE**

#### **CAREER**

2018: Mejias-Brean (pronounced: meh-HE-as BREEN) split the season between Tacoma (AAA) and Arkansas (AA), hitting 10 HR and logging 56 RBI in 129 games, en route to being named a SEA Organization All-Star by MiLB.com.

- After being promoted to TAC on 5/15, hit .266 (93-for-350) and owned a .348 OBP with 42 BB...logged the sixth-most hits (93) and RBI (44) on the club.
- His .336 OBP between the teams was his highest since he posted a .352 OBP in 2015 with Pensacola (AA).
- Started all 119 games in which he played (all at 3B), and his 1,038.0 innings played were the second-most he's logged in a season (1,152.0 in 2014).
- · His SEA MiLB.com Organization All-Star honor was the third time he's received such an award (2013-14 with CIN).

# 2017: Began the season with Louisville (AAA) and was acquired by SEA from CIN on 5/1...split the remainder of the season between Tacoma (AAA) and Arkansas (AA).

- Owned a .328 OBP between the three clubs, accruing 32 BB.
- With TAC, hit .271 (19-for-70) with six doubles, one triple, one HR, seven RBI and seven walks.
- Shelved on the seven-day DL with a sprained right wrist (6/5-21)...spent the remainder of the season with ARK.

### 2016: Appeared in 127 games with Louisville (AAA), playing 19 at 1B (15 starts) and 102 at 3B (98 starts).

2015: Spent the entire season with Pensacola (AA), appearing in 122 games with a career-high nine stolen bases.

- With RISP, hit .287 (33-for-115) with eight doubles, two triples, one HR and 44 RBI.
- · Hit .250 versus left-handers and .246 against righties.
- · Recorded five triples, tying his career high set in 2014.

# 2014: Named a CIN Organization All-Star by MiLB.com for the second straight season, appearing in a combined 134 games between Bakersfield (A) and Pensacola (AA).

- Between BAK and PEN, hit .270 with a .368 OBP and logged a career-high 14 HR, 79 runs scored and 76 BB.
- In his 69 games with BAK before his promotion, hit .300 (80-for-267) with a .396 OBP and .476 SLG.

## 2013: Split the campaign between Dayton (A) and Bakersfield (A)...received the Chief Bender Award as the CIN Minor League Player of the Year and was named an Organization All-Star by MiLB.com.

- Named Midwest League Player of the Week from 7/15-7/22.
- Logged a career-high 150 hits, 82 RBI and 36 doubles between the two clubs.

# 2012: Made his professional debut with Billings (R) and was named a Pioneer League All-Star after hitting .313 (56-for-179) with 12 doubles, two triples, eight HR and 40 RBI.

Received Pioneer League Player of the Week honors (7/16-23 and 7/23-30).

### **PERSONAL**

Seth Wayne Mejias-Brean...son of Lisa Mejias-Brean and Kevin Brean and has two siblings, Beau and Luke...he and his wife, Haley, have a son, Beckett, born on October 2, 2018...the family has a dog named Cloey...enjoys listening to Justin Timberlake music...his favorite TV show is *Game of Thrones* and his favorite movie is *Step Brothers*... graduated from Cienega (AZ) High School in 2009 where he earned four varsity letters in baseball and three in football and basketball, respectively...spent three seasons with the University of Arizona, where he contributed to their 2012 National Championship, which he considers his biggest baseball accomplishment.

			SE	TH M	EJIA	\S-E	BRE	AN'S	CA	REE	R BA	11TT	IG F	RECO	RD					
YR	CLUB	AVG	G	AB	R	Н	2B	3B	HR	RBI	SH	SF	HP	ВВ	SO	SB	CS	OBP	SLG	Е
2012	Billings (R)	.313	46	179	35	56	12	2	8	40	0	1	2	21	29	6	0	.389	.536	13
2013	Bakersfield (A)	.308	3	13	3	4	1	0	1	3	0	0	0	0	0	1	0	.308	.615	0
	Dayton (A)	.305	127	479	70	146	35	3	10	79	2	3	6	55	83	3	2	.381	.453	11
2014																9				
	Pensacola (AA)	.235	65	226	23	53	7	2	3	22	3	1	2	32	50	1	4	.333	.323	8
2015	Pensacola (AA)	.247	122	405	41	100	18	5	6	53	0	3	4	63	96	9	3	.352	.360	16
2016	Louisville (AAA)	.228	127	435	41	99	18	1	6	45	4	2	8	31	91	5	3	.290	.315	16
2017	Louisville (AAA)	.262	16	61	6	16	1	0	0	1	0	0	2	3	9	0	1	.318	.279	0
	Tacoma (AAA)	.271	19	70	15	19	6	1	1	7	0	0	0	7	13	1	0	.338	.429	2
	Arkansas (AA)	.268	74	291	31	78	8	2	3	42	0	4	6	22	71	4	1	.328	.340	2
2018	Tacoma (AAA)	.266	96	350	45	93	13	3	8	44	0	4	4	42	67	4	2	.348	.389	12
	Arkansas (AA)	.238	33	126	13	30	5	1	2	12	0	0	1	11	28	1	1	.304	.341	0
Minor League Totals 267 797 2902 379 774 132 23 59 393 9 20 35 331 586 42 18 .347 .389													.389	89						
*Led le	ague +Tied for leag	ue lead	@Reh	ab assig	nment															

CAREER TRANSACTIONS

2012......Signed by the Cincinnati Reds as an eighth-round selection in the First-Year Player Draft, July 2.

2017......Acquired by the Seatte Mariners from Cincinnati Reds, May 1.

2018......Signed by the San Diego Padres as a minor league free agent, November 9.



# **BRYAN MITCHELL**

**RIGHT-HANDED PITCHER** 

HEIGHT/WEIGHT: 6-2/215 SERVICE TIME: 3.049

**QUICK HIT** 

• First ML Start: September 12, 2014 at BAL

First ML Win: September 7, 2016 vs. TOR

ML Debut: August 10, 2014 vs. CLE

22

BATS/THROWS: L/R **OPENING DAY AGE: 27** BORN: April 19, 1991 in Reidsville, NC

RESIDENCE: Tampa, FL

ACQUIRED: From NYY along with INF Chase Headley and cash considerations in exchange for OF Jabari Blash: December 12, 2017

### **CAREER**

2018: In his first season with SD, set career highs in starts (11), wins (two), quality starts (three), SO (37) and IP (73.0)...missed 62 games on the DL due to a right elbow impingement.

- · Began the season in the starting rotation, making seven starts from 4/2 to 5/5 and posting an 0-3 record with a 6.47 ERA (23 ER, 32.0 IP) in that time.
- Moved to the bullpen and made five relief appearances from 5/11 to 6/5, posting a 8.27 ERA (15 ER, 16.1 IP).
- · Shelved on the 10-day DL on 6/20 with a right elbow impingement...reinstated on 9/1 after making six rehab appearances (all starts) with Lake Elsinore (A) from 8/2-27, posting a combined 4.13 ERA (13 ER, 28.1 IP) and a 1-3 record with 28 SO against 12 BB.
- On 9/3 at ARI, earned his first win as a Padre and his first since 4/2/17 while with NYY.
- · Tossed a career-high 8.2 shutout IP on 9/24 at SF.
- SD won three of his four starts after his return from the DL, in which he went 2-1 with a 2.19 ERA (6 ER, 24.2 IP).
- SD won three consecutive Mitchell starts (5/5 to 9/11), marking the longest team win streak in his starts in his career.
- As starter, had a 4.61 ERA (29 ER, 56.2 IP), and as a reliever, posted a 8.27 ERA (15 ER, 16.1 IP).
- · Received three-or-more runs of support in just three of his 11 starts (4/23, 9/3 and 9/24)...in those starts, the team went 3-0 and he went 2-0 with a 2.84 ERA (6 ER, 19.0 IP)...his 28 total runs of support as a starter (runs scored while he was in the game) were the fifth-fewest among pitchers with at least 56.2 IP.
- At home, owned a 0-4 record and a 7.55 ERA (33 ER, 39.1 IP) with a .327 opponent clip...on the road, went 2-0 with a 2.94 ERA (11 ER, 33.2 IP) and a .250 opponent average.
- Relied on five pitches: four-seamer (60.1%), curve (18.1%), cutter (15.3%), changeup (6%) and sinker (0.5%).

### 2017: Split the season between NYY and Scranton/Wilkes-Barre (AAA)...over six stints with NYY, went 1-1 with one save and a 5.79 ERA (21 ER, 32.2 IP) in 20 games (one start).

- · Made his first career Opening Day roster (was on the DL on Opening Day in 2016).
- . On 4/30 vs. BAL, tossed a scoreless ninth, moved to first base in the 10th and moved back to pitcher in the 11th inning, playing a position other than pitcher for the first time in his professional career...became the first NYY pitcher to appear at a defensive position in a game since Ron Guidry played one-third of an inning in CF in the resumption of the "Pine Tar Game" on 8/18/83 vs. KC.
- On 6/30 at HOU, earned a 3.0 inning save, his first save of the season and second of his career (first: 6/20/15 vs. DET).
- In 14 games (13 starts) with SWB, went 3-3 with a 3.25 ERA (23 ER, 63.2 IP) and 66 SO against 13 BB.
- Fanned a season-high 11 batters in 7.2 IP on 8/2 vs. Buffalo.

### 2016: Made five appearances (all starts) with NYY while splitting the season between Charleston (A), Tampa (A), Trenton (AA) and Scranton/Wilkes-Barre (AAA).

- Went 1-2 with a 3.24 ERA (9 ER, 25.0 IP) over five starts in his lone stint with NYY (9/6-10/2).
- Held opponents to a .277 (26-for-94) average...was the only pitcher drafted by NYY to make a start for the club in 2016.
- · Earned his first ML win with 5.0 shutout innings on 9/7 vs. TOR...was the third NYY pitcher since 2010 to throw at least 5.0 scoreless innings in his season debut, joining Iván Nova and Alfredo Aceves.
- On 9/28 vs. BOS, threw a career-high 7.0-scoreless IP while allowing just two hits.
- Finished the season with an 11.0-scoreless inning streak...was scoreless in two of his three home starts.
- On 3/31, was diagnosed with grade three turf toe on his left big toe and a fracture of the Sesamoid bone...underwent left foot plantar plate repair and reconstruction on 4/4.
- Placed on the 15-day DL on 4/3, retro (3/31) with a left great toe tear...transferred to the 60-day DL on 5/14 and combined with CSC, TAM and TRN to make four rehab starts from 8/8-23, going 0-1 with a 6.75 ERA (9 ER,12.0 IP)...reinstated from the 60-day DL and optioned to SWB on 8/24.
- Did not record a decision in two starts with SWB, posting a 1.00 ERA (1 ER, 9.0 IP) with 14 SO and two BB.

### 2015: Made 20 appearances (two starts) with NYY and 15 appearances (all starts) with Scranton/Wilkes-Barre (AAA).

- Went 0-2 with one save and a 6.37 ERA (21 ER, 29.2 IP) in 20 appearances (two starts) over four stints with NYY.
- In his season debut in a 6/20 win vs. DET, allowed one earned run in 3.0 IP to earn his first career save.
- Placed on the seven-day concussion DL from 8/18-27.
- Was on the NYY AL Wild Card Game roster vs. HOU but did not pitch.
- Following the season, made five starts for Carolina of the Puerto Rican Winter League, going 1-1 with a 4.15 ERA.

### 2014: Split the season between Trenton (AA), Scranton/Wilkes-Barre (AAA) and NYY.

- Saw his first ML action, going 0-1 with a 2.45 ERA in three appearances (one start) over four stints with NYY.
- Signed to a ML contract and selected to the NYY's 25-man roster on 4/20.
- Made his ML debut and tagged with the loss on 8/10 vs. CLE, tossing 2.0 scoreless IP.
- In nine games (eight starts) with SWB, went 4-2 with a 3.67 ERA (17 ER, 41.2 IP) and 34 strikeouts.
- Began the season with TRN, going 2-5 with a 4.84 ERA (33 ER, 61.1 IP) in 14 games (13 starts).

### 2013: Went 4-11 with a 4.71 ERA (76 ER, 145.1 IP) in 27 games (26 starts) between Tampa (A) and Trenton (AA).

- Tied for fifth among NYY farmhands with 120 strikeouts.
- Spent the majority of the season with TAM, going 4-11 with a 5.12 ERA (72 ER,126.2 IP) in 24 games (23 starts).
- · Added to the Yankees 40-man roster on 11/20.

### 2012: Spent the season with Charleston (A), going 9-11 with a 4.58 ERA (61 ER, 120.0 IP) in 27 games (26 starts).

- His 121 SO ranked third among NYY farmhands...ranked second in the South Atlantic League with a 9.08 SO/9 IP ratio
- Following the season, was named by Baseball America as having the organization's "Best Curveball."

2011: Started 14 games for Staten Island (A), going 1-3 with a 4.09 ERA (28 ER, 61.2 IP)...his 8.61 SO/9.0 IP ratio was third-highest in the New York-Penn League.

2010: In his first professional season, debuted with the GCL Yankees (R), going 2-1 with a 3.67 ERA (17 ER, 41.2 IP) in 10 appearances (nine starts)...transferred to Staten Island (A) on 9/1 and made one start.

#### **PERSONAL**

Bryan Bedford Mitchell...committed to play baseball for the University of North Carolina, but instead signed with NYY... graduated from Rockingham County High School in Reidsville, N.C. in June 2009...was on the baseball team and played right field and DH in games he did not pitch...was named to the North Carolina Baseball Coaches Association All-Star team in 2009...was named the top prospect at the 2008 Atlantic Coast Top Prospect Showcase...honored on All-Conference and All-Area teams...as a junior in 2008, went 8-1 with a 1.67 ERA in 63.0 IP...as a senior in 2009, was 5-2 with a 0.62 ERA in 45.1 IP...has a dog named Kimber...enjoys golfar and his favorite TV shows are *Modern Family* and *Seinfeld.*..his all-time favorite baseball player is Derek Jeter...roots for the Tampa Bay Lightning.

			BR	YAN	MITC	HEL	L'S (	CARI	ER PI	ГСНІ	NG R	ECO	RD						
YR	CLUB	W-L	ERA	G	GS	CG	SHO	sv	IP	Н	R	ER	HR	НВ	BB	SO	WP	BK	AVG
2010	GCL Yankees	2-1	3.67	10	9	0	0	0	41.2	28	24	17	2	3	22	36	5	0	.190
	Staten Island (A)	0-1	6.75	1	1	0	0	0	4.0	7	4	3	0	2	1	3	1	0	.368
2011	Staten Island (A)	1-3	4.09	14	14	0	0	0	61.2	65	34	28	5	5	31	59	10	0	.275
2012	Charleston (A)	9-11	4.58	27	26	0	0	0	120.0	107	74	61	7	8	72	121	18	1	.240
2013	Tampa (A)	4-11	5.12	24	23	1	0	0	126.2	144	83	72	5	6	53	104	23	0	.289
	Trenton (AA)	0-0	1.93	3	3	0	0	0	18.2	14	5	4	0	1	5	16	4	0	.206
2014	Trenton (AA)	2-5	4.84	14	13	0	0	0	61.1	64	36	33	6	0	29	60	6	0	.268
	Scranton/Wilkes-Barre (AAA	4-2	3.67	9	8	0	0	0	41.2	45	18	17	5	0	16	34	4	0	.281
	NEW YORK-AL	0-1	2.45	3	1	0	0	0	11.0	10	3	3	0	2	3	7	0	0	.256
2015	Scranton/Wilkes-Barre (AAA	5-5	3.12	15	15	1	0	0	75.0	63	29	26	1	0	37	61	6	0	.228
	NEW YOR-AL	0-2	6.37	20	2	0	0	1	29.2	37	24	21	4	2	16	29	6	0	.296
2016	Charleston (A)	0-0	9.00	1	1	0	0	0	3.0	3	3	3	2	0	0	2	0	0	.250
	Tampa (A)	0-0	7.71	1	1	0	0	0	2.1	5	3	2	0	0	0	2	0	0	.417
	Trenton (AA)	0-1	5.40	2	2	0	0	0	6.2	6	5	4	1	0	3	6	0	0	.231
	Scranton/Wilkes-Barre (AAA)	0-0	1.00	2	2	0	0	0	9.0	8	2	1	0	1	2	14	0	0	.235
	NEW YORK-AL	1-2	3.24	5	5	0	0	0	25.0	26	13	9	1	0	12	11	0	0	.277
2017	Scranton/Wilkes-Barre (AAA	3-3	3.25	14	13	0	0	0	63.2	59	26	23	1	2	13	66	6	0	.243
	NEW YORK-AL	1-1	5.79	20	1	0	0	1	32.2	42	24	21	2	1	13	17	2	0	.302
2018	SAN DIEGO	2-4	5.42	16	11	0	0	0	73.0	85	45	44	12	2	43	38	1	0	.294
	Lake Elsinore (A)@	1-3	4.13	6	6	0	0	0	28.1	23	19	13	6	3	12	28	7	0	.223
Mino	League Totals	31-46	4.16	143	137	2	0	0	663.2	641	365	307	41	31	296	612	90	1	.254
Major	League Totals	4-10	5.15	64	20	0	0	2	171.1	200	109	98	19	7	87	102	9	0	.292
*Led le	ague +Tied for league	lead @	Rehab a	assignm	ent														

#### **CAREER TRANSACTIONS**

2009.......Selected by the New York Yankees in the 16th round of the First-Year Player Draft, August 17.

2017......Acquired by the San Diego Padres from the New York Yankees along with INF Chase Headley and cash considerations in exchange for OF Jabari Blash, December 12.



# WIL MYERS OUTFIELDER

@wilmyers

4

BATS/THROWS: R/R HEIGHT/WEIGHT: 6-3/212
OPENING DAY AGE: 28 SERVICE TIME: 5.104

BORN: December 10, 1990 in Thomasville, NC

RESIDENCE: Thomasville, NC

ACQUIRED: From TB w/ G. Reyes, J. Castillo & R. Hanigan as part of 11-player, three-team trade that sent B. Smith, C R. Rivera and INF J. Bauers to TB & J. Ross and PTBNL (T. Turner) to WSH: December 18, 2014 CONTRACT STATUS: Signed through 2022 (club option 2023)

#### **CAREER**

2018: Appeared in 83 games and made starts at 3B (36), LF (30), RF (nine) and 1B (two)...missed 70 games across three separate 10-day DL stints.

- Landed on the 10-day DL on 4/4 (retro 4/3) with right arm nerve irritation and missed 15 games...reinstated from the DL on 4/20 and hit safely in four of his seven games (9-for-28, .321), including a career-high-tying four hits on 4/23 at COL, before being placed on the 10-day DL on 4/29 with a strained left oblique.
- Reinstated from the DL on 6/21 after missing 47 games...through his next 33 games through June and July, hit .271 with 10 doubles, one triple, eight HR, 27 RBI and 16 runs.
- Recorded the ninth three-HR game in franchise history on 7/7 at ARI, becoming the eighth Padre to accomplish the feat (Steve Finley did so twice in 1997)...the Padres joined the Red Sox as the only teams in 2018 with two different players who recorded threehomer games (also: INF Christian Villanueva on 4/3 vs. COL)... the Red Sox had three such games (two by Mookie Betts, one by Steve Pearce)...became the first player since 1900 to homer three times in a game which his team lost by double figures.
- Went on to homer in a career-high four consecutive games from 7/7-10, one of just two Padres to homer in four straight in 2018 (also: Hunter Renfroe, 8/5-9)...his six home runs in the four-game
  - (also: Hunter Renfroe, 8/5-9)...his six home runs in the four-game stretch were one shy of a franchise record (Nate Colbert, seven in 1972)...the last Padre to homer six times in four games was Ken Caminiti in 1995.
- Tied for the NL lead with 23 RBI in July (also: CHC Javier Baez and MIL Christian Yelich).
- Placed on the 10-day DL on 8/4 (retro 8/3) with a left foot contusion/bone bruise and missed eight games before being reinstated on 8/13.
- Over his final 39 games from 8/13-9/30, slashed .229/.319/.357 with 12 doubles, two HR, nine RBI and 18 runs scored.
- Converted 13 of his 14 stolen base attempts...his 92.9 stolen base percentage ranked fourth among all ML players with double digit steals.
- Slashed .297/.357/.516 with 17 doubles, five HR, 23 RBI and 24 runs scored in 42 road games compared to a .210/.279/.376 line with eight doubles, six HR, 16 RBI and 15 runs scored in 41 home games.
- Hit .316 (18-for-57) with RISP, .269 (7-for-26) with RISP/2 out and .375 (3-for-8) with the bases loaded.
- Slashed .323/.406/.591 from the seventh inning on compared to a .224/.278/.384 line from innings 1-6.
- Posted a .296 average (29-for-98) in one-run games.
- Hit .303 (36-for-119) in SD wins, while hitting .223 (43-for-193) in losses.
- His highest batting average came against NL West opponents (.272, 49-for-180), including nine of his 11 home runs.
- Took advantage of first pitches and being ahead in the count, hitting .485 (16-for-33) in 0-0 counts, .316 (6-for-19) in 1-0 counts, .500 (9-for-18) in 2-1 counts, .667 (2-for-3) in 3-0 counts and .400 (2-for-5) in 3-1 counts.

# 2017: Led SD in nearly every offensive category, ranking first in games played (155), at-bats (567), runs scored (80), hits (138), doubles (29), home runs (30), RBI (74), walks (70) and stolen bases (20).

- Became just the second Padre to record multiple seasons with at least 25 home runs and 20 stolen bases, joining Ryan Klesko who accomplished the feat in 2000 and 2001.
- His 20 stolen bases in 2017 led all MLB first basemen and his 48 stolen bases since the start of the 2016 season rank second, behind only Paul Goldschmidt's 50 swipes.
- Among all MLB first basemen since the start of 2016, he ranks tied for third in triples (seven), fourth in at-bats (1,166), tied for fifth in games played (312) and runs scored (179), tied for seventh in RBI (168) and extra base hits (120), eighth in doubles (58), total bases (539) and walks (138), tied for eighth in home runs (58) and 10th in hits (293) and multi-hit games (80).
- On 4/11 at COL, he hit a single, a double, a home run and a triple in that order to account for the second cycle in team history in the club's 7,660th all-time game...it was his first career cycle as he had fallen a triple shy of the cycle on seven separate occasions in his career (ELIAS).
- The cycle was the 313th in Major League history, the first of the 2017 MLB season and the eighth by an opponent
  in Coors Field history...it was the 15th total cycle at Coors Field since the park opened in 1995 and the most recent
  since former Padre Matt Kemp on 8/14/15 in the club's 7,444th all-time game.

### QUICK HITS

- Hit the first cycle of the 2017 MLB season, the second in Padres history and the 313th in MLB history on April 11, 2017 at Colorado.
- 2016 National League All-Star for SD at Petco Park...started and batted cleanup, going 1-for-3 with a double.
- 2013 American League Rookie of the Year (TB)
- ML Debut: June 18, 2013 at BOS (Game 1)
- First ML Hit: June 18, 2013 at BOS, single off Felix Doubront (Game 2)
- First ML Home Run: June 22, 2013 at NYY, grand slam off CC Sabathia

#### 2017 continued...

- There were only three cycles in between Myers' and Kemp's in all of MLB... in between Kemp's and Myers' cycles, there were 215 games played by the Friars and a Padre had fallen one hit shy of a cycle on 23 occasions, including 22 times missing the triple...in all, prior to Myers' cycle, a Padre had fallen one hit shy of a cycle 384 times, including 280 times missing the triple (ELIAS).
- Myers' fourth hit was a triple, finishing 4-for-4 at the dish with two RBI and two runs scored...the four hits also tied
  a career high (4x, most recently: 7/5/16 at ARI).
- Enjoyed his best month of the season in April and hit .310 (35-for-113), starting all 27 games for the club and hitting
  safely in 22 of them...his 35 hits were the most in any month in his career and his 20 RBI tied for the second-most
  in any month (33 in June 2016).
- Hit safely in a team-high-tying 11 straight games from 4/9-20 (also: Jose Pirela, 7/9-24), hitting .429 (18-for-42) over the streak...one-game shy of his career-high 12-game hitting streak (2x, 7/13-7/31/13 while with TB and 4/15-27/16 with SD).
- Hit safely in 12 consecutive road games from 4/4-25, matching his career high in his rookie season with TB (7/4-8/9/13).
- On 4/29 at SF, he highlighted the Padres' eight-run top of the sixth inning, the most runs SD had scored in a single
  inning since 5/1/15 vs. COL...he led off the frame with a single and capped it off with a three-run home run, marking
  the second time in his career that he collected two hits in a single inning (also, 4/9/16 at COL in the top of the ninth,
  a home run then a single).
- The following night, hit a go-ahead three-run home run in the top of the 12th inning on 4/30 at SF for his first career homer in extra innings to lead the club to the 5-2 victory.
- Homered in a career-high three consecutive games from 7/21-23 at SF...it was his fifth of six occasions homering
  in consecutive games during the '17 campaign.
- Swiped three bags in the fourth inning on 8/16 vs. PHI...it was the first time in his career he had three steals in a game
  and he became the first Padre to ever steal three bases in a single inning (ELIAS)...he was just the third first baseman
  since 2000 to steal three bases in a game (SD's Ryan Klesko on 5/24/01 and ARI's Paul Goldschmidt on 10/1/16).
- Recorded his fifth-career multi-home run game on 9/9 at ARI in the Padres' 8-7 victory...his .320 career average at
  the end of 2017 against the Diamondbacks is his highest against any club with 60-or-more plate appearances and
  his 37 total hits at Chase Field are his most at any visiting ballpark.
- Hit his career-high 30th home run of the season on 9/30 vs. SF, the first Padre to hit 30-or-more home runs since Chase Headley hit 31 in 2012...he hit six home runs in nine games played at AT&T Park, which is tied with COL's Nolan Arenado's six in nine games in 2015 for the most homers by a visitor in a single season...only Brandon Belt had more homers (eight in 50 games) than Myers at AT&T in 2017.

### 2016: Had a career season, setting career highs in nearly every offensive category in 2016 and named to his first career NL All-Star team.

- Became the first Padre in team history to post a season with 25-or-more doubles, home runs and stolen bases and was
  one of just three in the MLB in 2016 to post those numbers, joining Mookie Betts (42 doubles, 31 homers, 26 stolen
  bases) and Mike Trout (32 doubles, 29 home runs and 30 stolen bases).
- Per STATS, he was one of only three MLB first baseman (based on primary position in season) all-time to have a season
  with 25 doubles, home runs and stolen bases, joining Joe Carter (27 doubles, 32 home runs, 31 SB in 1987) and Jeff
  Bagwell who did so twice in 1997 (40 doubles, 43 home runs, 31 SB) and 1999 (35 doubles, 42 homers, 30 SB).
- Earned NL All-Star honors, hitting .286 (97-for-339) with 19 doubles, two triples, 19 home runs, 60 RBI and 61 runs scored with 15 stolen bases and an .873 OPS over 87 games in the first half of the season.
- Myers started the game for the NL, batting cleanup as the DH and going 1-for-3 with a double in the NL's 4-2 loss to the AL.
- On 6/7 vs. ATL, he hit a game-ending single to give SD a 4-3, his second career walk-off hit and first since 8/3/13 for TB.
- At home, he hit .306 (93-for-304) with 20 doubles, two triples, 18 homers, 58 RBI and 60 runs in 80 games, compared to .210 (62-for-295) with 10 home runs and a .633 OPS in 77 games on the road.
- He set Petco Park single-season records in several categories, including hits (93), home runs (18), RBI (58) and runs (60), along with a .306 average that ranked tops among all players with 250+ at-bats in a single season in downtown San Diego.
- Enjoyed his best month of the season in June when he was named NL Player of the Month after hitting .327 (32-for-98) with 10 doubles, 11 home runs, 33 RBI and 25 runs scored in 26 games.
- His 33 RBI in June led all ML players, as did his 21 extra-base hits while his 75 total bases led all NL players.
- Against right-handed pitching he hit .258 (118-for-457) with 24 doubles, four triples, 20 home runs and 72 RBI with a .791 OPS, while hitting .261 (37-for-142) with eight home runs and an .814 OPS vs. left-handers.
- With runners in scoring position he hit .280 (37-for-132) with seven home runs.

### 2015: Played in 60 games for SD, missing time with two separate stints on the DL.

- Made his second career and second straight Opening Day roster, starting in center field and hitting leadoff Opening Day on 4/6 at LAD.
- Over 23 games in the opening month, he hit .286 (28-98) with four home runs, 15 RBI and 21 runs scored, the
  third-most runs scored in the month of April in franchise history and most since Al Martin scored a franchise-record
  25 runs in April 2000...his 21 runs scored in April were tied for the most in Major League Baseball with St. Louis'
  Matt Carpenter.
- Over his first 32 games he hit .291/.340/.493 (39-for-134) with five home runs, 19 RBI and 28 runs scored before landing on the 15-day DL on 5/19 (retro 5/11) with left wrist tendinitis...missed 28 games before returning on 6/11.
- At the time his first injury took him down, his 28 runs scored from 4/6-5/10 were most in the majors while his 39 hits ranked tied for ninth in MLB and tied for third in the NL.

# தி PLAYERS

#### 2015 continued...

- Over a four-game streak from 4/28-5/2 he scored multiple runs in four-straight games, matching the Padres franchise record...fourth time a Padre scored multiple runs in four-straight and first since Damian Jackson in 2001...only others to do so were Greg Vaughn in 1998 and Bip Roberts in 1990.
- Played in three games (6/11-13) before landing back on the 15-day DL on 6/15 (retro to 6/14) with left wrist tendinitis.
- Underwent surgery on 6/18 to remove a bone spur in his left wrist, performed in Scottsdale, AZ by Dr. Donald Sheridan...transferred to 60-day DL on 8/8.
- · Missed 70 games on the DL before being reinstated on 9/4.
- Played in 25 games from 9/4 through the end of the season, hitting .208 (16-77) with three home runs and 10 RBI.
- Made 56 starts total, with 33 in center field, 19 at first base, three in left field and one in right field...each of his first 28 starts came in center field while 19 of his final 28 starts came at first base.
- Of his 56 starts, 51 came at leadoff...hit .271/.343/.459 with eight HR, 29 RBI and scored 40 runs in the leadoff slot.

#### 2014: The reigning AL Rookie of the Year was limited to 87 games with TB due to a right wrist fracture.

- Sidelined 70 games from 5/5-8/20...started 84 games (76 in RF, 8 at DH)...made two appearances at 1B and one in CF.
- Made his first Opening Day roster on 3/31 vs. TOR...started in right field and went 3-for-5 with a double and two RBI.
   Hit everywhere from first to seventh in the starting lineup during the course of the season...hit leadoff twice for the
- first time in his career on 5/13 at SEA and 5/21 vs. OAK.
  Logged his third career multi-HR game on 4/19 vs. NYY in what was his 104th career game...became one of only four ML players since 2000 to total three multi-HR games in his first 104 career games before turning 24 years old, ioining Laynce Nix. Brad Miller and Ryan Braun.
- From 4/28-5/15, hit .290/.339/.477 (31-for-107) with eight doubles, four home runs and 16 RBI in 26 games.
- · On 5/4 at NYY, hit a three-run, inside-the-park HR off CC Sabathia, the first inside-the-parker in the majors in 2014.
- Became the first visiting player with a grand slam and a inside-the-park HR at new Yankee Stadium...the slam came on 6/23/13, also off Sabathia.
- Began his career with a 13-game hitting streak at Yankee Stadium before going hitless on 9/9...per ELIAS, it was
  the longest streak in road games against the Yankees to begin a career since WSH's Eddie Foster in 1912-13 (17
  games) at Hilltop Park and the Polo Grounds.
- Had a two-RBI sac fly on 9/16 vs. NYY, the first two-run sac fly in Rays history scoring Evan Longoria from third base and James Loney from second base...it was the first two-run sac fly in MLB since LAA Mike Trout on 8/10/12 vs. SEA.

# 2013: Named Jackie Robinson AL Rookie of the Year by the Baseball Writers' Association of America, earning 23 of 30 first-place votes.

- Won the award despite playing only 88 games after his 6/18 call-up...became the first position player to win AL Rookie
  of the Year in fewer than 100 games and the second in MLB history, joining PHI Ryan Howard (2005, 88 games).
- Also recognized as AL Rookie of the Year by Sporting News, AL Outstanding Rookie in the Players Choice Awards, Rays Outstanding Rookie by the Tampa Bay chapter of the BBWAA and was named to Topps All-Rookie Team.
- Led AL rookies in RBI (53), go-ahead RBI (15), doubles (23), extra-base hits (36), on-base percentage (.354) and slugging percentage (.478) and tied LAA's J.B. Shuck for first in total bases (160)...became the first player to lead AL rookies in RBI in less than 90 games since DET's Hoot Evers in 1946 (33 RBI in 81 games).
- After his 6/18 call-up, led the team in doubles, RBI, runs scored (50), OBP (.354) and SLG...the Rays went 56-38 (.596) after his call-up, compared to 36-33 (.522) before it.
- Became just the fifth rookie in the 2000s to lead a postseason-bound team in batting (.294) after the AS break, joining OAK's Yoenis Cespedes in 2012, STL's Albert Pujols, SEA's Ichiro Suzuki in 2001 and SEA Carlos Guillen in 2000.
- Made 68 starts in right field and DH'd 11 times...also started six games in center field in August.
- His first MLB home run was a grand slam off CC Sabathia on 6/23...it made him (22 years, 194 days) the 4th-youngest visiting player to hit a GS at Yankee Stadium (new or original) and the youngest since SEA's Ken Griffey Jr. in 1991.

# 2012: Named the Minor League Player of the Year by *Baseball America*, *USA Today* and Topps, joining Andruw Jones (1996) and Josh Beckett (2001) as the only players to win the award from the three publications in the same season.

- Split the season between Northwest Arkansas (AA) and Omaha (AAA), hitting a combined .314 with 26 doubles, six triples, 37 home runs and 109 RBI in 134 games.
- His 37 home runs were the second-most in minor league baseball, one shy of Darin Ruf, who hit 38 for Reading
  (AA)...his 313 total bases led all minor leaguers while his 109 RBI ranked fourth...his .987 OPS was fifth among
  full-season minor leaguers and was one of six minor leaguers with a .600 or better slugging percentage.
- According to Baseball America, became one of 10 minor leaguers in the past 50 years to hit 35 or more home runs above Class-A before turning 22...only two others matched or exceeded his 37 HR: Arlo Engel (41 for Double-A El Paso in 1963) and Paul Konerko (37 for Triple-A Albuquerque in 1997).
- · At just 21 years old, was the second-youngest player in the Pacific Coast League.
- Collected two hits and drove in three runs for Team USA at the SiriusXM Futures Game at Kauffman Stadium in
  Kansas City on 7/8, in what was his second straight Futures Game appearance...three days later was selected
  the "Star of Stars" for the Pacific Coast League in the Triple-A All-Star Game after recording two hits, including a
  double, with an RBI.
- Entered 2013 rated by Baseball America as the No. 1 prospect, Best Power Hitter and Best Hitter for Average in the Rays system...also ranked the No. 4 prospect in the minor leagues by MLB.com.

### 2011: Spent the entire season with Northwest Arkansas (AA) where he made the conversion from catcher to OF.

- Hit .254 with 23 doubles, one triple, eight home runs, 49 RBI and 50 runs scored in 99 games for the Naturals.
- Spent the majority of the season in right field, where he appeared in 75 games, but also played in 13 games in center field and six games in left field.
- Missed almost a month beginning 5/11 with a serious laceration on his knee and a subsequent infection...suffered
  the injury when he slipped running from his car in the rain.
- Named to the Texas League AS Game and was selected for Team USA at the SiriusXM Futures Game at Chase Field.
- Following the season, played in the Arizona Fall League and hit .360 with five 2B, five 3B, four HR, 18 RBI and 24 runs
  in 23 games for Surprise...finished second in the league in OBP (.481), third in SLG (.674) and third in OPS (1.156).

# 2010: Split the season between Burlington (A) and Wilmington (A), hitting a combined .315 with 37 doubles, three triples, 14 home runs, 83 RBI and 85 walks in 126 games.

 Following the season, was rated by Baseball America as being the second-best prospect in the Royals system, third-best prospect in the Midwest League and fourth-best prospect in the Carolina League.

#### 2009: Selected by KC in the third round of the First-Year Player Draft out of Wesleyan Christian Academy.

- After signing with KC, appeared in a combined 22 games between Idaho Falls (R) and Burlington (A), hitting .369 with seven doubles, two triples, five home runs and 18 RBI.
- Rated by Baseball America as being the top prospect in the Pioneer League following the season.

### **PERSONAL**

William Bradford Myers...married his wife, Maggie, in November 2018...committed to the University of South Carolina before signing with the Royals...graduated from Wesleyan Christian Academy in High Point, N.C. in 2009...finished his senior year batting .532 with 14 home runs and 41 RBI and was named the second-best "Pure Hitter" in the 2009 draft by Baseball America...led his squad to the North Carolina state title as a junior in 2008, pitching to a 10-0 record, including the victory in Game 1 of the best-of-three championship series...originally signed by Royals' scout Steve Connelly.

				W	IL M	YER	s' c	ARE	ER	BAT	TING	RE	COR	D						
YR	CLUB	AVG	G	AB	R	Н	2B	3B	HR	RBI	SH	SF	HP	BB	SO	SB	CS	OBP	SLG	Е
2009	Idaho Falls (R)	.426	18	68	18	29	7	1	4	14	0	2	1	9	15	2	0	.488	.735	1
	Burlington (R)	.125	4	16	1	2	0	1	1	4	0	0	0	0	3	0	0	.125	.438	0
2010	Burlington (A)	.289	68	242	42	70	19	1	10	45	0	2	2	48	55	10	3	.408	.500	4
	Wilmington (A)	.346	58	205	28	71	18	2	4	38	0	1	4	37	39	2	3	.453	.512	1
2011	NW Arkansas (AA)		99	354	50	90	23	1	8	49	2	4	4	52	87	9	2	.353	.393	7
2012	NW Arkansas (AA)		35	134	32	46	11	1	13	30	0	1	1	16	42	4	1	.414	.731	0
	Omaha (AAA)	.304	99	388	66	118	15	5	24	79	0	3	3	45	98	2	2	.378	.554	5
2013	Durham (AAA)	.286	64	252	44	72	13	2	14	57	0	6	2	29	71	7	1	.356	.520	2
	TAMPA BAY	.293	88	335	50	98	23	0	13	53	0	4	1	33	91	5	2	.354	.478	0
2014	TAMPA BAY	.222	87	325	37	72	14	0	6	35	0	2	0	34	90	6	1	.294	.320	4
	Durham (AAA)@		7	24	3	6	1	0	2	6	0	0	0	7	7	3	0	.419	.542	1
2015	SAN DIEGO	.253	60	225	40	57	13	1	8	29	0	0	1	27	55	5	2	.336	.427	0
	El Paso (AAA)@		3	15	4	5	0	0	1	1	0	0	0	0	2	2	0	.333	.533	0
	Lake Elsinore (A)@	.222	3	9	3	2	1	0	0	0	0	0	1	2	2	0	0	.417	.333	0
2016	SAN DIEGO	.259	157	599	99	155	29	4	28	94	0	5	4	68	160	28	6	.336	.461	3
2017	SAN DIEGO	.243	155	567	80	138	29	3	30	74	0	7	5	70	180	20	6	.328	.464	8
2018	SAN DIEGO	.253	83	312	39	79	25	1	11	39	0	1	0	30	94	13	1	.318	.446	6
	Lake Elsinore (A)@	.143	4	14	2	2	0	0	2	3	0	0	0	1	3	0	0	.200	.571	0
	El Paso (AAA)@	.300	5	20	3	6	3	0	1	3	0	0	0	0	7	1	0	.300	.600	0
	r League Totals	.253	630	2363	345	599	133	9	96	324	0	19	11	262	670	77	18	.328	.439	21
Mino	r League Totals	.298	467	1741	296	519	111	14	84	329	2	19	18	246	431	42	12	.387	.523	21

\*Led league +Tied for league lead @Rehab assignment

								ALI	L-ST	AR										
YR	CLUB	AVG	G	AB	R	Н	2B	3B	HR	RBI	SH	SF	HP	ВВ	SO	SB	CS	OB	P SL	G E
2016	NL vs. AL (at SD)	.333	1	3	0	1	1	0	0	0	0	0	0	0	1	0	0	.33	3 .66	67 0
							WIL	.D C	ARD	GA	ME									
YR	CLUB	AVG	G	AB	I	₹	Н	2B	3B	HR	RBI	SH	SF	HP	BB	SO	SB	CS	OBP	SLG
2013	TB at CLE	.250	1	4		0	1	0	0	0	0	0	0	0	0	3	0	0	.250	.250
							D۱۱	/ISI	DN S	ERI	S									
YR	CLUB	AVG	G	AB	F	₹	Н	2B	3B	HR	RBI	SH	SF	HP	BB	SO	SB	CS	OBP	SLG
2013	TB vs. BOS	.063	4	16		0	1	0	0	0	0	0	0	0	1	4	0	0	.143	.063

### **CAREER TRANSACTIONS**

2009.......Signed by the Kansas City Royals as a third-round selection in the First-Year Player Draft.

2012.......Acquired by the Tampa Bay Rays along with INF Patrick Leonard, LHP Mike Montgomery and RHP Jake Odorizzi in exchange for RHP Wade Davis, RHP James Shields and PTBNL (INF Elliot Johnson), December 9.

2014......Acquired by the San Diego Padres from the Tampa Bay Rays along with RHP Gerardo Reyes, LHP Jose Castillo and C Ryan Hanigan as part of 11-player, three-team trade that sent RHP Burch Smith, C Rene Rivera and INF Jake Bauers to Tampa Bay and RHP Joe Ross and a PTBNL (INF Trea Turner) to Washington, December 18.

ESPN.com.

**JOSH NAYLOR** INFIELDER/OUTFIELDER

@JoshNaylor44

BATS/THROWS: L/L HEIGHT/WEIGHT: 5-11/247 **OPENING DAY AGE: 21** SERVICE TIME: 0.000

BORN: June 22, 1997 in Mississauga, ON, Canada

RESIDENCE: Mississauga, ON, Canada ACQUIRED: From MIA via trade, July 29, 2016

### **NON-ROSTER INVITEE**

### **CAREER**

2018: Spent the entire campaign with San Antonio (AA) and set career highs offensively across the board, earning Padres Minor League Player of the Year honors.

- Among all SD farmhands, he ranked third in batting average (.297), tied for third in RBI (74) and tied for fourth in HR (17).
- · Earned Texas League Player of the Week honors the opening week of the season (4/5-15), slashing .472/.545/1.000 with six HR, 14 RBI and 10 runs scored...collected six multi-hit efforts and two multi-HR games in the 10-game span.
- · His 54 RBI led the TL in the first half and he was one of a leaguebest nine Missions selected to the TL All-Star Game...homered in the bottom of the third for the South Division All-Stars to even the score at 1-1...the South eventually won the contest after a 2-2 tie was decided on a home run contest.
- Hit .277/.374/.417 with eight doubles, seven HR, 20 RBI, 30 runs scored and 30 BB against 30 SO in his 55 games in the second half, earning TL Post-Season All-Star honors.
- Made 89 starts in LF, the first non-1B appearances in his career... also made 26 starts at 1B on the season.
- · Hit .303 (10-for-33) with two doubles and six RBI in his eight
- postseason games during the TL playoffs. Entered 2019 rated as the Padres No. 9 prospect by Baseball America, No. 11 by MLB Pipeline and No. 14 by

### **QUICK HITS**

- · Entered 2019 rated as the Padres No. 9 prospect by Baseball America, No. 11 by MLB Pipeline and No. 14 by ESPN.com.
- Selected twice to the World roster representing Canada in the SiriusXM All-Star Futures Game (2016 & '17) and went a combined 3-for-4 with two RBI.
- · Padres Minor League Player of the Year (2018)
- · Texas League Mid-Season and Post-Season All-Star (2018), California League Mid-Season All-Star (2017) and South Atlantic League Mid-Season All-Star (2016)
- MiLB.com California League Player of the Month (April 2017)

2017: Split the season between Lake Elsinore (A) and San Antonio (AA), playing in a combined 114 games while posting a .280 average (123-for-439) with 25 doubles, two triples, 10 HR, 64 RBI, 59 runs scored and 43 walks.

- Earned California League Player of the Month honors for Lake Elsinore during the month of April, hitting .306 (30for-98) over 23 games with 23 RBI and 21 runs scored.
- Missed time while on the seven-day disabled list from 4/30-5/11 after getting hit in the face by a pickoff throw.
- Named a Cal League Mid-Season All-Star, hitting .299 (69-for-231) in 59 games before the All-Star break.
- · Selected to the World Team roster, representing Canada for the second consecutive season in the SiriusXM All-Star Futures Game at Marlins Park during the All-Star break...singled in the first run in the World's 7-6 loss to the U.S.
- Promoted to SA on 7/11 and hit .250 (39-for-156) in 42 games with the Missions.
- Received his first career postseason action in the Texas League semifinals against Midland, going 1-for-13 (.077) in four games.
- Following the season, was named to the Arizona Fall League Top Prospects Team, playing in 19 games for the league champion Peoria Javelinas...hit clean-up as the starting first baseman for the West Division in the Fall Stars Game and led the league's primary first baseman in batting average (.304), hits (24), home runs (three) and doubles (six).
- Also named a Rising Star while in the Arizona Fall League.
- Entered 2018 rated as the No. 10 prospect in the Padres organization by MLB Pipeline.

### 2016: Began the season with Greensboro (A) and finished with Lake Elsinore (A) after being traded from MIA to SD on 7/29.

- Named a South Atlantic League Mid-Season All-Star for GRO.
- · Selected to the World Team roster, representing Canada in the SiriusXM All-Star Futures Game at Petco Park during the All-Star Break, going 2-for-3 with an RBI the World's 11-3 victory over the U.S.
- Over 23 games in July while with GBO, hit .326 (28-for-86) with 11 RBI with RISP.
- While with LE, hit .355 (11-for-31) with two HR when leading off an inning.
- Tabbed as the No. 10 prospect in the Padres organization following the season by Baseball America.

2015: Made his professional debut with the GCL Marlins (R), hitting .327 (32-for-98) over 25 games.

- Hit .340 (18-for-53) over 13 games at home and .311 (14-for-45) in 12 games on the road.
- Hit .329 (24-for-73) vs. RHP and .320 (8-for-25) against LHP.
- Rated as the No. 14 prospect in the Gulf Coast League.
- Ranked by Baseball America as the No. 2 prospect in the Marlins organization following the season.

### **PERSONAL**

Josh James Naylor...is the son of Chris and Jenice...has two younger brothers, Noah and Myles...attended St. Joan of Arc Catholic Secondary School (ON)...made the Canadian Junior National Baseball Team at age 15 that won the silver medal at the 18U Baseball World Cup (2012)...was on the 18U Baseball World Cup team that won the bronze medal (2014) and competed in the 2015 18U Baseball World Cup...ranked by Perfect Game among the Top 50 available prospects in the 2015 First-Year Player Draft and was named to the Baseball America High School All-American First Team...all-time favorite baseball player is David Ortiz...is a fan of Kevin Hart, Ice Cube, Will Farrell and Mark Wahlberg...enjoys listening to Ed Sheeran...favorite TV shows are Dexter, Game of Thrones and Prison Break... roots for the Washington Capitals, Los Angeles Clippers and Philadelphia 76ers.

				Jos	H N	AYLO	DR'S	CA	REE	R BA	ATTI	NG F	RECO	DRD						
YR	CLUB	AVG	G	AB	R	Н	2B	3B	HR	RBI	SH	SF	HP	BB	so	SB	CS	OBP	SLG	Е
2015	GCL Marlins	.327	25	98	8	32	4	1	1	16	0	2	1	4	11	1	0	.352	.418	1
2016	16 Greensboro (A) .269 89 342 42 92 24 2 9 54 1 2 3 22 62 10 3 .317 .430 1														11					
	Lake Elsinore (A	).252	33	139	17	35	5	0	3	21	0	2	0	3	22	1	1	.264	.353	8
2017	Lake Elsinore (A	).297	72	283	41	84	16	2	8	45	0	1	2	27	48	7	1	.361	.452	6
	San Antonio (AA	).250	42	156	18	39	9	0	2	19	0	2	1	16	36	2	1	.320	.346	6
2018	San Antonio (AA	).297	128	501	72	149	22	1	17	74	0	2	7	64	69	5	5	.383	.447	14
Mino	inor League Totals .284 389 1519 198 431 80 6 40 229 1 11 14 136 248 26 11 .346 .423 46													46						
*Led le	ague +Tied for leag	ue lead	@Reh	ab assig	nment															

### **CAREER TRANSACTIONS**

2015.......Signed by the Miami Marlins as a first-round selection (12th overall) in the First-Year Player Draft, June 26.

2016......Acquired by the San Diego Padres from the Miami Marlins via trade, July 29.



# JACOB NIX RIGHT-HANDED PITCHER

BATS/THROWS: R/R

@JakeNix33

HEIGHT/WEIGHT: 6-3/238

**OUICK HITS** 

Entered 2019 rated as the Padres No. 14

prospect by Baseball America and No.

Midwest League Mid-Season All-Star

• First ML Start: September 12, 2014 at BAL

First ML Win: September 7, 2016 vs. TOR

ML Debut: August 10, 2014 vs. CLE

SERVICE TIME: 0.052

21 by ESPN.com.

(2016, Fort Wayne)

63

OPENING DAY AGE: 23

BORN: January 9, 1996 in Fullerton, CA

**RESIDENCE:** Los Alamitos, CA

ACQUIRED: Signed as a third-round selection in the 2015 First-Year Player Draft

### CAREER

# 2018: Split the season between San Antonio (AA), El Paso (AAA) and SD, making nine starts for the big-league club.

- Between SA and ELP, went 3-3 with a 1.84 ERA (12 ER, 58.2 IP) in 10 starts with a .215 opponent clip.
- Allowed three earned runs-or-fewer in all nine of his Double-A outings, including two earned runs-or-fewer in seven outings and one-or-fewer in six.
- Ranked second in the Texas League in ERA (2.05) and fifth in opponent average (.211), minimum nine starts.
- Promoted to ELP on 8/4, tossing 6.0-shutout IP of five-hit ball vs. Round Rock, striking out three and walking none...the only time his ERA sat above 2.00 was prior to his final Double-A start, when it was 2.05.
- In his ML debut on 8/10 vs. PHI, worked 6.0 innings of four-hit, scoreless ball, accruing four SO on two BB and leading SD to a 2-0 victory over PHI...became the 13th Padre to make his ML Debut in '18 and the fifth to do so as a starter...was the first Padre to toss 6.0-or-more scoreless innings in his debut since Odrisamer Despaigne on 6/23/14 at SF (7.0 innings).
- In his fourth-career ML start on 8/28 vs. SEA, pitched 8.1 innings of eight-hit ball, allowing just one run (earned) with
  no SO and no BB...became the second SD pitcher in club history to work 8.1-or-more innings and not fan a single
  batter or allow a walk (first: Randy Jones on 5/30/76 when he worked 10.0 innings in a complete game win vs. SF).
- Among all NL rookies who made at least nine starts, his 3.83 run support average was the fourth-lowest and his 13
  overall runs of support were the fewest.
- Both of his ML victories came at Petco Park, where he had a 5.23 ERA (18 ER, 31.0 IP)...in three games on the road, he went 0-2 with a 11.91 ERA (15 ER, 11.1 IP).
- Relied on five pitches: four-seamer (62.3%), curve (20.4%), changeup (14%), slider (3%) and cutter (0.2%)...his 25.0 strikeout percentage on his slider was his highest of any of his pitches.
- Entered 2019 rated as the Padres No. 14 prospect by Baseball America and No. 21 by ESPN.com.

# 2017: Split the season between Lake Elsinore (A) and San Antonio (AA), pitching to a combined 5-5 record over 17 games (16 starts) with a 4.67 ERA (49 ER, 94.1 IP) and 73 SO against 19 BB...promoted to El Paso (AAA) to start Game 4 of the Pacific Coast League Championship Series.

- Began the year on the seven-day DL before being activated on 5/26 with LE.
- Earned California League Pitcher of the Week honors for the week ending in 7/2 after throwing a complete game shutout, allowing just two hits while striking out 11 vs. Rancho Cucamonga...his 9.0 IP and 11 strikeouts on 7/2 were both single-game career highs.
- Was one of only two Cal League pitchers to record a complete game shutout during the season.
- Promoted to SA on 8/3 and made six starts, going 1-2 with a 5.53 ERA (49 ER, 94.1 IP).
- Made his first career postseason start and tossed 7.0 IP of three-run ball (two earned) in SA's 4-1 loss in Game 5
  of the Texas League semi-finals.
- Promoted to ELP on 9/16 and started Game 4 of the PCL championship that same day, earning the win to force a Game 5 behind 6.2 IP of one-run ball in ELP's 5-1 victory.
- In his two postseason starts for SA and ELP, went a combined 1-1 with a 1.98 ERA (3 ER, 13.2 IP) with six SO and one BB while limiting hitters to a .208 average.
- Ranked by MLB.com as the No. 7 prospect in the SD organization following the season and entered 2018 rated as the No. 14 prospect in the Padres organization by MLB.com.

# 2016: Spent the entire campaign with Fort Wayne (A), earning a spot on the Midwest League Mid-Season All-Star roster.

- Recorded career highs in games started (25), IP (105.1) and SO (90).
- Ranted by Baseball America as the No. 7 prospect in the Padres organization following the season.

# 2015: Made his professional debut with the AZL Padres (R), going 0-2 with a 5.49 ERA (12 ER, 19.2 IP) in seven appearances (three starts).

- · Ranked as the No. 8 prospect in the Arizona League.
- Rated by Baseball America as the No. 11 prospect in the Padres organization after the season.

### **PERSONAL**

Jacob James Nix...attended IMG Academy (FL)...competed on the US National Baseball Team that won the gold medal in the 2013 18U Baseball World Cup...participated in the 2014 Perfect Game and was a 2nd Team All-American as well as an All Region 1st Team selection...named to the 2013 Underclass 3rd Team by Perfect Game.

				JAC	OB N	IX'S	CAR	EER	PITCH	ING	REC	ORD							
YR	CLUB	W-L	ERA	G	GS	CG	SHO	sv	ΙP	Н	R	ER	HR	ΗВ	BB	SO	WP	BK	AVG
2015	AZL Padres	0-2	5.49	7	3	0	0	0	19.2	23	16	12	1	2	7	19	6	0	.284
2016	Fort Wayne (A)	3-7	3.93	25	25	0	0	0	105.1	115	54	46	5	2	20	90	4	4	.280
2017	Lake Elsinore (A)	4-3	4.32	11	10	1	1	0	66.2	78	40	32	5	3	10	51	7	0	.297
	San Antonio (AA)	1-2	5.53	6	6	0	0	0	27.2	32	21	17	0	2	9	22	1	0	.281
2018	SAN DIEGO	2-5	7.02	9	9	0	0	0	42.1	52	33	33	8	4	13	21	4	0	.304
	El Paso (AAA)	1-0	0.00	1	1	0	0	0	6.0	5	0	0	0	0	0	3	0	0	.250
	San Antonio (AA)	2-3	2.05	9	9	0	0	0	52.2	39	13	12	3	3	9	41	2	0	.211
Major	League Totals	2-5	7.02	9	9	0	0	0	42.1	52	33	33	8	4	13	21	4	0	.304
	nor League Totals         11-17         3.85         59         54         1         1         0         278.0         292         144         119         14         12         55         226         20         4         .272           I league         +Tiled for league lead         @Rehab assignment																		

### **CAREER TRANSACTIONS**

2014......Selected by the Houston Astros in the fifth-round in the First-Year Player Draft (did not sign).

<sup>2015......</sup>Signed by the San Diego Padres as a third-round selection in the First-Year Player Draft, June 13.



# **EDWARD OLIVARES**

**OUTFIELDER** 

BATS/THROWS: R/R OPENING DAY AGE: 23 HEIGHT/WEIGHT: 6-2/180 SERVICE TIME: 0.000

**OUICK HITS** 

California League Mid-Season All-Star

· MiLB.com Organization All-Star (2017,

(2018, Lake Elsinore).

TOR)

BORN: March 6, 1996 in Caracas, Venezuela

RESIDENCE: Caracas, Venezuela

ACQUIRED: From TOR along with RHP Jared Carkuff in exchange for INF

Yangervis Solare: January 6, 2018

#### CAREER

2018: Spent the entire season with Lake Elsinore (A), slashing .277/.321/.429 with career highs in hits (147), at-bats (531), games played (129) and SB (21).

- Ranked second in the California League in games played, at-bats, tied for second in triples (10), third in hits, fourth in runs (79), tied for eighth in XBH (47) and ninth in SB.
- Hit safely in 16 of his 29 April games with 10 multi-hit efforts at a .284 (29-for-102) clip with seven doubles, three HR and three SB.
- Went on to hit .237 (27-for-114) in May and .286 (30-for-105) in June...earned CL Mid-Season All-Star honors.
- Hit safely in a career-high 13 straight games immediately after the All-Star break from 6/21-7/4 at a .375 (21-for-56) clip.
- In his 62 second half games he slashed .300/.346/.462 with nine doubles, five triples, seven HR and 12 SB...hit safely in 12 of his final 14 games from 8/21-9/3 to close the season.
- Played in 29 games for Tigres de Aragua of the Venezuelan Winter League following the season, slashing .340/.404/.479 seven XBH, 14 RBI and 15 runs scored.

2017: Spent tha majority of the season with Lansing (A) while also spending time with Dunedin (A), setting career highs in total bases (231), doubles (27), HR (17), RBI (72) and runs scored (93).

- Hit safely in a then-career-high 12 consecutive games from 5/31-6/15 (.317) with six HR, homering in back-to-back games on 5/31 and 6/1 and in three straight for the first time in his career from 6/9-11.
- Earned Midwest League Player of the Week honors for the week of 7/9.
- Following the season, he was acquired by the SD along with RHP Jared Carkuff in exchange for INF Yangervis Solarte on 1/6.

2016: Appeared in 15 games for Bluefield (R), hitting .273 with three doubles, one triple, one HR, six RBI and eight runs scored.

2015: Appeared in 38 games for the GCL Blue Jays (R), hitting .198 with eight doubles, one triple, three HR, 10 RBI, 21 runs scored and 14 SB.

2014: Played in 40 games for the DSL Blue Jays (R), hitting .314 with five doubles, three triples, one HR, 22 RBI and 31 runs scored.

### **PERSONAL**

Edward Olivares...roots for FC Barcelona...his all-time favorite baseball player is Jose Altuve.

				DWA	RD (	DLIV	ARE	s' (	CAR	EER I	BAT	TING	RE	COR	D					
YR	CLUB	AVG	G	AB	R	Н	2B	3B	HR	RBI	SH	SF	HP	BB	SO	SB	CS	OBP	SLG	Е
2014	DSL Blue Jays (R)	.314	40	140	31	44	5	3	1	22	1	1	11	20	23	12	3	.436	.414	4
2015	GCL Blue Jays (R)	.198	38	116	21	23	8	1	3	10	0	0	15	11	27	14	2	.345	.362	2
2016	Bluefield (R)	.273	15	55	8	15	3	1	1	6	0	1	1	5	12	1	2	.339	.418	1
2017	Dunedin (A)	.221	19	68	11	15	1	1	0	7	0	0	1	8	17	2	2	.312	.265	2
	Lansing (A)	.277	101	426	82	118	26	9	17	65	0	3	13	22	82	18	7	.330	.500	7
2018	Lake Elsinore (A)	.277	129	531	79	147	25	10	12	62	1	6	8	29	102	21	8	.321	.429	8
Minor	League Totals	.271	342	1336	232	362	68	25	34	172	2	11	49	95	263	68	24	.339	.436	24

\*Led league +Tied for league lead @Rehab assignment

### **CAREER TRANSACTIONS**

2014......Signed by the Toronto Blue Jays as an international free agent, July 2.

2018......Acquired by the San Diego Padres along with RHP Jared Carkuff from the Toronto Blue Jays in exchange for INF Yangervis Solarte, January 6.

@PaddackChris



### **CHRIS PADDACK**

RIGHT-HANDED PITCHER

HEIGHT/WEIGHT: 6-5/215 SERVICE TIME: 0.000

OPENING DAY AGE: 23
BORN: January 8, 1996 in Austin, TX

BESIDENCE A SILVEY

RESIDENCE: Austin, TX

BATS/THROWS: R/R

ACQUIRED: From MIA in exchange for RHP Fernando Rodney: June 30, 2016

### CAREER

2018: Split the season between Lake Elsinore (A) and San Antonio (AA), striking out 120 while walking only eight in a combined 90.0 IP.

- Went 7-3 with a 2.10 ERA (21 ER, 90.0 IP) in 17 combined starts between LE and SA.
- Named Minor League Pitcher of the Year by Yahoo! Sports, Padres Pitching Prospect of the Year by MLB Pipeline and a California League Mid-Season All-Star for LE.
- Began the season on the seven-day DL recovering from Tommy John surgery and was reinstated on 4/30.
- Did not allow a run through his first four starts and 21.2 IP from 4/30-5/18, going 3-0 and striking out 36 while walking two.
- Posted back-to-back season-high 10 SO efforts on 5/18 and 5/24, as well as another 10 SO outing on 6/6, one shy of his career-high 11 SO from 6/2/16 vs. Rome while with MIA's Greensboro (A).
- Promoted to SA on 7/5 and allowed three earned runs in one of his seven Double-A starts, two runs once, one run three times and no runs twice.
- Did not walk more than one batter in any of his 17 starts on the season...issued one walk in eight outings and no walks nine times.
- Entered 2019 rated as the No. 34 prospect in all of baseball by MLB Pipeline, No. 44 by ESPN.com and No. 66 by Baseball America.
- Among prospect rankings in the Padres system entering 2019, he was ranted No. 4 by ESPN.com, No. 5 by MLB Pipleline and No. 6 by Baseball America.

### QUICK HIT

- Entered 2019 rated as the No. 34 prospect in all of baseball by MLB Pipeline, No. 44 by ESPN.com and No. 66 by Baseball America.
- Among prospect rankings in the Padres system entering 2019, he was rated No. 4 by ESPN.com, No. 5 by MLB Pipleine and No. 6 by Baseball America.
- Minor League Pitcher of the Year by Yahoo! Sports (2018)
- Padres Pitching Prospect of the Year by MLB Pipeline (2018)
- California League Mid-Season All-Star for Lake Elsinore (2018)
- MiLB.com South Atlantic League Player of the Month (June 2016) with MIA

2017: Missed the entire season recovering from Tommy John surgery in August 2016.

2016: Acquired by SD from MIA in exchange for RHP Fernando Rodney on 6/30...went 2-0 with a 0.85 ERA (4 ER, 42.1 IP) in nine combined starts between Greensboro (A) and Fort Wayne (A).

- Went 2-0 with a 0.95 ERA (3 ER, 28.1 IP) and 48 SO to two BB in his six starts for GBO from 5/22-6/25 before being acquired by SD on 6/30.
- Struck out a career-high 11 on 6/12 vs. Rome.
- Named MiLB.com South Atlantic League Player of the Month for June and SAL Player of the Week for the week ending on 6/26.
- Allowed just one run across his three starts and 14.0 IP (0.64 ERA) for FW from 7/7-18 before undergoing Tommy John surgery in August.

2015: Made 11 appearances (GS starts) for GCL Marlins (R), going 4-3 with a 2.18 ERA (11 ER, 45.1 IP) and 39 SO to 7 BB.

### **PERSONAL**

Christopher Joseph Paddack...wears a suit to the ballpark on the days he is slated to take the mound...roots for Texas A&M athletics...if he was not a professional baseball player he would enjoy giving guided hunts...his favorite TV show is *The 100*.

			CH	RIS I	PADE	DAC	K'S C	ARE	ER PIT	CHIN	IG R	ECO	RD						
YR	CLUB	W-L	ERA	G	GS	CG	SHO	SV	IP	Н	R	ER	HR	НВ	BB	SO	WP	BK	AVG
2015	GCL Marlins (R)	4-3	2.18	11	7	0	0	0	45.1	37	14	11	1	1	7	39	3	0	.219
2016	Greensboro (A)	2-0	0.95	6	6	0	0	0	28.1	9	3	3	2	3	2	48	0	0	.098
	Fort Wayne (A)	0-0	0.64	3	3	0	0	0	14.0	11	1	1	0	0	3	23	0	0	.212
2018	Lake Elsinore (A)	4-1	2.24	10	10	0	0	0	52.1	43	13	13	3	4	4	83	0	1	.223
	San Antonio (AA)	3-2	1.91	7	7	1	0	0	37.2	23	8	8	1	2	4	37	2	1	.177
Mino	r League Totals	13-6	1.82	37	33	1	0	0	177.2	123	39	36	7	10	20	230	5	2	.193
*Led le	ague +Tied for leagu	e lead	@Rehab a	ssignm	ent														

**CAREER TRANSACTIONS** 

2016.......Acquired by the San Diego Padres from the Miami Marlins in exchange for RHP Fernando Rodney, June 30.



# LUIS PERDOMO

**RIGHT-HANDED PITCHER** 

BATS/THROWS: R/R

HEIGHT/WEIGHT: 6-1/205 SERVICE TIME: 2.111

@LPerdomo61

OPENING DAY AGE: 25 SERVICE TIME: 2 BORN: May 9, 1993 in Santo Domingo, Dominican Republic

**RESIDENCE:** San Cristobal, Dominican Republic

ACQUIRED: From COL in exchange for PTBNL or cash considerations: December 10, 2015

### CAREER

## 2018: Split the campaign between El Paso (AAA) and SD, missing 33 games with a strained right shoulder.

- His first nine appearances of the season for SD were all starts, and upon his return from the DL on 9/3, he made two relief appearances and one start for his final outing on 9/26 at SF.
- Posted a 1-6 record in 10 starts, owning a 7.38 ERA (35 ER, 42.2 IP) with a .335 opponent AVG...in his two appearances as a reliever, had a 0.00 ERA (0 ER, 2.0 IP) and a .143 opponent AVG.
- To begin the season, made four starts with the big-league club from 3/31-4/18, going 1-2 with a 8.36 ERA (13 ER, 14.0 IP) before being optioned to ELP...made 11 starts for ELP and allowed two runs-or-fewer in seven of his 11 outings.
- Recalled from ELP on 7/4 and made five starts from 7/4-22, going 0-4 with a 7.71 ERA (6 ER, 2.1 IP).
- Placed on the 10-day DL with a right shoulder strain on 7/28 and was reinstated on 9/3...made two scoreless relief appearances (9/8 at CIN and 9/22 at LAD).
- Tossed a first-pitch strike 63.0 percent of the time, the highest percentage in his career at the ML level.

### QUICK HITS

- In 2018, both his HR percentage (1.84) and his HR/9 IP (0.81) were the best marks he's posted in a single season...allowed four HR in 217 BF.
- In 2017, led all NL pitchers with a 62.0 ground ball percentage.
- Hit four triples in 2017, the first pitcher to do so in a single season since PHI's Robin Roberts in 1955.
- . ML Debut: April 4, 2016 vs. LAD
- · First ML Start: May 14, 2016 at MIL
- First ML Win: April 16, 2016 vs. ARI
- Both his HR percentage (1.84) and his HR/9 IP (0.81) were the best marks he posted in a single season...allowed four HR after facing 217 batters.
- Posted a 2.25 ERA on the road (6 ER, 24.0 IP) compared to a 12.63 ERA at home (29 ER, 20.2 IP)...his career 6.23
  ERA since 2016 finished as the highest among all qualifying ML pitchers.
- Relied on five pitches sinker (45.5%), slider (26.5%), four-seamer (16.6%), split finger (11.4%) and curve (0.1%).

# 2017: Set career highs in nearly every category and ranked tied for the club lead in quality starts (16), tied for second in wins (eight), third in IP (163.2) and fourth in strikeouts (118).

- Led all NL pitchers with a 62.0 ground ball percentage, trailing only TOR's Marcus Stroman (62.9) in the majors...
   his 321 ground balls induced ranked fourth in the ML behind Clayton Richard and Stroman's 377 and STL/SEA's Mike Leake's 326.
- Forced opponents to ground into 32 double plays, which ranked tied for first in the NL with Richard and tied for second in the majors behind only Stroman's 34, despite throwing 37.1 innings less than Stroman...his 1.76 opponent ground GIDP/9 IP ratio ranked first in the majors.
- Became the first pitcher to hit four triples in a season since PHI's Robin Roberts in 1955...only three other pitchers
  had one triple in MLB in 2017, resulting in Perdomo having more triples in his 46 at-bats than all other ML pitchers
  in their combined 4,534 at-bats.
- Strung together four quality starts from 4/28-5/15 and posted a 3.00 ERA (8 ER, 24.0 IP) with 26 SO to 6 BB.
- Recorded two extra-base hits for the first time in his career on 5/15 at MIL...his RBI triple in the second inning was the
  first triple of his career and he became the first Padre hurler to hit a three-bagger since Tyson Ross on 6/20/15 at ARI.
- With six no decisions to open the season, he had the most consecutive starts to begin a season without a decision in club history, surpassing Bob Owchinko's five consecutive starts in 1977.
- Tossed at least 6.0 IP while allowing two hits-or-fewer and no earned runs twice (5/31 vs. CHC and 6/23 vs. DET), one of only two Padres to record such an outing in 2017 (also, Jhoulys Chacin, 9/23 vs. COL).
- Earned his first win in his 11th start of the season on 6/12 vs. CIN, working 6.2 innings of three-run ball...after going winless in his first 10 starts, only John D'Acquisto (12 starts without a win in 1977) has ever had a longer winless streak to start a season in Padres history (STATS).
- Earned the win in three straight games (6/23-7/5), the longest such streak of his career and one of only three Padres to do so in 2017 (also: Chacin 7/20-8/1 and Lamet 7/23-8/5)...went 3-0 with a 2.76 ERA (5 ER, 16.1 IP).

### 2016: Led all SD starters in wins (nine), IP (146.2) and ranked second in strikeouts (105) and games started (20).

- Tossed the only complete game by a Padres pitcher in 2016 on 8/28 at MIA, working 9.0 innings of one-run ball, allowing six hits and three walks while striking out three in the team's 3-1 victory...induced five double play ground outs.
- Became the first SD rookie to toss a complete game since 2008 when Josh Banks did so on 5/31/08 at SF.

#### 2016 continued...

- Gave up three earned runs-or-fewer in 12 of his 18 starts after 6/15 and earned a quality start in 10 of his 20 starts.
- Came in relief on 6/10 at COL and worked 5.2 IP, striking out seven...tied the second-longest relief outing in the
  majors in 2016 and the longest by a Padre reliever since Tim Stauffer also went 5.2 innings on 5/22/13 vs. STL.
- Worked scoreless ball in five of his 15 relief appearances with a 9.10 ERA (30 ER, 29.2 IP).
- Made his ML debut in the Padres first game of the season on 4/4 vs. LAD, allowing six ER in 1.0 IP.
- Earned his first career win on 4/16 vs. ARI with a scoreless inning pitched in the Padres' 14-inning win.
- Made his first career start on 5/14 at MIL, working 2.0 innings allowing two runs on four hits and two walks while striking out four in the team's eventual 8-7 victory.
- Earned his first career win as a starter against the MIA on 6/15, working 6.0 innings allowing three runs on six hits and two walks while striking out four in the team's 6-3 victory.

2015: Split the season between Palm Beach (A) and Peoria (A), going a combined 6-12 with a 3.98 ERA (56 ER, 126.2 IP) and 118 SO against 37 BB over 23 games (22 starts).

- Began the season with PEO and went 5-9 with a 3.68 ERA (41 ER, 100.1 IP) and 100 SO against 31 BB in 17 starts before earning a promotion to PMB in August.
- In six games (five starts) for PMB, went 1-3 with a 5.13 ERA (15 ER, 26.1 IP).
- · Named a Midwest League Mid-Season and Post-Season All-Star for PEO.
- Represented the World Team in the 2015 MLB All-Star Futures Game, working 0.2 scoreless innings with one hit
  allowed and one strikeout.

2014: Went a combined 4-6 with a 4.25 ERA (34 ER, 72.0 IP) and 57 SO to 22 BB over 14 games (13 starts) between State College (A), Peoria (A) and Palm Beach (A).

2013: Played the entire season with Johnson City (R), going 1-6 with a 5.40 ERA (25 ER, 41.2 IP).

2012: Split the season between the DSL Cardinals (R) and GCL Cardinals (R), going a combined 4-4 with a 2.70 ERA (17 ER, 56.2 IP) and 50 SO against 13 BB in 11 total GS.

2011: Made his professional debut with six games (five starts) for the DSL Cardinals (R), going 1-3 with a 5.68 ERA (12 ER, 19.0 IP).

### **PERSONAL**

Luis David Perdomo...all-time favorite baseball players are David Ortiz and Pedro Martinez...enjoys any movie Vin Diesel is in...originally signed by the St. Louis Cardinals as a non-drafted free agent on November 28, 2010.

			LL	JIS PI	ERDO	DMC	o's c	ARE	ER PIT	CHIN	G RE	COR	D						
YR	CLUB	W-L	ERA	G	GS	CG	SHO	SV	IP	Н	R	ER	HR	HB	BB	SO	WP	BK	AVG
2011	DSL Cardinals (R)	1-3	5.68	6	5	0	0	0	19.0	28	18	12	1	3	8	16	3	0	.364
2012	DSL Cardinals (R)	3-3	2.27	9	9	1	0	0	47.2	42	20	12	0	3	8	47	7	0	.230
	GCL Cardinals (R	) 1-1	5.00	2	2	0	0	0	9.0	11	6	5	0	0	5	3	1	0	.324
2013	Johnson City (R)	1-6	5.40	12	10	0	0	0	41.2	59	44	25	4	4	14	29	6	0	.316
2014	Palm Beach (A)	0-0	0.00	1	0	0	0	0	3.0	2	0	0	0	0	0	3	0	0	.200
	State College (A)	1-0	1.50	2	2	0	0	0	12.0	11	3	2	1	0	1	13	0	0	.250
	Peoria (A)	3-6	5.05	11	11	0	0	0	57.0	64	44	32	4	4	21	41	5	1	.276
2015	Peoria (A)	5-9	3.68	17	17	1	0	0	100.1	103	52	41	7	5	31	100	7	1	.265
	Palm Beach (A)	1-3	5.13	6	5	0	0	0	26.1	31	16	15	1	0	6	18	3	0	.301
2016	SAN DIEGO	9-10	5.71	35	20	1	0	0	146.2	187	99	93	23	7	46	105	10	0	.310
2017	SAN DIEGO	8-11	4.67	29	29	0	0	0	163.2	182	97	85	17	8	65	118	11	2	.285
2018	SAN DIEGO	1-6	7.05	12	10	0	0	0	44.2	62	37	35	4	3	22	39	4	0	.328
	El Paso (AAA)	6-3	3.72	13	13	1	0	0	75.0	72	33	31	12	1	21	61	2	0	.255
Minor	League Totals	22-34	4.03	79	74	3	0	0	391.0	423	236	175	30	20	115	331	34	2	.275
Major	League Totals	18-27	5.40	76	59	1	0	0	355.0	431	233	213	44	18	133	262	25	2	.301

\*Led league +Tied for league lead @Rehab assignment

#### **CAREER TRANSACTIONS**

 **JOSE PIRELA** INFIELDER/OUTFIELDER

BATS/THROWS: R/R

**OPENING DAY AGE: 29** 

@JosePirela12

HEIGHT/WEIGHT: 6-0/217 SERVICE TIME: 2.096

**QUICK HITS** 

First ML Hit: September 22, 2014 vs. BAL,

RBI-triple off of Wei-Yen Chen (ML Debut)

First ML HR: June 7, 2015 vs. LAA, solo

off C.J. Wilson

BORN: November 21, 1989 in Valera, Venezuela

RESIDENCE: Maracaibo, Venezuela

ACQUIRED: From NYY in exchange for RHP Ronald Herrera: November 11, 2015

#### **CAREER**

2018: Pirela (pronounced pee-REH-la) spent the season in SD, setting career highs in games (146), at-bats (438), runs scored (54), hits (109), BB (30) and SB (six).

- · Made 103 starts, including 70 at 2B, 26 in LF, five in RF, one at 1B and one as a DH
- Hit .266 (105-for-395) as a starter with a .313 OBP (25 BB)...made 43 appearances as a substitute, combining for a .093 average (4-for-43) and a .188 OBP (five BB)...hit .091 in a pinch-hit role (3-for-33), which ranked third-lowest in the ML (min. 20 at-bats).
- Hit .324 (24-for-74) across his first 17 games from 3/29-4/15 with eight multi-hit efforts. Tied his career high with four consecutive games with at least one BB from 4/27-30 (also: 9/3-6/17).
- · Had a .296 (29-for-98) average in May, his highest clip in a calendar month since he hit .299 (29-for-97) in July of 2017...SD finished May with a 15-13 record (.536), and it was the first winning month for the Friars since they went 14-11 (.560) in July of 2017...in SD wins in 2018, he hit .293, and in losses, he hit .218.
- · Belted his first HR of the 2018 season on 6/15 at ATL...it was his first HR since 9/3/17 vs. LAD, and prior to his round-tripper, he was homerless in his previous 293 at-bats (which at the time, was the second-longest active streak without a HR in the majors).
- Logged 10 three-hit games, which led the club.
- On the road, hit .275 with a .303 OBP...at home, hit .223 with a .298 OBP...four of the five HR he hit were on the road.
- Hit .283 with RISP (26-for-92) and .282 with RISP/2 out (11-for-39).

### 2017: Split the season between El Paso (AAA) and SD, playing in a combined 131 games and setting career highs in nearly every offensive category.

- · Started the season with ELP where his .331 average, 13 HR and 42 RBI led the entire Padres minor league system at the time of his call-up to the big-league club on 6/6.
- Nominated by the Padres for the Hank Aaron Award, given annually to the top offensive performer in each league, after leading the club in average (.288), OBP (.347) and SLG (.490) with 25 doubles, four triples and 10 HR in 83 games.
- Hit safely in seven of his first eight games with the from 6/6-13, including six multi-hit efforts with a .484 (15-for-31) average, four doubles, two home runs, seven RBI, four walks and eight runs scored.
- · His first HR of the season was of the leadoff variety on 6/10 vs. KC and it was his second-career leadoff HR... homered in consecutive games for the first time in his career the following day on 6/11 vs. KC.
- · Hit his third career leadoff HR and second of the season on 6/19 at CHC...combined with teammates Manuel Margot (four) and Matt Szczur (one) for seven team leadoff home runs in 2017, which ranked tied for seventh in MLB,
- Hit safely in a career-high 11 consecutive games from 7/9-24, hitting .319 (15-for-47) over the streak...it matched the longest hitting streak by a Padre in 2017 (also: Wil Myers, 4/9-20).
- Sprained his left pinkie finger sliding into third base on 9/10 at ARI...appeared as a PR on 9/13 at MIN and 9/17 at COL before being shut down for the remainder of the season for the team's final 13 games.
- Following the season, played in seven games for Aguilas de Zulia of the Venezuelan Winter League and hit .227 (5-for-22) with one double, one triple, one RBI and three runs scored.

### 2016: Signed by the Padres as a minor league free agent in the offseason and spent the majority of his season with El Paso (AAA), missing significant time after landing on the DL on 6/6.

- Recalled for his first stint with SD on 4/22 before being optioned back on 4/26...recalled for a second stint on 5/8 before being optioned back to ELP on 5/21.
- · Made 10 starts for SD during his two stints, including nine at 2B and one in RF.
- Following the season, was named the Most Valuable Player of the Venezuelan Winter League Championship Series after helping Aguilas de Zulia claim their sixth title and first in 17 years...it was his first appearance in the Venezuelan Winter League finals and he hit .450 (9-for-20) with a two-run home run in the series clincher.

### 2015: Spent most of the season with Scranton/Wilkes Barre (AAA), also playing in 37 games for NYY.

- · Began the season on the ML seven-day DL with a concussion suffered in Spring Training on 3/22 after crashing into the outfield wall.
- After rehabbing with Tampa (A), Trenton (AA) and SWB, was reinstated from the DL on 5/6 and hit .256 (11-for-43) over 18 games for NYY before being optioned to Triple-A on 6/10.

#### 2015 continued...

- Recalled for a second stint on 6/23 and optioned back to Triple-A on 7/9...recalled a third time on 9/1, spending the remainder of the season with NYY.
- · Hit a solo HR on 6/7 vs. LAA, his first-career home run, off C.J. Wilson.
- Over 60 games total for SWB, hit .325 (75-for-231) with 18 extra-base hits, 23 RBI and 40 runs.

### 2014: Made his ML debut for NYY, playing in seven games for NYY while spending the majority of the season with Scranton/Wilkes-Barre (AAA).

- Selected by NYY on 9/16 and made his ML debut on 9/22 vs. BAL, starting as the DH and going 2-for-3 with a triple, RBI and two runs scored...became the fifth player in NYY history to make his ML debut as a starting DH, joining Darryl Jones (1979), Kevin Maas (1990), Shelley Duncan (2007) and Jesus Montero (2011), per ELIAS...collected his first hit with a third-inning, RBI-triple and scored his first run later in the inning...was the Yankees' 57th player used in 2014, setting a new franchise record (used 56 players in 2013).
- On 9/25 vs. BAL, singled to lead off the ninth inning and was removed for a pinch runner (Richardson) who eventually
  scored the game-winning run on Derek Jeter's walk-off hit in his final career game at Yankee Stadium.
- Named an International League Mid-Season and Post-Season All-Star for SWB...also named an Organization All-Star for the Yankees by MiLB.com...named the starting second baseman for the IL All-Star Game.
- Earned IL Player of the Month honors in June, hitting .336 (40-for-119) with four doubles, four home runs, 18 RBI and 21 runs scored in 28 games.
- Following the season, played for Aguilas del Zulia in the Venezuelan Winter League, hitting .296 (50-for-169) with 11 doubles, six home runs, 22 RBI and 31 runs scored in 47 games.

# 2013: Spent the majority of the season with Trenton (AA), hitting .272 (125-for-459) with 27 doubles, five triples, 10 home runs, 62 RBI and 73 runs scored in 124 games played.

- Had a 13-game hitting streak from 6/30-7/15, hitting .426 (20-for-47) over that stretch and recording multiple hits in five straight games from 7/6-12 (.579, 11-for-19).
- Promoted to Scranton/Wilkes-Barre (AAA) on 7/24 and hit safely in each of his five games, hitting .304 (7-for-23) before being transferred back to Trenton on 7/29.
- · Combined at TRN and SWB to hit .318 (94-for-296) in June, July and August.
- · Hit .269 (7-for-26) with three RBI and seven runs scored during the Eastern League playoffs.
- Following the season, appeared in 63 games for Zulia in the Venezuelan Winter League, hitting .332 (82-for-247) with 13 doubles, seven triples, six HR and 44 RBI...ranked among VWL leaders in runs (first), triples (tied for first), doubles (tied for fourth) and average (fifth)...produced hitting streaks of 11 games (10/16-27), 10 games (11/6-16) and 16 games (11/30-12/28) and recorded 25 multi-hit games.

## 2012: Spent the entire season with Trenton (AA), hitting .293 (93-for-317) with 19 doubles, three triples, eight home runs, 33 RBI and 55 runs scored in 82 games.

· Played in 52 games with Zulia in the Venezuelan Winter League following the season, hitting .264 (53-for-201).

## 2011: Played the entire season with Trenton (AA), hitting .239 (112-for-468) with 21 doubles, four triples, eight home runs, 45 RBI and 50 runs scored in 128 games.

• Following the season, played in 60 games for Zulia of the Venezuelan Winter League, hitting .301 (71-for-236).

# 2010: Played the entire season with Tampa (A), hitting .252 (125-for-497) with 15 doubles, 13 triples, five HR, 61 RBI and 68 runs scored along with 30 SB in 130 games, helping TAM win the Florida State League championship.

- Tied for the Florida State League lead in triples and tied for second on the team in stolen bases.
- Following the season, appeared in 23 games for the Phoenix Desert Dogs of the Arizona Fall League, hitting .180
   (16-for-89) with three doubles, one home run, five RBI and two stolen bases...also played in 29 games with Zulia
   of the Venezuelan Winter League, hitting .333 (34-for-102) with three home runs.

2009: Spent the entire season with Charleston (A), hitting .295 (119-for-404) with 23 doubles, six triples, 46 RBI and 65 runs scored in 97 games.

2008: Spent entire season with the GCL Yankees (R), hitting .234 (33-for-141) with four doubles, one triple, 10 RBI and 19 runs score in 35 games.

2007: Made his professional debut with the DSL Yankees (R), hitting .273 (65-for-238) with seven doubles, three

triples, four home runs, 29 RBI, 44 runs scored and 15 stolen bases in 65 games.

### **PERSONAL**

Jose Manuel Pirela...if he was not a professional baseball player, he would be interested in being a physical education teacher.

				JOS	SE P	IREL	.A'S	CA	REE	R BA	TTIN	G R	ECO	RD						
YR	CLUB	AVG	G	AB	R	Н	2B	3B	HR	RBI	SH	SF	HP	BB	SO	SB	cs	OBP	SLG	Е
2007	DSL Yankees (R)	.273	65	238	44	65	7	3	4	29	0	6	5	34	36	15	5	.367	.378	29
2008	GCL Yankees (R)	.234	35	141	19	33	4	1	0	10	0	1	3	8	19	4	2	.288	.277	3
2009	Charleston (A)	.295	97	404	65	119	23	6	0	46	4	1	1	37	65	9	8	.354	.381	17
2010	Tampa (A)	.252	130	497	68	125	15	13	5	61	8	7	4	57	87	30	7	.329	.364	30
2011	Trenton (AA)	.239	128	468	50	112	21	4	8	45	8	7	13	25	88	9	7	.292	.353	39
2012	Trenton (AA)	.293	82	317	55	93	19	3	8	33	7	2	6	26	48	9	3	.356	.448	11
2013	Trenton (AA)	.272	124	459	73	125	27	5	10	62	1	5	9	56	61	18	3	.359	.418	16
	Scranton/WB (AAA)	.304	5	23	3	7	0	0	0	1	0	0	0	1	2	1	0	.333	.304	0
2014	Scranton/WB (AAA)	.305	130	535	87	163	21	11	10	60	2	4	3	37	74	15	7	.351	.441	9
	NEW YORK-AL	.333	7	24	6	8	1	2	0	3	0	0	0	1	4	0	0	.360	.542	1
2015	Tampa (A)@	.000	1	4	1	0	0	0	0	0	0	0	0	0	0	0	0	.000	.000	0
	Trenton (AA)@	.100	3	10	1	1	1	0	0	0	0	0	0	1	3	0	0	.182	.200	1
	Scranton/WB (AAA)@	.325	60	231	40	75	14	1	3	23	0	2	2	24	22	5	2	.390	.433	6
	NEW YORK-AL	.230	37	74	7	17	3	0	1	5	1	1	0	2	16	1	0	.247	.311	4
2016	El Paso (AAA)	.248	35	137	19	34	7	3	2	16	0	0	0	9	21	1	1	.295	.387	1
	SAN DIEGO	.154	15	39	2	6	2	0	0	0	1	0	0	1	9	0	1	.175	.205	1
2017	SAN DIEGO	.288	83	312	43	90	25	4	10	40	1	2	2	27	71	4	3	.347	.490	4
	El Paso (AAA)	.331	48	181	37	60	10	3	13	42	2	1	2	15	26	8	3	.387	.635	9
2018	SAN DIEGO	.249	146	438	54	109	23	2	5	32	0	2	3	30	89	6	3	.300	.345	9
Major	League Totals	.259	288	887	112	230	54	8	16	80	3	5	5	61	189	11	7	.309	.392	19
	League Totals	.278	943	3645	562	1012	169	53	63	428	32	36	48	330	552	124	48	.342	.405	171

\*Led league +Tied for league lead @Rehab assignment

### CAREER TRANSACTIONS

2006......Signed by the New York Yankees as a non-drafted free agent, July 2.

2015......Acquired by the San Diego Padres from the New York Yankees in exchange for RHP Ronald Herrera, November 21.

2016......Signed by the San Diego Padres as a minor league free agent, December 13

HEIGHT/WEIGHT: 6-3/220

**OUICK HITS** 

· California League Mid-Season and Post-

MiLB Organization All-Star for SD (2018)

· MiLB.com Midwest League Player of the

 Potts (20 HR) and teammate Fernando Tatis Jr. (21) became the first pair of

runs in Midwest Leage history (2017).

Entered 2019 rated as the Padres No. 15

prospect by Baseball America, ESPN.

18-year-old teammtes to hit 20+ home

Month (August 2017)

com and MLB Pipeline.

Season All-Star for Lake Elsinore (2018)

SERVICE TIME: 0.000



### **HUDSON POTTS**

**INFIELDER** 

BATS/THROWS: R/R OPENING DAY AGE: 20

BORN: October 28, 2018 in Southlake, TX

RESIDENCE: Southlake, TX

ACQUIRED: Signed as a first-round selection (24th overall) in the 2016 First-Year

Player Draft

### **NON-ROSTER INVITEE**

### **CAREER**

2018: Spent the majority of the season with Lake Elsinore (A), earning California League Mid-Season and Post-Season All-Star honors, before earning a promotion to San Antonio (AA) on 8/9.

- Hit safely in 14 of his first 17 games (.354) from 4/5-22 with seven doubles, three HR eight RBI and 12 runs scored...went 0-for-22 with 12 SO in the his final six April games.
- Saw his OPS rise in each full month he spent with the Storm: .771 in April, .824 in May, .916 in June and .975 in July.
- Slashed .369/.417/.559 in the month of July...his .369 AVG and .417 OBP were the two highest clips for any calendar month in his career...only teammate Luis Torrens (.375) had a higher average in the Cal League in July.
- Promoted to SA on 8/9 where he homered in back-to-back games in his fourth and fifth Double-A contests, marking the fifth time in his career he had homered in consecutive games.
- Made 21 appearances (all starts) at 3B for the Misisons...hit .154 (12-for-78) with two HR, five RBI and five runs scored.
- Started at 3B in all eight of SA's postseason games and committed zero errors in 24 chances while hitting .250 (8-for-32) with two doubles, one HR, two RBI and two runs scored.
- Despite being promoted to SA for most of August and a playoff run into September, he still finished tied for fourth in the Cal League with 35 doubles, fifth in SLG (.498) and ninth in HR (17).
- Named an MiLB Organization All-Star for SD following the season and played in the Arizona Fall League for the league champion Peoria Javelinas, hitting .228 (18-for-79) with five doubles, two HR, 13 RBI and 10 runs scored.
- Entered 2019 rated as the Padres No. 15 prospect by Baseball America, ESPN.com and MLB Pipeline.

# 2017: Spent the entire season with Fort Wayne (A) and ranked among Midwest League leaders in at-bats (491, T-3rd), games played (125, T-5th), HR (20, T-5th), hits (124, T-9th), RBI (69, T-9th) and XBH (T-9th).

- Along with teammate Fernando Tatis Jr.'s 21 HR, the duo became the first 18-year-olds to hit at least 20 HR in the Midwest League since Derek Parks clubbed 24 for the Kenosha Twins in 1987...Potts' 20 HR ranked tied for second in TinCaps' history with Jake Patterson (1997), behind only Tatis Jr.'s 21.
- Earned MiLB.com MWL Player of the Month in August, hitting .346 with 10 doubles, eight HR, 23 RBI and 21 runs scored in 27 games...his .664 SLG was the highest clip for any calendar month in his career.
- Earned MWL Player of the Week for the week of 8/20, hitting .500 (14-for-28) with five multi-hit efforts in seven games.

### 2016: Made his professional debut with the AZL Padres (R) and hit .295 (54-for-183) with 12 doubles, two triples, one HR and 21 RBI and 35 runs scored in 43 games.

• Assigned to Tri-City (A) on 8/19 and hit .233 (14-for-60) with one triple, six RBI and seven runs scored.

### **PERSONAL**

Hudson James Potts.

				HUD	SON	I PO	TTS	' CA	REE	R B	ATTII	NG F	RECO	ORD						
YR	CLUB	AVG	G	AB	R	Н	2B	3B	HR	RBI	SH	SF	HP	BB	so	SB	CS	OBP	SLG	E
2016	AZL Padres (R)	.295	43	183	35	54	12	2	1	21	0	1	2	9	34	8	4	.333	.399	4
	Tri-City (A)	.233	16	60	7	14	0	1	0	6	1	0	2	9	13	2	1	.352	.267	2
2017	Fort Wayne (A)	.253	125	491	67	124	23	4	20	69	0	2	6	23	140	0	1	.293	.438	9
2018	Lake Elsinore (A	).281	106	406	66	114	35	1	17	58	1	2	7	37	112	3	1	.350	.498	13
	San Antonio (AA	).154	22	78	5	12	0	0	2	5	0	0	1	10	33	1	0	.258	.231	4
Minor	r League Totals	.261	312	1218	180	318	70	8	40	159	2	5	18	88	332	14	7	.319	.430	32
*Led le	ague +Tied for leage	ue lead	@Reh	ab assig	nment															

### **CAREER TRANSACTIONS**

2015......Signed by the San Diego Padres as a first round selection (24th overall) in the First-Year Player Draft, June 20.



# **BOOG POWELL**

@ Boogpowell15

OUTFIELDER

BATS/THROWS: L/L OPENING DAY AGE: 26

BORN: January 14, 1993 in Irvine, CA

RESIDENCE: Mission Viejo , CA

ACQUIRED: Signed as a minor league free agent: January 28, 2019

### NON-ROSTER INVITEE

### **CAREER**

2018: Made his first-career Opening Day roster and split the season between OAK and Nashville (AAA), making a rehab stint with Stockton (A).

- Started the season with OAK (3/29-4/6) and played seven games, going 4-for-24 (.167) with one 2B and one 3B.
- Stole his first-career base at the ML level on 4/4 vs. TEX.
- Placed on the 10-day DL on 4/8 with a knee strain.
- Posted a .344 OBP between STK and NAS with 28 BB, and his 6.75 PA/BB was the second best in a season his career (6.23 PA/BB in 2014).

# 2017: Between SEA and OAK, played 52 games at the big-league level and hit .282 with three HR and 12 RBI...made his ML debut with SEA on 4/29 at CLE.

- Began the season with Tacoma (AAA), making his debut on 4/29 at CLE, though he was replaced as a PH in the seventh.
- . In three stints with SEA, hit .194 with two RBI in 23 games.
- Acquired on 8/6 by OAK from SEA in exchange for INF Yonder Alonso and was recalled on 8/11...hit .321 with three
  HR in 29 games with OAK.
- · Made 28 of his 29 starts against right-handers and hit .287 (31-for-108) with all three of his HR against RHP.
- Started 22 games with OAK (all in CF) after making seven starts with SEA (four in LF and three at DH)...also played
  one game in RF with SEA...went 3-for-9 (.333) with one BB as a pinch hitter.

# 2016: Spent the entire season with Tacoma (AAA), hitting .270 with 39 runs scored, nine 2B, two 3B, three HR, 27 RBI, 22 BB and 10 SB in 64 games.

- · Hit safely in 44 of 64 games with 19 multi-hit efforts (including four three-hit games).
- Began an 80-game suspension on 6/23 after being in violation of MLB's drug program.
- · Played for Aguilas in the Dominican Winter League following the season and hit .246 with six RBI in 42 games.

# 2015: Between Montgomery (AA) and Durham (AAA), played in a career-high 117 games and combined to hit .295 with 66 runs scored, 16 2B, nine 3B, three HR, 40 RBI, 61 BB, 18 SB and a .385 OBP.

- Began the season with MTG and was named to the Southern League All-Star team after hitting .328 with 44 runs scored, six 2B, six 3B, one HR, 22 RBI, 29 BB, 11 SB and a .408 OBP in 61 games.
- In 56 games with DUR, hit .257 with 18 RBI.
- Had his second-career five-hit game on 9/7 vs. Bowling Green, tying his five-hit performance on 7/17/12 vs. DSL Reds.

## 2014: Led the OAK system with a .343 average and .451 OBP, en route to being named to the Midwest League Mid-Season All-Star Team.

- In the ML All-Star game, won "Top Star" honors after going 1-for-3 with a two-run double, three runs scored and two SB.
- Began the season with Beloit (A) and was promoted to Stockton (A) on 6/2.
- · Served a 50-game suspension after violating Minor League Baseball's drug program...returned in late August.
- · Chosen by Baseball America as having the "Best Strike-Zone Discipline" in the ML after the season.
- Played for Mesa in the Arizona Fall League following the season, hitting .300 with two HR and 12 BB in 21 games.

2013: Spent the season with Vermont (A) and led the club in total bases (73), stolen bases (14) and sacrifice hits (six)...named to the New York-Penn League Mid-Season All-Star Team.

2012: Made his professional debut for the AZL Athletics (R), appearing in 35 games and hitting .306 (34-for-111) with 13 RBI and 15 BB.

### **OUICK HITS**

**HEIGHT/WEIGHT: 5-10/199** 

SERVICE TIME: 1.054

- MiLB.com Organization All-Star (2014, OAK)
- Mid-Season All-Star (NY-Penn League in 2013, Midwest League in 2014 and Southern League in 2015)
- ML Debut: April 29, 2017 at CLE (w/SEA)
- First ML Hit: May 16, 2017 vs. OAK, single off Santiago Casilla
- First ML Home Run: August 21, 2017 at BAL, off Brad Brach

### **PERSONAL**

Herschel Mack "Boog" Powell IV (not related to former MLB first baseman of same name)...originally signed by OAK scout Rick Magnante...graduated from Mission Viejo HS (CA)...attended Orange Coast College (CA) and led OCC in batting average (.398), hits (76) and runs (49) on his way to First-Team State and All-Conference honors in 2012... earned Midwest League All-Star MVP honors in 2014...originally nicknamed "Little Mack," but his parents began calling him "Boog"...met his namesake on Aug. 22, 2017 on the A's trip to Baltimore.

				B00	G P	OWE	LL'S	CA	REE	R B	ATTII	NG F	RECO	ORD						
YR	CLUB	AVG	G	AB	R	Н	2B	3B	HR	RBI	SH	SF	HP	BB	SO	SB	CS	OBP	SLG	Е
2012	Athletics (R)	.306	35	111	20	34	1	0	0	13	2	2	0	15	9	5	2	.383	.315	1
2013	Vermont (A)	.283	59	212	30	60	7	3	0	14	6	0	1	26	34	14	6	.364	.344	1
2014	Stockton (A)	.377	14	61	11	23	3	1	0	11	0	0	0	8	4	0	2	.449	.459	0
	Beloit (A)	.335	69	254	43	85	7	4	3	17	1	1	2	53	49	16	13	.452	.429	4
2015	Durham (AAA)	.257	56	206	22	53	10	3	2	18	4	2	2	32	41	7	6	.360	.364	4
	Montgomery (AA	.).328	61	238	44	78	6	6	1	22	2	1	4	29	38	11	8	.408	.416	3
2016	Tacoma (AAA)	.270	64	248	39	67	9	2	3	27	4	3	0	22	42	10	6	.326	.359	3
2017	SEATTLE	.194	23	36	6	7	0	0	0	2	1	0	0	6	9	0	0	.310	.194	0
	OAKLAND	.321	29	81	18	26	5	0	3	10	0	2	0	9	21	0	1	.380	.494	1
	Tacoma (AAA)	.340	58	206	46	70	9	2	6	33	1	3	1	28	27	11	5	.416	.490	3
	Nashville (AAA)	.250	3	16	1	4	1	0	0	0	0	0	0	1	5	0	0	.294	.313	0
2018	OAKLAND	.167	7	24	3	4	1	1	0	0	0	0	0	1	6	1	1	.200	.292	1
	Nashville (AAA)	.224	38	147	18	33	2	0	0	8	3	0	1	23	36	5	6	.333	.238	2
	Stockton (A)	.200	4	10	4	2	1	0	0	1	0	0	0	5	1	1	1	.467	.300	0
Major	League Totals	.262	59	141	27	37	6	1	3	12	1	2	0	16	36	1	2	.333	.383	2
Minor	r League Totals	.298	461	1709	278	509	56	21	15	164	23	12	11	242	286	80	55	.386	.382	21

\*Led league +Tied for league lead @Rehab assignment

### **CAREER TRANSACTIONS**

- 2012......Signed by the Oakland Athletics in the 20th round of the First-Year Player Draft, June 14.
- 2015......Acquired by the Tampa Bay Rays along with John Jaso, Daniel Robertson and cash considerations in exchange for Ben Zobrist and Yunel Escobar, January 10.
- 2016.......Acquired by the Seattle Mariners along with Nathan Karns and C.J. Riefenhauser in exchange for Danny Farquhar, Brad Miller and Logan Morrison, November 5.
- 2017......Acquired by the Oakland Athletics from the Seattle Mariners in exchange for Yonder Alonso, August 6.
- 2019......Signed by the San Diego Padres as a minor league free agent, January 28.



# CAL QUANTRILL

**RIGHT-HANDED PITCHER** 

BATS/THROWS: L/R HEIGHT/WEIGHT: 6-3/201 **OPENING DAY AGE: 24 SERVICE TIME: 0.000** 

BORN: February 10, 1995 in Port Hope, ON, Canada

RESIDENCE: Port Hope, ON, Canada

ACQUIRED: Signed as a first-round selection (eighth overall) in the 2016 First-Year

Player Draft

### **NON-ROSTER INVITEE**

### **CAREER**

2018: Split the season between San Antonio (AA) and El Paso (AAA), recording career highs in wins (nine), SO (123), starts (28) and IP (148.0).

- His 16 starts and 87.2 IP in the first half led the Texas League while his 81 SO ranked 2nd and six wins ranked T-2nd...was one of a leauge-best nine Missions selected to the TL All-Star Game.
- · Recorded a season-high 10 on 6/3 at Springfield, allowing just three hits across 7.0-shutout IP in SA's 6-0 victory.
- Earned winning decisions in a career-best four consecutive starts from 5/29-6/14...posted a 1.82 ERA (5 ER, 24.2 IP) with 26 SO against four walks and a .216 opponent clip over the stretch.
- Promoted to ELP on 8/5 and went 3-1 with a 3.48 ERA with 22 SO against five BB...in five of his six starts, he went at least 5.0 IP and allowed three earned runs-or-fewer.
- In his first career postseason start, he earned the win and helped ELP avoid the sweep in the Game 3 of the PCL semifinals on 9/7 at Fresno, tossing 6.0 shutout-IP of two-hit ball, striking out seven and walking one in ELP's 2-0 win.
- Entered 2019 rated as the Padres No. 10 prospect by Baseball America.

### 2017: Split the season between Lake Elsinore (A) and San Antonio (AA), pitching to a combined 7-10 record with a 3.80 ERA (49 ER, 116.0 IP) with 110 SO against 40 BB in 22 games (all starts).

- · Began the season with LE and was named a California League Mid-Season All-Star.
- Allowed three earned runs-or-fewer in 12 of his 14 starts with LE, two-or-fewer in nine and one-or-less in six.
- Selected to the the World roster representing Canada in the SiriusXM All-Star Futures Game at Marlins Park during the All-Star Break...tossed 1.0 IP and allowed two runs on two hits and a walk.
- Promoted to SA on 7/11 and made eight starts for the Missions, posting a 1-5 record and a 4.04 ERA (19 ER, 42. IP).
- Tabbed as having the best changeup in the Padres system by Baseball America following the season.
- Entered 2018 rated as the No. 40 prospect by MLB Pipeline, No. 52 by Baseball America and No. 81 by ESPN.com.

### 2016: Made 12 starts in his first professional season between the AZL Padres (R), Tri-City (A) and Fort Wayne (A).

### **PERSONAL**

Cal Paul Quantrill...son of Alyson and Paul Quantrill, a former Padre and 13-year MLB veteran pitcher...four-time varsity letterman in baseball at Trinity College in Ontario, Canada...lettered twice in hockey and three times in volleyball... played for Team Canada 18-U for three years, competing in two World Championships and a World Qualifier (Seoul, Taichung and Cartagena)...Team Canada won the 18-U World Championship in Seoul...in 2014, became the first freshman pitcher to start Opening Day for Stanford University since Mike Mussina in 1998...led Stanford in IP (110.2) and SO (98) and was named the Pac-12 Freshman of the Year and to the All-Pac-12 Team...as a sophomore in 2015, was on the Golden Spikes Award preseason watch list and began the season 2-0 with a 1.93 ERA before undergoing Tommy John surgery on 3/20/15...missed his junior season while recovering from surgery...has a yellow lab named Chevy...likes sandwiches from Board & Brew...favorite TV show is Friends...roots for the Toronto Maple Leafs...originally signed by Padres scout Sam Ray.

			CA	L QL	JANT	RIL	L'S C	ARE	ER PIT	CHIN	IG RI	ECOF	RD						
YR	CLUB	W-L	ERA	G	GS	CG	SHO	sv	IP	Н	R	ER	HR	НВ	BB	SO	WP	BK	AVG
2016	AZL Padres	0-2	5.27	5	5	0	0	0	13.2	12	8	8	0	1	2	16	0	0	.231
	Tri-City (A)	0-2	1.93	5	5	0	0	0	18.2	15	7	4	0	1	2	28	1	1	.205
	Fort Wayne (A)	0-1	17.36	2	2	0	0	0	4.2	12	9	9	1	0	4	2	0	0	.522
2017	Lake Elsinore (A)	6-5	3.67	14	14	0	0	0	73.2	78	35	30	5	4	24	76	5	1	.273
	San Antonio (AA)	1-5	4.04	8	8	0	0	0	42.1	52	24	19	5	0	16	34	1	0	.295
2018	El Paso (AAA)	3-1	3.48	6	6	0	0	0	31.0	39	17	12	4	1	5	22	1	0	.300
	San Antonio (AA)	6-5	5.15	22	22	0	0	0	117.0	135	78	67	12	5	38	101	5	1	.288
Mino	League Totals	16-21	4.46	62	62	0	0	0	301.0	343	178	149	27	12	91	279	13	3	.284

\*Led league +Tied for league lead @Rehab assignment

### CAREER TRANSACTIONS

2013......Drafted by the New York Yankees in the 26th round of the First-Year Player Draft (did not sign)

2016......Signed by the San Diego Padres as a first-round (eighth overall) selection in the First-Year Player Draft, June 20.

@Cal Quantrill47

**OUICK HITS** 

• Entered 2019 rated as the Padres No. 10 prospect by Baseball America.

Selected to the World roster representing

Canada in the SiriusXM All-Star Futures

Named a Texas League Mid-Season

All-Star for San Antonio in 2018 and a California League Mid-Season All-Star

Game at Marlins Park in July 2017.

for Lake Elsinore in 2017.



# **ESTEBAN QUIROZ**

**INFIELDER** 

BATS/THROWS: L/R

HEIGHT/WEIGHT: 5-6/188
SERVICE TIME: 0.000

**OUICK HITS** 

Spent the first seven years of his

professional career in the Mexican

League (2011-17), playing 437 games and hitting .293/.402/.451 with 85 2B, four 3B,

Played with Luis Urías for Mexico in the

2017 World Baseball Classic, hitting .667

(4-for-6) in three games with a team-

• 2017 Mexican League Mid-Season All-

· Owned a career .402 OBP in the Mexican

League and posted an OBP of at least

.390 in four straight years from 2014-17.

38 HR, 176 RBI and 217 BB.

leading two HR and five RBI.

Star (Yucatan Leones)

OPENING DAY AGE: 27
BORN: February 17, 1992 in Sonora, Mexico

RESIDENCE: Sonora, Mexico

ACQUIRED: From BOS in exchange for Colten Brewer: November 20, 2018

### **NON-ROSTER INVITEE**

### **CAREER**

2018: Spent most the season with Portland (AA), including a rehab assignment with the GCL Red Sox (R), playing 32 games with POR and slashing .283/.406/.547 with five 2B, one 3B, seven HR and 31 RBI.

- His .547 SLG between POR and RSX set a career high in a single season.
- Hit .299 (26-for-87) with POR, logging five 2B, seven HR, 24 RBI and a 1.011 OPS...his .598 SLG led the team and his .413 OBP ranked third.
- Between the two clubs, his 3.42 AB/RBI (31 RBI to 106 AB) set a career best in a season.
- Played 29 games for the Caneros de Los Mochis in the Mexican Pacific Winter League, slashing .256/.409/.511 with six 2B, one 3B, five HR, 17 RBI and 23 BB.

2017: Named a Mexican League Mid-Season All-Star in his first season with Yucatan (MEX), hitting .293 (84-for-287) with 11 HR and a .428 OBP in 89 games...had his contract purchased by BOS from YUC on 11/21.

# BOS from YUC on 11/21. • Prior to the start of the regular season, played with Luis Urías for Team Mexico in the 2017 World Baseball Classic,

- hitting .667 (4-for-6) in three games with a team-leading two HR, five RBI and five runs.

  Led the club in BB (64) and OBP (.428) and had the second-highest BB/SO ratio among qualifying ML hitters (1.56,
- Led the club in BB (64) and OBP (.428) and had the second-highest BB/SO ratio among qualifying ML nitters (1.56 64 BB/41 SO)...also set career highs in XBH (34) and steals (8-for-10).
- Homered in four straight games from 5/7-11, accruing 12 RBI in that time.
- Following the season, hit .264 with a .388 OBP in 59 games for Mazatlan in the Mexican Pacific Winter League.

2016: Spent the entire season with Quintana Roo (MEX), leading the team in average (.335), OPS (.972), and BB (66) and ranking second in HR (15), RBI (63), R (69) and SLG (.522).

- Set a career high in hits (113), average (.335), OBP (.449), OPS (.972), HR (15), RBI (63) and walks (66).
- · Ranked second in the Mexican League in OBP (.449).
- Recorded three multi-HR games: 4/7 at Puebla, 5/13 vs. Ciudad del Carmen and 7/22 vs. Laguna.
- Reached base via hit or BB in 34 consecutive games from 6/9-8/3.
- Prior to the season, helped Mexico go 3-0 in the World Baseball Classic Qualifier, going 3-for-9 with one HR and four RBI).
- Following the season, appeared in 31 games with Mazatlan of the Mexican Pacific Winter League.

2015: In 96 games for Quintana Roo (MEX) hit .315 (103-for-327) with a .396 OBP and made starts at 3B (45), SS (25), 2B (one), LF (10), RF (two) and CF (two).

- Hit safely in 31 of 36 games from 5/20-7/4 (.376, 53-for-141).
- Helped QR win the Serie del Rey, appearing in 19 postseason games and batting .323 (20-for-62) with a .419 OBP.
- Following the season, hit .317 (72-for-227) with seven HR and a .401 OBP in 65 games for Mazatlan of the Mexican Pacific Winter League...started each of MAZ's 18 postseason games, helping the club win the league championship.

2014: Hit .227 (10-for-44) in 19 games with Quintana Roo (MEX)...following the season, batted .333 (17-for-51) with a 1.011 OPS in 24 games for Obregon of the Mexican Pacific Winter League.

2013: Spent the season with Quintana Roo (MEX) batting .200 (11-for-55) in 27 games with a .343 OBP (10 BB).

2012: Hit .255 (60-for-235) in 85 games for Quintana Roo (MEX) and logged his first- career HR as a professional on 4/22 vs. Yucatan.

2011: In his first professional season, appeared in 24 games for Quintana Roo (MEX) and recorded his first professional hit on 6/1 vs. Tabasco, a PH single.

# **D** PLAYERS

### **PERSONAL**

Jesus Esteban Quiroz...is the son of Jesus and Maria...has two sisters, Anna and Karen... is nicknamed "Pony"...he and his wife, Melissa, have a son, Esteban Jr... his all-time favorite baseball player is Jose Altuve...as part of the Red Sox Rookie Development Program in January 2018, helped paint murals at the Dimock Center in Roxbury, MA, and visited patients at Boston Children's Hospital.

			ESTE	BAN	QUI	ROZ	"ຣ ເ	CARI	EER	BAT	<b>FING</b>	RE	COR	D					
YR	CLUB AVG	G	AB	R	Н	2B	3B	HR	RBI	SH	SF	HP	ВВ	SO	SB	CS	OBP	SLG	Е
2011	Quintana Roo (MEX) .120	24	25	4	3	0	0	0	1	0	0	1	2	7	0	0	.214	.120	0
2012	Quintana Roo (MEX) .255	85	235	35	60	12	3	4	22	2	0	4	25	38	4	2	.337	.383	10
2013	Quintana Roo (MEX) .200	27	55	8	11	5	0	0	2	0	0	2	10	12	0	1	.343	.291	2
2014	Quintana Roo (MEX) .227	19	44	8	10	4	1	1	4	3	1	2	11	5	1	0	.397	.432	2
2015	Quintana Roo (MEX) .315	96	327	56	103	23	0	7	35	3	2	6	39	57	3	7	.396	.450	16
2016	Quintana Roo (MEX) .335	97	337	69	113	18	0	15	63	2	4	7	66	48	4	4	.449	.522	15
2017	Yucatan (MEX) .293	89	287	64	84	23	0	11	49	3	0	4	64	41	8	2	.428	.488	5
2018	Portland (AA) .299	24	87	19	26	5	0	7	24	0	0	4	13	19	1	1	.413	.598	1
	GCL Red Sox (R).211	8	19	3	4	0	1_	0	7	0	3	1_	6	3	0	0	.379	.316	0
Mino	r League Totals .292	469	1416	266	414	90	5	45	207	13	10	31	236	230	21	17	.402	.458	51

\*Led league +Tied for league lead @Rehab assignment

### **CAREER TRANSACTIONS**

2017......Signed by the Boston Red Sox as a minor league free agent, November 21.

2018......Acquired by the San Diego Padres from BOS in exchange for Colten Brewer, November 20.

@ BuddyLoco23



# **BUDDY REED**

OUTFIELDER

BATS/THROWS: S/R

**OPENING DAY AGE: 24** 

BORN: April 27, 1995 in Bronx, NY

RESIDENCE: Tampa, FL

ACQUIRED: Signed as a second-round selection in the 2016 First-Year Player Draft

HEIGHT/WEIGHT: 6-4/218 SERVICE TIME: 0.000

NON-ROSTER INVITEE

### **CAREER**

2018: Split the season between Lake Elsinore (A) and San Antionio (AA), hitting a combined .271 (134-for-494) with 28 doubles, seven triples, 13 HR, 62 RBI and 75 runs in 122 games.

- Converted 51 of his 61 stolen base attempts (83.6%), which were the fifth most SB in the entire minors.
- Named to MLB Pipeline's 2019 All-Defense Team, recording 12 OF assists and committing just four errors (.986 fielding percentage).
- Earned California League Player of the Month honors for April...
  in 22 April games, he hit .366 (34-for-93) with six 2B, five HR, 14
  RBI, 18 runs and 13 SB...collected a career-high-tying four hits on back-to-back occasions (4/17-18)...posted six games with three-or-more hits as part of his 11 multi-hit games in the opening month.
- Named Cal League Player of the Week on twice (4/22 and 5/18).
- Went on to hit .306 (68-for-222) with 15 2B, seven 3B, seven HR, 33 RBI and 20 SB in 57 games for LE from 5/1-7/7, earning Cal League Mid-Season All-Star honors and a promotion to SA on 7/9.
- Also named a High Class-A All-Star by Baseball America and an MiLB Organization All-Star for SD.
- Selected to the the U.S.roster for the SiriusXM All-Star Futures Game at Nationals Park during the All-Star Break...went 1-for-2 with a single and made perhaps the defensive play of the game, ranging far to his left to rob his new Double-A teammate, Fernando Tatis Jr., of extra bases.

### **OUICK HITS**

- MLB Pipeline's 2019 All-Defense Team
- Entered 2019 rated as the Padres No. 25 prospect by Baseball America and No. 26 by ESPN.com.
- MiLB.com Organization All-Star for SD in 2018
- Baseball America High-Class A All-Star (2018)
- SiriusXM Futures Game Selection (2018)
- Arizona Fall Stars Game MVP (2018)
- California League Mid-Season All-Star for Lake Elsinore (2018)
- MiLB.com Cal League Player of the Month (April 2018)
- Made 43 starts in the Missions' OF and hit .179 (32-for-179) with seven 2B, one HR, 15 RBI, 21 runs scored and 18 SB.
- · Started in seven of SA's eight postseason games and hit .125 with a triple, two RBI and five runs scored.
- Played in the Arizona Fall League following the season for the league champion Peoria Javelinas and was a Fall Stars Game selection, earning MVP of the contest after hitting a game-tying triple in the bottom of ninth and eventually scoring the game-winning run...hit .333 (22-for-66) with seven XBH and 13 SB in 17 AFL games.
- Entered 2019 rated as the Padres No. 25 prospect by Baseball America and No. 26 by ESPN.com.

2017: Spent the entire season with Fort Wayne (A) and hit .234 (74-for-316) with 17 doubles, eight triples, six HR, 35 RBI, 48 runs scored and 12 SB across 88 games played.

 Played in the Australian Baseball League following the season and hit .326 (45-for-138) with eight doubles, four triples, 10 HR, 21 RBI and 38 runs scored in 31 games for the Canberra Cavalry.

2016: Made his professional debut with Tri-City (A) and hit .254 (52-for-205) with nine doubles, four triples, 13 RBI, 31 runs scored and 15 SB.

#### **PERSONAL**

Full name is Michael Elliot Reed...is the son of Michael Reed Sr. and Yvette Briscoe...named to the SEC All-Defensive Team in 2015 and 2016 for the University of Florida Gators...as a freshman in 2001, became the third rookie since 2001 to debut in CF...earned a total of nine versity letters in soccer, hockey and baseball from St. George's school in Middletown, R.I...main hobbies include traveling and spearfishing...if he wasn't pursuing baseball he'd be aiming for a career as a sports journalist...favorite baseball player is Derek Jeter and his favorite artist is Micahel Jackson... his favorite movie is Avatar and enjoys watching SpongeBob SquarePants...credits his dad as the person who has influenced him the most...considers his Fall League championship in November 2018 as his biggest baseball accomplishment...orignally signed by Padres' scout Chris Kelly.

				BUI	DDY	REE	D'S	CAI	REEI	R BA	TTIN	G R	ECO	RD						
YR	CLUB	AVG	G	AB	R	Н	2B	3B	HR	RBI	SH	SF	HP	BB	SO	SB	CS	OBP	SLG	Е
2016	Tri-City (A)	.254	51	205	31	52	9	4	0	13	0	2	1	22	53	15	5	.326	.337	4
2017	Fort Wayne (A)	.234	88	316	48	74	17	8	6	35	1	3	3	23	97	12	8	.290	.396	2
2018	Lake Elsinore (A)	.324	79	315	54	102	21	7	12	47	1	2	1	24	84	33	7	.371	.549	2
	San Antonio (AA	.179	43	179	21	32	7	0	1	15	1	3	0	12	63	18	3	.227	.235	2
Mino	r League Totals	.256	261	1015	154	260	54	19	19	110	3	10	5	81	297	78	23	.311	.403	10
*Led le	ague +Tied for leag	ue lead	@Reh	ab assig	nment															

### **CAREER TRANSACTIONS**



# HUNTER RENFROE

@Hunter\_Renfroe

10

BATS/THROWS: R/R

OPENING DAY AGE: 27

BORN, January 28, 4003 in Crustel Seriese

MS

**BORN:** January 28, 1992 in Crystal Springs, MS **RESIDENCE:** Crystal Springs, MS

ACQUIRED: Signed as a first-round (13th overall) selection in the 2013 First-Year Player Draft

#### **CAREER**

2018: Matched his Padres rookie record from 2017 with a club-leading 26 HR in 2018...also ranked first on the team in SLG (.504) and second in RBI (68), go-ahead RBI (16) and extra-base hits (50).

- Led the SD outfield with six outfield assists and ranked second in starts (95) and innings played (855.0)...made 54 starts in LF and 41 in RF.
- Collected just one multi-hit game through his first 17 contests (.200/.281/.440) from 3/29-4/17 before being placed on the 10day DL on 4/21 (retro 4/18) with right elbow inflammation, forcing him to miss 32 games.
- Reinstated from the DL on 5/28 and slashed .258/.328/.460 in his 40 games played leading up to the All-Star break from 5/28-7/15.
- Hit a pinch-hit grand slam on 6/3 vs. CIN, the 12th pinch-hit slam in SD history...became the seventh player in club history to hit a go-ahead PH slam and first since Archi Cianfrocco in 1995... it was the first go-ahead PH slam in the majors since MIL Jason Rogers off STL Trevor Rosenthal in 2015.
- Finished August as the NL RBI leader with 27...with Wil Myers tying for the NL RBI lead in July with 23, the duo became the first Padre teammates to lead or tie for the most RBI in the NL in consecutive calendar months since Chase Headley did so in 2012 in Aug (31 RBI) and Sept (30 RBI).
- In his 27 August games, he slashed .302/.322/.613 with six doubles, nine HR, 27 RBI and 13 runs scored...his 115 at-bats were the most he's had in any month and his .302 average was the highest of any month of his career (min. 30 at-bats).
- Hit safely in a then-career-high seven consecutive games from 8/2-9 before setting a new personal hit streak record with 11 consecutive games from 8/23-9/3, slashing .348/.340/.717 with five HR over the stretch.
- Homered in a career-high four consecutive games from 8/5-9, one of just two Padres to homer in four straight in 2018 (also: Wil Myers, 7/7-10)...also collected two hits in each of those four contests, setting a personal multi-hit game streak record.
- Hit his fourth career grand slam and second of the season on 8/9 at MIL, accounting for each of the Padres previous four slams...he's the first Friar in franchise history to have such a streak, and the last player in ML to do so was Matt Kemp for LAD from 2008 to 2009...the last Padre to hit multiple grand slams in a season was Derek Norris in 2015.
- Hit safely in 18 of his 25 games in September (.224 AVG) and hit nine home runs for the second consecutive month, which ranked tied for fourth in the majors.
- Recorded his fifth career multi HR game on 9/1 vs. COL in SD's 4-2 defeat.
- Hit .280 (35-for-125) with 12 HR and 32 RBI in 36 day games compared to a .234 clip (65-for-278) with 14 HR and 36 RBI in 81 night games.
- Hit .303 (43-for-142) from the seventh inning on compared to a .218 clip (57-for-261) in innings 1-6.
- Hit .467 (7-for-15) in the pinch in 2018 with one double, three HR, nine RBI and two walks, the highest average in the majors (min. 15 plate app).
- Went 4-for-10 in extra-inning action.

# 2017: Made his first career Opening Day roster and spent the majority of his season with SD, appearing in 122 games (117 starts), all in right field.

- Set the Padres single-season rookie home run record with 26 long balls.
- His 26 home runs ranked second on the team and tied for second among all NL rookies...among NL rookie leaders, he also ranked fourth in doubles (25) and total bases (208), fifth in at-bats (445) and RBI (58), sixth in hits (103) and seventh in runs scored (51), multi-hit games (25) and games played (122).
- · His nine outfield assists led all NL rookies, tied for fourth among all NL players and tied for 11th in the majors.
- Homered in consecutive games four times during the season (5/14-15, 6/4-6, 6/14-16 and 9/27-28).
- Recorded eight walks in seven games from 5/11-17...prior to the seven-game span, he had recorded just five walks through his first 45 MLB games.

### **OUICK HITS**

- In 2017, set the Padres single-season rookie home run record with 26 long balls.
- Became the first Padres rookie to ever hit three home runs in a game and the first Padre to hit three homers in a game at Petco Park on September 20, 2017 vs. ARI
- Selected to the US roster for the 2016 SiriusXM Futures Game in San Diego for the second time in his career (also, 2014 in MIN)
- ML Debut: September 21, 2016 vs. ARI
- First ML Hit: September 22, 2016 vs. SF, single off of Jeff Samardzija
- First ML Home Run: September 24, 2016 vs. SF, solo off Madison Bumgarner

#### 2017 continued...

- Hit a go-ahead grand slam on 5/29 vs. CHC in SD's 5-2 victory on Memorial Day...it was his second career grand slam, joining Melvin Nieves (1995) as the only two players in Padres history to have grand slams as a rookie (ELIAS)... his other grand slam came on 9/27/16 vs. LAD as part of his two-home run, seven-RBI game.
- Optioned to El Paso (AAA) on 8/19 and responded with back-to-back Pacific Coast League Player of the Week awards for the weeks of 8/27 and 9/4...became just the third PCL player to win back-to-back weekly awards since 2009 and first since teammate Austin Hedges in 2016.
- In 14 games for the Chihuahuas he hit .509 (28-for-55) with seven doubles, a triple, four home runs, 18 RBI and 18 runs scored....in the postseason, he hit safely in six of eight games but the Chihuahuas fell one game shy of capturing back-to-back PCL titles.
- Recalled from ELP to SD on 9/18...on 9/20 vs. ARI, became the only rookie in the majors in 2017 and the first Padres
  rookie to ever hit three home runs in a game...he was the first Padre to ever hit three homers in a game at Petco
  Park and it was the seventh time a Padre has ever accomplished the feat (last: Phil Nevin, 10/6/01).
- Nominated by the Padres for the 2017 Roberto Clemente Award, the most prominent award given to the player who
  best represents Major League Baseball through extraordinary character, community involvement, philanthropy and
  positive contributions on and off the field.

# 2016: Spent the majority of the season with El Paso (AAA) and was named Most Valuable Player of the Pacific Coast League before making his ML debut with the Padres.

- Got his first taste of the majors, receiving his first career call-up on 9/21 and hit .371 (13-for-35) with three doubles, four homers and 14 RBI in 11 games before the end of the regular season.
- Earned NL Player of the Week honors during the final week of the season, hitting .409 (9-for-22) with an NL-best 13 RBI during that week.
- In just his sixth MLB game on 9/27 vs. LAD at Petco Park, he hit two home runs and drove in seven runs...per ELIAS, since 1920, only two other players have driven in as many as seven runs in a single game within their first 20 games in the majors, including J.R. Towles for HOU in 2007 (eight RBI in his sixth game) and Jarrett Parker for SF (seven RBI in his 14th game).
- The next day on 9/28 vs. LAD, he hit a home run and drove in four...per ELIAS, became the first rookie to hit at least
  three home runs and 11 RBI over a two-game span since Fred Lynn did so in 1975, the same year Lynn became
  the first ever to win an MVP and Rookie of the Year award in the same season.
- His seven RBI game was just one shy of the Padres team record for most RBI in a single game, with eight by Ken Caminiti on 9/19/95 and eight by Nate Colbert on 8/1/72.
- His seven RBI were the most ever in a single game by a Padres rookie, breaking the previous record of six by Ryan Schimpf set earlier in the season on 8/12 at NYM.
- Made his ML debut with a pinch-hit appearance on 9/21 vs. ARI, drawing an intentional walk in his first career plate
  appearance...the first player to be intentionally walked in his first big league plate appearance since Luis Lopez in 2001.
- Received his first career start the next day on 9/22 vs. SF, playing right field and going 2-for-4.
- Hit his first career home run on 9/24 vs. SF, a solo shot off Madison Bumgarner.
- Selected to the U.S. Roster in the 2016 Futures Game played at Petco Park, starting the game for the U.S. in right field, batting cleanup and going 0-for-2 with a walk.
- After spending the majority of the season with ELP, where he helped the Chihuahuas win their first ever Pacific
  Coast League title, he was also named the PCL Most Valuable Player, hitting .306 (163-for-533) with 34 doubles,
  five triples, 30 home runs, 105 RBI and 95 runs scored in 133 games, ranking tied for the PCL lead in homers.
- Renfroe was also honored with PCL Mid-Season and Post-Season All-Star honors.
- In the first half of the season with ELP, he hit .335 (119-for-355) with 27 doubles, four triples, 21 home runs, 76 RBI and 68 runs scored in 84 games before hitting .247 (44-for-178) with seven doubles, one triple, nine homers, 29 RBI and 27 runs over his final 49 games in the second half for the Chihuahuas.

# 2015: Hit a combined .272 (139-for-511) with 27 doubles, five triples, 20 home runs, 78 RBI and 65 runs scored in 133 games between San Antonio (AA) and El Paso (AAA).

- Began the season with SA, hitting .259 (109-for-421) with 22 doubles, three triples, 14 HR, 54 RBI and 50 runs scored in 112 games before being promoted to ELP on 8/19.
- Hit .333 (30-for-90) with 13 XBH in 21 games for ELP.
- Over four postseason games for ELP he went 5-for-17 (.294) with three HR, six RBI and four runs scored.

### 2014: Split the season between Lake Elsinore (A) and San Antonio (AA) and was named to the California League Mid-Season All-Star Team.

- Opened the season in LE, hitting .295 with 21 doubles, three triples, 16 HR, 52 RBI and 46 runs in 69 games.
- Made the start in right field for the Cal League All-Stars on 6/17 in the California League-Carolina League All-Star Game in Wilmington, DE.
- Selected to the US roster at the SiriusXM Futures Game at Target Field in Minneapolis on 7/13, getting the start in right field and going 1-for-2.
- Tabbed as the ninth-best prospect in the California League by Baseball America following the season.
- Promoted to SA on 6/18 where he hit .232 with 12 doubles, five HR, 23 RBI and 23 BB in 60 games for the Missions.
- Following the season, played for the Surprise Saguaros of the Arizona Fall League, where he led the league in XBH (16), total bases (58), SLG (.569), was tied for the league lead in HR (six), ranked tied for second in doubles (9), third in RBI (20) and fourth in hits (29).

# **D** PLAYERS

#### 2014 continued...

- Was named to the AFL West Division Fall Stars Team, hitting a pinch-hit home run in the sixth inning...was named
  to the AFL's All-Prospect Team following the winter season.
- Enters the 2015 season ranked by Baseball America as being the third-best prospect as well as being tabbed as being the "Best Power Hitter" and "Best Defensive Outfielder" in the Padres system.

# 2013: Split his first professional season between Eugene (A) and Fort Wayne (A) and was named a Northwest League Mid-Season All-Star.

- Saw his first action as a professional with EUG where he hit .308 with nine doubles, four home runs, 18 RBI and 20 runs scored in 25 games for the Emeralds.
- Came off the bench in the Northwest League All-Star Game and went 1-for-2, including the game-winning RBI single
  in the ninth inning for the South Division All-Stars.
- Promoted to FW on 8/10 and hit .212 with two home runs and seven RBI in 18 games for the TinCaps.
- Following the season, was ranked by Baseball America as being the fourth-best prospect in the Padres system
  and the second-best in the Northwest League...was also named the "Best Power Hitter" in San Diego's system.

### **PERSONAL**

Dustin Hunter Renfroe...is the son of Todd and Tammy...married to Courtney...graduated from Copiah Academy in Gallman, MS...set a Mississippi Association of Independent Schools record with 20 home runs and was named Player of the Year after his senior year in 2010...also played for the Colonels football, basketball and track teams...was selected by the Boston Red Sox in the 31st round of the 2010 First-Year Player Draft, but chose to attend Mississippi State...hit .345 with 16 home runs and 65 during his junior season in 2013 and led the Bulldogs to the College World Series finals, their first championship appearance in any sport...has a dog named Timber...his favorite restaurant in San Diego is Lou and Mickey's...was a big fan of Chipper Jones growing up...his favorite TV show is *Game of Thrones* and his favorite actor is Will Smith...roots for the Dallas Cowboys...originally signed by Padres scout Andrew Salvo.

			ŀ	TNU	ER R	ENF	ROI	E'S (	CAR	EER	BAT"	TING	i RE	COR	D					
YR	CLUB	AVG	G	AB	R	Н	2B	3B	HR	RBI	SH	SF	HP	ВВ	so	SB	CS	OBP	SLG	Е
2013	Eugene (A)	.308	25	104	20	32	9	0	4	18	0	2	0	5	26	2	0	.333	.510	1
	Fort Wayne (A)	.212	18	66	6	14	5	0	2	7	1	0	1	4	23	0	0	.268	.379	2
2014	Lake Elsinore (A)	.295	69	278	46	82	21	3	16	52	0	3	7	28	81	9	3	.370	.565	5
	San Antonio (AA)	.232	60	224	17	52	12	0	5	23	0	2	0	25	53	2	1	.307	.353	6
2015	El Paso (AAA)	.333	21	90	15	30	5	2	6	24	0	1	0	4	20	1	0	.358	.633	3
	San Antonio (AA	).259	112	421	50	109	22	3	14	54	0	6	3	33	112	4	1	.313	.425	6
2016	El Paso (AAA)	.306	133	533	95	163	34	5	30	105	0	4	4	22	115	5	2	.336	.557	3
	SAN DIEGO	.371	11	35	8	13	3	0	4	14	0	0	0	1	5	0	0	.389	.800	2
2017	SAN DIEGO	.231	122	445	51	103	25	1	26	58	0	1	6	27	140	3	0	.284	.467	9
	El Paso (AAA)	.509	14	55	18	28	7	1	4	18	0	0	0	6	7	1	0	.557	.891	2
2018	SAN DIEGO	.248	117	403	53	100	23	1	26	68	0	5	3	30	109	2	1	.302	.504	8
	El Paso (AAA)@	.220	10	41	6	9	1	0	2	4	0	0	0	2	10	0	0	.256	.390	0
Major	League Totals	.245	250	883	112	216	51	2	56	140	0	6	9	58	254	5	1	.296	.497	19
Minor	League Totals	.286	462	1812	273	519	116	14	83	305	1	18	15	129	447	24	7	.336	.503	28
*Led le	ague +Tied for leag	ue lead	@Reh	ab assig	nment															

### **CAREER TRANSACTIONS**

2010......Selected by the Boston Red Sox in the 31st-round of the First-Year Player Draft (did not sign).

2013......Signed by the San Diego Padres as a first-round (13th overall) selection in the First-Year Player Draft, July 9.

@La Mole 13



# **FRANMIL REYES**

OUTFIELDER

BATS/THROWS: R/R

HEIGHT/WEIGHT: 6-5/282

**OUICK HITS** 

· His 25 home runs and 102 RBI in 2017 led

· MiLB.com California League Player of the

· First ML Hit: May 15, 2018 vs. SF, single

First ML Home Run: May 21, 2018 vs.

WSH, two-run HR off Gio Gonzalez

the Padres minor league system.

• ML Debut: May 14, 2018 vs. COL

Month (June, 2016).

off Chris Rusin

OPENING DAY AGE: 23 SERVICE TIME: 0.115

BORN: July 7, 1995 in Palenque, Dominican Republic

RESIDENCE: Palenque, Dominican Republic

ACQUIRED: Signed as a non-drafted free agent: November 1, 2011

### CAREER

2018: Split the season between El Paso (AAA) and SD, making 71 starts for the Padres in RF and becoming the franchise's first 23-and-under player to log an OPS over .800 (min. 250 plate appearances) since Gary Sheffield in 1992.

- Began the season with ELP and his 14 HR led all of baseball (majors and minors) at the time of his first big league call-up on 5/14.
- Earned Pacific Coast League Player of the Week honors for 4/30-5/6, slashing .607/.645/1.571 with three doubles, eight home runs, 14 RBI, 13 runs and three walks over the seven-game span.
- Collected eight consecutive multi-hit efforts for the Chihuahuas from 5/1-8 (.667 avg, 20-for-30).
- Made his ML debut on 5/14 vs. COL and recorded his first ML hit the next day on 5/15 vs. COL, a single off Chris Rusin.
- Hit his first ML HR on 5/21 at WSH, a two-run HR off Gio Gonzalez.
- Homered in a career-high three consecutive games from 5/28-30...homered in back-to-back games four more times throughout the season (6/4-5 at ATL, 8/5 at CHC and 8/7 at MIL, 8/25-26 at LAD and 8/30-31 vs. COL).
- Optioned to ELP on 6/21 and hit safely in 16 of his 22 games (.288/.406/.413) from 6/21-8/2 before being recalled by SD on 7/10.
- Made two starts and went 2-for-12 (.167) at the dish in SD's 13 games between 7/11-28, before being optioned to ELP on 7/29.
- Recalled by SD for the remainder of the season on 8/4...homered in three of the club's next four games from 8/5-8 (.600/.625/1.333).
- Started in RF for 45 of the club's 49 games from 8/5 through the end of the season, slashing .318/.385/.548 with six doubles. 10 HR. 17 walks and 22 runs scored.
- Hit his first-career walk-off HR in the 13th inning on 8/30 vs. COL...it was SD's fourth walk-off win of the season and their first of two walk-off HR in 2018 (also: Francisco Mejia, 9/16 vs. TEX).
- Recorded his first-career multi-HR game on 9/3 at ARI, going 2-for-3 with four RBI in SD's 6-2 victory.
- Hit safely in a team-high 12 consecutive games from 9/7-21, slashing .405/.479/.500 over the stretch...it was the longest streak by a Padre since Yangervis Solarte's 14-game streak in 2016 (9/6-29).
- Among all NL rookies with at least 250 plate appearances, he ranked third in SLG (.498) and OPS (.838) and fourth in BA (.280) and HR (16).
- Slashed .349/.419/.602 vs. lefties and .247/.302/.449 vs. righties.
- Hit .299 (41-for-137) in his 45 road games and .258 (32-for-124) in 42 home games.
- Hit .312 (24-for-77) in one-run games and was 3-for-4 (.750) in extra innings.
- In SD wins, he hit .368 (43-for-117), while hitting .208 (30-for-144) in losses.
- Took advantage of first pitches and being ahead in the count, hitting .400 (12-for-30) in 0-0 counts, .286 (4-for-14) in 1-0 counts, .375 (3-for-8) in 2-0 counts, .462 (6-for-13) in 2-1 counts, 1-for-1 in 3-0 counts and .333 (2-for-6) in 3-1 counts...also hit .409 (9-for-22) in 0-1 counts, .438 (7-for-16) in 1-1 counts and .303 (10-for-33) in full counts.
- Hit .192 (29-for-151) with six of his 16 HR coming with two strikes against him.
- Nominated by the Padres for the Hank Aaron Award, given annually to the top offensive performer in each league.
- Following the season, played in 13 games for Leones del Escogido of the Dominican Winter League, slashing .444/.510/.689 with three HR.

## 2017: Led the Padres minor league system with 25 home runs and 102 RBI, spending the entire season with San Antonio (AA).

- Produced a .258/.322/.464 slash line in 135 games played with the Missions...set career highs in runs scored (79), games played, home runs, RBI, walks (48) and total bases (235).
- Led the club in runs, doubles (27), home runs, RBI and slugging percentage and tied with teammate Luis Urias for
  most hits on the club (131).
- His 235 total bases led the Texas League and his 135 games played tied for the most in the league.
- Stole two bases in a game for the first time of his career on 6/10 vs. Corpus Christi.
- Collected a career-high seven RBI on 7/31 vs. Corpus Christi.
- Participated in the Arizona Fall League, where he went 5-for-30 (.167) with a home run and four RBI in eight games played...sustained a broken hamate bone in his left wrist and underwent surgery.

2016: Spent the entire season in Lake Elsinore (A), hitting .278 (137-for-493) in 130 games played.

- · Led the Storm in doubles (32) and home runs (16) and finished the season second on the club in hits (137).
- Earned MiLB.com California League Player of the Month honors for his performance in the month of June...slashed .307/.360/.584 in 25 games, logging 11 doubles, one triple, five home runs, 27 RBI, 15 runs scored and eight walks.
- Awarded Player of the Week honors on 6/26.

2015: In his second season with Fort Wayne (A), hit .255 (116-for-455) with 25 doubles, seven triples, eight home runs, 62 RBI, 52 runs scored and 10 stolen bases.

- · Awarded Player of the Week honors on 9/7.
- Had his second career five-hit game on 9/7 vs. Bowling Green, tying his five-hit performance on 7/17/12 vs. DSL Reds.

2014: Played the full season with Fort Wayne, accruing a career-high 508 at-bats in 128 games played.

2013: Split the season between the AZL Padres (R) and Eugene (A), appearing in a combined 57 games and batting . 292 (61-for-209) with 13 doubles, two triples, four home runs and 34 RBI.

2012: In his first professional season, played in 67 games for the DSL Padres (R), hitting .267 (65-for-243).

### **PERSONAL**

Franmil Federico Reyes...believes he could be a model if he was not playing professional baseball...enjoys playing dominoes...originally signed by Padres scouts Felix Felix, Martin Jose and Randy Smith.

				FRA	NMII	L RE	YES	CA	<b>AREI</b>	ER B	ATTI	NG I	REC	ORD						
YR	CLUB	AVG	G	AB	R	Н	2B	3B	HR	RBI	SH	SF	HP	BB	so	SB	CS	OBP	SLG	Е
2012	DSL Padres (R)	.267	67	243	32	65	16	4	4	37	0	0	5	30	56	12	4	.360	.416	8
2013	Eugene (A)	.205	12	44	4	9	1	0	1	4	0	0	0	1	10	0	0	.222	.295	2
	AZL Padres (R)	.315	45	165	24	52	12	2	3	30	0	1	0	20	39	5	5	.387	.467	6
2014	Fort Wayne (A)	.248	128	508	67	126	24	2	11	59	1	3	2	38	118	1	5	.301	.368	14
2015	Fort Wayne (A)	.255	123	455	52	116	25	7	8	62	0	7	1	46	91	10	5	.320	.393	2
2016	Lake Elsinore (A	).278	130	493	63	137	32	3	16	83	0	5	2	47	108	2	3	.340	.452	6
2017	San Antonio (AA	).258	135	507	79	131	27	1	25	102	0	8	3	48	134	4	4	.322	.464	4
2018	SAN DIEGO	.280	87	261	36	73	9	0	16	31	0	0	0	24	80	0	0	.340	.498	2
	El Paso (AAA)	.324	58	210	50	68	11	1	16	52	0	1	2	37	59	0	0	.428	.614	4
Major	League Totals	.280	87	261	36	73	9	0	16	31	0	0	0	24	80	0	0	.340	.498	2
Minor	r League Totals	.268	698	2625	371	704	148	20	84	429	1	25	15	267	615	34	26	.336	.436	46
*Led le	ague +Tied for leag	ue lead	@Reh	ab assig	nment															

### **CAREER TRANSACTIONS**

2011......Signed by the San Diego Padres as a minor league free agent, November 1.

**OUICK HITS** 

· Allowed just one HR in 2018 and only nine

· 2017 California League Mid-Season All-

Star for Lake Elsinore

in his minor league career from 2014-18.

@Gerardo15Reyes



# **GERARDO REYES**

RIGHT-HANDED PITCHER

BATS/THROWS: R/R HEIGHT/WEIGHT: 5-10/196
OPENING DAY AGE: 25 SERVICE TIME: 0.000

BORN: May 13, 1993 in Ciudad Victoria, MX

RESIDENCE: Ciudad Victoria, MX

ACQUIRED: From TB w/ Wil Myers, J. Castillo & R. Hanigan as part of 11-player, three-team trade that sent B. Smith, C R. Rivera and INF J. Bauers to TB & J. Ross and PTBNL (T. Turner) to WSH: December 18, 2014

### CAREER

2018: Gerardo Reyes (pronounced: heh-RAHR-doh) posted a 2.77 ERA between Lake Elsinore (A) and San Antonio (AA), combining to fan a career-high 69 batters.

- Owned a 1.26 WHIP in 31 games with SA and his one HR allowed tied for seventh-fewest among all minor leaguers (min. 45 appearances).
- Averaged at 11.2 SO/9 IP, his highest mark in a single season.
- Threw just one wild pitch on the year...his sole errant pitch came after he threw 10 wild pitches in 2017 with LE.
- Made his first-career postseason performance in the Pacific Coast League semi-final round with El Paso (AAA)...in
  three appearances, combined for 3.1 IP while allowing no hits, no runs, two BB and striking out five...went 2-for-2
  in converting save opportunities.
- In the 2018 Mexican Winter League for Yaquis de Obregon, finished with a perfect 0.00 ERA, making 19 scoreless appearances (18.0 IP) and fanning 20 with seven walks, nine hits allowed, no HR and a .153 opponent clip...also did not allow a single hit with RISP, striking out five in such scenarios.

### 2017: Spent the entire campaign with Lake Elsinore (A), earning California League Mid-Season All-Star honors.

- Named a CAL League Mid-Season All-Star, posted a 1.56 (6 ER, 34.2 IP) in 24 appearances (all in relief) in the first half.
- Set career highs in appearances (47), IP (61.2) and ERA (2.63).
- Among pitchers who tossed 50.0+ innings in the CAL in 2017, his 2.63 ERA ranked sixth, trailing fifth-ranked Joey Lucchesi (2.52 ERA).
- · Right-handed hitters hit .206 against him, while lefties hit .292.
- Fanned a career-high five batters on 8/16 vs. Inland Empire.

# 2016: Split the season between Fort Wayne (A) and Lake Elsinore (A), combining for a 3.59 ERA (21 ER, 52.2 IP) in 40 appearances.

- Posted a 2.10 ERA (6 ER, 25.2 IP) in 18 games to start the season for FW and allowed just one HR in 18 relief
  appearances.
- · His six saves were the most he's posted in a single season.
- Following his promotion to LE, he owned a .242 opponent average with a 5.00 ERA (15 ER, 27.0 IP) in 22 games.

### 2015: Did not pitch.

# 2014: Played 20 games for Hudson Valley (A) in the New York-Penn League, posting a 4.09 ERA in his first professional campaign.

### PERSONAL

Gerardo Reyes...son of Gerardo Reyes and Marcela Ramirez...has two sisters, Elvira and Rocio...his favorite baseball player is Mariano Rivera...his favorite TV show is *Californication*...enjoys movies starring Dwayne "The Rock" Johnson...attended Hidalgo High School (TX), where he was nicknamed 'Pollo'...pitched for Galveston College (TX).

			GI	ERAR	DO F	REY	ES' C	ARE	ER BA	TTIN	G RE	COR	D .						
YR	CLUB	W-L	ERA	G	GS	CG	SHO	SV	IP	Н	R	ER	HR	НВ	BB	SO	WP	BK	AVG
2014	Hudson Valley (A)	2-1	4.09	20	0	0	0	3	33.0	32	16	15	2	5	9	39	5	1	.258
2015																			
2016	Lake Elsinore (A)	1-3	5.00	22	0	0	0	1	27.0	24	18	15	2	3	14	29	3	0	.242
	Fort Wayne (A)	3-2	2.10	18	0	0	0	5	25.2	23	8	6	1	2	10	18	3	0	.247
2017	Lake Elsinore (A)	3-3	2.63	47	0	0	0	5	61.2	54	22	18	3	2	31	65	10	0	.240
2018	Lake Elsinore (A)	0-1	2.20	14	0	0	0	1	16.1	11	4	4	0	2	12	20	0	0	.200
	San Antonio (AA)	1-2	3.00	31	0	0	0	1	39.0	32	20	13	1	5	17	49	1	0	.222
Mino	r League Totals	10-12	3.15	152	0	0	0	16	202.2	176	88	71	9	19	93	220	22	1	.238

\*Led league +Tied for league lead @Rehab assignment

### CAREER TRANSACTIONS

2013......Signed by the Tampa Bay Rays as an undrafted free agent, August 11.

2014.......Acquired by San Diego from Tampa Bay with Wil Myers, Ryan Hanigan and José Castillo as part of an 11-player, three-team trade that sent in exchange for Rene Rivera, Burch Smith and Jake Bauers to TB and Joe Ross and a PTBNL (INF Trea Turner to WSH. December 18.



# **GARRETT RICHARDS**

RIGHT-HANDED PITCHER

43

@grichards26

BATS/THROWS: R/R OPENING DAY AGE: 30

BORN: May 27, 1988 in Riverside, CA

RESIDENCE: Chandler, AZ

ACQUIRED: Signed as a Major League free agent: December 7, 2018

CONTRACT STATUS: Signed through 2020

### CAREER

2018: Made his second-career Opening Day start and spent the majority of the season with LAA, owning a 10.26 SO/9.0 IP ratio (87 SO) in 16 GS.

- His four runs allowed in his first start on Opening Day at OAK snapped his career high streak of 16 consecutive GS having allowed three-or-fewer earned runs, which dated back to 9/19/15.
- Made one rehab start on 6/29 with Inland Empire (A) at Rancho Cucamonga, working 3.1 innings and allowing five earned runs.
- Allowed three earned runs-or-fewer in 14 of his 16 starts, including each of his last 10, before undergoing Tommy John surgery in July (Dr. Neal ElAttrache).
- His 50.7 ground ball percentage ranked 10th among AL starters (min. 75.0 IP).
- Among ML starters who threw at least 1,250 total pitches in '18, he ranked first in curveball spin rate (3,252 RPM) and second in fastball spin rate (2,580 RPM) behind HOU's Justin Verlander (2,618 RPM).

### **OUICK HITS**

HEIGHT/WEIGHT: 6-3/210

**SERVICE TIME: 6.148** 

- In 19 career games against NL opponents (12 starts), owns a 1.52 ERA.
- In his ML debut on Aug. 10, 2011 at the new Yankee Stadium, he became the first starting pitcher to debut at the ballpark.
- Became the second player in LAA history to throw an "immaculate inning," striking out the side on nine pitches in the 2nd inning on 6/4/14 at HOU (also: Nolan Ryan).
- . ML Debut: August 10, 2011 at NYY
- · First ML Win: June 5, 2012 vs. SEA
- Finished tied for third among AL starters in average fastball velocity (95.8 mph) with TB's Blake Snell, trailing only NYY's Luis Severino (97.6) and HOU's Gerrit Cole (96.5).
- Matched his career high with 11 strikeouts on 4/21 vs. SF (done four times in total)...became the first LAA pitcher with 11+ strikeouts in six-or-fewer innings pitched since Zack Greinke on 9/25/12 vs. SEA.

### 2017: Made just six starts at the ML level, posting a 0.90 WHIP, 2.28 ERA (7 ER, 27.2 IP) and .180 opponent average.

- In his season debut on 4/5 at OAK, exited the game with a right bicep strain after tossing 5.0 scoreless innings.
- Missed 135 games on the DL...pitched 2.0 shutout frames in only rehab start for Salt Lake (AAA) on 8/30 at Tacoma.
- Returned to the ML club on 9/5 at OAK, tossing 3.1 IP and allowing one earned run on four hits and one walk with three SO...in five September starts, went 0-2 with a 2.74 ERA with 23 SO.
- Allowed two-or-fewer earned runs in five of six starts...held opposing hitters to a .180 average.
- Finished the year with an active streak of 16 consecutive starts (dating to 9/19/15) of allowing three-or-fewer earned runs...it was the longest streak for a LAA pitcher since Mike Witt's club record of 21 starts (5/10/81-4/30/82).

### 2016: Appeared in six games for LAA before suffering a season-ending injury on 5/1 at TEX.

- Made first career Opening Day start on 4/4 vs. CHC, snapping LAA's franchise record streak of six straight Opening Day starts made by RHP Jered Weaver.
- Made six appearances for LAA (all starts), before being sidelined by a right elbow UCL injury in his start on 5/1 at TEX.
- Missed the final 137 games of season on the DL...finished the year with a 1-3 record and a 2.34 ERA (9 ER, 34.2 IP).
- · In May, received stem-cell injections from Dr. Steve Yoon in Los Angeles instead of ligament-replacement surgery.
- After being cleared to throw off mound in late September, made three October starts in Instructional League in Arizona...was given a PRP injection on 10/14 by Dr. Yoon to continue to promote healing in the ligament.

# 2015: Set career highs in wins (15), SO (176), GS (32) and IP (207.1)...registered a quality start in 24 of 32 starts, tying for third most in the AL.

- Among AL leaders, he ranked sixth in wins, ninth in IP, 10th in SO and home ERA (2.92).
- Had his streak of 10 consecutive home quality starts snapped on 8/3 vs. CLE...the streak spanned from 8/9/14 7/23/15, in which he went 6-1 with a 2.02 ERA.
- Carried a no-hitter into the seventh inning on 5/10 vs. HOU....was broken up on a one out single by Jason Castro in the seventh.

# 2014: Spent the entire campaign with LAA, making 26 starts before his season was cut short after tearing his left patellar tendon on 8/20 at BOS.

- Tore his left patellar tendon while covering 1B in second inning on 8/20 game at Fenway.
- At the time of his injury, ranked second in the AL with a .201 opponent clip, third in road ERA (2.11), tied for third in winning percentage (.765), tied for fourth in wins (13), tied for fifth in GS (26), seventh in SO (164), eighth in ERA (2.61), eighth in IP (168.2) and 10th in SO/9 IP (8.8).
- · Allowed just 0.27 HR/9 IP (five HR allowed in 168.2 IP), which led the majors at the time of his injury.
- Had an average fastball velocity of 96.4 MPH, which topped the majors among qualifiers.
- Tossed the first complete game shutout of his career on 8/4 at LAD...became first pitcher in ML history with three
  consecutive Interleague starts of 6.0+ scoreless innings in a single season.
- One of five players selected to ballot for "Final Vote" for the All-Star Game (won by CWS's Chris Sale).
- In five starts in June, went 4-0 with a 1.05 ERA and had 35 strikeouts...his 1.05 ERA was the lowest mark for June in LAA history (minimum 30.0 IP) breaking John Lackey's record 1.16 ERA in June of 2008.
- Struck out the side on nine pitches on 6/4 at HOU, joining Nolan Ryan (1972) as the only LAA to toss an immaculate inning.

### 2013: Made his first-career Opening Day roster with LAA, making a career-high 47 appearances at the ML level.

- From 6/29-9/17, went 5-2 with a 2.67 ERA in 18 games (11 starts)...his 2.67 ERA in that span ranked 6th-best in the AL.
- Led the AL with an average fastball velocity of 94.8 MPH (min. 130 IP).

## 2012: In his rookie campaign, split the year between LAA and Salt Lake (AAA), making 30 appearances with LAA and 14 with SL.

- LAA went 6-3 in his nine starts, including a 4-1 mark at Angel Stadium...allowed three runs-or-fewer in five of nine starts, in which the Halos went 5-0...in his 30 overall appearances, LAA went 22-8.
- Recorded his first-career victory on 6/5 vs. SEA, in his ninth career appearance (fourth start)...set a then-career high with 7.0 IP and eight SO.
- Earned first ML save on 8/24 in a 2-1 win at DET, working 0.2 IP with two SO.

# 2011: Spent the majority of the year with Arkansas (AA) and had his contract selected by LAA on 8/9, becoming the first Halos pitcher since Ervin Santana in 2005 to be called up from Double-A.

- · At the time of his promotion,he led Texas League in wins and IP while ranking second in ERA.
- Made his ML debut, 8/10 at NYY, becoming the first starting pitcher to make his ML debut at the new Yankee Stadium.
- In his first career home start on 8/15 vs. TEX, was removed in the first after suffering a right adductor strain.

2010: Split the season between Cedar Rapids (A) and Rancho Cucamonga (A)...posted a combined 12-5 record and a 3.52 ERA (56 ER, 143.0 IP) in 26 appearances (all starts).

2009: In his first professional season, started eight games for Orem (R), going 3-1 and striking out 30 against four BB with a 1.53 ERA and a 1.16 WHIP.

### **PERSONAL**

Garrett Thomas Richards...named LAA's third best prospect in 2012 by Baseball America...attended Edmond Memorial HS (OK) and the University of Oklahoma...named to NCAAAll-Regional Team in 2009...as a freshman, was finalist for Closer of the Year...favorite NBA team is Oklahoma City Thunder...originally signed by Angels' scout Arnold Brathwaite.

			GAR	RETI	RIC	HA	RDS'	CAF	REER P	ITCH	ING	REC	ORD						
YR	CLUB	W-L	ERA	G	GS	CG	SHO	SV	IP	Н	R	ER	HR	HB	BB	SO	WP	BK	AVG
2009	Orem (R)	3-1	1.53	8	8	0	0	0	35.1	37	6	6	0	2	4	30	4	0	.278
2010	Rancho Cucamonga (A)	4-1	3.89	7	7	0	0	0	34.2	38	17	15	4	1	9	41	4	1	.281
	Cedar Rapids (A)	8-4	3.41	19	19	2	0	0	108.1	92	48	41	6	3	34	108	1	1	.229
2011	LOS ANGELES-AL	0-2	5.79	7	3	0	0	0	14.0	16	11	9	4	0	7	9	2	0	.291
	Arkansas (AA)	12-2	3.15	22	21	3	0	0	143.0	123	58	50	10	8	40	103	7	0	.233
2012	LOS ANGELES-AL	4-3	4.69	30	9	0	0	1	71.0	77	46	37	7	3	34	47	2	0	.280
	Salt Lake (AAA)	7-3	4.21	14	14	0	0	0	77.0	87	36	36	5	6	35	65	6	0	.289
2013	LOS ANGELES-AL	7-8	4.16	47	17	1	0	1	145.0	151	73	67	12	1	44	101	11	0	.269
2014	LOS ANGELES-AL	13-4	2.61	26	26	1	1	0	168.2	124	51	49	5	7	51	164	22	1	.201
2015	LOS ANGELES-AL	15-12	3.65	32	32	1	1	0	207.1	181	94	84	20	5	76	176	17	0	.236
	Salt Lake (AAA)	0-1	9.00	1	1	0	0	0	5.0	7	5	5	1	0	4	5	0	0	.333
2016	LOS ANGELES-AL	1-3	2.34	6	6	0	0	0	34.2	31	16	9	2	1	15	34	3	0	.238
2017	LOS ANGELES-AL	0-2	2.28	6	6	0	0	0	27.2	18	8	7	1	0	7	27	2	0	.180
	Salt Lake (AAA)	0-0	0.00	1	1	0	0	0	2.0	5	0	0	0	0	0	2	0	0	.556
2018	LOS ANGELES-AL	5-4	3.66	16	16	0	0	0	76.1	64	43	31	11	1	34	87	15	0	.222
	Inland Empire (A)	0-1	13.5	1	1	0	0	0	3.1	7	5	5	2	0	0	4	1	0	.412
Major	League Totals 4	15-38	3.54	170	115	3	2	2	744.2	662	342	293	62	18	268	645	74	1	.237
Mino	League Totals	34-13	3.48	73	72	5	0	0	408.2	396	175	158	28	20	126	358	23	2	.256

CAREER TRANSACTION

\*Led league +Tied for league lead @Rehab assignment

#### **CAREER TRANSACTIONS**

2009.......Signed by the Los Angeles Angels of Anaheim as a first-round selection (42nd overall) in the First-Year Player Draft, July 14. 2018......Signed by the San Diego Padres as a Major League free agent, December 7.



# **WEBSTER RIVAS**

CATCHER

HEIGHT/WEIGHT: 6-1/226

BATS/THROWS: R/R OPENING DAY AGE: 28

SERVICE TIME: 0.000

BORN: August 8, 1990 in Nagua, Dominican Republic

RESIDENCE: Nagua, Dominican Republic

ACQUIRED: Signed as a minor league free agent, December 21

### **NON-ROSTER INVITEE**

### **CAREER**

2018: Rivas (pronounced REE-vas) spent the entire season with San Antonio (AA), hitting .276 over 57 games with 12 extra-base hits and 23 RBI.

- · Hit .295 (28-for-95) over 25 games prior to the All-Star break and .262 (32-for-122) in the second half.
- · Posted a .281 (16-for-57) clip vs. left-handed pitchers.
- Hit safely in nine straight games from 4/10-5/14, going 13-for-35 (.371) in that span.
- Played 37 games at catcher, recording a .991 fielding percentage...played 15 games at first base with a .992 fielding percentage.
- · Contributed to SA's postseason run with four hits and six RBI.
- Following the season, played in 19 games for the Gigantes del Cibao in the Dominican Winter League.

# 2017: Split the campaign between Fort Wayne (A) and San Antonio (AA), playing in a combined 62 games with a .268 average (55-for-205) and 12 doubles, a triple, two HR and 30 RBI.

- Hit .296 (16-for-54) vs. RHP but did not collect a hit in 15 AB against left-handed pitchers.
- Began the season with FW, hitting .232 in 23 games...assigned to SA on 6/6 where he hit .316 (18-for-67) over 18 games at home.
- Recorded a career-high-tying four hits and three runs scored on 8/4 at Midland...also logged a career-high five RBI on 7/18 vs. MID.
- Hit .367/.409/.483 over 17 games in July with seven doubles and 16 RBI.
- Finished the season hitting .300 over 34 games in the second half with nine extra-base hits, 18 runs scored, 19 RBI and 11 walks.
- Posted a .379 AVG with 20 RBI with RISP and was 3-for-3 with the bases loaded with a HR and 10 RBI.
- Made three pitching appearances for FW, allowed one earned run on four hits and one walk in 2.1 IP with three strikeouts...also played 1.0 inning at third base.

# 2016: Split the season between Burlington (A), Inland Empire (A) and Salt Lake City (AAA), playing in a combined 33 games.

- Posted a .298 clip (14-for-47) over 13 games at home with BUR but just .128 (5-for-39) in 13 games on the road.
- Missed parts of the season while on the disabled list (7/24-8/4 and 8/7-9/2).

# 2015: Played in a combined 71 games between Great Lakes (A), Tulsa (AA), Rancho Cucamonga (A) and Oklahoma City (AAA), hitting .270 with 15 XBH and 17 RBI.

- Posted a .996 fielding percentage on the season in 50 games as a catcher...played 11 games (nine starts) at first base with RC.
- While with RC, hit .325 (13-for-4) vs. southpaws but just .239 (33-for-139) against RHP.
- Posted a .320 clip with the bases loaded but just .159 with RISP while with RC.
- Following the season, hit .381 with three RBI over nine games with Gigantes of the Dominican Winter League.

### 2014: Played the entire season with Great Lakes (A), recording career highs in games (91), AB (319), hits (81), total bases (118), doubles (18), HR (five) and walks (23).

- · Played 29 games at catcher and 23 games at first base.
- Hit .347 (17-for-49) over 12 games in April with five doubles, a triple and nine RBI.
- Posted a .297 clip (33-for-111) over 31 games during the first half.
- Logged a career-high four hits and a season-high three runs scored on 4/23 vs. Fort Wayne...tallied a season-high four RBI 7/10 vs. FW.
- · Recorded 21 multi-hit performances on the season.
- Posted a .350/.381/.350 slash line over six games with Gigantes during the Dominican Winter League following the season.

2013: Split the year between Rancho Cucamonga (A) and Great Lakes (A), playing in a combined 46 games with a .233 AVG, six doubles, one HR, 12 RBI and 20 runs scored.

2012: Played in seven games for the Arizona League Dodgers (R), recording just five hits in 24 AB.

2011: Played in 55 games with the DSL Dodgers (R), recording career highs in runs scored (26), batting average (.279), OBP (.367), SLG (.384) and OPS (.751).

2010: Made his professional debut with the DSL Dodgers (R), playin gin 59 games while recording 16 doubles, one triple, one HR, 34 RBI and 23 runs scored.

### **PERSONAL**

Webster Julian Rivas

			WEB	STE	R RI	VAS	s' c	ARE	ER B.	ATTI	NG I	REC	ORD						
YR	CLUB AVG	G	AB	R	Н	2B	3B	HR	RBI	SH	SF	HP	BB	so	SB	CS	OBP	SLG	Е
2010	DSL Dodgers (R) .246	59	211	23	52	16	2	1	34	1	6	9	12	12	3	2	.307	.355	4
2011	DSL Dodgers (R) .279	55	172	26	48	10	1	2	23	2	0	2	22	24	0	4	.367	.384	7
2012	AZL Dodgers (R) .208	7	24	1	5	0	0	0	1	0	0	1	2	7	0	0	.296	.208	1
2013	Great Lakes (A) .262	20	61	7	16	2	0	0	5	2	1	1	4	6	0	1	.313	.295	2
2013	Rancho Cucamonga (AA) .213	26	89	13	19	4	0	1	7	0	2	1	6	18	1	1	.265	.292	2
2014	Great Lakes (A) .254	91	319	25	81	18	2	5	32	3	1	0	23	56	2	1	.303	.370	4
2015	Oklahoma City (AAA).6	67 1	3	0	2	0	0	0	0	0	0	0	0	0	0	0	.667	.667	0
	Tulsa (AA) .273	13	33	1	9	0	0	0	2	0	0	0	3	6	0	2	.333	.273	1
	Great Lakes (A) .333	3	12	1	4	1	0	1	4	0	0	0	0	1	0	0	.333	.667	0
	Rancho Cucamonga (AA) .258	54	178	15	46	11	1	1	11	1	3	2	9	27	0	2	.297	.348	2
2016	Inland Empire (AA) .143	4	14	0	2	0	0	0	0	0	0	0	1	5	0	0	.200	.143	0
	Burlington (A) .221	26	86	7	19	7	0	0	9	2	2	1	7	13	0	0	.281	.302	2
	Salt Lake (AAA) .286	3	7	0	2	0	0	0	0	0	0	0	0	2	0	0	.286	.286	0
2017	San Antonio (AA).287	39	136	21	39	9	1	1	23	0	1	0	12	35	0	0	.342	.390	3
	Fort Wayne (A) .232	23	69	3	16	3	0	1	7	0	0	0	9	13	0	0	.321	.319	3
2018	San Antonio (AA).276	57	217	19	60	7	1	4	23	1	1	1	13	47	1	1	.319	.373	4
Mino	League Totals .258	481	1631	162	420	88	8	17	181	12	17	18	123	272	7	14	.314	.353	35

\*Led league +Tied for league lead @Rehab assignment

### **CAREER TRANSACTIONS**

2009......Signed by the Los Angeles Dodgers as an international free agent, May 29.

2015......Signed by the Los Angeles Angels of Anaheim as a minor league free agent, February 15.

2016......Signed by the San Diego Padres as a minor league free agent, December 21.



# ADERLIN RODRIGUEZ

**INFIELDER** 

BATS/THROWS: R/R

HEIGHT/WEIGHT: 6-2/243 **OPENING DAY AGE: 27** SERVICE TIME: 0.000

BORN: November 18, 1991 in Santo Domingo, Dominican Republic

RESIDENCE: Santo Domingo, Dominican Republic

ACQUIRED: Signed as a minor league free agent, December 21, 2016

### NON-ROSTER INVITEE

### **CAREER**

2018: Spent the entire season with Bowie (AA), earning MiLB. com Organization All-Star honors for BAL for the second consecutive season.

- Slashed .286/.335/.478 with 20 doubles, 23 HR, 92 RBI and a career-high 76 runs scored...tallied 40 multi-hit games on the
- · Hit .339 over 48 games in the second half of the season but just .254 in 80 first half games.
- Hit in 14 consecutive games from 7/14-29, going 21-for-51 (.412) with 16 RBI and 13 runs scored.
- Named Eastern League Player of the Week for the week of 7/22-29 after hitting .412 (7-for-17)...homered in three consecutive days to begin the week.
- Logged a multi-home run game and a season-high seven RBI on 9/3 vs. Altoona.
- Played in 14 games for Gigantes del Cibao in the Dominican Winter League following the season.

### 2017: Played the entire season with Bowie (AA) and was named an MiLB.com Organization All-Star for BAL.

- · Named an Eastern League Mid-Season All-Star after hitting .295 (98-for-332) over 85 games in the first half of the season with 13 HR and 54 RBI.
- Ranked third in the Eastern League in total bases (228), fifth in hits (135) and RBI (76) and tied for seventh in HR (21).
- · Logged a career-high nine RBI on 6/7 at Reading, going 5-for-5 with two HR...had recorded four hits in the previous game on 6/4.
- Recorded a 10-game hitting streak from 6/8-18 where he hit .386 (17-for-44).
- Hit .306 (74-for-242) in 62 games on the road while he hit .252 (61-for-242) in 63 games at home.
- Went 5-for-11 (.455) with the bases loaded with one triple, a home run and 15 RBI.
- Posted a .303 clip against southpaws while he hit .268 vs. right-handed pitchers.
- · Recorded a career-high 43 walks in 2017.

### 2016: Spent the entire campaign with Frederick (A) and recorded career highs in hits (150), total bases (263), triples (six), HR (26), RBI (93), AVG (.304) and SLG (.532).

- Named a Carolina League Mid-Season All-Star after hitting .282/.343/.484 in the first half of the season.
- Logged a season-long 10-game hitting streak from 4/24-5/4, hitting .378 (17-for-45) in that time.
- Earned Carolina League Player of the Month honors for July, hitting .375 with seven doubles, two triples, eight HR and 29 RBI over 28 games.
- Tabbed as the CAR Player of the Week for the week of 7/4-7/10 after hitting .452 (14-for-31) with five HR and 15 RBI...recorded two multi-HR games during that span.
- Named a CAR League Post-Season All-Star for FRE.
- Hit .320 (8-for-25) in seven games for Gigantes del Cibao in the Dominican Winter League following the season.

### 2015: Began the season with Binghamton (AA) in the NYM organization before being released midseason and signing with SEA.

- On the season, posted a .234 clip in 107 games with 24 doubles, 13 HR and 50 RBI.
- Began the season with a six-game hitting streak, going 7-for-20 (.350) in that span.
- Recorded a season-long nine-game hitting streak from 5/6-19, hitting .367 (11-for-30) with two doubles, one triple, eight RBI and four runs scored.
- Hit .253 (55-for-217) in 63 games in the first half of the season.
- Assigned to Jackson (AA) on 7/21 where he spent the remainder of the season.
- Logged four consecutive multi-hit performances from 8/14-18.

### **OUICK HITS**

- Named an MiLB.com Organization All-Star on three occasions (New York Mets in 2012 and Baltimore Orioles from 2017-18).
- Once rated as NYM No. 9 prospect following the 2010 season.

2014: Spent his entire campaign with St. Lucie (A), logging 82 hits, 28 XBH, 54 RBI and 32 runs over 89 games.

- Hit .287 (27-for-94) vs. lefties but just .224 (55-for-345) against right-handed pitchers.
- Tallied two multi-double games on the season and a season-high six RBI on 4/25 vs. Bradenton.
- Missed time while on the disabled list from 5/15-27 and again from 7/29 through the remainder of the season...his 2014 season ended due to a sprained left wrist.

### 2013: Spent the entire season with St. Lucie (A), hitting .260 (64-for-246) in 62 games with 23 XBH and 41 RBI.

- Hit .343 (36-for-105) in May with seven doubles, six homers, 29 RBI and 14 runs scored over 26 games.
- Went 3-for-5 (.600) with the bases loaded with six RBI and eight runs.
- Placed on the disabled list on 6/13 and missed the remainder of the season.
- Played in 19 games for Scottsdale in the Arizona Fall League following the season

# 2012: Split the season between Savannah (A) and St. Lucie (A), hitting a combined .263 in 125 games with a career-high 26 doubles, 24 HR, 60 runs scored and 83 RBI.

- Played in 107 games at 3B and just 10 games at first base on the season.
- · Hit .308 in 43 games on the road while with SAV with 30 RBI.
- Went 4-for-14 (.286) with the bases loaded and 47-for-153 (.307) with the bases empty.
- · Assigned to STL on 7/12 where he hit .340 against LHP but just .198 vs. RHP.
- · Named an MiLB.com Organizational All-Star for NYM.
- Ranked as the NYM No. 19 prospect following the 2012 season.

### 2011: Spent his entire campaign with Savannah (A), posting career highs in games played (131) and at-bats (516).

• Ranked as the NYM No. 14 prospect after the 2011 season.

### 2010: Split the season between Kingsport (R) and Savannah (A), hitting .300 on the season with 23 doubles, 14 HR, 59 RBI and 47 runs scored.

- Named Appalachian League Player of the Week for the week ending on 7/11...hit .429 (12-for-28) over seven games from 7/4-11 with four multi-hit games, five doubles, three HR, nine RBI and nine runs.
- Tabbed as the NYM No. 9 prospect following the 2010 season.

# 2009: Made his profesisonal debut with the Gulf Coast League Mets (R) while posting a .290/.389/.387 slash line in 17 games. PERSONAL

#### Aderlin Rodriguez ADERLIN RODRIGUEZ'S CAREER BATTING RECORD CLUB AVG AB 2B 3B HR RBI SH SF HP вв SO SB cs OBP SLG YR G R н F 2009 GCL Mets (R) .387 Savannah (A) .200 .333 .333 Kingsport (R) .312 .352 .556 20 Savannah (A) .221 .265 .372 St. Lucie (A) .242 .288 .431 Savannah (A) .274 .336 .497 2013 St. Lucie (A) St. Lucie (A) .366 .288 .461 2015 Binghamton (AA).253 Jackson (AA) Frederick (A) .304 .359 .532 .341 .471 10 2017 Bowie (AA) .279 2018 Bowie (AA) .286 .335 .478 10 Minor League Totals .266 .317 .452 184

\*Led league +Tied for league lead @Rehab assignment

### **CAREER TRANSACTIONS**

2008Signed by the New York Mets as an international free agent, July 2.
2015Signed by the Seattle Mariners as a minor league free agent, July 20.
2016Signed by the Baltimore Orioles as a minor league free agent, January 14.
2017Signed by the Baltimore Orioles as a minor league free agent, December 22.
2018 Signed by the San Diego Padres as a minor league free agent. December 20



### **JACOB SCAVUZZO OUTFIELDER**

@jacobscavuzzo

HEIGHT/WEIGHT: 6-4/217

**QUICK HITS** 

In 2018, his 24 HR in the Texas League

tied for third.

ranked second while his 79 RBI ranked

Texas League Player of the Month in July

of 2018, slashing .349/.383/.708 with 10

HR and 30 RBI in 26 games.

SERVICE TIME: 0.000

BATS/THROWS: R/R

**OPENING DAY AGE: 25** 

BORN: January 15, 1994 in Orange, CA

RESIDENCE: Orange, CA

ACQUIRED: Signed as a minor league free agent, December 21, 2018

### **NON-ROSTER INVITEE**

### **CAREER**

### 2018: Split the campaign between Tulsa (AA) and Oklahoma City (AAA), setting career highs in HR (26), RBI (85) and SLG (.523).

- · His 24 HR in the Texas League ranked second while his 79 RBI ranked tied for third.
- Opened the season with TUL, hitting safely in his first 12 starts from 4/6-27 at a .356 clip...assigned to OKC on 5/10.
- · Hit .200 (10-for-50) for OKC before being assigned back to TUL on 6/5 where he spent the remainder of the season.
- Hit safely in 21 straight games from 6/19-7/19 with TUL.
- Earned Texas League Player of the Month for July, Texas Player of the Week for the week of 7/22 and was named a Texas Post-Season All-Star.
- During the month of July he hit .349/.383/.708 with 10 HR and 30 RBI over 26 games and logged multi-hit performances in five of his seven games played from 7/16-22, including two three-hit performances and a four-hit effort.
- Recorded consecutive multi-home run games on 7/15-16, going 7-for-9 in two games with 11 RBI and 20 total bases.
- After the All-Star break, he hit .272 (58-for-213) over 55 games with 16 doubles, 16 homers, 52 RBI, 17 walks and nine stolen bases.
- · Contributed to Tulsa's Texas League Championship, hitting safely in seven of his eight games (.281) with three doubles and two HR.

### 2017: Spent the majority of the season with Tulsa (AA), appearing in 72 games while recording 12 doubles, 16 HR and 52 RBI.

- · Hit a career-high three home runs on 7/21 vs. Springfield (AA) while driving in four runs.
- · Went 3-for-7 (.429) with the bases loaded, including a home run and 10 RBI.
- Hit .287 (27-for-94) during the second half of the season over 22 games with three doubles, 10 HR and 26 RBI.
- · Assigned to Oklahoma City (AAA) on 9/1 and appeared in one game where he went 1-for-4 with a run scored.

### 2016: Spent the entire campaign with Tulsa (AA), hitting .266 (112-for-421) over 112 games.

- Named a Texas League Mid-Season All-Star after hitting .263 (67-for-255) over 67 games prior to the All-Star break with 11 doubles, one triple, six HR, 24 RBI, 34 runs scored and 18 walks.
- Hit safely in 13 of his 19 games played in April, hitting .304 (21-for-69).
- Tallied 35 multi-hit performances over the season, including three three-hit games.
- · Spent the majority of the season playing LF (87 games) but played seven games in CF.

### 2015: Split the season with Great Lakes (A) and Rancho Cucamonga (A), logging career highs in hits (126), runs (77), total bases (220) and doubles (32).

- Began the season with GL, hitting .263 over 58 games during the first half.
- Hit .283 vs. right-handed pitchers while he hit just .191 against lefties.
- Assigned to RC on 6/25, hitting .308 over 61 games during the second half.
- · Hit .358 (24-for-67) with RISP.
- · Contributed to RC's California League Championship title, logging eight hits, two doubles, five RBI and four walks over eight postseason games.
- Named an MiLB.com OrganizationalStar for LAD.
- Participated in the Arizona Fall League, where he was named to the AFL All-Prospect Team and an ALF Rising Star for Glendale.

### 2014: Split the 2014 season between Great Lakes (A) and Ogden (R), appearing in a combined 122 games while logging 34 extra-base hits, 40 RBI, 35 walks and 19 stolen bases.

- His 122 games, 447 at-bats, 35 walks, 19 SB and 136 strikeouts were career highs.
- Spent most of the season with GL, hitting .281 (27-for-96) over 24 games in April with 10 SB.
- Went on to hit .231/.297/.338 over 65 games during the first half before he was assigned to OGD where he spent the remainder of his 2014 campaign.

2013: Spent his entire campaign with Ogden (R) and where he was named to the Pioneer League Post-Season All-Star Roster after hitting .300 (36-for-120) over 32 games during the second half.

- · Hit .307 with a .350 OBP, .578 SLG and .927 OPS.
- · Hit .315 with 26 RBI at home and .301 with 16 RBI on the road.
- Finished the 2013 season hitting safely in eight of his last nine games, going 12-for-34 (.353).

2012: Began his professional career with the Arizona League Dodgers (R), playing in 24 games while tallying 18 hits (3 2B, 3B, HR) with 11 runs scored and seven stolen bases.

### **PERSONAL**

Jacob L. Scavuzzo...his favorite TV show is *Game of Thrones* and his favorite movie is *Forrest Gump...*listens to music by the Common Kings and his favorite food is Mexican...his all-time favorite baseball player is Derek Jeter... graduated from Villa Park High School (California).

			J	IACOI	B SC	AVL	JZZC	o's (	CAR	EER	BAT"	TING	RE	COR	D					
YR	CLUB	AVG	G	AB	R	Н	2B	3B	HR	RBI	SH	SF	HP	ВВ	so	SB	CS	OBP	SLG	Е
2012	AZL Dodgers (R)	.220	24	82	11	18	3	1	1	5	1	0	2	5	27	7	2	.281	.317	2
2013	Ogden (R)	.307	63	244	49	75	18	3	14	42	0	4	1	17	47	3	5	.350	.578	6
2014	Great Lakes (A)	.209	108	402	46	84	18	4	5	35	3	1	6	32	126	17	4	.277	.311	7
	Ogden (R)	.289	14	45	6	13	6	0	1	5	0	0	0	3	10	2	0	.333	.489	1
2015	Great Lakes (A)	.263	58	213	30	56	14	3	5	20	0	3	3	7	44	4	1	.292	.427	2
	Rancho Cucamonga (A	.308	61	227	47	70	18	1	13	49	0	2	5	21	54	3	4	.376	.568	5
2016	Tulsa (AA)	.266	112	421	59	112	21	2	10	39	0	4	6	28	100	4	2	.318	.397	4
2017	Tulsa (AA)	.237	72	274	32	65	12	0	16	52	0	4	3	13	81	3	1	.276	.456	1
	Okla. City (AAA)	.250	1	4	1	1	0	0	0	0	0	0	0	0	2	0	0	.250	.250	0
2018	Tulsa (AA)	.266	95	342	56	91	25	0	24	79	0	5	6	22	88	12	1	.317	.550	1
	Okla City (AAA)	.200	16	50	7	10	1	0	2	6	0	0	0	4	20	0	0	.259	.340	0
Minor	League Totals	.258	624	2304	344	595	136	14	91	332	4	23	32	152	599	55	20	.310	.448	29

<sup>\*</sup>Led league +Tied for league lead @Rehab assignment

### **CAREER TRANSACTIONS**

2012......Signed by the Los Angeles Dodgers as a 21st-round selection during the First-Year Player Draft, June 15.

2018......Signed by the San Diego Padres as a minor league free agent, December 21.



### **JESSE SCHOLTENS**

**RIGHT-HANDED PITCHER** 

HEIGHT/WEIGHT: 6-4/237 SERVICE TIME: 0.000

**OUICK HIT** 

Tossed the first complete-game of his

professional career with Lake Elsinore

@JesseScholtens

BORN: April 6, 1994 in Fairfield, CA

RESIDENCE: Fairfield, CA

BATS/THROWS: R/R

**OPENING DAY AGE: 24** 

ACQUIRED: Signed as a ninth-round selection in the 2016 First-Year Player Draft

in 2017.

### **NON-ROSTER INVITEE**

### **CAREER**

2018: Split his campaign between San Antonio (AA) and El Paso (AAA), pitching to a career-best eight wins over 27 appearances (24 starts) with a combined 4.14 ERA (63 ER, 137.0 IP) and 119 SO against 34 walks.

- Began 2018 with SA, pitching at least 6.0 innings-or-more in five of his first six starts while earning four wins over that span.
- Recorded a season-high 10 SO on 4/26 vs. Frisco.
- Posted a 4-2 record and a 1.92 ERA (13 ER, 61.0 IP) over 10 appearances (all starts) with SA with a 58-to-11 strikeout-to-walk ratio, limiting opposing hitters to a .201 AVG.
- Went 4-1 with a 2.80 ERA (11 ER, 35.1 IP) over six starts with the Missions in the first half, while he pitched to a 3-3 record with a 3.10 ERA (25 ER, 72.2 IP) over 13 games (12 starts) in the second half.
- Assigned to ELP on 5/10 where he tossed 5.0 innings-or-more in two of his six starts.
- Assigned back to SA on 6/21...finishing the season with SA and pitching at least 6.0 IP in seven of his 13 starts and at least 5.0 IP in 10 of those outings.
- Tossed a season-high 8.0 innings in his start on 8/8 vs. Springfield.

### 2017: Between Fort Wayne (A) and Lake Elsinore (A) he posted career highs in IP (147.1) and SO (123).

- Recorded a career-high 11 SO in his first start of the season on 4/6 at Bowling Green.
- Tossed at least 5.0 innings in each of his first six starts and allowed two-or-fewer earned runs in five of those outings.
- Pitched to a 1.33 ERA (3 ER, 20.1 IP) over three starts at home while he posted a 3.86 ERA (7 ER, 16.1 IP) over three starts on the road while with the TinCaps.
- Limited left-handed hitters to a .200 AVG while righties hit .250 against him...allowed just a .115 clip with RISP.
- Assigned to LE on 5/14 where he spent the remainder of the 2017 season, tossing his first-career complete-game on 6/15 vs. Stockton, allowing just two earned runs on five hits with seven SO.
- Went 3-1 with a 2.61 ERA (11 ER, 38.0 IP) over six starts during the first half with LE and went 3-6 with a 4.71 ERA (38 ER, 72.2 IP) during the second half.
- Over his 25 combined games (24 starts), he tossed at least 7.0 IP on six times and at least 8.0 IP thrice.

# 2016: Began his professional career with Tri-City (A) before joining Fort Wayne (A) and Lake Elsinore (A)... pitched to a combined 1.54 ERA (6 ER, 35.0 IP) over 19 games (one start) while converting four of his six saves.

- · Tossed 2.0 innings-or-more in 11 of his relief outings.
- Spent most of the season with Tri-City, posting a 1.38 ERA (2 ER, 13.0 IP) over eight games at home and a 1.88 ERA (3 ER, 14.1 IP) over nine games on the road.
- Allowed just 2 ER in 18.1 IP (0.98 ERA) in 10 games in the first half while converting two of his three save opportunities.

#### **PERSONAL**

Jesse Scholtens...son of John and Winona Scholtens...has one brother and one sister...attended Wright State University (Ohio) where he tossed the first perfect game in school history with 12 strikeouts in his win over Dayton on March 2016...led the league in starts (16) and innings pitched (109.2) in 2016 and tied for the league-lead in wins (10)...selected Third Team ABCA/Rawlings All-America and First Team All-Mideast Region...attended University of Arizona out of high school where he tossed five no-hitters...graduated from Rodriguez High School (California) where he was named high school team MVP and held the school records for strikeouts, innings pitched, ERA and no-hitters.

			JES	SSE S	CHO	ILTE	NS'	CAR	EER PI	ТСНІ	NG F	RECO	RD						
YR	CLUB	W-L	ERA	G	GS	CG	SHO	sv	IP	Н	R	ER	HR	НВ	BB	so	WP	BK	AVG
2016	Tri-City (A)	0-1	1.65	17	0	0	0	4	27.1	26	6	5	0	0	6	36	1	0	.248
	Fort Wayne (A)	0-0	3.00	1	0	0	0	0	3.0	3	1	1	0	0	0	1	1	0	.250
	Lake Elsinore	0-0	0.00	1	1	0	0	0	4.2	4	2	0	0	0	1	2	0	0	.235
2017	Fort Wayne (A)	1-2	2.45	6	6	0	0	0	36.2	29	11	10	2	1	9	37	1	0	.223
	Lake Elsinore (A)	6-7	3.98	19	18	1	0	0	110.2	124	52	49	10	5	24	86	10	0	.283
2018	San Antonio (AA)	7-4	3.00	19	18	0	0	0	108.0	95	43	36	5	5	24	98	7	0	.236
	El Paso (AAA)	1-4	8.38	8	6	0	0	0	29.0	39	29	27	4	1	10	21	0	0	.320
Mino	League Totals	15-18	3.61	71	49	1	0	4	319.1	320	144	128	21	12	74	281	20	0	.261
*Led le	ague +Tied for leagu	e lead @	Rehab a	assignme	ent														

CAREER TRANSACTIONS

@cstammen35



# CRAIG STAMMEN

RIGHT-HANDED PITCHER

BATS/THROWS: R/R

HEIGHT/WEIGHT: 6-2/232 **SERVICE TIME: 7.160** 

**OPENING DAY AGE: 35** BORN: March 9, 1984 in North Star, OH

RESIDENCE: North Star, OH

ACQUIRED: Signed as a Major League free agent: January 6, 2018

**CONTRACT STATUS: Signed through 2019** 

### **CAREER**

2018: Set career bests in a multitude of categories, including wins (eight), appearances (73), SO (88), WHIP (1.04), holds (23) and HR allowed (three).

- Led the SD relief crew in wins (eight), appearances (73), IP (79.0), batters faced (317), holds (23), inherited runners (33), inherited runners scored percent (36.4 %); tied for most opponent GIDP (six) and ranked second in SO (88).
- Threw the fewest pitches per game on average of any reliever on the club (16.0) and used an average of just 14.8 pitches per inning.
- · His eight wins were the most by a SD reliever in a single season since Scott Linebrink also tallied eight in 2005...his seven wins against NL opponents tied for the most of any reliever (LAD's Ross Stripling, MIL's Jeremy Jeffress and Corbin Burnes).

### QUICK HITS

- . In 2018, led the SD relief corps in wins (eight), appearances (73), IP (79.0), batters faced (317), holds (23), inherited runners (33), IR scored percent (36.4%) and ranked second in SO (88).
- ML Debut: May 21, 2009 vs. PIT
- First ML Win: June 18, 2009 at NYY
- First ML Save: September 29, 2012 at STL
- His three HR allowed were third-fewest among all ML relievers (min. 75.0 IP)...his 17 BB tied for the second-fewest.
- His 5.18 SO/BB ratio ranked fifth among all NL relievers and 13th among all ML relievers...walked just 17 of the 317 batters he faced.
- Posted three double-digit scoreless inning stretches, which were three of the five longest of the season among all SD relievers (13.2 IP from 7/15 to 8/10, 11.1 IP from 3/29-4/17 and 11.0 IP from 5/5-5/26).
- SD saw two stretches in which they won eight-straight games when he made an appearance (5/23-6/15 and 8/29-9/16)...his previous career high in team wins in appearances he's made was six, done in 2011 and 2014.
- From 9/9-11, was awarded the win in consecutive appearances, tying his career high streak (also: April 12-13, 2012).
- · Held opponents scoreless in 27 of his last 32 games to end the season, posting a 2.34 ERA, a .177 opponent's average, 10.90 SO/9 IP and a 0.87 WHIP.
- Against NL opposition, he went 7-1 in 63 appearances with a 2.05 ERA (16 ER, 70.1 IP) with a .215 opponent clip... AL teams hit .273 against him, and he posted a 1-2 record in 10 appearances with an 8.31 ERA (8 ER, 8.2 IP).
- Owned a 0.36 ERA this year in 23 appearances in day games (1 ER, 24.2 IP), leading all ML relievers (min. 20.0 IP).
- On the road, accrued a 5-1 record in 38 games with a 2.21 ERA (10 ER, 40.2 IP)...at home, went 3-2 in 35 games with a 3.29 ERA (14 ER, 38.1 IP).
- Relied on four pitches: sinker (55.9%), slider (28.4%), four-seamer (10.2%) and changeup (5.6%)...fanned 48 batters via his sinker, which was the second-most SO he's accrued in a season by a pitch since his slider delivered the final strike 54 times in 2012.

### 2017: Made 60 appearances out of the SD bullpen...his 80.1 IP ranked third among NL relievers and fifth among all ML relievers, the most since he worked 81.2 innings in 2013 while with WSH

- Fanned seven batters on 5/19 vs. ARI, which were the most he has ever struck out in his career as a reliever.
- On 5/19 vs. ARI and 5/23 at NYM, he tossed a season-high 3.1 IP, which were the most since he threw his 3.1 IP on 7/11/14 at PHI, while with WSH.
- Had a 15.0-scoreless inning streak (in a span of 13 games) from 8/17-9/18...allowed only seven hits and two walks with 16 strikeouts in that time.
- Faced 26 batters and inherited 24 runners with the bases loaded, which were both the most of any reliever in baseball... he allowed only two runs to score against him when pitching with the bases loaded, and his 8.3 inherited runners scored percentage was the best mark in baseball (among those who inherited at least 13 runners)...opponents posted a .077 average against him in such situations.
- After the All-Star break, he posted a 1.10 ERA (4 ER, 32.2 IP) in 31 appearances...the mark led all NL relievers in the second half of the season (min. 30.0 IP), and Stammen's mark was second to only David Robertson's 0.97 ERA (split between CWS and NYY).
- Stammen posted a 2.08 ERA against AL opponents and a 3.27 ERA against NL foes.
- Allowed just five earned runs in his last 33 games and 34.2 IP from 7/5-9/30, posting a 1.30 ERA while limiting opponents to a .210 (25-for-119) average.
- In the last two months of the season (August and September), posted a 1.44 ERA (4 ER, 25.0 IP)...allowed one home run in those 24 appearances and fanned 21 batters.
- When pitching in the eighth inning or later (including extra innings), he posted a 0.53 ERA (1 ER, 17.0 IP).

# 2016: Split the season between Columbus (AAA), Arkansas (AA) and the AZL Indians (R), pitching to a combined 1-4 record with a 3.62 ERA (11 ER, 27.1 IP) and 28 SO against five BB in 23 games (two starts).

- Signed by CLE as a minor league free agent on 2/8
- Began the season with Columbus (AAA) before being placed on the seven-day DL, pitching in three games (two starts) for the AZL Indians on a rehab assignment.

### 2015: Appeared in five games for WSH, giving up no runs in five innings of relief.

 Placed on the 15-day DL on 4/15 with a torn right flexor tendon before being transferred to the 60-day on 6/6 and missing the remainder of the season.

### 2014: Went 4-5 with a 3.84 ERA (31 ER, 72.2 IP) in 49 games out of the bullpen for WSH.

- Posted the best SO/BB ratio (4.00) and walk rate (1.73 per 9.0 IP) of his career.
- Led the WSH bullpen with 72.2 IP...worked a season-high 4.0 IP of scoreless, one-hit relief on 5/17 vs. NYM.
- From 2012-2014, led all Nationals relievers in IP (242.2).

### 2013: Over 55 games with WSH he went 7-6 with a 2.76 ERA (25 ER, 81.2 IP).

- Ranked third in the NL with a team-leading 81.2 relief IP...had the top ERA among relievers to pitch at 80.0+ IP of relief.
- Had career bests in SO/BB ratio (2.93/1), home run rate (0.44/9.0), relief wins (seven) and ground-ball percentage (71.1%)...his 133 ground balls induced were fifth-most in MLB.

### 2012: Spent the entire season with WSH after making the club out of spring training in a long relief role.

- Led the WSH bullpen with six wins...10 holds were a career high...ranked among NL relievers IP (2nd, 88.1 IP), wins (T-5th, 6) and strikeouts (8th, 87).
- Had an ERA of 1.89 when working 2.0 innings-or-more...successfully stranded 22 of 27 inherited baserunners (81%)...recorded a 1.29 ERA in the months of September and October.
- Earned his first career save on 9/29 after pitching a scoreless 10th inning at St. Louis.

### 2011: Split the season between Syracuse (AAA) and WSH.

- Started the season in Syracuse and had a 10-7 record with a 4.75 ERA (75 ER, 142.0 IP) with 127 SO against 40 BB in 25 games (24 starts)...tossed a seven-inning complete game on 4/23 to earn the win at Scranton.
- Had two stints with WSH, 6/4-14 and again on 9/2 through the end of the season...had a 1-1 record with a 0.87 ERA
   (1 ER, 10.1 IP) with 12 SO against four BB in seven relief appearances.
- Limited opposing big league batters to a .088 (3-for-34) batting average.

# 2010: Spilt the season between Syracuse (AAA) and WSH, compiling a 4-4 record with a 5.13 ERA (73 ER, 128.0 IP) in 19 games (all starts) in his sophomore season in the big leagues.

- · Began the season in the WSH starting rotation for the first time in his career
- After being optioned to Syracuse on 6/7, pitched to a 2-0 record with a 2.25 ERA (5 ER, 20.0 IP) in three starts, including a complete game shutout on 6/18 vs. Gwinnett
- Returned to the Nationals starting rotation on 6/29 and pitched 7.1 IP the next night against the Braves to earn the win and stop a five-game losing streak.
- Assigned to the bullpen on 8/8 and went posted a 5.48 ERA in 16 relief appearances to finish out the season.

# 2009: Split the season Syracuse and WSH, pitching to a 4-7 record with a 5.11 ERA (60 ER, 105.2 IP) in 19 games (all starts) during his ML debut campaign.

- Had a 4-2 record with a 1.80 ERA (8 ER, 40.0 IP) over seven starts at Syracuse (AAA) before being called up to the big leagues on 5/20.
- His ML debut and first career start came on 5/21 vs. PIT...tossed 6.1 scoreless innings while retiring 19 of first 20 batters faced, but he received the no-decision.
- Earned his first ML win on 6/18, tossing 6.1 innings scoreless innings in a 3-0 WSH win at NYY
- · Walked one or none in 13 of his 19 starts.
- Did not pitch after 8/29 and had surgery performed on 9/6 to remove bone spurs.

# 2008: Split the season between Columbus (AAA), Harrisburg (AA) and Potomac (A), pitching to a combined 8-7 record with a 3.52 ERA (59 ER, 150.2 IP) over 30 games (23 starts).

- Named to the Carolina League Mid-Season All-Star team...did not participate in the game due to being promoted to Harrisburg on 6/18.
- Went 3-1 with a 1.64 ERA in six starts with Harrisburg, earned Eastern League Pitcher of the Week honors on 7/13
  after going 2-0 with a 0.64 ERA over two starts.

2007: Spent most of the season with Potomac (A), while also making one spot start for Columbus (AAA).

2006: Split the season between Savannah (A) and Potomac (A), pitching to a combined 6-11 record with a 4.04 ERA (64 ER, 142.2 IP) in 28 games (27 starts).

2005: Began his professional career with Vermont (A) after being selected by WSH in the 12th-round of the First-Year Player Draft out of the University of Dayton.

### **PERSONAL**

Craig Nicholas Stammen...son of Jeff and Connie...married to Audrey, who hit a hole-in-one in January 2017 on their honeymoon...Craig captured the hole-in-one on video and it went viral, including being featured on *The Today Show*... Audrey has coached women's volleyball at the University of Maryland and the University of Dayton...the couple has a son, Chase Samuel Stammen...his grandfather served in the US Army...was a three-sport athlete at Versailles High School (OH)...pitched at the University of Dayton where he is the all-time strikeout leader...earned his degree in entrepreneurship and business management...was an Atlantic 10 Academic All-Conference selection...his all-time favorite baseball player is Eric Davis...enjoys listening to Zac Brown Band...has been known to frequent Chipotle...his favorite TV show is *Survivor* and his favorite movies are *Iron Man* and *Tin Cup*...is a fan of John Wooden's messages... roots for the Cincinnati Bengals and the University of Notre Dame...originally signed by Washington Nationals' scout Ben Jones.

			CR	AIG S	AATE	1ME	n's c	ARI	ER PI	ГСНІІ	NG R	ECO	RD						
YR	CLUB	W-L	ERA	G	GS	CG	SHO	SV	IP	Н	R	ER	HR	НВ	BB	SO	WP	BK	AVG
2005	Vermont (A)	4-5	4.06	13	7	0	0	0	51.0	62	36	23	2	2	12	32	3	1	.297
2006	Savannah (A)	6-9	3.58	21	21	0	0	0	113.0	110	55	45	10	2	29	93	8	0	.251
	Potomac (A)	0-2	5.76	7	6	0	0	0	29.2	34	20	19	5	1	7	16	4	0	.288
2007	Potomac (A)	8-6	4.18	28	22	0	0	0	125.0	156	79	58	9	4	54	96	16	0	.311
	Columbus (AAA)	0-1	12.27	1	1	0	0	0	3.2	4	5	5	1	0	3	2	0	0	.267
2008	Potomac (A)	4-2	2.21	15	9	0	0	1	69.1	59	24	17	6	1	17	62	2	0	.227
	Harrisburg (AA)	3-1	1.64	6	6	0	0	0	38.1	22	8	7	1	0	11	31	0	0	.171
	Columbus (AAA)	1-4	7.33	9	8	0	0	0	43.0	62	35	35	3	2	16	35	4	0	.354
2009	Syracuse (AAA)	4-2	1.80	7	7	0	0	0	40.0	33	10	8	4	0	8	14	0	0	.223
	WASHINGTON	4-7	5.11	19	19	1	0	0	105.2	112	67	60	14	3	24	48	7	0	.271
2010	Syracuse (AAA)	2-0	2.25	3	3	1	1	0	20.0	18	5	5	2	1	3	10	0	0	.237
	WASHINGTON	4-4	5.13	35	19	0	0	0	128.0	151	78	73	13	1	41	85	3	0	.297
2011	Syracuse (AAA)	10-7	4.75	25	24	1	1	0	142.0	163	80	75	18	1	40	127	6	0	.287
	WASHINGTON	1-1	0.87	7	0	0	0	0	10.1	3	1	1	0	0	4	12	1	0	.088
2012	WASHINGTON	6-1	2.34	59	0	0	0	1	88.1	70	27	23	7	2	36	87	3	0	.215
2013	WASHINGTON	7-6	2.76	55	0	0	0	0	81.2	78	30	25	4	2	27	79	2	1	.262
2014	WASHINGTON	4-5	3.84	49	0	0	0	0	72.2	78	34	31	5	3	14	56	1	1	.276
2015	WASHINGTON	0-0	0.00	5	0	0	0	0	4.0	2	0	0	0	0	3	3	0	0	.154
2016	AZL Indians (R)	1-0	6.00	3	2	0	0	0	3.0	4	2	2	0	0	0	8	1	0	.308
	Akron (AA)	0-1	0.79	10	0	0	0	0	11.1	9	2	1	1	0	3	9	0	0	.214
	Columbus (AAA)	0-3	5.54	10	0	0	0	0	13.0	16	8	8	2	0	2	11	0	0	.302
2017	SAN DIEGO	2-3	3.14	60	0	0	0	0	80.1	68	29	28	12	2	28	74	2	0	.229
2018	SAN DIEGO	8-3	2.73	73	0	0	0	0	79.0	65	25	24	3	3	17	88	3	0	.221
	League Totals	36-30	3.67	362	38	1_	0	_1_	650.0	627	291	265	58	16	194	532	22	2	.254
Minor	r League Totals	43-43	3.95	158	116	2	2	1	702.1	752	369	308	64	14	205	546	44	1	.274

<sup>\*</sup>Led league +Tied for league lead @Rehab assignment

### **CAREER TRANSACTIONS**

2005......Signed by the Washington Nationals as a 12th round selection in the First-Year Player Draft, June 11.

2016......Signed by the Cleveland Indians as a minor league free agent, February 8.

......Signed by the San Diego Padres as a minor league free agent, December 24.

2018......Signed by the San Diego Padres as a Major League free agent, January 6.



# CHRIS STEWART

CATCHER

BATS/THROWS: R/R HEIGHT/WEIGHT: 6-4/203

OPENING DAY AGE: 37 SERVICE TIME: 7.137

BORN: February 19, 1982 in Fontana, CA

RESIDENCE: Riverside, CA

ACQUIRED: Signed as a minor league free agent: January 11, 2019

### **NON-ROSTER INVITEE**

#### **CAREER**

2018: Made his sixth Opening Day roster (third straight) while with ATL...acquired by ARI on 8/30 for cash considerations and assigned to Reno (AAA).

- While with ATL, spent the majority of the season with Gwinnett (AAA), hitting .219 with six doubles and 10 RBI...in five games with ATL, went 3-for-14 (.214) with three RBI.
- Following the trade to ARI, was selected from REN on 9/1...posted a career-high 26.0 caught stealing percentage (78-for-300).
- Logged just one at-bat for ARI on 9/10 at COL, going 0-for-1 ...caught a combined 4.2 innings, making four putouts and committing one error.
- At age 36, was the third-oldest catcher to appear at the ML level in 2018, behind MIL's Erik Kratz (was 38) and SD's A.J. Ellis (was 37).

2017: Spent the season with PIT, making his fifth Opening Day roster and missing 16 games on the DL with a strained left hamstring from 5/30-6/18.

- With him behind the plate, PIT hurlers compiled a 4.01 ERA.
- · Made 40 starts, his most since making 97 for NYY in 2013.
- Caught eight of 35 potential base stealers (23 percent).

### **QUICK HIT**

- Entering 2019, has played for eight organizations (CWS, TEX, NYY, SD, SF, NYY, PIT, ATL and ARI).
- At age 36 in 2018, was the third-oldest catcher to appear at the ML level, behind MIL's Erik Kratz (was 38) and SD's A.J. Ellis (was 37).
- ML Debut: September 6, 2006 at BOS (w/CWS)
- First ML Hit: April 9, 2007 vs. TB
- First ML HR: August 9, 2011 vs. PIT (w/SF), third inning off James McDonald

2016: Made PIT's Opening Day roster, playing 34 games with the ML club and 10 games with Altoona (AA).

- Homered in his first at bat of the season (4/10 at CIN)...was his first HR since 8/20/13.
- Owned a .319 OBP with PIT (12 BB) and a .400 OBP with ALT (eight BB).
- Placed on the 15-day DL with left knee discomfort from 7/4-9/2...placed on the 60-day DL on 9/13.
- Underwent arthroscopic surgery on his left knee on 9/20 (performed by Dr. James Andrews).

2015: Played the majority of the season with PIT (58 games), splitting the rest with Indianapolis (AAA) and Altoona (AA)...began the year on the 15-day DL with a right hamstring strain.

- Reinstated from the DL on 4/17 and compiled a 2.46 catcher's ERA (102 ER, 372.2 IP) in his 52 appearances (36 starts)...PIT went 26-10 in his 36 starts which included a 15-1 record in 16 starts at PNC Park.
- Recorded a career-high nine-game hitting streak from 6/24-7/21 (12-for-34, .353).
- In five games between IND and ALT, hit .333 (6-for-18).
- · Listed on PIT's postseason roster but did not appear in the Wild Card Game vs. CHC on 10/7.

2014: In his first season in the PIT organization, began the year on the 15-day DL recovering from right-knee surgery (reinstated on 4/19)...divided the season between PIT, Indianapolis (AAA) and Bradenton (A).

- Made 46 appearances behind the plate (37 starts) and threw out six of the 30 runners attempting to steal (20 percent).
- Hit .294/.362/.331 with PIT in 49 appearances, logging five doubles,10 RBI and 12 BB.
- · Made PIT's postseason roster but did not appear in the Wild Card Game vs. SF.

2013: Made his second-consecutive Opening Day roster with NYY (third of his career) and established career highs in games played (109), runs (28), hits (62), HR (four), RBI (25) and stolen bases (four).

Started 32 games behind the plate and posted a .993 fielding percentage (two errors in 279 total chances).

2012: Made his second Opening day roster and was acquired on 4/4 by NYY from SF in exchange for RHP George Kontos...spent the full season with NYY, making 46 starts behind the plate.

• Hs 3.41 catcher's ERA was the second-lowest single-season total by a NYY catcher since 1982 (min: 40 starts at C), trailing only Jose Molina's 3.31 in 2009.

2011: Began the season as the starting catcher with Fresno (AAA) and had his contract selected by SF on 5/26 following Buster Posey's season-ending injury.

• Played 67 games with SF, logging 10 RBI with 16 BB.

2010: Appeared in 85 games with Portland (AAA), batting .248 with 14 doubles, two triples, seven HR and 39 RBI...also played two games for SD in the field (1.0 inning at 1B and 1.0 inning at C).

2009: Spent the year with Scranton Wilkes-Barre (AAA), appearing in 78 games.

- Played in 76 games behind the plate and two as designated hitter, batting .280 with a .375 OBP.
- Following the season on 12/17, was signed by SD as a minor league free agent.

2008: Appeared in one game for NYY, playing the rest of the season at Scranton Wilkes-Barre (AAA).

- Began the year with TEX, and after being released, signed with NYY as a minor league free agent on 4/4.
- Signed by CWS as a minor league free agent following the 2008 season and was traded back to NYY prior to the 2009 campaign.

2007: Made his first Opening Day roster, appearing in 17 games for TEX and collected his first ML hit and RBI on 4/9 vs. TB (single off Shawn Camp)...spent the remainder of the season with Oklahoma (AAA), playing in 45 games.

2006: Spent the majority of the season with Charlotte (AAA) and made his ML debut with CWS on 9/6 at BOS... appeared in six games with CWS and ranked by *Baseball America* as the CWS' "best defensive catcher" for the third consecutive season.

2005: Played his first full season with Birmingham (AA) and hit .286 with 11 HR...dubbed the CWS' "best defensive catcher" by Baseball America for the second straight season, en route to being named a Southern League Mid-Season All-Star, leading all SL catchers by throwing out 51.8 percent (43-for-83) of potential base stealers.

2004: Played 83 games with Birmingham (AA) and five games with Charlotte (AAA), combing for a .223 clip ...ranked by *Baseball America* as the CWS' "best defensive catcher" prior to the season.

2003: Played the entire season at Winston-Salem (A), appearing in 76 games for the eventual Carolina League champions.

2002: Made his professional debut at Bristol (R), hitting .278 (44-for-158) in 42 games and contributing to the club's Appalachian League Championship.

### **PERSONAL**

Christopher David Stewart...a 2000 graduate of Canyon Springs High School (CA)...played one season of baseball at Riverside (CA) Community College...selected by CWS in the 2001 First-Year Player Draft...pursued his college degree online through the University of Phoenix while in the minors and earned his bachelor's degree in business in 2005...he and his wife, Lindsey, have two children: son, Sebastian (born 10/29/08) and daughter, Brooklyn (born 11/16/11).

				CHRI	s st	EW	ART	's c	ARE	ER E	BATT	ING	REC	ORI	ו					
YR	CLUB	AVG	G	AB	R	Н	2B	3B	HR	RBI	SH	SF	HP	ВВ	so	SB	cs	OBP	SLG	Е
2002	Bristol (R)	.278	42	158	25	44	9	0	1	12	4	1	4	14	23	0	0	.350	.354	8
2003	Winston-Salem (A)	.207	76	217	18	45	8	2	2	27	7	1	0	27	29	1	0	.294	.290	14
2004	Charlotte (AAA)		5	14	1	1	1	0	0	1	0	0	1	1	3	0	0	.188	.143	3
	Birmingham (AA)		83	260	26	60	11	2	1	17	13	2	4	22	59	2	4	.299	.300	8
2005	Birmingham (AA)		95	311	39	89	21	0	11	51	10	2	3	24	37	3	3	.341	.460	8
2006	CHICAGO-AL	.000	6	8	0	0	0	0	0	0	0	0	0	0	2	0	0	.000	.000	0
	Charlotte (AAA)	.265	89	272	40	72	17	3	4	28	8	1	5	15	35	3	0	.314	.393	4
2007	TEXAS	.243	17	37	4	9	2	0	0	3	3	0	0	3	6	0	0	.300	.297	2
	Oklahoma (AAA)		45	153	18	37	8	0	2	21	2	4	1	12	19	0	2	.294	.333	4
2008	NEW YORK-AL		1	3	0	0	0	0	0	0	0	0	0	0	1	0	0	.000	.000	0
	SW-Barre (AAA)		86	272	32	76	19	0	2	24	5	1	3	28	38	2	1	.352	.371	10
2009	SW-Barre (AAA)		78	232	33	65	11	0	1	18	5	1	11	25	29	1	1	.375	.341	5
2010	SAN DIEGO	.000	2	0	0	0	0	0	0	0	0	0	0	0	0	0	0	.000	.000	0
	Portland (AAA)	.248	85	266	31	66	14	2	7	39	3	3	7	30	38	1	0	.337	.395	9
2011	SAN FRANCISCO		67	162	20	33	8	0	3	10	3	0	2	16	18	0	0	.283	.309	7
	Fresno	.221	33	95	9	21	5	0	0	10	3	1	2	11	16	3	1	.312	.274	1
2012	NEW YORK-AL	.241	55	141	15	34	8	0	1	13	3	2	1	10	21	2	0	.292	.319	4
2013	NEW YORK-AL	.211	109	294	28	62	6	0	4	25	6	4	6	30	49	4	0	.293	.272	2
2014	PITTSBURGH	.294	49	136	9	40	5	0	0	10	2	1	3	12	27	0	1	.362	.331	3
	Indianapolis (AAA)		4	15	1	6	1	0	0	0	0	0	1	1	1	0	0	.471	.467	0
	Bradenton (A)	.286	3	7	1	2	0	0	0	0	0	0	0	1	1	0	0	.375	.286	0
2015	PITTSBURGH	.289	58	159	9	46	8	0	0	15	3	2	2	6	29	0	0	.320	.340	9
	Indianapolis (AAA)		3	12	0	4	0	0	0	2	0	0	0	1	1	0	0	.385	.333	2
	Altoona (AA)	.333	2	6	0	2	0	0	0	0	0	0	0	1	1	0	1	.429	.333	0
2016	PITTSBURGH	.214	34	98	10	21	4	0	1	7	0	0	3	12	15	0	0	.319	.286	2
	Altoona (AA)	.200	10	25	6	5	0	0	0	3	0	1	1	8	1	0	0	.400	.200	2
2017	PITTSBURGH	.183	51	131	8	24	1	2	0	4	3	0	1	9	22	0	0	.241	.221	6
2018	ATLANTA	.214	5	14	3	3	0	0	0	3	0	1	0	1	1	0	0	.250	.214	0
	ARIZONA	.000	3	1	0	0	0	0	0	0	0	0	0	0	0	0	0	.000	.000	1
	Gwinnett (AAA)	.219	47	137	17	30	6	1	0	10	2	1	2	14	17	0	1	.299	.277	5
	League Totals	.230	457	1184	106	272	42	2	9	90	23	10	18	99	191	6	1	.297	.291	36
	League Totals	.255	786	2452	297	625	131	10	31	263	62	19	45	235	348	16	14	.329	.354	46
*Led le	ague +Tied for leagu	ie lead	@Reh	ab assig	nment															

				CHRI	SS.	ΓE۷	VAR	T'S	ALC	S B	ATTI	NG F	RECO	DRD						
YR	CLUB	AVG	G	AB	R	Н	2B	3B	HR	RBI	SH	SF	HP	BB	SO	SB	CS	OBP	SLG	Ε
2012	NYY vs. DET	.000	1	0	0	0	0	0	0	0	0	0	0	0	0	0	0	.000	.000	0

CAREER	IRANSAL	HUNS

- 2001.......Signed by the Chicago White Sox as a 12th-round selection in the First-Year Player Draft, August 18.
- 2007......Acquired by the Texas Rangers from the Chicago White Sox in exchange for John Lujan, January 12.
- 2008......Signed by the New York Yankees as a minor league free agent, April 3.
- ......Signed by the Chicago White Sox as a minor league free agent, December 16.
- 2009......Acquired by the New York Yankees from the Chicago White Sox, March 21.
  ......Signed by the San Diego Padres as a minor league free agent, December 17.
- 2011......Signed by the San Francisco Giants as a minor league free agent, January 11.
- 2012......Acquired by the New York Yankees from the San Francisco Giants in exchange for George Kontos, April 4.
- 2013.......Acquired by the Pittsburgh Pirates from the New York Yankees for a player to be named later (NYY acquired pitcher Kyle Haynes on 12/11/13), December 1.
- 2018......Signed by the Atlanta Braves as a Major League free agent, February 17.
- ......Acquired by the Arizona Diamondbacks from the Atlanta Braves for cash considerations, August 30.
- 2019......Signed by the San Diego Padres as a minor league free agent, January 11.

@RobertStock6



# **ROBERT STOCK**

**RIGHT-HANDED PITCHER** 

BATS/THROWS: L/R

HEIGHT/WEIGHT: 6-0/230 SERVICE TIME: 0.099

QUICK HIT

Threw 11 of the 12 hardest pitches by SD

hurlers in 2018, including a 100.3 MPH

· Began his professional career as a

catcher and made the switch to pitcher

in 2012 with Single-A Quad Cities of the

four-seamer on 8/11 vs. PHI.

• ML Deubt: June 24, 2018 at SF

• First ML Win: August 30, 2018 vs. COL

St. Louis Cardinals.

OPENING DAY AGE: 29
BORN: November 21, 1989 in Bellevue, WA

RESIDENCE: Thousand Oaks, CA

ACQUIRED: Signed as a minor league free agent: November 27, 2017

### CAREER

2018: Split the season between San Antonio (AA) and El Paso (AAA) while making his ML debut with SD, recording 32 relief appearances for the Padres.

- Began the season with SA and went 1-0 with one save, a 2.00 ERA (2 ER, 9.0 IP) and a 15.0 SO/9 IP across eight relief outings.
- Promoted to ELP on 4/30...posted a 1.93 ERA (5 ER, 23.1 IP) while converting seven of his eight save opportunities and was scoreless in 16 of his 20 relief outings.
- Had his contract selected by SD on 6/24 and made his ML debut that same day at SF, striking out two and allowing one hit in SD's 3-2 defeat.
- Allowed one run across his first four outings (3.00 ERA) from 6/24-7/1 before being optioned to ELP on 7/6.
- Tossed four scoreless relief outings for ELP from 7/6-16 before being recalled by SD on 7/20...remained with the Padres for the rest of the season.
- · Allowed a career-high four earned runs in his first outing after the All-Star break on 7/20 at PHI.
- · Worked a career-high-tying 3.0 IP and struck out a career-best five hitters in his next outing on 7/24 at NYM.
- Posted a 1.50 ERA (6 ER, 36.0 IP) and limited the opposition to a .202 average from 7/24 through the end of the season, which were both the best marks among all SD hurlers (min. 35.0 IP).
- Earned his first ML victory on 8/30 vs. COL, tossing 3.0 IP of two-hit, scoreless ball in SD's 3-2 extra-inning victory.
- His strikeout in his 0.1 IP of work on 9/12 at SEA was part of a franchise-best nine consecutive strikeouts among relievers, along with Jose Castillo, Craig Stammen and Trey Wingenter.
- Did not allow a run in 25 of his 32 relief outings with SD.
- Worked 2.0 IP-or-more on eight occasions, allowing just one total earned run (0.48 ERA, 18.2 IP) in those outings.
- Threw 11 of the 12 hardest pitches by Padres hurlers in 2018, including a 100.3 mph four-seamer on 8/11 vs. PHI.
- Allowed just one unearned run at Petco, posting a 0.00 ERA and a .197 opponent average at home compared to a 5.12 ERA (11 ER, 19.1 IP) and .297 clip on the road.
- Posted a 0.84 ERA (11 ER, 19.1 IP) in day games opposed to a 3.10 ERA (10 ER, 29.0 IP) in night games.
- · Limited the first batter of the inning to a .192 average (5-for-26) with four walks and two HBP.
- Relied on four pitches: four-seamer (58.8%), slider (37.4%), changeup (3.6%) and sinker (0.2%).

# 2017: Split the year between Daytona (A) and Pensacola (AA), pitching to a combined 9-5 record with a 2.82 ERA (22 ER, 70.1 IP) over 41 games with 61 SO.

- · His nine wins, 2.82 ERA and 41 games were all career highs.
- Went 5-0 in 11 games at home with a 3.54 ERA (8 ER, 20.1 IP) with 19 SO.
- Was a member of Pensacola's first championship in franchise history...made one postseason appearance, pitching
   1.0 inning allowing two earned runs on one hit and one walk while striking out two.
- Went 3-for-8 (.375) over 18 games at the plate with a double and two RBI.
- Following the season, served as the closer for Charos de Jalisco of the Mexican Winter League and converted nine
  of his 10 save opportunities, pitching to a 4.15 ERA (8 ER, 17.1 IP).

2016: Spent the season with the New Jersey Jackals of the Canadian-American Association, posting a 1-2 record with a 3.64 ERA (19 ER, 47.0 IP) in 52 games with 73 SO against 40 BB.

2015: Split the season between Bradenton (A), GCL Pirates (R), and Altoona (AA), tossing a combined 16.1 innings over 12 games.

2014: Split the campaign between Palm Beach (A) and Peoria (A), posting a 2-3 record with a 4.12 ERA (29 ER, 63.1 IP) over 35 games with 43 SO against 21 BB.

 While with PMB, owned a 1.54 ERA (2 ER, 11.2 IP) in five games at home while limiting opponents to a .214 batting average...he posted a 3.09 ERA (4 ER, 11.2) over six games on the road while holding opponents to a .158 clip.

2013: Split the season between Peoria (A) and Palm Beach (A) where he appeared in a combined 32 games while pitching to a 2-1 record and a 3.52 ERA (15 ER, 38.1 IP).

2012: Spent the entire season with Quad Cities (A) after converting from a catcher to a pitcher, where he posted a 5-2 record with career highs in IP (71.0) and strikeouts (66).

- Made his first start on 5/27 at Cedar Rapids, tossing 3.2 IP while allowing four earned runs on four hits and two walks.
- On 6/10, made his second start at Burlington where he worked 3.0 IP and allowed two earned runs on six hits and three walks while striking two.
- · Missed time while on the seven-day DL from 8/15-24.

### 2011: Split the season between Palm Beach (A) and Quad Cities (A) as a catcher, starting in each of the 58 games he played in.

- Recorded a 1.000 fielding percentage over 42 games with PMB.
- Threw out 11 of 15 baserunners (73%) while with QC.

# 2010: Spent the entire season with Quad Cities as a catcher, playing in career high 714.1 innings and 82 games... started in 80 of the 82 games he played in.

Contributed to QC postseason run, starting in three games and recording a 1.000 fielding percentage...contributed
at the plate going 3-for-10 (.300) with a HR and three RBI.

# 2009: Split the season between Quad Cities and Johnson City as a catcher, starting each of the 35 games he appeared in.

- · Named Topps Short-Season/Rookie All-Star for Johnson City and a Post-Season All-Star.
- · Baseball America ranked him as the No. 10 prospect in the STL organization following the season.
- Tabbed as the No. 8 prospect in the Appalachian League by Baseball America following the season.
- At the plate, posted a combined .294 batting average (50-for-170) with seven home runs and 24 RBI.

### **PERSONAL**

Robert Anthony Stock...attended the University of Southern California and played both pitcher and catcher, earning Pac-10 Conference honorable mention recognition in 2009...graduated from Agoura High School (CA) where he was named *Baseball America* Youth Player of the Year (2005)...was the starting pitcher for the West squad in the 2006 Aflac All-American Classic in San Diego...was a member of the 2004 and 2005 U.S. Youth National Team...rated as the top player in the nation by *Baseball America* in his age group in three consecutive years (age 13, 14 and 15).

			R	DBER	T ST	OC!	K'S C	ARE	ER PIT	CHIN	G RE	COF	RD.						
YR	CLUB	W-L	ERA	G	GS	CG	SHO	sv	IP	Н	R	ER	HR	НВ	BB	SO	WP	BK	AVG
2012	Quad Cities (A)	5-2	4.56	38	2	0	0	0	71.0	61	46	36	9	11	48	66	14	1	.233
2013	Peoria (A)	0-1	2.30	14	0	0	0	4	15.2	11	4	4	0	3	10	15	4	0	.208
	Palm Beach (A)	2-0	4.37	18	0	0	0	0	22.2	20	14	11	2	4	16	27	0	0	.238
2014	Palm Beach (A)	0-0	2.31	11	0	0	0	1	23.1	15	8	6	0	1	25	13	3	1	.188
	Peoria (A)	2-3	5.18	24	0	0	0	0	40.0	42	23	23	1	3	21	30	5	1	.278
2015	Bradenton (A)	0-0	7.00	7	0	0	0	1	9.0	12	7	7	0	1	8	4	1	0	.343
	GCL Pirates (R)	0-0	0.00	2	0	0	0	0	3.0	2	0	0	0	0	1	2	1	0	.182
	Altoona (AA)	0-0	14.54	3	0	0	0	0	4.1	2	9	7	0	0	10	4	1	0	.133
2017	Daytona (A)	1-3	2.52	16	0	0	0	2	25.0	18	7	7	1	1	8	25	1	1	.212
	Pensacola (AA)	8-2	2.98	25	0	0	0	0	45.1	39	16	15	0	1	21	36	3	0	.235
2018	SAN DIEGO	1-1	2.50	32	0	0	0	0	39.2	37	13	11	1	2	13	38	3	1	.247
	El Paso (AAA)	0-0	1.59	24	0	0	0	8	28.1	15	8	5	2	1	11	27	4	0	.158
	San Antonio (AA)	1-0	2.00	8	0	0	0	1	9.0	7	4	2	1	0	3	15	3	0	.200
Mino	r League Totals	19-11	3.73	190	2	0	0	17	296.2	244	146	123	16	26	182	264	40	4	.229
Major	r League Totals	1-1	2.50	32	0	0	0	0	39.2	37	13	11	1	2	13	38	3	1	.247
*Led le	eague +Tied for league	e lead (	@Rehab	assignme	ent														

### CAREER TRANSACTIONS

2009	Signed by the St. Louis Cardinals as a second-round selection in the First-Year Player Draft, June 15.
2015.	Signed by the Heysten Astronger and minor league from agent. March 0

<sup>2015:......</sup>Signed by the Houston Astros as a minor league free agent, March 9.
......Signed by the Pittsburgh Pirates as a minor league free agent, May 4.

<sup>2017......</sup>Signed by the Cincinnati Reds as a minor league free agent, February 19.

<sup>......</sup>Signed by the San Diego Padres as a minor league free agent, November 27.

HEIGHT/WEIGHT: 6-2/207

**OUICK HIT** 

ML Debut: April 25, 2018 vs. MIL (w/KC)

First ML SO: April 25, 2018 vs. MIL (w/KC),

**Christian Yelich** 

SERVICE TIME: 0.008



# ERIC STOUT

@EricStout37

49

**LEFT-HANDED PITCHER** 

BATS/THROWS: L/L

**OPENING DAY AGE: 26** 

BORN: March 27, 1993 in Chicago, IL

RESIDENCE: Glen Ellyn, IL

ACQUIRED: Signed as a minor league free agent: January 3, 2019

### NON-ROSTER INVITEE

### **CAREER**

2018: Spent the majority of the season with Omaha (AAA) and made his ML debut with KC, making three appearances with the Royals.

- Made his ML debut in the seventh inning on 4/25 vs. MIL, working 0.2 innings and allowing two hits, two runs (one earned) and one walk...struck out Christian Yelich on three pitches.
- waik...struck out Christian Yelich on three pitches.

  Prior to his debut, made five appearances with OMA, posting a
  4.70 ERA (4 ER,7.2 IP) and holding opponents to a .214 clip.
- At the ML level, made three relief appearances in total, allowing seven runs (six earned) on seven hits with two HR, two BB and two SO.
- Posted a 3.38 SO/BB ratio with OMA, his best in a season since his 3.57 mark in 2015.

#### 2017: Across 45 appearances for Omaha (AAA), he posted a career-best 2.99 ERA with five saves.

- · Ranked third among Pacific Coast League relievers with a .227 opponent average (58-for-255).
- · Led the club in appearances and tied for 17th in the PCL.
- Stranded 21 of his 24 inherited baserunners, including all 21 over his final 33 outings of the season.
- Won his first five decisions, posting a 2.41 ERA (15 ER, 56.0 IP) over his first 35 outings through the end of July.
- Held left-handed batters to a .193 average (16-for-83) and held opponents to a .157 clip (11-for-70) with RISP.

# 2016: Spent the entire season with Northwest Arkansas (AA), tying for fifth in the Texas League in appearances (42) and tied for fourth in wins (six) among TL relievers.

- His 72.1 IP set a career high in a season and his 42 appearances led the club.
- · Held left-handed hitters to a .181 average (17-for-94) with just three extra-base hits and a .245 SLG.
- Pitched for Surprise in the Arizona Fall League...owned a 2.77 ERA (4 ER, 13.0 IP) with 14 SO in nine appearances.

2015: Split the season between AZL Royals (R), Lexington (A), Idaho Falls (R) and NW Arkansas (AA), combining for 20 appearances (one start) and a 3.15 ERA (14 ER, 40.0 IP).

2014: In his first professional season, appeared in 13 games (one start) with Idaho Falls (R), going 5-2 with a 3.58 ERA (13 ER, 32.2 IP) and 27 strikeouts.

### **PERSONAL**

Eric Joseph Stout...son of Michael and Elizabeth...has two siblings, Chris and Elise, as well as a dog named Bailey... enjoys listening to music by Kygo and his all-time favorite baseball player was Ken Griffey Jr...his favorite TV show is *Friends* and his favorite movie is *Remember the Titans...*roots for the Butler Bulldogs and the Chicago Bears... graduated from St. Francis High School (IL) in 2011...went 10-3 with a 1.61 ERA and 131 strikeouts during his senior season...also played two years of basketball in high school and was a state finalist in the IHSA three-point shooting championship...attended Butler University (IL), leading the Bulldogs in starts (13), IP (67.2) and SO (64) as a junior in 2014...was teammates with LHP Matt Strahm in the KC organization...originally signed by KC scout, Mike Farrell.

			- 1	ERIC :	STO	UTʻ	S CAI	REEF	R PITCI	HING	REC	ORD							
YR	CLUB	W-L	ERA	G	GS	CG	SHO	SV	IP	Н	R	ER	HR	НВ	BB	SO	WP	BK	AVG
2014	Idaho (R)	5-2	3.58	13	1	0	0	1	32.2	31	15	13	2	2	10	27	1	0	.254
2015	NW Arkansas (AA	() 0-1	7.71	1	0	0	0	0	2.1	5	2	2	0	0	1	2	0	0	.455
	Lexington (A)	0-0	3.26	16	0	0	0	3	30.1	24	11	11	2	1	6	15	1	0	.224
	Royals (R)	0-0	0	2	0	0	0	0	4.2	4	1	0	0	0	0	3	0	0	.267
	Idaho (R)	0-0	3.38	1	1	0	0	0	2.2	4	3	1	0	0	0	5	0	0	.308
2016	NW Arkansas (AA	() 6-4	3.86	42	0	0	0	2	72.1	68	32	31	3	1	25	69	3	1	.255
2017	Omaha (AAA)	5-2	2.99	45	1	0	0	5	69.1	58	26	23	4	3	29	56	1	0	.227
2018	KANSAS CITY	0-0	23.14	3	0	0	0	0	2.1	7	7	6	2	0	2	2	0	0	.500
	Omaha (AAA)	3-3	4.75	38	2	0	0	4	55.0	70	30	29	5	2	13	44	6	0	.308
Minor	r League Totals	19-12	3.68	158	5	0	0	15	269.1	264	120	110	16	9	84	221	12	1	.260
Major	League Totals	0-0	23.14	3	0	0	0	0	2.1	7	7	6	2	0	2	2	0	0	.500
*Led le	ague +Tied for league	e lead (	@Rehab a	assignme	ent														

### **CAREER TRANSACTIONS**

2014......Selected by the Kansas City Royals in the 13th round of the First-Year Player Draft, June 9.

2019......Signed by the San Diego Padres as a minor league free agent, January 3.



# **MATT STRAHM**

**LEFT-HANDED PITCHER** 

BATS/THROWS: R/L HEIGHT/WEIGHT: 6-3/200
OPENING DAY AGE: 27 SERVICE TIME: 2.064

BORN: November 12, 1991, West Fargo, ND

RESIDENCE: West Fargo, ND

**ACQUIRED:** From KC along with LHP Travis Wood and INF Esteury Ruiz in exchange for LHP Ryan Buchter and RHPs Trevor Cahill and Brandon Maurer: July 24, 2017

### CAREER

# 2018: Posted career highs in appearances (41), IP (61.1), starts (five), wins (three), SO (69) and WHIP (0.98).

- Opponents were 3-for-41 (.073 AVG) against him with RISP, the lowest mark in the majors (min. 45 batters faced).
- Limited the opposition to a .053 average with RISP/2 out, tied for the second-lowest average in such scenarios (min. 20 batters faced)
- Among all NL pitchers who made at least 40 appearances, his 5.72 H/9 IP and opponent average (.178) both ranked sixth and his 0.98 WHIP ranked tied for seventh.
- Began the season on the 10-day DL while recovering from surgery on his torn left patellar tendon.
- Made nine rehab appearances (two starts) with San Antonio (AA) and went 1-0 with a 2.51 ERA (4 ER, 14.1 IP) before being reinstated from the DL on 5/7.
- Made his SD debut on 5/7 vs. WSH and allowed a season-high three earned runs on two hits and a career-hightying three walks in 2.0 IP.
- Allowed just six earned runs for the remainder of the first half, posting a 2.34 ERA (9 ER, 34.2 IP) and a .171 opponent clip in 19 pre-All Star break games.
- Made a total of five starts, including four in a row from 6/6-23...posted a 1.35 ERA (2 ER, 13.1 IP) with a .149 opponent average and 12.15 SO/9 IP as a starter.
- Posted a 1.69 ERA (5 ER, 26.2 IP) and a .188 opponent average in 22 post All-Star break games.
- Went 1-0 with a 0.82 ERA (1 ER, 11.0 IP) with 13.09 SO/9 IP in his 10 August outings.
- Posted a 1.67 ERA (6 ER, 32.1 IP) on the road compared to a 2.48 mark (8 ER, 29.0 IP) at home.
- Pitched to a 0.81 ERA (2 ER, 22.2 IP) in day games compared to a 2.77 ERA (12 ER, 39.0 IP) in night games.
- · Was scoreless in his four interleague appearances and 5.1 IP.
- Limited the opposition to a .197 average and posted a 1.86 mark (4 ER, 19.1 IP) in one-run games.
- Righties hit .149 (23-for-154) against him while lefties hit .246 (16-for-65).
- Relied on four pitches: four-seamer (58%), slider (15.3%), changeup (14.3%) and curve (12.3%).

# 2017: Split the season between Omaha (AAA) and KC before undergoing surgery on his torn left patellar tendon ...acquired by SD on 7/24.

- Made the his first career Opening Day roster for KC and made three relief appearances before being optioned to OMA on 4/11, where he allowed just two hits and no runs in 5.0 IP in four relief appearances.
- Recalled by KC on 4/21 and tossed scoreless outings in 13 of his next 16 outings from 4/21-6/5, going 1-0 with a 1.45 ERA (3ER, 18.2 IP).
- Earned the win in his first career start on 6/14 at LAA, working 5.0 IP of three-hit ball allowing one unearned run in KC's 7-2 victory.
- Tagged with the loss in his next two starts, allowing five earned runs on both 6/20 vs. BOS and 6/27 at DET.
- Sustained a torn patellar tendon in his left knee on 7/1 vs. MIN...underwent surgery on 7/7.
- Acquired by SD along with LHP Travis Wood and INF Esteury Ruiz from KC in exchange for LHP Ryan Buchter and RHPs Trevor Cahill and Brandon Maurer on 7/24.

# 2016: Made his ML debut on 7/31 at TEX and made 21 relief appearances during his rookie campaign for KC, owning a 1.23 ERA (3 ER, 22.0 IP)...made just four appearances for Omaha (AAA).

- Had the longest scoreless streak by a Royals' hurler in 2016, going 16.1 consecutive frames without a run from 8/2-9/10...it was the longest streak by a Royals rookie since Yordano Ventura (18.0) in 2014.
- During his scoreless streak, which spanned 12 appearances, held opponents to a .120 average (6-for-50) and had 20 SO to 4 BB.
- Held opponents to a .173 average (13-for-75), the seventh-lowest among AL relievers (min. 80 batters faced)...among KC rookies to have ever faced at least 80 hitters, only Joel Johnston (.120 in 1991) had a lower opponents' average.
- Recorded at least one strikeout in each of his first 10 outings.
- Fanned five in a 2.0-inning appearance vs. CWS on 8/9...it marked the most strikeouts by a KC rookie in an outing of 2.0 IP-or-less and the most by a KC Royal since Luke Hochevar in 2013.

### OUICK HITS

@mattstrahm

- His .053 opponents' average with RISP/2 out in 2018 was the second-lowest in such scenarios (min. 20 batters faced).
- Posted the longest scoreless streak by a Royals' hurler in 2016, going 16.1 consecutive frames without a run.
- ML Debut: July 31, 2016 at TEX (w/KC)
- First ML Win: April 17, 2016 at DET (w/KC)

#### 2016 continued...

- His 12.27 SO/ 9.0 IP (30 SO in 22.0 IP) ranked 10th in the AL (min. 20.0 IP) and fourth in Royals history.
- Allowed just one earned run in eight home appearances (0.96 ERA), holding opponents to a .133 average (4-
- · for-30) with no extra-base hits.
- Earned his first ML win on 8/17 at DET, pitching out of a bases-loaded jam in the seventh inning and recording a
  scoreless eighth in front of a four-run Royals rally...induced a double play off the bat of Miguel Cabrera to get out
  of the bases loaded threat in the seventh.
- Entered the season rated as the Royals' No. 8 prospect by Baseball America.

# 2015: Appeared in 14 games for Lexington (A) and 15 games for Wilmington (A), owning a combined 2.59 ERA (27 ER, 94.0 IP).

- Named an All-Star for the first time in his career, being selected to the 2015 South Atlantic League game...did not
  participate due to his promotion to Wilmington on 6/13.
- His 10.99 SO/ 9.0 IP (83 SO in 68.0 IP) in the Carolina League would have ranked third in the league if he had
  enough innings to qualify, while his 0.99 WHIP would have ranked 11th.

### 2014: Went 1-0 with a 2.29 ERA (5 ER, 19.2 IP) for Idaho Falls (R)...appeared in 10 games (one start).

- Returned from Tommy John surgery to make 10 appearances (one start) for IDF (R)...recorded 27 SO in 19.2 IP (12.59 SO/9.0 IP).
- Tallied first pro save on 9/3 vs Ogden with 3.1-scoreless frames.

### 2013: Missed the entire season after suffering an elbow injury in the Spring.

# 2012: In his first professional campaign, appeared in 19 games for Idaho Falls (R) and owned a 1-3 record and a 5.64 ERA (19 ER, 30.1 IP).

 Earned his first professional win on 8/6 vs. IDF, tossing 4.0-scoreless innings of relief in IDF's 6-5 win in 14 innings over Ogden.

### **PERSONAL**

Matthew Scott Strahm...is the son of Tim and Linda...has an older sister, Britta, and a younger brother, Benjamin, who currently plays baseball at Northeastern State University...resides in West Fargo, N.D. in the offseason, with his wife, Megan...graduated from West Fargo High School (ND) in 2010...attended Neosho County Community College (KS) and graduated in 2012...posted a 9-3 record with a 1.48 ERA and 129 strikeouts in 99.0 innings in two seasons... helped team reach NJCAA World Series in 2012...bypassed an opportunity to play at Nebraska when he signed with the Royals (by scout Matt Price)...has a dog named Lolly...enjoys fishing and hunting and listening to Tim McGraw... favorite movie is *The Sandlot* and TV show is *How I Met Your Mother*...all-time favorite baseball player is Darin Erstad...roots for his own fantasy football team.

			М	ATT !	STR	AHM	i's c	AREI	ER PIT	CHIN	G RE	COR	D						
YR	CLUB	W-L	ERA	G	GS	CG	SHO	SV	IP	Н	R	ER	HR	НВ	BB	SO	WP	BK	AVG
2012	Idaho Falls (R)	1-3	5.64	19	0	0	0	0	30.1	34	29	19	1	4	17	42	5	1	.268
2014	Idaho Falls (R)	1-0	2.29	10	1	0	0	1	19.2	10	6	5	1	1	10	27	1	0	.149
2015	Lexington (A)	2-1	2.08	14	0	0	0	4	26.1	12	7	6	1	2	12	38	0	0	.140
	Wilmington (A)	1-6	2.78	15	11	0	0	1	68.0	48	25	21	7	5	19	83	5	0	.194
2016	NW Arkansas (AA)	3-8	3.43	22	18	0	0	0	102.1	102	47	39	14	6	23	107	1	1	.260
	KANSAS CITY	2-2	1.23	21	0	0	0	0	22.0	13	4	3	0	1	11	30	1	0	.173
2017	KANSAS CITY	2-5	5.45	24	3	0	0	0	34.2	30	22	21	6	3	22	37	3	0	.236
	Omaha (AAA)	0-0	0.00	4	0	0	0	0	5.0	2	0	0	0	0	0	7	0	0	.118
2018	SAN DIEGO	3-4	2.05	41	5	0	0	0	61.1	39	16	14	6	3	21	69	2	0	.178
	San Antonio (AA)@	1-0	2.51	9	2	0	0	0	14.1	14	5	4	1	2	4	22	1	0	.259
Major	League Totals	7-11	2.90	86	8	0	0	0	118.0	82	42	38	12	7	54	136	6	0	.195
Minor	r League Totals	9-18	3.18	93	32	0	0	6	265.2	222	119	94	25	20	85	326	13	2	.224

<sup>\*</sup>Led league +Tied for league lead @Rehab assignment

### **CAREER TRANSACTIONS**

2012......Signed by the Kansas City Royals in the 21st round of the First-Year Player Draft, June 7.

2017.......Acquired by San Diego along with LHP Travis Wood and INF Esteury Ruiz from KC in exchange for LHP Ryan Buchter and RHPs Trevor Cahill and Brandon Maurer, July 24.



# FERNANDO TATIS JR.

INFIELDER

HEIGHT/WEIGHT: 6-3/210 SERVICE TIME: 0.000

@ tatis jr

OPENING DAY AGE: 20 SERVICE TIME: 0.000 BORN: January 2, 1999 in San Pedro De Macoris, Dominican Republic

**RESIDENCE:** San Pedro De Macoris, Dominican Republic

**ACQUIRED:** From CWS along with RHP Erik Johnson in exchange for RHP James Shields and cash considerations: June 4, 2016

### **NON-ROSTER INVITEE**

### **CAREER**

2018: Spent the entire campaign with San Antonio (AA), posting a .286/.355/.507 slash line with 16 HR and 43 RBI before undergoing season-ending surgery to repair a fractured left thumb in July.

BATS/THROWS: R/R

- After slashing .177/.231/.333 with four doubles, three HR and 10 RBI in his 24 games played in April, he earned Texas League Player of the Month honors in May, posting a .336/.414/.639 line with 12 doubles, seven HR and 16 RBI...hit safely in 23 of his 29 May games, including 12 multi-hit efforts and six three-hit games.
- In his 35 games from 6/1-7/19, he slashed .319/.387/.511 with six doubles, six HR, 17 RBI and 31 runs scored.
- On 7/19, he fractured his left thumb sliding headfirst into second base on a steal attempt...he homered to lead off the game two at-bats earlier in SA's 7-4 win at Frisco.
- At the time of his season-ending injury, his 77 runs scored led the TL and ranked second across the entire minors...also ranked second in the TL in XBH (42), fourth in SLG (.507), tied for fifth in doubles (22), tied for sixth in hits (101) and tied for seventh in HR (16) and SB (16).
- Earned TL Mid-Season and Post-Season All-Star honors and named an MiLB.com Organinzation All-Star for SD.
- Selected to the World Team roster representing the Dominican Republic for his first SiriusXM All-Star Futures Game appearance on 7/15 at Nationals Park...hit a 107.1 MPH single to left field on a 102.3 MPH fastball off CIN prospect RHP Hunter Greene in the top of the third...stole second base after his next at-bat with a Sprint Speed of 28.4 feet per second, per Statcast, above the Major League average of 27.0.
- Homered in back-to-back games for the third and fourth time in his career (5/1-2 and 6/30-7/2).
- Recorded three multi-HR games (4/24, 5/15 and 6/30)...ended 2018 with four career two-HR games.
- Recorded a career-high-tying four hits and a season-high-tying three runs and three RBI in SA's 10-0 victory on 6/6 at Midland.
- Hit safely in a season-high 13 consecutive games from 6/21-7/13 (.423/.464/.712), two shy of his career-high 15game hit streak in 2017.
- Following the season, played for Estrellas Orientales in his hometown of San Pedro de Marcois in the Dominican Winter League...helped the club to their first championship in more than half a century, slashing .263/.379/.488 with three home HR in the regular season, followed by three more HR in the playoffs and earning MVP honors of the round-robin portion of the playoffs.
- Entered 2019 rated as the No. 1 overall prospect by ESPN.com and No. 2 by Baseball America and MLB Pipeline.

# 2017: Spent the majority of the season with Fort Wayne (A) and became the first 18-year-old in Midwest League history to post a 20-20 season (21 HR, 29 SB).

- His 21 home runs set a FW record and he led the Midwest League in walks (75) and on-base percentage (.390) while hitting .281 (121-for-431) and collecting 68 RBI and 29 steals in 117 games for the TinCaps.
- Earned Midwest League Mid-Season All-Star honors and was twice named Midwest League Player of the Week (5/15-21 and 6/26-7/2).
- Named a Minor League and Low Class A All-Star by Baseball America and an Organizational All-Star for San Diego by MiLB.com.
- Recorded a career-high 15-game hitting streak from 5/4-20, hitting .410 (25-for-61) with five doubles, two triples, four home runs, 12 RBI and 13 runs scored over the stretch.
- Homered in back-to-back games for the first time in his career on 6/10-11 vs. Lansing.
- Recorded a career-high three stolen bases on 7/9 vs. Lansing, part of five stolen bases in a three-game span.

### **QUICK HITS**

- Entered 2019 rated as the No. 1 overall prospect by ESPN.com and No. 2 by Baseball America and MLB Pipeline.
- Texas League Mid-Season and Post-Season All-Star (2018)
- MiLB.com Texas League Player of the Month (May 2018)
- Selected to the World roster representing the Dominican Republic in the SiriusXM All-Star Futures Game at Nationals Park (2018).
- Named an Organization All-Star for San Diego by MiLB.com (2017 and 2018).
- Became the first 18-year-old in Midwest League history to post a 20-20 season (21 HR, 29 SB) for Fort Wayne in 2017.
- Padres Minor League Player of the Year (2017)
- Baseball America Minor League and Low Class A All-Star (2017)
- Midwest League Mid-Season All-Star (2017)

### 2017 continued...

- Three days later, recorded his first career multi-home run game on 7/12 at Burlington along with a career-high five RBI.
- Promoted to San Antonio (AA) on 8/21 and was the youngest player in the Texas League by season's end...finished
  the Missions' regular season on a nine-game hitting streak, hitting .255 (14-for-55) overall in his 14 TL games.
- Received his first postseason action in the TL playoffs, starting in all five games and hitting .350 (7-for-20) with a
  double, a home run, two RBI and five runs scored.
- Following the season, was drafted first overall in the Dominican Republic Winter League Draft by Estrellas Orientales...
   started off hitting .400 (6-for-15) through his first five games before hitting .246 overall (14-for-57) in 17 games.
- Named the best power hitter by Baseball America following the season
- Entered 2018 rated as the No. 3 prospect in baseball by ESPN.com, No. 8 by MLB.com and No. 9 by Baseball America.

# 2016: Made his professional debut with the AZL Padres (R) and hit .273 (48-for-176) in 43 games before also hitting .273 (12-for-44) in 12 games for Tri-City (A).

- Recorded multi-hit efforts in 10 of his first 17 professional games from 6/22-7/13, hitting .342 (25-for-73).
- Collected just five multi-hit efforts in his next 26 games from 7/14-8/18, hitting .223 (23-for-103).
- · Assigned to TC on 8/19 and hit safely in eight of his 12 games.

### **PERSONAL**

Fernando Gabriel Tatis Jr...is the son of Fernando and Maria...his dad is a former 11-year MLB veteran infielder, widely known for hitting two grand slams in one inning...has three brothers, Joshua, Elijiah and Daniel, and one sister, Maria...Elijiah is currently in the White Sox organization...has a dog named Molly...favorite TV show is *Friends* ...originally signed by White Sox scout Miguel Peguero.

			FE	RNA	NDO	TAT	IS J	R.'S	CA	REEF	R BA	TTIN	IG R	EC0	RD					
YR	CLUB	AVG	G	AB	R	Н	2B	3B	HR	RBI	SH	SF	HP	BB	so	SB	CS	OBP	SLG	Е
2016	AZL Padres (R)	.273	43	176	35	48	13	1	4	20	1	0	0	10	44	14	2	.312	.426	13
	Tri-City (A)	.273	12	44	4	12	4	2	0	5	0	2	0	3	13	1	1	.306	.455	5
2017	Fort Wayne (A)	.281	117	431	78	121	26	7	21	69	0	6	6	*75	124	29	15	*.390	.520	25
	San Antonio (AA	).255	14	55	6	14	1	0	1	6	0	0	0	2	17	3	0	.281	.327	5
2018	San Antonio (AA	).286	88	353	77	101	22	4	16	43	0	2	6	33	109	16	5	.355	.507	13
Mino	r League Totals	.280	274	1059	200	296	66	14	42	143	1	10	12	123	307	63	23	.358	.487	61
*Led le	ague +Tied for leag	ue lead	@Reh	ab assid	nment															

### CAREER TRANSACTIONS

2015......Signed by the Chicago White Sox as an international free agent, July 2

2016.......Acquired by the San Diego Padres along with RHP Erik Johnson from the Chicago White Sox in exchange for RHP James Shields and cash considerations, June 4.



# LUIS TORRENS

**CATCHER** 

BATS/THROWS: R/R OPENING DAY AGE: 22

BORN: May 2, 1996 in Valencia, Venezuela

RESIDENCE: Valencia, Venezuela

ACQUIRED: From CIN in exchange for a player to be named later and cash

considerations: December 8, 2016

### CAREER

2018: Spent the season with Lake Elsinore (A), slashing .280/.320/.406 and setting career highs in hits (133), 2B (36), HR (six), RBI (73), runs scored (62), AVG, OBP, SLG and OPS (.727).

- Appeared in a career-high 85 games behind the plate and started 84 of them...played 1B on three occasions (all starts), his first time playing a position other than catcher in his professional career.
- Led the team in doubles (36), RBI (73) and sac flies (eight), ranked second in hits (133), third in runs scored (62) and sixth in average (.280).
- Hit .299 (43-for-144) with RISP, driving in 62 RBI with 10 2B, one 3B and two HR in such situations.
- Accrued a career-high four hits on three occasions (5/19, 7/25 and 8/8) and had a career-high four RBI on two occasions (4/22 and 8/8).
- Following the season, played for the Navegantes del Magallanes in the Venezuelan Winter League and hit .325 with six doubles and 15 RBI in 26 games.

### **QUICK HIT**

HEIGHT/WEIGHT: 5-11/198

**SERVICE TIME: 1.000** 

@LuisTorrens13

- In 2018 with Lake Elsinore, set career highs in hits (133), doubles (36), HR (six), RBI (73), runs scored (62), average (.280), OBP (.320), SLG (.406) and OPS (.727).
- Caught 310.2 innings for SD during his rookie season in 2017 and made just two errors, owning a .993 fielding percentage.
- ML Debut: April 3, 2017 at LAD
- First ML Hit: April 18, 2017 vs. ARI, single off Tom Wilhelmsen

2017: Selected by CIN from NYY in the first round (second overall) of the Rule 5 draft...acquired by SD from CIN for PTBNL and cash considerations and spent the entire season in SD.

- Caught 310.2 innings this season and 25 complete games...made only two errors over the course of the season, owning a .993 fielding percentage.
- Made his ML debut on 4/3 at LAD and his first career start on 4/10 at COL...appeared in a total of 56 games, making 31 starts behind the plate.
- Collected his first ML hit on 4/18 vs. ARI, a single off of Tom Wilhelmsen.
- Hit a bases-clearing triple for the first career three-bagger on 7/26 vs. NYM...set a career-high three RBI in the
  game, and it was his sole multi-RBI game of the season...his triple was his first and only hit with the bases loaded.
- Had a career-high three-game hitting streak from 6/19-21, going 4-for-8 (.500)...also set his career high on-base streak at six games from 6/11-21.
- Following the season, played for the Navegantes del Magallanes of the Venezuelan Winter League and hit .275 (39-for-142) with eight doubles, one triple, one home run, 18 RBI and 17 runs scored in 38 games.

2016: Split the season between Staten Island (A) and Charleston (A) and hit a combined .250 (46-for-184) with 10 doubles, two home runs, 15 RBI and 15 runs scored.

- Started the season with SI and hit .311 (14-for-50) in 12 games before being assigned to CHA on 7/11.
- Hit .170 (18-for-106) through his first 30 games for CHA...finished the season hitting safely in 10 of his final 12 games, batting .349 (15-for-43) with five doubles, one home run, four RBI, five runs scored and seven walks.
- Started 39 games (40 appearances) at catcher for CHA, posting a .990 FP (four errors in 389 total chances).

2015: Missed the entire season due to a torn labrum in his shoulder.

2014: Split the season between Staten Island (A), Charleston (A) and the GCL Yankees (R), hitting a combined .256 (58-for-227) with 14 doubles, three triples, three home runs 22 RBI and 32 runs scored in 62 games.

- Started a combined 52 games behind the plate, posting a .994 fielding percentage (three errors in 483 total chances).
- While with SI, batted .388 (33-for-85) during a 21-game hitting streak from 6/28 -7/26 and reached base safely in 28 consecutive games from 6/28-8/4.
- Earned New York-Pennsylvania League Mid-Season All-Star honors.
- Following the season, was ranked the ninth-best Yankees prospect by Baseball America.

2013: Made his professional debut for the GCL Yankees (R) and hit .241 (42-for-174) with seven doubles, one home run, 14 RBI and 17 runs scored in 47 games.

• Started 32 games behind the plate, posting a .993 fielding percentage (two errors in 279 total chances).

### **PERSONAL**

Luis Alfonso Saez Torrens...ranked by MLB.com as the No. 6 prospect for the 2012 international signing period.

				LUI	s tc	RRE	NS'	CA	REE	R BA	ATTIN	IG R	ECO	RD						
YR	CLUB	AVG	G	AB	R	Н	2B	3B	HR	RBI	SH	SF	HP	ВВ	so	SB	cs	OBP	SLG	Е
2013	GCL Yankees (R)	.241	47	174	17	42	7	0	1	14	0	1	2	27	40	2	0	.348	.299	2
2014	GCL Yankees (R)	.250	5	16	1	4	1	0	0	1	0	0	2	0	2	0	0	.333	.313	0
	Staten Island (A)	.270	48	185	27	50	13	3	2	18	0	1	2	14	41	1	2	.327	.405	3
	Charleston (A)	.154	9	26	4	4	0	0	1	3	0	0	2	6	7	0	0	.353	.269	0
2016	Staten Island (A)	.311	12	45	6	14	4	0	0	5	0	1	0	4	7	1	1	.360	.400	0
	Charleston (A)	.230	40	139	9	32	6	0	2	10	0	0	3	22	26	1	1	.348	.317	4
2017	SAN DIEGO	.163	56	123	7	20	3	1	0	7	3	0	1	12	30	0	0	.243	.203	2
2018	Lake Elsinore (A)	.280	122	475	62	133	36	3	6	73	0	8	6	26	77	1	1	.320	.406	14
Majo	r League Totals	.163	56	123	7	20	3	1_	0	7	3	0	1	12	30	0	0	.243	.203	2
Mino	r League Totals	.263	284	1060	126	279	67	6	12	124	0	11	17	99	200	6	5	.333	.372	23

<sup>\*</sup>Led league +Tied for league lead @Rehab assignment

### **CAREER TRANSACTIONS**

- 2012......Signed by the New York Yankees as an international free agent, July 2.
- 2016....... Selected by the Cincinnati Reds from the New York Yankees in the first round (second overall) in the Major League Phase of the 2016 Rule 5 Draft, December 8.
  - ......Acquired by the San Diego Padres from the Cincinnati Reds in exchange for a player to be named later and cash considerations, December 8.



### **CARLOS TORRES**

RIGHT-HANDED PITCHER

BATS/THROWS: R/R
OPENING DAY AGE: 36

HEIGHT/WEIGHT: 6-1/173
SERVICE TIME: 5.150

BORN: October 22, 1982, Santa Cruz, CA

RESIDENCE: Santa Cruz, CA

ACQUIRED: Signed as a minor league free agent: January 16, 2019

### **NON-ROSTER INVITEE**

### **CAREER**

### 2018: Spent the majority of the season with Syracuse (AAA) and made a brief stint with WSH from 4/20-5/23.

- Spent Spring Training with CLE before being released on 3/24... signed by WSH as a minor league free agent on 3/28.
- Had his contract selected by WSH on 4/20 before being designated for assigned on 5/23...cleared waivers and was outrighted to SYR on 5/25, where he spent the remainder of the season.
- While with WSH, limited opposing teams to one-or-fewer earned runs in seven of his 10 appearances.
- Tossed at least 1.0 inning in nine of his 10 ML outings.
- ML opponents hit .243 (9-for-37) against him...lefties hit just .200 (4-for-20) while right-handers hit .294 (5-for-17).
- With runners on base, opponents were 4-for-18 (.222) and with RISP, opponents were 3-for-13 (.231).
- Made three starts for SYR, posting a 3.60 ERA (4 ER, 10.0 IP) with eight SO.
- As a reliever, he went 4-4 with a 2.88 ERA (13 ER, 40.2 IP) in 33 games with three saves while limiting opponents to a .188 average.

# 2017: Spent the entire campaign with MIL, posting a 4-4 record with a 4.21 ERA (34 ER, 72.2 IP) in 67 relief appearances.

- · His 67 appearances ranked tied for third on the MIL staff.
- Pitched in a career-long 10 straight games without allowing a run to score from 5/9-28, a span of 9.2 IP.
- Earned the save on 5/19 at CHC...posted a 2.08 ERA (3 ER, 13.0 IP) over 14 appearances in May with 11 SO against three BB.
- Finished the season with a 3.95 ERA (12 ER, 27.1 IP) over 24 games following the All-Star break.
- With RISP/2 out opponents hit .195 (8-for-41) against him...batters hit .200 (2-for-10) with the bases loaded.
- Held opponents to two-or-fewer runs in 62 of his 67 outings on the season and one-or-fewer runs in 57 appearances.

# 2016: Spent the season with MIL and made his third-career Opening Day roster...his 2.73 ERA, .217 opponents average and 20 holds were all career bests.

- Appeared in 72 games and tossed 82.1 IP with 78 SO, all of which were the second-most in his ML career.
- Spent Spring Training with ATL before being released on 3/31 and signing with MIL on 4/2.
- · His 82.1 IP finished the season as the second-most among NL relievers behind only Brad Hand.
- Opponents hit .217 against him...left-handers hit .222 against him while right-handers hit just .212.
- Pitched to a 1-3 record with a 3.32 ERA in 36 games at home...posted a 2-0 record with a 2.16 ERA in 36 road outings.
- Earned the save in consecutive outings for the first time in his career on 5/25-26 at ATL.
- · Held opponents scoreless in 53 of his 72 appearances and allowed just one run-or-fewer in 65 of those outings.
- Posted a 2-2 record and a 2.35 ERA (10 ER, 38.1 IP) in 34 games in the second half of the season.

# 2015: Spent the entire season with NYM and made his second Opening Day Roster, posting a 5-6 record $\,$ with a 4.68 ERA in 59 appearances.

- Began the season pitching to a 4.50 ERA in 11 games during the month of April before settling into a 2.08 ERA over 14 games in May.
- Opposing batters hit .276 against him on the season...lefties hit .263 and right-handers hit .284 against him.
- Three of his five wins came against NL East opponents, pitching to a 3.12 ERA (9 ER, 26.0 IP) in 28 games with 23 strikeouts and a .219 opponent average.
- Held opponents scoreless in 44 of his 59 appearances on the season.

# 2014: Made his first-career Opening Day roster and spent the entire season with NYM, setting ML career highs in games (73), IP (97.0), wins (eight), hits (89), runs (35) and walks (38).

- His 73 appearances ranked tied for ninth among NL pitchers, while his 92.0 IP led all ML relievers.
- His 90 SO as a reliever ranked fifth among NL relievers and his eight wins finished tied for four among all ML relievers.
- · As a reliever, led the club in SO, IP and wins and finished second in appearances.

### **QUICK HIT**

- Has tossed 500.2 innings across 358 Major League appearances.
- ML Debut: July 22, 2009 vs. TB (w/ CWS)
- First ML Win: Sept. 3, 2009 at CHC (w/ CWS)
- First ML Save: April 14, 2014 at ARI (w/ NYM)

#### 2014 continued...

- His lone start came on 8/18 vs. CHC where he tossed 5.0 shutout-innings.
- Recorded his first-career ML save on 4/14 at ARI and earned his second on 5/31 at PHI.

### 2013: Split the campaign between Las Vegas (AAA) and NYM, appearing in a combined 45 games (21 starts).

- Began the season with LAS, tossing 6.0 IP-or-more in six of his 12 starts and at least 5.0 IP in 10 of his 12 starts.
- Won five starts in a row from 5/18 to 6/9, posting a 1.67 ERA (7 ER, 37.2 IP) with 37 SO against five BB and two
  complete games.
- Tossed back-to-back complete games on 6/3 and 6/9, allowing just one earned run in his start on 6/9.
- Pitched a career-high-tying 12 consecutive-scoreless innings from 7/4-29 (also, 9/18/16-4/7/17).
- Recorded three starts with 10-or-more strikeouts on the season, including a minor league career-high 11 SO on 6/3.
- · Earned Pacific Coast League Pitcher of the Week honors for LAS for the week ending on 6/10.
- Had his contract purchased by NYM on 6/15, where he spent the remainder of the season.

### 2012: Split the season between COL and Colorado Springs (AAA), combining to make 45 appearances (13 starts).

- Began the season with CLS, allowing two earned runs-or-fewer in 11 of his 14 appearances.
- Over five starts in April with CLS, pitched to a 3-1 record with a 2.88 ERA (8 ER, 25.0 IP).
- Had his contract purchased by COL on 5/4 and made his ML debut on 5/5...made 10 relief appearances on the season in between being called up three additional times (5/28, 5/30 and 7/4).
- While with COL, was 4-1 in 15 appearances on the road with a 3.08 ERA while he was 1-2 with a 7.43 ERA in 16 games at home.
- Logged his first career ML hit and RBI on 8/12 at SF, a single off George Kontos...recorded another hit on 8/25 at CHC

# 2011: Spent the entire campaign with Yomiuri of the Japan Central League, pitching to a 1-2 record with a 6.26 ERA (19 ER, 27.1 IP) in six starts with 19 SO against 11 BB.

### 2010: Spent most of the season with Charlotte (AAA) but was recalled by CWS several times.

- While with CHA, posted minor league career highs in games started (25), IP (160.1) and SO (140).
- · Named the MiLB.com International League Triple-A Starting Pitcher of the Year.
- Earned International League Pitcher of the Week on three occasions for the weeks ending on 4/12, 6/7 and 6/28.
- Named to the International League Mid-Season All-Star roster for CHA after posting a 7-5 record with a 3.38 ERA in 19 games (17 starts).
- Made just five appearances at the ML level, suffering the loss in his lone start on 8/3 at DET after allowing five ER on nine hits and five BB in 6.0 IP.
- · Released by CWS on 10/26.

# 2009: Made his ML Debut with CWS on 7/22 vs. TB, getting the start and tossing 6.0 IP while allowing three ER on six hits and three BB while striking out three batters.

- Earned his first career ML win on 9/3 at CHC after throwing 7.0 shutout-innings with six SO.
- Was called up two additional times throughout the season on 8/8 and 9/1.
- Began the season with Charlotte (AAA) where he posted a career-high 10 wins and a career-high-tying two complete
  games.
- Named an International League Mid-Season and Post-Season All-Star for CHA.
- Tabbed as the No. 16 prospect in the CWS system following the 2009 season.

# 2008: Split the campaign between Birmingham (AA) and CHA (AAA), posting a combined 9-5 record with a 3.42 ERA (46 ER, 121.0 IP) over 29 games (18 starts) with 112 SO.

- · His nine wins on the season tied for the second-most in his professional career (also: 2010).
- Earned Southern League Pitcher of the Week honor for BIR for the week ending on 6/23 after tossing 8.0 shutoutinnings in his start on 6/21 vs. Jacksonville...finished June with a 2-2 record and a 1.97 ERA in five starts.
- Named a Southern League Mid-Season All-Star for BIR.
- Ranked as the CWS No. 25 prospect following the 2008 season.
- Made his Arizona Fall League debut with the Peoria Saguaros, pitching to a 2-1 record and a 6.59 ERA over 13
  appearances.

# 2007: Split the season between Winston-Salem (A) and Birmingham (AA), pitching to a combined 2-4 record with a 3.70 ERA over 55 games.

2006: Spent the entire season with Winston-Salem (A) and pitched to a 3-8 record over 20 starts.

### 2005: Split the campaign between Great Falls (R) and Kannapolis (A) and was honored as Pioneer League Pitcher of the Week for the week on 7/10.

· Rated as the No. 24 prospect in the CWS system following the 2005 season.

2004: Began his professional career with Bristol (R), earning his first-career win and being named a Gulf Coast League Post-Season All-Star.

# **D** PLAYERS

### **PERSONAL**

Carlos Ephriam Torres...born in Santa Cruz, Calif...attended San Jose State University (San Jose, CA) before transferring to Kansas State University...in 2004 while at Kansas State, led the team with 113.2 IP, the second-best single season total in school history and 0.1 innings shy of the school record of 114.0 innings...threw two complete games during his 2004 campaign...graduated from Aptos High School (CA) where he played football, basketball and baseball all four years...in spring of his senior year he also ran track...in 2000, was named the Aptos High School Male Athlete of the Year and eventually inducted into the school's Hall of Fame in the Class of 2009.

			C	ARLO	OS TO	ORR	ES' (	ARI	ER PI	ГСНІ	NG R	RECO	RD						
YR	CLUB	W-L	ERA	G	GS	CG	SHO	SV	IP	Н	R	ER	HR	НВ	BB	SO	WP	BK	AVG
2004	Bristol (R)	2-2	4.74	19	0	0	0	1	38.0	43	30	20	2	0	12	28	6	0	.281
2005	Kannapolis (A)	1-3	3.53	8	8	0	0	0	43.1	28	20	17	4	1	23	54	3	0	.179
	Great Falls (R)	1-1	2.88	5	5	0	0	0	25.0	18	8	8	1	0	8	26	0	0	.205
2006	Winston-Salem (A	A) 3-8	4.69	25	20	0	0	1	94.0	116	66	49	7	1	55	76	7	0	.304
2007	Birmingham (AA)	2-2	3.70	36	0	0	0	1	56.0	57	26	23	3	1	22	59	5	0	.248
	Winston-Salem (A	۹) 0-2	3.72	19	0	0	0	3	36.1	33	16	15	0	2	10	41	4	0	.269
2008	Charlotte (AAA)	0-0	4.58	8	1	0	0	0	19.2	23	10	10	2	0	11	19	0	0	.295
	Birmingham (AA)		3.20	21	17	0	0	0	101.1	86	40	36	4	5	29	93	4	0	.234
2009	CHICAGO-AL	1-2	6.04	8	5	0	0	0	28.1	30	20	19	5	2	17	22	0	0	.286
	Charlotte (AAA)	10-4	2.39	23	20	2	1	1	128.0	96	38	34	4	4	56	130	2	0	.207
2010	CHICAGO-AL	0-1	8.56	5	1	0	0	0	13.2	23	13	13	2	0	9	13	0	0	.377
	Charlotte (AAA)	9-9	3.42	27	25	0	0	0	160.1	125	65	61	13	3	71	140	10	1	.217
2011								D	id Not Pl	,									
2012	COLORADO	5-3	5.26	31	0	0	0	0	53.0	49	31	31	2	4	26	42	6	0	.257
	Colorado Springs (AA		3.98	14	13	0	0	0	61.0	62	30	27	6	1	25	59	6	0	.265
2013	NEW YORK-NL	4-6	3.44	33	9	0	0	0	86.1	79	34	33	15	4	17	75	4	1	.242
	Las Vegas (AAA)		3.89	12	12	2	1	0	71.2	71	36	31	7	2	19	67	7	0	.253
2014	NEW YORK-NL	8-6	3.06	73	1	0	0	2	97.0	89	35	33	11	2	38	96	6	0	.246
2015	NEW YORK-NL	5-6	4.68	59	0	0	0	0	57.2	61	32	30	5	0	18	48	5	0	.276
2016	MILWAUKEE	3-3	2.73	72	0	0	0	2	82.1	65	26	25	8	4	30	78	1	1	.217
2017	MILWAUKEE	4-4	4.21	67	0	0	0	1	72.2	78	37	34	10	3	33	56	4	0	.279
2018	WASHINGTON	0-0	6.52	10	0	0	0	0	9.2	9	7	7	3	1	3	9	0	0	.243
	Syracuse (AAA)	4-4	3.02	36	3	0	0	3	50.2	36	20	17	3	3	17	51	1	0	.207
	r League Totals	30-31	4.04	358	16	0	0	5	500.2	483	235	225	61	20	191	439	26	2	.257
Minor	r League Totals	52-47	3.54	253	124	4	2	10	885.1	794	405	348	56	23	358	843	55	1	.241

<sup>\*</sup>Led league +Tied for league lead @Rehab assignment

### **CAREER TRANSACTIONS**

11.

SAREER HARIOROTIONS
2004Signed by the Chicago White Sox as a 15th-round selection in the First-Year Player Draft, June 2004
2010Signed by Yomiuri (Japan) as a free agent, November 10.
2012Signed by the Colorado Rockies as a minor league free agent, January 11.
Signed by the New York Mets as a minor league free agent, November 16.
2016Signed by the Atlanta Braves as a minor league free agent, February 22.
Signed by the Milwaukee Brewers as a minor league free agent, April 2.
2018Signed by the Cleveland Indians as a minor league free agent, February 24.
Signed by the Washington Nationals as a minor league free agent, March 30

2019......Signed by the San Diego Padres as a minor league free agent, January 16.

@LuisUrias03



# **LUIS URÍAS**

INFIELDER

BATS/THROWS: R/R OPENING DAY AGE: 21 HEIGHT/WEIGHT: 5-9/186
SERVICE TIME: 0.034

BORN: June 3, 1997 in Magdalena de Kino, Mexico

RESIDENCE: Magdalena de Kino, Mexico

ACQUIRED: Signed as an international free agent: December 27, 2013

### CAREER

2018: Urías (pronounced: oo-REE-as) spent the majority of the season with El Paso (AAA), leading the Chihuahuas in BA (.296) and OBP (.368), before making his ML debut with SD on 8/28.

- Earned Mid-Season and Post-Season Pacific Coast League honors for ELP...hit .278/.391/.411 in the first half of the season followed by a .336/.416/.530 line after the All-Star break.
- Played in 120 games (116 starts) for the Chihuahuas, making starts at second base (87), shortstop (19) and third base (10).
- Collected a career-high-tying four hits (10 times) on two occasions (5/6 at Albuquerque and 7/4 at Salt Lake).
- Selected to the World roster for the SiriusXM All-Star Futures game and started at 2B, going 0-2 with two SO.
- Hit .420/.480/659 in 24 games in the month of August with 10 doubles, four triples, one HR, nine RBI and 20 runs scored.
- Hit safely in a minor league career-high 15 consecutive games (.474/.530/.702) from 8/11-26 before earning his first call up to the big leagues...the Chihuahuas were 13-2 over the stretch.
- Made his ML debut on 8/28 vs. SEA...collected his first ML hit the following day on 8/29 vs. SEA, a single off Erasmo Ramirez, part of a ML career-high three hits (3-for-5, 2B).
- Hit his first ML HR on 8/31 vs. COL, a two-run shot off Jake McGee in SD's 7-0 victory.
- Made a total of 12 starts at 2B for SD (no errors in 47 total chances) and hit .208/.264/.354 before pulling his hamstring on 9/11 at SEA, missing the team's final 16 games.
- Hit .462 (6-for-13) vs. lefties and .114 (4-for-35) vs. righties.
- Entered 2019 rated as the No. 23 overall prospect by MLB Pipeline, No. 31 by Baseball America and No. 56 by ESPN.com.
- Among prospect rankings in the Padres system entering 2019, he was rated No. 3 by Baseball America and MLB Pipeline and No. 7 by ESPN.com.

### **QUICK HITS**

- Entered 2019 rated as the No. 23 overall prospect by MLB Pipeline, No. 31 by Baseball America and No. 56 by ESPN. com
- Among prospect rankings in the Padres system entering 2019, he was rated No. 3 by Baseball America and MLB Pipeline and No. 7 by ESPN.com.
- Represented Mexico in the 2017 World Baseball Classic.
- Youngest player (19 years old) on an Opening Day roster in the Texas League to open the 2017 season.
- California League Most Valuable Player and Rookie of the Year for Lake Elsinore (2016).
- Posted more walks than strikeouts in each of his first four professional seasons (2014-17).
- ML Debut: August 28, 2018 vs. SEA
- First ML Hit: August 29, 2018 vs. SEA, single off Erasmo Ramirez
- First ML HR: August 31, 2018 vs. COL, two-run HR off Jake McGee

2017: Spent the entire season with San Antonio (AA), posting a Texas League-leading .398 on-base percentage... finished second in walks (68), fourth in runs (77) and sixth in average (.296).

- Was the only teenager in the Texas League at the season's start...led the club in average (.296), on-base percentage (.398) walks (68), sacrifice hits (six) and tied for first in hits (131) and triples (four).
- Posted more walks (68) than strikeouts (65) for the fourth consecutive season.
- Collected back-to-back career-high-tying four-hit efforts on 4/20 and 4/21 at Midland, including two triples on 4/21
  en route to earning TL Player of the Week honors...recorded five four-hit efforts on the season.
- Named a Texas TL Mid-Season and Post-Season All-Star...served as the South Division's starting shortstop.
- Started 59 games at shortstop and 54 games at second base...his 19 errors were the most he had in a single season.
- Made his second postseason stint and hit .222 (4-for-18) with two doubles, two RBI, three walks and one run scored
  in five games.
- Prior to the 2017 season, represented Mexico in the 2017 World Baseball Classic...appeared in three games, going 1-for-6.
- Appeared in 17 games in the Arizona Fall League for the league champion Peoria Javelinas following the 2016 season...produced a .315/.443/.481 slash line and drew a team-leading 14 walks...started at shortstop in the Fall Stars Game, homering and turning a diving double play up the middle...contributed an RBI in Peoria's championship victory vs. Mesa.
- · Named the best hitter for average and best strike-zone discipline by Baseball America following the season.
- Entered 2018 rated as the No. 32 prospect in all of baseball by Baseball America, No. 36 by MLB.com and No. 38 by ESPN.com.

2016: In his first full professional season, hit a combined .333 (158-for-475) with 26 doubles, five triples, six home runs, 55 RBI and 77 runs in 123 total games with a .404 OBP between Lake Elsinore (A) and El Paso (AAA).

- · Named Most Valuable Player and Rookie of the Year for the California League, playing 120 games for the Storm.
- Also named a California League Mid-Season and Post-Season All-Star.
- Captured the Cal League batting title, hitting .330 (154-for-466) and ranking second in the league in hits (154) and third in OPB .397.
- Finished the season as the only qualifying Cal League hitter with more walks (40) than strikeouts (36).
- Against right-handed pitching for the Storm he hit .339 (125-for-36) while hitting .299 (29-for-97) against left-handers.
- With RISP for the Storm, he hit .327 (34-for-104), including .326 (14-for-43) with RISP and two outs.
- Assigned to ELP on 7/8 and assigned back to LE on 7/11...made three starts at second base for the Chihuahuas
  and hit .444 (4-for-9) with one home run, three RBI, six runs scored, five walks and a stolen base.

2015: Split the season between Fort Wayne (A) and Tri-City (A), hitting a combined .299 (67-for-224) in 61 games.

- · Named an Organization All-Star for SD by MiLB.com following the 2015 season.
- · Recorded more walks (21) than strikeouts (19).

2014: Made his professional debut with two games for the DSL Padres and 43 games for the AZL Padres, hitting a combined .297 (49-for-165) with 30 runs scored in 45 total games...posted 18 walks against 13 strikeouts.

### **PERSONAL**

Luis Fernando Figueroa Urias...is the son of Ramon and Maria...shares the same birthday as his older brother Ramon, who is currently a prospect in the St. Louis Cardinals organization...his favorite all-time baseball player is Dustin Pedroia...originally signed by Padres scouts Chad MacDonald and Robert Rowley.

				LI	JIS I	JRIA	s' c	CARI	EER	BAT	TING	RE	COR	D						
YR	CLUB	AVG	G	AB	R	Н	2B	3B	HR	RBI	SH	SF	HP	BB	SO	SB	CS	OBP	SLG	Е
2014	DSL Padres	.100	2	10	1	1	0	0	0	0	0	0	0	1	1	0	0	.182	.100	0
	AZL Padres	.310	43	155	29	48	5	1	0	14	1	1	4	18	13	10	6	.393	.355	7
2015	Tri-City (A)	.355	10	31	6	11	1	0	0	1	5	0	3	5	1	3	3	.487	.387	1
	Fort Wayne (A)	.290	51	193	28	56	5	1	0	16	5	1	9	16	18	5	10	.370	.326	8
2016	Lake Elsinore (A	1).330	120	466	71	154	26	5	5	52	8	3	13	40	36	7	13	.397	.440	16
	El Paso (AAA)	.444	3	9	6	4	0	0	1	3	0	0	1	5	1	1	0	.667	.778	0
2017	San Antonio (AA	().296	118	442	77	131	20	4	3	38	6	2	8	68	65	7	5	.398	.380	19
2018	SAN DIEGO	.208	12	48	5	10	1	0	2	5	0	1	1	3	10	1	0	.264	.354	0
	El Paso (AAA)	.296	120	450	83	133	30	7	8	45	3	2	11	67	109	2	1	.398	.447	9
Major	League Totals	.208	12	48	5	10	1	0	2	5	0	1	1	3	10	1	0	.264	.354	0
Mino	r League Totals	.306	467	1756	301	538	87	18	17	169	28	9	49	220	244	35	38	.397	.405	60

\*Led league +Tied for league lead @Rehab assignment

### **CAREER TRANSACTIONS**

2013......Signed by the San Diego Padres as an international free agent, December 27.

@Jvos22



### **JASON VOSLER**

INFIELDER

BATS/THROWS: L/R
OPENING DAY AGE: 25

HEIGHT/WEIGHT: 6-2/220 SERVICE TIME: 0.000

BORN: September 6, 1993 in West Nyack, NY

RESIDENCE: West Nyack, NY

ACQUIRED: From CHC in exchange for Rowan Wick: November 20, 2018

### NON-ROSTER INVITEE

### **CAREER**

2018: Split the season between Tennessee (AA) and Iowa (AAA), slashing .251/.330/.467 between the two clubs and earning Southern League Mid-Season All-Star honors.

- Hit .233 (51-for-219) with 16 doubles, one triple, 11 HR, 41 RBI and 35 BB in the first half of the season for TEN, en route to being named a Mid-Season All Star for the second-straight season.
- His 118 hits, 23 HR, 54 XBH, 93 RBI and 471 at-bats between the two clubs set career highs in a single season.
- Despite playing just 66 games with TEN, he ranked fourth on the team in HR (12) and fifth in RBI (46).
- After 63 games with IOW, his 47 RBI ranked second on the team, his 11 HR tied for second and his .458 SLG ranked third.
- Awarded his second-career Organization All-Star honors following the season (also: 2017).

### **OUICK HITS**

- MiLB.com Organization All-Star (2017 and 2018, CHC)
- Southern League Mid-Season All-Star (2017, 2018)
- Post-Season All-Star in 2017 with Tennessee (AA)

2017: Named to both the Mid-Season and Post-Season All-Star teams in the Southern League with Tennessee (AA), batting .241 (109-for-452) with a team-high 21 HR and 81 RBI.

- Drew a career-high 53 BB, contributing to a .343 OBP.
- · Had three multi-HR games, including a three-HR effort on 4/26 at Chattanooga.
- Named Player of the Week (4/12-18) after hitting .381 (8-for-21) with a 2B, three HR, eight RBI, six runs and seven BB.
- · Named an MiLB.com Organization All-Star for the first time in his career.

2016: Spent the majority of the season with Myrtle Beach (A) before earning his first promotion to Tennessee (AA) in early August, combining to hit .254 (108-for-426) with 32 2B, two 3B, three HR and 51 RBI in 119 games.

- Spent the first 93 games with MB, batting .254 (85-for-334) with 25 2B, tied for third-most on the club.
- Named Carolina League Player of the Week (5/9-15), batting .391 with three 2B, one 3B, one HR and three RBI.
- Promoted to TEN on 8/6 and hit .250 (23-for-92) with seven 2B, one HR and 12 RBI in 26 games to finish the year.

2015: Split the campaign between South Bend (A) and Myrtle Beach (A) playing in 107 games in his first full season.

- Batted .235 (60-for-255) with 17 extra-base hits in 69 games with SB.
- Promoted to MB on 7/21 and hit .244 (31-for-127) with seven doubles and six homers in 38 games.

2014: Made his professional debut with Boise (A), batting .266 (25-for-94) with five XBH in 30 games.

### **PERSONAL**

Jason Glenn Vosler...started 161 games in three seasons at Northeastern, batting .307 with 197 hits and 113 RBI... hit .322 in 2014 to lead Northeastern to a second-straight appearance in the CAA playoffs...has a two dogs, Knox and KG...listens to The Chainsmokers and his all-time favorite baseball player is Derek Jeter...his favorite TV show is *The Office* and his favorite movie is *The Hangover*...roots for the New England Patriots, Boston Bruins and Celtics, as well as the University of Notre Dame athletics...if he was not a professional baseball player he would be pursuing a career in law enforcement...originally signed by CHC scout Matt Sherman.

			JAS	ON V	OSL	.ER'	S C	ARE	ER B	ATT	NG	REC	ORD						
YR	CLUB AVO	G	AB	R	Н	2B	3B	HR	RBI	SH	SF	HP	BB	SO	SB	CS	OBP	SLG	E
2014	Boise (A) .266	30	94	13	25	1	3	1	11	1	0	2	12	16	0	2	.361	.372	7
2015	Myrtle Beach (A) .244	38	127	19	31	7	0	6	20	0	0	4	26	27	0	0	.389	.441	5
	South Bend (A) .235	69	255	26	60	11	2	4	20	2	1	3	15	34	3	4	.285	.341	10
2016	Tennessee (AA) .250	26	92	11	23	7	0	1	12	0	3	1	9	26	0	0	.314	.359	2
	Myrtle Beach (A) .254	93	334	32	85	25	2	2	39	0	6	5	33	52	1	2	.325	.359	16
2017	Tennessee (AA) .247	129	452	70	109	18	2	21	81	0	6	20	53	120	1	1	.343	.429	7
2018	lowa (AAA) .263	63	236	28	62	11	1	11	47	0	1	2	13	79	0	0	.306	.458	4
	Tennessee (AA) .238	66	235	33	56	18	1	12	46	0	4	6	37	70	1	0	.351	.477	5
Mino	rs League Totals .247	514	1825	232	451	98	11	58	276	3	21	43	198	424	6	9	.332	.408	56

CAREER TRANSACTIONS

\*Led league +Tied for league lead @Rehab assignment

2014......Signed by the Chicago Cubs as a 16th-round selection in the First-Year Player Draft, June 22.

2018......Acquired by the San Diego Padres from the Chicago Cubs in exchange for RHP Rowan Wick, November 20.



# **ADAM WARREN**

**RIGHT-HANDED PITCHER** 

HEIGHT/WEIGHT: 6-1/225 SERVICE TIME: 6.148

OPENING DAY AGE: 30

BORN: August 25, 1987 in Birmingham, AL

RESIDENCE: Riverview, FL

BATS/THROWS: R/R

ACQUIRED: Signed as a Major League free agent: March 1, 2019 CONTRACT STATUS: Signed through 2019 with a club option for 2020

### **CAREER**

# 2018: Made 47 relief appearances between NYY and SEA, going 3-2 with a 3.14 ERA (18 ER, 51.2 IP) and 52 SO against 20 BB.

- Made his sixth-career Opening Day roster (2013-15, '16-18), his fifth with the Yankees (also made one with the Cubs in 2016).
- Went 0-1 with a 2.70 ERA (9 ER, 30.0 IP) with 37 SO in 24 relief appearances with NYY...opponents batted .228 (26-for-114) with three HR...lefties hit .291 (16-for-55) while righties hit .169 (10-for-59)...retired 16-of-24 (66.7%) of first batters faced.
- Made his season debut in a 3/31 loss at TOR, allowing 1 ER in 0.2 IP (1 BB)...was removed from the game after taking a comebacker to the right ankle (X-rays were negative).
- Tossed 2.2 innings in a 4/20 loss vs. TOR (2 H, 1 ER, 1 BB, 3 SO, 1 HR), his longest appearance since 4/29/17 vs. BAL (also: 2.2IP)...his 46 pitches thrown were his most since 7/9/16 at PIT (64 pitches).
- Placed on the 10-day DL on 4/21 with a right back strain (missed 38 team games)...returned from rehab and reinstated from the 10-day DL prior to Game 2 on 6/4...combined to make two rehab starts with Scranton/Wilkes-Barre (AAA) and Trenton (AA).
- Did not allow a run over his first eight appearances after coming off the DL from 6/4-30 (10.2 IP, 5 H, 5 BB, 11 SO)...had a 13.1-inning scoreless streak from 4/20-6/30.
- Tossed 2.2 scoreless innings in a 6/30 loss vs. BOS, matching his longest appearance of the season (also: 4/20 vs. TOR) and marked his most strikeouts since 4/5/17 at TB (4 SO).
- Allowed 2 ER in 1.1 IP in a 7/3 win vs. ATL...marked his first runs allowed since coming off the DL and snapped his 13.1-inning scoreless streak.
- Made his 24th and final appearance of the season with NYY in Game 1 of the 7/28 doubleheader vs. KC, tossing 2.2 perfect innings.
- Traded to SEA on 7/30 in exchange for international bonus pool money.
- Did not allow a run in 17 of his 23 appearances (all in relief) for SEA, going 3-1 with a 3.74 ERA (9 ER, 21.2 IP).

### 2017: Went 3-2 with one save and a 2.35 ERA (15 ER, 57.1 IP) with 54 SO in 46 relief appearances with NYY.

- Opponents hit .173 (35-for-202) with four HR...lefites hit .208 (16-for-77) with one HR while righties hit .152 (19-for-125) with three HR.
- Retired 36-of-46 first batters he faced in relief (78.3%) and allowed only 5-of-29 inherited runners to score (17.2%).
- Had 16 scoreless relief appearances of at least 1.1 IP, tied for eighth-most in the majors.
- Retired his first 22 batters faced to begin the season...had the streak snapped with a seventh-inning walk to CHW
  Tyler Saladino...allowed his first hit of the season to Melky Cabrera in the same game...became the first pitcher
  in ML history to not allow a baserunner through his first four appearances of a season while tossing at least 6.0
  innings over the stretch.
- From 5/27-10/1, posted a 1.91 ERA (7 ER, 33.0 IP) with 32 SO in 30 relief appearances.
- Held opponents scoreless over a career-best 11 consecutive appearances from 6/3-7/21 (13.0 IP, 6 H, 2 BB, 14 SO).
- Placed on the 10-day DL from 6/16-7/4 with right shoulder inflammation, missing 17 team games.
- Allowed a run in four straight appearances from 8/19-28, the second-longest such streak of his career as a reliever...
   had allowed an earned run in just two of his previous 24 team games (5/27-8/16).
- Placed on the 10-day DL from 9/6 (retro 9/13)-9/29 with lower back spasms, missing 24 team games.
- Made his postseason debut in the ALDS Game 1 loss at CLE...in three postseason relief appearances, posted a 2.08 ERA (1 ER, 4.1 IP).

# 2016: Combined to go 7-4 with a 4.68 ERA (34 ER, 65.1 IP) in 58 games (one start) between CHC and NYY, matching his career high in wins from the season before.

- Was 3-2 with a 5.91 ERA (23 ER, 35.0 IP) in 29 games (one start) over two stints with the Cubs (4/4-6/21 and 7/6-23).
- Made his only start on 7/6 vs. CIN, allowing 1 ER in 5.0 IP...his only run came on a leadoff HR by Zack Cozart.
- Made two starts for Iowa (AAA), posting a 4.15 ERA (4 ER, 8.2 IP) without recording a decision.

### **OUICK HITS**

- Over the first three months of the 2018 season with NYY, his 1.35 ERA was the sixth-lowest among all AL relievers.
- Made 68 scoreless relief appearances of at least 1.1 IP from 2014-18, the third-most such outings in the majors behind only Yusmeiro Petit (80) and Dan Otero (71).
- Had a streak of 101.2 IP and 56 appearances from May 25, 2014 to May 26, 2015 without allowing a stolen base... only two baserunners attempted steals in that span.
- Posted the second-most wins in the University of North Carolina history (32) and helped lead the Tar Heels to the College World Series in three consecutive seasons (2006-08).
- ML Debut: June 29, 2012 vs. CWS
- First ML Win: May 9, 2013 at COL
- First ML Save: May 13, 2013 at CLE

#### 2016 continued...

- Acquired by NYY along with INF Gleyber Torres, OF Billy McKinney and OF Rashad Crawford from CHC in exchange for LHP Aroldis Chapman on 7/25...was added to the active roster on 7/26.
- Went 4-2 with a 3.26 ERA (11 ER, 30.1 IP) in 29 relief appearances after rejoining the Yankees.

# 2015: Went 7-7 with a 3.29 ERA (48 ER, 131.1 IP) in 43 appearances (17 starts with NYY)...set career highs in wins, starts, IP and SO (104)...also recorded a 2.1 WAR (FanGraphs), 3.59 FIP and 3.96 xFIP.

- Was one of just two pitchers in the majors to make at least 15 starts and 25 relief appearances (also: MIN Trevor May, 16 starts and 32 relief outings)...according to *ELIAS*, over the previous 85 seasons, the only other NYY pitchers to do so were Allie Reynolds (1953) and Shane Rawley (1982).
- Began the season in the starting rotation...went 5-5 with a 3.59 ERA (33 ER, 82.2 IP) in 14 starts before moving to
  the bullpen on 6/25 to make room for the return of Iván Nova...made his next 25 appearances out of the bullpen
  (2.51 ERA)...rejoined the rotation on 9/15, taking Nova's spot and going 1-1 with a 4.05 ERA in three September
  starts before returning to the bullpen.
- Took shutouts into the sixth inning four times in April and May and allowed three-runs-or-fewer in each of his final 12 starts (beginning 5/8)...was the AL's longest streak of such starts and tied for the third-longest in the majors (Arrieta-20, Cole-14).
- In 26 relief appearances, went 1-1 with one save, a 2.29 ERA (9 ER, 35.1 IP) and 37 SO...posted a 0.51 HR/9.0
  IP ratio (two HR)...allowed 4-of-17 (23.5%) inherited runners to score...retired 20-of-25 (80%) first batters faced.
- Allowed two-runs-or-fewer in all seven of his starts at Yankee Stadium, which was tied for the second-longest streak
  of such home starts in the AL in 2015, behind only HOU Lance McCullers (nine).
- Tossed 3.0 perfect innings in NYY's 7/28 win at TEX...with Diego Moreno tossing 5.1 hitless innings in the same game, they became the second duo in ML history to each throw at least 3.0 hitless relief innings in a 9.0-inning game, joining Washington-AL's Ewald Pyle (4.0 IP) and Mickey Haefner (3.0 IP) on 7/3/43 at St. Louis-AL.
- Was on the Yankees' AL Wild Card Game roster, but did not pitch in the team's loss vs. HOU.
- Acquired by CHC along with a player to be named later (INF Brendan Ryan) from NYY in exchange for INF Starlin Castro on 12/8.

#### 2014: Went 3-6 with three saves and a 2.97 ERA (26 ER, 78.2 IP) in 69 relief appearances with NYY.

- Of his 26 ER allowed, 18 came in just six appearances...did not allow more than 1 ER in any of his other 63 relief
  appearances in 2014.
- Over his final 15 appearances of the season from 8/19-9/28, went 1-1 with one save and a 1.35 ERA (3 ER, 20.0 IP) while striking out 21 batters.

# 2013: Made his first-career Opening Day roster and combined to go 3-2 with one save and a 3.39 ERA (29 ER, 77.0 IP) in two stints with NYY (4/1-6/14 and 6/18-9/29).

- Made two starts, going 1-0 with a 2.25 ERA (2 ER, 8.0 IP)...in 32 relief appearances, was 2-2 with one save and a 3.52 ERA (27 ER, 69.0 IP).
- Earned his first ML win on 5/9 at COL, tossing 1.2 scoreless innings of relief (two BB).
- Recorded his first ML save in his next outing in Game 2 of a doubleheader on 5/13 at CLE, tossing 4.0 scoreless
  innings in relief of Vidal Nuno, who started and earned the win...the duo became the second pair of NYY pitchers
  to earn their first-career win and first-career save in the same game...according to ELIAS, the only other pitchers to
  do so were Alan Closter (win) and Fritz Peterson (save) on 7/25/71 at MIL (G2).
- Tossed 6.0 scoreless innings out of the bullpen on 6/13 at OAK...was the longest scoreless appearance by a NYY
  reliever since Hector Noesi also threw 6.0 IP on 6/7/11 vs BOS.
- Optioned to Scranton/Wilkes-Barre on 6/14 but did not appear in a game prior to being recalled on 6/18 when Mark Teixeira was placed on the DL.

### 2012: Made just one appearance (6 ER, 2.1 IP) over two stints with NYY (6/28-30 and 9/1-10/3) in his first ML action.

- Signed to a ML contract and selected to the NYY 25-man roster on 6/28...made his ML debut on 6/29 vs. CHW and did not factor into the decision, allowing 6 ER in 2.1 IP...was the shortest outing by a NYY starter in his ML debut since LHP Sean Henn on 5/4/05 at TB (also 2.1 IP).
- Became the first Yankee from the organization's 2009 draft class to appear in the majors...optioned to SWB on 6/30 and was recalled again on 9/1 but did not appear in a game.
- Spent the majority of the season with SWB, going 7-8 with a 3.71 ERA (63 ER, 152.2 IP) in 26 starts...led the team in SO (107) and ranked second in IP and games started.

# 2011: Went 6-8 with a 3.60 ERA (61 ER, 152.1 IP) in 27 starts with Scranton/Wilkes-Barre (AAA)...ranked 10th in the International League in ERA and was named to the IL's Mid-Season All-Star team after going 6-3 with a 3.20 ERA (37 ER, 104.0 IP) in 17 starts prior to the break.

Won five of six decisions from 5/12-6/20, including one complete game...went 5-1 with a 2.50 ERA (15 ER, 54.0 IP) in
eight starts over the stretch....tossed at least 7.0 IP and allowed two earned runs-or-fewer in five of those appearances.

# 2010: Combined to go 11-7 with a 2.59 ERA (39 ER, 135.1 IP) in 25 starts with Tampa (A) and Trenton (AA)... allowed three-runs-or-fewer in 19 of his outings and was the starter in five team shutouts.

 Began the season with TAM, going 7-5 with a 2.22 ERA (20 ER, 81.0 IP) and was named to the FSL Mid-Season All-Star Team.

# **D** PLAYERS

#### 2010 continued...

- Went 4-2 with a 3.15 ERA (19 ER, 54.1 IP) with TRN in 10 games started after being promoted on 7/16...had a franchise-record 15 SO in 7.0 shutout-innings (2 H, 1 BB) on 8/18 vs. Bowie.
- Made two postseason appearances (one start) for the Thunder, going 0-1 with a 3.27 ERA (4 ER, 11.0 IP) and a team-leading 18 SO.

### 2009: Made 12 starts for Staten Island (A) in his first professional season, going 4-2 with a 1.43 ERA (9 ER, 56.2 IP).

- · Allowed one earned run-or-fewer in 10 of his 12 starts and was named to the NYPL Mid-Season All-Star Team.
- Among NYPL pitchers with at least 50.0 IP, his 1.43 ERA ranked third.
- Made two starts in the playoffs for the NYPL Champions, going 1-0 with a 1.69 ERA (2 ER, 10.2 IP)...led all postseason pitchers with 15 SO and tied for the league lead in IP (10.2).

### PERSONAL

Adam Parrish Warren...is married to Kristen and the couple has a son, Kendall James (born November 2016)... graduated from North Carolina with a degree in business administration...went 32-4 with a 3.42 ERA (105 ER, 276.0 IP) with 240 strikeouts in 65 games (49 starts)...left school with the second-most wins by a Tar Heel and tied with Scott Bankhead for the school's highest winning percentage...won his first 19 decisions at UNC, marking the longest UNC winning streak since Bankhead won 20 straight from 1983-84....helped the Tar Heels to the College World Series in three straight years (2006-08), leading them to the championship series in 2006 and '07...graduated fifth in his class from New Bern High School (N.C.), where he earned all-state honors as a junior in 2004 and was selected as the New Bern Sun Journal Baseball Player of the Year...was a member of the ping pong club.

			Al	MAC	WAR	REN	l'S C	ARE	ER PIT	CHIN	G RE	COR	D						
YR	CLUB	W-L	ERA	G	GS	CG	SHO	SV	IP	Н	R	ER	HR	НВ	BB	SO	WP	BK	AVG
2009	Staten Island (A)	4-2	1.43	12	12	0	0	0	56.2	49	12	9	1	0	10	50	3	0	.236
2010	Trenton (AA)	4-2	3.15	10	10	0	0	0	54.1	49	26	19	2	3	16	59	4	0	.232
	Tampa (A)	7-5	2.22	15	15	1	1	0	81.0	72	23	20	2	6	17	67	0	0	.235
2011	Scranton/WB (AAA	A) 6-8	3.60	27	27	1	0	0	152.1	145	68	61	13	8	53	111	4	0	.249
2012	NEW YORK-AL	0-0	23.14	1	1	0	0	0	2.1	8	6	6	2	0	2	1	0	0	.533
	Scranton/WB (AAA	) 7-8	3.71	26	26	2	1	0	152.2	167	64	63	11	4	46	107	9	0	.276
2013	NEW YORK-AL	3-2	3.39	34	2	0	0	1	77.0	80	29	29	10	2	30	64	3	0	.268
2014	NEW YORK-AL	3-6	2.97	69	0	0	0	3	78.2	63	27	26	4	3	24	76	4	0	.219
2015	NEW YORK-AL	7-7	3.29	43	17	0	0	1	131.1	114	51	48	10	7	39	104	7	0	.236
2016	CHICAGO-NL	3-2	5.91	29	1	0	0	0	35.0	31	24	23	7	0	19	27	0	0	.238
	NEW YORK-AL	4-2	3.26	29	0	0	0	0	30.1	28	13	11	4	1	10	25	3	0	.250
	Iowa (AAA)	0-0	4.15	2	2	0	0	0	8.2	6	4	4	1	0	4	6	1	0	.207
2017	NEW YORK-AL	3-2	2.35	46	0	0	0	1	57.1	35	19	15	4	1	15	54	5	0	.173
2018	NEW YORK-AL	0-1	2.70	24	0	0	0	0	30.0	26	9	9	3	1	12	37	1	0	.228
	SEATTLE	3-1	3.74	23	0	0	0	0	21.2	22	9	9	3	1	8	15	2	0	.256
	Scranton/WB (AAA	A) 0-1	54.00	1	1	0	0	0	0.2	1	4	4	0	2	2	1	0	0	.333
	Trenton (AA)	0-0	0.00	1	1	0	0	0	3.0	1	0	0	0	0	0	3	0	0	.100
Major	r League Totals:	26-23	3.42	298	21	0	0	6	463.2	407	187	176	47	16	159	403	25	0	.235
Minor	r League Totals:	28-26	3.18	94	94	4	2	0	509.1	490	201	180	30	23	148	404	21	0	.251

*Led league	+Tied for league lead	@Rehab assignment
-------------	-----------------------	-------------------

			DIVISION SERIES																				
YR																							
2017	NYY vs. CLE	0-0	9.00	1	0	0	0	1.0	2	1	1	0	0	0	1	1	0	.400					
									CHAMPIONSHIP SERIES														
					C	HAMPIC	NSH	IP SE	RIES														
YR	CLUB	W-L	ERA	G	GS	HAMPIC CG SHO		IP SE	RIES H	R	ER	HR	НВ	ВВ	so	WP	BK	AVG					

CAI	-1		ANSA	CTIC	NIC.
LA		RIR	ANSA	1	NS

2008	Drafte	ed by	the	Cle	vela	nd	Indians	in the 36	th rour	nd of	the	Firs	t-Yea	. Pla	ıyer	Draft (did	not	sıgn	).

<sup>2009.......</sup>Signed by the New York Yankees as a fourth-round selection in the First-Year Player Draft, June 25.

<sup>2015......</sup>Acquired by the Chicago Cubs along with a PTBNL (INF Brendan Ryan) from the New York Yankees in exchange for INF Starlin Castro, December 8.

<sup>2016.......</sup>Acquired by the New York Yankees along with OF Rashad Crawford, OF Billy McKinney and INF Gleyber Torres from the Chicago Cubs in exchange for LHP Aroldis Chapman, July 25.

<sup>2018......</sup>Acquired by the Seattle Mariners from the New York Yankees in exchange for international bonus slot money, July 30.

<sup>2019......</sup>Signed by the San Diego Padres as a Major League free agent, March 1.


**OUICK HIT** 

In October, hosted the second-annual "TJ

Weir Baseball Camp," in which he hosts a free baseball camp for kids ages 6-12,

fundraises and donates to the Autism

Resource of Kokomo (IN).



# T.J. WEIR RIGHT-HANDED PITCHER

@tjordanweir

89

BATS/THROWS: R/R HEIGHT/WEIGHT: 6-0/207

OPENING DAY AGE: 27 SERVICE TIME: 0.000

BORN: September 15, 1991 in Kokomo, IN

RESIDENCE: Kokomo, IN

ACQUIRED: Signed as a 17th-round selection in the 2014 First-Year Player Draft

### NON-ROSTER INVITEE

### **CAREER**

2018: Divided the season between San Antonio (AA) and El Paso (AAA), making a combined 44 appearances with a 5-2 record and a 2.89 ERA (23 ER, 71.2).

- His .217 opponent clip split between ELP and SA was his lowest opponent average since his .151 opponent mark he set in his first professional season in 2015 with AZL Padres (R).
- In 17 appearances with SA, went 3-1 with a 1.71 ERA (5 ER, 26.1 IP), a .191 opponent average and a 0.84 WHIP.
- His 10 games finished and 27 appearances ranked fifth on the Chihuahuas.
- In his 17 games with SA, he fanned 27 with 9.2 SO/9 IP and allowed just one HR.
- Made his second-career postseason appearance, pitching in three games for ELP and working 2.2 innings of fivehit, two-run ball...made scoreless appearances on 9/5 and 9/7 against Fresno but allowed two runs and three hits in ELP's 10-1 semi-final loss at Fresno.

# 2017: Split the year between Lake Elsinore (A) and San Antonio (AA), making a career-high 46 appearances and going 6-2 with a 2.09 ERA (18 ER, 77.1 IP)

- Owned a 0.98 WHIP with LE and a 1.09 WHIP with the SA.
- With SA, made his first two career postseason appearances on 9/8 at Midland...tossed 2.2 IP of scoreless ball.
- Following the season, made five relief appearances in the Arizona Fall League for the league champion Peoria Javelinas and owned a 1.59 ERA (1 ER, 5.2 IP).

# 2016: Appeared in 34 games between Lake Elsinore (A) and San Antonio (AA), earning a 6-6 overall record and making a career-high 10 starts.

- Owned a 1.50 ERA (6 ER, 36.0 IP) while with the LE and a 6.02 ERA (33 ER, 49.1 IP) with SA...his 1.50 mark with LE was the lowest ERA among all pitchers on the team who tossed at least 18.0 innings.
- Earned California League Pitcher of the Week honors on 5/29.

2015: Spent the entire season in Fort Wayne (A) and appeared in 37 games (three starts)...owned a 5-4 record, converted two of three save opportunities and fanned 84 batters.

2014: With the AZL Padres (R), appeared in 12 games in his first professional season and had a 0.42 ERA (1 ER, 21.2 IP) with 24 SO to six BB.

### **PERSONAL**

Tyler Jordan Weir...son of Tim and Shelly...has a twin sister, Whitney...started the "TJ Weir Baseball Camp" in which he hosts a free baseball camp for kids ages 6-12, fundraises and donates to the Autism Resource of Kokomo...October marked the second annual camp, hosted at Kokomo Municipal Stadium in Indiana...attended Ball State University (IN)...struck out 245 batters in collegiate career, which tied for the third highest total in Ball State history...his favorite movie is *Remember the Titans* and his favorite TV show is *Friends*...favorite baseball player is Derek Jeter.

				T.J.	WEI	R'S	CAR	EER	PITCHI	NG F	RECO	RD							
YR	CLUB	W-L	ERA	G	GS	CG	SHO	sv	IP	Н	R	ER	HR	НВ	BB	SO	WP	BK	AVG
2014	AZL Padres (R)	2-0	0.42	12	6	0	0	0	21.2	11	2	1	0	0	6	24	1	1	.151
2015	Fort Wayne (A)	5-4	4.15	37	3	0	0	2	73.2	70	41	34	4	2	24	84	4	2	.247
2016	Lake Elsinore (A)	3-2	1.50	18	3	0	0	0	36.0	26	8	6	1	1	10	45	3	0	.205
	San Antonio (A)	3-4	6.02	16	7	0	0	0	49.1	54	35	33	6	2	19	45	5	0	.283
2017	Lake Elsinore (A)	1-0	1.86	10	0	0	0	0	19.1	14	6	4	0	0	5	22	4	0	.200
	San Antonio (AA)	5-2	2.17	36	2	0	0	0	58.0	48	18	14	4	2	15	57	4	0	.219
2018	El Paso (AAA)	2-1	3.57	27	0	0	0	1	45.1	38	20	18	3	0	23	37	3	0	.232
2018	San Antonio (AA)	3-1	1.71	17	1	0	0	0	26.1	18	8	5	1	0	4	27	2	0	.191
Mino	r League Totals	24-14	3.14	173	22	0	0	3	329.2	279	138	115	19	7	106	341	26	3	.229
*Led le	eague +Tied for leagu	e lead @	Rehab	assianmo	ent														

### **CAREER TRANSACTIONS**

2014......Signed by the San Diego Padres as a 17th-round selection in the First-Year Player Draft, June 10.



# **BRAD WIECK**

**LEFT-HANDED PITCHER** 

BATS/THROWS: L/L OPENING DAY AGE: 27

BORN: October 14, 1991 in Amarillo, TX

RESIDENCE: Amarillo, TX

ACQUIRED: From NYM with Cory Mazzoni as a player to be named later in exchange

for Alex Torres, June 13, 2015

### **CAREER**

2018: Split the season between San Antonio (AA) and El Paso (AAA) while making his ML debut with the Padres, recording five appearances out of the SD bullpen.

- Made 44 relief appearances between SA and ELP, pitching to a combined 4-2 record with a 2.53 ERA (13 ER, 46.1 IP) with 70 strikeouts against 17 walks.
- Named a Texas League Mid-Season All-Star for SA after posting a 1.93 ERA (6 ER, 28.0 IP) over 27 games while converting 10 of his 12 save opportunities...earned the save in seven of his nine outings from 5/12-6/5 while with SA.
- Promoted to ELP on 6/24...did not allow a run in his final 10 regular season appearances and 11.1 IP from 7/18-9/3, going 3-0 with 23 SO against four BB and a .105 opponent average.
- Made two postseason relief appearances for ELP, going 1-1 with a 3.00 ERA (1 ER, 3.0 IP) with four SO.
- Earned his first career big league call up on 9/11 and made his ML debut on 9/14 vs. TEX, tossing a perfect eighth...
   allowed just one run over his five appearances and 7.0 IP with SD (1.29 ERA).
- Tossed 2.0 IP on two occasions with the Padres (9/17 vs. SF and 9/22 at LAD)...recorded a career-high four strikeouts on 9/17 vs. SF.
- Limited opponents to a .125 average (3-for-24) on the season...lefties hit .083 (1-for-12) while righties hit .167 (2-for-12).
- · Did not walk a batter while striking out 10 while with SD.
- Relied on three pitches; four-seamer (65.6%), slider (32.3%) and changeup (2.2%).

2017: Appeared in 31 games for San Antonio (AA) and nine games for El Paso (AAA), combining for a 2-1 record and a 4.06 ERA (17 ER, 37.2 IP).

- Converted seven of his eight save opportunities with the Missions and posted a 2.64 ERA (9 ER, 30.2 IP) in his 31
  appearances (all in relief).
- Made his Triple-A debut on 6/27 vs. Sacramento (1.0 IP, 2 H, ER, SO, BB).
- · Worked a total of 7.0 IP for the Chihuahuas and posted a 10.29 ERA with eight SO and 10 BB.
- In the Missions' playoff run, made his first career postseason appearance on 9/7 vs. Midland...worked 1.0 IP without
  allowing a hit...in his second appearance on 9/9 at Midland, tossed 0.1 inning while allowing three runs (all earned)
  and three walks.

2016: Split the season between Lake Elsinore (A) and San Antonio (AA), pitching to a combined 4-1 record in 41 relief appearances, posting a 1.17 ERA (8 ER, 61.1 IP) with 93 SO to 24 BB and a .202 opponents' average.

· Named a California League Mid-Season All-Star for Lake Elsinore

2015: Began the season with Savannah (A) before being traded to SD and splitting the remainder of the season between Fort Wayne (A) and Lake Elsinore (A).

- Pitched to a 7-11 record in 23 combined starts for SAV, FW and LE, posting a 4.09 ERA (56 ER, 123.1 IP) with 139 strikeouts SO against 40 BB.
- Acquired by SD as a PTBNL along with RHP Cory Mazzoni from NYM in exchange for LHP Alex Torres.

2014: Made his professional debut with Brooklyn (A), making 16 relief appearances and posting a 1-1 record with a 1.40 ERA (4 ER, 25.2 IP) and 39 strikeouts against six walks while limiting opponents to a .181 batting average.

### **QUICK HIT**

HEIGHT/WEIGHT: 6-7/257

SERVICE TIME: 0.020

@WieckBrad

- Named a Mid-Season All-Star in the California League in 2016 and in the Texas League in 2018.
- ML Debut: September 14, 2018 vs. TEX

### **PERSONAL**

Bradley Michael Wieck...son of Mike and Letha Wieck...attended Oklahoma City University where he pitched three complete games in 2013...also attended Frank Phillips College (TX) before transferring to Oklahoma City...pitched four complete games with Frank Phillips and made first-team Western Junior College Athletic Conference (2012)... attended Amarillo San Jacinto Christian High School (TX).

	BRAD WIECK'S CAREER PITCHING RECORD																		
YR	CLUB	W-L	ERA	G	GS	CG	SHO	SV	IP	Н	R	ER	HR	НВ	BB	SO	WP	BK	AVG
2014	Brooklyn (A)	1-1	1.40	16	0	0	0	0	25.2	17	6	4	1	1	6	39	3	0	.181
2015	Lake Elsinore (A)	2-6	5.21	11	11	0	0	0	57.0	61	37	33	6	1	26	53	5	0	.279
	Savannah (A)	3-5	3.21	10	10	0	0	0	56.0	54	23	20	2	4	21	74	6	0	.256
	Fort Wayne (A)	2-0	2.61	2	2	0	0	0	10.1	8	3	3	0	2	3	12	1	0	.205
2016	San Antonio (AA)	1-0	0.44	15	0	0	0	0	20.1	10	1	1	0	2	8	31	2	0	.152
	Lake Elsinore (A)	3-1	1.54	26	0	0	0	1	41.0	34	9	7	0	3	16	62	4	0	.224
2017	El Paso (AAA)	0-0	10.29	9	0	0	0	0	7.0	11	9	8	1	2	10	8	3	0	.344
	San Antonio (AA)	2-1	2.64	31	0	0	0	7	30.2	21	12	9	1	2	13	51	0	0	.191
	AZL Padres 2 (R)	0-0	0	1	0	0	0	0	1.0	0	0	0	0	0	0	2	0	0	.000
2018	SAN DIEGO	0-0	1.29	5	0	0	0	0	7.0	3	1	1	1	0	0	10	0	0	.125
	El Paso (AAA)	3-0	3.44	17	0	0	0	2	18.1	16	8	7	2	0	9	34	0	0	.229
	San Antonio (AA)	1-2	1.93	27	0	0	0	10	28.0	20	10	6	1_	0	8	36	3	0	.190
Minor	r League Totals	18-16	2.99	165	23	0	0	20	295.1	252	118	98	14	17	120	402	27	0	.229
Major League Totals		0-0	1.29	5	0	0	0	0	7.0	3	1	1	1	0	0	10	0	0	.125

### CAREER TRANSACTIONS

- 2012......Selected by the Philadelphia Phillies as a 29th-round selection in the First-Year Player Draft (did not sign).
- 2014...... Signed by the New York as a seventh-round selection in the First-Year Player Draft, June 12.

\*Led league +Tied for league lead @Rehab assignment

2015......Acquired from the New York Mets (June 13, 2015) along with Cory Mazzoni as a player to be named later in exchange for LHP Alex Torres, March 30.



### TREY WINGENTER

RIGHT-HANDED PITCHER

BATS/THROWS: R/R HEIGHT/WEIGHT: 6-7/233

OPENING DAY AGE: 24 SERVICE TIME: 0.057

BORN: April 15, 1994 in Huntsville, AL

RESIDENCE: Madison, AL

ACQUIRED: Signed as a 17th-round selection in the 2015 First-Year Player Draft

@treywing16

**OUICK HITS** 

· Named a Texas League Mid-Season and

. ML Debut: August 7, 2018 at MIL

Post-Season All-Star for San Antonio

Diego by MiLB (2017).

(2017).

Named an Organizational All-Star for San

### CAREER

2018: Wingenter (pronounced WING-enter) spent the majority of the season with El Paso (AAA) before making his ML debut with SD on 8/7...made 22 appearances out of the Padres bullpen.

- Posted a 3.45 ERA (17 ER, 44.1 IP) and ranked second among ELP relievers in appearances (40) and SO (53), third in saves (four) and fourth in IP (44.1).
- Was scoreless in 15 of his final 16 outings with ELP, converting all six of his save opportunities while posting a 1.06 ERA (2 ER, 17.0 IP) with a .155 opponent average before earning his first big league call up on 8/5.
- Made his ML debut on 8/7 at MIL, recording the final three outs of SD's 11-5 win and retiring each of the three batters he faced.
- Struck out each of the three batters he faced on 9/12 at SEA...his three strikeouts were part of a franchise-best nine
  consecutive strikeouts among relievers, along with Jose Castillo, Robert Stock and Craig Stammen.
- Allowed two runs on just one occasion, one run six times and no runs 15 times.
- Limited lefties to a .152 average (5-for-33) and righties to a .229 clip (8-for-35).
- Posted a 2.79 ERA (3 ER, 9.2 IP) on the road compared to a 4.82 ERA (5 ER, 9.1 IP) at home.
- Relied on four pitches: four-seamer (67.4%), slider (31.1%), sinker (1.2%) and changeup (0.3%).

### 2017: Spent the entire regular season with San Antonio (AA), earning several league honors throughout the year.

- · Led the Texas League in saves after converting 20 of his 26 opportunities and ranked second in games finished (37).
- Named an MiLB.com Organizational All-Star for San Diego as well as a TL Mid-Season and Post-Season All-Star.
- Limited right-handed hitters to a .194 batting average while lefties hit just .192 against him.
- Received the first postseason action of his career, tossing a scoreless ninth inning to earn the save in the Missions'
   4-3 Game 2 victory to even the series against three-time defending champion Midland...blew the save in the club's
   6-3 Game 4 loss, allowing two earned runs without recording an out.
- Promoted to El Paso (AAA) for their postseason run, tossing 3.0 scoreless IP over three appearances.

2016: Split the season between Fort Wayne (A), Lake Elsinore (A) and San Antonio (AA), pitching to a combined 3-1 record and a 1.70 ERA (11 ER, 58.1 IP) with 65 SO against 20 BB over 39 relief appearances

2015: Split his first professional season between the AZL Padres (R) and Tri-City (A), posting a combined 1-2 record with a 7.23 ERA (15 ER, 18.2 IP) over 12 relief appearances.

### PERSONAL

Anthony (Trey) James Wingenter...son of Tony and Rhonda...has one sister, Kathryn...one of his grandfathers served in the US Army...attended Auburn University (AL) where he struck out 22 batters in 24.1 IP during his sophomore year (2014)...graduated from Bob Jones High School (AL) where he threw five shutouts and three no-hitters...named 2012 Huntsville Pitcher of the Year and 2012 ASWA All-State 6A First Team Pitcher...has a dog named Lucy...enjoys listening to Pearl Jam...his favorite TV show is *Westworld* and his favorite movie is *Pulp Fiction*...is a fan of Samuel L. Jackson movies...roots for the Carolina Panthers.

	TREY WINGENTER'S CAREER PITCHING RECORD																		
YR	CLUB	W-L	ERA	G	GS	CG	SHO	SV	IP	Н	R	ER	HR	НВ	BB	SO	WP	BK	AVG
2015	AZL Padres	1-1	2.79	6	0	0	0	0	9.2	10	7	3	0	1	3	5	4	0	.250
	Tri-City (A)	0-1	12.00	6	0	0	0	0	9.0	14	12	12	0	0	4	11	0	0	.350
2016	Fort Wayne (A)	1-0	0.82	8	0	0	0	4	11.0	6	3	1	0	1	2	14	1	1	.162
	San Antonio (AA)	0-0	0.00	1	0	0	0	1	3.0	0	0	0	0	0	1	5	1	0	.000
	Lake Elsinore (A)	2-1	2.03	30	0	0	0	4	44.1	36	10	10	0	3	17	46	2	0	.229
2017	San Antonio (AA)	2-1	2.45	49	0	0	0	20	47.2	33	16	13	6	2	19	64	6	0	.193
2018	SAN DIEGO	0-0	3.79	22	0	0	0	0	19.0	13	8	8	3	1	11	27	1	0	.191
	El Paso (AAA)	3-3	3.45	40	0	0	0	4	44.1	29	19	17	4	6	24	53	4	0	.186
Minor League Totals 9-7 2.98 140				0	0	0	33	169.0	128	67	56	10	13	70	198	18	1	.210	
Major League Totals 0-0 3.79 22					0	0	0	0	19.0	13	8	8	3	1	11	27	1	0	.191
*Led le	ague +Tied for league	e lead	@Rehab	assignme	ent														

### CAREER TRANSACTIONS

2012......Selected by Seattle Mariners in the 36th round of the First-Year Player Draft (did not sign).

2015......Signed by the San Diego Padres as a 17th-round selection in the First-Year Player Draft, June 13.

@eyards29



# **ERIC YARDLEY**

**RIGHT-HANDED PITCHER** 

BATS/THROWS: R/R HEIGHT/WEIGHT: 6-2/168

OPENING DAY AGE: 28 SERVICE TIME: 0.000

BORN: August 18, 1990 in Richland, WA

**RESIDENCE: Seattle, WA** 

**ACQUIRED:** Signed as a non-drafted free agent: July 21, 2013

### **NON-ROSTER INVITEE**

### **CAREER**

### 2018: Split the season between El Paso (AAA) and San Antonio (AA), making 48 appearances with a 5-4 record and a 4.13 ERA.

- Went 10 straight appearances (all with SA) without giving up a single run (4/25-5/18).
- Among all SA pitchers who also did not start a game, his 39.1 IP ranked second behind Jason Jester's 60.1 IP.
- On the road with ELP, owned a perfect 0.00 ERA in seven appearances and 10.1 IP and a .147 opponent clip...at home with ELP, had a 10.32 ERA (13 ER, 11.1 IP) with a .385 opponent AVG.
- On the road with SA, he owned a 5.30 ERA (11 ER, 18.2 IP) with a .333 opponent clip...at home with SA, had a 1.74 ERA (5 ER, 20.2 IP) and a .214 opponent average.
- 20.2 IP) and a .214 opponent average.
   Made 14 relief appearances for the Gigantes in the Dominican Winter League, posting a 3.38 ERA with seven SO.

### **OUICK HITS**

- Inducted into Seattle University's Hall of Fame in March 2019.
- Texas League Mid-Season All-Star (2017)
- California League Mid-Season All-Star (2015)

2017: Split the season between El Paso (AAA) and San Antonio (AA), owning a 2.05 ERA (16 ER, 70.1 IP).

- Converted six of 10 save opportunities between the two clubs, appearing in 49 games (all in relief).
- Fanned a career-high 60 batters (52 with SA and eight with ELP).
- Named a TL Mid-Season All-Star...prior to the All-Star game, owned a 3-0 record and a 2.21 ERA in 25 appearances.
- Following the season, made 18 relief appearances for Gigantes del Cibao of the Dominican Winter League, posting a 2-1 record with a 0.48 ERA (1 ER, 18.2 IP).

2016: Appeared in 12 games with San Antonio (AA) and 37 for El Paso (AAA), posting a combined 2.93 ERA.

- Tossed career highs in IP (5.0) and SO (five) on 7/24 at Sacramento...allowed just two hits and no earned runs.
- His 2.85 ERA in 37 games with ELP was the lowest mark on the staff (10+ appearances).

2015: Owned a 2.97 ERA (22 ER, 66.2 IP) between Lake Elsinore (A) and San Antonio (AA) in 52 total appearances.

- Named a California League Mid-Season All-Star...had a 3.94 ERA (13 ER, 29.2 IP) with 25 strikeouts across 26 games.
- His 16 saves (all with LE) set a career high in a season.
- · Named to the Arizona Fall League's Rising Stars game after the season.

2014: Appeared in 42 games with Fort Wayne (A) and four with San Antonio (AA), posting a 2.95 ERA.

2013: Spent his first professional season with AZL Padres (R), compiling a 1.89 ERA in 12 appearances.

#### **PERSONAL**

Eric Christian Yardley...son of Chris and Michelle Yardley...has one brother, Brian, who played collegiate baseball at Gonzaga University...was a three-year varsity letter winner for the Richland (VA) High School Bombers...played four years and majored in education at Seattle University, where he was inducted into their Hall of Fame in March 2019... after going undrafted in 2013, was going to pursue a Master's degree...drove 20 hours to New Mexico to play in the Independent Pecos League...played for the Taos Blizzard and Trinidad Triggers...roots for the Seattle Seahawks... originally signed by Padres scout Justin Baughman.

ERIC YARDLEY'S CAREER PITCHING RECORD																			
YR	CLUB	W-L	ERA	G	GS	CG	SHO	sv	IP	Н	R	ER	HR	HB	BB	SO	WP	BK	AVG
2013	AZL Padres (R)	2-0	1.89	12	0	0	0	2	19.0	15	5	4	0	1	2	18	1	0	.205
2014	San Antonio (AA)	0-0	3.00	4	0	0	0	0	6.0	3	2	2	0	1	4	7	0	0	.150
	Fort Wayne (A)	2-4	2.95	42	0	0	0	3	58.0	48	24	19	1	4	10	52	1	0	.218
2015	Lake Elsinore (A)	2-4	2.72	47	0	0	0	16	59.2	66	20	18	2	4	14	49	2	0	.284
	San Antonio (AA)	0-1	5.14	5	0	0	0	0	7.0	10	4	4	2	0	2	1	0	0	.385
2016	El Paso (AAA)	3-0	2.85	37	2	0	0	3	53.2	58	19	17	5	1	13	37	0	0	.286
	San Antonio (AA)	0-2	3.18	12	0	0	0	1	17.0	17	7	6	0	2	3	10	0	0	.274
2017	El Paso (AAA)	0-1	2.00	5	0	0	0	0	9.0	7	2	2	2	1	1	8	0	0	.226
	San Antonio (AA)	3-1	2.05	44	0	0	0	6	61.1	52	18	14	2	3	12	52	0	0	.227
2018	El Paso (AAA)	3-0	5.40	14	0	0	0	1	21.2	25	13	13	2	1	7	10	0	0	.291
	San Antonio (AA)	2-4	3.43	34	0	0	0	0	39.1	40	19	15	2	1	12	27	1	0	.276
Minor League Totals 17-17 2.92 256 2 0 0 32 351.2 341 133 114 18 19 80 271 5 0 .25													.257						
*Led I	eague +Tied for le	eague l	ead @	Rehab	assig	nmer	nt												

**CAREER TRANSACTIONS** 



### **KIRBY YATES**

**RIGHT-HANDED PITCHER** 

BATS/THROWS: L/R
OPENING DAY AGE: 32

BORN: March 25, 1987 in Lihue, HI

RESIDENCE: Koloa, HI

ACQUIRED: Claimed off waivers from LAA: April 26, 2017

@KauaiKirby39

39

### CAREER

2018: Set career highs in many categories, including appearances (65), wins (five), saves (12), IP (63.0), SO (90), ERA (2.14), WHIP (0.92) and opponent BA (.181).

- Among all qualifying relievers, his .181 opponent average ranked second in the SD bullpen and eighth in the NL.
- His 1.50 home ERA (5 ER, 30.0 IP) ranked ninth in the ML and sixth in the NL among relievers who made at least 30 appearances in their own park.
- Did not allow a run in all of June, posting a team-high 14.0-scoreless IP streak across 12 outings from 6/3-30, allowing just six hits (one double) over the stretch.

### QUICK HITS

HEIGHT/WEIGHT: 5-10/203

SERVICE TIME: 4.021

- Selected to the MLB roster for the 2018 Japan All-Star Series
- ML Debut: June 7, 2014 vs. SEA
- · First ML Win: September 20, 2015 vs. BAL
- First ML Save: July 20, 2014 at MIN
- Had his scoreless-IP streak snapped on 7/7 at ARI, allowing a season-high three runs...his 0.79 ERA (3 ER, 34.0 IP) prior to the outing was the lowest among all ML relievers.
- Held opponents scoreless in 34 of his 39 first half appearances...his 1.43 ERA (6 ER, 37.2 IP) ranked seventh in the majors and his .167 opponents average ranked ninth.
- Went 2-3, converted 10 of his 11 save opportunities and posted a 3.20 ERA (9 ER, 25.1 IP) with 42 SO against six BB in the second half.
- Recorded saves in three consecutive outings twice (9/9-12 and 9/21-26)...his nine saves between August and September were fourth-most in the ML.
- Missed 10 games from 4/8-19 on the 10-day DL with right ankle tendonitis and missed three games on the paternity leave list from 7/3-5 due to the birth of his son. Kove Kali.
- Missed three games from 8/31-9/2 while on the bereavement list.
- Posted a 1.55 ERA (7 ER, 40.2 IP) in night games and a 3.22 ERA (8 ER, 22.1 IP) in day games.
- Had a 1.78 ERA (6 ER, 30.1 IP) and a .178 opponent average in one-run games.
- Limited righties to a .137 clip (17-for-124) while lefties hit .235 (24-for-102).
- Limited the opposition to a .122 clip (11-for-90) with runners on base, .114 (5-for-44) with RISP, .077 (2-for-26) with RISP/2 out and .000 (0-for-4) with the bases loaded.
- Allowed just two hits to the 30 batters he faced in full 3-2 counts...his .083 opponent average in those scenarios
  was the 11th lowest among all NL arms (min. 30 batters faced).
- Relied on three pitches: four-seamer (58.4%), split finger (36.3%) and slider (5.4%).
- Following the season, was selected to the MLB roster for the 2018 Japan All-Star Series.

### 2017: Split the season between Salt Lake (AAA), LAA and SD, setting career bests in a multitude of categories.

- Began the season with SL and made six relief appearances, posting a 2.57 ERA with 14 SO against three BB.
- Selected to LAA on 4/22 and made his Angels debut that same day vs. TOR, allowing two earned runs.
- Designated for assignment by LAA the following day on 4/23 and claimed off waivers by SD on 4/26.
- Went on to set career bests with the Padres in ERA (3.72), WHIP (1.10), strikeouts (87) appearances (61) and IP (55.2).
- His 20 holds led the SD bullpen...also inherited 16 runners this season and allowed only one of them to score, posting a 6.3 inherited runners scoring percentage...also had 14.07 SO/9.0 IP ratio, the most of any Padres reliver.
- His 3.72 ERA (23 ER, 55.2 IP) was the third-best ERA among qualifying Padres relievers.
- Allowed two-or-more earned runs in just five of his 61 appearances.
- His 15.6 pitches-per-game this season were the second-fewest on the team, behind only Brandon Maurer's 14.5.
- In his first 36 games with SD from 4/27-7/26, he owned a 1.89 ERA (7 ER, 33.1 IP), the lowest ERA of Padres
  relievers in that time...in those 36 games, he allowed one of his 11 inherited runners to score for a team-best .091
  inherited runners scoring percentage (min. three appearances).
- Overall on the season, opponents hit .211 (44-for-209) against him and just .158 while pitching at home.
- Owned a 1.67 ERA at home (6 ER, 32.1 IP) and a 7.03 ERA on the road (19 ER, 24.1 IP).

# 2016: Acquired by NYY from CLE for cash considerations in the offseason and split the season between Scranton/Wilkes-Barre (AAA) and NYY, making 41 appearances with NYY and 14 with SWB.

- Made the Yankees Opening Day roster and retired 28 of the first 41 batters he faced (68.3%).
- His two wins came in back-to-back outings on 5/6 vs. BOS and 5/9 vs. KC.

### **PLAYERS**

#### 2016 continued...

- Worked 10.0-scoreless innings over a span of 10 outings from 4/24-5/17, allowing six hits while striking out 12 batters and posting a 2-0 record.
- Held opponents scoreless in 25 of his 41 outings.
- In 14 games for SWB, pitched to a 1.62 ERA (3 ER, 16.2 IP) with four saves.

### 2015: Made his first career Opening Day roster with TB and made 20 relief appearances while making a combined 25 relief outings between Durham (AAA) and Charlotte (A).

- · Allowed one-or-fewer earned runs in 15 of his 20 big league appearances.
- Earned his first career ML win on 9/20 vs. BAL, pitching 0.2 hitless innings in relief.
- · Recorded a career-high-tying four strikeouts on 9/1 at BAL

### 2014: Split the season between TB and Durham (AAA), making his ML debut on 6/7 vs. SEA and making a total of 37 ML relief appearances.

- Began the season with DUR and allowed just one earned run over 21 games, posting a 1-0 record with a careerbest 0.36 ERA (min. 25.0 IP).
- Converted all 16 save opportunities for DUR with 35 SO to nine BB...limited opponents to a .118 batting average, the lowest mark of his professional career.
- Recalled by TB on 6/7 and made his ML debut on 6/7 vs. SEA, tossing 1.1 IP of scoreless ball.
- Earned his first career ML save on 7/20 at MIN after working a scoreless 0.2 IP.
- Pitched to a 2.16 ERA (6 ER, 25.0 IP) over his first 24 career ML appearances with TB with 29 SO against seven BB.
- · Was scoreless in 27 of his 37 outings...his 37 appearances ranked tied for ninth among AL rookie pitchers.
- His 10.50 SO/9 IP ranked tied for second among AL rookies and tied for fifth among all ML rookies (min. 25 games).
- Posted a 2.81 ERA (5 ER, 16.0 IP) in 16 games on the road with 19 SO against six BB.
- · Held opponents to a .179 clip (7-for-39) with RISP and a .182 mark (4-for-22) with RISP and two outs.
- Tossed a career-high 2.2 IP on 7/3 at DET, allowing just one hit while striking out two.

#### 2013: Named an MiLB.com Organization All-Star for Tampa Bay and an International League Mid-Season All-Star for Triple-A Durham.

- Spent the entire season with DUR, converting a career-high 20 of his 23 save opportunities.
- · His 51 games pitched and 20 saves finished the season tied for third among International League pitchers.
- Converted seven of his eight save opportunities from 6/7-29 and recorded a save in six consecutive appearances from 7/12-8/1.
- · Limited opponents to a .175 batting average overall on the season.
- Allowed one-or-fewer runs in 47 of his 51 games, while he did not allow a run in 41 of those outings.
- · On two occasions, recorded five strikeouts in 2.0 IP.
- · Contributed to DUR's postseason run, pitching 4.0 scoreless innings across four outings with eight strikeouts.

### 2012: Spent the entire season with the Montgomery (AA), earning Southern League Pitcher of the Week for the week ending on 8/12, pitching 6.0 total scoreless innings across four outings in that time.

- His 39 games finished ranked tied for second in the Southern League while his 50 appearances and 16 saves ranked tied for sixth.
- Posted a 94-to-39 (2.41) SO to BB ratio and 12.44 SO/9 IP.
- Went 2-2 in 24 games at home, pitching to a 2.21 ERA (9 ER, 36.2 IP) with 50 SO, while he went 2-0 in 26 games on the road with a 3.16 ERA (11 ER, 31.1 IP) with 44 SO.
- Limited opponents to a .141 batting average with RISP.
- · Contributed to MON's postseason run, earning the win after pitching 2.0 scoreless innings in his lone appearance.

### 2011: Split the season between Charlotte (A) and the GCL Rays (R), combining to pitch to a 2-1 record with a 1.80 ERA (8 ER, 40.0 IP) with 48 SO and a .148 opponent's batting average.

- Held opponent's scoreless in 13 of his 16 relief appearances for Charlotte.
- Tossed 3.0 scoreless innings on four occasions, allowing two-or-fewer hits and walks in each of those outings.
- In four rehab starts and appearances for the GCL Rays, he posted a 0-1 record with a 2.70 ERA (2 ER, 6.2 IP).

### 2010: Spent the majority of the season with Bowling Green (A), setting minor league career highs in multiple categories.

- Between BG and Charlotte (A), recorded a career-high 95.1 IP and 100 SO.
- Made his first professional start on 5/22 at Daytona, earning the win after pitching 5.0 IP of one-run ball on four hits.
- Over 12 starts for BG, posted a 3-4 record with a 3.86 ERA (27 ER, 63.0 IP) and 55 SO against 28 BB.

2009: Made his professional debut with Princeton (R), posting a 2.39 ERA (7 ER, 26.1 IP) over 14 games with 49 SO against eight BB.



#### **PERSONAL**

Kirby Kali Yates...he and his wife, Ashlee, have a daughter, Oaklee Malia, and a son, Kove Kali...the family has a bulldog named Chubbs...his older brother, Tyler, pitched parts of five Major League seasons with the New York Mets (2004), Atlanta Braves (2006-07) and Pittsburgh Pirates (2008-09)...played in the Arizona Fall League in 2011 and 2012...graduated from Yavapai College (Prescott, AZ)...underwent Tommy John surgery during his freshman season at Yavapai and missed the 2007 season...attended Kauai High School (Lihue, HI)...originally signed by Rays scout Jayson Durocher.

				KIRB'	Y YA	TES	′ CAF	REEF	RPITCH	HING	REC	ORD							
YR	CLUB	W-L	ERA	G	GS	CG	SHO	SV	IP	Н	R	ER	HR	НВ	BB	SO	WP	BK	AVG
2009	Princeton (R)	0-1	2.39	14	0	0	0	4	26.1	22	7	7	0	5	8	49	4	0	.227
2010	Charlotte (A)	0-0	5.06	1	1	0	0	0	5.1	7	3	3	0	0	2	3	0	0	.368
	Bowling Green (A	A) 3-6	3.30	27	12	0	0	5	90.0	73	41	33	9	5	41	97	5	1	.225
2011	Charlotte (A)	2-0	1.62	16	0	0	0	2	33.1	14	6	6	0	5	22	45	1	2	.128
	GCL Rays (R)@	0-1	2.70	4	4	0	0	0	6.2	6	3	2	0	1	2	3	0	0	.231
2012	Montgomery (AA)	) 4-2	2.65	50	0	0	0	16	68.0	48	21	20	4	1	39	94	8	0	.200
2013	Durham (AAA)	3-2	1.90	51	0	0	0	20	61.2	38	14	13	2	5	23	93	6	0	.175_
2014	TAMPA BAY	0-2	3.75	37	0	0	0	1	36.0	33	16	15	4	3	15	42	2	0	.241
	Durham (AAA)	1-0	0.36	21	0	0	0	16	25.0	10	1	1	0	1	9	35	0	1	.118
2015	TAMPA BAY	1-0	7.97	20	0	0	0	0	20.1	23	18	18	10	1	7	21	0	0	.274
	Durham (AAA)	1-2	5.33	23	0	0	0	6	25.1	27	16	15	5	2	12	34	3	0	.265
	Charlotte (A)@	0-0	9.00	2	1	0	0	0	2.0	2	3	2	0	0	1	2	0	0	.250
2016	NEW YORK (AL)	2-1	5.23	41	0	0	0	0	41.1	41	24	24	5	4	19	50	1	0	.258
	Scranton/Wilkes-Barre (AAA	A) 0-1	1.62	14	0	0	0	4	16.2	12	3	3	0	1	6	19	2	1	.197
2017	SAN DIEGO	4-5	3.72	61	0	0	0	1	55.2	42	26	23	10	2	19	87	0	1	.206
	LOS ANGELES (A	AL)0-0	18.00	1	0	0	0	0	1.0	2	2	2	2	0	0	1	0	0	.400
	Salt Lake (AAA)	0-0	2.57	6	0	0	0	1	7.0	8	2	2	0	1	3	14	0	0	.276
2018	SAN DIEGO	5-3	2.14	65	0	0	0	12	63.0	41	15	15	6	4	17	90	2	0	.181
Mino	r League Totals	14-15	2.62	229	18	0	0	74	367.1	267	120	107	20	27	168	488	29	5	.203
Major	r League Totals	12-11	4.02	225	0	0	0	14	217.1	182	101	97	37	14	77	291	5	1	.223

\*Led league +Tied for league lead @Rehab assignment

#### **CAREER TRANSACTIONS**

2005Selected by the Boston Red Sox in the 26th round of the First-Year Player Draft (did not sign).
2009Signed by the Tampa Bay Rays as a non-drafted free agent, June 19.
2015Acquired by the Cleveland Indians for cash considerations, November 25.
2016Acquired by the New York Yankees in exchange for cash considerations, January 8.

2017.......Claimed off waivers by the San Diego Padres from the Los Angeles Angels, April 26.

## **40-MAN ROSTER**

#### **Executive Vice President/GM**

A.J. Preller

**Head Athletic Trainer** Mark Rogow

#### **Assistant Trainers**

Kevin Pillifant Michael Salazar

**Head Strength & Conditioning Coach** John Philbin

**Assistant Strength & Conditioning Coach** 

Scott Cline

Massage Therapist

Atsushi Nakasone



#### Director of Player & Staff Services T.J. Lasita

Manager, Equipment & Clubhouse Spencer Dallin

**Major League Phyiscal Therapist** Scott Hacker

**Team Physicians** 

UC San Diego Health

Major League Development Coordinator

82-Keith Werman

**Bullpen Catchers** 

81-Griffin Benedict 86-Joe McAlpin 83-Peter Summerville

Manager Andy Green (14)

Coaches

Bench Coach: Rod Barajas (20), Hitting Coach: Johnny Washington (28), Pitching Coach: Darren Balsley (36), Third Base Coach: Glenn Hoffman (26), First-Base Coach: Skip Schumaker (56), Bullpen Coach: Doug Bochtler (45) Assistant Hitting/Infield Coach: Damion Easley (15)

		r to o to to to trick in 19			<b>_</b>	
NO.	PITCHERS (21)	B/T	HT.	WT.	BORN	BIRTHPLACE
68 47 41 70 60 46 38 37 88 22 63 59 61 72 34 66 55 17 57	Avila, Pedro Diaz, Miguel Erlin, Robbie Espinoza, Anderson Kennedy, Brett Lauer, Eric Loup, Aaron Lucchesi, Joey Maton, Phil Mitchell, Bryan Nix, Jacob Paddack, Chris Perdomo, Luis Reyes, Gerardo Stammen, Craig Stock, Robert Strahm, Matt Warren, Adam Wieck, Brad Wingenter, Trey	R/R R/R R/R R/L L L R/R R/R R/R R/R R/L R/L	5-11 6-0 5-11 6-0 6-1 6-3 6-2 6-3 6-1 5-10 6-3 6-7 6-7	210 224 199 205 219 228 233 206 215 238 215 205 196 232 230 200 225 257 233	01-14-97 11-28-94 10-08-94 03-09-98 08-04-94 06-03-95 12-19-87 06-06-93 03-25-93 04-19-91 01-09-96 01-08-96 05-09-93 05-13-93 03-09-84 11-21-89 11-12-91 08-25-87 10-14-91	Santo Domingo, DR San Cristobal, DR Oakland, CA Caracas, Venezuela Pomona, NJ Elyria, OH Raceland, LA Newark, CA Paducah, KY Reidsville, NC Fullerton, CA Austin, TX Santo Domingo, DR Victoria, Mexico North Star, OH Bellevue, WA West Fargo, ND Birmingham, AL Amarillo, TX Huntsville, AL
39 <b>NO</b> .	Yates, Kirby  CATCHERS (4)	L/R <b>B/T</b>	5-10 <b>HT</b> .	203 <b>WT.</b>	03-25-87 BORN	Lihue, HI BIRTHPLACE
62 18 27 21	Allen, Austin Hedges, Austin Mejía, Francisco Torrens, Luis	L/R R/R S/R R/R	6-2 6-0 5-8 5-11	219 219 190 198	01-16-94 08-18-92 10-27-95 05-02-96	St. Louis, MO San Juan Capistrano Bani, DR Valencia, Venezuela
NO.	INFIELDERS (7)	B/T	HT.	WT.	BORN	BIRTHPLACE
67 5 8 30 3 13	France, Ty Garcia, Greg Guerra, Javy Hosmer, Eric Kinsler, Ian Machado, Manny Urías, Luis	R/R L/R L/R L/L R/R R/R R/R	5-11 5-11 6-0 6-4 6-0 6-3 5-9	215 198 184 232 202 215 186	07-13-94 08-08-89 09-25-95 10-24-89 06-22-82 07-06-92 06-03-97	Downey, CA El Cajon, CA David, Panama South Miami, FL Tucson, AZ Miami, FL Magdalena de Kino, Mexico
NO.	OUTFIELDERS (8	B) B/T	HT.	WT.	BORN	BIRTHPLACE
33 16 7 4 71 2 10 32	Cordero, Franchy Jankowski, Travis Margot, Manuel Myers, Wil Olivares, Edward Pirela, Jose Renfroe, Hunter Reyes, Franmil	L/R L/R R/R R/R R/R R/R R/R	6-3 6-2 5-10 6-3 6-2 6-0 6-2 6-5	231 190 209 212 180 217 225 282	09-02-94 06-15-91 09-28-94 12-10-90 03-06-96 11-21-89 01-28-92 07-07-95	Azua, DR Lancaster, PA San Cristobal, DR Thomasville, NC Caracas, Venezuela Valera, Venezuela Crystal Springs, MS Palenque, DR
	-l- 40 0040					

As of March 10, 2019

# **BUILDING THE 40-MAN ROSTER**

FIRST-	YEAR PLAY	ER DRAFT (11)
Player	Draft Year	Round
Austin Allen Ty France Austin Hedges Travis Jankowski Brett Kennedy Eric Lauer Joey Lucchesi	2015 2015 2011 2012 2011 2016 2016	Fourth 34th Second Comp. A (44th overall) 11th First (25th overall) Fourth
Phil Maton Jacob Nix Hunter Renfroe Trey Wingenter	2015 2015 2013 2015	20th Third First (13th overall) 17th

	NON-DRAFTED FREE AGENTS (0)
Player	Signing Date
NI/A	

RULE 5 DRAFT	SELECTIONS (2)
Player	Rule 5 Draft
Miguel Diaz	2016 - From MIN
Luis Torrens	2016 - From CIN

MAJOR LEAGU	E FREE AGENT (7)
Player	Date
Eric Hosmer Ian Kinsler Aaron Loup Manny Machado Garrett Richards Craig Stammen	02-19-18 12-20-18 02-17-19 02-22-19 12-07-18 01-06-18
Adam Warren	03-01-19

MINOR LEAGUE	FREE AGENT (5)	
Player	Date	
Franchy Cordero	11-01-11	
Dinelson Lamet	06-10-14	
Franmil Reyes	11-01-11	
Robert Stock	11-27-17	
Luis Urías	12-27-13	

WAIVE	R CLAIMS (2)
Player	Date
Greg Garcia	11-01-18 - From STL
Kirby Yates	04-26-17 - From LAA

	ACQUIRED VIA TRADE (16)												
Player Acquired	From	Date	Players involved										
Pedro Avila	Washington	12-02-16	In exchange for C Derek Norris										
Anderson Espinoza	Boston	07-14-16	In exchange for LHP Drew Pomeranz										
Jose Castillo	Tampa Bay	12-19-14	With Wil Myers, Gerardo Reyes and Ryan Hanigan as part of a three- team trade, sending Jake Bauers, Rene Rivera and Burch Smith to Tampa Bay and Joe Ross an PTBNL (Trea Turner) to Washington										
Robbie Erlin	Texas	07-31-11	With Joe Wieland in exchange for Mike Adams										
Javier Guerra	Boston	11-13-15	With INF Carlos Asuaje, OF Manuel Margot and LHP Logan Allen in exchange for RHP Craig Kimbrel										
Manuel Margot	Boston	11-13-15	With INF Javier Guerra, INF Carlos Asuaje and LHP Logan Allen in exchange for RHP Craig Kimbrel										
Francisco Mejía	Cleveland	07-19-18	In exchange for LHP Brad Hand and RHP Adam Cimber										
Bryan Mitchell	New York (AL)	12-12-17	With INF Chase Headley and cash considerations in exchange for OF Jabari Blash										
Wil Myers	Tampa Bay	12-19-14	With Jose Castillo, Gerardo Reyes and Ryan Hanigan as part of a three-team trade, sending Jake Bauers, Rene Rivera and Burch Smith to Tampa Bay and Joe Ross an PTBNL (Trea Turner) to Washington										
Edward Olivares	Toronto	01-06-18	With RHP Jared Carkuff in exchange for INF Yangervis Solarte										
Chris Paddack	Miami	06-30-16	In exchange for RHP Fernando Rodney										
Luis Perdomo	Colorado	12-10-15 11-11-15	In exchange for a PTBNL or cash considerations as a Rule 5 selection										
Jose Pirela Gerardo Reves	New York (AL) Tampa Bay	12-19-14	In exchange for RHP Ronald Herrera With Jose Castillo, Ryan Hanigan and Wil Myers as part of a three-team										
Gerardo Reyes	тапіра Бау	12-19-14	trade, sending Jake Bauers, Rene Rivera and Burch Smith to Tampa Bay and Joe Ross an PTBNL (Trea Turner) to Washington										
Matt Strahm	Kansas City	07-24-17	With LHP Travis Wood and INF Esteury Ruiz in exchange for RHPs Trevor Cahill and Brandon Maurer and LHP Ryan Buchter										
Brad Wieck	New York (NL)	06-13-15	With RHP Cory Mazzoni as a PTBNL from NYM										

			NO	N-RO	STER INVI	TEES (29)	
NO.	PITCHERS (15)	В/Т	нт.	WT.	BORN	BIRTHPLACE	RESIDENCE
54 85 74 75 73 50 53 90 44 40 80 49 52 89 91	Allen, Logan Bednar, David Bollinger, Ryan Enns, Dietrich Higgins, Tyler Keel, Jerry Makita, Kazuhisa Margevicius, Nick McGrath, Kyle Quantrill, Cal Scholtens, Jesse Stout, Eric Torres, Carlos Weir, T.J. Yardley, Eric	R/L L/R L/L L/L R/R L/L L/L L/R R/R R/R	6-2 6-0 6-5 6-1 6-3 6-4 6-1 6-4 6-1 6-2 6-1 6-2	221 243 235 216 218 260 208 224 189 201 237 207 173 207 168	05-23-97 10-10-94 02-04-91 05-16-91 04-22-91 09-26-93 11-10-84 06-18-96 07-31-92 02-10-95 04-06-94 04-25-18 10-22-82 09-15-91 08-18-90	West Palm Beach, FL Pittsburgh, PA Maple Grove, MN Frankfort, IL Alma, MI Palmdale, CA Yaizu, Japan Cleveland, OH Louisville, KY Port Hope, ON Fairfield, CA Glen Elyn, IL Santa Cruz, CA Kokomo, IN Richland, WA	Tampa, FL Pittsburgh, PA Maple Grove, MN Frankfort, IL Shepherd, MI Palmdale, CA Tokyo, Japan Cleveland, OH Louisville, KY Port Hope, ON Fairfield, CA Glen Elyn, IL Santa Cruz, CA Kokomo, IN Seattle, WA
NO.	CATCHERS (2)	В/Т	HT.	WT.	BORN	BIRTHPLACE	RESIDENCE
76 12	Rivas, Webster Stewart, Chris	R/R R/R	6-1 6-4	226 203	08-08-90 02-19-82	Nagua, DR Fontana, CA	Nagua, DR Riverside, CA
NO.	INFIELDERS (7)	В/Т	HT.	WT.	BORN	BIRTHPLACE	RESIDENCE
11 78 94 92 77 84 93	Craig, Allen Mejias-Brean, Seth Potts, Hudson Quiroz, Esteban Rodriguez, Aderlin Tatis Jr., Fernando Vosler, Jason	R/R R/R R/R L/R R/R R/R L/R	6-2 6-2 6-3 5-6 6-2 6-3 6-1	213 216 220 188 243 210 220	07-18-84 04-15-91 10-28-98 02-17-92 11-18-91 01-02-99 09-06-93	Mission Viejo, CA Tucson, AZ Southlake, TX Ciudad Obregon, MX Santo Domingo, DR San Pedro De Macoris, DR West Nyack, NY	Temecula, CA Chandler, AZ Southlake, TX Ciudad Obregon, MX Santo Domingo, DR San Pedro De Macoris, DR Lawrence, KS
NO.	OUTFIELDERS (5)	В/Т	HT.	WT.	BORN	BIRTHPLACE	RESIDENCE
24 87 1 95 79	Dickerson, Alex Naylor, Josh Powell, Boog Reed, Buddy Scavuzzo, Jacob	L/L L/L L/L S/R R/R	6-3 5-11 5-10 6-4 6-4	228 247 199 218 217	05-26-90 05-22-97 01-14-93 04-27-95 01-15-94	Poway, CA Mississauga, ON Irvine, CA Bronx, NY Orange, CA	Poway, CA Mississauga, ON Newport Beach, CA Tampa, FL Orange, CA



#### PADRES HALL OF FAME PRESENTED BY SONY

The San Diego Padres Hall of Fame honors players, coaches and executives who have contributed to the organization's growth and success since San Diego entered the Major Leagues in 1969.

Fifteen individuals have been inducted into the San Diego Padres Hall of Fame since it was created to honor the club's 30th anniversary in 1999. The inaugural class of '99 included Randy Jones, Nate Colbert and Ray Kroc. In 2000, outfielder Dave Winfield was the lone inductee, Buzzie Bavasi and Jerry Coleman were inducted in 2001, Tony Gwynn took his place in the Padres Hall of Fame in 2002; Dick Williams was inducted in 2009; Trevor Hoffman was honored in 2014; Benito Santiago and Garry Templeton were enshrined in 2015, Ted Williams and Ken Caminiti were inducted in 2016. Jack McKeon was bestowed the honor in 2017, and Kevin Towers was posthumously inducted in 2018.



The Padres Hall of Fame presented by Sony opened at Petco Park on July 1, 2016, showcasing the history of the San Diego Padres and baseball in San Diego. The experience of visiting the Padres Hall of Fame begins outside the entrance on K Street, at Padres Hall of Fame Plaza, where the exterior courtyard links the Padres to the National Baseball Hall of Fame with a Padres in Cooperstown wall. The wall pays tribute to all players and coaches who have worn a Padres uniform and gone on to be inducted into the National Baseball Hall of Fame in Cooperstown, N.Y. The two players in franchise history who were inducted into the National Baseball Hall of Fame as Padres – Dave Winfield (2001) and Tony Gwynn (2007) – are prominently honored with replicas of their Hall of Fame plaques presented on pedestals in front of the wall.

As fans enter the Padres Hall of Fame, they are greeted by a five-panel media wall, which features historical videos and other multi-media content. Three full walls of the space are occupied by an 80-foot-long, in-depth timeline, starting with baseball in San Diego in the era before the Padres (1871-1935), moving into the Pacific Coast League Padres both at Lane Field (1936-57) and at Westgate Park (beginning in 1958), and finally transitioning to the Major League Padres, through San Diego Stadium's opening in 1969 and into the present day at Petco Park.

As guests reach the end of the timeline, they approach a state-of-the-art 4K theater featuring three Sony 120" 4K short throw projectors and an interactive kiosk where guests can select and watch their choice of video from a variety of historical moments and team achievements. At the center of the Padres Hall of Fame are 13 two-sided, eight-foot-tall panels dedicated to each current member of the Padres Hall of Fame. The illuminated panels depict imagery of these legendary members of the Padres family, along with information about their career highlights and personal achievements. Near the exit is the Padres All-Time Leaders wall presented by Sycuan, highlighting the top five players in Padres history in 12 different statistical categories. Upon exiting into Palm Court Plaza, guests will view the Padres Honors Wall, featuring memorabilia highlighting some of the highest honors Padres players have earned over the history of the franchise.

#### **BUZZIE BAVASI - INDUCTED 2001**



Already a veteran of nearly 30 years in the game, Bavasi joined C. Arnholt Smith's effort to attract a National League franchise to San Diego in 1967 and, after securing a team, served as the Padres first president from the birth of the franchise until 1977.

Bavasi was one of baseball's most respected executives. He began his career with the Brooklyn Dodgers in 1939, serving the organization in a variety of roles. Following a stint in the military as an infantry machine gunner from 1943-46, Bavasi served as general manager of the Dodgers Triple-A club in Montreal. In 1951, he was appointed vice president and general manager of the Brooklyn Dodgers, a post he held through the club's move to Los Angeles until he resigned to join the effort to bring the Major Leagues to San Diego. Bavasi passed away on May 1, 2008 in San Diego at the age of 93.

#### **KEN CAMINITI – INDUCTED 2016**



While Ken Caminiti played only four seasons in San Diego (1995-1998), they were arguably the four best seasons of his career. He won Gold Glove Awards three straight years, starting in 1995. He was an All-Star in 1994, while with the Astros, and in 1996 and 1997 with the Padres. Caminiti became the first Padre to win the National League MVP award when he was unanimously recognized in 1996, the same year he won the Silver Slugger Award. In 1998, he helped lead the Padres to the World Series.

Caminiti had a career-year in 1996, hitting .326 with 40 home runs, 109 runs scored and a franchise-record 130 RBI, helping the Padres win the National League West Division, sending San Diego to the playoffs for just the second time in franchise history.

He passed away on October 10, 2004 at the age of 41.

	AVG	G	AB	R	Н	2B	3B	HR	RBI	BB	SO	SB	CS	OBP	SLG
ML Totals - 15 Years	.272	1760	6288	894	1710	348	17	239	983	727	1163	88	39	.347	.447
Padres Totals - 4 Years	.295	557	2010	362	592	127	2	121	396	298	419	40	14	.384	.540

#### NATE COLBERT - INDUCTED 1999



Nate Colbert emerged as the first bona fide star to wear a Padres uniform, becoming one of the game's premier power hitters of the early 1970s. The first baseman made three All-Star appearances (1971-73) as a Padres player and led the team in home runs the first five years of its existence.

Colbert's greatest achievement stands as one of the all-time best days a player has experienced in the Major Leagues. On August 1, 1972, Colbert hit five home runs and drove in 13 runs in a doubleheader in Atlanta. The RBI total established a record that has since ben tied by St. Louis' Mark Whiten (September 7, 1993 at Cincinnati), and the five home runs tied Stan Musial's 1954 Major League mark. Colbert's 163 home runs stand to this day as the most in Padres history, while his .469 slugging percentage places him fifth on the club's all-time list.

	AVG	G	AB	R	Н	2B	3B	HR	RBI	BB	so	SB	CS	OBP	SLG
ML Totals - 10 Years	.243	1004	3422	481	833	141	25	173	520	383	902	52	31	.322	.451
Padres Totals - 6 Years	.253	866	3080	442	780	130	22	163	481	350	773	48	27	.331	.469

### **JERRY COLEMAN - INDUCTED 2001**



Jerry Coleman was the voice of the Padres for 42 seasons, stirring loyal fans across the region with his patented "Oh Doctor!" and "Hang a Star" calls, trademarks of Padres broadcasts from 1972-2013. In 1999, Coleman was recognized by the Padres with a jersey retired in honor of his contributions not only to the club but also to the San Diego community. The Padres unveiled a star under the press box at Petco Park during the 2004 season and in 2005 he was inducted into the US Marine Corps Sports Hall of Fame while also receiving the prestigious Ford C. Frick Award from the National Baseball Hall of Fame in Cooperstown. He was inducted into the National Radio Hall of Fame in Chicago as a member of the 2007 class. In January of 2010 he received a Lifetime Achievement award at the 60th annual Golden Mike Awards. On September 15, 2012, the Padres honored Coleman's 70 years in baseball and 40 with the Padres with a pre-game ceremony at Petco Park, during which the club unveiled a statue of Coleman at the park while

the mayor of San Diego proclaimed the day "Jerry Coleman Day."

Coleman's distinguished broadcasting career included stops with the Yankees, as well as 22 seasons calling the CBS Radio Network's "Game of the Week." A former Major Leaguer, who left the broadcast booth in 1980 to become the Padres manager for one season, played on six World Series clubs in nine seasons (1949-57) with the New York Yankees, a key member of the greatest dynasty in baseball history. The second baseman made his Big League debut in 1949, earning Associated Press Rookie of the Year honors. The following season, Coleman was an American League All-Star and the World Series Most Valuable Player, as the Yankees swept the Phillies in four games.

Coleman, whose playing career was interrupted twice when he was called upon to serve the United States as a Marine pilot in World War II and in Korea, retired with a lifetime .263 average, 16 homers and 217 RBI in 723 games. The only Major League player to see active combat in two wars, Coleman's distinguished military service record includes 120 missions and two Distinguished Flying Crosses, 13 Air Medals and three Navy Citations. He passed away on January 5, 2014 in San Diego at the age of 89.

#### **TONY GWYNN - INDUCTED 2002**



The greatest Padres player of them all, and one of the greatest hitters in the history of Major League Baseball, Tony Gwynn was the first-ever unanimous selection to the Padres Hall of Fame upon his retirement at the conclusion of the 2001 season.

In 20 seasons (1982-2001), the man who will forever be known as "Mr. Padre" won a National League-record tying eight batting titles and was selected to 16 All-Star teams.

He retired with a .338 career batting average and 3,141 hits in 2,440 games. Gwynn's hit count includes 543 doubles, 85 triples and 135 home runs. He finished with 1,138 RBI and 319 stolen bases.

The Padres career leader in virtually every offensive category, Gwynn retired 17th on the all-time Major League hit list, 17th on the doubles list and eighth on the all-time singles list. His .338 career average, the highest by any Major Leaguer since Ted Williams, is 22nd-best all-time.

Gwynn played on each of the first three Padres Division Championship clubs (1984, 1996, 1998) and batted .371 in the club's two World Series appearances in 1984 against the Tigers and in 1998 against the Yankees.

Only the 17th player in history to spend his entire career of 20-or-more seasons with one club when he retired, Gwynn's unwavering loyalty to the Padres and his undying devotion to the San Diego community further cemented his standing as Mr. Padre and one of the great ambassadors the game of baseball has ever known.

Gwynn was inducted into the National Baseball Hall of Fame in July of 2007. He passed away on June 16, 2014 in Poway, CA at the age of 54.

	AVG	G	AB	R	н	2B	3B	HR	RBI	BB	SO	SB	CS	OBP	SLG
ML Totals - 20 Years	.338	2440	9288	1383	3141	543	85	135	1138	790	434	319	125	.388	.459



#### TREVOR HOFFMAN - INDUCTED 2014



The most successful closer in Padres franchise history and one of the best ever in the history of Major League Baseball, Trevor Hoffman was inducted into the National Baseball Hall of Fame in July 2018 and into the Padres Hall of Fame on August 30, 2014.

Hoffman, who now serves as the Padres' senior advisor to baseball operations, retired as Major League Baseball's all-time saves leader with 601 in 677 opportunities, a 61-75 record, 2.87 ERA (347 ER, 1089.1 IP), .211 opponent batting average and 1,133 strikeouts in 1,035 relief appearances. The seven-time all-star (1998, 99, 2000, 02, 06, 07, 09) also finished in the top 10 in Cy Young voting (1996, 98, 99, 2006) and in the top 25 in Most Valuable Player voting (1996, 98, 2005. 06) on four occasions each.

Over his 16 seasons with San Diego, Hoffman compiled a 54-64 record with 552 saves in 618 opportunities (.893 save percentage), a 2.76 ERA (292 ER/952.1 IP), .211 opponent batting average and 1,029 strike-outs in 902 relief appearances. He was the first player in MLB history to reach the 500 and 600 save milestones and his nine total season of 40-plus saves are tied with Mariano Rivera for the most all-time. He recorded 40-plus saves in four consecutive seasons twice (1998-2001 and 2004-07), the only pitcher to ever accomplish the feat twice. He also recorded a single season franchise record 53 saves during the 1998 National League title season.

A California native and San Diego resident, Hoffman has been heavily involved in the local community since joining the Padres in 1993. Hoffman was named the local recipient of the Roberto Clemente Award on six occasions and was honored with both the Lou Gehrig Award and Teammates for Kids Award in 2006. In addition, he received the Hutch Award in 2005 and was named the 1999 recipient of the Padres Chairman's Award.

	W-L	ERA	G	GS	CG	SHO SV	IP	Н	R	ER	HR	HB	BB S	O W	P	BK
ML Totals - 18 Years	61-75	2.87	1035	0	0	0 601	1089.1	846	378	347	100	9	307 11	33 4	9	0
Padres Totals - 16 Year	s 54-64	2.76	902	0	0	0 552	952.1	738	323	292	85	8	255 10	29 4	2	0

#### RANDY JONES - INDUCTED 1999



Randy Jones was the first Padres pitcher to win the Cy Young award and earned tremendous popularity among Padres fans, a relationship that remains strong to this day. Jones, a left-hander who won the Cy Young in 1976 after going 22-14 with a 2.74 ERA and 25 complete games, remains the club leader in innings pitched (1766.0), starts (253), complete games (71) and shutouts (18).

Jones was an All-Star in 1975 and 1976, establishing a unique rapport with Padres fans, who gave him a standing ovation as he approached the mound for every start. Jones remains an active ambassador for the Padres in the community, making dozens of appearances annually.

	W-L	ERA	G	GS	CG	SHO	sv	IP	н	R	ER	HR	нв	ВВ	SO	WP	BK
ML Totals - 10 Years	100-123	3.42	305	285	73	19	2	1933.0	1915	875	735	129	18	503	735	19	6
Padres Totals - 8 Years	92-105	3.30	264	253	71	18	2	1766.0	1720	759	648	110	13	414	677	16	6

#### **RAY KROC - INDUCTED 1999**



Ray Kroc bought the Padres franchise on January 25, 1974, when the club literally had packed and was prepared to move to Washington, D.C. An entrepreneur who created the McDonald's fast-food empire, Kroc ensured that the Padres would remain in San Diego.

He oversaw the club's rise from a perennial loser in the standings and at the gate to a viable franchise that would win the National League pennant in 1984. After attendance only reached a season-high of at 644,272 before he purchased the club, the Padres drew more than one million fans every year except the strike-shortened 1981 season, and the team on the field grew to respectability, earning its first winning record in 1978. Kroc died in January 1984 and would not see his team reach the World Series that year — with the club carrying an "RAK" emblem on its uniform that season. Kroc's wife, Joan, assumed the role of owner after his death, until her sale of the club in 1990.

#### **BENITO SANTIAGO – INDUCTED 2015**



Benito Santiago was unanimously named National League Rookie of the Year in 1987, the first in Padres franchise history. A five-time National League All-Star, four with the Padres (1989-92), he played seven of his first 20 Major League seasons for San Diego, hitting .264 (758-for-2872) with 124 doubles, 15 triples, 85 home runs and 375 RBI over 789 games from 1986-92.

His four starts behind the plate for the National League All-Star team are the second-most starting nods at the Mid-Summer Classic in franchise history behind only Tony Gwynn and his 12 starts.

The Puerto Rico native also received four Louisville Silver Slugger Awards (1987-88, 1990-91) and three Rawlings Gold Gloves (1988-90) in his career, all with San Diego. His career-best and franchise-record 34-game hitting streak during his rookie season in 1987 still stands as the longest hitting streak in Major League history by a rookie as well as the longest ever by a catcher.

	AVG	G	AB	R	Н	2B	3B	HR	RBI	BB	SO	SB	CS	OBP	SLG
ML Totals - 20 Years	.263	1978	6951	755	1830	323	41	217	920	91	69	430	1270	.307	.415
Padres Totals - 8 Years	.264	789	2872	312	758	124	15	85	375	62	46	139	516	.298	.406

#### **GARRY TEMPLETON - INDUCTED 2015**



Garry Templeton, who played 10 of his 16 Major League seasons with San Diego from 1982-1991, was the first shortstop inducted into the Padres Hall of Fame. The switch-hitter hit .252 with 195 doubles, 36 triples, 43 home runs and 427 RBI over 1,286 games for the Padres.

Templeton ranks second to Tony Gwynn among franchise leaders in several offensive categories, including games played, at-bats, hits and doubles and ranks fourth in triples, seventh in RBI and eighth in runs scored. He was named a National League All-Star for the Padres and team MVP in 1985 and earned a Louisville Silver Slugger Award in 1984. Over his 10 seasons in San Diego, he posted a .965 fielding percentage at shortstop, the best fielding percentage in franchise history at that position.

A Le Allahar / Hallande	AVG	G	AB	R	Н_	2B	3B	HR	RBI	BB	SO	SB	CS	OBP	SLG
ML Totals - 16 Years	.271 2	079	7721	893	2096	329	106	70	728	375	1092	242	129	.304	.369
Padres Totals - 10 Years	s .252 1	286	4512	430	1135	195	36	43	427	272	684	101	49	.293	.339

#### **DICK WILLIAMS - INDUCTED 2009**



The Padres' manager from 1982-85, Dick Williams led the Friars to a 337-311 record and .520 winning percentage over four years, finishing at .500 or better each season. In the club's 13 seasons prior to his arrival, the team had posted just one winning season (1978). Under Williams' guidance, the Padres went 92-70 in 1984, reaching the playoffs for the first time in franchise history and advancing to the World Series.

#### **TED WILLIAMS - INDUCTED 2016**



Ted Williams, a Baseball Hall of Famer and 17-time All-Star, was a San Diego native who played with the Pacific Coast League Padres before making it to the Red Sox. A graduate of Herbert Hoover High School in San Diego, at age 17 he signed with the Padres during the club's inaugural 1936 season in the Pacific Coast League, batting .271 over 42 games. Williams hit .291 with 23 home runs over 138 games the next year, helping the Padres to the PCL championship before signing with the Red Sox.

In 1939, he started in his 19-year career with Boston that included a .344 career average and 521 home runs, despite the time he spent serving in both World War II and the Korean War. Williams passed away on July 5, 2002 at the age of 83.

AVG G AΒ R н 2B 3B HR RBI BB SO SB CS OBP SI G ML Totals - 19 Years .344 2292 7706 1798 2654 525 71 521 1839 2021 709 24 17 .482 .634



Trevor Hoffman, inducted into the Padres Hall of Fame on August 30, 2014, addresses the media on the day of his election to the National Baseball Hall of Fame in January of 2018.



#### DAVE WINFIELD - INDUCTED 2000



Dave Winfield jumped directly into the Padres lineup off the University of Minnesota campus in 1973. In eight Padres seasons, he was named to four NL All-Star teams (1977-80), led the club in home runs five times (1976-80) and paced the team in RBI six times (1974-75, 1977-80). The team MVP in 1978 and 1979, Winfield batted .284 with 154 homers, 626 RBI and 133 stolen bases for San Diego, the start of a 22-year Major League career which culminated in his election to the National Baseball Hall of Fame in January 2001. Winfield was inducted into the Hall of Fame August 5, 2001, the first player to enter the Cooperstown shrine as a Padres player.

	AVG G	i AB	R	Н	2B	3B	HR	RBI	BB	SO	SB	CS	OBP	SLG
ML Totals - 22 Years	.283 2973	11003	1669	3110	540	88	465	1833	1216	1686	223	96	.353	.475
Padres Totals - 8 Years	.284 1117	3997	599	1134	179	39	154	626	463	585	133	50	.357	.464

#### JACK McKEON - INDUCTED 2017



"Trader Jack" McKeon spent 11 seasons as general manager of the Padres (1980-90), including the parts of three seasons he spent in the dual role of GM and manager (1988-90). He earned the sobriquet "Trader Jack" for his renowned ability to instigate and complete transactions. McKeon was 49-years-old when he began his role as general manager, and he made a multitude of the trades and signings that helped lead to the club's 1984 National League title, including a 11-player trade with the St. Louis Cardinals. His most notable trade acquisitions included Garry Templeton, Terry Kennedy, Graig Nettles, Carmelo Martinez and Dave Dravecky. During the 1988 season, McKeon assumed the managerial title after the Padres got off to a 16-30 start, becoming the 12th manager in franchise history. For parts of three seasons, he led the Padres 193 victories, boasting an .541 winning percentage.

#### **KEVIN TOWERS - INDUCTED 2018**

Kevin Towers, a former Padres player, scout and front office executive, was posthumously inducted on May 12, 2018 in a special pregame ceremony as part of a weekend-long celebration of the 20th anniversary of the 1998 National League Championship team.

Towers was honored for his nearly thirty years of service with the Padres, most notably as general manager of the club from 1995 to 2009. Dubbed a "gunslinger" for his fearlessness in making trades, Towers was 34-years-old when he began his role as general manager after serving as the club's director of scouting the previous two seasons. Under Towers, the Padres enjoyed some of the most successful years in club history, including four National League West titles (1996, 1998, 2005, 2006) and a National League pennant in 1998.

The '98 club, which set a franchise record for victories with 98, was comprised of a number of Towers' acquisitions, including Wally Joyner, Chris Gomez, Greg Vaughn, Quilvio Veras, Sterling Hitchcock and Kevin Brown. Towers was also responsible for acquiring Phil Nevin, Ryan Klesko, Brian Giles, Adrian Gonzalez, David Wells and Heath Bell, as well as drafting future Cy Young Award Winner Jake Peavy, during his tenure in San Diego. The Padres held his



Kelley Towers beholds her late husband's unveiled plaque in the Padres Hall of Fame on May 12, 2018.

#### **PADRES IN COOPERSTOWN**

# NATIONAL ASEBALL HALL OF FAME

#### NATIONAL BASEBALL HALL OF FAME AND MUSEUM

25 Main Street, Cooperstown, New York 13326 Phone: (607) 547-7200 Public Relations: (607) 547-0215 E-mail address: info@baseballhall.org

Website: baseballhall.org
Summer Hours: Memorial Day Weekend - Labor Day Weekend: 9 a.m. to 9 p.m.

Regular Hours: 9 a.m. to 5 p.m Holiday Closings: Thanksgiving Day, Christmas Day, and New Year's Day.

DIRECTORY: Jane Forbes Clark (Chairman), Joe Morgan (Vice Chairman), Jeff Idelson (President), Jeff Jones (Senior Vice President of Finance and Administration), Sean Gahagan (Vice President, Retail Merchandising & Licensing), Erik Strohl (Vice President, Exhibitions and Collections), Ken Meifert (Vice President, Sponsorship & Development) RESEARCH AND LIBRARY CONTACTS: Jim Gates (Librarian)

PR CONTACTS: Jon Shestakofsky (Vice President, Communications & Education) and Craig Muder (Communications Director)

#### HALL OF FAME WEEKEND 2019: July 19-22

Class of 2019: Harold Baines, Roy Halladay, Edgar Martinez, Mike Mussina, Mariano Rivera and Lee Smith Awards Presentation: Sat. July 20, 4:30 p.m. ET Induction: Sun. July 21, 1:30 p.m. ET, Clark Sports Center

PADRES IN THE HALL OF FAME
Thirdeen players and managers who have worn a San Diego Padres uniform have earned enshrinement into the National Baseball Hall of Fame, including 2018 elected Trevor Hoffman, who is the third Padres player to have a Padres logo on his plaque cap following Dave Winfield and Tony Gwynn. Other Hall of Famers with ties to the Padres include Roberto Alomar, Ozzie Smith, Rollie Fingers, Goose Gossage, Rickey Henderson, Willie McCovey, Gaylord Perry, Mike Plazza, Greg Maddux and Dick Williams. For more information on San Diego Padres in the Hall of Fame, visit the "Hall of Famers\* team pages at <a href="www.baseballhall.org">www.baseballhall.org</a>.

- NOTABLE PADRES ARTIFACTS IN COOPERSTOWN

  Padded cap worn by pitcher Alex Torres on June 21, 2014, becoming the first pitcher wear the new padded cap in a game
- padded cap in a game. Manager Bud Black's 1983 throwback uniform with memorial jersey patch worn as a tribute on July 14, 2011 to Hall of Famer Dick Williams during the team's first home game after he passed away. Glove used by Kevin Kouzmandf during the 2009 season when he set a single-season record for Nt. third basemen with a .990 fielding percentage, making only three errors in 309 total chances. Bat used by Jody Geruth it a leadoff home run in the first game at Clif Field, the first time in that the first batter of the first regular-season game at a new ballpark has hit a home run.
- Ticket from the final Hall of Fame Game, which was to be played June 16, 2008 against the Padres
- but was rained out Jersey worn by Greg Maddux during his 350<sup>th</sup> career win on May 10, 2008.
  Ball, ticket and a base signed by manager Bud Black from the 2008 China Series against the
- Dodgers in March 2008.
- Dougles in Match 2006.

  Ball signed by 2007 BBWAA Hall of Fame electee Tony Gwynn.

  Jersey, cap, spikes, glove and final out ball used by Trevor Hoffman on June 6, 2007, when he recorded his 500° career save, the first reliever to achieve the milestone.

  Ball, cap, jersey and spikes from Trevor Hoffman's 479° save on Sept. 24, 2006, which surpassed

- Lee Smith for the all-time lead.

  Jersey worn by Mike Piazza on April 26, 2006 when he hit his 400° career home run.

  Jufform, spikes, ball and ticket from Trevor Hoffman's 400° career save on May 6, 2005.

  Bat used by Brian Giles to record the first hit at PETCO Park on April 8, 2004.
- Bat uses uty briat ories to record the mast mat PE condens the raph is, 2001.
   Home run ball this by Rickey Henderson, scoring his record 2.247" career run on Oct. 3, 2001.
   Jersey worn by Rickey Henderson for his 2,063" career walk, breaking Babe Ruth's record, April 25, 2001.
   Bat used by Tony Gwynn to record his 3,000" career hit on Aug. 6, 1999.

- Bat and spikes used by Tony Gwynn in 1997, when he achieved his 8<sup>th</sup> N.L. batting title Jersey worn by Tony Gwynn during the 1994 season when he recorded his 5<sup>th</sup> NL battin
- Cap worn by Steve Garvey to set NL record for consecutive games played, April 16, 1983.
   Bat from Nate Colbert's record 13 RBI in a doubleheader on Aug. 1, 1972.

#### A LOOK AHEAD TO 2020

Ballots for the 2020 Hall of Fame/BBWAA election will be distributed following the 2019 season with results from the voting scheduled to be announced in January 2020. A partial list of first-year candidates for election includes: Derek Jeter, Paul Konerko, Cliff Lee and Alfonso Soriano. Historical information on past BBWAA elections and the election process can be accessed at <a href="https://www.basebalhall.org">www.basebalhall.org</a> or yo contacting the Hall of Fame Communications department.

#### CONNECT TO COOPERSTOWN

- For up-to-the-minute news from Cooperstown, visit at www.baseballhall.org. Stay up-to-date on all the activity at the Hall of Fame's official site and through social networking on Facebook, Instagram, Twitter and YouTube.

  If you would like to receive interesting stories and timely news items direct from the Hall of Fame and get the inside track on the
- lafest happenings in Cooperstown, sign up for Inside Pitch. There's no cost to receive our weekly electronic newsletter in your e-
- mail box at home or work and it's easy to enroll: Just log on to <a href="www.baseballhall.org/media/museum-facts">www.baseballhall.org/media/museum-facts</a>.

   If you have an interest in receiving Around The Horn, the Hall's monthly media newsletter, please send an e-mail to info@baseballhall.org. Be sure to include your name, name of organization and e-mail address. Or visit www.baseballhall.org/media-info

RESEARCH ASSISTANCE
The Hall of Fame is pleased to provide assistance in baseball research and members of the media are encouraged to utilize this valuable baseball resource whenever necessary by calling the Public Relations department at (607) 547-0215, or the Library Reference desk at (607) 547-0330



DAVE WINFIELD **INDUCTED AUGUST 5, 2001** 



TONY GWYNN **INDUCTED JULY 29, 2007** 



Signed bat used by Tony Gwynn to record his 3,000th hit on Aug. 6,

TREVOR HOFFMAN INDUCTED JULY 29, 2018

Other players who played for the Padres and earned Cooperstown plaques are Rollie Fingers, Gaylord Perry, Willie McCovey, Ozzie Smith, Rich "Goose" Gossage, Rickey Henderson, Roberto Alomar, Greg Maddux and Mike Piazza. Former manager Dick Williams was also inducted into the Hall of Fame in 2008, and the 1978-79 Padres featured four players who would ultimately earn election to the Hall of Fame: Fingers, Perry, Smith and Winfield.

# \$

# HISTORY & RECORDS

#### **2018 LOCAL AWARD WINNERS**



Hunter Renfroe Team MVP



Hunter Renfroe Chairman's Award



Kirby Yates Darrel Akerfelds Bullpen Award



Kirby Yates Clyde McCullough Pitcher of the Year

#### SAN DIEGO PADRES MOST VALUABLE PLAYER

The San Diego Padres Most Valuable Player is selected annually by the San Diego Chapter of the Baseball Writers' Association of America (BBWAA).

/ tooootiation of / tinonoa (BB**	, , , ,
1969—Nate Colbert 1970—Cito Gaston 1971—Clay Kirby 1972—Nate Colbert 1973—Fred Kendall 1974—Bobby Tolan 1975—Randy Jones 1976—Randy Jones 1977—George Hendrick 1978—Dave Winfield 1979—Dave Winfield 1980—Gene Richards 1981—Juan Bonilla 1982—Terry Kennedy 1983—Alan Wiggins 1984—Tony Gwynn 1985—Garry Templeton 1986—Tony Gwynn 1987—Tony Gwynn 1988—Tony Gwynn 1988—Tony Gwynn 1988—Tony Gwynn 1988—Tony Gwynn 1989—Mark Davis 1990—Bip Roberts 1990—Bip Roberts	1995—Tony Gwynn 1996—Ken Caminti 1997—Tony Gwynn 1998—Greg Vaughn 1999—Phil Nevin 2001—Phil Nevin 2001—Phil Nevin 2001—Phil Nevin 2002—Ryan Klesko 2003—Mark Loretta 2004—Mark Loretta 2005—Brian Giles 2006—Adrian Gonzalez 2007—Khalil Greene 2008—Adrian Gonzalez 2010—Adrian Gonzalez 2011—Cameron Maybin 2012—Chase Headley 2013—Will Venable 2014—Rene Rivera 2015—Matt Kemp 2016—Wil Myers 2017—Jose Pirela
1992—Gary Sheffield	2018—Hunter Renfroe
1993—Phil Plantier	

#### THE CHAIRMAN'S AWARD

1994—Tony Gwynn

2007—Adrian Gonzalez

The Padres Community Relations Department founded The Chairman's Award in 1995 to honor the Padres player or coach who best exemplifies the community spirit of the club.

1995—Tony Gwynn	2008—Chris Young
1996—Brian Johnson	2009—Bud Black
1997—Steve Finley	2010—Nick Hundley
1998—Greg Vaughn	2011—Luke Gregerson
1999—Trevor Hoffman	2012—Will Venable
2000—Woody Williams	2013—Bud Black
2001—Ryan Klesko	2014—Ian Kennedy
2002—Mark Kotsay	2015—Tyson Ross
2003—Bruce Bochy	2016—Jon Jay
2004—Brian Giles	2017—Craig Stammen
2005—Woody Williams	2018—Hunter Renfroe
2006—Jake Peavy	

#### DARREL AKERFELDS BULLPEN AWARD

Established in 2006 as the Fireman's Award, it was renamed to the Darrel Akerfelds Bullpen Award following the 2012 season to honor the club's bullpen coach who passed away on June 24, 2012 after a battle with pancreatic cancer. Loved, admired and respected by all who knew him, "Ak" was a coach, mentor and friend to the Padres family from 1997-2012. A leader in the San Diego bullpen for over a decade, his coaching career spanned 11 seasons with San Diego with the pen posting the second-best ERA in the Majors over his 10 full seasons from 2002-11. The award is given annually to the most outstanding member of the Padres bullpen as voted on by his peers.

2006—Trevor Hoffman	2013—Huston Street
2007—Heath Bell	2014—Joaquin Benoit
2008—Trevor Hoffman	2015—Craig Kimbrel
2009—Heath Bell	2016—Brad Hand
2010—Heath Bell	2017—Brad Hand
2011—Heath Bell	2018 —Kirby Yates
2012—Luke Gregerson	

### CLYDE MCCULLOUGH PITCHER OF THE YEAR AWARD

The Clyde McCullough Award for Padres Pitcher of the Year, selected annually by the San Diego Chapter of the Baseball Writers Association of America (BBWAA), is named in honor of the former San Diego bullpen coach who passed away on September 18, 1982. McCullough, whose career as a player, coach, instructor and scout spanned nearly five decades, was an inspirational and popular figure. The award originally honored the Padres' top rookie but has come to recognize the club's best pitcher since 1990.

#### NATIONAL AWARD WINNERS

#### NL MOST VALUABLE PLAYER

1996—Ken Caminiti, 3B (BBWAA)

#### **NL CY YOUNG AWARD**

1976—Randy Jones (BBWAA) 1978—Gaylord Perry (BBWAA) 1989—Mark Davis (BBWAA)

#### 2007—Jake Peavy (BBWAA)

**NL ROOKIE OF THE YEAR** 1987—Benito Santiago (BBWAA, The Sporting News) 2004—Khalil Greene (Baseball America)

#### **RAWLINGS GOLD GLOVE AWARD**

1979—Dave Winfield, OF

1980—Dave Winfield, OF, Ozzie Smith, SS

1981—Ozzie Smith, SS

1986—Tony Gwynn, OF 1987—Tony Gwynn, OF

1988—Benito Santiago, C

1989—Tony Gwynn, OF, Benito Santiago, C

1990-Tony Gwynn, OF, Benito Santiago, C

1991-Tony Gwynn, OF

1995—Ken Caminiti, 3B, Steve Finley, CF 1996—Ken Caminiti, 3B, Steve Finley, CF

1997-Ken Caminiti, 3B

2006-Mike Cameron, OF

2007—Greg Maddux, RHP

2008—Adrian Gonzalez, 1B

2009-Adrian Gonzalez, 1B

2012—Chase Headley, 3B

#### SPORTING NEWS ALL LEAGUE TEAM

1975—Randy Jones, LHP

1976—Randy Jones, LHP

1978—Gaylord Perry, RHP

1979—Dave Winfield, OF 1984—Tony Gwynn, OF, Mark Thurmond, LHP

1986—Tony Gwynn, OF

1987—Tony Gwynn, OF, Benito Santiago, C

1989—Tony Gwynn, OF, Benito Santiago, C 1994—Tony Gwynn, OF

1995-Ken Caminiti, 3B

1996—Ken Caminiti, 3B

2007—Jake Peavy, RHP

2012—Chase Headley, 3B

#### **PLAYER OF THE YEAR**

1992—Gary Sheffield, 3B (The Sporting News)

1996—Ken Caminiti, 3B (ESPN)

#### NL PITCHER OF THE YEAR

1976—Randy Jones, LHP (The Sporting News)

1989—Mark Davis, LHP (The Sporting News)

2007—Jake Peavy, RHP (The Sporting News)

#### **NL MANAGER OF THE YEAR**

1996—Bruce Bochy (BBWAA & The Sporting News) 1998—Bruce Bochy (The Sporting News)

2010—Bud Black (BBWAA & The Sporting News)

#### ROBERTO CLEMENTE MAN OF THE YEAR AWARD

1999-Tony Gwynn

#### NL RELIEVER OF THE YEAR

1977—Rollie Fingers (The Sporting News, Rolaids)

1978—Rollie Fingers (The Sporting News, Rolaids)

1980—Rollie Fingers (Rolaids; tied with

Tom Hume for The Sporting News) 1989—Mark Davis (The Sporting News, Rolaids)

1996—Trevor Hoffman (The Sporting News)

1998—Trevor Hoffman (The Sporting News, Rolaids)

2006—Trevor Hoffman (The Sporting News, Rolaids) 2009—Heath Bell (Rolaids)

2010—Heath Bell (Rolaids, The Sporting News, MLB)

#### NL ROOKIE PITCHER OF THE YEAR

1976—Butch Metzger (The Sporting News)

1976—Butch Metzger (tied with Pat Zachary

for BBWAA)

1977—Bob Owchinko (The Sporting News)

1989—Andy Benes (The Sporting News)

#### SILVER SLUGGER TEAM

1983—Terry Kennedy, C

1984—Tony Gwynn, OF, Garry Templeton, SS

1986-Tony Gwynn, OF

1987—Tony Gwynn, OF, Benito Santiago, C

1988—Benito Santiago, C

1989—Tony Gwynn, OF

1990—Benito Santiago, C

1991—Benito Santiago, C

1992—Fred McGriff, 1B, Gary Sheffield, 3B

1994—Tony Gwynn, OF 1995-Tony Gwynn, OF

1996-Ken Caminiti, 3B

1997—Tony Gwynn, OF

1998—Greg Vaughn, OF

2004-Mark Loretta, 2B

2012—Chase Headley, 3B

### **NLCS MVP**

1984—Steve Garvey

1998—Sterling Hitchcock

#### NL PLAYER OF THE MONTH

June, 1978—Dave Winfield

April, 1983—Terry Kennedy April, 1984—Tony Gwynn

June, 1987-Tony Gwynn

July, 1988-Tony Gwynn

August, 1992—Gary Sheffield August, 1993—Tony Gwynn August, 1996—Ken Caminiti

September, 1996—Ken Caminiti

May, 1997-Tony Gwynn

August, 2012—Chase Headley

September, 2012—Chase Headley

June, 2016—Wil Myers

#### **NL PITCHER OF THE MONTH**

April, 1976—Randy Jones

May, 1976—Randy Jones

September, 1978—Gaylord Perry

May, 1985—Andy Hawkins April. 1989—Mark Davis

August, 2004—Jake Peavy

May, 2005—Trevor Hoffman

June, 2006—Chris Young

May, 2007—Jake Peavy

August, 2007—Jake Peavy September, 2007—Jake Peavy

### ANNUAL ALL-STAR SELECTIONS

YEAR	ALL-STARS
1969	Chris Cannizzaro (C)
1970	Cito Gaston (OF)
1971	Nate Colbert (1B); Preston Gomez (Coach)
1972	Nate Colbert (1B)
1973	Nate Colbert (1B)
1974	Johnny Grubb (OF)
1975	Randy Jones (P)
1976	Randy Jones (P); John McNamara (Coach)
1977	Dave Winfield (OF)
1978	Rollie Fingers (P); Dave Winfield (OF)
1979	Dave Winfield (OF); Gaylord Perry (P)
1980	Dave Winfield (OF)
1981	Terry Kennedy (C); Ozzie Smith (SS)
1982	Ruppert Jones (OF)
1983	Dave Dravecky (P); Terry Kennedy (C)
1984	Steve Garvey (1B); Tony Gwynn (OF); Rich Gossage (P); Dick Dent (Trainer)
1985	Steve Garvey (1B); Tony Gwynn (OF); LaMarr Hoyt (P); Terry Kennedy (C); Graig Nettles (3B);
	Rich Gossage (P); Garry Templeton (SS); Dick Williams (Manager)
1986	Tony Gwynn (OF)
1987	Tony Gwynn (OF)
1988	Mark Davis (P)
1989	Tony Gwynn (OF); Mark Davis (P)
1990	Benito Santiago (C)—injured, did not play; Roberto Alomar (2B); Tony Gwynn (OF)
1991	Tony Gwynn (OF); Benito Santiago (C)
1992	Tony Gwynn (OF); Fred McGriff (1B); Benito Santiago (C); Tony Fernandez (SS);
	Gary Sheffield (3B); Bob Day (Trainer)
1993	Andy Benes (P); Tony Gwynn (OF)
1994	Tony Gwynn (OF)
1995	Tony Gwynn (OF)
1996	Tony Gwynn (OF)—injured, did not play; Ken Caminiti (3B)
1997	Tony Gwynn (OF); Ken Caminiti (3B); Steve Finley (OF); Bruce Bochy (Coach)
1998	Tony Gwynn (OF); Kevin Brown (P); Trevor Hoffman (P); Greg Vaughn (OF)
1999 2000	<b>Tony Gwynn (OF)</b> —injured, did not play; Andy Ashby (P); Trevor Hoffman (P); Bruce Bochy (Manager) Trevor Hoffman (P)
2000	Ryan Klesko (1B); Phil Nevin (3B); Tony Gwynn (OF)—special All-Star "quest"; Bruce Bochy (Coach);
2001	Todd Hutcheson (Trainer)
2002	Trevor Hoffman (P)
2002	Rondell White (OF)
2003	Mark Loretta (2B)
2005	Jake Peavy (P)
2006	Trevor Hoffman (P)
2007	Trevor Hoffman (P); <b>Jake Peavy (P)</b> ; Chris Young (P)
2008	Adrian Gonzalez (1B); Bud Black (Coach)
2009	Adrian Gonzalez (1B); Heath Bell (P)
2010	Adrian Gonzalez (1B), Heath Bell (P); Bud Black (Coach)
2011	Heath Bell (P)
2012	Huston Street (P)
2013	Everth Cabrera (SS)
2014	Tyson Ross (P), Huston Street (P)
2015	Justin Upton (OF)
2016	Andy Green (Coach); Wil Myers (DH); Drew Pomeranz (P)
2017	Brad Hand (P)
2018	Brad Hand (P)
	• •

Blue denotes All-Star starter

ANNUAL STANDINGS AND ATTENDANCE											
	HOME	AWAY	TOTAL				HOME				
YEAR	W-L	W-L	W-L	PCT.	POS	GB	ATTENDANCE				
	28-53	24-57	52-110	.321	6	41.0	613,327				
	31-50	32-49	63-99	.389	6	39.0	633,439				
	33-48	28-52	61-100	.379	6	28.5	549,085				
	26-54	32-41	58-95	.379	6	36.5	644,272				
	31-50	29-52 24-57	60-102	.370	<u>6</u>	39.0	611,826				
	36-45 38-43	33-48	60-102 71-91	.370 .438	4	42.0 37.0	1,075,399 1,281,747				
	42-38	31-51	73-89	.451	5	29.0	1,458,478				
	35-46	34-47	69-93	.426	5	29.0	1,376,269				
	50-31	34-47	84-78	.519	4	11.0	1,670,107				
	39-42	29-51	68-93	.422	5	22.0	1,456,967				
	45-36	28-53-1	73-89-1	.451	6	19.5	1,139,026				
	20-35	21-34	41-69	.373	6	26.0	519.161				
	43-38	38-43	81-81	.500	4	8.0	1,607,516				
	47-34-1	34-47	81-81-1	.500	4	10.0	1,539,819				
	48-33	44-37	92-70	.568	1	+12.0	1,983,904				
1985	44-37	39-42	83-79	.512	T3	12.0	2,210,352				
	43-38	31-50	74-88	.457	4	22.0	1.805.776				
	37-44	28-53	65-97	.401	6	25.0	1,454,061				
1988	47-34	36-44	83-78	.516	3	11.0	1,506,896				
1989	46-35	43-38	89-73	.549	2	3.0	2,009,032				
1990	37-44	38-43	75-87	.463	T4	16.0	1,856,395				
1991	42-39	42-39	84-78	.519	3	10.0	1,804,289				
	45-36	37-44	82-80	.506	3	16.0	1,722,102				
	34-47	27-54	61-101	.377	7	43.0	1,375,432				
	26-31	21-39	47-70	.402	4	12.5	953,857				
	40-32	30-42	70-74	.486	3	8.0	1,041,805				
	45-36	46-35	91-71	.562	1	+1.0	2,187,886				
	39-42	37-44	76-86	.469	4	14.0	2,089,333				
	54-27	44-37	98-64	.604		+9.5	2,555,901				
	46-35	28-53	74-88	.457	4	26.0	2,523,538				
	41-40	35-46	76-86	.469	5	21.0	2,423,149				
	35-46	44-37 25-56	79-83	.488	4 5	13.0 32.0	2,378,116				
	41-40 35-46	29-52	66-96 64-98	.407 .395	5 5	32.0 36.5	2,220,601 2,027,020				
	42-39	45-36	87-75	.537	3	6.0	3,016,752				
	42-39	36-45	82-80	.506	1	+5.0	2,869,787				
	43-38	45-36	88-74	.543	T1	+0.0	2,659,757				
	47-34	42-40	89-74	.546	3	1.5	2,790.074				
	35-46	28-53	63-99	.389	5	21.0	2,427,535				
	42-39	33-48	75-87	.463	4	20.0	1,922,603				
	45-36	45-36	90-72	.556	2	2.0	2.131.774				
	35-46	36-45	71-91	.438	5	23.0	2,143,018				
	42-39	34-47	76-86	.469	4	18.0	2,123,721				
	45-36	31-50	76-86	.469	T3	16.0	2.166.691				
	48-33	29-52	77-85	.475	3	17.0	2,195,373				
	39-42	35-46	74-88	.457	4	18.0	2,459,742				
	39-42	29-52	68-94	.420	5	23.0	2,351,422				
	43-38	28-53	71-91	.438	4	33.0	2,138,491				
2018	31-50	35-46	66-96	.407	5	25.5	2,168,536				
	1991-1998-1	1686-2299-1	3677-4297-2	.461	_	_	89,871,159				
Blue—Padr	es Record										

	PADRES EXPANSION DRAFT SELECTIONS - OCTOBER 15, 1968											
No.	Name	Pos	Former Club	No.	Name	Pos	Former Club					
1.	Ollie Brown	OF	San Francisco	16.	Mike Corkins	RHP	San Francisco					
2.	Dave Giusti	RHP	St. Louis	17.	Tom Dukes	RHP	Houston					
3.	Dick Selma	RHP	New York Mets	18.	Rick James	RHP	Chicago Cubs					
4.	Al Santorini	RHP	Atlanta	19.	Tony Gonzalez	OF	Philadelphia					
5.	Jose Arcia	INF	Chicago Cubs	20.	Dave Roberts	LHP	Pittsburgh					
6.	Clay Kirby	RHP	Št. Louis	21.	Ivan Murrell	OF	Houston					
7.	Fred Kendall	С	Cincinnati	22.	Jim Williams	OF	Los Angeles					
8.	Jerry Morales	OF	New York Mets	23.	Billy McCool	LHP	Cincinnati					
9.	Naté Colbert	1B	Houston	24.	Roberto Pena	INF	Philadelphia					
10.	Zoilo Versalles	INF	Los Angeles Dodgers	25.	Al McBean	RHP	Pittsburgh					
11.	Frank Reberger	RHP	Chicago Cubs	26.	Rafael Robles	INF	San Francisco					
12.	Jerry DaVanon	INF	St. Louis Cardinals	27.	Fred Katawczik	LHP	Cincinnati					
13.	Larry Stahl	OF	New York Mets	28.	Ron Slocum	INF	Pittsburgh					
14.	Dick Kelley	LHP	Atlanta	29.	Steve Arlin	RHP	Philadelphia					
15.	Al Ferrara	OF	Los Angeles Dodgers	30.	Cito Gaston	OF	Atlanta					



#### **INTERLEAGUE PLAY RESULTS (1997-2018)**

AL OPPONENT	HOME	AWAY	OVERALL
Baltimore	3-7	4-3	7-10
Boston	3-6	3-6	6-12
Chicago	1-2	4-5	5-7
Cleveland		5-7	6-9
Detroit	6-6	0-3	6-9
Houston	0-3	1-2	1-6
Kansas City	8-4	1-2	9-6
Los Angeles		9-8	15-16
Minnesota	2-8	3-7	5-15
New York	5-4	1-5	6-9
Oakland	6-12	4-11	10-23
Seattle	26-27	25-28	51-55
Tampa Bay	0-3	6-9	6-12
Texas		9-13	18-23
Toronto	4-5	1-2	5-7
A.L. West	47-60	48-62	95-122
A.L. Central	18-22	13-24	31-46
A.L. East		15-25	30-50
TOTALS	80-107	76-111	156-218

2018	CATEGORY	ALL-TIME
7-13	RECORD	156-218
.227 (151-for-665)	TEAM BATTING AVG	.246 (3,123-for-12,682)
59	RUNS	1,454
3.0	RUNS PER GAME	3.9
16	HOME RUNS	328
9	SB	208
3.95 (78 ER, 177.2 IP)	4.39	(1,623 ER, 3,326.0 IP)
84	RUNS ALLOWED	1,792
26	HOME RUNS ALLOWED.	434

Single-game team run scored records in Interleague play:

MOST	RUNS SCORED	17	June 7,	1998 at	lexas	
MOST I	RUNS ALLOWED	16 (4x) last	September 12	2, 2017 a	at Minnesota	
MOST I	RUNS COMBINED	29Jur	ne 2, 2016 vs.	Seattle (	(16-13 SEA win)	

#### SAN DIEGO RAINOUTS & DELAYS

	SAN DIEC
DATE OF RAINOUT	OPPONENT
April 27, 1970	Montreal
April 14, 1971	Chicago-NL
May 7, 1971	Cincinnati
May 28, 1971	New York-NL
June 5, 1972	Pittsburgh
June 6, 1972	Pittsburgh
April 8, 1975	San Francisco
April 9, 1975	San Francisco
September 10, 1976 (DH)	Houston
May 8, 1977 (DH)	Montreal
April 15, 1978	San Francisco
April 28, 1980	Atlanta
April 29, 1980	Atlanta
April 20, 1983	Atlanta
May 12, 1998	New York-NL
April 4, 2006	San Francisco
July 19, 2015	Colorado
May 7, 2017	Los Angeles-N

DH - Doubleheader

The Padres played their second-ever doubleheader at Petco Park on September 2, 2017 vs. the Los Angeles Dodgers...the split doubleheader was scheduled to make up the game on May 7 that was rained out...it was the 88th doubleheader played at Petco Park and the second in which the Padres hosted the Dodgers, both of which San Diego swept.

#### **RAIN DELAYS AT PETCO PARK**

DATE
May 23, 2008
April 10, 2009
July 2, 2009 (bees)
September 30, 2010
April 8, 2011 (susp.)
May 14, 2015
September 20, 2016

OPPONENT
Cincinnati
San Francisco
Houston
Chicago-NL
Los Angeles-NL
Washington
Arizona

					ANNI	JAL RI	FCUB	ns v	S OPI	PONE	NTS							
	<b>'69</b>	'70	'71	'72	'73	'74	<sup>'75</sup>	'76	ʻ77	'78	·79	'80	'81	'82	'83	'84	'85	'86
Arizona Atlanta	5-13	9-9	7-11	11-6	6-12	1-17	11-7	8-10	7-11	10-8	12-6	— 6-12	6-9	7-11	9-9	11-7	11-7	6-12
Baltimore Boston	-	_		-	-	·	···	_	<i>'</i>	_	_	_	_	<i>-</i>	_	···	···	_
Chicago (AL)		_	_	_	_	_	_	_	_	_	_	_	_	_	_	_	_	_
Chicago (NL) Cincinnati	1-11 7-11	3-9 10-8	3-9 8-10	3-9 10-8	5-7 5-13	6-6 6-12	7-5 7-11	6-6 5-13	5-7 7-11	5-7 9-9	3-9 7-10	8-4 3-15	3-3 2-10	8-4 12-6	7-5 9-9	6-6 11-7	4-8 9-9	6-6 9-9
Cleveland Colorado	_	_	_	_	_	_	_	_	_	_	_	_	_	_	_	_	_	_
Detroit Houston	8-10	4-14	8-10	2-12	8-10	<del></del>	9-9	8-10	10-8	10-8	4-14	7-11	3-11	9-9	7-11	12-6	6-12	8-10
Kansas City Los Angeles (AL)	_	_	_	_	_	_	_	_	_	_	_	_	_	_	_	_	=	_
Los Angeles (NL) Miami	6-12	7-11	5-13	5-13	9-9	2-16	7-11	12-6	6-12	9-9	9-9	9-9	5-6	9-9	12-6	8-10	10-8	12-6
Milwaukee	_	_	_	_	_	_	_	_	_	_	=	_	_	_	_	_	_	_
Minnesota New York (AL)		_	Ξ	Ξ	_	_	_	=	_	_	_		_	_	_	_	_	_
New York (NL) Oakland	1-11	6-6	5-7 —	5-7 —	4-8	6-6	4-8 —	5-7 —	6-6	7-5 —	8-4	11-1	5-2 —	6-6	6-6	6-6	5-7 —	2-10
Philadelphia Pittsburgh	4-8 2-10	3-9 6-6	8-4 3-9	6-6 2-10	3-9 4-8	7-5 3-9	5-7 4-8	4-8 5-7	3-9 2-10	4-8 7-5	3-9 5-7	4-8 6-6	2-4 4-6	5-7 6-6	7-5 3-9	5-7 8-4	7-5 8-4	6-6 4-8
San Francisco Seattle	6-12	5-13	5-13	4-10	7-11	11-7	8-10	8-10	8-10	8-10	8-10	10-8	6-7	10-8	11-7	13-5	12-6	8-10
St. Louis Tampa Bay	4-8	4-8	4-8	4-8	4-8	5-7	4-8	4-8	8-4	9-3	4-8	7-5	3-7	4-8	6-6	7-5	4-8	5-7
Texas	_	_	_	_	_	_	_	_	_	_	_	_	_	_	_	_	_	_
Toronto Washington	8-4	6-6	5-6	6-6	5-7	6-6	5-7	8-4	7-5	6-6	5-7	2-10	2-4	5-7	4-8	5-7	7-5	8-4
Arizona	<b>'87</b>	<b>'88</b>	'89 —	<b>'90</b>	'91 —	'92	'93	'94	<b>'95</b>	'96	'97	<b>'98</b> 9-3	<b>'99</b> 2-11	<b>'00</b> 4-9	<b>'01</b> 7-12	<b>'02</b> 7-12	<b>'03</b> 10-9	<b>'04</b> 12-7
Atlanta Baltimore	12-6	10-8	11-7	10-8	7-11	5-13	4-9	1-6	2-5	4-9	3-8	9-3 4-5	4-5	1-8	3-3	3-3	1-6	3-3
Boston	=	=	_	=	=	=	_	_	=	=	_	=	=	_	=	1-2 1-2	_	1-2
Chicago (AL) Chicago (NL)	3-9	4-8	4-8	4-8	8-4	7-5	4-8	3-6	7-5	6-6	5-6	4-5	3-6	5-3	4-2	4-2	1-2 2-4	2-4
Cincinnati Cleveland	6-12	8-10	9-9	9-9	10-8	7-11	4-9	2-8	6-3	3-9	6-5	11-1	3-6	5-4 —	4-2	1-5	3-3 1-2	4-2
Colorado Detroit	_	=	_	_	_	_	7-6 —	5-5 —	4-9	5-8	8-4	7-5 —	9-4	6-7	10-9	8-11	7-12 1-2	9-10
Houston Kansas City	13-5	12-6	10-8	14-4	12-6	11-7	5-8	5-5	4-7	6-6	5-6	4-5 —	1-8	7-2	6-3	2-4 1-2	3-3	4-2 3-0
Los Angeles (AL) Los Angeles (NL)	7-11	 11-7	 12-6	9-9	8-10	9-9	— 4-9	<del>-</del>	6-7	— 8-5	2-2 7-5	2-1 7-5	3-0 9-3	1-2 5-8	1-2 10-9	9-10	— 11-8	9-10
Miami Milwaukee		_	_	_	_	_	5-7	1-5	2-3	9-3	6-5	5-4 6-3	6-3 5-3	7-2 7-2	4-3 5-1	1-5 1-5	1-5 1-5	2-4 4-2
Minnesota	_	_	_	_	_	_	_	_	_	_	_	_	_	_	_	1-2	1-2	1-2
New York (AL) New York (NL)	4-8	5-7	7-5	7-5	5-7	8-4	7-5	6-6	7-6	10-3	6-5	5-4	2-7	6-3	5-1	4-3	3-3	3-3
Oakland Philadelphia	4-8	7-4	10-2	5-7	3-9	9-3	6-6	8-4	6-6	8-4	1-3 4-7	8-1	2-1 3-6	0-3 5-2	1-2 2-5	4-2	3-4	1-5
Pittsburgh San Francisco	4-8 5-13	4-8 8-10	9-3 8-10	2-10 7-11	5-7 11-7	7-5 11-7	3-9 3-10	3-3 5-2	8-4 6-7	9-4 11-2	6-5 4-8	4-5 8-4	6-3 5-7	2-7 5-7	4-2 5-14	4-2 5-14	2-4 5-14	3-3 12-7
Seattle St. Louis	4-8	6-6	2-10	3-9	9-3	4-8	7-5	4-2	7-5	4-8	3-1 5-6	2-2 6-3	4-2 2-7	3-3 0-9	2-4 1-5	2-1 1-5	4-2 2-4	2-1 2-4
Tampa Bay Texas	=	=	_	=	=	=	=	=	=	=	2-2	1-2	2-1	1-2	 2-1	2-1	=	0-3
Toronto Washington	 3-9	— 8-4	— 7-5	 5-7	— 6-6	— 4-8	 2-10	0-12	 5-7	— 8-4	3-8	 4-4	— 3-5	— 6-3	3-3	 4-3	 2-4	1-2 6-1
-	'05	'06	'07	'08	'09	'10	'11	'12	'13	'14	'15	'16	'17	<b>'18</b>				
Arizona Atlanta	9-10 5-1	10-9 2-7	8-10 2-5	8-10 1-5	7-11 3-3	10-8 2-4	7-11 5-4	11-7 3-4	12-7 5-1	7-12 4-3	10-9 5-2	9-10 2-4	8-11 2-5	7-12 3-4				
Baltimore Boston	_	_	1-2 1-2	_	_	2-1	 2-1	_	2-2 0-3	=	=	1-3 1-2	=	_				
Chicago (AL) Chicago (NL)	1-2 3-4	 7-0	 5-3	 2-5	 5-4	 5-3	 3-3	3-3	4-3	2-1 4-3	3-3	 2-4	1-2 4-2	 2-5				
Cincinnati Cleveland	2-4 1-2	4-2	4-2	3-4 1-2	6-1	4-2	2-4	2-6	3-3	5-1 1-2	4-2	4-3	4-3 2-1	4-3				
Colorado	11-7 0-3	9-10	8-11	9-9	8-10	6-12	9-9	10-8	7-12	9-10	12-7	9-10	7-12	8-11				
Detroit Houston	3-4	3-3	3-4	3-3	1-6	5-2	5-3	5-3		<u> </u>			<u> </u>	1-2				
Kansas City Los Angeles (AL)	=	2-1	_	_	0-3	_	3-0	2-1	_	1-2	0-3 2-1	_	1-2	0-3				
Los Angeles (NL) Miami	7-11 4-2	13-5 3-3	10-8 4-3	7-11 2-4	8-10 2-4	10-8 6-3	5-13 7-0	7-11 1-5	8-11 4-3	7-12 4-3	5-14 5-2	8-11 3-3	6-13 1-5	5-14 5-2				
Milwaukee Minnesota	4-3 2-1	3-4	5-2	3-4 0-3	4-2	4-3	2-3 0-3	4-5	4-3	3-3 1-3	2-5	4-3	2-5 1-3	2-4				
New York (AL) New York (NL)	 2-4	 2-5	<u>-</u> 4-2	0-3 5-2	 5-2	3-3	3-4	3-4	2-1 3-4	3-3	 4-2	2-1 3-4	4-3	 2-4				
Oakland Philadelphia	0-6	2-1 4-2	3-4	2-4	1-2 2-5	2-5	1-7	1-2 3-4	2-4	3-4	1-3 1-5	2-5	5-1	0-4 3-3				
Pittsburgh San Francisco	4-3 12-6	5-1 7-12	6-1 14-4	4-3 1-6	4-3 10-8	6-0 12-6	4-2 6-12	5-1 6-12	4-3 8-11	3-3 10-9	2-5 8-11	3-3 8-11	3-3 12-7	4-3 8-11				
Seattle	3-3	1-5	2-4	1-5	2-4	4-2	1-5	5-1	2-2	2-2	1-3	1-3	_	4-0				
St. Louis Tampa Bay	4-3 —	4-2	3-4 2-1	5-13 —	1-6	3-4 2-1	3-3 — —	3-3	2-4 0-3	3-4	4-3	1-6 0-3	3-4	4-3				
Texas Toronto	_	2-1	_		2-1	1-2	_	0-3	2-1	_	3-3	1-2	1-3	2-4				
Washington	5-1	5-1	4-2	5-1	4-2	3-3	3-4	2-3	2-5	3-4	2-5	4-3	2-5	2-4				



	PADRES ALL-TIME VS. OPPONENTS										
TEAM	HOME	AWAY	OVERALL	TEAM	HOME	AWAY	OVERALL				
Arizona	107-81	67-119	174-200 (.465)	Milwaukee	39-29	36-41	75-70 (.517)				
Atlanta	152-163	123-189	275-352 (.439)	Minnesota	2-8	3-7	5-15 (.250)				
Baltimore	3-7	4-3	7-10 (.412)	New York (NL)	135-113+	112-129	247-242 (.505)				
Boston	3-6	3-6	6-12 (.500)	New York (AL)	5-4	1-5	6-9 (.400)				
Chicago (AL)	1-2	4-5	5-7 (.417)	Oakland	6-12	4-11	10-23 (.303)				
Chicago (NL)	119-123	101-142	229-265 (.464)	Philadelphia	111-127	102-140	215-268 (.491)				
Cincinnati	156-15	132-179-1	288-337-1 (.461)	Pittsburgh	113-128	110-130	220-255 (.463)				
Cleveland	1-2	5-7	6-9 (.400)	San Francisco	215-213	183-241	398-454 (.467)				
Colorado	113-107^	94-121	207-228 (.476)	Seattle	26-27	25-28	51-55 (.481)				
Detroit	6-6	0-3	6-9 (.400)	St. Louis	116-125*	82-161	198-286 (.409)				
Houston	160-141	123-173	283-314 (.474)	Tampa Bay	0-3	6-9	6-12 (.333)				
Kansas City	8-4	1-2	9-6 (.600)	Texas	9-10	9-13	18-23 (.439)				
LA Angels	6-8	9-8	15-16 (.484)	Toronto	4-5	1-2	5-7 (.417)				
LA Dodgers	209-217-1%	184-247	393-464-1 (.459)	Washington	118-126	107-129	225-255 (.469)				
Miami	48-43	52-48	100-91 (.524)	· ·			` '				

Includes a 2-1 record at Monterrey Stadium in Monterrey, MEX, August 16-18, 1996
 Includes a 1-2 record at Aloha Stadium in Honolulu, HI, April 19-20, 1997
 Includes an 0-1 record at Monterrey Stadium in Monterrey, MEX, April 4, 1999
 Includes an 2-1 record at Monterrey Stadium in Monterrey, MEX, May 4-6, 2018

ALL-TIME HOME ATTENDANCE RECORDS									
	ATT.	OPP.	DATE						
Single Game—Day	61,277	SF	April 10, 2001						
Single Game—Night	61,674	ARI	April 24, 1999						
Doubleheader	43,473	PHI	June 13, 1976						
Opening Day/Night	61,277	SF	April 10, 2001						
Special Events:									
All-Star Game	59,372	AL vs. N	L July 14, 1992						
Division Series	65,235	HOU (Ga	ame 3) October 3, 1998						
NL Championship Series	65,042	ATL (Ga	me 4) October 11, 1998						
World Series	65,427	NYY (Ga	me 4) October 21, 1998						
4-Game Series	197,225	LAD	September 19-22, 1996						
3-Game Series	165,929	NYY	June 21-23, 2002						
2-Game Series	81,037	SF	April 15-16, 1985						
Memorial Day	41,414	CHC	May 29, 2017						
Independence Day	61,148	COL	July 4, 1998						
Labor Day	36,535	STL	September 3, 2001						
Week Night (Non-holiday)	54,490	SF	(Monday) April 15, 1985						
Week Day (Non-Opening Day)	47,482	LAD	(Thursday) June 27, 1985						
Friday Night	60,918	SEA	June 15, 2001						
Saturday Day	60,021	NYY	June 22, 2002						
Saturday Night	61,674	ARI	April 24, 1999						
Sunday	60,103	COL	* October 7, 2001						
Road Game (Largest)	63,661	at COL	June 20, 1993						
Road Game (Smallest)	987	at SF	April 14, 1975						
Home Game (Smallest)	1,413	HOU	September 11, 1973						

SEASON RECORDS								
RK	YEAR	HOME ATT.						
1.	2004	3,016,752						
2.	2005	2,869,787						
3.	2007	2,790,074						
4.	2006	2,659,757						
5.	1998	2,555,901						
6.	1999	2,523,538						
7.	2015	2,459,742						
8.	2008	2,427,535						
9.	2000	2,423,149						
10.	2001	2,378,116						

	TOP 10 AT PETCO PARK										
RK	DATE	OPP.	ATT.								
1.	3/30/14	LAD	45,567								
2.	4/6/09	LAD	45,496								
3.	9/30/04	SF	45,389								
4.	5/16/15	WSH	45,282								
5.	4/9/15	SF	45,149								
6.	3/31/08	HOU	44,965								
7.	9/25/04	ARI	44,863								
8.	8/22/15	STL	44,816								
9.	3/29/18	MIL	44,649								
10.	8/8/15	PHI	44,567								

<sup>\*</sup>Tony Gwynn's final game

SEASONS WITH THE MOST							
SUPERLATIVES	NO.	YEAR (S)					
Most Sellouts	24	2004					
Most Crowds in Excess of 30,000	70	2004					
Most Crowds in Excess of 40,000	24	2004, 2007					
Most Crowds in Excess of 50,000*	11	1999					
Most Crowds in Excess of 60,000*	7	2001					

<sup>\*</sup>Prior to moving to Petco Park; set at Qualcomm Stadium

TOP SERIES AT PETCO PARK							
THREE-GAME SERIES							
RK	DATES	DAYS	OPP.	ATT.			
1.	6/22-24/07	Fri-Sun	BOS	133,311			
2.	8/2-4/13	Fri-Sun	NYY	131,812			
3.	4/24-26/15	Fri-Sun	LAD	130,765			
4.	4/27-29/07	Fri-Sun	LAD	130,448			
5.	7/30-8/1/04	Fri-Sun	LAD	130,334			

FOUR-GAME SERIES									
RK	DATES	DAYS	OPP.	ATT.					
1.	4/9-12/15	Thurs-Sun	SF	168,171					
2.	7/14-17/05	Thurs-Sun	ARI	164,395					
3.	7/26-29/04	Mon-Thurs	SF	160,942					
4.	6/2-5/05	Thurs-Sun	CHI	155,762					
5.	4/7-10/05	Thurs-Sun	PIT	154,789					

	OPENING DAY HISTORY						
April 9 1060	April 7 1970	April 6 1971	April 15 1972				
April 8, 1969 HOUSTON 1	April 7, 1970 ATLANTA 3	April 6, 1971 SAN FRANCISCO 4	April 15, 1972 ATLANTA 5				
SAN DIEGO 2	SAN DIEGO 8	SAN DIEGO 0	SAN DIEGO 6				
Attendance-23,370	Attendance-28,215	Attendance-34,554	Attendance-16,555				
Rafael RoblesSS	Tommy DeanSS	Dave Campbell 2B	Enzo HernandezSS				
Roberto Pena2B	Van Kelly3B	Larry Stahl LF	Derrel Thomas2B				
Tony GonzalezCF	Ollie BrownRF	Clarence GastonCF	Leron LeeLF				
Ollie BrownRF	Nate Colbert1B	Nate Colbert 1B	Nate Colbert1B				
Bill Davis1B	Clarence GastonCF	Ollie BrownRF	Larry StahlRF				
Larry Stahl LF	Jerry MoralesLF	Ed Spiezio 3B	Jose MoralesCF				
Ed Spiezio	Dave Campbell 2B	Chris CannizzaroC	Bob BartonC				
Chris CannizzaroC Dick SelmaRHP	Chris Cannizzaro C Pat Dobson RHP	Tommy DeanSS Tom PhoebusRHP	Dave Campbell 3B Clay Kirby RHP				
April 6, 1973	April 5, 1974	April 10, 1975	April 9, 1976				
LOS ANGELES 2	SAN DIEGO 0	SAN FRANCISCO 2	ATLANTA 2				
SAN DIEGO 4	LOS ANGELES 8	SAN DIEGO 0	SAN DIEGO 8				
Attendance-32,019	Attendance-31,556	Attendance-17,670 (10 inn.)	Attendance-44,728				
Enzo HernandezSS	Bobby TolanRF	Bobby TolanLF	John GrubbLF				
John GrubbCF	Glenn Beckert2B	Tito Fuentes2B	Tito Fuentes2B				
Leron Lee LF	John GrubbCF	Dave WinfieldRF	Willie DavisCF				
Nate Colbert 1B	Willie McCovey1B	Willie McCovey1B	Dave WinfieldRF				
Clarence GastonRF	Nate Colbert LF	John GrubbCF	Mike Ivie1B				
Dave Hilton3B	Fred KendallC	Glenn Beckert3B	Doug Rader 3B				
Dave Roberts2B	Dave Hilton	Randy HundleyC	Hector TorresSS				
Bob DavisC	Enzo HernandezSS	Enzo HernandezSS	Bob DavisC				
Clay KirbyRHP	Bill GreifRHP	Randy JonesLHP	Randy JonesLHP				
April 6, 1977 SAN DIEGO 3	April 7, 1978 SAN DIEGO 3	April 5, 1979 SAN DIEGO 4	April 10, 1980 SAN FRANCISCO 4				
CINCINNATI 5	SAN FRANCISCO 2	LOS ANGELES 3	SAN DIEGO 6				
Attendance-51,869	Attendance-36,131	Attendance-46,536	Attendance-29,535				
Gene Richards LF	Gene Richards 1B	Gene RichardsCF	Ozzie SmithSS				
Mike Champion2B	Derrel Thomas2B	Ozzie SmithSS	Dave Cash2B				
Dave WinfieldRF	Oscar Gamble LF	Mike Hargrove1B	Gene RichardsLF				
George HendrickCF	Dave WinfieldRF	Dave WinfieldRF	Dave WinfieldRF				
Gene TenaceC	George HendrickCF	Jerry Turner LF	Jerry MumphreyCF				
Mike Ivie1B	Gene TenaceC	Barry Evans3B	Gene Tenace1B				
Doug Rader 3B	Bill Almon3B	Gene TenaceC	Bill FaheyC				
Bill AlmonSS	Ozzie SmithSS	Fernando Gonzalez2B	Aurelio Rodriguez3B				
Randy JonesLHP	Gaylord PerryRHP	Gaylord PerryRHP	Randy JonesLHP				
April 9, 1981	April 6, 1982	April 5, 1983	April 3, 1984				
SAN DIEGO 4 SAN FRANCISCO 1	ATLANTA 1 SAN DIEGO 0	SAN DIEGO 16 SAN FRANCISCO 13	PITTSBURGH 1 SAN DIEGO 5				
SAN FRANCISCO 1 Attendance-54,520 (12 inn.)	SAN DIEGO 0 Attendance-30,188	SAN FRANCISCO 13 Attendance-49,519	Attendance-44,553				
Gene RichardsLF	Gene RichardsLF	Gene RichardsLF	Alan Wiggins2B				
Ozzie SmithSS	Juan Bonilla2B	Juan Bonilla2B	Tony GwynnRF				
Rupert JonesCF	Garry TempletonSS	Steve Garvey1B	Graig Nettles3B				
Luis Salazar3B	Ruppert JonesCF	Terry KennedyC	Steve Garvey1B				
Randy Bass1B	Sixto LezcanoRF	Sixto LezcanoRF	Terry KennedyC				
Dave EdwardsRF	Terry KennedyC	Ruppert JonesCF	Carmelo Martinez LF				
Terry KennedyC	Luis Salazar3B	Garry TempletonSS	Kevin McReynoldsCF				
Juan Bonilla2B	Broderick Perkins 1B	Luis Salazar3B	Garry TempletonSS				
John CurtisLHP	Juan EichelbergerRHP	Tim LollarLHP	Eric ShowRHP				
April 9, 1985 SAN DIEGO 3	April 7, 1986 SAN DIEGO 1	April 6, 1987 SAN DIEGO 3	April 5, 1988 SAN DIEGO 3				
SAN FRANCISCO 4 Attendance-52,714	LOS ANGELES 2 Attendance-49,444	SAN FRANCISCO 4 Attendance-52,020 (12 inn.)	HOUSTON 6 Attendance-39,906				
Jerry DavisLF	Bip Roberts2B	Marvell WynneCF	Stan JeffersonCF				
Mario Ramirez 2B	Tony GwynnRF	Garry TempletonSS	Tony GwynnRF				
Tony GwynnRF	Kevin McReynoldsCF	Tony GwynnRF	Keith Moreland LF				
Steve Garvey1B	Steve Garvey1B	Carmelo Martinez LF	John Kruk 1B				
Kevin McReynoldsCF	Carmelo Martinez LF	Kevin Mitchell3B	Randy Ready2B				
Terry KennedyC	Garry TempletonSS	Steve Garvey1B	Benito SantiagoC				
Jerry Royster 3B	Terry KennedyC	Benito SantiagoC	Chris Brown 3B				
Garry TempletonSS	Jerry Royster 3B	Joey Cora2B	Garry TempletonSS				
LaMarr HoytRHP	Eric ShowRHP	Eric ShowRHP	Ed WhitsonRHP				

# **S**

# HISTORY & RECORDS

### OPENING DAY HISTORY

April 3, 1989	April 9, 1990	April 9, 1991	April 6, 1992
SAN FRANCISCO 5	SAN DIEGO 2	SAN FRANCISCO 4	SAN DIEGO 4
SAN DIEGO 3	LOS ANGELES 4	SAN DIEGO 7	CINCINNATI 3
Attendance-52,763	Attendance-48,686	Attendance-48,089	Attendance-55,356
Roberto Alomar2B	Bip Roberts3B	Bip Roberts2B	Tony FernandezSS
Tim Flannery3B	Roberto Alomar2B	Tony FernandezSS	Tony GwynnRF
Tony GwynnCF	Tony GwynnRF	Tony GwynnRF	Gary Sheffield3B
Jack Clark1B	Jack Clark1B	Fred McGriff1B	Fred McGriff1B
Carmelo Martinez LF	Joe CarterCF	Benito SantiagoC	Benito SantiagoC
John KrukRF	Fred Lynn LF	Jack ClarkLF	Jerald Clark LF
Benito SantiagoC	Benito SantiagoC	Jim Presley3B	Darrin JacksonCF
Garry TempletonSS	Garry TempletonSS	Shawn AbnerCF	Kurt Stillwell2B
Eric ShowRHP	Bruce HurstLHP	Ed WhitsonRHP	Bruce HurstLHP
April 6, 1993	April 4, 1994	April 26, 1995	April 1, 1996
SAN DIEGO 4	ATLANTA 4	HOUSTON 10	SAN DIEGO 4
PITTSBURGH 9	SAN DIEGO 1	SAN DIEGO 2	CHICAGO 5
Attendance-44,103	Attendance-42,251	Attendance-38,124	Attendance-38,734 (10 inn.)
Tony GwynnRF	Bip Roberts2B	Bip RobertsLF	Rickey Henderson LF
Jeff Gardner2B	Ricky GutierrezSS	Steve FinleyCF	Steve FinleyCF
Gary Sheffield3B	Tony GwynnRF	Tony GwynnRF	Tony GwynnRF
Fred McGriff1B	Phil Plantier LF	Eddie Williams1B	Ken Caminiti 3B
Phil Plantier LF	Derek BellCF	Ken Caminiti3B	Wally Joyner1B
Derek BellCF	Archi Cianfrocco3B	Andujar CedenoSS	Brad Ausmus C
Dan WaltersC	Dave Staton1B	Jody Reed2B	Andujar CedenoSS
Craig ShipleySS	Brad AusmusC	Brad AusmusC	Jody Reed2B
Andy BenesRHP	Andy BenesRHP	Andy BenesRHP	Andy AshbyRHP
April 1, 1997	March 31, 1998	April 4, 1999-Monterrey, Mex	April 3, 2000
NEW YORK 5	SAN DIEGO 10	COLORADO 8	SAN DIEGO 1
SAN DIEGO 12	CINCINNATI 2	SAN DIEGO 2	NEW YORK 2
Attendance-43,005	Attendance-54,578	Attendance-27,104	Attendance-52,308
Quilvio Veras2B	Quilvio Veras2B	Quilvio Veras2B	Al MartinLF
Tony GwynnRF	Steve FinleyCF	Reggie SandersLF	Damian JacksonSS
Steve FinleyCF	Tony GwynnRF	Tony GwynnRF	Tony GwynnRF
Ken Caminiti 3B	Ken Caminiti 3B	Wally Joyner1B	Phil Nevin 3B
Greg Vaughn LF	Greg Vaughn LF	Greg MyersC	Ryan Klesko 1B
Wally Joyner 1B	Wally Joyner 1B	George Arias3B	Bret Boone2B
John FlahertyC	Carlos HernandezC	Ruben RiveraCF	Ruben RiveraCF
Chris GomezSS	Chris GomezSS	Chris GomezSS	Carlos HernandezC
Joey HamiltonRHP	Kevin BrownRHP	Andy AshbyRHP	Sterling HitchcockLHP
April 2, 2001	April 1, 2002	March 31, 2003	April 5, 2004
SAN DIEGO 2	SAN DIEGO 0	SAN FRANCISCO 5	SAN DIEGO 8
SAN FRANCISCO 3	ARIZONA 2	SAN DIEGO 2	LOS ANGELES 2
Attendance-40,930	Attendance-47,025	Attendance-61,707	Attendance-53,850
Damian Jackson2B	D'Angelo Jimenez2B	Mark Loretta2B	Sean Burroughs3B
Mark KotsayCF	Mark KotsayCF	Mark KotsayCF	Mark Loretta 2B
Ryan Klesko 1B	Ron Gant LF	Rondell White LF	Brian GilesRF
Phil Nevin 3B	Phil Nevin 1B	Ryan Klesko1B	Phil Nevin 1B
Tony GwynnRF	Bubba TrammellRF	Xavier NadyRF	Ryan Klesko LF
Mike DarrLF	Deivi CruzSS	Sean Burroughs3B	Jay PaytonCF
Wiki GonzalezC	Wiki GonzalezC	Gary BennettC	Ramon Hernandez
Chris GomezSS	Ramon Vazquez	Ramon VazquezSS	Khalil GreeneSS Brian LawrenceRHP
Woody WilliamsRHP	Kevin JarvisRHP	Brian LawrenceRHP	Brian LawrenceRHP
April 4, 2005	April 3, 2006	April 3, 2007	March 31, 2008
SAN DIEGO 10	SAN FRANCISCO 1	SAN DIEGO 7	HOUSTON 0
COLORADO 12	SAN DIEGO 6	SAN FRANCISCO 0	SAN DIEGO 4
Attendance-47,661	Attendance-43,767	Attendance-42,773	Attendance-44,965
Khalil GreeneSS	Dave RobertsCF	Marcus Giles2B	Brian GilesRF
Mark Loretta2B	Eric YoungLF	Brian GilesRF	Tadahito Iguchi 2B
Brian GilesRF	Brian GilesRF	Mike CameronCF	Kevin Kouzmanoff 3B
Phil Nevin 1B	Mike PiazzaC	Adrian Gonzalez1B	Adrian Gonzalez1B
Ryan Klesko LF	Adrian Gonzalez1B	Josh BardC	Scott HairstonCF
Ramon HernandezC	Khalil GreeneSS	Khalil GreeneSS	Khalil GreeneSS
Xavier NadyCF	Vinny Castilla3B	Kevin Kouzmanoff 3B	Josh BardC
Sean Burroughs3B	Josh Barfield2B	Jose Cruz JrLF	Paul McAnultyLF
Woody Williams RHP	Jake PeavyRHP	Jake PeavyRHP	Jake PeavyRHP

OPENING DAY HISTORY						
April 6, 2009	April 5, 2010	March 31, 2011	April 5, 2012			
LOS ANGELES 4	SAN DIEGO 3	SAN DIEGO 5				
SAN DIEGO 1	ARIZONA 6	ST. LOUIS 3	SAN DIEGO 3			
Attendance-45,496  Jody GerutCF	Attendance-49,059 Tony GwynnCF	Attendance-46,368	Attendance-42,941			
		Will VenableRF	Cameron MaybinCF			
David Eckstein2B	David Eckstein2B	Jason BartlettSS	Chris DenorfiaRF			
Brian GilesRF	Adrian Gonzalez1B	Orlando Hudson2B	Chase Headley3B			
Adrian Gonzalez1B	Kyle BlanksLF	Brad Hawpe1B	Jesus GuzmanLF			
Kevin Kouzmanoff3B	Chase Headley3B	Ryan Ludwick LF	Nick HundleyC			
Chase HeadleyLF	Will VenableRF	Chase Headley3B	Yonder Alonso 1B			
Henry BlancoC	Nick HundleyC	Cameron MaybinCF	Orlando Hudson 2B			
Luis RodriguezSS	Everth CabreraSS	Nick HundleyC	Jason BartlettSS			
Jake PeavyRHP	Jon GarlandRHP	Tim Stauffer RHP	Edinson VolquezRHP			
April 1, 2013	March 30, 2014	April 6, 2015	April 4, 2016			
SAN DIEGO 2	LOS ANGELES 1	SAN DIEGO 3	SAN DIEGO 0			
NEW YORK 11	SAN DIEGO 3	LOS ANGELES 6	LOS ANGELES 15			
Attendance-41,053	Attendance-45,567	Attendance-53,518	Attendance-44,317  Jon JayCF			
Chris DenorfiaRF	Everth CabreraSS	Wil MyersCF	Jon JayCF			
Everth CabreraSS	Chris DenorfiaRF	Derek NorrisC	Derek NorrisC			
Yonder Alonso 1B	Chase Headley 3B	Matt KempRF	Matt KempRF			
Carlos Quentin LF	Jedd Gyorko 2B	Justin UptonLF	Wil Myers1B			
Jedd Gyorko 2B	Yonder Alonso 1B	Will Middlebrooks 3B	Alexei RamirezSS			
Nick HundleyC	Tommy Medica LF	Jedd Gyorko2B	Yangervis Solarte3B			
Cameron MaybinCF	Will VenableCF	Yonder Alonso 1B	Melvin Upton JrLF			
Cody Ransom3B	Rene RiveraC	Clint BarmesSS	Cory Spangenberg 2B			
Edinson VolquezRHP	Andrew CashnerRHP	James Shields RHP	Tyson RossRHP			
April 3, 2017	March 29, 2018					
SAN DIEGO 3	SAN DIEGO 1					
LOS ANGELES 14	MILWAUKEE 2					
Attendance-53 701	Attendance-44 649					

Attendance-44,649

Manuel Margot......CF

Wil Myers.....RF

Eric Hosmer......1B

Jose Pirela.....LF

Carlos Asuaje ...... 2B Chase Headley ...... 3B

Freddy Galvis. .....SS Austin Hedges ..... C

Clayton Richard.....LHP

Attendance-53,701

Manuel Margot.....CF

Wil Myers.....1B

Yangervis Solarte ......2B

Hunter Renfroe .....RF

Ryan Schimpf......3B

Austin Hedges ......C Erick Aybar.....SS

Jhoulys Chacin ..... RHP Travis Jankowski ..... LF

OPENING DAY STARTERS							
YEAR	STARTER	YEAR	STARTER	YEAR	STARTER		
1969:	Dick Selma, RHP	1986:	Eric Show, RHP	2003:	Brian Lawrence, RHP		
1970:	Pat Dobson, RHP	1987:	Eric Show, RHP	2004:	Brian Lawrence, RHP		
1971:	Tom Phoebus, RHP	1988:	Ed Whitson, RHP	2005:	Woody Williams, RHP		
1972:	Clay Kirby, RHP	1989:	Eric Show, RHP	2006:	Jake Peavy, RHP		
1973:	Clay Kirby, RHP	1990:	Bruce Hurst, LHP	2007:	Jake Peavy, RHP		
1974:	Bill Greif, RHP	1991:	Ed Whitson, RHP	2008:	Jake Peavy, RHP		
1975:	Randy Jones, LHP	1992:	Bruce Hurst, LHP	2009:	Jake Peavy, RHP		
1976:	Randy Jones, LHP	1993:	Andy Benes, RHP	2010:	Jon Garland, RHP		
1977:	Randy Jones, LHP	1994:	Andy Benes, RHP	2011:	Tim Stauffer, RHP		
1978:	Gaylord Perry, RHP	1995:	Andy Benes, RHP	2012:	Edinson Volquez, RHP		
1979:	Gaylord Perry, RHP	1996:	Andy Ashby, RHP	2013:	Edinson Volquez, RHP		
1980:	Randy Jones, LHP	1997:	Joey Hamilton, RHP	2014:	Andrew Cashner, RHP		
1981:	John Curtis, LHP	1998:	Kevin Brown, RHP	2015:	James Shields, RHP		
1982:	Juan Eichelberger, RHP	1999:	Andy Ashby, RHP	2016:	Tyson Ross, RHP		
1983:	Tim Lollar, LHP	2000:	Sterling Hitchcock, LHP	2017	Jhoulys Chacin, RHP		
1984:	Eric Show, RHP	2001:	Woody Williams, RHP	2018	Clayton Richard, LHP		
1985:	LaMarr Hoyt, RHP	2002:	Kevin Jarvis, RHP				

#### LATE NIGHT IN PHILADELPHIA

The Padres made Major League history on July 2 (and 3), 1939 in Philadelphia with a two-night doubleheader that concluded at 4:40 a.m. the following morning. The start of the first game, scheduled for 4:35 p.m., was delayed by one hour and 10 minutes by rain. During the game, there were two more delays that totaled four hours and 44 minutes before play was resumed just before midnight. After five hours and 54 minutes of rain delays and a game time of 2:34, Game 1, a 5-2 Padres win, concluded at 1:03 a.m. Game 2 started at 1:28 a.m. and went 10 innings before the Phillies won 6-5. The game-winning run crossed the plate at 4:40 a.m. It is the latest a Major League game has ever ended. The previous mark was 3:55 a.m. when the Mets and Braves played into the wee hours on July 4-5, 1985.



#### **OPENING DAY HISTORY**

The Padres are 21-29 on Opening Day; 13-11 in season openers played in San Diego, 8-17 on the road and 0-1 in season openers played at a neutral site (an 8-2 loss to the Colorado Rockies in 1999 in Monterrey, Mexico).

The Padres are 25-25 in home openers. They have opened the season at home 24 times but only 14 times since 1985. They were 9-7 in season openers in Mission Valley at Qualcomm Stadium.

YEAR	OPPONENT	RESULT	ATTENDAN
1969*	Houston	W, 2-1	23,370
1970*	Atlanta	W, 8-3	25,215
1971*	San Francisco	L, 0-4	34,554
1972*	Atlanta	W, 6-5	16,655
1973*	Los Angeles	W, 4-2	32,019
1974	Houston	L, 5-9	39,083
1975*	San Francisco	L, 0-2 (10) W, 8-2	17,670
1976*	Atlanta	W, 8-2	44,728
1977	San Francisco	W, 4-3	46,375
1978	San Francisco	L, 2-3	45,901
1979	Cincinnati	L, 2-4	44,858
1980*	San Francisco	W, 6-4	29,535
1981	Cincinnati	L, 1-7	36,391
1982*	Atlanta	L, 0-1	30,188 45,397
1983	San Francisco	L, 5-6	45,397
1984*	Pittsburgh	W, 5-1	44,553
1985	San Francisco	W, 8-3	54,490
1986	Cincinnati	W, 4-3 (11)	52,934
1987	San Francisco	L, 6-13	48,686
1988	Los Angeles	W, 5-3	52,395
1989*	San Francisco	L, 3-5	52,763
1990	Los Angeles	L, 0-1	54,098
1991*	San Francisco	W, 7-4	48,089
1992	Los Angeles	W, 7-4 L, 3-6	51,280
1993	Pittsburgh	L, 2-4	46,192
1994*	Atlanta	L, 1-4 L, 2-10	42,251
1995*	Houston		38,124
1996	Florida	W, 9-2	44,470
1997*	New York (NL)	W, 12-5	43,005
1998	Cincinnati	W, 3-2 (10)	55,454
1999^	Colorado	L, 2-8	27,104
2000	Arizona	L, 4-8	60,021
2001	San Francisco	L, 6-11	61,277
2002	Arizona	W, 8-0	59,103
2003*	San Francisco	L, 2-5	61,707
2004+	San Francisco	W, 4-3 (10)	41,400
2005	Pittsburgh	W, 1-0 (12)	43,538
2006*	San Francisco	W, 6-1	43,767
2007	Colorado	L, 3-4	44,267
2008*	Houston	W, 4-0	44,965
2009*	Los Angeles (NL)	L, 1-4 W, 17-2	45,496
2010	Atlanta	W, 17-2	42,843
2011	San Francisco	W, 3-1	43,146
2012*	Los Angeles (NL)	L, 3-5	42,941
2013	Los Angeles (NL)	VV, 9-3	44,436
2014*	Los Angeles (NL)	W, 3-1	45,567
2015	San Francisco	L, 0-1 (12)	45,149
2016	Los Angeles (NL)	L, 0-15	44,317
2017	San Francisco	W, 7-6	43,441
2018*	Milwaukee	L, 1-2	44,649

YEAR (#)         STARTERS           1969 (1):         Rafael Robles, SS           1970 (2):         Van Kelly, SS           Jerry Morales, LF         Jerry Morales, LF           1972 (1):         Derrel Thomas, 2B           1973 (3):         Bob Davis, C           John Grubb, CF         Dave Hilton, 3B           Bill Almon, SS         Mike Champion, 2B           Gene Richards, LF         1978 (1):           1978 (1):         Ozzle Smith, SS           1979 (1):         Barry Evans, 3B           1981 (2):         Randy Bass, 1B           Juan Bonilla, 2B         Juan Bonilla, 2B           1984 (1):         Carmelo Martinez, LF           1985 (1):         Gerry Davis, LF           1986 (1):         Bip Roberts, 2B           1987 (2):         Joey Cora, 2B           1988 (1):         Jeff Gardner, 2B           1987 (2):         Joey Cora, 2B           1988 (1):         Dave Staton, 1B           2002 (1):         Ramon Vazquez, 3B           2003 (1):         Xavier Nady, RF           2004 (1):         Klalli Greene, SS           2006 (1):         Josh Barfield, 2B           2007 (1):         Kevin Kouzmanoff, 3B           2012 (1): <th colspan="6">ROOKIE OPENING DAY STARTERS</th>	ROOKIE OPENING DAY STARTERS					
1972 (1): Derrel Thomas, 2B 1973 (3): Bob Davis, C John Grubb, CF Dave Hilton, 3B 1977 (3): Bill Almon, SS Mike Champion, 2B Gene Richards, LF 1978 (1): Ozzie Smith, SS 1979 (1): Barry Evans, 3B 1981 (2): Randy Bass, 1B Juan Bonilla, 2B 1984 (1): Carmelo Martinez, LF 1985 (1): Gerry Davis, LF 1986 (1): Bip Roberts, 2B 1987 (2): Joey Cora, 2B Benito Santiago, C 1993 (1): Jeff Gardner, 2B 1994 (1): Dave Staton, 1B 2002 (1): Ramon Vazquez, 3B 2003 (1): Xavier Nady, RF 2004 (1): Khalil Greene, SS 2006 (1): Josh Barfield, 2B 2007 (1): Kevin Kouzmanoff, 3B 2012 (1): Yonder Alonso, 1B 2013 (1): Jedd Gyorko, 2B 2014 (1): Tommy Medica, LF 2017 (2): Manuel Margot, CF Hunter Renfroe, RF	YEAR (#)					
1972 (1): Derrel Thomas, 2B 1973 (3): Bob Davis, C John Grubb, CF Dave Hilton, 3B 1977 (3): Bill Almon, SS Mike Champion, 2B Gene Richards, LF 1978 (1): Ozzie Smith, SS 1979 (1): Barry Evans, 3B 1981 (2): Randy Bass, 1B Juan Bonilla, 2B 1984 (1): Carmelo Martinez, LF 1985 (1): Gerry Davis, LF 1986 (1): Bip Roberts, 2B 1987 (2): Joey Cora, 2B Benito Santiago, C 1993 (1): Jeff Gardner, 2B 1994 (1): Dave Staton, 1B 2002 (1): Ramon Vazquez, 3B 2003 (1): Xavier Nady, RF 2004 (1): Khalil Greene, SS 2006 (1): Josh Barfield, 2B 2007 (1): Kevin Kouzmanoff, 3B 2012 (1): Yonder Alonso, 1B 2013 (1): Jedd Gyorko, 2B 2014 (1): Tommy Medica, LF 2017 (2): Manuel Margot, CF Hunter Renfroe, RF	1969 (1):	Rafael Robles, SS				
1972 (1): Derrel Thomas, 2B 1973 (3): Bob Davis, C John Grubb, CF Dave Hilton, 3B 1977 (3): Bill Almon, SS Mike Champion, 2B Gene Richards, LF 1978 (1): Ozzie Smith, SS 1979 (1): Barry Evans, 3B 1981 (2): Randy Bass, 1B Juan Bonilla, 2B 1984 (1): Carmelo Martinez, LF 1985 (1): Gerry Davis, LF 1986 (1): Bip Roberts, 2B 1987 (2): Joey Cora, 2B Benito Santiago, C 1993 (1): Jeff Gardner, 2B 1994 (1): Dave Staton, 1B 2002 (1): Ramon Vazquez, 3B 2003 (1): Xavier Nady, RF 2004 (1): Khalil Greene, SS 2006 (1): Josh Barfield, 2B 2007 (1): Kevin Kouzmanoff, 3B 2012 (1): Yonder Alonso, 1B 2013 (1): Jedd Gyorko, 2B 2014 (1): Tommy Medica, LF 2017 (2): Manuel Margot, CF Hunter Renfroe, RF	1970 (2):	Van Kelly, 3B				
Dave Hilton, 38  1977 (3): Bill Almon, SS  Mike Champion, 2B  Gene Richards, LF  1978 (1): Ozzie Smith, SS  1979 (1): Barry Evans, 3B  1981 (2): Randy Bass, 1B  Juan Bonilla, 2B  1984 (1): Carmelo Martinez, LF  1985 (1): Gerry Davis, LF  1986 (1): Bip Roberts, 2B  1987 (2): Joey Cora, 2B  Benito Santiago, C  1993 (1): Dave Staton, 1B  2002 (1): Ramon Vazquez, 3B  2003 (1): Xavier Nady, RF  2004 (1): Khalil Greene, SS  2006 (1): Josh Barfield, 2B  2007 (1): Kevin Kouzmanoff, 3B  2012 (1): Yonder Alonso, 1B  2013 (1): Jedd Gyorko, 2B  2014 (1): Tommy Medica, LF  2017 (2): Manuel Margot, CF  Hunter Renfroe, RF	1072 (1)	Dorrol Thomas 2B				
Dave Hilton, 38  1977 (3): Bill Almon, SS  Mike Champion, 2B  Gene Richards, LF  1978 (1): Ozzie Smith, SS  1979 (1): Barry Evans, 3B  1981 (2): Randy Bass, 1B  Juan Bonilla, 2B  1984 (1): Carmelo Martinez, LF  1985 (1): Gerry Davis, LF  1986 (1): Bip Roberts, 2B  1987 (2): Joey Cora, 2B  Benito Santiago, C  1993 (1): Dave Staton, 1B  2002 (1): Ramon Vazquez, 3B  2003 (1): Xavier Nady, RF  2004 (1): Khalil Greene, SS  2006 (1): Josh Barfield, 2B  2007 (1): Kevin Kouzmanoff, 3B  2012 (1): Yonder Alonso, 1B  2013 (1): Jedd Gyorko, 2B  2014 (1): Tommy Medica, LF  2017 (2): Manuel Margot, CF  Hunter Renfroe, RF	1973 (3)	Roh Davis C				
Dave Hilton, 38  1977 (3): Bill Almon, SS  Mike Champion, 2B  Gene Richards, LF  1978 (1): Ozzie Smith, SS  1979 (1): Barry Evans, 3B  1981 (2): Randy Bass, 1B  Juan Bonilla, 2B  1984 (1): Carmelo Martinez, LF  1985 (1): Gerry Davis, LF  1986 (1): Bip Roberts, 2B  1987 (2): Joey Cora, 2B  Benito Santiago, C  1993 (1): Dave Staton, 1B  2002 (1): Ramon Vazquez, 3B  2003 (1): Xavier Nady, RF  2004 (1): Khalil Greene, SS  2006 (1): Josh Barfield, 2B  2007 (1): Kevin Kouzmanoff, 3B  2012 (1): Yonder Alonso, 1B  2013 (1): Jedd Gyorko, 2B  2014 (1): Tommy Medica, LF  2017 (2): Manuel Margot, CF  Hunter Renfroe, RF	1010 (0)	John Grubb. CF				
1977 (3): Bill Almon, SS		Dave Hilton, 3B				
Gene Richards, LF	1977 (3):	Bill Almon, SS				
1981 (2): Barry Evans, 3B 1981 (2): Randy Bass, 1B Juan Bonilla, 2B 1984 (1): Carmelo Martinez, LF 1985 (1): Gerry Davis, LF 1986 (1): Bip Roberts, 2B 1987 (2): Joey Cora, 2B 1987 (2): Jeff Gardner, 2B 1993 (1): Jeff Gardner, 2B 1994 (1): Dave Staton, 1B 2002 (1): Ramon Vazquez, 3B 2003 (1): Xavier Nady, RF 2004 (1): Khalil Greene, SS 2006 (1): Josh Barfield, 2B 2007 (1): Kevin Kouzmanoff, 3B 2012 (1): Yonder Alonso, 1B 2013 (1): Jedd Gyorko, 2B 2014 (1): Tommy Medica, LF 2017 (2): Manuel Margot, CF Hunter Renfroe, RF		Mike Champion, 2B				
1981 (2): Barry Evans, 3B 1981 (2): Randy Bass, 1B Juan Bonilla, 2B 1984 (1): Carmelo Martinez, LF 1985 (1): Gerry Davis, LF 1986 (1): Bip Roberts, 2B 1987 (2): Joey Cora, 2B 1987 (2): Jeff Gardner, 2B 1993 (1): Jeff Gardner, 2B 1994 (1): Dave Staton, 1B 2002 (1): Ramon Vazquez, 3B 2003 (1): Xavier Nady, RF 2004 (1): Khalil Greene, SS 2006 (1): Josh Barfield, 2B 2007 (1): Kevin Kouzmanoff, 3B 2012 (1): Yonder Alonso, 1B 2013 (1): Jedd Gyorko, 2B 2014 (1): Tommy Medica, LF 2017 (2): Manuel Margot, CF Hunter Renfroe, RF	1070 (1):	Gene Richards, LF				
1981 (2): Randy Bass, 18  Juan Bonilla, 2B  1984 (1): Carmelo Martinez, LF  1985 (1): Gerry Davis, LF  1986 (1): Bip Roberts, 2B  1987 (2): Joey Cora, 2B  Benito Santiago, C  1993 (1): Jeff Gardner, 2B  1994 (1): Dave Staton, 1B  2002 (1): Ramon Vazquez, 3B  2003 (1): Xavier Nady, RF  2004 (1): Khalil Greene, SS  2006 (1): Josh Barfield, 2B  2007 (1): Kevin Kouzmanoff, 3B  2012 (1): Yonder Alonso, 1B  2013 (1): Jedd Gyorko, 2B  2014 (1): Tommy Medica, LF  2017 (2): Manuel Margot, CF  Hunter Renfroe, RF	1970 (1)	Parry Evans 3B				
Juan Bonilla, 2B	1981 (2)	Randy Bass 1B				
1984 (1): Carmelo Martinez, LF 1985 (1): Gerry Davis, LF 1986 (1): Bip Roberts, 2B 1987 (2): Joey Cora, 2B  Benito Santiago, C 1993 (1): Dave Staton, 1B 2002 (1): Ramon Vazquez, 3B 2003 (1): Xavier Nady, RF 2004 (1): Khalil Greene, SS 2006 (1): Josh Barfield, 2B 2007 (1): Kevin Kouzmanoff, 3B 2012 (1): Yonder Alonso, 1B 2013 (1): Jedd Gyorko, 2B 2014 (1): Tommy Medica, LF 2017 (2): Manuel Margot, CF Hunter Renfroe, RF	1001 (2)	Juan Bonilla, 2B				
Benito Santiago, C  1993 (1): Jeff Gardner, 2B  1994 (1): Dave Staton, 1B  2002 (1): Ramon Vazquez, 3B  2003 (1): Xavier Nady, RF  2004 (1): Malil Greene, SS  2006 (1): Josh Barfield, 2B  2007 (1): Kevin Kouzmanoff, 3B  2012 (1): Yonder Alonso, 1B  2013 (1): Jedd Gyorko, 2B  2014 (1): Tommy Medica, LF  2017 (2): Manuel Margot, CF  Hunter Renfroe, RF	1984 (1):	Carmelo Martinez, LF				
Benito Santiago, C  1993 (1): Jeff Gardner, 2B  1994 (1): Dave Staton, 1B  2002 (1): Ramon Vazquez, 3B  2003 (1): Xavier Nady, RF  2004 (1): Malil Greene, SS  2006 (1): Josh Barfield, 2B  2007 (1): Kevin Kouzmanoff, 3B  2012 (1): Yonder Alonso, 1B  2013 (1): Jedd Gyorko, 2B  2014 (1): Tommy Medica, LF  2017 (2): Manuel Margot, CF  Hunter Renfroe, RF	1985 (1):	Gerry Davis, LF				
Benito Santiago, C  1993 (1): Jeff Gardner, 2B  1994 (1): Dave Staton, 1B  2002 (1): Ramon Vazquez, 3B  2003 (1): Xavier Nady, RF  2004 (1): Malil Greene, SS  2006 (1): Josh Barfield, 2B  2007 (1): Kevin Kouzmanoff, 3B  2012 (1): Yonder Alonso, 1B  2013 (1): Jedd Gyorko, 2B  2014 (1): Tommy Medica, LF  2017 (2): Manuel Margot, CF  Hunter Renfroe, RF	1986 (1):	Bip Roberts, 2B				
1993 (1): Jeff Gardner, 2B 1994 (1): Dave Staton, 1B 2002 (1): Ramon Vazquez, 3B 2003 (1): Xavier Nady, RF 2004 (1): Khalil Greene, SS 2006 (1): Josh Barfield, 2B 2007 (1): Kevin Kouzmanoff, 3B 2012 (1): Yonder Alonso, 1B 2013 (1): Jedd Gyorko, 2B 2014 (1): Tommy Medica, LF 2017 (2): Manuel Margot, CF Hunter Renfroe, RF Players in bold made their Major League	1901 (2)	July Guia, 2D				
1994 (1):       Dave Staton, 1B         2002 (1):       Ramon Vazquez, 3B         2003 (1):       Xavier Nady, RF         2004 (1):       Khalil Greene, SS         2006 (1):       Josh Barfield, 2B         2007 (1):       Kevin Kouzmanoff, 3B         2012 (1):       Yonder Alonso, 1B         2013 (1)       Jedd Gyorko, 2B         2014 (1)       Tommy Medica, LF         2017 (2)       Manuel Margot, CF         Hunter Renfroe, RF         Players in bold made their Major League	1993 (1):	leff Gardner 2B				
2006 (1):         Josh Barfield, 2B           2007 (1):         Kevin Kouzmanoff, 3B           2012 (1):         Yonder Alonso, 1B           2013 (1):         Jedd Gyorko, 2B           2014 (1):         Tommy Medica, LF           2017 (2):         Manuel Margot, CF           Hunter Renfroe, RF           Players in bold made their Major League	1994 (1):	Dave Staton 1B				
2006 (1):         Josh Barfield, 2B           2007 (1):         Kevin Kouzmanoff, 3B           2012 (1):         Yonder Alonso, 1B           2013 (1):         Jedd Gyorko, 2B           2014 (1):         Tommy Medica, LF           2017 (2):         Manuel Margot, CF           Hunter Renfroe, RF           Players in bold made their Major League	2002 (1):	. Ramon Vazquez, 3B				
2006 (1):         Josh Barfield, 2B           2007 (1):         Kevin Kouzmanoff, 3B           2012 (1):         Yonder Alonso, 1B           2013 (1):         Jedd Gyorko, 2B           2014 (1):         Tommy Medica, LF           2017 (2):         Manuel Margot, CF           Hunter Renfroe, RF           Players in bold made their Major League	2003 (1):	Xavier Nady, RF				
2012 (1):       Yonder Alonso, 1B         2013 (1)       Jedd Gyorko, 2B         2014 (1)       Tommy Medica, LF         2017 (2)       Manuel Margot, CF         Hunter Renfroe, RF	2004 (1):	Khalil Greene, SS				
2012 (1):       Yonder Alonso, 1B         2013 (1)       Jedd Gyorko, 2B         2014 (1)       Tommy Medica, LF         2017 (2)       Manuel Margot, CF         Hunter Renfroe, RF	2006 (1):	Josh Barfield, 2B				
2013 (1) Jedd Gyorko, 2B 2014 (1) Tommy Medica, LF 2017 (2) Manuel Margot, CF Hunter Renfroe, RF	2007 (1):	Vender Money 1B				
2014 (1) Tommy Medica, LF 2017 (2) Manuel Margot, CF Hunter Renfroe, RF  Players in bold made their Major League	2012 (1)	Jedd Gyorko 2B				
Players in bold made their Major League	2014 (1)	Tommy Medica. LF				
Players in bold made their Major League	2017 (2)	Manuel Margot, CF				
Players in bold made their Major League debuts as Opening Day starters.		Hunter Renfroe, RF				
debuts as Opening Day starters.	Die en la bald made	Harta Marta al Lanca de				
debuts as Opening Day starters.	debute as Opening D	their Major League				
	debuts as Opening D	ay starters.				

- \*Home opener was season opener
- ^Home opener was played in Monterrey, Mexico +Opening game at Petco Park



ANNUAL BATTING TOTALS								
YEAR	AVG.	R	н	2B	3B	HR	RBI	SB
1969	.225	468	1203	180	42	99	431	45
1970	.246	681	1353	208	36	172	629	60
1971	.233	486	1250	184	31	96	447	70
1972	.227	488	1181	168	38	102	452	78
1973	.244	548	1330	198	26	112	516	88
1974	.229	541	1239	196	27	99	506	85
1975	.244	552	1324	215	22	78	505	85
1976	.247	570	1327	216	37	64	528	92 133
1977	.249	692	1397 1349	245	49	120	652	
1978 1979	.252 .242	<u>591</u> 603	1349	208 193	42 <b>53</b>	<u>75</u> 93	542 559	<u>152</u> 100
1979	.242	591	1410	195	<b>43</b>	93 67	539 546	* <b>239</b>
1981	.256	382	963	170	35	32	350	83
1982	.257	675	1435	217	#52	81	611	165
1983	.250	653	1384	207	34	93	592	179
1984	.259	686	1425	207	42	109	629	152
1985	.255	650	1405	241	28	109	611	60
1986	.261	656	1442	239	25	136	629	96
1987	.260	668	1419	209	48	113	621	198
1988	.247	594	1325	205	35	94	566	123
1989	.251	642	1360	215	32	120	598	136
1990	.257	673	1429	243	35	123	628	138
1991	.244	636	1321	204	36	121	591	101
1992 1993	.255 .252	617 679	1396 1386	255 239	30 28	135 153	576 633	69 92
1993	.275	479	1117	200	<u>20</u> 19	92	445	<u>92</u> 79
1995	.272	668	1345	231	20	116	618	124
1996	.265	771	1499	285	24	147	718	109
1997	.271	795	1519	275	16	152	761	140
1998	.253	749	1390	292	30	167	715	79
1999	.252	710	1360	256	22	153	671	*174
2000	.254	752	1413	279	37	157	714	131
2001	.252	789	1379	273	26	161	753	129
2002	.253	662	1393	243	29	136	627	71
2003	.261	678	1442	257	32	128	641	<u>76</u>
2004	.273	768	<b>1521</b> 1416	304 269	32 39	159	722	52
2005 2006	.257 .263	684 731	1416	209	38	130 161	655 698	99 123
2007	.251	741	1408	322	31	171	704	55
2007	.250	637	1390	264	27	154	615	36
2009	.242	638	1315	265	31	141	605	82
2010	.246	665	1338	236	24	132	630	124
2011	.237	593	1284	247	42	91	563	*170
2012	.247	651	1339	272	43	121	610	155
2013	.245	618	1349	246	26	146	578	118
2014	.226	535	1199	224	30	109	500	91
2015	.243	650	1324	260	36	148	623	82
2016	.235	686	1275	257	26	177	654	125
2017	.234 .235	604 617	1251 1289	227	31 30	189	576	89 95
2018	.235	017	1289	250	30	162	583	95

Blue Indicates Club Record

\* Led League

# Tied for League Lead





ANNUAL PITCHING TOTALS												
YEAR	w	L	ERA	CG	sv	SHO	н	R	ER	HR	ВВ	so
1969	52	110	4.24	16	25	9	1454	746	670	113	592	764
1970	63	99	4.36	24	32	9	1483	788	697	149	611	886
1971	61	100	3.22	47	17	10	1351	610	515	93	559	923
1972	58	95	3.78	39	19	17	1350	665	589	121	618	960
1973	60	102	4.16	34	23	10	1461	770	661	157	548	845
1974	60	102	4.58	25	19	7	1536	830	736	124	715	855
1975	71 73	91 89	3.48	40	20 18	12 11	1494	683	566	99	521	713
1976 1977	73 69	89 93	3.65 4.43	<b>47</b> 6	18 44	11 5	1368 1556	662 834	581 722	87 160	543 673	652 827
1977	84	93 78	3.28	21	*55	10	1385	598	522	74	483	02 <i>1</i> 744
1979	68	93	3.69	29	25	7	1438	681	596	108	513	779
1980	73	89	3.65	19	39	9	1474	654	595	97	536	728
1981	41	69	3.72	9	23	6	1013	455	414	64	414	492
1982	81	81	3.52	20	41	11	1348	658	578	139	502	765
1983	81	81	3.62	23	44	5	1389	653	590	144	528	850
1984	92	70	3.48	13	44	*17	1327	634	565	122	563	812
1985	83	79	3.40	26	44	19	1399	622	549	127	*443	727
1986	74	88	3.99	13	32	7	1406	723	640	150	607	934
1987	65	97	4.27	14	33	10	1402	763	680	175	602	897
1988	83	78	3.28	30	39	9	1332	583	528	112	439	885
1989	89	73	3.38	21	52	11	1359	626	547	133	481	933
1990	75	87	3.68	21	35	12	1437	673	597	147	507	928
1991	84	78	3.57	14	47	11	1385	646	577	139	457	921
1992	82	80	3.56	9	46	11	1444	636	578	111	439	971
1993 1994	61 47	101 70	4.23 4.08	<u>8</u> 8	32 27	<u>6</u>	1470 1008	772 531	675 474	148 99	<u>558</u> 393	957 862
1994	70	70 74	4.06	6	35	10	1242	672	590	142	512	1047
1996	91	71	3.72	5	47	11	1395	682	616	147	506	1194
1997	76	86	4.98	5	43	0	1581	891	802	172	596	1059
1998	98	64	3.63	14	*59	11	1384	635	587	139	501	1217
1999	74	88	4.47	5	43	6	1454	781	705	193	529	1078
2000	76	86	4.52	5	46	5	1443	815	733	191	649	1071
2001	79	83	4.52	5	46	1	1519	812	724	219	476	1088
2002	66	96	4.62	5	40	2	1522	815	737	177	582	1108
2003	64	98	4.87	2	31	10	1458	831	774	208	611	1091
2004	87	75	4.03	3	44	8	1460	705	645	184	422	1079
2005	82	80	4.13	4	45	. 8	1452	726	668	146	503	1133
2006	88	74	*3.87	4	*50	11	1385	*679	*629	176	468	1097
2007	89	74	*3.70	1	45	*20	1406	*666	*611	119	*474	1136
2008	63 75	99 87	4.41 4.37	<u>3</u>	30 45	<u>6</u> 9	1466 1422	764 769	714 704	<u>165</u> 167	561	1100 1187
2009 2010	90	72	3.39	2	49	20	1305	*581	704 549	139	603 517	1295
2010	71	91	3.42	0	49	10	1324	611	5 <del>4</del> 9 551	125	521	1139
2012	76	86	4.01	4	43	11	1356	710	640	162	539	1205
2013	76	86	3.98	3	40	6	1407	700	643	156	525	1171
2014	77	85	3.27	4	41	10	1300	577	523	117	462	1284
2015	74	88	4.09	1	41	6	1371	731	655	171	516	1393
2016	68	94	4.43	1	35	9	1425	770	708	183	569	1222
2017	71	91	4.67	2	45	12	1417	816	742	226	554	1325
2018	66	96	4.40	0	36	5	1430	767	713	185	519	1399

Blue Indicates Club Best \* Led League # Tied for League Lead



Tony Gwynn led the Padres in batting 15 times, doubles nine times, triples five times and RBI three times.

	ANNUAL BATTING LEADERS									
	BATTING AVERAGE		HITS		HOME RUNS					
1969	Ollie Brown264	1969	Ollie Brown150	1969	Nate Colbert24					
1970	Clarence Gaston318	1970	Clarence Gaston186	1970	Nate Colbert38					
1971	Ollie Brown273	1971	Nate Colbert149	1971	Nate Colbert27					
1972	Clarence Gaston	1972	Nate Colbert141	1972	Nate Colbert38					
1973	Dave Roberts	1973	Colbert & Kendall143	1973	Nate Colbert22					
1974	John Grubb	1974	Dave Winfield132	1974	Willie McCovey22					
1975	Tito Fuentes280	1975	Tito Fuentes158	1975	Willie McCovey23					
1976	Mike Ivie291	1976	Dave Winfield139	1976	Dave Winfield13					
1977	George Hendrick311	1977	Dave Winfield169	1977	Dave Winfield25					
1978	Dave Winfield	1978	Dave Winfield181	1978	Dave Winfield24					
1979	Dave Winfield	1979	Dave Winfield184	1979	Dave Winfield34					
1980	Gene Richards301	1980	Gene Richards193	1980	Dave Winfield20					
1981	Luis Salazar	1981	Luis Salazar121	1981	Jim Lefebvre8					
1982	Terry Kennedy	1982	Terry Kennedy166	1982	Terry Kennedy21					
1983	Terry Kennedy	1983	Terry Kennedy156	1983	Terry Kennedy17					
1984	Tony Gwynn*.351	1984	Tony Gwynn*213	1984	McReynolds & Nettles20					
1985	Tony Gwynn	1985	Tony Gwynn197	1985	Carmelo Martinez21					
1986	Tony Gwynn	1986	Tony Gwynn *211	1986	Kevin McReynolds26					
1987	Tony Gwynn*.370	1987	Tony Gwynn*218	1987	John Kruk20					
1988	Tony Gwynn*.313	1988	Tony Gwynn163	1988	Carmelo Martinez18					
1989	Tony Gwynn*.336	1989	Tony Gwynn*203	1989	Jack Clark26					
1990	Gwynn & Roberts309	1990	Tony Gwynn177	1990	Jack Clark25					
1991	Tony Gwynn	1991	Tony Gwynn168	1991	Fred McGriff31					
1992	Gary Sheffield*.330	1992	Gary Sheffield184	1992	Fred McGriff*35					
1993	Tony Gwynn	1993	Tony Gwynn175	1993	Phil Plantier34					
1994	Tony Gwynn*.394	1994	Tony Gwynn*165	1994	Phil Plantier18					
1995	Tony Gwynn*.368	1995	Tony Gwynn#197	1995	Ken Caminiti26					
1996	Tony Gwynn*.353	1996	Steve Finley195	1996	Ken Caminiti40					
1997	Tony Gwynn*.372	1997	Tony Gwynn*220	1997	Steve Finley28					
1998	Tony Gwynn	1998	Greg Vaughn156	1998	Greg Vaughn50					
1999	Tony Gwynn	1999	Tony Gwynn139	1999	Reggie Sanders26					
2000	Phil Nevin303	2000	Eric Owens171	2000	Phil Nevin31					
2001	Phil Nevin306	2001	Phil Nevin167	2001	Phil Nevin41					
2002	Ryan Klesko300	2002	Mark Kotsay169	2002	Ryan Klesko29					
2003	Mark Loretta	2003	Mark Loretta185	2003	Ryan Klesko21					
2004	Mark Loretta335	2004	Mark Loretta208	2004	Phil Nevin26					
2005	Brian Giles301	2005	Brian Giles164	2005	Ryan Klesko18					
2006	Adrian Gonzalez	2006	Adrian Gonzalez173	2006	Adrian Gonzalez24					
2007	Adrian Gonzalez	2007	Adrian Gonzalez182	2007	Adrian Gonzalez30					
2008	Brian Giles	2008	Adrian Gonzalez172	2008	Adrian Gonzalez36					
2009	Adrian Gonzalez	2009	Adrian Gonzalez153	2009	Adrian Gonzalez40					
2010	Adrian Gonzalez298	2010	Adrian Gonzalez176	2010	Adrian Gonzalez31					
2011	Cameron Maybin264	2011	Bartlett & Maybin136	2011	Ryan Ludwick11					
2012	Chase Headley286	2012	Chase Headley173	2012	Chase Headley31					
2013	Chris Denorfia279	2013	Chris Denorfia132	2013	Jedd Gyorko23					
2014	Seth Smith266	2014	Seth Smith118	2014	Yasmani Grandal15					
2015	Yangervis Solarte270	2015	Matt Kemp158	2015	Justin Upton26					
2016	Wil Myers259	2016	Wil Myers155	2016	Wil Myers28					
2017	Manuel Margot263	2017	Wil Myers138	2017	Wil Myers30					
2018	Eric Hosmer253	2018	Eric Hosmer155	2018	Hunter Renfroe26					

Single season averages based on a minimum 502 plate appearances.

Blue Indicates Club Record

\* Led League

# Tied for League Lead



In his first season as a Padre, Eric Hosmer led the team in average, hits, RBI, walks, OBP and SLG in 2018.



#### ANNUAL BATTING LEADERS TRIPLES DOUBLES **RUNS BATTED IN** Al Ferrara.....22 Nate Colbert .....9 1969 1969 1969 Nate Colbert ......66 1970 Ollie Brown ......34 1970 Clarence Gaston.....9 1970 Clarence Gaston.....93 Clarence Gaston.....9 Nate Colbert .....84 1971 Nate Colbert ......25 1971 1971 1972 Lee & Morales .....7 Nate Colbert ..... 111 1972 Nate Colbert ......27 1972 1973 Nate Colbert ......25 1973 Clarence Gaston.....4 1973 Nate Colbert .....80 Dave Winfield ......75 1974 Derrel Thomas.....24 1974 Derrel Thomas......6 1974 Dave Winfield ......76 1975 John Grubb......36 1975 Bobby Tolan.....4 1975 Dave Winfield ......26 Willie Davis .....10 1976 1976 1976 Mike Ivie ......70 Ivie & Winfield.....29 1977 1977 Almon & Richards.....11 1977 Dave Winfield ......92 1978 Dave Winfield .....30 1978 Gene Richards..... 1978 Dave Winfield ......97 Dave Winfield ..... \*118 1979 Dave Winfield ......29 1979 Dave Winfield ......10 1979 Gene Richards.....8 Dave Winfield ......87 Gene Richards.....26 1980 1980 1980 1981 Ruppert Jones .....34 1981 Gene Richards.....12 1981 Gene Richards.....42 1982 Terry Kennedy ......42 1982 Richards & Templeton ......8 1982 Terry Kennedy ......97 1983 Terry Kennedy ......27 1983 Juan Bonilla.....4 1983 Terry Kennedy ......98 1984 Carmelo Martinez ......28 1984 Tony Gwynn.....10 1984 Steve Garvey.....86 1985 Steve Garvey.....34 1985 Steve Garvey.....6 1985 Steve Garvey.....81 1986 Tony Gwynn......33 1986 Tony Gwynn.....7 1986 Kevin McReynolds......96 1987 Tony Gwynn......36 1987 Tony Gwynn .....13 1987 John Kruk ......91 Roberto Alomar.....24 1988 Garry Templeton ......7 1988 1988 Tony Gwynn 70 Jack Clark.....94 1989 Alomar & Gwynn.....27 1989 Bip Roberts.....8 1989 1990 Bip Roberts......36 1990 Tony Gwynn.....10 1990 Joe Carter.....115 Fernandez & Gwynn......27 Fred McGriff......106 1991 1991 Tony Gwynn.....11 1991 1992 Gary Sheffield.....34 1992 Jerald Clark .....6 1992 Fred McGriff.....104 1993 Tony Gwynn.....41 1993 Jeff Gardner.....7 1993 Phil Plantier .....100 1994 Tony Gwynn......35 1994 Bip Roberts.....5 1994 Tony Gwynn.....64 Steve Finley.....8 1995 Caminiti & Gwynn ......33 1995 1995 Ken Caminiti ......94 1996 Steve Finley......45 1996 Steve Finley.....9 1996 Ken Caminiti......130 Steve Finley.....5 Tony Gwynn.....119 1997 Tony Gwynn ......49 1997 1997 1998 Steve Finley.....40 1998 Steve Finley.....6 1998 Greg Vaughn .....119 Gwynn & Nevin.....27 1999 1999 Phil Nevin .....85 1999 Eric Owens ......3 2000 Phil Nevin .....34 2000 Eric Owens ......7 2000 Phil Nevin ......107 2001 Phil Nevin .....41 2001 Jackson & Klesko ......6 2001 Phil Nevin .....126 Mark Kotsay.....7 2002 Ryan Klesko ......39 2002 2002 Ryan Klesko ......95 2003 Kotsay & Loretta.....28 2003 Sean Burroughs.....6 2003 Mark Loretta .....72 Brian Giles.....7 Phil Nevin ......105 2004 Brian Giles......33 2004 2004 Brian Giles.....83 Brian Giles ......38 Dave Roberts.....10 2005 2005 2005 2006 Adrian Gonzalez.....38 2006 Dave Roberts ......13 2006 Cameron & Giles ......83 Adrian Gonzalez.....100 2007 Adrian Gonzalez.....46 2007 Mike Cameron.....6 2007 2008 Brian Giles ......40 2008 Gerut, Giles & Kouzmanoff ...4 2008 Adrian Gonzalez.....119 Headley & Kouzmanoff....31 Adrian Gonzalez.....99 2009 2009 Everth Cabrera.....8 2009 2010 Adrian Gonzalez.....33 2010 Will Venable .....7 2010 Adrian Gonzalez.....101 2011 Chase Headley ......28 2011 Cameron Maybin.....8 2011 Ryan Ludwick .....64 2012 Yonder Alonso ......39 2012 Will Venable .....8 2012 Chase Headley ..... \*115 Chase Headley.....35 Jedd Gyorko ......63 Will Venable .....8 2013 2013 2013 2014 Seth Smith.....31 2014 Seth Smith ......5 2014 Jedd Gyorko .....51 2015 Norris & Solarte ......33 2015 Cory Spangenberg.....5 2015 Matt Kemp ......100 Ryan Schimpf.....5 2016 Wil Myers.....29 2016 2016 Wil Myers......94 2017 Wil Myers.....29 2017 Manuel Margot.....7 2017 Wil Myers.....74 Galvis & Hosmer.....31 2018 Manuel Margot.....8 2018 2018 Eric Hosmer......69

Blue Indicates Club Record

\* Led League

# Tied for League Lead



Ken Caminiti drove in a franchise-record 130 RBI en route to earning National League MVP honors in 1996.

	ANNUAL BATTING LEADERS						
	EXTRA-BASE HITS		RUNS		STOLEN BASES		
1969	Nate Colbert53	1969	Ollie Brown76	1969	Jose Arcia14		
1970	Nate Colbert61	1970	Clarence Gaston92	1970	Dave Campbell18		
1971	Nate Colbert55	1971	Nate Colbert81	1971	Enzo Hernandez21		
1972	Nate Colbert67	1972	Nate Colbert87	1972	Enzo Hernandez24		
1973	Nate Colbert49	1973	Nate Colbert73	1973	Hernandez & Thomas15		
1974	McCovey & Winfield42	1974	Dave Winfield57	1974	Enzo Hernandez37		
1975	John Grubb42	1975	Dave Winfield74	1975	Dave Winfield23		
1976	Dave Winfield43	1976	Dave Winfield81	1976	Dave Winfield26		
1977	Dave Winfield61	1977	Dave Winfield104	1977	Gene Richards56		
1978	Dave Winfield59	1978	Gene Richards90	1978	Ozzie Smith40		
1979	Dave Winfield71	1979	Dave Winfield97	1979	Ozzie Smith28		
1980	Dave Winfield51	1980	Gene Richards91	1980	Gene Richards61		
1981	Ruppert Jones39	1981	Jones & Smith53	1981	Ozzie Smith22		
1982	Terry Kennedy64	1982	Garry Templeton76	1982	Alan Wiggins33		
1983	Terry Kennedy45	1983	Alan Wiggins83	1983	Alan Wiggins66		
1984	Kevin McReynolds52	1984	Alan Wiggins106	1984	Alan Wiggins70		
1985	Steve Garvey57	1985	Tony Gwynn90	1985	Garry Templeton16		
1986	Kevin McReynolds63	1986	Tony Gwynn#107	1986	Tony Gwynn37		
1987	Tony Gwynn56	1987	Tony Gwynn119	1987	Tony Gwynn56		
1988	Roberto Alomar39	1988	Roberto Alomar84	1988	Tony Gwynn26		
1989	Jack Clark46	1989	Alomar & Gwynn82	1989	Roberto Alomar42		
1990	Joe Carter52	1990	Bip Roberts104	1990	Bip Roberts46		
1991	Fred McGriff51	1991	Fred McGriff84	1991	Bip Roberts26		
1992	Gary Sheffield70	1992	Gary Sheffield87	1992	Tony Fernandez20		
1993	Fred McGriff68	1993	Ricky Gutierrez76	1993	Derek Bell26		
1994	Tony Gwynn48	1994	Tony Gwynn79	1994	Derek Bell24		
1995	Ken Caminiti59	1995	Steve Finley104	1995	Steve Finley36		
1996	Steve Finley84	1996	Steve Finley126	1996	Rickey Henderson37		
1997	Tony Gwynn68	1997	Steve Finley101	1997	Quilvio Veras33		
1998	Greg Vaughn82	1998	Greg Vaughn112	1998	Quilvio Veras24		
1999	Reggie Sanders57	1999	Quilvio Veras95	1999	Reggie Sanders36		
2000	Phil Nevin66	2000	Ryan Klesko88	2000	Eric Owens29		
2001	Phil Nevin72	2001	Ryan Klesko105	2001	Rickey Henderson25		
2002	Ryan Klesko69	2002	Ryan Klesko90	2002	Mark Kotsay11		
2003	Mark Loretta45	2003	Mark Loretta74	2003	Gary Matthews Jr12		
2004	Mark Loretta65	2004	Mark Loretta108	2004	Kerry Robinson11		
2005	Brian Giles61	2005	Brian Giles92	2005	Dave Roberts23		
2006	Mike Cameron65	2006	Mike Cameron88	2006	Dave Roberts49		
2007	Adrian Gonzalez79	2007	Adrian Gonzalez101	2007	Mike Cameron18		
2008	Adrian Gonzalez69	2008	Adrian Gonzalez103	2008	Tadahito Iguchi8		
2009	Adrian Gonzalez69	2009	Adrian Gonzalez90	2009	Everth Cabrera25		
2010	Adrian Gonzalez64	2010	Adrian Gonzalez87	2010	Will Venable29		
2011	Cameron Maybin41	2011	Cameron Maybin82	2011	Cameron Maybin40		
2012	Chase Headley64	2012	Chase Headley95	2012	Everth Cabrera*44		
2013	Will Venable52	2013	Chris Denorfia67	2013	Everth Cabrera37		
2014	Seth Smith48	2014	Seth Smith55	2014	Everth Cabrera18		
2015	Matt Kemp57	2015	Justin Upton85	2015	Justin Upton19		
2016	Wil Myers61	2016	Wil Myers99	2016	Travis Jankowski30		
2017	Wil Myers62	2017	Wil Myers80	2017	Wil Myers20		
2018	Eric Hosmer51	2018	Eric Hosmer72	2018	Travis Jankowski24		

Blue indicates Padres single-season record \* Led League # Tied for League Lead





Nate Colbert led the Padres in both home runs and extra-base hits five times (1969-73) as well as runs three times (1971-73) and is the Friars' all-time leader in home runs (163).



#### ANNUAL PITCHING LEADERS EARNED RUN AVERAGE STRIKEOUTS Niekro & Santorini...... 8 1969 1969 Joe Niekro......3.70 1969 Danny Coombs ......3.30 1970 Pat Dobson .....12 1970 1970 1971 Clay Kirby......15 1971 Dave Roberts .....2.10 1971 Clay Kirby......231 1972 Clay Kirby.....12 1972 Clay Kirby......3.13 1972 Clay Kirby......175 1973 Steve Arlin.....11 1973 Bill Greif ......3.21 1973 Clay Kirby.....129 Freisleben, Greif, Bill Greif ......137 1974 Dave Freisleben......3.65 1974 1974 Hardy & Spillner..... 9 Dan Spillner .....104 1975 Randy Jones ..... \*2.24 1975 1975 Randy Jones .....20 1976 Randy Jones .....2.74 1976 Brent Storm.....103 1976 Randy Jones.....\*22 1977 Bob Shirley......3.70 1977 Bob Shirley.....146 1978 Gaylord Perry.....2.72 1978 Gaylord Perry.....154 1977 Bob Shirley.....12 Gaylord Perry......3.05 Gaylord Perry.....21 1979 1979 Gaylord Perry.....140 1978 1979 Gaylord Perry.....12 1980 John Curtis......3.51 1980 Steve Mura.....107 1981 Juan Eichelberger......3.51 1981 Juan Eichelberger.....81 1980 Shirley & Fingers.....11 1981 Juan Éichelberger...... 8 1982 Tim Lollar ......3.13 1982 Tim Lollar ......150 1983 1983 1982 Tim Lollar .....16 Dave Dravecky.....3.58 Tim Lollar ......135 Eric Show......15 1983 1984 Mark Thurmond.....2.97 1984 Tim Lollar ......131 1984 1985 Dave Dravecky.....2.93 1985 Eric Show......15 Eric Show.....141 1985 Andy Hawkins .....18 1986 Dave Dravecky.....3.07 1986 Andy Hawkins .....117 Hawkins & McCullers.....10 1986 1987 1987 Ed Whitson.....135 Eric Show......3.84 1987 Ed Whitson.....10 1988 Eric Show......3.26 1988 Eric Show.....144 1989 1989 1988 Eric Show......16 Ed Whitson.....2.66 Bruce Hurst.....179 1989 Ed Whitson.....16 1990 Ed Whitson.....2.60 1990 Bruce Hurst......162 1990 Ed Whitson.....14 1991 Andy Benes.....3.03 1991 Andv Benes......167 1991 Benes & Hurst.....15 1992 Andy Benes......3.35 1992 Andy Benes.....169 1992 1993 1993 Andy Benes.....179 Bruce Hurst.....14 Andy Benes......3.35 1993 Andy Benes.....15 1994 Joey Hamilton .....2.98 1994 Andy Benes.....\*189 Joey Hamilton ...... 9 Andy Ashby.....150 1994 1995 Andy Ashby ......2.94 1995 1996 1995 Andy Ashby .....12 Fernando Valenzuela...3.62 1996 Joey Hamilton ......184 1996 Joey Hamilton .....15 1997 Andy Ashby ......4.13 1997 Andy Ashby ......144 Joey Hamilton .....12 1997 1998 Kevin Brown.....2.38 1998 Kevin Brown.....257 Sterling Hitchcock ......194 1998 Kevin Brown.....18 1999 Andy Ashby ......3.80 1999 2000 Woody Williams ......3.75 2000 1999 Andy Ashby ......14 Matt Clement......170 2000 Matt Clement.....13 2001 Kevin Jarvis.....4.79 2001 Kevin Jarvis.....133 2001 Kevin Jarvis.....12 2002 Brian Lawrence......3.69 2002 Brian Lawrence.....149 2003 2003 2002 Brian Lawrence.....12 Adam Eaton ......4.08 Jake Peavy ......156 2004 Jake Peavy .....\*2.27 2003 Jake Peavy .....12 2004 Jake Peavy ......173 2004 Lawrence & Peavy .....15 2005 Jake Peavy ......2.88 2005 Jake Peavy .....\*216 2006 2005 Jake Peavy ......13 Chris Young......3.46 2006 Jake Peavy ......215 Woody Williams .....12 Jake Peavy .....\*2.54 2006 2007 2007 Jake Peavy .....\*240 Jake Peavy .....\*19 Jake Peavy ......2.85 Jake Peavy .....166 2007 2008 2008 2008 Jake Peavy .....10 2009 Kevin Correia ......3.91 2009 Kevin Correia .....142 2009 Kevin Correia .....12 2010 Mat Latos ......2.92 2010 Mat Latos ......189 2010 Garland, Latos & Richard14 2011 Mat Latos ......3.47 2011 Mat Latos ......185 2011 2012 Clayton Richard ......3.99 2012 Edinson Volquez .....174 Aaron Harang.....14 2012 Clayton Richard .....14 2013 Andrew Cashner ......3.09 2013 Eric Stults.....131 2013 2014 Tyson Ross ......2.81 2014 Eric Stults.....11 lan Kennedy......207 2014 Ian Kennedy & Tyson Ross ...13 2015 Tyson Ross ......3.26 2015 James Shields.....216 Drew Pomeranz ......115 James Shields.....13 Brad Hand.....2.92 2015 2016 2016 2016 Luis Perdomo.....9 2017 Brad Hand.....2.16 2017 Jhoulys Chacin......153 Jhoulys Chacin.....13 2017 2018\* Matt Strahm .....2.05 2018 Joey Lucchesi .....145 2018 Lucchesi & Stammen ......8 \* min. 60 IP.

Blue indicates Club Record

\* Led League

# Tied for League Lead



Kevin Brown struck out a franchise-best 257 batters in 1998 and was the starter in Games 1 and 4 in the World Series.

#### ANNUAL PITCHING LEADERS INNINGS PITCHED COMPLETE GAMES SHUTOUTS 1969 Clay Kirby.....215.2 1969 1969 Joe Niekro.....8 Joe Niekro.....3 1970 Pat Dobson .....215.0 1970 Pat Dobson .....8 1970 David A. Roberts.....2 Steve Arlin.....4 1971 Dave Roberts......269.2 1971 Dave Roberts .....14 1971 Steve Arlin.....250.0 1972 Fred Norman.....6 1972 Steve Arlin.....12 1972 1973 Bill Greif ......199.1 1973 Bill Greif ......9 1973 Arlin & Greif......3 1974 Bill Greif ......226.0 1974 Bill Greif ......7 1974 Dan Spillner ......2 Randy Jones.....18 Randy Jones.....6 1975 Randy Jones ......285.0 1975 1975 Randy Jones.....\*315.1 1976 Randy Jones.....\*25 Randy Jones .....5 1976 1976 1977 Bob Shirley......214.0 1977 Bob Owchinko.....3 1977 Bob Owchinko.....2 1978 Gaylord Perry......260.2 1978 Randy Jones .....7 1978 Jones, Perry & Rasmus ....2 Eric Rasmussen......3 1979 Randy Jones ......263.0 1979 Gaylord Perry.....10 1979 John Curtis......6 1980 John Curtis......187.0 1980 1980 Randy Jones ......3 1981 Juan Eichelberger ..... 141.1 1981 Chris Welsh.....4 1981 Chris Welsh.....2 1982 Tim Lollar ......232.2 1982 Juan Eichelberger.....8 1982 Lollar & Show.....2 1983 Eric Show......200.2 1983 Dave Dravecky.....9 1983 Eric Show.....2 1984 Eric Show......206.2 1984 Dravecky, Lollar, Show.....3 1984 Dravecky & Lollar.....2 1985 Eric Show......233.0 1985 LaMarr Hoyt .....8 1985 LaMarr Hoyt .....3 1986 Andy Hawkins ......209.1 1986 Dravecky & Hawkins ......3 1986 Dravecky, Hawkins, 1987 Eric Show......206.1 1987 Eric Show.....5 Jones & Thurmond......1 1988 Eric Show......234.2 1988 1987 Fric Show 13 Fric Show 3 Bruce Hurst.....244.2 1989 Andy Hawkins .....2 1989 Bruce Hurst.....10 1988 1990 Ed Whitson.....228.2 1990 Bruce Hurst.....9 1989 Bruce Hurst.....2 Benes & Hurst.....4 1991 Andy Benes.....223.0 1991 1990 Bruce Hurst.....4 1992 Andy Benes.....231.1 1992 Bruce Hurst......6 1991 Greg Harris .....2 1993 Andy Benes.....230.2 1993 Benes & Gr. Harris.....4 1992 Bruce Hurst.....4 1994 Andy Benes.....172.1 1994 Andy Ashby .....4 1993 Andy Benes.....2 1995 Joey Hamilton ......204.1 1995 Ashby & Hamilton .....2 1994 Andy Benes.....2 Ashby & Hamilton .....2 1996 Joey Hamilton ......211.2 1996 Joey Hamilton .....3 1995 Joey Hamilton .....1 Andy Ashby ......200.2 1997 Andy Ashby ......2 1996 1997 1998 Kevin Brown.....257.0 1998 Kevin Brown.....7 1997 None .....— 1999 Woody Williams ......208.1 1999 Kevin Brown.....3 Andy Ashby .....4 1998 2000 Matt Clement......205.0 2000 Woody Williams .....4 1999 Andy Ashby......3 Bobby Jones .....195.0 2001 2001 Adam Eaton .....2 2000 None .....-Kevin Jarvis.....1 2002 Brian Lawrence ......210.0 2002 Brett Tomko.....3 2001 2003 Brian Lawrence......210.2 2003 Eaton & Lawrence ......1 2002 Brian Lawrence.....2 2004 Brian Lawrence......203.0 2004 Brian Lawrence ......2 2003 None .....— Jake Peavy ......203.0 2005 Jake Peavy .....3 2004 Brian Lawrence.....1 2005 2006 Jake Peavy ......202.1 2006 Jake Peavy .....2 2005 Jake Peavy ......3 Jake Peavy ......223.1 2007 Hensley & Park .....1 2007 Greg Maddux .....1 2006 Banks, Peavy & Young.....1 2008 Jake Peavy .....173.2 2008 2007 None ..... Correia & Peavy.....1 Kevin Correia ......198.0 2009 2009 2008 None — 2010 Clayton Richard ......201.2 2010 Latos & Richard .....1 2009 Kevin Correia .....1 2011 Mat Latos .....194.1 2011 2010 Latos & Richard .....1 None ..... 2012 Clayton Richard ......218.2 2012 Bass, Marquis, Richard.....1 2011 None .....-Eric Stults.....203.2 & Volquez Eric Stults......2 Marquis, Richard & .....1 2013 2012 2013 2014 Ian Kennedy......201.0 Volquez 2014 Cashner & Ross.....2 2015 James Shields.....202.1 2013 Andrew Cashner .....1 2015 Tyson Ross .....1 2016 Luis Perdomo.....146.2 2014 Andrew Cashner ......2 Luis Perdomo.....1 2016 2017 Clayton Richard ......197.1 2015 None .....— 2017 Clayton Richard ......2 None .....-2018 Clayton Richard ......158.2 2016 2018 None .....-2017 Clayton Richard .....1 2018 None .....





Randy Jones tossed a league-high 25 complete games in 1976 to establish a Padres record.



ANNUAL PITCHING LEADERS								
	SAVES		GAMES STARTED		APPEARANCES			
1969	Billy McCool7	1969	Clay Kirby35	1969	Jack Baldschun61			
1970	Tom Dukes10	1970	Kirby & Dobson34	1970	Ron Herbel64			
1971	Al Severinsen8	1971	Clay Kirby36	1971	Al Severinsen59			
1972	Mike Corkins6	1972	Steve Arlin37	1972	Gary Ross60			
1973	Mike Caldwell10	1973	Greif & Kirby31	1973	Gary Ross58			
1974	Vicente Romo9	1974	Bill Greif35	1974	Larry Hardy76			
1975	Frisella & Greif9	1975	Randy Jones36	1975	Dave Tomlin67			
1976	Butch Metzger16	1976	Randy Jones40	1976	Butch Metzger77			
1977	Rollie Fingers*35	1977	Bob Shirley35	1977	Rollie Fingers78			
1978	Rollie Fingers*37	1978	Gaylord Perry37	1978	Rollie Fingers67			
1979	Rollie Fingers13	1979	Randy jones39	1979	Rollie Fingers54			
1980	Rollie Fingers23	1980	Curtis & Wise27	1980	Rollie Fingers66			
1981	Gary Lucas13	1981	Juan Eichelberger24	1981	Gary Lucas57			
1982	Gary Lucas13	1982	Tim Lollar34	1982	Gary Lucas65			
1983	Gary Lucas17	1983	Eric Show33	1983	Luis DeLeon63			
1984	Rich Gossage25	1984	Eric Show35	1984	Gossage & Lefferts62			
1985	Rich Gossage26	1985	Lollar & Whitson31	1985	Craig Lefferts60			
1986	Rich Gossage21	1986	Show & Whitson34	1986	Craig Lefferts83			
1987	Lance McCullers16	1987	Andy Hawkins34	1987	Lance McCullers78			
1988	Mark Davis28	1988	Hawkins & Whitson33	1988	Mark Davis62			
1989	Mark Davis*44	1989	Hurst, Rasmussen, Whitson33	1989	Mark Davis70			
1990	Craig Lefferts23	1990	Bruce Hurst33	1990	Greg Harris73			
1991	Craig Lefferts23	1991	Andy Benes33	1991	Maddux & Rodriguez64			
1992	Randy Myers38	1992	Andy Benes34	1992	Randy Myers66			
1993	Gene Harris23	1993	Greg Harris35	1993	Gene Harris59			
1994	Trevor Hoffman20	1994	Andy Benes25	1994	Pedro Martinez48			
1995	Trevor Hoffman31	1995	Andy Ashby31	1995	Trevor Hoffman55			
1996	Trevor Hoffman42	1996	Hamilton & Tewksbury33	1996	Trevor Hoffman70			
1997	Trevor Hoffman37	1997	Andy Ashby30	1997	Trevor Hoffman70			
1998	Trevor Hoffman*53	1998	Kevin Brown35	1998	Dan Miceli67			
1999 2000	Trevor Hoffman40 Trevor Hoffman43	1999	Hitchcock & Williams33	1999 2000	Dan Miceli66 Hoffman & Walker70			
		2000	Matt Clement34					
2001 2002	Trevor Hoffman43 Trevor Hoffman38	2001 2002	Bobby Jones33 Brett Tomko32	2001 2002	Trevor Hoffman62 Jeremy Fikac65			
2002	Rod Beck20	2002	Brian Lawrence33	2002	Mike Matthews77			
2003	Trevor Hoffman41	2003	Brian Lawrence34	2003	Linebrink & Otsuka73			
2004	Trevor Hoffman43	2004	Brian Lawrence33	2004	Scott Linebrink73			
2006	Trevor Hoffman*46	2005	Jake Peavy32	2005	Embree & Linebrink73			
2007	Trevor Hoffman42	2007	Maddux & Peavy34	2007	Heath Bell81			
2007	Trevor Hoffman30	2007	Jake Peavy27	2007	Heath Bell74			
2009	Heath Bell*42	2009	Kevin Correia33	2009	Luke Gregerson72			
2010	Heath Bell47	2010	Garland & Richard33	2010	Luke Gregerson80			
2010	Heath Bell43	2010	Latos & Stauffer31	2010	Chad Qualls77			
2012	Huston Street23	2012	Clayton Richard#33	2012	Luke Gregerson77			
2012	Huston Street33	2012	Eric Stults33	2012	Luke Gregerson77			
2013	Huston Street24	2013	lan Kennedy33	2013	Thayer & Torres70			
2014	Craig Kimbrel39	2015	Ross & Shields33	2015	Joaquin Benoit67			
2016	Fernando Rodney17	2015	Christian Friedrich23	2016	Brad Hand*82			
2017	Brad Hand21	2017	Jhoulys Chacin32	2017	Brad Hand72			
2017	Brad Hand24	2017	Clatyon Richard32	2017	Craig Stammen73			
2010		2018	Clatyon Richard27	2010	3.2.9 0.0			
		2010	5.60, 511 1 1010101027					

Blue indicates Padres single-season record

\* Led League

# Tied for League Lead

	PADRES WINS	PITCHERS WI	HO HAVE LED THE NL	NGS PITCHED	
PITCHER	W	YEAR	PITCHER	IP	YEAR
Randy Jones	22	1976	Randy Jones	315.1	1976
Jake Peavy	19	2007	<u></u>	SAVES	
	ERA				
			PITCHER	SV	YEAR
PITCHER	ERA	YEAR	Rollie Fingers	35	1977
Randy Jones	2.24	1975	Rollie Fingers	37	1978
Jake Peavy#	2.27	2004	Mark Davis	44	1989
Jake Peavý#	2.54	2007	Trevor Hoffman	*53	1998
	RIKEOUTS		Trevor Hoffman	46	2006
			Heath Bell	42	2009
PITCHER	K	YEAR	APF	PEARANCES	
Andy Benes	189	1994			
Jake Peavy	216	2005	PITCHER	G	YEAR
Jake Peavy#	240	2007	Brad Hand#	82	2016
			COM	PLETE GAMES	3
# Led the Majors					
* Tied NL Record			PITCHER	CG	YEAR
			Randy Jones	25	1976

				AREER BATTING	LEADERS			
	CAMES						ште	
1	GAMES Tony Gwynn	2 440	1.	Tony Curren		1.	Tony Gwynn	2 1 / 1
2.			2.	Tony Gwynn Mark Loretta		2.	Garry Templeton	
3			3.	Bip Roberts		3	Dave Winfield	
٠.	Tim Flannery			Ken Caminiti		٠.	Gene Richards	
	Gene Richards		5.			5.		
6.			6.	Wally Joyner		6.	Brian Giles	
	Will Venable		7.	Adrian Gonzalez			Adrian Gonzalez	
	Nate Colbert		8.			8.		
	Terry Kennedy			Johnny Grubb			Terry Kennedy	
	Brian Giles			Dave Winfield			Ryan Klesko	
	DOUD! 50			TDID: 50				
	Tony Cympa	E42		TRIPLES			HOME RU	
	Tony Gwynn		1.				Nate Colbert	
	Garry Templeton		2.	Gene Richards			Adrian Gonzalez	
	Brian Giles		3.	Dave Winfield		3.		
	Chase Headley		-	Will Venable			Dave Winfield	
	Dave Winfield			Garry Templeton		5.		
6.	Adrian Gonzalez		6.			6.	Ryan Klesko	
0	Ryan Klesko		7.			7.	Ken Caminiti	
8.	Terry Kennedy		8.			8.	Chase Headley	
40	Phil Nevin			Brian Giles		9.		
10.	Khalil Greene	150	10.	Luis Salazar	24	10.	Khalil Greene Fred McGriff	
	RUNS BATTED IN	N .		RUNS			Fred McGrill	04
1.	Tony Gwynn		1.	Tony Gwynn	1.383		AT-BATS	S
	Dave Winfield		2.			1.		
	Phil Nevin		3.				Garry Templeton	
	Adrian Gonzalez		4				Dave Winfield	
	Ryan Klesko		5.	D.1011 01100111111111111			Gene Richards	
	Nate Colbert		6.			5.		
7.			7.			6	Brian Giles	
	Terry Kennedy		8.	Garry Templeton		7.		
	Brian Giles		9.	Phil Nevin		8.	Terry Kennedy	
	Chase Headley			Steve Finley		9.	Adrian Gonzalez	
	ondoo rioddio y		10.	Otovo i ililoy			Phil Nevin	
	WALKS			STRIKEOU'	TS			,-
	Tony Gwynn		1.	Chase Headley	864		STOLEN BA	SES
2.	Brian Giles	509	2.	Nate Colbert	773	1.	Tony Gwynn	319
3.	Ryan Klesko	470	3.	Will Venable	722	2.	Gene Richards	242
	Dave Winfield		4.	Garry Templeton	684	3.	Alan Wiggins	171
5.	Gene Tenace	423	5.	Phil Nevin	669	4.	Bip Roberts	148
6.	Adrian Gonzalez	403	6.	Adrian Gonzalez	618	5.	Ozzie Smith	147
	Chase Headley		7.	Cito Gaston	595	6.	Lveitii oabieia	
8.	Nate Colbert	350	8.	Dave Winfield	585	7.	Dave Winfield	133
9.	Gene Richards	338	9.	Khalil Greene	521	8.	Will Venable	130
10.	Carmelo Martinez	327	10.	Benito Santiago	516	9.	Enzo Hernandez	129
						10.	Garry Templeton	101
-4	ON-BASE PERCENT			SLUGGING PERC			ON DAGE : 011	ucomo
	Gene Tenace			Ken Caminiti		_	ON-BASE + SL	
	Tony Gwynn			Fred McGriff		1.		
	Fred McGriff		3.	/ tariair Conzaidziiii			Fred McGriff	
	Ken Caminiti		4.			3.	Adrian Gonzalez	
	Ryan Klesko		5.			4.	,	
	Brian Giles		6.			5.		
	Mark Loretta		7.			6.	Tony Gwynn	
	Wally Joyner		8.	Tony Gwynn		7.	Gene Tenace	
	Adrian Gonzalez		9.	Steve Finley		8.	Dave Winfield	
10.	Quilvio Veras		10.	Wil Myers	454	9.		
							Brian Giles	
	Minimum of	1500 plate appe	aranca	s for hatting average	on hace percentag	na and	clugging percentage	









#### **CAREER PITCHING LEADERS**

			REER PITCHING				
MINE			1.00050			WINNING DEDGE	NTA CE
WINS	400	_	LOSSES	405	4	WINNING PERCEI	
1. Eric Show			Randy Jones			Bruce Hurst	
2. Randy Jones			Eric Show			Jake Peavy	
Jake Peavy			Clay Kirby			Joey Hamilton	
4. Ed Whitson			Andy Benes			Eric Show	
5. Andy Ashby	70	5.	Ed Whitson	72		Adam Eaton	
<ol><li>Andy Benes</li></ol>	69	6.	Jake Peavy	68	6.	Woody Williams	531
7. Andy Hawkins	60		Clayton Richard	68	7.	Andy Ashby	530
8. Clayton Richard		8.	Trevor Hoffman		8.	Ed Whitson	517
9. Joey Hamilton			Steve Arlin			Dave Dravecky	
Bruce Hurst			Andy Ashby			Greg Harris	
					Mini	mum 75 decisions	
GAMES			GAMES START			COMPLETE GA	
Trevor Hoffman			Randy Jones			Randy Jones	
<ol><li>Craig Lefferts</li></ol>	375	2.	Eric Show	230	2.	Eric Show	35
3. Luke Gregerson	363	3.	Jake Peavy	212	3.	Clay Kirby	34
4. Heath Bell	354	4.	Ed Whitson	208	4.	Steve Arlin	31
<ol><li>Eric Show</li></ol>	309	5.	Andy Benes	186	5.	Bruce Hurst	29
Scott Linebrink			Andy Ashby			Dave Dravecky	
7. Joe Thatcher			Clayton Richard			Ed Whitson	
8. Rollie Fingers			Andy Hawkins			Andy Hawkins	
Randy Jones			Clay Kirby			Andy Ashby	
Dale Thayer			Brian Lawrence		Э.	Bill Greif	
SHUTOUTS	40		SAVES			INNINGS PITCH	
1. Randy Jones			Trevor Hoffman			Randy Jones	
Steve Arlin			Heath Bell			Eric Show	
Eric Show			Rollie Fingers			Ed Whitson	
4. Bruce Hurst			Goose Gossage		4.	Jake Peavy	1,342.2
<ol> <li>Andy Benes</li> </ol>	8	5.	Huston Street	80	5.	Andy Benes	1,235.0
6. Andy Hawkins	7		Mark Davis		6.	Andy Ashby	1.212.0
Clay Kirby		7.				Clay Kirby	
8. Andy Ashby			Gary Lucas			Andy Hawkins	
Dave Dravecky			Brad Hand			Clayton Richard	
Dave Freisleben						Trevor Hoffman	
Fred Normon		10.	Craig Kimbrel	9	10.	nevoi noiiman	952.1
Fred Normon							
Ed Whitson	6						
	6		OTPIKE			WAL 1/2	
Ed Whitson  ERA  1. Trevor Hoffman		1.	STRIKEOUTS Jake Peavy		1.	WALKS Eric Show	593
ERA	2.76		Jake Peavy	1,348		Eric Show	
ERA 1. Trevor Hoffman	2.76	2.	Jake Peavy Andy Benes	1,348 1,036	2.	Eric Show	505
ERA  1. Trevor Hoffman	2.76 3.12 3.27	2. 3.	Jake Peavy Andy Benes Trevor Hoffman	1,348 1,036 1,029	2. 3.	Eric Show	505 435
ERA  1. Trevor Hoffman	2.76 3.12 3.27 3.29	2. 3. 4.	Jake Peavy Andy Benes Trevor Hoffman Eric Show	1,348 1,036 1,029 951	2. 3. 4.	Eric Show	505 435 414
ERA  1. Trevor Hoffman  2. Dave Dravecky  3. Bruce Hurst  4. Jake Peavy  5. Randy Jones	2.76 3.12 3.27 3.29 3.30	2. 3. 4. 5.	Jake Peavy	1,348 1,036 1,029 951 829	2. 3. 4. 5.	Eric Show	505 435 414 412
ERA  1. Trevor Hoffman  2. Dave Dravecky  3. Bruce Hurst  4. Jake Peavy  5. Randy Jones  6. Andy Benes		2. 3. 4. 5. 6.	Jake Peavy	1,348 1,036 1,029 951 829 802	2. 3. 4. 5.	Eric Show	505 435 414 412 402
ERA  1. Trevor Hoffman		2. 3. 4. 5. 6.	Jake Peavy		2. 3. 4. 5. 6.	Eric Show	
ERA  1. Trevor Hoffman	2.76 3.12 3.27 3.29 3.30 3.57 3.59	2. 3. 4. 5. 6. 7.	Jake Peavy	1,348 1,036 	2. 3. 4. 5. 6. 7.	Eric Show Clay Kirby Jake Peavy Randy Jones Andy Hawkins Andy Benes Clayton Richard Steve Arlin	
ERA  1. Trevor Hoffman	2.76 3.12 3.27 3.29 3.30 3.57 3.59	2. 3. 4. 5. 6. 7.	Jake Peavy	1,348 1,036 	2. 3. 4. 5. 6. 7.	Eric Show	
ERA  1. Trevor Hoffman	2.76 3.12 3.27 3.29 3.30 3.57 3.59 3.59 3.69	2. 3. 4. 5. 6. 7. 8. 9.	Jake Peavy		2. 3. 4. 5. 6. 7. 8. 9.	Eric Show Clay Kirby Jake Peavy Randy Jones Andy Hawkins Andy Benes Clayton Richard Steve Arlin	
ERA  1. Trevor Hoffman  2. Dave Dravecky  3. Bruce Hurst  5. Randy Jones  6. Andy Benes  7. Eric Show  8. Andy Ashby  9. Ed Whitson  0. Clay Kirby	2.76 3.12 3.27 3.29 3.30 3.57 3.59 3.69 3.73	2. 3. 4. 5. 6. 7. 8. 9.	Jake Peavy Andy Benes Trevor Hoffman Eric Show Andy Ashby Clay Kirby Ed Whitson Clayton Richard Randy Jones Joey Hamilton	1,348 1,036 1,029 951 829 802 767 678 677 639	2. 3. 4. 5. 6. 7. 8. 9.	Eric Show Clay Kirby Jake Peavy Randy Jones. Andy Hawkins Andy Benes Clayton Richard Steve Arlin. Ed Whitson Dave Freisleben	
ERA  1. Trevor Hoffman	2.76 3.12 3.27 3.29 3.30 3.57 3.59 3.59 3.69 3.73	2. 3. 4. 5. 6. 7. 8. 9.	Jake Peavy Andy Benes Trevor Hoffman Eric Show Andy Ashby Clay Kirby Ed Whitson Clayton Richard Randy Jones Joey Hamilton	1,348 1,036 1,029 951 829 802 767 678 677 639	2. 3. 4. 5. 6. 7. 8. 9.	Eric Show Clay Kirby Jake Peavy Randy Jones Andy Hawkins Andy Benes Clayton Richard Steve Arlin Ed Whitson Dave Freisleben DOUBLE PLA	
ERA  1. Trevor Hoffman		2. 3. 4. 5. 6. 7. 8. 9. 10.	Jake Peavy Andy Benes Trevor Hoffman Eric Show Andy Ashby Clay Kirby Ed Whitson Clayton Richard Randy Jones Joey Hamilton  STRIKEOUTS/S  Trevor Hoffman		2. 3. 4. 5. 6. 7. 8. 9. 10.	Eric Show. Clay Kirby Jake Peavy Randy Jones Andy Hawkins Andy Benes Clayton Richard Steve Arlin Ed Whitson Dave Freisleben  DOUBLE PLA Randy Jones	
ERA  1. Trevor Hoffman  2. Dave Dravecky  3. Bruce Hurst  4. Jake Peavy  5. Randy Jones  6. Andy Benes  7. Eric Show  8. Andy Ashby  9. Ed Whitson  0. Clay Kirby  OPPONENTS AVC  1. Trevor Hoffman  2. Jake Peavy	2.76 3.12 3.27 3.29 3.30 3.57 3.59 3.69 3.73	2. 3. 4. 5. 6. 7. 8. 9. 10.	Jake Peavy Andy Benes Trevor Hoffman Eric Show Andy Ashby Clay Kirby Ed Whitson Clayton Richard Randy Jones Joey Hamilton  STRIKEOUTS/S  Trevor Hoffman Jake Peavy	1,348 1,036 1,029 951 829 802 767 678 677 639	2. 3. 4. 5. 6. 7. 8. 9. 10.	Eric Show Clay Kirby Jake Peavy Randy Jones Andy Hawkins Andy Benes Clayton Richard Steve Arlin Ed Whitson Dave Freisleben  DOUBLE PLA Randy Jones Clayton Richard	
ERA  1. Trevor Hoffman	2.76 3.12 3.29 3.30 3.57 3.59 3.59 3.69 3.73	2. 3. 4. 5. 6. 7. 8. 9. 10.	Jake Peavy Andy Benes Trevor Hoffman Eric Show Andy Ashby. Clay Kirby Ed Whitson Clayton Richard Randy Jones Joey Hamilton  STRIKEOUTS/S  Trevor Hoffman Jake Peavy Andy Benes	1,348 1,036 1,029 951 829 802 767 678 677 639	2. 3. 4. 5. 6. 7. 8. 9. 10.	Eric Show. Clay Kirby Jake Peavy Randy Jones Andy Hawkins Andy Benes Clayton Richard Steve Arlin Ed Whitson Dave Freisleben  DOUBLE PLA Randy Jones. Clayton Richard Andy Ashby.	
ERA  1. Trevor Hoffman  2. Dave Dravecky  3. Bruce Hurst  4. Jake Peavy  5. Randy Jones  6. Andy Benes  8. Andy Ashby  9. Ed Whitson  0. Clay Kirby  OPPONENTS AVC  1. Trevor Hoffman  2. Jake Peavy  3. Andy Benes  4. Clay Kirby	2.76 3.12 3.27 3.29 3.30 3.57 3.59 3.69 3.73	2. 3. 4. 5. 6. 7. 8. 9. 10.	Jake Peavy Andy Benes Trevor Hoffman Eric Show Andy Ashby Clay Kirby Ed Whitson Clayton Richard Randy Jones Joey Hamilton  STRIKEOUTS/S  Trevor Hoffman Jake Peavy Andy Benes Adam Eaton	1,348 1,036 1,029 951 829 802 767 678 678 677 639	2. 3. 4. 5. 6. 7. 8. 9. 10.	Eric Show. Clay Kirby Jake Peavy Randy Jones. Andy Hawkins Andy Benes Clayton Richard Steve Arlin. Ed Whitson Dave Freisleben.  DOUBLE PLA Randy Jones. Clayton Richard Andy Ashby. Eric Show.	
ERA  1. Trevor Hoffman  2. Dave Dravecky  3. Bruce Hurst  4. Jake Peavy  5. Randy Jones  6. Andy Benes  7. Eric Show  8. Andy Ashby  9. Ed Whitson  0. Clay Kirby  OPPONENTS AVO  1. Trevor Hoffman  2. Jake Peavy  3. Andy Benes  4. Clay Kirby  5. Dave Dravecky		2. 3. 4. 5. 6. 7. 8. 9. 10.	Jake Peavy Andy Benes Trevor Hoffman Eric Show Andy Ashby Clay Kirby Ed Whitson Clayton Richard Randy Jones Joey Hamilton  STRIKEOUTS/S Trevor Hoffman Jake Peavy Andy Benes Adam Eaton Clay Kirby Clay Kirby	1,348 1,036 1,029 951 829 802 767 678 677 639	2. 3. 4. 5. 6. 7. 8. 9. 10.	Eric Show. Clay Kirby Jake Peavy Randy Jones. Andy Hawkins Andy Benes Clayton Richard Steve Arlin. Ed Whitson Dave Freisleben.  DOUBLE PLA Randy Jones. Clayton Richard Andy Ashby. Eric Show. Ed Whitson.	
ERA  1. Trevor Hoffman  2. Dave Dravecky  3. Bruce Hurst  4. Jake Peavy  5. Randy Jones  6. Andy Benes  8. Andy Ashby  9. Ed Whitson  0. Clay Kirby  OPPONENTS AVC  1. Trevor Hoffman  2. Jake Peavy  3. Andy Benes  4. Clay Kirby		2. 3. 4. 5. 6. 7. 8. 9. 10.	Jake Peavy Andy Benes Trevor Hoffman Eric Show Andy Ashby Clay Kirby Ed Whitson Clayton Richard Randy Jones Joey Hamilton  STRIKEOUTS/S  Trevor Hoffman Jake Peavy Andy Benes Adam Eaton	1,348 1,036 1,029 951 829 802 767 678 677 639	2. 3. 4. 5. 6. 7. 8. 9. 10.	Eric Show. Clay Kirby Jake Peavy Randy Jones. Andy Hawkins Andy Benes Clayton Richard Steve Arlin. Ed Whitson Dave Freisleben.  DOUBLE PLA Randy Jones. Clayton Richard Andy Ashby. Eric Show.	
ERA  1. Trevor Hoffman  2. Dave Dravecky  3. Bruce Hurst  4. Jake Peavy  5. Randy Jones  6. Andy Benes  7. Eric Show  8. Andy Ashby  9. Ed Whitson  0. Clay Kirby  OPPONENTS AVO  1. Trevor Hoffman  2. Jake Peavy  3. Andy Benes  4. Clay Kirby  5. Dave Dravecky	2.76 3.12 3.27 3.29 3.30 3.57 3.59 3.59 3.69 3.73	2. 3. 4. 5. 6. 7. 8. 9. 10.	Jake Peavy Andy Benes Trevor Hoffman Eric Show Andy Ashby. Clay Kirby Ed Whitson Clayton Richard Randy Jones Joey Hamilton  STRIKEOUTS/S  Trevor Hoffman Jake Peavy Andy Benes Adam Eaton Clay Kirby Andy Sheby.	1,348 1,036 1,029 951 829 802 767 678 677 639	2. 3. 4. 5. 6. 7. 8. 9. 10.	Eric Show. Clay Kirby Jake Peavy. Randy Jones. Andy Hawkins Andy Benes Clayton Richard Steve Arlin. Ed Whitson Dave Freisleben.  DOUBLE PLA Randy Jones. Clayton Richard Andy Ashby. Eric Show. Ed Whitson Brian Lawrence.	
ERA  1. Trevor Hoffman  2. Dave Dravecky  3. Bruce Hurst  4. Jake Peavy  5. Randy Jones  6. Andy Benes  8. Andy Ashby  9. Ed Whitson  0. Clay Kirby  OPPONENTS AVC  1. Trevor Hoffman  2. Jake Peavy  3. Andy Benes  4. Clay Kirby  5. Dave Dravecky  6. Bruce Hurst  7. Eric Show.	2.76 3.12 3.27 3.29 3.30 3.57 3.59 3.69 3.73	2. 3. 4. 5. 6. 7. 8. 9. 10. 1. 2. 3. 4. 5. 6. 7.	Jake Peavy Andy Benes Trevor Hoffman Eric Show Andy Ashby Clay Kirby Ed Whitson Clayton Richard Randy Jones Joey Hamilton  STRIKEOUTS/6 Trevor Hoffman Jake Peavy Andy Benes Adam Eaton Clay Kirby Andy Ashby Joey Hamilton	1,348 1,036 1,029 951 829 802 767 678 678 677 639	2. 3. 4. 5. 6. 7. 8. 9. 10. 1. 2. 3. 4. 5. 6. 6.	Eric Show. Clay Kirby Jake Peavy Randy Jones. Andy Hawkins Andy Benes Clayton Richard Steve Arlin. Ed Whitson Dave Freisleben  DOUBLE PLA Randy Jones. Clayton Richard Andy Ashby. Eric Show. Ed Whitson Brian Lawrence. Jake Peavy.	505 435 414 412 402 356 351 350 346  YS  176 139 122 114 103 98 98
ERA  1. Trevor Hoffman		2. 3. 4. 5. 6. 7. 8. 9. 10. 1. 2. 3. 4. 5. 6. 7. 8. 9. 1. 2. 3. 4. 5. 6. 7. 8. 9. 1. 1. 1. 1. 1. 1. 1. 1. 1. 1. 1. 1. 1.	Jake Peavy Andy Benes Trevor Hoffman Eric Show Andy Ashby. Clay Kirby Ed Whitson Clayton Richard Randy Jones Joey Hamilton  STRIKEOUTS/S  Trevor Hoffman Jake Peavy Andy Benes Adam Eaton Clay Kirby Andy Sheby.	1,348 1,036 1,029 951 829 802 767 678 677 639  DIP 9.72 9.04 7.55 7.04 6.40 6.16 6.15 6.08	2. 3. 4. 5. 6. 7. 8. 9. 10.	Eric Show. Clay Kirby Jake Peavy. Randy Jones. Andy Hawkins Andy Benes Clayton Richard Steve Arlin. Ed Whitson Dave Freisleben.  DOUBLE PLA Randy Jones. Clayton Richard Andy Ashby. Eric Show. Ed Whitson Brian Lawrence.	

Minimum 750 innings pitched for Strikeouts/9 IP, ERA and Opponents Avg

SINGLE-SEASON BATTING LEADERS									
GAMES				NG AVERAGE			HITS		
1. Dave Winfield		162 1.	Iony Gwynn	1994	.394	1. 10	ny Gwynn	1997	220
Steve Garvey		162 2.		1997	.372	2. 10	ny Gwynn	1987	218
Joe Carter				1987	.370		ny Gwynn		
Adrian Gonzalez				1995	.368		ny Gwynn		
Freddy Galvis				1993	.358		ark Loretta		208
6. Steve Garvey	1984 1			1984	.351		ny Gwynn		203
Steve Finley	1996 1	161 7.	Tony Gwynn	1989	.336	7. To	ny Gwynn	1985	197
Adrian Gonzalez	2007 1	161 8.	Mark Loretta	2004	.335	To	ny Gwynn	1995	197
Chase Headley	2010 1	161 9.	Gary Sheffie	ld1992	.330	9. Ste	eve Finley	1996	195
Chase Headley	2012 1	161 10.	Tony Gwynn	1986	.329	10. Ge	ene Richards	1980	193
DOUBLES	4007	10		TRIPLES			HOME RUN		
1. Tony Gwynn				1987			reg Vaughn		
2. Mark Loretta		47		s2006			nil Nevin		
Adrian Gonzalez				ds1978			en Caminiti		
4. Steve Finley	1996	45	Gene Richar	ds1981	1 12		drian Gonzalez		
5. Khalil Greene	2007			1977			ate Colbert		
6. Terry Kennedy		42	Gene Richar	ds1977	7 11		ate Colbert		
7. Tony Gwynn		41		1991		7. Ad	drian Gonzalez	2008	36
8. Steve Finley	1998	40 8.	Willie Davis .	1976	3 10	8. Fr	ed McGriff	1992	2 35
Brian Giles	2008	40	Dave Winfiel	d1979	9 10	9. Da	ave Winfield	1979	9 34
10. Ryan Klesko	2002	39	Tony Gwynn	1984	4 10	Ph	nil Plantier	1993	3 34
Yonder Alonso		39		1990					
				s2005					
			54101105011	2000					
RUNS BATTED IN				RUNS			AT-BATS		
1. Ken Caminiti	1996 1	130 1	Steve Finley	1996	126	1 St	eve Finley		655
2. Phil Nevin				1987	119		eve Garvey		654
3. Tony Gwynn				11998	112		drian Gonzalez		646
Greg Vaughn				erson1996	110		ene Richards		642
Adrian Gonzalez				i1996	109		ny Gwynn		642
6. Dave Winfield					109				634
				2004			e Carter		
7. Joe Carter				1986	107		evin Kouzmanoff		
Chase Headley				31984	106		oberto Alomar		
9. Ryan Klesko				2001	105		ny Gwynn		
10. Nate Colbert	1972 1	111 10.	Three Player	`S	104	10	ny Fernandez	1992	622
WALKS			STRIKEOUTS			STOLEN BASES			
1. Jack Clark19	89 1	132 1.		2017	180	1. Al:	an Wiggins		70
2. Gene Tenace19				on2007	160		an Wiggins		66
Rickey Henderson19				2016	160		ene Richards		61
4. Brian Giles20				2015	159		zzie Smith		57
Adrian Gonzalez20				ley2012	157		ene Richards		56
6. Gene Tenace19				1970	150		ny Gwynn		56
Fred McGriff19				2001	147		rry Mumphrey		52
8. Jack Clark19		103 7.			147		ave Roberts		49
Brian Giles20		104	Freddy Celvi	2015	147				49
				s2018	147		p Roberts		46
10. Gene Tenace19	78 1	101 10.	Nate Colbert	1973	146	10. EV	erth Cabrera	2012	44
ON-BASE PERCENTA		-		IG PERCENTAGE	00:		ON-BASE + SLU		1 000
1. Tony Gwynn19				1996	.621		en Caminiti		1.028
2. Tony Gwynn19				า1998	.597		ny Gwynn		1.022
3. Brian Giles20				2001	.588		nil Nevin		.976
4. Gene Tenace19				ld1992	.580		ary Sheffield		.965
<ol><li>Rickey Henderson19</li></ol>			Tony Gwynn	1994	.568	5. Gr	reg Vaughn	1998	.960
6. Jack Clark19	89 .4	<b>1</b> 10 6.	Dave Winfiel	d1979	.558	6. Ad	drian Gonzalez	2009	.958
7. Tony Gwynn19	84 .4	110 7.	Fred McGriff	1992	.556	7. To	ny Gwynn	1987	.958
8. Tony Gwynn19	97 .4	109 8.	Adrian Gonz	alez2009	.551	8. To	ny Gwynn	1997	.957
9. Ken Caminiti19				1997	.547		ave Winfield		.953
10. Adrian Gonzalez20	09 .4			1970	.543	10. Fr	ed McGriff	1992	.950

Current Padres in Bold



### SINGLE-SEASON PITCHING LEADERS

WINS		LOSS	FS		WINNING PERCENTAGE
1. Randy Jones	22 1	Randy Jones		4 22	1. Gaylord Perry1978 .77
2. Gaylord Perry1978		Steve Arlin			Dennis Rasmussen1988 .77
3. Randy Jones1975		Clay Kirby			3. Jake Peavy2007 .76
4. Jake Peavy2007		Steve Arlin			4. Butch Metzger1976 .73
5. Andy Hawkins 1985	18	Bill Greif			5. Kevin Brown1998 .72
Kevin Brown1998	18	Bobby Jones			6. Jake Peavy2004 .71
7. Andy Ashby1998		Clay Kirby			7. Woody Williams2006 .70
8. Tim Lollar	16	Bob Shirley			8. Andy Hawkins1985 .69
LaMarr Hoyt1985		Joe Niekro			9. Adam Eaton2005 .68
Eric Show1988	16	Dave Roberts			Chris Young2006 .68
Ed Whitson1989	16				Chiris fourig2000 .00
Eu Willison1969	10	Bill Greif Matt Clement			(minimum 45 deninimum)
					(minimum 15 decisions)
		Eric Stults	201	4 17	
OAMEO		04450.07	ADTED		COMPLETE CAMES
GAMES  1 Croin Lefforts 1096	83 1	GAMES ST		6 40	1 Pondy Japan 1076 2
1. Craig Lefferts		Randy Jones			1. Randy Jones
2. Brad Hand2016		Randy Jones			2. Randy Jones
3. Heath Bell2007		Steve Arlin			3. Dave Roberts1971 1
4. Cla Meredith2007		Gaylord Perry			4. Clay Kirby
Luke Gregerson2010		Clay Kirby			Eric Show1988 1
6. Rollie Fingers1977	78	Randy Jones			6. Steve Arlin1972 1
Lance McCullers1987		Randy Jones			7. Steve Arlin1971 1
8. Butch Metzger1976	77 8	Clay Kirby	196	9 35	Fred Norman1972 1
Mike Matthews2003	77	Bill Greif	197	4 35	Gaylord Perry1979 1
Chad Qualls2011		Bob Shirley			Bruce Hurst 1989 1
Luke Gregerson2012		Eric Show			
2 2 2 2 2 2 2 2 2 2 2 2 2 2 2 2 2 2 2 2		Andy Hawkins			
		Kevin Brown			
1. Fred Norman. 1972 Randy Jones. 1975 3. Randy Jones. 1976 4. Steve Arlin. 1971 Bruce Hurst. 1990 Bruce Hurst. 1992 7. 13 Players	6 2 5 3 4 4 4 5 4 3	Trevor Hoffman Heath Bell Trevor Hoffman Mark Davis Trevor Hoffman Heath Bell		0 47 6 46 9 44 0 43 1 43 5 43 1 43 6 42 7 42	1. Randy Jones     1976     315.       2. Randy Jones     1975     285.       3. Dave Roberts     1971     269.       4. Clay Kirby     1971     267.       5. Randy Jones     1979     263.       6. Gaylord Perry     1978     260.       7. Kevin Brown     1998     257.       8. Randy Jones     1978     251.       9. Pat Dobson     1970     251.       10. Steve Arlin     1972     250.
EARNED RUN AVERAGE		STRIKE	DUTS		WALKS
1. Dave Roberts1971 2	.10 1	Kevin Brown		257	1. Matt Clement2000 125
2. Randy Jones1975 2	.24 2	Jake Peavy	2007	240	2. Steve Arlin1972 122
3. Jake Peavy2004 2	.27 3	Clay Kirby	1971	231	3. Clay Kirby1970 120
4. Kevin Brown1998 2		Jake Peavy		216	4. Clay Kirby1972 116
5. Jake Peavy2007 2		James Shields		216	
					5. Dave Freisleben1974 112
6. Ed Whitson1990 2	.60 6	Jake Peavy		215	
6. Ed Whitson		Jake Peavy Tyson Ross	2006		6. Joey Hamilton1998 106
7. Ed Whitson1989 2	.66 7	Tyson Ross	2006	212	6. Joey Hamilton1998 106 7. Tim Lollar1984 105
7. Ed Whitson	.66 7 .69 8	Tyson Ross lan Kennedy	2006 2015 2014	212 207	6. Joey Hamilton1998 106 7. Tim Lollar1984 105 Edinson Volquez2012 105
7. Ed Whitson	.66 7 .69 8 .73 9	Tyson Ross Ian Kennedy Tyson Ross	2006 2015 2014 2014	212 207 195	6. Joey Hamilton
7. Ed Whitson	.66 7 .69 8 .73 9	Tyson Ross Ian Kennedy Tyson Ross Sterling Hitchcock	2006 2015 2014 2014 1999	212 207	6. Joey Hamilton
7. Ed Whitson	.66 7 .69 8 .73 9 .74 10	Tyson Ross Ian Kennedy Tyson Ross Sterling Hitchcock	2006 2015 2014 2014 1999	212 207 195 194	6. Joey Hamilton
7. Ed Whitson	.666 7 .699 8 .73 9 .74 10	Tyson Ross Ian Kennedy Tyson Ross Sterling Hitchcock  STRIKEOU  Andy Benes	2006 2015 2014 1999 TS/ 9 IP	212 207 195 194	6. Joey Hamilton
7. Ed Whitson	.666 7 .69 8 .73 9 .74 10	Tyson Ross Ian Kennedy Tyson Ross Sterling Hitchcock  STRIKEOU  Andy Benes Tyson Ross	2006 2015 2014 1999 TS/ 9 IP 1994 2015	212 207 195 194 9.87 9.73	6. Joey Hamilton
7. Ed Whitson	.666 7 .69 8 .73 9 .74 10	Tyson Ross	2006 2015 2014 2014 1999 TS/ 9 IP 1994 2015 2007	212 207 195 194 9.87 9.73 9.67	6. Joey Hamilton 1998 106 7. Tim Lollar 1984 105 Edinson Volquez 2012 105 9. Steve Arlin 1971 103 Clay Kirby 1971 103  DOUBLE PLAYS 1. Randy Jones 1975 36 3. Randy Jones 1976 34
7. Ed Whitson	.666 7 .69 8 .73 9 .74 10	Tyson Ross Ian Kennedy Tyson Ross Sterling Hitchcock  STRIKEOU  Andy Benes Tyson Ross Jake Peavy. James Shields		212 207 195 194 9.87 9.73	6. Joey Hamilton
7. Ed Whitson	.666 7 .69 8 .73 9 .74 10	Tyson Ross		212 207 195 194 9.87 9.73 9.67	6. Joey Hamilton 1998 106 7. Tim Lollar 1984 105 Edinson Volquez 2012 105 9. Steve Arlin 1971 103 Clay Kirby 1971 103  DOUBLE PLAYS 1. Randy Jones 1975 36 3. Randy Jones 1976 34
7. Ed Whitson	.666 7 .69 8 .73 9 .74 10	Tyson Ross Ian Kennedy Tyson Ross Sterling Hitchcock  STRIKEOU  Andy Benes Tyson Ross Jake Peavy James Shields Jake Peavy Jake Peavy		212 207 195 194 9.87 9.87 9.67 9.61	6. Joey Hamilton 1998 106 7. Tim Lollar 1994 106 Edinson Volquez 2012 106 9. Steve Arlin 1971 103 Clay Kirby 1971 103  DOUBLE PLAYS  1. Randy Jones 1975 36 2. Randy Jones 1975 36 3. Randy Jones 1976 36 4. Luis Perdomo 2017 33 Clayton Richard 2017 33
7. Ed Whitson	.666 7 .69 8 .73 9 .74 10	Tyson Ross		9.87 9.67 9.58 9.56	6. Joey Hamilton 1998 106 7. Tim Lollar 1994 105 Edinson Volquez 2012 105 9. Steve Arlin 1971 103 Clay Kirby 1971 103  DOUBLE PLAYS 1. Randy Jones 1975 36 2. Randy Jones 1976 34 4. Luis Perdomo 2017 32 Clayton Richard 2017 36 6. Brian Lawrence 2002 25
7. Ed Whitson	.666 7 .699 8 .73 9 .74 10	Tyson Ross		212 207 195 194 9.87 9.67 9.61 9.58 9.56 9.36	6. Joey Hamilton 1998 106 7. Tim Lollar 1984 105 Edinson Volquez 2012 105 9. Steve Arlin 1971 103 Clay Kirby 1971 103  DOUBLE PLAYS  1. Randy Jones 1975 36 3. Randy Jones 1976 34 4. Luis Perdomo 2017 32 Clayton Richard 2017 32 Clayton Richard 2017 36 8. Brian Lawrence 2002 25 7. Matt Clement 1999 26
7. Ed Whitson 1989 2 8. Bruce Hurst 1989 2 9. Gaylord Perry 1978 2 10. Randy Jones 1976 2  OPPONENTS BATTING AVG  1. Chris Young 2007 2 Chris Young 2007 2 4. Clay Kirby 1971 2 5. Mat Latos 2010 2 6. Jake Peavy 2005 2 7. Tim Lollar 1982 2 8. Clay Kirby 1972 2	.666 7 .69 8 .73 9 .74 10	Tyson Ross	2006 	212 207 195 194 9.87 9.73 9.67 9.58 9.56 9.36 9.30	6. Joey Hamilton 1998 106 7. Tim Lollar 1994 105 Edinson Volquez 2012 105 9. Steve Arlin 1971 103 Clay Kirby 1971 103  DOUBLE PLAYS  1. Randy Jones 1975 38 2. Randy Jones 1975 38 3. Randy Jones 2017 32 Clayton Richard 2017 32 Clayton Richard 2017 32 6. Brian Lawrence 2002 25 7. Matt Clement 1999 28 8. Clay Hensley 2006 27
7. Ed Whitson 1989 2 8. Bruce Hurst 1989 2 9. Gaylord Perry 1978 2 10. Randy Jones 1976 2  OPPONENTS BATTING AVG  1. Chris Young 2007 2. Chris Young 2007 4. Clay Kirby 1971 5. Mat Latos 2010 6. Jake Peavy 2005 7. Tim Lollar 1982 8. Clay Kirby 1972 8. Clay Kirby 1972 9. Bruce Hurst 1990	.666 7.69 8 8.773 9 7.74 10 10 192 1 1 1 10 10 10 10 10 10 10 10 10 10 10	Tyson Ross	2006	212 207 195 194 9.87 9.73 9.67 9.61 9.56 9.36 9.30 9.27	6. Joey Hamilton 1998 106 7. Tim Lollar 1994 105 Edinson Volquez 2012 105 9. Steve Arlin 1971 103 Clay Kirby 1971 103  DOUBLE PLAYS  1. Randy Jones 1976 34 2. Randy Jones 1976 34 4. Luis Perdomo 2017 32 Clayton Richard 2017 32 6. Brian Lawrence 2002 25 7. Matt Clement 1999 26 8. Clay Hensley 2006 27 9. Clayton Richard 2010 26 9. Clayton Richard 2010 26
7. Ed Whitson 1989 2 8. Bruce Hurst 1989 2 9. Gaylord Perry 1978 2 10. Randy Jones 1976 2  OPPONENTS BATTING AVG  1. Chris Young 2007 2 Chris Young 2007 2 4. Clay Kirby 1971 2 5. Mat Latos 2010 2 6. Jake Peavy 2005 2 7. Tim Lollar 1982 2 8. Clay Kirby 1972 2	.666 7.69 8 8.773 9 7.74 10 10 192 1 1 1 10 10 10 10 10 10 10 10 10 10 10	Tyson Ross	2006	212 207 195 194 9.87 9.73 9.67 9.61 9.56 9.36 9.30 9.27	6. Joey Hamilton 1998 106 7. Tim Lollar 1994 105 Edinson Volquez 2012 105 9. Steve Arlin 1971 103 Clay Kirby 1971 103  DOUBLE PLAYS  1. Randy Jones 1975 38 2. Randy Jones 1975 38 3. Randy Jones 2017 32 Clayton Richard 2017 32 Clayton Richard 2017 32 6. Brian Lawrence 2002 25 7. Matt Clement 1999 28 8. Clay Hensley 2006 27

#### **LOW-HIT GAMES**

#### **NO-HITTERS**

#### PADRES (None)

Note: The Padres are the only Major League club to have never thrown a no-hitter.

#### OPPONENTS (1)

OPPONENTS (10)									
PITCHER(S)									
RHP Dock Ellis (Pittsburgh) DATE/SITE: June 12, 1970 at San Diego Stadium - Game 1	SCORE:	PIT 2, SD 0	OF NOTE:	8 BB, 1 HBP					
RHP Milt Pappas (Chicago-NL) DATE/SITE: September 2, 1972 at Wrigley Field	SCORE:	CHI 8, SD 0	OF NOTE:	1 BB					
RHP Phil Niekro (Atlanta) DATE/SITE: August 5, 1973 at Fulton County Stadium	SCORE:	ATL 9, SD 0	OF NOTE:	3 BB, 1 error					
RHP Kent Mercker—starter, RHP Mark Wohlers, RHP Alejandro Pena ( DATE/SITE: September 11, 1991 at Fulton County Stadium	(Atlanta) SCORE:	ATL 9, SD 0	OF NOTE:	2 BB, 1 error					
RHP A.J. Burnett (Florida) DATE/SITE: May 12, 2001 at Qualcomm Stadium	SCORE:	FLA 3, SD 0	OF NOTE:	9 BB, 1 HBP					
LHP Bud Smith (St. Louis) DATE/SITE: September 3, 2001 at Qualcomm Stadium	SCORE:	STL 2, SD 0	OF NOTE:	4 BB, 1 error					
LHP Jonathan Sanchez (San Francisco) DATE/SITE: July 10, 2009 at AT&T Park	SCORE:	SF 8, SD 0	OF NOTE:	1 error					
RHP Tim Lincecum (San Francisco) DATE/SITE: July 13, 2013 at Petco Park	SCORE:	SF 9, SD 0	OF NOTE:	4 BB, 1 HBP					
RHP Tim Lincecum (San Francisco) DATE/SITE: June 25, 2014 at AT&T Park	SCORE:	SF 4, SD 0	OF NOTE:	1 BB					
RHP Walker Buehler—starter, LHP Tony Cingrani, RHP Yimi Garcia, LF DATE/SITE: May 4. 2018 at Estadio de Beisbol Monterrey	HP Adam Liberato SCORE:	ore (Los Angeles- LAD 4, SD 0	NL) OF NOTE:	5 BB					

#### **CLOSE CALLS (20)**

A look at San Diego's closest calls; Padres who have carried no-hitters into the eighth inning or beyond:

DATE/OPPONENT	PITCHER(S)	RESULT
July 21, 1970 vs. NYM	Clay Kirby	Manager Preston Gomez lifted Kirby after 8.0 no-hit innings vs. New York (NL).
		Jack Baldschun allowed a Bud Harrelson single to open the ninth.
Sept. 13, 1971 at HOU	Clay Kirby	Houston's John Edwards doubles with one out in the eighth.
Sept. 18, 1971 at SF	Clay Kirby	Giants Willie McCovey homered with no outs in the eighth.
July 18, 1972 vs. PHI	Steve Arlin	Philadelphia's Denny Doyle singled with two outs in the ninth.
July 3, 1975 vs. CIN	Randy Jones	Bill Plummer doubles in the eighth in Jones' second one-hitter of the season.
June 12, 1976 vs. PHI	Dave Freisleben	Philadelphia's Garry Maddox singles to lead off the eighth.
Sept. 13, 1976 vs. SF	Tom Griffin	San Francisco's Ken Reitz singles to lead of the eighth.
Sept. 29, 1976 vs. CIN	Brent Strom	Cincinnati's George Foster doubles to lead off the eighth.
July 16, 1977 vs. LAD	Bob Owchinko	Los Angeles' Steve Garvey reaches on a bunt single with one out in the eighth.
July 14, 1991 at NYM	Greg Harris	Mets Mackey Sasser leads off the eighth with a ground-rule double.
Aug. 3, 1991 at ATL	Andy Benes, Mike Maddux	Andy Benes tosses 6.0 hitless innings and is relieved by Mike Maddux.
3 -,	,	Maddux surrenders leadoff homer to Atlanta's Ron Gant in the eighth.
July 3, 1994 vs. NYM	Andy Benes	Rico Brogna collects the Mets Ione hit, a leadoff double in the eighth.
Sept. 5, 1997 vs. ATL	Andy Ashby	Kenny Lofton leads off the ninth with a single to right on a 3-2 pitch.
June 27, 1998 vs. ANA	Sterling Hitchcock	Anaheim's Phil Nevin homers on the first pitch of the top of the eighth inning.
July 3, 2004 vs. KC	Adam Eaton	Dee Brown doubles off the left field wall to open the eighth inning.
May 30, 2006 vs. COL	Chris Young	Brad Hawpe leads off the eighth with a double to right field.
Sept. 22, 2006 vs. PIT	Chris Young	Pinch-hitter Joe Randa hits a two-run homer to center with one out in the ninth.
Sept. 7, 2008 at MIL	Chris Young	Milwaukee's Gabe Kapler homers with two out in the eighth.
July 9, 2011 at LAD	Aaron Harang, Josh Spence,	Aaron Harang (6.0), Josh Spence (0.1), Chad Qualls (0.2) and Mike Adams (1.0) worked
, ., .	Chad Qualls, Mike Adams,	8.0 hitless innings before Luke Gregerson allows two-out double to Juan Uribe in the ninth
	Luke Gregerson	inning of a tie game.
July 20, 2014 vs. NYM		New York's Daniel Murphy doubles with two out in the eighth.
May 15, 2018 vs. COL	Jordan Lyles	Colorado's Trevor Story singles with one out in the eighth.

Way 13, 2010 vs. OOL Soldan Lyles	Colorado a rievor otory airigica witi	one out in the	eignar.
	ONE-HITTERS BY PADRES (	28)	
PITCHER (S)	DATE/OPPONENT	SCORE	HIT BY/INNING
Dick Kelley	July 6, 1969 vs. Houston (Game 2)	1-0	Menke, single in second
Clay Kirby	September 18, 1971 at San Francisco	2-1	McCovey, homer in eighth
Steve Arlin	June 23, 1972 vs. San Francisco	4-1	Maddox, triple in second
Dan Spillner	June 19, 1974 at Chicago (NL)	1-0	Monday, single in third
Randy Jones		1-0 (10 inn.)	Melendez, single in seventh
Randy Jones	July 3, 1975 vs. Cincinnati	2-1	Plummer, double in eighth
Eric Rasmussen	September 28, 1979 at San Francisco	2-0	Evans, single in second
Juan Eichelberger	June 2, 1982 at Chicago (NL)	3-1	Thompson, infield single in second
Dave Dravecky	July 30, 1984 vs. Los Angeles	12-0	Russell, double in seventh
Mark Thurmond	April 30, 1986 vs. St. Louis	5-0	McGee, single in seventh
Jimmy Jones	Sept. 21, 1986 at Houston	5-0	Knepper, triple in third
Andy Hawkins	April 24, 1988 vs. Houston	3-0	Doran, single in seventh
Bruce Hurst	April 10, 1989 vs. Atlanta	5-2	L. Smith, homer in third
Greg Harris, Craig Lefferts	July 14, 1991 at New York (NL)	2-1	Sasser, double in eighth
Bruce Hurst	May 18, 1992 vs. New York (NL)	3-0	Walker, infield single in sixth
Andy Benes, Gene Harris	July 7, 1993 at New York (NL)	2-0	Kent, infield single in second
Andy Benes	July 3, 1994 vs. New York (NL)	7-0	Brogna, double in eighth
Hitchcock, Hoffman	April 5, 1997 Philadelphia	4-1	Brogna, double in fifth
Kevin Brown	August 16, 1998 vs. Milwaukee (Game 1		Burnitz, single in seventh
Chris Young, Cla Meredith	September 22, 2006 vs. Pittsburgh	6-2	Randa, homer in ninth
Chad Gaudin, Heath Bell	June 28, 2009 at Texas	2-0	Young, single in first
Mat Latos, Greg Burke, Mike Ekstrom	July 29, 2009 at Cincinnati	7-1	Hairston Jr., homer in fourth
Clayton Richard, Mike Adams, Luke Gregerson	September 30, 2009 vs. Los Angeles (NL	.) 5-0	Kemp, single in first
Mat Latos	May 13, 2010 at San Francisco	1-0	Whiteside infield single in sixth
Cory Luebke, Ernesto Frieri	September 19, 2011 at Colorado	8-2	Ellis homer in sixth
Edinson Volquez	July 19, 2012 vs. Houston	1-0	Downs infield single in fourth
Andrew Cashner	September 16, 2013 at Pittsburgh	2-0	Tabata single to lead off seventh
Andrew Cashner	April 11, 2014 vs. Detroit	6-0	Davis single to center in sixth
Tyson Ross, Brad Hand	April 20, 2018 at Arizona	4-1	Walker double to center in eighth
Jordan Lyles, Kirby Yates, Brad Hand	May 15, 2018 vs. Colorado	4-0	Story single to left in eighth

#### **HOME RUN HISTORY**

#### INSIDE-THE-PARK HOMERS BY PADRES (20)

**PLAYER** Dave W. Roberts **Derrel Thomas** Luis Salazar Gene Richards Gene Richards Carmelo Martinez Garry Templeton John Kruk Tony Gwynn Bip Roberts Jack Howell Tony Gwynn\* Bret Boone Ruben Rivera Sean Burroughs Kvle Blanks Tony Gwynn Tony Gwynn

DATE/OPPONENT Sept. 29, 1973 vs. Los Angeles June 14, 1974 at Montreal July 8, 1982 at Philadelphia July 10, 1982 at New York (NL) Sept. 26, 1982 at Atlanta Sept. 2, 1984 at New York (NL) Sept. 17, 1987 vs. Atlanta Sept. 24, 1987 at Cincinnati July 29, 1988 vs. Cincinnati April 28, 1990 vs. Pittsburgh August 16, 1991 vs. Atlanta June 26, 1997 at Los Angeles (NL) May 11, 2000 at Cincinnati July 18, 2000 vs. Anaheim May 16, 2003 vs. Atlanta August 18, 2009 vs. Chicago (NL) June 13, 2010 vs. Seattle July 17, 2010 vs. Arizona August 5, 2010 at Los Angeles (NL) June 8, 2012 at Milwaukee

Chris Denorfia

# PADRES PITCHERS CAREER HOME RUN LEADERS

RK	PLAYERS	HOME RUNS
1.	Tim Lollar	8
2.	Mike Corkins	5
3.	Andy Benes	4
	Eric Show	4
	Joey Hamilton	4

### ALL-TIME PADRES GRAND SLAM LEADERS

	RK	PLAYERS	GRAND SLAMS
Т	1.	Phil Nevin	7
	2.	Nate Colbert	5
	3.	Steve Finley	4
		Adrian Gonzalez	4
		Hunter Renfroe	4
	5.	11 tied with	3

#### INSIDE-THE-PARK HOMERS AGAINST PADRES (32)

**PLAYER** Denny Doyle Cesar Geronimo Joe Morgan Pete Rose Paul Casanova Tito Fuentes Mike Schmidt Heity Cruz Lou Brock Bob Boone Ellis Valentine Pete Rose Jerry White Larry Bowa Tim Raines Larry Walker Ken Caminiti Mitch Webster Reggie Sanders Ron Gant\* Kenny Lofton Barry Bonds Mike Lansing Jimmy Rollins Dustan Mohr Kelly Stinnett Kazuo Matsui Garrett Atkins Stephen Drew Shane Victorino Justin Upton Kurt Suzuki Orlando Arcia JT Riddle

DATE/OPPONENT July 18, 1970 vs. Philadelphia July 2, 1972 vs. Cincinnati May 18, 1973 at Cincinnati June 29, 1973 at Cincinnati August 5, 1973 at Atlanta Sept. 23, 1973 at San Francisco April 27, 1974 vs. Philadelphia June 18, 1976 at St. Louis June 18, 1976 at St. Louis June 18, 1976 at St. Louis
July 10, 1976 at Philadelphia - Gm 2
May 21, 1977 at Montreal
Sept. 7, 1978 at Cincinnati
June 12, 1980 at Montreal
August 21, 1980 at Philadelphia
May 7, 1981 at Montreal
May 5, 1992 at Montreal
May 22, 1993 vs. Houston
June 21, 1994 vs. Los Angeles June 21, 1994 vs. Los Angeles April 29, 1995 vs. Cincinnati April 29, 1995 vs. Cincinnati April 20, 1997 vs. St. Louis May 27, 1997 vs. Atlanta Sept. 21, 1997 vs. San Francisco Sept. 6, 1998 at Colorado August 4, 2004 vs. Philadelphia July 10, 2005 at Colorado August 29, 2005 vs. Arizona April 20, 2006 vs. New York (NL) September 23, 2007 vs. Colorado April 5, 2010 at Arizona April 24, 2011 vs. Philadelphia August 25, 2012 at Arizona May 20, 2014 vs. Minnesota June 17, 2017 vs. Milwaukee May 29, 2018 vs. Miami

\*During Padres Paradise Series in Honolulu, HI

### **LONGEST HOME RUNS AT PETCO PARK**

PLAYER	TEAM	DISTANCE	DATE
Alex Dickerson	San Diego	479'	September 9, 2016
<ol><li>Melvin Upton Jr.</li></ol>	San Diego	465'	June 28, 2016
<ol><li>Patrick Kivlehan</li></ol>	San Diego	464'	August 20, 2016
<ol><li>Hunter Renfroe</li></ol>	San Diego	462'	July 24, 2017
<ol><li>Franchy Cordero</li></ol>	San Diego	459'	April 28, 2018
<ol><li>6. Adrian Gonzalez</li></ol>	San Diego	458'	April 26, 2009
<ol><li>Yasiel Puig</li></ol>	Los Angeles-NL	457'	September 21, 2013
8. Franmil Reyes	San Diego	455'	June 5, 2018
<ol><li>Carl Crawford</li></ol>	Los Angeles-NL	454'	September 4, 2015
10. Andruw Jones	Atlanta	453'	July 15, 2006
Russell Branyan	San Diego	453'	September 24, 2006
Chris Davis	Baltimore	453'	<sup>•</sup> August 7, 2013

Everth Cabrera
\*Grand Slam

### **ALL-TIME SINGLE-SEASON RECORDS**

CLUB GENERAL		
BEST HOME RECORD		
MOST HOME WINS MOST ROAD WINS MOST HOME LOSSES MOST ROAD LOSSES	46, 1996 54, 1972	FEWEST HOME WINS (min 81 games)
HOME WINS VS. ONE CLUB ROAD WINS VS. ONE CLUB LOSSES VS. ONE CLUB HOME LOSSES VS. ONE CLUB AWAY LOSSES VS. ONE CLUB MOST WINS IN A MONTH		
MOST WON MOST LOSTMOST WON, HOMEMOST WON, AWAYMOST LOST HOME		34, 2x, 1972 & 1976 20, 2x, 2007 & 2010 23, 2x, 1969 & 1976 44, 2007 13, 1985 13, 2001 15, 1969 5, 2x, vs. Houston, 1984 and vs. Los Angeles-NL, 2002 5, 9x, last by San Francisco, 2015
SEASON SWEEP BY OPPOSITION SWEEPS BY PADRES AT SAN DIEGO SWEEPS BY OPPOSITION AT SAN D	) IEGO	
ONE-RUN GAMES MOST PLAYED. MOST WON. MOST LOST MOST WON, HOME. MOST WON, ROAD. MOST LOST, HOME MOST LOST, ROAD.	34, 1978 & 1984 37, 1970 25, 2014 15, 1978 & 1984	FEWEST WON (non-strike seasons).       16, 2008         FEWEST LOST.       15, 2001, '04         FEWEST WON, HOME       8, 2017         FEWEST WON, ROAD.       3, 2008         FEWEST LOST, HOME       3, 1974         FEWEST LOST, ROAD.       7, 1997
MOST WON		
MOST LOST		
1-0 GAMES  MOST WON  MOST LOST		
VS. LEFTHANDERS  MOST WON  MOST LOST		
MOST GAMES WON, STARTERS MOST GAMES LOST, STARTERS		
MOST GAMES WON, RELIEVERS MOST GAMES LOST, RELIEVERS		32, 1977 35, 2002
PLAYERS USED SEASON, MOSTSEASON, FEWEST	59, 2002 and 2008 31, 1984	PITCHERS USED         SEASON, MOST

<sup>\*</sup> Major League Record# National League Record

<sup>+</sup> Ties Major League Record

### **ALL-TIME SINGLE-SEASON RECORDS (CONT.)**

CLU	о.	ъ		т п	112
LLU	0	0	AI.	ш	ı

	CLUB BATTING	
BATTING AVERAGE:	HIGHEST — .275 in 1994	LOWEST — .225 in 1969
AT-BATS:	MOST — 5,655 in 1996	FEWEST — 5,294 in 2014
RUNS SCORED:	MOST — 795 in 1997	FEWEST — 468 in 1969
HITS:	MOST — 1,521 in 2004	FEWEST — 1,199 in 2014
SINGLES:	MOST — 1,105 in 1980 MOST — 322 in 2007	FEWEST — 804 in 2017
DOUBLES:	MOST — 322 in 2007	FEWEST — 180 in 1969
TRIPLES:	MOST — 53 in 1979	FEWEST — 16 in 1997
HOME RUNS:	MOST — 189 in 2017	FEWEST — 64 in 1976
AT HOME:	MOST — 89 in 2017	FEWEST — 29 in 1980
ON THE ROAD:	MOST — 104 in 1970 MOST — 10 in 2001	FEWEST — 34 in 1976
GRAND SLAMS:	MOST — 10 in 2001	FEWEST — 0 in 1973, '79, '82, '87
RUNS BATTED IN:	MOS I — 761 in 1997	FEWEST — 431 in 1969
EXTRA-BASE HITS:	MOST — 524 in 2007 MOST — 2,322 in 2006	FEWEST — 305 in 1980
TOTAL BASES:	MOST — 2,322 in 2006	FEWEST — 1,764 in 1969
SLUGGING PERCENTAGE:	HIGHEST — .416 in 2006	LOWEST — .329 in 1969
PINCH HITS:	MOST — 74 in 1986	FEWEST — 35 in 1985, '88
PINCH-HIT GAME-WINNING RBI:	MOS1 — 9 In 2013	FEWEST — 0 in 2011, '16
PINCH-HIT AVERAGE:	HIGHEST — .276 in 1978 MOST — 11 in 2014	LOWEST — .161 in 2011
PINCH-HIT HOME RUNS:	MOST — 11 in 2014	FEWEST — 1 in 1979, '87
PINCH-HIT GAME-WINNING RBI: PINCH-HIT AVERAGE: PINCH-HIT HOME RUNS: STOLEN BASES: CALIGHT STEAL ING:	MOST — 239 in 1980	FEWEST — 36 in 2008
CAUGHT STEALING:	MOST — 91 in 1987	FEWEST — 17 in 2008
HOME RUNS vs. ONE NL CLUB:	MOST — 28 vs. ARI, '07 & '10	FEWEST — 0 vs. PIT, 2014
STRIKEOUTS:	MOST — 1,523 in 2018 MOST — 678 in 2001 MOST — 1,239 in 1980 MOST — 59 in 1993	FEWEST — 716 in 1976
BASE ON BALLS:	MOST — 678 in 2001	FEWEST — 401 in 1973
LEFT ON BASE:	MOST — 1,239 in 1980	FEWEST — 965 in 2016
HIT BY PITCH:	MOST — 59 in 1993	FEWEST — 9 in 1989
SACRIFICE HITS:	MOST — 133 in 1975 MOST — 66 in 2004	FEWEST — 29 in 2001
SACRIFICE FLIES:	MOST — 66 in 2004	FEWEST — 19 in 1971
GROUNDED INTO DOUBLE PLAYS:	MOST — 146 in 1996	FEWEST — 81 in 1978
SHUTOUTS:	MOST — 23 in 1969 & '76	FEWEST — 3 in 2004

### **CLUB PITCHING**

EARNED RUN AVERAGE:	LOWEST — 3.27 in 2014	HIGHEST — 4.98 in 1997
COMPLETE GAMES:	MOST — 47 in 1976	FEWEST — 0 in 2011, '18
STRIKEOUTS:	MOST — 1,399 in 2018	FEWEST — 652 in 1976
BASE ON BALLS:	MOST — 715 in 1974	FEWEST — 422 in 2004
HITS:	MOST — 1,581 in 1997	FEWEST — 1,300 in 2014
RUNS ALLOWED:	MOST — 891 in 1997	FEWEST — 577 in 2014
SAVES:	MOST — 59 in 1998	FEWEST — 18 in 1976
WILD PITCHES:	MOST — 73 in 1999 & 2017	FEWEST — 23 in 1985
BALKS:	MOST — 25 in 1977	FEWEST — 2 in 2004 & 2013
HIT BATSMEN:	MOST — 75 in 2017	FEWEST — 12 in 1978, '80
HOME RUNS ALLOWED:	MOST — 226 in 2017	FEWEST — 74 in 1978
HOME RUNS ALLOWED vs. ONE NL CLUB:	MOST — 37 by COL, 2001	FEWEST — 1, several times
SHUTOUTS:	MOST — 20 in 2007, '10	FEWEST — 2 in 1997

### **CLUB FIELDING**

FIELDING PERCENTAGE:	HIGHEST — .988 in 2010	LOWEST — .971 in 1975, '77
ERRORS:	FEWEST — 72 in 2010	MOST — 189 in 1977
DOUBLE PLAYS:	MOST — 178 in 2017	FEWEST — 0 in 1973
PUTOUTS:	MOST — 4,467 in 1996	FEWEST — 4,263 in 1999
ASSISTS:	MOST — 2,012 in 1980	FEWEST — 1,529 in 2005
TOTAL CHANCES:	MOST — 6,543 in 1980	FEWEST — 5,977 in 2014
PASSED BALLS:	MOST — 22 in 1987	FEWEST — 2 in 1992

<sup>\*\*\*</sup>All club records are only in seasons with at least 162 games played

ALL-TIME SINGLE-SEASON RECORDS (CONT.)		
INDIVIDUAL BATTING		
BATTING AVERAGE		
SLUGGING PERCENTAGE		
GAMES PLAYED 162, Dave Winfield, 1980; Steve Garvey, 1985; Joe C		
RUNS SCORED		
HITS		
TOTAL BASES		
SINGLES		
DOUBLES		
TRIPLES		
HOME RUNS	50 Grea Vaughn 1998	
MOST GAMES HITTING HOME RUNS FROM BOTH SIDES OF PLATE	4 Ken Caminiti 1996	
RUNS BATTED IN		
GRAND SLAMS		
GAME-WINNING RBI		
PINCH-HIT AVERAGE (Minimum 20 at bats)		
MOST PINCH HITS		
STOLEN BASES		
STRIKEOUTS, MOST		
STRIKEOUTS, FEWEST (Minimum 502 Plate App.)		
BASE ON BALLS		
INTENTIONAL WALKS		
SACRIFICE HITS		
SACRIFICE FLIES		
HIT BY PITCH		
GROUNDED INTO DOUBLE PLAYS, MOST25, Ste	eve Garvey, 1984 & 1985 & Kevin Kouzmanoff, 2009	
GROUNDED INTO DOUBLE PLAYS, FEWEST (Minimum 502 Plate App	o.)	
INDIVIDUAL PITCH	ING	
APPEARANCES, MOST		
COMPLETE GAMES		
STARTS	40, Randy Jones, 1976	
GAMES FINISHED	69, Rollie Fingers, 1977	
SHUTOUTS		
VICTORIES, MOST	22, Randy Jones, 1976	
WON-LOST PCT. (Min. 15 decisons)		
LOSSES		
INNINGS PITCHED		
RUNS ALLOWED		
EARNED RUNS ALLOWED	117, Bill Greif, 1974 & Matt Clement, 2000	
HITS	274, Randy Jones, 1976	
BASE ON BALLS		
STRIKEOUTS		
STRIKEOUTS/9 INNINGS (Min. 162 IP)	9.87, Andy Benes, 1994	
LOWEST ERA (Min. 162 IP)	2.10, Dave Roberts, 1971	
HOME RUNS ALLOWED		
SAVES		
HIT BATSMEN		
WILD PITCHES		
BALKS	6, Tom Griffin & Bob Shirley, 1977	
MICCELL ANEQUE PECOPRO		
MISCELLANEOUS REC		
YOUNGEST PADREBrian Greer, at Los An OLDEST PADREJesse Oi		
INDIVIDUAL FIELDI	ING.	
BEST FIELDING PERCENTAGE (min. 2/3 of team games played) FIRST BASEMAN		
SECOND BASEMAN		

 SHORTSTOP
 986, Freddy Galvis 2018

 THIRD BASEMAN
 990, Kevin Kouzmanoff, 2009

 OUTFIELDER
 1.000, Eric Owens, 2000, Dave Roberts, 2006 & Will Venable, 2014

 CATCHER (min. 1/2 of team games played)
 998, Gene Tenace, 1979

 PITCHER (min. 1.0 IP per team game)
 1.000, 23 times, last by lan Kennedy, 2014

### ALL-TIME SINGLE-GAME RECORDS

	CLUB GENERAL
PLAYERS USED	
PADRES (9-Inning Game)	
LONGEST GAME, INNINGS	
LONGEST GAME TIME, 9 INNINGS	
HOME	
SHORTEST GAME TIME, 9 INNINGS	
HOME	
	1:36, at Philadelphia, July 11, 1976
LONGEST GAME TIME, EXTRA INNINGS	0.47
	6:17, vs. Houston, August 15, 1980 (20 innings)
SHORTEST GAME TIME. EXTRA INNINGS	
	2:00, vs. St. Louis (10 innings), May 19, 1975
LARGEST MARGINS OF VICTORY, DEFEAT	
MARGIN OF DEFEAT	19, at Chicago-NL, May 13, 1969 (19-0),
	vs. Los Angeles-NL, June 28, 1969 (19-0) and at Colorado, September 20, 2005 (20-1)
LARGEST SHUTOUTS	· · · · · · · · · · · · · · · · · · ·
VICTORY	
	19-0, at Chicago (NL), May 13, 1969 and vs. Los Angeles, June 28, 1969

CLUI	B BATTING
	48, at Atlanta, August 12, 2003 and at Milwaukee, August 11, 2009
AT-BATS IN EXTRA-INNING GAME	
RUNS SCORED IN NINE-INNING GAME	
RUNS SCORED IN EXTRA-INNING GAME	
RUNS SCORED IN A LOSS	
MOST RUNS, BOTH TEAMS IN NINE-INNING GAME	
MOST RUNS, BOTH TEAMS IN EXTRA-INNING GAME	
	24, vs. San Francisco, April 19, 1982 and at Atlanta, August 12, 2003
HITS IN EXTRA-INNING GAME	21, vs. Houston, July 5, 1969 and at San Francisco, May 23, 1970
MOST HITS. BOTH TEAMS IN NINE-INNING GAME	
DOUBLES	9, at Cincinnati, August 12, 2007
TRIPLES	4, twice, at Pittsburgh, June 2, 1970 and at St. Louis, May 5, 1978
EXTRA-BASE HITS	
TOTAL BASES	
PADRES	
PLINS BATTED IN	
PADRES	
OPPONENTS	
BASE ON BALLS IN NINE-INNING GAME	12, four times, last at San Francisco, May 11, 2010
BASE ON BALLS IN EXTRA-INNING GAME	
INTENTIONAL BASE ON BALLS IN NINE-INNING GAME	4, three times, last vs. Montreal, August 18, 1988
INTENTIONAL BASE ON BALLS IN EXTRA-INNING GAME	6, vs. Pittsburgh, August 25, 1979 (19 inn.)
STRIKEOUTS IN NINE-INNING GAME	
STRIKEOUTS IN EXTRA-INNING GAME	20, three times, last at Arizona, July 8, 2018 (16 inn.)
STOLEN BASES	
PADRES	
OPPONENTS	
MOST LEFT ON BASE	
OPPONENTS IN NINE-INNING GAME	
PADRES IN EXTRA INNINGS	26, vs. Pittsburgh, August 25, 1979 (19 inn.)
OPPONENTS IN EXTRA INNINGS	23, at Montreal, May 21, 1977 (21 inn.)
FEWEST LEFT ON BASE	
	0, 13 times, last at San Francisco, May 1, 2018
OPPONENTS	0, six times, last at Pittsburgh, September 16 & 18, 2013
	8, vs. San Francisco, September 16, 1986
GROUNDED INTO DOUBLE PLAYS IN EXTRA-INNING GAME	6, at Colorado, June 5, 1997 (11 inn.)

ALL-TIME SINGLE-GA	ME RECORDS (CONT.)
	ITCHING
EARNED RUNS ALLOWED	
SINGLES ALLOWED IN EXTRA-INNING GAME	
	8, at Arizona, May 7, 2015 and vs. Houston, August 6, 1970
	4, three times, last June 25, 2015 at San Francisco
TRIPLES ALLOWED IN EXTRA-INNING GAME	
HOME RUNS ALLOWED IN NINE-INNING GAME	7, four times, last at Minnesota, September 12, 2017
STRIKEOUTS IN EXTRA-INNING GAME.	
	at Chicago-NL, July 31, 2002 (11 inn.)
	vs. Colorado, April 17, 2008 (22 inn.)
WALKS ISSUED IN EXTRA-INNING GAME	
INTENTIONAL WALKS IN MINE-INMING GAME	
HIT BATTERS	5, at Yes, 7 day 35t 25, 1000 (10 lill.)
WILD PITCHES	
BALKS	3, at Philadelphia, September 2, 1986
	es, last September 24, 2015 vs. San Francisco (three times in 2012)
CLUB F	IELDING
DOUBLE PLAYS IN NINE-INNING GAME	
DOUBLE PLAYS IN EXTRA-INNING GAME	
TRIPLE PLAYS TURNED BY BOTH TEAMS	
TRIPLE PLAYS BY OPPONENTS	
ASSISTS IN NINE-INNING GAME	26 vs Pittshurgh May 22 1969
ASSISTS IN EXTRA-INNING GAME	
EDDODS IN NINE INNING CAME	r, vs. Priliadelprila, July 12, 1992 and at Washington, August 5, 2005
	6 six times last vs Atlanta lung 1 1000
ERRORS IN EXTRA-INNING GAME	6. six times, last vs. Atlanta, June 1, 1990
ERRORS IN EXTRA-INNING GAME	6, six times, last vs. Atlanta, June 1, 1990 6, at New York-NL, May 7, 1972
ERRORS IN EXTRA-INNING GAMEINDIVIDUA	6, six times, last vs. Atlanta, June 1, 1990 6, at New York-NL, May 7, 1972
ERRORS IN EXTRA-INNING GAME	6, six times, last vs. Atlanta, June 1, 1990
ERRORS IN EXTRA-INNING GAME.  AT-BATS IN NINE-INNING GAME.  AT-BATS IN EXTRA-INNING GAME	6, six times, last vs. Atlanta, June 1, 1990 6, at New York-NL, May 7, 1972 L BATTING 7, twice, Mark Kotsay and Ryan Klesko at Montreal, May 19, 2001 nzalez and Tadahito Iguchi vs. Cincinnati, May 25, 2008 (18 innings) 5, Al Martin vs. Houston, April 16, 2000
ERRORS IN EXTRA-INNING GAME  INDIVIDUA  AT-BATS IN NINE-INNING GAME	6, six times, last vs. Atlanta, June 1, 1990 6, at New York-NL, May 7, 1972  LEBATTING 7, twice, Mark Kotsay and Ryan Klesko at Montreal, May 19, 2001 nzalez and Tadahito Iguchi vs. Cincinnati, May 25, 2008 (18 innings) 5, Al Martin vs. Houston, April 16, 2000 6, Adrian Gonzalez (6-for-6) at Milwaukee, August 11, 2009
ERRORS IN EXTRA-INNING GAME  AT-BATS IN NINE-INNING GAME	6, six times, last vs. Atlanta, June 1, 1990  LEBATTING 7, twice, Mark Kotsay and Ryan Klesko at Montreal, May 19, 2001 nzalez and Tadahito Iguchi vs. Cincinnati, May 25, 2008 (18 innings) 5, Al Martin vs. Houston, April 16, 2000 6, Adrian Gonzalez (6-for-6) at Milwaukee, August 11, 2009 Tony Gwynn (6-for-7) vs. San Francisco, August 4, 1993 (12 innings)
ERRORS IN EXTRA-INNING GAME  AT-BATS IN NINE-INNING GAME. AT-BATS IN EXTRA-INNING GAME	6, six times, last vs. Atlanta, June 1, 1990  LL BATTING 7, twice, Mark Kotsay and Ryan Klesko at Montreal, May 19, 2001  nzalez and Tadahito Iguchi vs. Cincinnati, May 25, 2008 (18 innings)
ERRORS IN EXTRA-INNING GAME  AT-BATS IN NINE-INNING GAME. AT-BATS IN EXTRA-INNING GAME. HITS IN NINE-INNING GAME. HITS IN NINE-INNING GAME. HITS IN EXTRA-INNING GAME. G, three times, last SINGLES IN NINE-INNING GAME. SINGLES IN STRA-INNING GAME. S, Gene Richards vs. Montreal, July SINGLES IN EXTRA-INNING GAME.	6, six times, last vs. Atlanta, June 1, 1990 6, at New York-NL, May 7, 1972  LEBATTING 7, twice, Mark Kotsay and Ryan Klesko at Montreal, May 19, 2001 nzalez and Tadahito Iguchi vs. Cincinnati, May 25, 2008 (18 innings) 5, Al Martin vs. Houston, April 16, 2000 6, Adrian Gonzalez (6-for-6) at Milwaukee, August 11, 2009 Tony Gwynn (6-for-7) vs. San Francisco, August 4, 1993 (12 innings) ati, September 5, 1984 and Adrian Gonzalez at Milwaukee, August 11, 2009 26, 1977 (15 innings) and Bill Fahey at Houston, September 5, 1979 (10 innings)
ERRORS IN EXTRA-INNING GAME  AT-BATS IN NINE-INNING GAME.  AT-BATS IN EXTRA-INNING GAME.  AT-BATS IN EXTRA-INNING GAME.  HITS IN NINE-INNING GAME.  HITS IN AND SAME.  HITS IN AND SAME.  SINGLES IN NINE-INNING GAME.  SINGLES IN NINE-INNING GAME.  SINGLES IN EXTRA-INNING GAME.  SOME SAME SAME SAME SAME SAME SAME SAME SA	6, six times, last vs. Atlanta, June 1, 1990  LL BATTING 7, twice, Mark Kotsay and Ryan Klesko at Montreal, May 19, 2001 7, twice, Mark Kotsay and Ryan Klesko at Montreal, May 19, 2001
ERRORS IN EXTRA-INNING GAME  AT-BATS IN NINE-INNING GAME	6, six times, last vs. Atlanta, June 1, 1990 6, at New York-NL, May 7, 1972  LEBATTING 7, twice, Mark Kotsay and Ryan Klesko at Montreal, May 19, 2001 nzalez and Tadahito Iguchi vs. Cincinnati, May 25, 2008 (18 innings) 5, Al Martin vs. Houston, April 16, 2000 6, Adrian Gonzalez (6-for-6) at Milwaukee, August 11, 2009 Tony Gwynn (6-for-7) vs. San Francisco, August 4, 1993 (12 innings) ati, September 5, 1984 and Adrian Gonzalez at Milwaukee, August 11, 2009 26, 1977 (15 innings) and Bill Fahey at Houston, September 5, 1979 (10 innings) 3, 38 times, last Everth Cabrera at Cleveland, April 8, 2014 21, 16 times, last Jose Pirela vs. Pittsburgh, July 29, 2017 3, nine times, Nate Colbert at Atlanta, August 1, 1972 (Game 2),
ERRORS IN EXTRA-INNING GAME  AT-BATS IN NINE-INNING GAME	6, six times, last vs. Atlanta, June 1, 1990  LEBATTING 7, twice, Mark Kotsay and Ryan Klesko at Montreal, May 19, 2001 nzalez and Tadahito Iguchi vs. Cincinnati, May 25, 2008 (18 innings) 5, Al Martin vs. Houston, April 16, 2000 6, Adrian Gonzalez (6-for-6) at Milwaukee, August 11, 2009 Tony Gwynn (6-for-7) vs. San Francisco, August 4, 1993 (12 innings) ati, September 5, 1984 and Adrian Gonzalez at Milwaukee, August 11, 2009 26, 1977 (15 innings) and Bill Fahey at Houston, September 5, 1979 (10 innings) 3, 38 times, last Everth Cabrera at Cleveland, April 8, 2014 2, 16 times, last Jose Pirela vs. Pittsburgh, July 29, 2017 3, nine times, Nate Colbert at Atlanta, August 1, 1972 (Game 2), sinnati, May 19, 1997, Steve Finley at San Francisco, June 23, 1997.
ERRORS IN EXTRA-INNING GAME  AT-BATS IN NINE-INNING GAME.  AT-BATS IN EXTRA-INNING GAME	6, six times, last vs. Atlanta, June 1, 1990  LL BATTING  T, twice, Mark Kotsay and Ryan Klesko at Montreal, May 19, 2001  nzalez and Tadahito Iguchi vs. Cincinnati, May 25, 2008 (18 innings)  S, Al Martin vs. Houston, April 16, 2000  G, Adrian Gonzalez (6-for-6) at Milwaukee, August 11, 2009  Tony Gwynn (6-for-7) vs. San Francisco, August 4, 1993 (12 innings)  ati, September 5, 1984 and Adrian Gonzalez at Milwaukee, August 11, 2009  26, 1977 (15 innings) and Bill Fahey at Houston, September 5, 1979 (10 innings)  3, 38 times, last Everth Cabrera at Cleveland, April 8, 2014  2, 16 times, last Jose Pirela vs. Pittsburgh, July 29, 2017  3, nine times, Nate Colbert at Atlanta, August 1, 1972 (Game 2), innati, May 19, 1997, Steve Finley at San Francisco, June 23, 1997, July 12, 1998, Bret Boone June 23, 2000 at Cincinnati (10 innings),
ERRORS IN EXTRA-INNING GAME  AT-BATS IN NINE-INNING GAME.  AT-BATS IN EXTRA-INNING GAME.  HITS IN EXTRA-INNING GAME.  HITS IN NINE-INNING GAME.  HITS IN EXTRA-INNING GAME.  General of the stream of	6, six times, last vs. Atlanta, June 1, 1990  1. L BATTING  1. T, twice, Mark Kotsay and Ryan Klesko at Montreal, May 19, 2001  1. Navage and Tadahito Iguchi vs. Cincinnati, May 25, 2008 (18 innings)  1. Al Martin vs. Houston, April 16, 2000  1. Adrian Gonzalez (6-for-6) at Milwaukee, August 11, 2009  1. Tony Gwynn (6-for-7) vs. San Francisco, August 4, 1993 (12 innings)  1. September 5, 1984 and Adrian Gonzalez at Milwaukee, August 11, 2009  1. September 5, 1984 and Adrian Gonzalez at Milwaukee, August 11, 2009  1. September 5, 1984 and Adrian Gonzalez at Cleveland, April 8, 2014  1. September 5, 1984 and September 1, 1972 (Game 2), 1973  1. Sinne times, Nate Colbert at Atlanta, August 1, 1972 (Game 2), 1974  1. July 12, 1998, Bret Boone June 23, 2000 at Cincinnati (10 innings), October 6, 2001, Hunter Renfroe vs. Arizona, September 20, 2017, 2017, 2018 Will Myers at Arizona, July 7, 2018
ERRORS IN EXTRA-INNING GAME  AT-BATS IN NINE-INNING GAME.  AT-BATS IN NINE-INNING GAME.  AT-BATS IN EXTRA-INNING GAME.  HITS IN NINE-INNING GAME.  HITS IN A ININE-INNING GAME.	6, six times, last vs. Atlanta, June 1, 1990  1. L BATTING  1. T, twice, Mark Kotsay and Ryan Klesko at Montreal, May 19, 2001  1. Naview, Mark Kotsay and Ryan Klesko at Montreal, May 19, 2001  1. Naview, Mark Kotsay and Ryan Klesko at Montreal, May 19, 2001  1. Naview, Mark Kotsay and Ryan Klesko at Montreal, May 19, 2001  1. Naview, May 19, 2008  1. Adrian Gonzalez (6-for-6) at Milwaukee, August 11, 2009  1. Naview, May 10, 10, 10, 10, 10, 10, 10, 10, 10, 10,
ERRORS IN EXTRA-INNING GAME  AT-BATS IN NINE-INNING GAME.  AT-BATS IN NINE-INNING GAME.  AT-BATS IN EXTRA-INNING GAME.  HITS IN NINE-INNING GAME.  HITS IN A ININE-INNING GAME.	6, six times, last vs. Atlanta, June 1, 1990 6, at New York-NL, May 7, 1972  **Nuice, Mark Kotsay and Ryan Klesko at Montreal, May 19, 2001  **nzalez and Tadahito Iguchi vs. Cincinnati, May 25, 2008 (18 innings) 5, Al Martin vs. Houston, April 16, 2000 6, Adrian Gonzalez (6-for-6) at Milwaukee, August 11, 2009  **Tony Gwynn (6-for-7) vs. San Francisco, August 4, 1993 (12 innings)  **ati, September 5, 1984 and Adrian Gonzalez at Milwaukee, August 11, 2009  **Son 1977 (15 innings) and Bil Fahey at Houston, September 5, 1979 (10 innings)  **3, 38 times, last Everth Cabrera at Cleveland, April 8, 2014  **2, 16 times, last Jose Pirela vs. Pittsburgh, July 29, 2017  **3, nine times, Nate Colbert at Atlanta, August 1, 1972 (Game 2),  **July 12, 1998, Bret Boone June 23, 2000 at Cincinnati (10 innings),  **October 6, 2001, Hunter Renfroe vs. Arizona, September 20, 2017,  **nueva vs. Colorado, April 3, 2018, Wil Myers at Arizona, July 7, 2018  **Colorado, August 14, 2015 and Wil Myers at Colorado, April 10, 2017  **Gary Sheffield and Fred McGriff,  **Gary Sheffield a
AT-BATS IN NINE-INNING GAME. AT-BATS IN NINE-INNING GAME. AT-BATS IN EXTRA-INNING GAME. HITS IN EXTRA-INNING GAME. HITS IN NINE-INNING GAME. HITS IN EXTRA-INNING GAME. G., three times, last SINGLES IN NINE-INNING GAME. S, Kevin McReynolds vs. Cincinn SINGLES IN EXTRA-INNING GAME. S, Gene Richards vs. Montreal, July 2 DOUBLES TRIPLES. HOME RUNS. Steve Finley at Cinc Ken Caminiti at Los Angeles-NL Phil Nevin vs. Colorado Christian Villal HIT FOR CYCLE. BACK-TO-BACK HOME RUNS TWICE BY SAME TWO PLAYERS	6, six times, last vs. Atlanta, June 1, 1990 6, at New York-NL, May 7, 1972  LEBATTING 7, twice, Mark Kotsay and Ryan Klesko at Montreal, May 19, 2001 nzalez and Tadahito Iguchi vs. Cincinnati, May 25, 2008 (18 innings) 5, Al Martin vs. Houston, April 16, 2000 6, Adrian Gonzalez (6-for-6) at Milwaukee, August 11, 2009 Tony Gwynn (6-for-7) vs. San Francisco, August 4, 1993 (12 innings) ati, September 5, 1984 and Adrian Gonzalez at Milwaukee, August 11, 2009 26, 1977 (15 innings) and Bill Fahey at Houston, September 5, 1979 (10 innings) 7, 3, 38 times, last Everth Cabrera at Cleveland, April 8, 2014 7, 16 times, last Jose Pirela vs. Pittsburgh, July 29, 2017 8, July 12, 1998, Bret Boone June 23, 2000 at Cincinnati (10 innings), October 6, 2001, Hunter Renfroe vs. Arizona, September 20, 2017, nueva vs. Colorado, April 3, 2018, Wil Myers at Arizona, July 7, 2018 Colorado, August 14, 2015 and Wil Myers at Colorado, April 10, 2017 9, August 6, 1992 vs. Houston in 1st and 2nd innings
AT-BATS IN NINE-INNING GAME.  AT-BATS IN NINE-INNING GAME.  AT-BATS IN EXTRA-INNING GAME.  AT-BATS IN EXTRA-INNING GAME.  HITS IN NINE-INNING GAME.  HITS IN NINE-INNING GAME.  HITS IN NINE-INNING GAME.  GAME.  SINGLES IN NINE-INNING GAME.  SINGLES IN EXTRA-INNING GAME.  Ken Caminiti at Los Angeles-NL  Phil Nevin vs. Colorado  Christian Villar  HIT FOR CYCLE.  TOTAL BASES.  13, Steve Finley at San Fran	6, six times, last vs. Atlanta, June 1, 1990  1. L BATTING  1. T, twice, Mark Kotsay and Ryan Klesko at Montreal, May 19, 2001  1. Nazalez and Tadahito Iguchi vs. Cincinnati, May 25, 2008 (18 innings)  1. Al Martin vs. Houston, April 16, 2000  1. Adrian Gonzalez (6-for-6) at Milwaukee, August 11, 2009  1. September 5, 1984 and Adrian Gonzalez at Milwaukee, August 11, 2009  20, 1977 (15 innings) and Bill Fahey at Houston, September 5, 1979 (10 innings)  3. 38 times, last Everth Cabrera at Cleveland, April 8, 2014  21. Al September 5, 1984 and Adrian Gonzalez at Milwaukee, August 11, 2009  22. 1977 (15 innings) and Bill Fahey at Houston, September 5, 1979 (10 innings)  3. 38 times, last Everth Cabrera at Cleveland, April 8, 2014  3. nine times, Nate Colbert at Atlanta, August 1, 1972 (Game 2), innati, May 19, 1997, Steve Finley at San Francisco, June 23, 1997, July 12, 1998, Bret Boone June 23, 2000 at Cincinnati (10 innings), October 6, 2001, Hunter Renfroe vs. Arizona, September 20, 2017, nueva vs. Colorado, April 3, 2018, Wil Myers at Arizona, July 7, 2018  20lorado, August 14, 2015 and Wil Myers at Colorado, April 10, 2017  3. Gary Sheffield and Fred McGriff,  August 6, 1992 vs. Houston in 1st and 2nd innings cisco, June 23, 1997 and Ryan Klesko at St. Louis, August 29, 2001
AT-BATS IN NINE-INNING GAME.  AT-BATS IN NINE-INNING GAME.  AT-BATS IN EXTRA-INNING GAME.  HITS IN STRA-INNING GAME.  HITS IN NINE-INNING GAME.  HITS IN STARA-INNING GAME.  6, three times, last singles in Nine-Inning GAME.  5, Kevin McReynolds vs. Cincinn SINGLES IN EXTRA-INNING GAME.  5, Gene Richards vs. Montreal, July 2 DOUBLES.  TRIPLES.  HOME RUNS.  Steve Finley at Cinc Ken Caminiti at Los Angeles-NL Phil Nevin vs. Colorado Christian Villal  HIT FOR CYCLE.  BACK-TO-BACK HOME RUNS TWICE BY SAME TWO PLAYERS  TOTAL BASES.  13, Steve Finley at San Fran RUNS BATTED IN.  8, Nate Colbert at Atlanta, August 1, SACRIFICE HITS.	6, six times, last vs. Atlanta, June 1, 1990  1. LEATTING  1. T, twice, Mark Kotsay and Ryan Klesko at Montreal, May 19, 2001  1. Naview, Mark Kotsay and Ryan Klesko at Montreal, May 19, 2001  1. Naview, Mark Kotsay and Ryan Klesko at Montreal, May 19, 2001  1. Naview, Mark Kotsay and Ryan Klesko at Montreal, May 19, 2001  1. Naview, Mark Kotsay and Ryan Klesko at Montreal, May 19, 2001  1. Naview, May 25, 2008 (18 innings)  1. All Martin vs. Houston, April 16, 2000  1. All Martin vs. Houston, April 16, 2000  1. All Miwaukee, August 11, 2009  2. All Miwaukee, August 11, 2009  2
AT-BATS IN NINE-INNING GAME.  AT-BATS IN NINE-INNING GAME.  AT-BATS IN NINE-INNING GAME.  AT-BATS IN EXTRA-INNING GAME.  HITS IN NINE-INNING GAME.  HITS IN NINE-INNING GAME.  HITS IN NINE-INNING GAME.  G, three times, last SINGLES IN NINE-INNING GAME.  SINGLES IN NINE-INNING GAME.  SINGLES IN EXTRA-INNING GAME.  STORE RICHARD STORE SINGLES IN EXTRA-INNING GAME.  Ken Caminiti at Los Angeles-NL  Phil Nevin vs. Colorado Christian Villar  HIT FOR CYCLE.  TOTAL BASES.  13, Steve Finley at San Fran  RUNS BATTED IN.  8, Nate Colbert at Atlanta, August 1,  SACRIFICE HITS.	6, six times, last vs. Atlanta, June 1, 1990 6, at New York-NL, May 7, 1972  **Nuice, Mark Kotsay and Ryan Klesko at Montreal, May 19, 2001 nzalez and Tadahito Iguchi vs. Cincinnati, May 25, 2008 (18 innings) 5, Al Martin vs. Houston, April 16, 2000 6, Adrian Gonzalez (6-for-6) at Milwaukee, August 11, 2009 Tony Gwynn (6-for-7) vs. San Francisco, August 4, 1993 (12 innings) ati, September 5, 1984 and Adrian Gonzalez at Milwaukee, August 11, 2009 26, 1977 (15 innings) and Bill Fahey at Houston, September 5, 1979 (10 innings) 3, 38 times, last Everth Cabrera at Cleveland, April 8, 2014 2, 16 times, last Jose Pirela vs. Pittsburgh, July 29, 2017 3, nine times, Nate Colbert at Atlanta, August 1, 1972 (Game 2), July 12, 1998, Bret Boone June 23, 2000 at Cincinnati (10 innings), October 6, 2001, Hunter Renfroe vs. Arizona, September 20, 2017, nueva vs. Colorado, April 3, 2018, Wil Myers at Arizona, July 7, 2018 Colorado, August 14, 2015 and Wil Myers at Colorado, April 10, 2017  ———————————————————————————————————
AT-BATS IN NINE-INNING GAME.  AT-BATS IN NINE-INNING GAME.  AT-BATS IN EXTRA-INNING GAME.  HITS IN EXTRA-INNING GAME.  HITS IN EXTRA-INNING GAME.  HITS IN EXTRA-INNING GAME.  G, three times, last singles in surface in the surface i	6, six times, last vs. Atlanta, June 1, 1990 6, at New York-NL, May 7, 1972  LEBATTING 7, twice, Mark Kotsay and Ryan Klesko at Montreal, May 19, 2001 nzalez and Tadahito Iguchi vs. Cincinnati, May 25, 2008 (18 innings) 5, Al Martin vs. Houston, April 16, 2000 6, Adrian Gonzalez (6-for-6) at Milwaukee, August 11, 2009 Tony Gwynn (6-for-7) vs. San Francisco, August 4, 1993 (12 innings) ati, September 5, 1984 and Adrian Gonzalez at Milwaukee, August 11, 2009 ati, 1977 (15 innings) and Bil Fahey at Houston, September 5, 1979 (10 innings) 10, 1977 (15 innings) and Bil Fahey at Houston, September 5, 1979 (10 innings) 11, 3, 3 in times, last Lose Pirela vs. Pittsburgh, July 29, 2017 13, nine times, Nate Colbert at Atlanta, August 1, 1972 (Game 2), 10, July 12, 1998, Bret Boone June 23, 2000 at Cincinnati (10 innings), 10, October 6, 2001, Hunter Renfroe vs. Arizona, September 20, 2017, 10, 10, 10, 10, 10, 10, 10, 10, 10, 10,
AT-BATS IN NINE-INNING GAME. AT-BATS IN NINE-INNING GAME. AT-BATS IN EXTRA-INNING GAME. HITS IN EXTRA-INNING GAME. HITS IN NINE-INNING GAME. HITS IN NINE-INNING GAME. HITS IN STARA-INNING GAME. 6, three times, last slingles in EXTRA-INNING GAME. 5, Kevin McReynolds vs. Cincinn SINGLES IN EXTRA-INNING GAME. 5, Gene Richards vs. Montreal, July 2 DOUBLES. TRIPLES. HOME RUNS.  Steve Finley at Cinc Ken Caminiti at Los Angeles-NL Phil Nevin vs. Colorado Christian Villal HIT FOR CYCLE. BACK-TO-BACK HOME RUNS TWICE BY SAME TWO PLAYERS  TOTAL BASES. 13, Steve Finley at San Fran RUNS BATTED IN. 8, Nate Colbert at Atlanta, August 1, SACRIFICE HITS. SACRIFICE HITS. SACRIFICE FILES. HIT BY PITCH.	6, six times, last vs. Atlanta, June 1, 1990 6, at New York-NL, May 7, 1972  **IL BATTING** 7, twice, Mark Kotsay and Ryan Klesko at Montreal, May 19, 2001 nzalez and Tadahito Iguchi vs. Cincinnati, May 25, 2008 (18 innings) 5, Al Martin vs. Houston, April 16, 2000
AT-BATS IN NINE-INNING GAME.  AT-BATS IN NINE-INNING GAME.  AT-BATS IN EXTRA-INNING GAME.  AT-BATS IN EXTRA-INNING GAME.  HITS IN NINE-INNING GAME.  HITS IN NINE-INNING GAME.  HITS IN EXTRA-INNING GAME.  Gene Richards vs. Montreal, July 2 DOUBLES.  TRIPLES.  HOME RUNS.  Steve Finley at Cinc Ken Caminiti at Los Angeles-NL Phil Nevin vs. Colorado Christian Villar  HIT FOR CYCLE.  HOME RUNS TOTAL BASES.  TOTAL BASES.  13, Steve Finley at San Fran RUNS BATTED IN.  8, Nate Colbert at Atlanta, August 1, SACRIFICE HITS.  SACRIFICE HITS.  HIT BY PITCH.  WALKS.  HIT BY PITCH.  WALKS.  HIT BY PITCH.  WALKS IN NINE-INNING GAME.	6, six times, last vs. Atlanta, June 1, 1990 6, at New York-NL, May 7, 1972  **New York-NL, May 7, 1972  **New York-NL, May 19, 2001  **new York-NL, May 19, 1995  **new York-NL, May 19, 1997  **new York-NL, May 19, 1997
AT-BATS IN NINE-INNING GAME	6, six times, last vs. Atlanta, June 1, 1990 6, at New York-NL, May 7, 1972  **IL BATTING** 7, twice, Mark Kotsay and Ryan Klesko at Montreal, May 19, 2001 nzalez and Tadahito Iguchi vs. Cincinnati, May 25, 2008 (18 innings) 5, Al Martin vs. Houston, April 16, 2000 6, Adrian Gonzalez (6-for-6) at Milwaukee, August 11, 2009 70ny Gwynn (6-for-7) vs. San Francisco, August 4, 1993 (12 innings) ati, September 5, 1984 and Adrian Gonzalez at Milwaukee, August 11, 2009 26, 1977 (15 innings) and Bill Fahey at Houston, September 5, 1979 (10 innings) 3, 38 times, last Everth Cabrera at Cleveland, April 8, 2014 2, 16 times, last Jose Pirela vs. Pittsburgh, July 29, 2017 3, nine times, Nate Colbert at Atlanta, August 1, 1972 (Game 2), innati, May 19, 1997, Steve Finley at San Francisco, June 23, 1997, July 12, 1998, Bret Boone June 23, 2000 at Cincinnati (10 innings), October 6, 2001, Hunter Renfroe vs. Arizona, September 20, 2017, nueva vs. Colorado, April 3, 2018, Wil Myers at Arizona, July 7, 2018 Colorado, August 14, 2015 and Wil Myers at Colorado, April 10, 2017 Mueva vs. Colorado, April 3, 2018, Wil Myers at Arizona, July 7, 2018 Colorado, August 6, 1992 vs. Houston in 1st and 2nd innings cisco, June 23, 1997 and Ryan Klesko at St. Louis, August 29, 2001 1972 (Game 2) and Ken Caminiti vs. Colorado, September 19, 1995 3, seven times, last Greg Maddux vs. Cincinnati, May 14, 2007 2, 28 times, last Adam Rosales vs. Arizona, September 20, 2016 2, 27 times, last Christian Villanueva at Chicago-NL, August 4, 2018 5, Brian Giles at Chicago-NL, May 14, 2006 3, Fernando Gonzalez vs. Cincinnati, August 10, 1978 4, Garry Templeton at Pittsburgh, July 5, 1985 (12 inn.) 5, twice, Mike Cameron at Los Angeles-NL, September 12, 2007
AT-BATS IN NINE-INNING GAME.  AT-BATS IN NINE-INNING GAME.  AT-BATS IN NINE-INNING GAME.  AT-BATS IN EXTRA-INNING GAME.  HITS IN NINE-INNING GAME.  HITS IN NINE-INNING GAME.  HITS IN NINE-INNING GAME.  G, three times, last SINGLES IN NINE-INNING GAME.  SINGLES IN NINE-INNING GAME.  STORE RICHARD STORE STO	6, six times, last vs. Atlanta, June 1, 1990 6, at New York-NL, May 7, 1972  **New York-NL, May 7, 1972  **New York-NL, May 19, 2001  **next and Tadahito Iguchi vs. Cincinnati, May 25, 2008 (18 innings)  **5, Al Martin vs. Houston, April 16, 2000  **6, Adrian Gonzalez (6-for-6) at Milwaukee, August 11, 2009  **Tony Gwynn (6-for-7) vs. San Francisco, August 4, 1993 (12 innings)  **atl, September 5, 1984 and Adrian Gonzalez at Milwaukee, August 11, 2009  **Tony Gwynn (6-for-7) vs. San Francisco, August 4, 1993 (12 innings)  **atl, September 5, 1984 and Adrian Gonzalez at Milwaukee, August 11, 2009  **Eo, 1977 (15 innings) and Bill Fahey at Houston, September 5, 1979 (10 innings)  **3, 38 times, last Everth Cabrera at Cleveland, April 8, 2014  **2, 16 times, last Jose Pirela vs. Pittsburgh, July 29, 2017  **3, nine times, Nate Colbert at Atlanta, August 1, 1972 (Game 2),  **July 12, 1998, Bret Boone June 23, 2000 at Cincinnati (10 innings),  **October 6, 2001, Hunter Renfroe vs. Arizona, September 20, 2017,  **nueva vs. Colorado, April 3, 2018, Wil Myers at Arizona, July 7, 2018  **Colorado, August 14, 2015 and Wil Myers at Colorado, April 10, 2017  **Gary Sheffield and Fred McGriff,  **August 6, 1992 vs. Houston in 1st and 2nd innings  **cisco, June 23, 1997 and Ryan Klesko at St. Louis, August 29, 2001  **1972 (Game 2) and Ken Caminiti vs. Colorado, September 19, 1995  **3, seven times, last Greg Maddux vs. Cincinnati, May 14, 2007  **2, 28 times, last Adam Rosales vs. Arizona, September 10, 2017  **5, Brian Giles at Chicago-NL, August 10, 1978  **4, Garry Templeton at Pittsburgh, July 5, 1985 (12 inn.)  **5, twice, Mike Cameron at Los Angeles-NL, September 12, 2007  **Clay Hensley at Chicago-NL, May 14, 2006  **Clay Hensley at Chicago-NL, September 12, 2007  **Clay Hensley at Chicago-NL, May 14, 2006  **Clay Hensley at Chicago-NL, May 14, 2006
AT-BATS IN NINE-INNING GAME.  AT-BATS IN NINE-INNING GAME.  AT-BATS IN EXTRA-INNING GAME.  HITS IN STRA-INNING GAME.  HITS IN NINE-INNING GAME.  HITS IN STARA-INNING GAME.  SINGLES IN NINE-INNING GAME.  SINGLES IN EXTRA-INNING GAME.  SINGLES IN EXTRA-INNING GAME.  STRIPLES.  HOME RUNS.  Steve Finley at Cinc Ken Caminiti at Los Angeles-NL Phil Nevin vs. Colorado Christian Villar  HIT FOR CYCLE.  BACK-TO-BACK HOME RUNS TWICE BY SAME TWO PLAYERS  TOTAL BASES.  13, Steve Finley at San Fran RUNS BATTED IN.  8, Nate Colbert at Atlanta, August 1, SACRIFICE HITS.  SACRIFICE HITS.  SACRIFICE HIES.  HIT BY PITCH  WALKS.  INTENTIONAL WALKS IN NINE-INNING GAME.  STRIKEOUTS IN NINE-INNING GAME.  STRIKEOUTS IN EXTRA-INNING GAME.  STRIKEOUTS IN EXTRA-INNING GAME.	6, six times, last vs. Atlanta, June 1, 1990 6, at New York-NL, May 7, 1972  **New York-NL, May 7, 1972  **New York-NL, May 19, 2001  **next and Tadahito Iguchi vs. Cincinnati, May 25, 2008 (18 innings)  **5, Al Martin vs. Houston, April 16, 2000  **Gonzalez (6-for-6) at Milwaukee, August 11, 2009  **Tony Gwynn (6-for-7) vs. San Francisco, August 4, 1993 (12 innings)  **atl, September 5, 1984 and Adrian Gonzalez at Milwaukee, August 11, 2009  **Song 1977 (15 innings) and Bil Fahey at Houston, September 5, 1979 (10 innings)  ***
AT-BATS IN NINE-INNING GAME. AT-BATS IN NINE-INNING GAME. AT-BATS IN EXTRA-INNING GAME. BITS IN EXTRA-INDING GAME. BITS IN EXTRA-INNING GAME. BITS IN BATTED IN. B	6, six times, last vs. Atlanta, June 1, 1990 6, at New York-NL, May 7, 1972  **IL BATTING**
AT-BATS IN NINE-INNING GAME. AT-BATS IN NINE-INNING GAME. AT-BATS IN EXTRA-INNING GAME. HITS IN EXTRA-INNING GAME. HITS IN NINE-INNING GAME. HITS IN STARA-INNING GAME. HITS IN STARA-INNING GAME. SINGLES IN NINE-INNING GAME. SINGLES IN EXTRA-INNING GAME. SINGLES IN EXTRA-INNING GAME. STRIPLES. HOME RUNS. Steve Finley at Cinc Ken Caminiti at Los Angeles-NL Phil Nevin vs. Colorado Christian Villar HIT FOR CYCLE. BACK-TO-BACK HOME RUNS TWICE BY SAME TWO PLAYERS TOTAL BASES. TOTAL BASES. SACRIFICE FILES. HIT BY PITCH. WALKS. INTENTIONAL WALKS IN NINE-INNING GAME. STRIKEOUTS IN EXTRA-INNING GAME. STOLEN BASES. Tony Gwynn at Houston, Se, CAUGHT STEALING.	6, six times, last vs. Atlanta, June 1, 1990 6, at New York-NL, May 7, 1972  **Nuice**, Mark Kotsay and Ryan Klesko at Montreal, May 19, 2001 nzalez and Tadahito Iguchi vs. Cincinnati, May 25, 2008 (18 innings) 5, Al Martin vs. Houston, April 16, 2000 6, Adrian Gonzalez (6-for-6) at Milwaukee, August 11, 2009 Tony Gwynn (6-for-7) vs. San Francisco, August 4, 1993 (12 innings) ati, September 5, 1984 and Adrian Gonzalez at Milwaukee, August 11, 2009 16, 1977 (15 innings) and Bil Fahey at Houston, September 5, 1979 (10 innings) 20, 1977 (15 innings) and Bil Fahey at Houston, September 5, 1979 (10 innings) 20, 1977 (15 innings) and Bil Fahey at Houston, September 5, 1979 (10 innings) 20, 1973, 3, anie times, Nate Colbert at Atlanta, August 1, 1972 (Game 2), 21, 16 times, Iast Colbert at Atlanta, August 1, 1972 (Game 2), 22, 16 tinnati, May 19, 1997, Steve Finley at San Francisco, June 23, 1997, 20 toloer 6, 2001, Hunter Renfroe vs. Arizona, September 20, 2017, 20 toloer 6, 2001, Hunter Renfroe vs. Arizona, September 20, 2017, 20 toloer 6, 2001, Hunter Renfroe vs. Arizona, September 20, 2017, 20 toloer 6, 2001, Hunter Renfroe vs. Arizona, September 20, 2017, 20 toloer 6, 2001, Hunter Renfroe vs. Arizona, September 20, 2016, 20 toloer 6, 2001, Hunter Renfroe vs. Arizona, September 20, 2016, 21 (20 toloer 2), and Ken Caminiti vs. Colorado, April 10, 2017 21 (20 toloer 2), and Ken Caminiti vs. Colorado, September 19, 1995 21 (3 seven times, last Greg Maddux vs. Cincinnati, May 14, 2007 21 (20 toloer 2), and Ken Caminiti vs. Colorado, September 19, 1995 22 (3 times, last Adam Rosales vs. Arizona, September 20, 2016 23 (2 times, last Christian Villanueva at Chicago-NL, May 14, 2006 24 (2 times, last Christian Villanueva at Chicago-NL, May 14, 2006 25 (2 times, Mar Yempleton at Pittsburgh, July 5, 1985 (12 inn.) 26 (12 times, Last Christian Villanueva at Chicago-NL, May 14, 2006 27 (18 times, Last Chase Headley vs. Arizona, June 7, 2009 (18 inn.) 28 (19 times, last Chicago And Damian Jackson vs. Colorado, June 28, 1999 28
AT-BATS IN NINE-INNING GAME.  AT-BATS IN NINE-INNING GAME.  AT-BATS IN EXTRA-INNING GAME.  HITS IN EXTRA-INNING GAME.  HITS IN NINE-INNING GAME.  HITS IN STARA-INNING GAME.  SINGLES IN NINE-INNING GAME.  SINGLES IN EXTRA-INNING GAME.  SINGLES IN EXTRA-INNING GAME.  SINGLES IN EXTRA-INNING GAME.  SHORT STARA-INNING GAME.  SHORT STARA-INNING GAME.  STEPLES.  HOME RUNS.  Steve Finley at Cinc Ken Caminiti at Los Angeles-NL Phil Nevin vs. Colorado Christian Villal.  HIT FOR CYCLE.  BACK-TO-BACK HOME RUNS TWICE BY SAME TWO PLAYERS  TOTAL BASES.  13, Steve Finley at San Fran RUNS BATTED IN.  SACRIFICE HITS.  SACRIFICE HITS.  SACRIFICE HIS.  HIT BY PITCH.  WALKS.  INTENTIONAL WALKS IN NINE-INNING GAME.  STRIKEOUTS IN NINE-INNING GAME.  STRIKEOUTS IN EXTRA-INNING GAME.  STRIKEOUTS IN EXTRA-INNING GAME.  STOLEN BASES  CAUGHT STEALING.  GROUND INTO DOUBLE PLAY IN NINE-INNING GAME.	6, six times, last vs. Atlanta, June 1, 1990 6, at New York-NL, May 7, 1972  **IL BATTING**
AT-BATS IN NINE-INNING GAME.  AT-BATS IN NINE-INNING GAME.  AT-BATS IN NINE-INNING GAME.  AT-BATS IN EXTRA-INNING GAME.  HITS IN NINE-INNING GAME.  HITS IN NINE-INNING GAME.  HITS IN NINE-INNING GAME.  Steve Finley at Cinc.  Ken Caminiti at Los Angeles-NL.  Phil Nevin vs. Colorado  Christian Villar  HIT FOR CYCLE.  TOTAL BASES.  SACRIFICE HITS.  SACRIFICE FILES.  HIT BY PITCH.  WALKS.  INTENTIONAL WALKS IN NINE-INNING GAME.  INTENTIONAL WALKS IN SATRA-INNING GAME.  STRIKEOUTS IN EXTRA-INNING GAME.  STOLEN BASES.  TONY GWYNN AT HOUSTON, Sel  CAUGHT STEALING.  GROUND INTO DOUBLE PLAY IN NINE-INNING GAME.  Kevin Kouzmanoff vs. A  Kevin Ko	6, six times, last vs. Atlanta, June 1, 1990 6, at New York-NL, May 7, 1972  **Nuice**, Mark Kotsay and Ryan Klesko at Montreal, May 19, 2001 nzalez and Tadahito Iguchi vs. Cincinnati, May 25, 2008 (18 innings) 5, Al Martin vs. Houston, April 16, 2000 6, Adrian Gonzalez (6-for-6) at Milwaukee, August 11, 2009 Tony Gwynn (6-for-7) vs. San Francisco, August 4, 1993 (12 innings) ati, September 5, 1984 and Adrian Gonzalez at Milwaukee, August 11, 2009 16, 1977 (15 innings) and Bil Fahey at Houston, September 5, 1979 (10 innings) 20, 1977 (15 innings) and Bil Fahey at Houston, September 5, 1979 (10 innings) 20, 1977 (15 innings) and Bil Fahey at Houston, September 5, 1979 (10 innings) 20, 1973, 3, anie times, Nate Colbert at Atlanta, August 1, 1972 (Game 2), 21, 16 times, Iast Colbert at Atlanta, August 1, 1972 (Game 2), 22, 16 tinnati, May 19, 1997, Steve Finley at San Francisco, June 23, 1997, 20 toloer 6, 2001, Hunter Renfroe vs. Arizona, September 20, 2017, 20 toloer 6, 2001, Hunter Renfroe vs. Arizona, September 20, 2017, 20 toloer 6, 2001, Hunter Renfroe vs. Arizona, September 20, 2017, 20 toloer 6, 2001, Hunter Renfroe vs. Arizona, September 20, 2017, 20 toloer 6, 2001, Hunter Renfroe vs. Arizona, September 20, 2016, 20 toloer 6, 2001, Hunter Renfroe vs. Arizona, September 20, 2016, 21 (20 toloer 2), and Ken Caminiti vs. Colorado, April 10, 2017 21 (20 toloer 2), and Ken Caminiti vs. Colorado, September 19, 1995 21 (3 seven times, last Greg Maddux vs. Cincinnati, May 14, 2007 21 (20 toloer 2), and Ken Caminiti vs. Colorado, September 19, 1995 22 (3 times, last Adam Rosales vs. Arizona, September 20, 2016 23 (2 times, last Christian Villanueva at Chicago-NL, May 14, 2006 24 (2 times, last Christian Villanueva at Chicago-NL, May 14, 2006 25 (2 times, Mar Yempleton at Pittsburgh, July 5, 1985 (12 inn.) 26 (12 times, Last Christian Villanueva at Chicago-NL, May 14, 2006 27 (18 times, Last Chase Headley vs. Arizona, June 7, 2009 (18 inn.) 28 (19 times, last Chicago And Damian Jackson vs. Colorado, June 28, 1999 28

	GAME RECORDS (CONT.)
INDIVID	DUAL PITCHING
WALKS INTENTIONAL WALKS Randy Jones vs. Philadelpi INTENTIONAL WALKS IN MORE THAN 9.0 IP STRIKEOUTS 16, Jake Peavy STRIKEOUTS IN MORE THAN 9.0 IP VIL D PITCHES 4. John D'Acquis	DUAL PITCHING
INNINGS PITCHED, RELIEVER	9.1, Dennis Kinney at Philadelphia, August 21, 1980 (17 inn.)
INDIVID	DUAL FIELDING3, 19 times, last Everth Cabrera at Los Angeles-NL, September 5, 2009
DOUBLE PLAYS: FIRST BASEMAN SECOND BASEMAN SHORTSTOP THIRD BASEMAN PUTOUTS:	vs. St. Louis, May 16, 1969 and Jedd Gyorko at Colorado, May 17, 2014 6, Ozzie Smith vs. Pittsburgh, August 25, 1979 (19 inn.) 4, Christian Villanueva at Oakland, July 3, 2018
FIRST BASEMAN, NINE-INNING GAME	
CLU	JB BATTING
PLATE APPEARANCES. RUNS SCORED	7, Randy Jones vs. San Francisco, June 24, 1975 (10 inn.)  IB BATTING  17, vs. Pittsburgh, May 31, 1994 (2nd inning)  13, twice, vs. Pittsburgh, May 31, 1994 (2nd inning)  vs. St. Louis, August 24, 1993 (1st inning)  10, twice, vs. Florida, August 23, 2002 (5th inning)
DOUBLES TRIPLES HOME RUNS RBI	at Colorado, September 12, 2004 (9th inning) 4, five times, last vs. Atlanta, June 4, 2018 (5th inning) 3, at Pittsburgh, June 2, 1970 (5th inning) 4, twice, at New York-NL, May 17, 2001 (3rd inning) vs. Los Angeles, July 10, 1970 (9th inning) 13, vs. St. Louis, August 24, 1993 (1st inning) 6, twice, vs. Colorado, June 26, 1999 (2nd inning)
STOLEN BASES	at Kansas City, June 28, 2002 (1st inning)5, twice, at Pittsburgh, September 11, 1995 (9th inning) at Arizona, October 2, 1999 (7th inning) 4, vs. Atlanta, September 15, 1977 (8th inning)

### INNING RECORDS

	INDIVIDUAL BATTING
	t Wil Myers, Matt Szczur and Franchy Cordero at Colorado, April 23, 2018 (7th inning)
DOUBLES	
DOODEE0	Phil Stephenson vs. Houston, June 4, 1990 (8th inning)
TRIPLES	
HOME RUNS	
STOLEN BASES	

IN	DIVIDUAL PITCHING
HITS ALLOWED	8, five times, Will Cunnane at Chicago-NL, May 16, 1997 (3rd inning)
	Bobby J. Jones vs. Houston, May 30, 2001 (2nd inning)
	Cory Mazzoni at Oakland, June 17, 2015 (8th inning)
	Jhoulys Chacin at New York-NL, May 23, 2017 (1st inning)
	Robbie Erlin at Cincinnati, September 8, 2018 (2nd inning)
RUNS ALLOWED	9, twice, Bobby J. Jones at St. Louis, August 29, 2001 (2nd inning)
	Brett Tomko at Cincinnati, August 9, 2002 (1st inning)
EARNED RUNS ALLOWED	
SINGLES ALLOWED	
DOUBLES ALLOWED	4. six times, last Luis Perdomo vs. Arizona, July 27, 2018 (7th inning)
TRIPLES ALLOWED	
	Tim Scott at Chicago Cubs, May 15, 1997 (7th inning)
HOME RUNS ALLOWED	
WALKS ALLOWED	

### **DOUBLEHEADER RECORDS**

CLOD GLI	ENAL
	41, at San Francisco, May 30, 1977
	43, at Los Angeles-NL, September 21, 1988
•	75 at Los Angolos NII. Contember 25, 1006

PLAYERS USED BY BOTH TEAMS, BOTH GAMES ..... TH GAMES ........55, at Los Angeles-NL, September 25, 1986 ........ 30 innings, vs. Houston, September 24, 1971 (1st game-21 innings, 2nd game-9 innings) LONGEST BY INNINGS..

(1st game-5:25, 2nd game-2:14)

### **CLUB BATTING** STRIKEOUTS, PADRES

PLAYERS USED BY PADRES, BOTH GAMES PLAYERS USED BY OPPONENTS, BOTH GAMES.

.....23, vs. Los Angeles-NL, September 2, 2017; 1st game-9, 2nd game-14 

 STRIKEOUTS, PADRES.
 23, vs. Los Angeles-NL, September 2, 2017; 1st game-9, 2nd game-14

 STRIKEOUTS, PADRES, WITH EXTRA INNINGS
 23, at Houston, July 18, 1995; 1st game-18 (17 Inn.), 2nd game-5

 at Montreal May 8, 1970; 1st game-11, 2nd game-12

 TIMES STRIKING OUT, OPPONENTS.
 26, vs. New York-NL, May 29, 1971; 1st game-10, 2nd game-16

 TIMES STRIKING OUT, BOTH TEAMS.
 43, at Houston, July 8, 1995; 1st game-31, 2nd game-12

 PITCHERS USED BY PADRES.
 13, at San Francisco, May 30, 1977; 1st game-6, 2nd game-7

 PITCHERS USED BY PADRES, EXTRA INNINGS ......15, at San Francisco, June 16, 1985;1st game-5, 2nd game-10 (13 inn.)

### **INDIVIDUAL BATTING** HITS ......7, six times, last Tony Gwynn at St. Louis, September 29, 1999 DOUBLES.

HOME RUNS ......5, Nate Colbert at Atlanta, August 1, 1972 ......13, Nate Colbert at Atlanta, August 1, 1972 RUNS BATTED IN EXTRA BASE HITS ......5, three times, last Sixto Lezcano at Cincinnati, July 31, 1982 ......22, Nate Colbert at Atlanta, August 1, 1972 TOTAL BASES ...

### **INDIVIDUAL PITCHING**

WON BOTH GAMES	Bob Miller vs. Houston, June 23, 1971
LOST BOTH GAMES	Mark Thurmond at San Francisco, June 16, 1985
SAVED BOTH GAMES	Fernando Rodney at Chicago-NL, May 11, 2016

### BIG INNING IN THE BEGINNING

The Padres exploded for 11 runs on seven hits in the sixth inning of their 1997 season opener vs. the Mets at Qualcomm Stadium. Trailing 4-0 at the start of the frame, the Padres rode the big inning to a 12-5 victory. The 11 runs established a 20th Century National League record for most runs plated in a single inning on Opening Day. The highlight of the inning was back-to-back-to-back home runs off the bats of Chris Gomez, Rickey Henderson and Quilvio Veras to start the frame.

CONSECUTIVE RECORDS					
CLUB GENERAL					
GAMES WON, OVERALL GAMES WON, HOME GAMES WON, ROAD GAMES WON vs. ONE CLUB, HOME GAMES WON vs. ONE CLUB, ROAD GAMES LOST, OVERALL GAMES LOST, HOME GAMES LOST, ROAD GAMES LOST, ROAD GAMES LOST vs. ONE CLUB, HOME GAMES LOST vs. ONE CLUB, HOME					
CLUI HITS, ONE GAME, PADRES	B BATTING8, four times, last at Arizona, September 8, 2017				
HITS, ONE GAME, OPPONENTS					
CLUE	PITCHING 4, 1984				
SHUTOUTS Vs. ONE CLUB					
SCORELESS INNINGS PITCHED, OPPONENTS SCORELESS INNINGS vs. ONE CLUB					
CLUE	FIELDING				
GAMES TURNING DOUBLE PLAYS, OPPONENTS					
INDIVID	JAL GENERAL				
STOLEN BASES WITHOUT BEING CAUGHT	JAL GENERAL				
INDIVID	UAL BATTING34 games, Benito Santiago, August 25-October 2, 1987				
TIMES REACHING BASE SAFELY (H, BB and HBP)					
	Graig Nettles, twice, May 3-4, 1985, and August 16-17, 1984 Nate Colbert, April 10-11, 1971				
PINCH-HITS	ptember 10-27, 1993 and Brett Wallace, August 23 -September 4, 2015				
	JAL PITCHING				
WINNING DECISIONS, RELIEVERLOSING DECISIONS					
WINNING DECISIONS vs. ONE CLUB					
SCORELESS INNINGS, STARTER SCORELESS INNINGS, RELIEVER STRIKEOUTS BATTERS RETIRED					
BATTERS RETIRED (ONE GAME)					

# HISTORY & RECORDS

			ΝŪ	OKIE BATTING REC		
	BATTING AVERAGE		_	HOME RUNS		STRIKEOUTS
١.		.300	1.	Hunter Renfroe 2017	26	1. Hunter Renfroe 2017 1
			2.	Jedd Gyorko2013	23	2. Jedd Gyorko2013 1
•						
•			3.		20	3. Cito Gaston1969 1
				Christian Villanueva2018	20	<ol><li>Dave Campbell 1970 1</li></ol>
	Kevin Kouzmanoff 2007	.275	5.	Benito Santiago 1987	18	5. Bill Almon1977 1
				Kevin Kouzmanoff 2007	18	
	HITS			Ttoviii Ttodeliidiioii2001		STOLEN BASES
	Benito Santiago 1987	164				1. Gene Richards1977
				DUNG BATTED IN		
	Bill Almon1977		-	RUNS BATTED IN		2. Ozzie Smith 1978
	Gene Richards1977	152	1.	Benito Santiago 1987	79	<ol><li>Stan Jefferson 1987</li></ol>
	Ozzie Smith 1978	152	2.	Kevin Kouzmanoff 2007	74	<ol> <li>Alan Wiggins1982</li> </ol>
	Josh Barfield2006	151	3.		66	5. Travis Jankowski 2016
	2001 24110142000		4.		65	o
	GAMES					ON DACE DEDCENTAGE
		450	5.	Jedd Gyorko2013	63	ON-BASE PERCENTAGE
	Ozzie Smith 1978					1. Gene Richards
	Bill Almon1977	155		RUNS		<ol><li>Khalil Greene2004 .3</li></ol>
	Yonder Alonso2012	155	1.	Roberto Alomar1988	84	3. Yonder Alonso2012 .3
	Dave Campbell 1970		2.	Gene Richards1977	79	4. Carmelo Martinez 1984 .3
	Josh Barfield2006		3.		76	5. Juan Bonilla1981 .3
				. ,		o. ouan Donnia 1901
	Mike Champion1977	150	4.		75	
			5.	Josh Barfield2006	72	SLUGGING PERCENTAGE
	DOUBLES					<ol> <li>Benito Santiago 1987 .4</li> </ol>
	Yonder Alonso2012	39		AT-BATS		2. Kevin Kouzmanoff 2007 .4
	Benito Santiago 1987		1.		613	3. Khalil Greene2004 .4
			2.		590	4. Jedd Gyorko2013 .4
	Khalil Greene2004			Dave Campbell1970	581	<ol><li>Josh Barfield2006 .4</li></ol>
	Kevin Kouzmanoff 2007	30	4.	Enzo Hernandez1971	549	
				Yonder Alonso2012	549	
	TRIPLES					
	Bill Almon1977	11				Minimum 502 plate appearances for
	Gene Richards1977			14/41/1/0		
				WALKS		ting Avg., On-Base Percentage and S
	Everth Cabrera2009		1.	Carmelo Martinez 1984	68	ging Percentage
	Cito Gaston1969		2.	Yonder Alonso2012	62	
	Stan Jefferson1987		3.	Gene Richards1977	60	
	Jerry Morales1972	7		Enzo Hernandez1971	54	
	Luis Salazar 1980	7		Khalil Greene2004	53	
	MUNIC		1.0	OKIE PITCHING REC	OKDO	STRIKEOUTS
	WINS Poh Shirlov 1077	12	-	Clay Kirby 1060	25	STRIKEOUTS  1. Steve Arlin1971 1
	Bob Shirley1977			Clay Kirby1969	35	i. Sieve Allii
			1.			
		11		Bob Shirley1977	35	2. Cory Luebke2011 1
	Butch Metzger1976 Matt Clement1999				35 34	2. Cory Luebke2011 1
	Matt Clement1999	11 10	3.	Bob Shirley1977 Steve Arlin1971	34	<ol> <li>Cory Luebke2011</li> <li>Bob Shirley1977</li> </ol>
	Matt Clement	11 10 10	3.	Bob Shirley       1977         Steve Arlin       1971         Matt Clement       1999	34 31	<ol> <li>Cory Luebke</li></ol>
	Matt Clement1999	11 10	3.	Bob Shirley1977 Steve Arlin1971	34	<ol> <li>Cory Luebke</li></ol>
	Matt Clement	11 10 10 9	3. 4.	Bob Shirley	34 31 31	Cory Luebke
	Matt Clement	11 10 10	3.	Bob Shirley	34 31	Cory Luebke
	Matt Clement	11 10 10 9	3. 4.	Bob Shirley	34 31 31	2. Cory Luebke
	Matt Clement       1999         Eric Show       1982         Ten tied with       1971         INNINGS PITCHED       1971         Steve Arlin       1971         Clay Kirby       1969	11 10 10 9 227.2 215.2	3. 4.	Bob Shirley       1977         Steve Arlin       1971         Matt Clement       1999         Dave Freisleben       1974         COMPLETE GAMES         Steve Arlin       1971         Dave Freisleben       1974	34 31 31 10 6	2. Cory Luebke
	Matt Clement       1999         Eric Show       1982         Ten tied with       1971         INNINGS PITCHED         Steve Arlin       1971         Clay Kirby       1969         Bob Shirley       1977	11 10 10 9 227.2 215.2 214.0	3. 4. 1. 2.	Bob Shirley	34 31 31 10 6 6	2. Cory Luebke
	Matt Clement	11 10 10 9 227.2 215.2 214.0 211.2	3. 4. 1. 2.	Bob Shirley       1977         Steve Arlin       1971         Matt Clement       1999         Dave Freisleben       1974         COMPLETE GAMES         Steve Arlin       1971         Dave Freisleben       1974         Randy Jones       1973         Dan Spillner       1974	34 31 31 10 6 6 5	2. Cory Luebke
	Matt Clement	11 10 10 9 227.2 215.2 214.0 211.2	3. 4. 1. 2.	Bob Shirley         1977           Steve Arlin         1971           Matt Clement         1999           Dave Freisleben         1974           COMPLETE GAMES           Steve Arlin         1971           Dave Freisleben         1974           Randy Jones         1973           Dan Spillner         1974	34 31 31 10 6 6	2. Cory Luebke 2011 1 3. Bob Shirley 1977 4 Joey Lucchesi 2018 5 Dinelson Lamet 2017 1  STRIKEOUTS/9 IP 1. Matt Clement 1999 6 2. Steve Arlin 1971 6 3. Bob Shirley 1977 6 4. Mike Caldwell 1972 5
	Matt Clement         1999           Eric Show         1982           Ten tied with         1971           Steve Arlin         1971           Clay Kirby         1969           Bob Shirley         1977           Dave Freisleben         1974           Al Santorini         1969	11 10 10 9 227.2 215.2 214.0 211.2	3. 4. 1. 2.	Bob Shirley	34 31 31 10 6 6 5	2. Cory Luebke
	Matt Clement       1999         Eric Show       1982         Ten tied with       1982         INNINGS PITCHED         Steve Arlin       1971         Clay Kirby       1969         Bob Shirley       1977         Dave Freisleben       1974         Al Santorini       1969	11 10 10 9 227.2 215.2 214.0 211.2 184.2	3. 4. 1. 2.	Bob Shirley       1977         Steve Arlin       1971         Matt Clement       1999         Dave Freisleben       1974         COMPLETE GAMES         Steve Arlin       1971         Dave Freisleben       1974         Randy Jones       1973         Dan Spillner       1974	34 31 31 10 6 6 5	2. Cory Luebke
	Matt Clement       1999         Eric Show       1982         Ten tied with       1971         Steve Arlin       1971         Clay Kirby       1969         Bob Shirley       1977         Dave Freisleben       1974         Al Santorini       1969         LOSSES         Clay Kirby       1969	227.2 215.2 214.0 211.2 184.2	3. 4. 7. 2. 4. 5.	Bob Shirley	34 31 31 10 6 6 5 4	2. Cory Luebke
	Matt Clement       1999         Eric Show       1982         Ten tied with       1982         INNINGS PITCHED         Steve Arlin       1971         Clay Kirby       1969         Bob Shirley       1977         Dave Freisleben       1974         Al Santorini       1969         LOSSES         Clay Kirby       1969         Steve Arlin       1971	227.2 215.2 214.0 211.2 184.2	3. 4. 7. 2. 4. 5.	Bob Shirley         1977           Steve Arlin         1971           Matt Clement         1999           Dave Freisleben         1974           COMPLETE GAMES           Steve Arlin         1971           Dave Freisleben         1974           Randy Jones         1973           Dan Spillner         1974           Four tied with         SHUTOUTS	34 31 31 10 6 6 5 4	2. Cory Luebke
	Matt Clement         1999           Eric Show         1982           Ten tied with         1982           INNINGS PITCHED           Steve Arlin         1971           Clay Kirby         1969           Bob Shirley         1977           Dave Freisleben         1974           Al Santorini         1969           LOSSES           Clay Kirby         1969           Steve Arlin         1971           Bob Shirley         1971           Bob Shirley         1977	227.2 215.2 214.0 211.2 184.2	3. 4. 7. 2. 4. 5.	Bob Shirley	34 31 31 10 6 6 5 4	2. Cory Luebke 2011 3. Bob Shirley 1977 4. Joey Lucchesi 2018 5. Dinelson Lamet 2017  STRIKEOUTS/9 IP 1. Matt Clement 1999 6 2. Steve Arlin 1971 6 4. Mike Caldwell 1972 5 5. Dave Freisleben 1974 5  EARNED RUN AVERAGE 1. Steve Arlin 1971 3 2. Dave Freisleben 1974 3 3. Joe McIntosh 1975 3
	Matt Clement       1999         Eric Show       1982         Ten tied with       1982         INNINGS PITCHED         Steve Arlin       1971         Clay Kirby       1969         Bob Shirley       1977         Al Santorini       1969         LOSSES         Clay Kirby       1969         Steve Arlin       1971         Bob Shirley       1977         Bill Greif       1972	227.2 215.2 214.0 211.2 184.2	3. 4. 7. 2. 4. 5.	Bob Shirley	34 31 31 10 6 6 5 4	2. Cory Luebke
	Matt Clement       1999         Eric Show       1982         Ten tied with       1982         INNINGS PITCHED         Steve Arlin       1971         Clay Kirby       1969         Bob Shirley       1977         Dave Freisleben       1974         Al Santorini       1969         LOSSES         Clay Kirby       1969         Steve Arlin       1971         Bob Shirley       1977	227.2 215.2 214.0 211.2 184.2	3. 4. 7. 2. 4. 5.	Bob Shirley	34 31 31 10 6 6 5 4	2. Cory Luebke
	Matt Clement         1999           Eric Show         1982           Ten tied with         1982           INNINGS PITCHED           Steve Arlin         1971           Clay Kirby         1969           Bob Shirley         1977           Dave Freisleben         1974           Al Santorini         1969           LOSSES         Clay Kirby         1969           Steve Arlin         1971           Bob Shirley         1977           Bob Shirley         1972           Joe McIntosh         1975	227.2 215.2 214.0 211.2 184.2	3. 4. 7. 2. 4. 5.	Bob Shirley         1977           Steve Arlin         1971           Matt Clement         1999           Dave Freisleben         1974           COMPLETE GAMES           Steve Arlin         1971           Dave Freisleben         1974           Randy Jones         1973           Dan Spillner         1974           Four tied with         SHUTOUTS           Steve Arlin         1971           Eight tied with         1971	34 31 31 10 6 6 5 4	2. Cory Luebke 2011 3. Bob Shirley 1977 4. Joey Lucchesi 2018 5. Dinelson Lamet 2017  STRIKEOUTS/9 IP 1. Matt Clement 1999 6 2. Steve Arlin 1971 6 4. Mike Caldwell 1972 5 5. Dave Freisleben 1974 5  EARNED RUN AVERAGE 1. Steve Arlin 1971 3 3. Joe McIntosh 1975 3 4. Bob Shirley 1977 3 5. Chris Welsh 1981 3
	Matt Clement       1999         Eric Show       1982         Ten tied with       1982         INNINGS PITCHED         Steve Arlin       1971         Clay Kirby       1969         Bob Shirley       1977         Dave Freisleben       1974         Al Santorini       1969         LOSSES         Clay Kirby       1969         Steve Arlin       1971         Bob Shirley       1977         Bill Greif       1972         Joe McIntosh       1975         SAVES	227.2 215.2 214.0 211.2 184.2 20 19 18 16 15	3. 4. 1. 2. 4. 5.	Bob Shirley         1977           Steve Arlin         1971           Matt Clement         1999           Dave Freisleben         1974           COMPLETE GAMES           Steve Arlin         1971           Dave Freisleben         1974           Randy Jones         1973           Dan Spillner         1974           Four tied with         SHUTOUTS           Steve Arlin         1971           Eight tied with         1971           WINNING PERCENTAGE	34 31 31 10 6 6 5 4 4 2	2. Cory Luebke
	Matt Clement         1999           Eric Show         1982           Ten tied with         1982           INNINGS PITCHED           Steve Arlin         1971           Clay Kirby         1969           Bob Shirley         1977           Dave Freisleben         1974           Al Santorini         1969           LOSSES           Clay Kirby         1969           Steve Arlin         1971           Bob Shirley         1977           Joe McIntosh         1975           SAVES           Butch Metzger         1976	227.2 215.2 214.2 184.2 20 19 18 16	3. 4. 1. 2. 4. 5.	Bob Shirley	34 31 31 10 6 6 5 4 4 2	2. Cory Luebke
	Matt Clement       1999         Eric Show       1982         Ten tied with       1982         INNINGS PITCHED         Steve Arlin       1971         Clay Kirby       1969         Bob Shirley       1977         Dave Freisleben       1974         Al Santorini       1969         LOSSES         Clay Kirby       1969         Steve Arlin       1971         Bob Shirley       1977         Bid Greif       1972         Joe McIntosh       1975         SAVES         Butch Metzger       1976         Luis DeLeon       1982	227.2 215.2 214.0 211.2 184.2 20 19 18 16 15	3. 4	Bob Shirley	34 31 31 10 6 6 6 5 4 4 2	2. Cory Luebke 2011 3. Bob Shirley 1977 4. Joey Lucchesi 2018 5. Dinelson Lamet 2017  STRIKEOUTS/9 IP 1. Matt Clement 1999 6 2. Steve Arlin 1971 6 4. Mike Caldwell 1972 5 5. Dave Freisleben 1974 5  EARNED RUN AVERAGE 1. Steve Arlin 1971 3 3. Joe McIntosh 1975 3 4. Bob Shirley 1977 3 5. Chris Welsh 1981 3  OPPONENT BATTING AVERAGE 1. Dave Freisleben 1974 2 2. Steve Arlin 1974 2 2. Steve Arlin 1974 2 3. OPPONENT BATTING AVERAGE
	Matt Clement       1999         Eric Show       1982         Ten tied with       1982         INNINGS PITCHED         Steve Arlin       1971         Clay Kirby       1969         Bob Shirley       1977         Al Santorini       1969         LOSSES         Clay Kirby       1969         Steve Arlin       1971         Bob Shirley       1977         Bil Greif       1972         Joe McIntosh       1975         SAVES         Butch Metzger       1976         Luis DeLeon       1982	227.2 215.2 214.2 184.2 20 19 18 16	3. 4. 1. 2. 4. 5.	Bob Shirley	34 31 31 10 6 6 5 4 4 2	2. Cory Luebke 2011 1 3. Bob Shirley 91977 1 4. Joey Lucchesi 2018 1 5. Dinelson Lamet 2017 1  STRIKEOUTS/9 IP 1. Matt Clement 1999 6 2. Steve Arlin 1971 6 4. Mike Caldwell 1972 5 5. Dave Freisleben 1974 5  EARNED RUN AVERAGE 1. Steve Arlin 1971 3 3. Joe McIntosh 1975 3 4. Bob Shirley 1977 3 5. Chris Welsh 1981 3  OPPONENT BATTING AVERAGE 1. Dave Freisleben 1974 2 2. Steve Arlin 1974 2 2. Steve Arlin 1974 2 3. OPPONENT BATTING AVERAGE 1. Dave Freisleben 1974 2 2. Steve Arlin 1971 2
	Matt Clement 1999 Eric Show 1982 Ten tied with  INNINGS PITCHED  Steve Arlin 1971 Clay Kirby 1969 Bob Shirley 1977 Al Santorini 1969  LOSSES  Clay Kirby 1969 Steve Arlin 1971 Bill Greif 1972 Joe McIntosh 1975  SAVES  Butch Metzger 1976 Luis DeLeon 1982 Al Severinsen 1971	227.2 215.2 214.0 211.2 184.2 20 19 18 16 15	3. 4	Bob Shirley	34 31 31 10 6 6 5 4 4 2	2. Cory Luebke
	Matt Clement 1999 Eric Show 1982 Ten tied with  INNINGS PITCHED  Steve Arlin 1971 Clay Kirby 1969 Bob Shirley 1977 Dave Freisleben 1974 Al Santorini 1969  LOSSES  Clay Kirby 1969 Steve Arlin 1971 Bob Shirley 1979 Bill Greif 1972 Joe McIntosh 1975  SAVES  Butch Metzger 1976 Luis DeLeon 1982 Al Severinsen 1971 Dale Thayer 2012	227.2 215.2 214.0 29 219 184.2 20 19 18 16 15	3. 4. 1. 2. 4. 5. 1. 2. 2. 3. 4. 3. 4.	Bob Shirley	34 31 31 10 6 6 5 4 4 2 .733 .625 .600 .563	2. Cory Luebke
	Matt Clement 1999 Eric Show 1982 Ten tied with	227.2 215.2 214.0 211.2 184.2 20 19 18 16 15 8 7 6	3. 4. 1. 2. 4. 5. 1. 2. 1. 2. 2. 3. 3. 4. 1. 2. 3. 3. 4. 1. 2. 3. 3. 3. 4. 1. 2. 3. 3. 3. 4. 1. 2. 3. 3. 3. 4. 1. 2. 3. 3. 3. 4. 1. 2. 3. 3. 3. 3. 4. 1. 2. 3. 3. 3. 3. 3. 4. 1. 2. 3. 3. 3. 3. 3. 4. 1. 2. 3. 3. 3. 3. 3. 3. 3. 3. 3. 3. 3. 3. 3.	Bob Shirley	34 31 31 10 6 6 5 4 4 2	2. Cory Luebke
	Matt Clement 1999 Eric Show 1982 Ten tied with  INNINGS PITCHED  Steve Arlin 1971 Clay Kirby 1969 Bob Shirley 1977 Dave Freisleben 1974 Al Santorini 1969  LOSSES  Clay Kirby 1969 Steve Arlin 1971 Bill Greif 1977 Bill Greif 1975  SAVES  Butch Metzger 1976 Luis DeLeon 1982 Al Severinsen 1971 Dale Thayer 2012 Greg Harris 1989 Frank Reberger 1969	227.2 215.2 214.0 211.2 184.2 20 19 16 15	3. 4. 1. 2. 4. 5. 1. 2. 2. 3. 4. 3. 4.	Bob Shirley	34 31 31 10 6 6 5 4 4 2 .733 .625 .600 .563	2. Cory Luebke
	Matt Clement 1999 Eric Show 1982 Ten tied with	227.2 215.2 214.0 211.2 184.2 20 19 18 16 15 8 7 6	3. 4. 1. 2. 4. 5. 1. 2. 2. 3. 4. 3. 4.	Bob Shirley	34 31 31 10 6 6 5 4 4 2 .733 .625 .600 .563	2. Cory Luebke
	Matt Clement 1999 Eric Show 1982 Ten tied with  INNINGS PITCHED  Steve Arlin 1971 Clay Kirby 1969 Bob Shirley 1977 Dave Freisleben 1974 Al Santorini 1969  LOSSES  Clay Kirby 1969 Steve Arlin 1971 Bill Greif 1977 Bill Greif 1975  SAVES  Butch Metzger 1976 Luis DeLeon 1982 Al Severinsen 1971 Dale Thayer 2012 Greg Harris 1989 Frank Reberger 1969	227.2 215.2 214.0 211.2 184.2 20 19 16 15	3. 4. 1. 2. 4. 5. 1. 2. 2. 3. 4. 3. 4.	Bob Shirley	34 31 31 10 6 6 5 4 4 2 .733 .625 .600 .563	2. Cory Luebke
	Matt Clement         1999           Eric Show         1982           Ten tied with         1982           INNINGS PITCHED           Steve Arlin         1971           Clay Kirby         1969           Bob Shirley         1977           Al Santorini         1969           LOSSES           Clay Kirby         1969           Steve Arlin         1971           Bob Shirley         1972           Joe McIntosh         1975           SAVES           Butch Metzger         1976           Luis DeLeon         1982           Al Severinsen         1971           Dale Thayer         2012           Greg Harris         1989           Frank Reberger         1969           Kevin Quackenbush         2014	227.2 215.2 214.0 211.2 184.2 20 19 18 16 15	3. 4. 1. 2. 4. 5. 1. 2. 2. 3. 4. 5.	Bob Shirley	34 31 31 10 6 6 5 4 4 2 733 .625 .600 .563 .474	2. Cory Luebke
	Matt Clement 1999 Eric Show 1982 Ten tied with  INNINGS PITCHED  Steve Arlin 1971 Clay Kirby 1969 Bob Shirley 1977 Al Santorini 1969  LOSSES  Clay Kirby 1969 Steve Arlin 1971 Bob Shirley 1969 Steve Arlin 1971 Bob Shirley 1975 Bill Greif 1972 Joe McIntosh 1975  SAVES  Butch Metzger 1976 Luis DeLeon 1982 Al Severinsen 1971 Dale Thayer 2012 Greg Harris 1989 Frank Reberger 1968 Kevin Quackenbush 2014  GAMES  Butch Metzger 1976	227.2 215.2 214.0 29 20 19 18 16 15 16 15 7 6 6 6	1. 2. 4. 5. ————————————————————————————————	Bob Shirley	34 31 31 10 6 6 5 4 4 2 .733 .625 .600 .563 .474	2. Cory Luebke 2011 3. Bob Shirley 1977 4. Joey Lucchesi 2018 5. Dinelson Lamet 2017  STRIKEOUTS/9 IP 1. Matt Clement 1999 6 2. Steve Arlin 1971 6 4. Mike Caldwell 1972 5 5. Dave Freisleben 1974 5  EARNED RUN AVERAGE 1. Steve Arlin 1971 3 3. Joe McIntosh 1975 3 4. Bob Shirley 1977 3 5. Chris Welsh 1981 3  OPPONENT BATTING AVERAGE 1. Dave Freisleben 1974 2 2. Steve Arlin 1981 3  OPPONENT BATTING AVERAGE 1. Dave Freisleben 1974 2 3. Clay Kirby 1969 2 4. Bob Shirley 1977 2 5. Dave Roberts 1974 2
	Matt Clement 1999 Eric Show 1982 Ten tied with 1982 Steve Arlin 1971 Clay Kirby 1969 Bob Shirley 1977 Dave Freisleben 1974 Al Santorini 1969  LOSSES Clay Kirby 1969 Steve Arlin 1971 Bob Shirley 1971 Bob Shirley 1975 Ill Greif 1972 Joe McIntosh 1975  SAVES Butch Metzger 1976 Luis DeLeon 1982 Al Severinsen 1971 Dale Thayer 2012 Greg Harris 1989 Frank Reberger 1989 Frank Reberger 1969 Kevin Quackenbush 2014  GAMES Butch Metzger 1976 Larry Hardy 1974	227.2 215.2 214.0 211.2 184.2 20 19 18 16 15 8 7 6 6 6	3. 4. 1. 2. 4. 5. 1. 2. 2. 3. 4. 5.	Bob Shirley	34 31 31 10 6 6 6 5 4 4 2 .733 .625 .600 .563 .474	2. Cory Luebke 2011 3. Bob Shirley 1977 4. Joey Lucchesi 2018 5. Dinelson Lamet 2017  STRIKEOUTS/9 IP 1. Matt Clement 1999 6 2. Steve Arlin 1971 6 4. Mike Caldwell 1972 5 5. Dave Freisleben 1974 5  EARNED RUN AVERAGE 1. Steve Arlin 1971 3 3. Joe McIntosh 1975 3 4. Bob Shirley 1977 3 5. Chris Welsh 1981 3  OPPONENT BATTING AVERAGE 1. Dave Freisleben 1974 2 2. Steve Arlin 1981 3  OPPONENT BATTING AVERAGE 1. Dave Freisleben 1974 2 3. Clay Kirby 1969 2 4. Bob Shirley 1977 2 5. Dave Roberts 1970 2  Minimum 162.0 innings pitched for Stouts/9 IP, ERA and Opponents Avg.
	Matt Clement 1999 Eric Show 1982 Ten tied with  INNINGS PITCHED  Steve Arlin 1971 Clay Kirby 1969 Bob Shirley 1969 Tave Freisleben 1974 Al Santorini 1969  LOSSES  Clay Kirby 1969 Steve Arlin 1971 Bill Greif 1972 Joe McIntosh 1975  SAVES  Butch Metzger 1976 Luis DeLeon 1982 Al Severinsen 1971 Dale Thayer 2012 Greg Harris 1989 Frank Reberger 1969 Kevin Quackenbush 2014  GAMES  Butch Metzger 1976 Butch Metzger 1989 Frank Reberger 1989 Frank Reberger 1970 Kevin Quackenbush 2014	227.2 215.2 214.0 211.2 184.2 20 19 18 16 15 8 7 6 6 6 6	1. 2. 4. 5. ————————————————————————————————	Bob Shirley	34 31 31 10 6 6 5 4 4 2 .733 .625 .600 .563 .474	2. Cory Luebke
	Matt Clement 1999 Eric Show 1982 Ten tied with 1982 Steve Arlin 1971 Clay Kirby 1969 Bob Shirley 1977 Dave Freisleben 1974 Al Santorini 1969  LOSSES Clay Kirby 1969 Steve Arlin 1971 Bob Shirley 1971 Bob Shirley 1975 Ill Greif 1972 Joe McIntosh 1975  SAVES Butch Metzger 1976 Luis DeLeon 1982 Al Severinsen 1971 Dale Thayer 2012 Greg Harris 1989 Frank Reberger 1989 Frank Reberger 1969 Kevin Quackenbush 2014  GAMES Butch Metzger 1976 Larry Hardy 1974	227.2 215.2 214.0 211.2 184.2 20 19 18 16 15 8 7 6 6 6	1. 2. 4. 5. 1. 2. 2. 3. 4. 5.	Bob Shirley	34 31 31 10 6 6 6 5 4 4 2 .733 .625 .600 .563 .474	2. Cory Luebke 2011 1 3. Bob Shirley 977 1 4. Joey Lucchesi 2018 1 5. Dinelson Lamet 2017 1  STRIKEOUTS/9 IP 1. Matt Clement 1999 6 2. Steve Arlin 977 6 4. Mike Caldwell 1972 5 5. Dave Freisleben 1974 5  EARNED RUN AVERAGE 1. Steve Arlin 971 3 3. Joe McIntosh 1975 3 4. Bob Shirley 1977 3 5. Chris Welsh 1981 3  OPPONENT BATTING AVERAGE 1. Dave Freisleben 1974 2 2. Steve Arlin 1981 3  OPPONENT BATTING AVERAGE 2. Steve Arlin 1971 2 3. Clay Kirby 1969 2 4. Bob Shirley 1977 2 5. Dave Roberts 1974 2 5. Dave Roberts 1974 2 6. Dave Roberts 1977 2 7 8. Minimum 162.0 innings pitched for Strouts/9 IP, ERA and Opponents Avg.

86

5. Matt Clement ......1999

4. Luke Gregerson......2009 5. Kevin Walker .....2000

70

# \$

# HISTORY & RECORDS

	BATTING RECORDS BY POSITION	
RATTING AVERAGE	TRIPLES	WALKS
C Terry Kennedy 1981 .303	C Nick Hundley 2011 5	C Gene Tenace1977 88
1B Wally Joyner1997 .324	Benito Santiago 1990 5	1B Jack Clark
2B Mark Loretta 2004 .335	1B Ryan Klesko 2001 6	2B Quilvio Veras 1998 83
3B Gary Sheffield1992 .330	Steve Garvey1985 6	3B Chase Headley2012 86
SS Everth Cabrera 2013 .283	2B Jeff Gardner 1993 7	SS Ozzie Smith1980 71
OF Tony Gwynn1994 .396	Alan Wiggins 1984 7	OF Rickey Henderson 1996 121
	3B Sean Burroughs 2003 6	0701/501/70
HITS  Description Santiago	Luis Salazar1980 6 SS Bill Almon1977 11	C Derek Norris
C Benito Santiago 1987 164 IB Steve Garvey 1985 184	SS Bill Almon	C Derek Norris
2B Mark Loretta 2004 208	Tony Gwynn1987 13	2B Damian Jackson 2001 124
BB Gary Sheffield1992 183	1011, 011, 1111111111111111111111111111	3B Chase Headley2012 155
SS Tony Fernandez1992 171	HOME RUNS	SS Freddy Galvis 2018 147
OF Tony Gwynn1987 217	C Mike Piazza2006 20	OF Mike Cameron2007 160
	1B Adrian Gonzalez2009 39	
GAMES	2B Jedd Gyorko2013 23	STOLEN BASES
Benito Santiago 1991 151	3B Phil Nevin	C Benito Santiago 1987 21
IB Steve Garvey	SS Khalil Greene	1B Alan Wiggins
Alan Wiggins 1984 157	Or Greg vaugriir1990 40	2B Alan Wiggins
BB Chase Headley2012 159	RUNS BATTED IN	3B Luis Salazar
SS Freddy Galvis2018 160	C Terry Kennedy 1983 93	SS Ozzie Smith1980 57
OF Brian Giles2004 159	1B Adrian Gonzalez2008 119	OF Gene Richards 1980 61
Tony Gwynn 1986 159	2B Mark Loretta2004 76	
	3B Ken Caminiti1996 130	ON-BASE PERCENTAGE
DOUBLES	SS Khalil Greene2007 97	C Gene Tenace1977 .448
C Terry Kennedy 1982 40	OF Dave Winfield 1979 118	1B Jack Clark
1B Adrian Gonzalez2007 46	PUNO	2B Mark Loretta
2B Mark Loretta	RUNS C Terry Kennedy	3B Ken Caminiti
3B Ken Caminiti	C Terry Kennedy 1982 70 1B Ryan Klesko 2001 105	SS Everth Cabrera2013 .355 OF Tony Gwynn1994 .456
OF Tony Gwynn1997 48	2B Mark Loretta2004 108	OI 1011y GWy11111934 .430
31 1011y 3Wy1111 1007 40	3B Ken Caminiti	SLUGGING PERCENTAGE
	SS Khalil Greene2007 89	C Mike Piazza2006 .514
	OF Steve Finley1996 124	1B Fred McGriff 1992 .557
All records shown include only games		2B Mark Loretta 2004 .495
played at each position	AT-BATS	3B Ken Caminiti
Current Padres in <b>Bold</b>	C Benito Santiago 1991 577	SS Khalil Greene
Julient Faules III Dolu	1B Steve Garvey 1985 654	
	2B Roberto Alomar 1989 622	Or Oreg vaugini 1000 .000
	2B Roberto Alomar 1989 622 3B Kevin Kouzmanoff 2008 624	Of Clog vaagiii
	2B Roberto Alomar 1989 622 3B Kevin Kouzmanoff 2008 624 SS Tony Fernandez 1992 622	or oreg valgim 1000 .000
	3B Kevin Kouzmanoff 2008 624	Gr Greg valgiii
	3B Kevin Kouzmanoff2008 624 SS Tony Fernandez1992 622	Gr. Greg vaugin
WINS	3B Kevin Kouzmanoff2008 624 SS Tony Fernandez1992 622 OF Steve Finley1996 653  RELIEF PITCHING RECORDS  WINNING PERCENTAGE	EARNED RUN AVERAGE
<b>WINS</b> 1. Butch Metzger 1976 11	3B Kevin Kouzmanoff2008 624 SS Tony Fernandez1992 622 OF Steve Finley1996 653  RELIEF PITCHING RECORDS  WINNING PERCENTAGE  1. Scott Linebrink2005 .889	EARNED RUN AVERAGE  1. Cla Meredith 2006 1.07
WINS  1. Butch Metzger 1976 11 Rollie Fingers 1980 11	3B Kevin Kouzmanoff2008 624 SS Tony Fernandez1992 622 OF Steve Finley1996 653  RELIEF PITCHING RECORDS  WINNING PERCENTAGE  1. Scott Linebrink2005 .889 2. Kevin Walker2000 .875	EARNED RUN AVERAGE  1. Cla Meredith
WINS  1. Butch Metzger	3B Kevin Kouzmanoff 2008 624 SS Tony Fernandez 1992 622 OF Steve Finley 1996 653  RELIEF PITCHING RECORDS  WINNING PERCENTAGE  1. Scott Linebrink 2005 .889 2. Kevin Walker 2000 .875 Rudy Seanez	EARNED RUN AVERAGE  1. Cla Meredith
WINS  1. Butch Metzger 1976 11 Rollie Fingers 1980 11 3. Goose Gossage 1984 10 Dan Miceli	3B Kevin Kouzmanoff	EARNED RUN AVERAGE  1. Cla Meredith
WINS  1. Butch Metzger 1976 11 Rollie Fingers 1980 11 3. Goose Gossage 1984 10 Dan Miceli	3B Kevin Kouzmanoff 2008 624 SS Tony Fernandez 1992 622 OF Steve Finley 1996 653  RELIEF PITCHING RECORDS  WINNING PERCENTAGE  1. Scott Linebrink 2005 .889 2. Kevin Walker 2000 .875 Rudy Seanez	EARNED RUN AVERAGE  1. Cla Meredith
WINS  1. Butch Metzger	3B Kevin Kouzmanoff 2008 624 SS Tony Fernandez 1992 622 OF Steve Finley 1996 653  RELIEF PITCHING RECORDS  WINNING PERCENTAGE  1. Scott Linebrink 2005 .889 2. Kevin Walker 2000 .875 Rudy Seanez	EARNED RUN AVERAGE  1. Cla Meredith 2006 1.07 2. Bob Miller 1971 1.41 3. Trevor Hoffman 1998 1.48 4. Joaquin Benoit 2014 1.49 5. Tim Worrel 1996 1.54
WINS  1. Butch Metzger	3B Kevin Kouzmanoff	EARNED RUN AVERAGE  1. Cla Meredith
WINS  1. Butch Metzger	3B Kevin Kouzmanoff	EARNED RUN AVERAGE  1. Cla Meredith 2006 1.07 2. Bob Miller 1971 1.41 3. Trevor Hoffman 1998 1.48 4. Joaquin Benoit 2014 1.49 5. Tim Worrel 1996 1.54
WINS  1. Butch Metzger	3B Kevin Kouzmanoff	EARNED RUN AVERAGE  1. Cla Meredith
WINS  1. Butch Metzger	3B Kevin Kouzmanoff	EARNED RUN AVERAGE  1. Cla Meredith
WINS  1. Butch Metzger	3B Kevin Kouzmanoff	EARNED RUN AVERAGE  1. Cla Meredith 2006 1.07 2. Bob Miller 1971 1.41 3. Trevor Hoffman 1998 1.48 4. Joaquin Benoit 2014 1.49 5. Tim Worrell 1996 1.54  OPPONENT BATTING AVERAGE 1. Tim Worrell 1996 1.37 2. Joaquin Benoit 2014 151 3. Mike Adams 2011 155
WINS	3B Kevin Kouzmanoff	EARNED RUN AVERAGE  1. Cla Meredith
WINS   1	3B Kevin Kouzmanoff	EARNED RUN AVERAGE  1. Cla Meredith
WINS  1. Butch Metzger	3B Kevin Kouzmanoff	EARNED RUN AVERAGE  1. Cla Meredith
WINS	3B Kevin Kouzmanoff	EARNED RUN AVERAGE  1. Cla Meredith
WINS   1	3B Kevin Kouzmanoff	EARNED RUN AVERAGE  1. Cla Meredith
WINS   1. Butch Metzger	3B Kevin Kouzmanoff	EARNED RUN AVERAGE  1. Cla Meredith
NINS   1   1   1   1   1   1   1   1   1	3B Kevin Kouzmanoff	EARNED RUN AVERAGE  1. Cla Meredith
WINS  1. Butch Metzger	3B Kevin Kouzmanoff	EARNED RUN AVERAGE  1. Cla Meredith
WINS	3B Kevin Kouzmanoff	EARNED RUN AVERAGE  1. Cla Meredith
WINS   1. Butch Metzger	3B Kevin Kouzmanoff 2008 624 SS Tony Fernandez 1992 622 OF Steve Finley 1996 653  RELIEF PITCHING RECORDS  WINNING PERCENTAGE  1. Scott Linebrink 2005 .889 2. Kevin Walker 2005 .875 4. Mark Grant 1989 .800 5. Two tied with778  WALKS  1. Dan Spillner 1977 60 2. Lance McCullers 1987 59 3. John D'Acquisto 1979 57 4. Lance McCullers 1988 55 5. Butch Metzger 1976 52  STRIKEOUTS  1. Lance McCullers 1987 126 2. Rollie Fingers 1977 113 3. Trevor Hoffman 1997 111 Brad Hand 2016 111  STRIKEOUTS IP  1. Kirby Yates 2017 14.07 2. Craig Kimbrel 2018 13.20 3. Brad Hand 2018 13.20 4. Kirby Yates 2018 13.20	EARNED RUN AVERAGE  1. Cla Meredith
WINS   1976	3B Kevin Kouzmanoff	EARNED RUN AVERAGE  1. Cla Meredith

### THE LAST TIME IT HAPPENED

THE	LAST TIME IT HAFFERED
	WINS AND LOSSES
10 OR MORE CONSECUTIVE WINS:	
MORE THAN FIVE CONSECUTIVE LOSSES:	7, July 24-31, 2018 August 18-21, 2011 vs. Florida
FOUR-GAME SERIES SWEEP, ROAD:	August 18-21, 2011 vs. FloridaAugust 16-19, 2010 at Chicago-NL
	BATTING FEATS
HIT FOR THE CYCLE, OPPONENT:	
INSIDE-THE-PARK HOME RUN, OPPONENT:	JT Riddle vs. Miami, May 29, 2018 (9th inning, off Kazuhisa Makita)
TWO HOMERS IN A GAME:	
THREE HOMERS IN A GAME:	Wil Myers at Arizona, July 8, 2018
GRAND SLAM HOMER:	Francisco Mejía vs. Texas, September 16, 2018 (9th inning, off Jeffrey Springs)
GRAND SLAM HOMER, OPPONENT:	
PINCH-HIT GRAND SLAW	
TWO GRAND SLAMS IN ONE GAME vs. PADRES	:
GRAND SLAM BY A PITCHER:	
PINCH-HIT HOMER:	Hunter Renfroe vs. Arizona, September 28, 2018 (12th inning, off Archie Bradley) Francisco Mejía vs. Texas, September 16, 2018 (9th inning, off Jeffrey Springs)
HOME RUN BY A PITCHER:	Clayton Richard at Colorado, April 9, 2018 (4th inning, off Jon Gray)
HOME RUN BY A PITCHER, OPPONENT:	
BACK-TO-BACK-TO-BACK HOMERS:	Chris Gomez. Rickey Henderson. Quilvio Veras vs. New York-NL. April 1. 1997
BACK-10-BACK-10-BACK HOME RUNS TO STAI	RT A GAME:Marvell Wynne, Tony Gwynn and John Kruk vs. San Francisco, April 13, 1987
FOUR HOME RUNS IN THE SAME INNING:	vs. San Francisco, April 13, 1987 May 17, 2001 at New York-NL (3rd inning) Erick Aybar vs. Arizona, April 19, 2017 (8th inning, off Zack Greinke)
HOME RUN IN A 1-0 GAME:	
THREE PLAYERS WITH FOUR OR MORE HITS: .	
SIX HITS IN A GAME:	
SIX RBI IN A GAME:	
THREE-OR-MORE STEALS IN A GAME:	Travis Jankowski, 3, vs. Philadelphia, August 12, 2018 Wil Myers, Matt Szczur, and Franchy Cordero at Colorado, April 23, 2018 (7th inning) Franchy Cordero at Colorado, April 23, 2018 (7th inning) Phil Stephenson vs. Houston, June 4, 1990 (8th inning)
TWO HITS IN AN INNING:	Vil Myers, Matt Szczur, and Franchy Cordero at Colorado, April 23, 2018 (7th inning)  Franchy Cordero at Colorado, April 23, 2018 (7th inning)
TWO DOUBLES IN AN INNING:	Phil Stephenson vs. Houston, June 4, 1990 (8th inning)
FIVE RBI IN AN INNING:	Never Bret Boone at Los Angeles, June 26, 2000 (2nd inning) Chase Headley vs. Arizona, June 7, 2009 (18 inning)
SCORED MORE THAN 10 RUNS IN AN INNING: .	
15 HITS:	
17 LITC:	April 20, 2015 at Colorado
18 HITS:	May 27, 2016 at Arizona June 1, 2016 vs. Seattle
20 HTS:	July 21, 2017 at San Francisco
21 HITS:	April 27, 1995 vs. Houston August 11, 2009 at Milwaukee
23 HITS:	May 11, 2011 at Milwaukee
15 RUNS:	August 12, 2003 at Atlanta August 5, 2011 at Pittsburgh
16 RUNS:	April 9, 2016 at Colorado April 12, 2010 vs. Atlanta
18 RUNS:	
23 113113	PITCHING FEATS
NO-HITTER:	Never
NO-HITTER OPPONENT: Walker Bi	uebler Tony Cingrani Vimi Garcia and Adam Liberatore, vs. Los Angeles-NL May 4, 2018
ONE-HITTER:	Tim Lincecum - San Francisco, July 13, 2013  Jordan Lyles, Kirby Yates and Brad Hand, vs. Colorado, May 15, 2018  Chris Stratton and Derek Law vs. San Francisco, April 12, 2018
ONE-HITTER, OPPONENT:	
THREE CONSECUTIVE COMPLETE GAMES:	Andy Ashby May 25-June 4 1998
BACK-TO-BACK SHUTOUTS:	May 11, 2016 at Chicago-NL and May 12, 2016 at Milwaukee
BACK-TO-BACK-TO-BACK-BACK SHUTOUTS:	
BACK-TO-BACK COMPLETE GAMES:	Jake Peavy at Arizona, Brian Lawrence at San Francisco, May 26-27, 2005 Sterling Hitchcock vs. Milwaukee, Kevin Brown vs. Milwaukee, August 14-16, 1998

### THE LAST TIME IT HAPPENED CONTINUED

	SIV		

DEFENSIVE FEATS	
TRIPLE PLAY:	
Adrian Gonzalez at 1B, Lance Zawadzki at 2B, Chase Headley at 3B and Ruber	
3B who threw to Zawadzki at 2B for the second out who threw to Gonzalez at 1B	3 for the third outPadres lost the game, 3-0
TRIPLE PLAY, OPPONENT:	August 7, 2016 vs. Philadelphia (7th)
Derek Norris at 2B, Jose Rondon at 1B and Jabari Blash battingBlash grounds	
for the second out who threw to Joseph at 1B for the third out Padres lost the	game, 6-5
COMMITTED 4 ERRORS:	
COMMITTED 5 ERRORS:	
COMMITTED 6 ERRORS:	June 1, 1990 vs. Atlanta
TURNED FIVE DOUBLE PLAYS:	
TURNED SIX DOUBLE PLAYS:	August 28, 2016 at Miami

BASE RUNNING FEATS						
STRAIGHT STEAL OF HOME:						
STRAIGHT STEAL OF HOME, OPPONENT:						
STEAL OF HOME IN A DOUBLE STEAL:	Cory Spangenberg at Miami, August 26, 2017					
STEAL OF HOME IN A DOUBLE STEAL, OPPONENT:	Kike Hernandez at Los Angeles-NL, April 6, 2017					
STEAL BY A PITCHER:	Tyson Ross vs. Pittsburgh, July 1, 2018					
STEAL BY A PITCHER, OPPONENT:	Shohei Ohtani vs. Los Angeles-AL, August 14, 2018					
MISCELLANEOUS						
PLAYED 13 INNINGS:	August 30, 2018 vs. Colorado (W, 3-2)					
PLAYED 14 INNINGS:						
PLAYED 15 INNINGS:						
PLAYED 16 INNINGS:	July 8, 2018 at Arizona (W, 4-3)					

PLAYED 13 INNINGS:	August 30, 2018 vs. Colorado (vv, 3-2)
PLAYED 14 INNINGS:	April 16, 2016 vs. Arizona (W, 5-3)
PLAYED 15 INNINGS:	September 28, 2018 vs. Arizona (W, 3-2)
PLAYED 16 INNINGS:	July 8, 2018 at Arizona (W, 4-3)
PLAYED 17 INNINGS:	May 22, 2016 vs. Los Angeles-NL (L, 5-9)
PLAYED 18 INNINGS:	June 7, 2009 vs. Arizona (L, 6-9)
PLAYED 19 INNINGS:	August 25, 1979 vs. Pittsburgh (L, 3-4)
PLAYED 20 INNINGS:	August 15, 1980 vs. Houston (L, 1-3)
PLAYED 21 INNINGS:	May 21, 1977 at Montreal (W, 11-8)
PLAYED 22 INNINGS:	
	, ,

ALL-TIME PADRES TRIPLE PLAYS							
TURNED BY PADRES (8)							
DATE	OPPONENT	BATTER	INNING	PLAYERS INVOLVED			
8-13-69	vs. Chicago-NL	Williams		J. Niekro (P) to Dean (SS)			
8-1-71	vs. Atlanta	Brown	7	Mason (2B) to Colbert (1B) to Hernandez (SS)			
6-4-72	vs. Chicago-NL	Hundley	9	Robles (SS) to Thomas (2B) to Colbert (1B)			
4-11-78	at Atlanta	P. Niekro	2	Almon (3B) to Thomas (2B) to Richards (1B)			
7-31-83	vs. Atlanta	Hubbard	4	Templeton (SS) to Flannery (2B) to Bevacqua (1B)			
4-9-89	at Houston	Caminiti	8	Salazar (3B) to Alomar (2B) to Clark (1B) to Parent (C)			
5-19-97	at Cincinnati	Taubensee	1	Ashby (P) to Gomez (SS) to Cianfrocco (1B)			
6-10-10 (2)	at New York-NL	Tejada	2	Headley (3B) to Zawadzki (2B) to Gonzalez (1B)			
	]	TURNED	BY OP	PPONENTS (15)			
DATE	OPPONENT	BATTER	INNING	PLAYERS INVOLVED			
6-13-73	at Montreal	Morales	7	Hunt (2B) to Foli (SS) to Jorgensen (1B) to Boccabella (C)			
6-21-76	vs. San Francisco	McCovey	3	Evans (1B) to Speier (SS) to Evans (1B)			
10-3-80	at San Francisco	Cash	4	Sularz (3B) to Pettini (SS) to Murray (1B)			
8-23-82	at Pittsburgh (Game 2)	Edwards	1	Berra (SS) to Ray (2B) to Thompson (1B)			
6-5-86	vs. Atlanta	McReynolds	3	Z. Smith (P) to Hubbard (2B) to Horner (1B) to Virgil (C)			
4-28-91	at Philadelphia	Gwynn	1	Ready (2B) to Jordan (1B)			
9-5-91	vs. St. Louis	Jerald Clark	2	Zeile (3B) to Pena (2B) to Guerrero (1B)			
7-17-95	vs. Cincinnati	Gwynn	6	Larkin (SS) to Boone (2B) to Morris (1B)			
5-17-02	vs. New York-NL	Gonzalez	5	Alfonzo (3B) to Alomar (2B) to Vaughn (1B)			
5-6-04	at Atlanta	Robinson	8	Hessman (3B) to Garcia (2B) to LaRoche (1B)			
5-5-05	at St. Louis	Hernandez	2	Pujols (1B) to Eckstein (SS) to Pujols (1B)			
5-30-08	at San Francisco	Kouzmanoff	8	Castillo (3B) to Durham (2B) to Bowker (1B)			
4-15-12	at Los Angeles-NL	Guzman	9	Ellis (C) to Uribe (3B) to Gordon (2B) to Loney (1B)			
5-18-14	at Colorado	Quentin	3	Arenado (3B) to LeMahieu (2B) with baserunner interference			
8-7-16	vs. Philadelphia	Blash	7	Franco (3B) to Hernandez (2B) to Joseph (1B)			

LONGEST GAMES IN PADRES HISTORY BY INNINGS							
INNINGS	DATE	OPPONENT	SCORE	TIME			
22	April 17, 2008	Colorado	L, 1-2	6:16			
21	September 24, 1971	Houston	L, 1-2	5:25			
21	May 21, 1977	at Montreal	W, 11-8	5:33			
20	August 15, 1980	Houston	L, 1-3	6:17			
19	August 25, 1979	Pittsburgh	L, 3-4	6:12			
18	June 7, 1972	Pittsburgh	L, 0-1	4:27			
18	August 26, 1980	at New York-NL	W, 8-6	5:01			
18	May 25, 2008	Cincinnati	W, 12-9	5:57			
18	June 7, 2009	Arizona	L, 6-9	5:45			
17	July 15, 1971	at Pittsburgh	L, 3-4	4:12			
17	July 29, 1972	at Cincinnati	W, 4-3	4:11			
17	August 21, 1980	at Philadelphia	L, 8-9	5:13			
17	June 27, 1989	at Los Angeles-NL	W, 5-3	5:21			
17	August 15, 1990	Montreal	L, 3-5 L, 2-3	5:15			
17	July 8, 1995	at Houston	L, 2-3	4:29			
17	April 29, 2007	vs. Los Angeles-NL	L, 4-5	4:55			
17	May 31, 2013	vs. Toronto	W, 4-3	4:58			
17	May 22, 2016	vs. Los Angeles-NL	L, 5-9	5:47			
16	September 13, 1982	at Los Angeles-NL	L, 3-4	5:20			
16	August 10, 1988	at Atlanta	W, 5-4	4:24			
16	April 24, 1992	Cincinnati	L, 6-7	5:01			
16	September 8, 1992	at San Francisco	L, 5-6	5:04			
16	June 22, 1996	Chicago-NL	L, 6-9	5:14			
16	April 25, 1998	Pittsburgh	W, 4-3	4:31			
16	August 6, 2002	Philadelphia	L, 4-5	4:51			
16	May 16, 2009	Cincinnati	W, 6-5	5:14			
16	Julý 8, 2018	Arizona	W, 4-3	5:31			

### LONGEST WINNING STREAKS

STREAK (GAMES)	DATES
14	June 18-July 2, 1999
11	June 7-19, 1998
11	April 14-27, 1982
10	July 25-August 4, 1978
10	May 15-May 25, 2009
9	April 30-May 8, 2006

# LONGEST PADRES HITTING STREAKS

RK	PLAYER	GAMES	YEAR
1.	Benito Santiago	34	1987
2.	John Flaherty	27	1996
3.	Tony Gwynn <sup>*</sup>	25	1983
4.	Bip Roberts	23	1994
5.	Bobby Brown	21	1983
	Steve Finley	21	1996
7.	Tony Gwynn	20	1997
8.	Tony Gwynn	19	1997
	Tony Fernandez	19	1992
10.	Eric Owens	18	1999
	Tony Gwynn	18	1988
	Chris James	18	1989
	Gary Sheffield	18	1992



### THE FIRST CYCLE

On August 14, 2015 at Colorado, Matt Kemp hit for the first cycle in Padres team history, in the club's 7,444th all-time regular season game.

- He collected a home run in the first inning, a single in the third, a
  double in the seventh and a triple in the ninth inning.
- Prior to his cycle, he had fallen one hit shy on five separate occasions
- · It was the 309th cycle in Major League history.
- Getting the cycle with a triple in his last at-bat, he was the 51st player since full play-by-play data became available in 1974 to hit for the cycle with the triple coming as the final hit.
- Prior to his cycle, a Padre had fallen one hit shy 361 times, including 258 times missing the triple.
- The cycle was the 14th in Coors Field's 21 years of history (opened in 1995).

### 1984 NATIONAL LEAGUE CHAMPIONSHIP SERIES

The Padres rewrote National League history in 1984, becoming the first team in NLCS play and only the second team in Championship Series history to come back from a 2-0 deficit to win the series. The 1982 Milwaukee Brewers had also accomplished the feat in the ALCS.

The Chicago Cubs were not friendly hosts in the opening two games at Wrigley Field, knocking a total of six home runs, including five in the first game to take the contests, 13-0 and 4-2. But the Padres returned home following Game Two to a throng of thousands at San Diego/Jack Murphy Stadium, where they would play the final three games of the set. Consecutive record crowds filled the stadium as the Padres swept the trio of home games to move into San Diego's first-ever World Series.

There were plenty of heroes during the NLCS, but no star shined brighter than veteran first baseman Steve Garvey, who batted .400 (8-for-20) in the five games. It was his 4-for-5 performance in Game Four, which included a dramatic two-run home run off Cubs' ace reliever Lee Smith in the bottom of the ninth that paved the way to his second career NLCS Most Valuable Player Award. Craig Lefferts earned the win in each of the final two games of the series to lead the mound corps.

The Padres rallied from a three-run deficit in the fifth game to take a 6-3 decision and earn the right to face the American League Champion Detroit Tigers.

### GAME 1

Tuesday, October 2 at Chicago

SAN DIEGO 0 0 0 0 0 0 0 0 - 0 6 1 2 0 3 0 6 2 0 0 x -13 16 0

WP - Sutcliffe

LP - Show SV - None

### GAME 2

Wednesday, October 3 at Chicago

SAN DIEGO 0 0 0 1 0 1 0 0 0 - 2 5 0 10210000x-481

WP - Trout

LP - Thurmond SV - Smith

### GAME

Thursday, October 4 at San Diego

0 1 0 0 0 0 0 0 0 - 1 5 0 SAN DIEGO 0 0 0 0 3 4 0 0 x - 7 11

WP - Whitson LP - Eckersley SV - None

### GAME

Saturday, October 6 at San Diego

Chicago 0 0 0 3 0 0 0 2 0 - 5 8 1 SAN DIEGO 0 0 2 0 1 0 2 0 2 - 7 11 0

WP - Lefferts LP - Smith

SV - None

GAME

Sunday, October 7 at San Diego

Chicago 2 1 0 0 0 0 0 0 0 - 3 5 1 SAN DIEGO 0 0 0 0 0 2 4 0 x - 6 8 0

WP - Lefferts

LP - Sutcliffe SV - Gossage



### 1984 WORLD SERIES

In San Diego's first-ever trip to the World Series, the Padres ran head-on into the team with baseball's best overall record in 1984, the Detroit Tigers. The Tigers went wire-to-wire in first place to win the American League East. After a 31-5 start, Sparky Anderson's club finished the regular season with a 104-58 record, and then disposed of the Kansas City Royals in three consecutive games in the ALCS, while the Padres and Cubs went to the limit for the National League flag.

Both contests at San Diego's Jack Murphy Stadium were close, with the Tigers taking the opener, 3-2 and the Padres tying the series with a 5-3 win in Game Two. Kurt Bevacqua was the hero in the lone San Diego victory, going 3-for-4 with a fifth-inning, three-run home run off Dan Petry. Bevacqua, given the opportunity to play because the American League's designated hitter rule was in effect for the '84 Fall Classic, took full advantage, hitting at a .412 (7-for-17) clip with two doubles, two homers and four RBI in the series. Andy Hawkins, who allowed only one run in 12.0 innings of work in three World Series relief appearances, earned the Game Two victory, working 5.1 shutout innings of one-hit relief as the Padres overcame a 3-0 first-inning deficit.

Following the Padres Game Two victory, the scene shifted to Detroit for what turned out to be the final three games of the series. The hometown Tigers did not disappoint their faithful, riding the red-hot bat of Kirk Gibson to sweep the final three contests and win their fourth World Championship in club history.

Tigers shortstop Alan Trammell, a San Diego-native, earned MVP honors, hitting .450 (9-for-20) with a double, two home runs and six RBI.

### GAME 1

Tuesday, October 9 at San Diego

100020000-380 Detroit SAN DIEGO 2 0 0 0 0 0 0 0 0 - 2 8 1

WP - Morris

LP - Thurmond SV - None

### GAME 2

Wednesday, October 10 at San Diego

300000000-373 SAN DIEGO 1 0 0 1 3 0 0 0 x - 5 11 0

WP - Hawkins LP - Petry SV - Lefferts

### GAME 3

Friday, October 12 at Detroit

SAN DIEGO 0 0 1 0 0 0 1 0 0 - 2 10 0 04100000x - 570

WP - Wilcox IP - I ollar SV - Hernandez

### GAME

Saturday, October 13 at Detroit

SAN DIEGO 0 1 0 0 0 0 0 0 1 - 2 5 2 20200000x-470

WP - Morris LP - Show SV - None


### GAME 5

Sunday, October 14 at Detroit

SAN DIEGO 0 0 1 2 0 0 0 1 0 - 4 10 1 30001013x-811 1 Detroit

WP - Lopez LP - Hawkins SV - Hernandez





### 1996 NATIONAL LEAGUE DIVISION SERIES

After winning the West on the last day of the regular season, the Padres faced the National League Central Champion Cardinals in the Division Series. St. Louis swept San Diego, outscoring the Padres by only five runs (15-10) in three close contests.

In the opener at Busch Stadium, Gary Gaetti knocked a three-run home run off Joey Hamilton with two outs in the first inning. Cardinals hurlers Todd Stottlemyre, Rick Honeycutt and Dennis Eckersley made the lead stand up for the 3-1 victory. Rickey Henderson led off the sixth inning with a homer for the only Padres run. San Diego could not convert on opportunities to tie the score in the seventh and ninth innings en route to the series-opening setback.

Game Two in St. Louis was decided during a dramatic eighth inning. The Padres, who had earlier trailed 1-0 and 4-1, entered the eighth trailing by a score of 4-3. After Scott Livingstone and Henderson reached to open the inning, Tony Gwynn, batting against Honeycutt, sacrificed the runners over. A Steve Finley groundout tied the score, but the go-ahead run was stranded at third base. In the bottom of the inning, the Cardinals scored the winning run without managing a base hit. Tom Pagnozzi's slow liner off Trevor Hoffman's glove plated Brian Jordan to make the score 5-4. Eckersley saved his second consecutive game, and the Padres returned to San Diego in a 2-0 hole—the identical situation they faced a dozen years earlier before taking three in a row from the Chicago Cubs in the franchise's only National League Championship Series appearance to date.

Until the very end, Game Three resembled 1984. A sellout crowd of 53,899 fans at Jack Murphy Stadium cheered wildly as the Padres climbed back from 1-0 and 5-4 deficits.

St. Louis pushed across a run in the first inning and was threatening for more when Archi Cianfrocco gunned down Ron Gant at home plate for an inning-ending double play. The Padres took a 2-1 lead in the second inning before Ken Caminiti added an opposite-field solo home run in the third. With the Cardinals holding a 5-4 advantage after 7 1/2 innings, the San Diego third baseman put the final touch on his spectacular MVP season, drilling a Rick Honeycutt delivery over the right-centerfield wall for his third homer of the series, a game-tying shot.

Just as visions of San Diego's stirring 1984 playoff comeback were rekindled in the hearts and minds of the capacity crowd, the Cardinals' Brian Jordan took control of the game with his glove and bat, ending the Padres magical season. With two outs in the eighth and pinch-runner Luis Lopez on second base, Jody Reed lined what appeared to be a go-ahead single to right-center. But Jordan raced over and dove head-first to spear the ball and end the inning.

In the top of the 9th, Jordan broke a 5-5 tie with a crushing two-run homer to left. Eckersley came on one final time and, as Caminiti waited in the on-deck circle, retired Finley for the final out. Despite the heartbreaking loss, San Diego fans stood and cheered the Padres, who returned to the field from the clubhouse and in turn recognized the fans for keeping the faith during an unforgettable 1996 season.

### GAME 1

Tuesday, October 1 at St. Louis

SAN DIEGO 0 0 0 0 0 1 0 0 0 - 1 8 1 St. Louis 3 0 0 0 0 0 0 0 x - 3 6 0

WP - Stottlemyre LP - Hamilton SV - Eckersley

### GAME 2

Thursday, October 3 at St. Louis

SAN DIEGO 0 0 0 0 1 2 0 1 0 - 4 6 0 St. Louis 0 0 1 0 3 0 0 1 x - 5 5 1

WP - Honeycutt LP - Bochtler SV - Eckersley

### GAME 3

Saturday, October 5 at San Diego

St. Louis 1 0 0 0 0 3 1 0 2 - 7 13 1 SAN DIEGO 0 2 1 1 0 0 0 1 0 - 5 11 2

WP - Mathews LP - Hoffman SV - Eckersley



### 1998 NATIONAL LEAGUE DIVISION SERIES

After winning the National League West by 9.5 games with a franchise-best 98-64 record, the Padres faced the Central Division Champion Houston Astros, winners of 102 regular-season games in the Division Series. The order was tall, and the prospect of facing 6-foot-10 Astros ace Randy Johnson twice in the best-of-five series made it all the more daunting. But as they did many times throughout their 98-win season, the Padres met the challenge.

The tone was set in the series opener in Houston, an epic pitcher's duel between Padres ace Kevin Brown and Johnson. As good as Johnson was, Brown was better, fanning a Division Series-record 16 batters and allowing only two hits in 8.0 shutout innings. The game was scoreless into the sixth, when Tony Gwynn doubled and scored on a sacrifice fly by Jim Leyritz. With Brown rolling, the Padres padded their lead in the eighth on a Greg Vaughn solo home run. Houston broke through with an unearned run off Trevor Hoffman in the ninth, but when the San Diego closer induced Carl Everett to fly out to center to end the game, the Padres had their first playoff win since 1984.

Game Two was another nail biter at the Astrodome, and Houston carried a 4-2 lead into the 9th. However, with hard-throwing closer Billy Wagner on the mound and two outs, Jim Leyritz launched a long fly ball down the right-field line that somehow remained fair for an improbable game-tying two-run homer. The Astros came right back, pushing across the winning run on a Bill Spiers single in the bottom of the inning. The Padres left Houston with a split and returned home looking to close out the series.

More than 3,000 fans awaited the Padres when they returned to "The Q" (Qualcomm Stadium) from Houston near midnight after Game Two. Their enthusiasm offered a lift as well as an early indication of the support to come throughout the postseason. A crowd of 65,235 packed The Q for a critical Game Three. Bruce Bochy's gamble to send Brown back to the mound on only three days rest paid off, as the right-hander limited the Astros to one run on three hits over 6.2 innings. Jim Leyritz continued his October heroics with a tie-breaking solo home run in the seventh, and after Trevor Hoffman struck out the side in the ninth inning to preserve the 2-1 win, the Padres were one win away from the National League Championship Series.

With their backs against the wall, the Astros came back with ace Johnson in Game Four. Although he pitched another gem, again he would be outpitched. This time, Sterling Hitchcock did the honors, allowing just one run on three hits over 6.0 innings, walking none and striking out 11. The Padres got on the board first on another Leyritz homer, a solo shot to lead off the second. Leading 2-1 in the eighth, San Diego iced the series with a two-run triple by John Vander Wal and a two-run homer by Wally Joyner. Hoffman worked a 1-2-3 ninth, setting off the celebration for 64,898 fans. The Padres would move on to face the Braves in the NLCS with the 6-1 victory.

### GAME 1

Tuesday, September 29 at Houston

SAN DIEGO 0 0 0 0 0 1 0 1 0 - 2 9 1 Houston 0 0 0 0 0 0 0 1 - 1 4 0

WP - Brown LP - Johnson SV - Hoffman

### GAME 2

Thursday, October 1 at Houston

SAN DIEGO 0 0 0 0 0 2 0 0 2 - 4 8 1 Houston 1 0 2 0 0 0 0 1 1 - 5 11 1

WP - Wagner LP - Miceli SV - None

### GAME 3

Saturday, October 3 at San Diego

Houston 0 0 0 0 0 0 1 0 0 - 1 4 0 SAN DIEGO 0 0 0 0 0 1 1 0 x - 2 3 0

WP - Miceli LP - Elarton SV - Hoffman

### GAME

Sunday, October 4 at San Diego

Houston 0 0 0 1 0 0 0 0 0 - 1 3 1 SAN DIEGO 0 1 0 0 0 1 0 4 x - 6 7 1

WP - Hitchcock LP - Johnson SV - None



### 1998 NATIONAL LEAGUE CHAMPIONSHIP SERIES

The Braves had been the "Team of the '90s" in the National League, and after 106 regular season wins and a sweep of the Cubs in the Division Series they looked stronger than ever in 1998. With a starting rotation full of Cy Young Award winners and future Hall of Famers and the home-field advantage, Atlanta was given a considerable edge heading into the National League Championship Series.

The Padres had not played in the NLCS in 14 years, and their return was delayed even longer by Mother Nature as the start of the series opener at Turner Field was delayed 2:01 by rain. The game finally got started at 10:16 p.m. Not only did Game One start late, it also went long as the Padres needed a 10th-inning solo home run from Ken Caminiti to pull out a 3-2 series-opening victory. Starter Andy Ashby limited Atlanta to one run on five hits over 7.0 innings. Tony Gwynn went 2-for-5 with an RBI and Carlos Hernandez added a pair of hits.

With Kevin Brown taking the ball in Game Two, the underdog Padres were suddenly primed to take the first two games from the Braves in their home ballpark. Brown did not disappoint, continuing his postseason mastery with a complete game, three-hit shutout, fanning 11 batters. Quilvio Veras had three hits and an RBI in the victory. The Friars headed home up two games to none.

After out-pitching John Smoltz and Tom Glavine in Games One and Two, the Padres matched Sterling Hitch-cock against four-time Cy Young winner Greg Maddux in Game Three. Hitchcock and four relievers combined to allow just one run on eight hits and struck out 12. Trailing, 2-1, the Braves had one last chance in the eighth with the bases loaded and two outs, but Trevor Hoffman came in from the pen to fan Javy Lopez. The Padres won again, 4-1, this time in front of 62,779 crazed fans at "The Q" (Qualcomm Stadium). San Diego moved to within one win of a trip to the World Series.

The Braves, however, refused to go down without a fight. An Andres Galaragga grand slam capped a six-run seventh, as Atlanta rallied for an 8-3 win in Game Four. The Braves then sent the series back to Atlanta with a stirring 7-6 win in Game Five. The key blow came on a three-run, eighth-inning homer by Michael Tucker off Kevin Brown. Brown had come out of the bullpen to try to protect a 4-2 lead. The long ball capped a five-run eighth, and the Braves hung on for a 7-6 win.

Back at Turner Field, Sterling Hitchcock took it upon himself to assure that the Braves would not become the first team in postseason history to overcome a three-games-to-none deficit. The eventual NLCS MVP struck out eight in 5.0 innings of two-hit, shutout ball. Locked in a scoreless duel with Tom Glavine, the Padres exploded for five runs in the sixth. Brian Boehringer, Mark Langston, Joey Hamilton and Trevor Hoffman then combined for 4.0 innings of no-hit, no-run relief, as the Padres advanced to their second World Series with a 5-0 win.

### GAME 1

Wednesday, October 7 at Atlanta

SAN DIEGO 0 0 0 0 1 0 0 1 0 1 - 3 7 0 Atlanta 0 0 1 0 0 0 0 0 1 0 - 2 8 3

WP - Hoffman LP - Lightenberg SV - Wall

### GAME 2

Thursday, October 8 at Atlanta

SAN DIEGO 0 0 0 0 0 1 0 0 2 - 3 11 0 Atlanta 0 0 0 0 0 0 0 0 0 - 0 3 1

WP - Brown LP - Glavine SV - None

### GAME 3

Saturday, October 10 at San Diego

Atlanta 0 0 1 0 0 0 0 0 0 - 1 8 2 SAN DIEGO 0 0 0 0 2 0 0 2 x - 4 7 0

WP - Hitchcock LP - Maddux SV - Hoffman

### GAME 4

Sunday, October 11 at San Diego

Atlanta 0 0 0 1 0 1 6 0 0 - 8 12 0 SAN DIEGO 0 0 2 0 0 1 0 0 0 - 3 8 0

WP - Martinez LP - Hamilton SV - None

### GAME 5

Monday, October 12 at San Diego

Atlanta 0 0 0 1 0 1 0 5 0 - 7 14 1 SAN DIEGO 2 0 0 0 0 2 0 0 2 - 6 10 1


WP - Rocker LP - Brown SV - Maddux

### GAME 6

Wednesday, October 14 at Atlanta

SAN DIEGO 0 0 0 0 0 5 0 0 0 - 5 10 0 Atlanta 0 0 0 0 0 0 0 0 0 - 0 2 1

WP - Hitchcock LP - Glavine SV - None



### 1998 WORLD SERIES

As they did in their first World Series appearance 14 years earlier, the Padres ran into a club coming off of one of the greatest seasons in Major League history when they faced the New York Yankees in the Fall Classic. In 1984, the Detroit Tigers had raced out to a 31-5 start en route to 104 regular season wins and an eventual Series victory over San Diego. This time around, the Yankees had tied an American League record with 114 regular season wins before edging out the Rangers and Indians in the AL playoffs. Although the Padres would go down in four consecutive games, they would not go down without a fight.

After falling behind 2-0 after two innings in the series opener at Yankee Stadium, the Friars stormed to a 5-2 lead on a two-run homer off the bat of Greg Vaughn in the third and back-to-back long balls by Tony Gwynn and Vaughn in the fifth. Gwynn's two-run shot, which bounced off the facade of the upper deck in right field, would be among the most memorable moments of his Hall-of-Fame career. The lead held up until the seventh inning, when New York exploded for seven runs on two swings of the bat. Chuck Knoblauch tied the game with a three-run homer. Five batters later, Tino Martinez slugged a game-winning grand slam as the Yanks went on to a 9-6 Series-opening victory.

The late-inning momentum carried into Game Two for the Bronx Bombers, who kept the Padres off the board in the top of the first when Paul O'Neill robbed Wally Joyner of extra-bases with a circus catch against the wall with two on and two out. New York then scored nine runs on 14 hits in the first five innings on the way to a 9-3 win and a commanding two games to none lead before the series shifted to the West Coast.

Although the odds were against their team, Padres fans kept the faith as they turned out in record numbers for Games Three and Four at Qualcomm Stadium. Sterling Hitchcock and David Cone matched each other pitch-for-pitch in Game Three until the sixth, when San Diego busted through in a scoreless game. An RBI single by Tony Gwynn followed by a throwing error gave the Padres a 2-0 lead. Ken Caminiti lifted a sacrifice fly two batters later, and the Padres led 3-0. But the Yankees came back again, with two in the seventh and three in the eighth on a back-breaking three-run homer off the bat of eventual World Series MVP Scott Brosius. The Padres closed to within 5-4 in the eighth and had the tying and winning runs on in the ninth before Mariano Rivera put out the fire and left the Yankees on the brink of the world championship.

In front of the largest crowd to ever see a baseball game in San Diego — 65,427—the Padres and Yankees were locked in a scoreless tie in Game Four until the sixth, when New York broke through against Kevin Brown on an RBI groundout by Bernie Williams. Then in the eighth, the Yanks extended the lead on an RBI single by Brosius and a sac fly off the bat of Ricky Ledee. Rivera worked out of a bases-loaded jam in the eighth and shut down the Padres in the ninth as the Yankees closed out their 24th World Series Championship.

### GAME 1

Saturday, October 17 at New York

SAN DIEGO 0 0 2 0 3 0 0 1 0 - 6 8 1 New York 0 2 0 0 0 0 7 0 x - 9 9 1

WP - Wells LP - Wall SV - Rivera

### GAME 2

SAN DIEGO 0 0 0 0 1 0 0 2 0 - 3 10 1

Sunday, October 18 at New York

New York 3 3 1 0 2 0 0 0 x - 9 16 0

WP - Hernandez LP - Ashby SV - None

### GAME 3

Tuesday, October 20 at San Diego

New York 0 0 0 0 0 0 2 3 0 - 5 9 1 SAN DIEGO 0 0 0 0 0 3 0 1 0 - 4 7 1

WP - Mendoza LP - Hoffman SV - Rivera

### GAME 4

Wednesday, October 21 at San Diego

New York 0 0 0 0 0 1 0 2 0 - 3 9 0 SAN DIEGO 0 0 0 0 0 0 0 0 0 - 0 7 0

WP - Pettitte LP - Brown SV - Rivera







### 2005 NATIONAL LEAGUE DIVISION SERIES

The Padres, crowned National League West Champions with an 82-80 record, traveled to St. Louis to face the NL Central Champion Cardinals in the second postseason meeting between the two clubs, having met in the 1996 NLDS.

San Diego sent National League strikeout leader Jake Peavy to the mound in Game One while the Cardinals, owners of the best regular season record in baseball with a mark of 100-62, countered with ace Chris Carpenter. Peavy was tagged for eight runs on eight hits over 4.1 innings and was forced from the game by a fractured rib suffered earlier that would sideline him for the rest of the playoffs. The Padres rallied late, scoring three runs in the ninth to cut the lead to 8-5 before Ramon Hernandez struck out with the bases loaded to end the game.

Pedro Astacio, the starting pitcher against the San Francisco Giants when the Padres clinched the NL West title on September 28, started for the Friars in Game Two at Busch Stadium. Despite allowing just three hits, Astacio was done in by three walks, including one to Albert Pujols that plated the Cardinals second run of the contest. The Padres scored two late runs and out-hit St. Louis for a second consecutive game, but fell by a score of 6-2. Mark Mulder earned the win, while Astacio was saddled with the loss.

The Padres returned to San Diego two days later, trailing two games to none, to host the first-ever postseason game at Petco Park. St. Louis shortstop David Eckstein led off the game with a single off Woody Williams, who had spent parts of four seasons from 2001-04 with the Cardinals. Two batters later, Eckstein would score on a double by Albert Pujols. In the second inning, Eckstein added a two-run home run while Reggie Sanders connected for a two-run double to give him a NLDS-record 10 RBI for the Series and the Cardinals a 5-0 lead after two frames. To their credit, the Bruce Bochy led Friars mounted another comeback after trailing 7-0 after five innings, but Jason Isringhausen retired Ryan Klesko with two on in the ninth inning to preserve a 7-4 victory and finish the three-game sweep.

### GAME 1

Tuesday, October 4 at St. Louis

SAN DIEGO 0 0 0 0 0 0 1 1 3 - 5 13 1 St. Louis 1 0 3 0 4 0 0 0 x - 8 10 1

WP - Carpenter LP - Peavy SV - None

### GAME

Thursday, October 6 at St. Louis

SAN DIEGO 0 0 0 0 0 0 1 1 0 - 2 10 1 St. Louis 0 0 2 2 0 0 2 0 x - 6 6 0

WP - Mulder LP - Astacio SV - None

### GAME 3

Saturday, October 8 at San Diego

St. Louis 1 4 0 0 2 0 0 0 0 - 7 13 1 SAN DIEGO 0 0 0 0 2 0 1 1 0 - 4 9 0

WP - Morris LP - Williams SV - Isringhausen





### 2006 NATIONAL LEAGUE DIVISION SERIES

San Diego won its second straight National League West Division title in 2006 and made back-to-back trips to the postseason for the first time in franchise history. The Padres finished with an identical 88-74 record as the Los Angeles Dodgers, but claimed the crown after winning the season series, 13-5.

The Friars drew the St. Louis Cardinals in the first-round of the playoffs for the second consecutive year, marking the third playoff meeting between the two clubs since 1996.

After taking two of three from the Cardinals in the final week of the regular season, the Padres sent ace Jake Peavy to the mound for Game One at Petco Park. Peavy blanked the Cards for 3.0 innings before giving up five runs over the next 2.1 frames. 2005 National League Cy Young Award winner Chris Carpenter limited San Diego to only one run as the Cardinals beat the Padres 5-1.

Following an off day, the Padres sent veteran David Wells to the mound for Game Two. Wells held St. Louis to only two runs over 5.0 innings, but was opposed by Jeff Weaver who combined with four relievers to blank San Diego 2-0 in front of a hometown crowd of 43,463.

Facing elimination, the Padres traveled to St. Louis for Game Three. Eleven-game winner Chris Young took the ball for San Diego and shut out the Cardinals for 6.2 innings at the new Busch Stadium. Russell Branyan gave the club its first lead in the series with a two-run double in the fourth inning, and all-time saves leader Trevor Hoffman pitched a perfect ninth for his first postseason save since the 1998 NLCS. The 3-1 win marked the first postseason victory for the Padres since clinching the National League Pennant in 1998.

St. Louis returned Carpenter to the mound for Game Four and he was countered by veteran Woody Williams. Both starters surrendered two runs in the first inning but Carpenter settled in to throw 6.0 scoreless frames. The Cardinals struck for four runs in the sixth as the eventual World Series Champions sent the Padres home after a 6-2 defeat.

### GAME 1

Tuesday, October 3 at San Diego

St. Louis 0 0 0 3 1 1 0 0 0 - 5 12 0 SAN DIEGO 0 0 0 0 0 1 0 0 0 - 1 6 0

WP - Carpenter LP - Peavy

SV - None

### GAME

Thursday, October 5 at San Diego

St. Louis 0 0 0 2 0 0 0 0 0 - 2 10 0 SAN DIEGO 0 0 0 0 0 0 0 0 0 - 0 4 0

WP - Weaver LP - Wells SV - Wainwright

### GAME

Saturday, October 7 at St. Louis

SAN DIEGO 0 0 0 3 0 0 0 0 0 - 3 10 0 St. Louis 0 0 0 0 0 0 0 1 0 - 1 5 2

WP - Young LP - Suppan SV - Hoffman

### GAME 4

Sunday, October 8 at St. Louis

SAN DIEGO 2 0 0 0 0 0 0 0 0 - 2 9 1 St. Louis 2 0 0 0 0 4 0 0 x - 6 7 0

WP - Carpenter LP - Williams SV - None







### ALL-TIME ROSTER (1969-2018)

Through the end of the 2018 season, 1002 players have appeared in at least one game for the Padres.

### A (38)

Abner, Shawn (1987-91) Acosta, Ed (1971-72) Adams, Mike (2008-11) Adkins, Jon (2006) Aldrete, Mike (1991) Alexander, Manny (2005-2006) Alfonzo, Eliezer (2009) Allen, Dusty (2000) Almanzar, Carlos (1999-2000) Almon, Bill (1974-79) Almonte, Abraham (2014-15) Alomar, Roberto (1988-90) Alomar Jr., Sandy (1988-89) Alonso, Yonder (2012-2015) Alou, Matty (1974) Alvarez, Gabe (2000) Alvarez, R.J. (2014) Amarista, Alexi (2012- 2016) Ambres, Chip (2008) Ambriz, Hector (2014) Andersen, Larry (1991-92) Anderson, Dwain (1973) Antonelli, Matt (2008-10) Arcia, Jose (1969-70) Arcia, Oswaldo (2016) Arias, Alex (2001) Arias, George (1997-99) Arlin, Steve (1969-74) Armstrong, Mike (1980-81) Asadoor, Randy (1986) Ashby, Andy (1993-99, 2004) Ashford, Tucker (1976-78) Astacio, Pedro (2005) Aurilia, Rich (2004) Asuaje, Carlos (2016-18) Ausmus, Brad (1993-96) Aybar, Erick (2017) Azocar, Oscar (1991-92)

### B (86)

Baek, Cha Seung (2008-09) Baerga, Carlos (1999) Baker, Chuck (1978, 1980) Baker, John (2012-13) Baldschun, Jack (1969-70) Banks, Josh (2008-09) Bard, Josh (2006-08) Barfield, Josh (2006) Barker, Kevin (2002) Barmes, Clint (2015) Barrett, Marty (1991) Barrett, Michael (2007-08) Bartlett, Jason (2011-12) Barton, Bob (1970-72, 1974) Bass, Anthony (2011-13) Bass, Randy (1980-82) Batchelor, Rich (1997) Baumann, Buddy (2016-18) Baxter, Mike (2010) Bay, Jason (2003) Beamon, Trey (1997) Bean, Billy (1993-95) Beck, Rod (2003-04) Beckert, Glenn (1974-75) Bell, Derek (1993-94) Bell, Heath (2007-11) Bellhorn, Mark (2006) Benes, Andy (1989-95) Benoit, Joaquin (2014-15) Bennett, Gary (2003) Bergman, Sean (1996-97) Bernal, Victor (1977)

Berumen, Andres (1995-96)

Beswick, Jim (1978) Bethancourt, Christian (2016-17) Bevacqua, Kurt (1979-80, 1982-85) Bilardello, Dann (1991-92) Blair, Dennis (1980) Blair, Willie (1995-96) Blanco, Henry (2009) Blanks, Kyle (2009-2014) Blash, Jabari (2016-17) Blefary, Curt (1972) Blum, Geoff (2005, 2006-2007) Bocachica, Hiram (2007) Bochtler, Doug (1995-97) Bochy, Bruce (1983-87) Boehringer, Brian (1998-2000) Bones, Ricky (1991) Bonilla, Juan (1981-83) Booker, Greg (1983-89) Boone, Bret (2000) Boone, Dan (1981-82) Bowen, Rob (2006-2007) Boxberger, Brad (2012-13) Boyd, Jason (2002) Boyer, Blaine (2014) Brach, Brad (2011-13) Bradley, Milton (2007) Bragg, Darren (2004) Branyan, Russell (2006-2007) Bravo, Angel (1971) Brazelton, Dewon (2006) Breslow, Craig (2005) Brewer, Colten (2018) Briggs, Dan (1979) Brocail, Doug (1992-94, 2007) Brower, Jim (2006) Brown, Bobby (1983-85) Brown, Chris (1987-88) Brown, Emil (2001) Brown, Jarvis (1993) Brown, Kevin (1998) Brown, Ollie (1969-72) Bruske, Jim (1997, 1998) Buchanan, Brian (2002-04) Buchter, Ryan (2016-17) Buckner, Billy (2014) Bumbry, AI (1985) Burke, Chris (2009) Burke, Greg (2009) Burns, Cory (2012) Burroughs, Sean (2002-05) Burrows, Terry (1997) Byers, Randell (1987-88) Bynum, Mike (2002-04)

### C (71)

Cabrera, Everth (2009-2014) Cahill, Trevor (2017) Caldwell, Mike (1971-73) Cameron, Kevin (2007-08) Cameron, Mike (2006-2007) Caminiti, Ken (1995-98) Campbell, Dave (1970-73) Campbell, Mike (1994) Campos, Leonel (2014-16) Cannizzaro, Chris (1969-71, 1974) Cantu, Jorge (2011) Capps, Carter (2017) Cardona, Javier (2002) Carlin, Luke (2008) Carlyle, Buddy (1999-2000) Carpenter, Andrew (2011) Carrillo, Cesar (2009-10) Carter, Joe (1990) Cash, Dave (1980) Cashner, Andrew (2012-16)

Cassel, Jack (2007) Cassidy, Scott (2005-2006) Castilla, Vinny (2006) Castillo, José (2018-) Castillo, Tony (1978) Cedeno, Andujar (1995-96) Cedeno, Ronny (2013) Chacin, Jhoulys (2017) Champion, Mike (1976-78) Chiffer, Floyd (1982-84) Cianfrocco, Archi (1993-98) Cimber, Adam (2018) Ciriaco, Pedro (2013) Cirillo, Jeff (2004) Clark, Brady (2007) Clark, Jack (1989-90) Clark, Jerald (1988-92) Clark, Jermaine (2003) Clark, Phil (1993-95) Clark, Tony (2008) Clarke, Horace (1974) Clemens, Paul (2016) Clement, Matt (1998-2000) Clements, Pat (1989-92) Colangelo, Mike (2001) Colbert, Nate (1969-74) Coleman, Dusty (2017) Comstock, Keith (1987-88) Condrey, Clay (2002-03) Conrad, Brooks (2014) Coolbaugh, Scott (1991) Coombs, Danny (1970-71) Cora, Joey (1987, 1989-90) Cordero, Franchy (2017-) Córdoba, Allen (2017-) Corey, Bryan (2008) Corkins, Mike (1969-74) Corrales, Pat (1972-73) Correia, Kevin (2009-10) Cosart, Jarred (2016-17) Costello, John (1991) Couchee, Mike (1983) Crabbe, Callix (2008) Crespo, Cesar (2001-02) Cruz, Deivi (2002) Cruz Jr., Jose (2007) Cunnane, Will (1997-2000) Cunningham, Aaron (2010-2011) Curtis, John (1980-82) Cust, Jack (2006) Cyr, Eric (2002)

### D (43)

D'Acquisto, John (1977-80) d'Arnaud, Chase (2017) Dade, Paul (1979-80) Darnell, James (2011-12) Darr, Mike (1999-2001) Dascenzo, Doug (1996) DaVanon, Jerry (1969) Davey, Tom (2000-02) Davis, Ben (1998-01) Davis, Bill (1969) Davis, Bob (1973, 1975-78) Davis, Jerry (1983, 1985) Davis, John (1990) Davis, Mark (1987-89, 1993-94) Davis, Storm (1987) Davis, Willie (1976) Deago, Roger (2003) Decker, Cody (2015) Dean, Tommy (1969-71) Decker, Jaff (2013) Decker, Marty (1983) Deduno, Samuel (2011)

### **ALL-TIME ROSTER (1969-2018)**

Deer, Rob (1996) De Haan, Kory (2000-02) De La Cruz, Eulogio (2009) DeLeon, Luis (1982-85) Denorfia, Chris (2010-2014) DeWitt, Matt (2002) Deshaies, Jim (1992) Despaigne, Odrisamer (2014-15) Diaz, Miguel (2017-) Dickerson, Alex (2015-) Dilone, Miguel (1985) Dishman, Glenn (1995-96) Dobson, Pat (1970) Dominguez, Jose (2016) Dorsett, Brian (1991) Doyle, Paul (1970) Dravecky, Dave (1982-87) Dukes, Tom (1969-70) Dunne, Mike (1990) Dupree, Mike (1976) Durango, Luis (2009-10)

### E (20)

Eaton, Adam (2000-05) Eckstein, David (2009-10) Edmonds, Jim (2008) Edwards, Jon (2015) Edwards, Dave (1981-82) Eichelberger, Juan (1978-82) Eiland, David (1992-93) Ekstrom, Mike (2008-09) Elliott, Donnie (1994-95) Elliott, Randy (1972, 1974) Ellis, A.J. (2018) Embree, Alan (2002, 2006) Ensberg, Morgan (2007) Erdos, Todd (1997, 2000) Erlin, Robbie (2013-) Esch, Jake (2017) Estes, Shawn (2006, 2008) Ettles, Mark (1993) Evans, Barry (1978-81)

Everitt, Leon (1969)

### F (28)

Fahey, Bill (1979-80) Falkenborg, Brian (2005, 2008) Falu, Irving (2014) Faries, Paul (1990-92) Fernandez, Tony (1991-92) Ferrara, AI (1969-71) Fick, Robert (2004-05) Fikac, Jeremy (2001-2002) Fingers, Rollie (1977-80) Finley, Steve (1995-98) Fiore, Mike (1972) Fireovid, Steve (1981, 1983) Flaherty, John (1996-97) Flannery, Tim (1979-89) Florie, Bryce (1994-96) Floyd, Cliff (2009) Folkers, Rich (1975-76) Forsythe, Logan (2011-13) Foster, Alan (1975-76) Francoeur, Jeff (2014) Franklin, Jay (1971) Freisleben, Dave (1974-78) Friedrich, Christian (2016-17) Frieri, Ernesto (2009-12) Frisella, Danny (1975) Fuentes, Reymond (2013) Fuentes, Tito (1975-76) Fulchino, Jeff (2011)

### G (60)

Gale, Rocky (2015-2017)

Gallagher, Sean (2009-10) Galvis, Freddy (2018) Gamble, Oscar (1978) Gant, Ron (2002) Garces, Frank (2014-16) Garcia, Carlos (1999) Garcia, Jesse (2005) Garcia, Ralph (1972, 1974) Gardner, Jeff (1992-93) Gardner, Wes (1991) Garland, Jon (2010) Garvey, Steve (1983-87) Gaspar, Rod (1971, 1974) Gaston, Clarence (1969-74) Gaudin, Chad (2009) Geer, Josh (2008-09) Geren, Bob (1993) Gerhardt, Rusty (1974) Germano, Justin (2003-05, 2007-08) Gerut, Jody (2008-09) Giles, Brian (2003-09) Giles, Marcus (2007) Giovanola, Ed (1998-99) Goddard, Joe (1972) Goebbert, Jake (2014) Gomez, Chris (1996-2001) Gomez, Pat (1993) Gonzalez, Adrian (2006-10) Gonzalez, Alberto (2011) Gonzalez, Alex (2004) Gonzalez, Edgar (2008-09) Gonzalez, Enrique (2008) Gonzalez, Fernando (1978-79) Gonzalez, Tony (1969) Gonzalez, Wiki (1999-2003) Gorman, Tom (1987) Gossage, Rich (1984-87) Grandal, Yasmani (2012-14) Grant, Mark (1987-90) Green, Gary (1986, 1989) Greene, Khalil (2003-08) Greer, Brian (1977, 1979) Gregerson, Luke (2009-13) Greif, Bill (1972-76) Griffin, Mike (1982) Griffin, Tom (1976-77) Grubb, John (1972-76) Guerra, Javy (2018-) Guerrero, Tayron (2016) Guevara, Carlos (2008) Gutierrez, Ricky (1993-94) Guzman, Domingo (1999-2000) Guzman, Freddy (2004) Guzman, Jesus (2011-13) Gwosdz, Doug (1981-84) Gwynn, Chris (1996) Gwynn, Tony (1982-2001) Gwynn Jr., Tony (2009-10) Gyorko, Jedd (2013-2015)

### H (66)

Hackman, Luther (2003)
Haeger, Charlie (2008)
Hahn, Don (1975)
Hahn, Jesse (2014)
Hairston, Scott (2007-09, 2010)
Hairston Jr., Jerry (2010)
Hamilton, Joey (1994-98)
Hammaker, Atlee (1990-91)
Hammond, Chris (2005)
Hampson, Justin (2007-08)
Hamren, Erik (2011)
Hand, Brad (2016-18)
Hansen, Dave (2003-04)
Harang, Aaron (2011)
Hardy, Larry (1974-75)

Hargrove, Mike (1979) Harris, Gene (1992-94) Harris, Greg (1984) Harris, Greg W. (1988-93) Hawkins, Andy (1982-88) Hawpe, Brad (2011) Hayhurst, Dirk (2008) Hayward, Ray (1986-87) Headley, Chase (2007-14, 18) Hedges, Austin (2015-) Henderson, Rickey (1996-97, 2001) Hendrick, George (1977-78) Henn, Sean (2008) Hensley, Clay (2005-08) Herbel, Ron (1970) Herges, Matt (2003) Hermanson, Dustin (1995-96) Hermida, Jeremy (2011-12) Hernandez, Carlos (1997-2000) Hernandez, Enzo (1971-77) Hernandez, Jeremy (1991-93) Hernandez, Ramon (2004-05) Herndon, Junior (2001) Hessler, Keith (2016) Higgins, Kevin (1993) Hilton, Dave (1972-75) Hill, Shawn (2009) Hinshaw, Alex (2012) Hinshaw, George (1982-83) Hitchcock, Sterling (1997- 2001, 2004) Hoffman, Trevor (1993-2008) Holbert, Ray (1994-95) Holtz, Mike (2002) Hosmer, Eric (2018-Howard, Ben (2002-03) Howard, Thomas (1990-92) Howell, Jack (1991) Hoyt, LaMarr (1985-86) Hriniak, Walt (1969) Hubbard, Trenidad (2002) Huber, Justin (2008) Hudson, Orlando (2011-12) Hughes, Phil (2018) Hundley, Nick (2008-14) Hundley, Randy (1975) Hunter, Cedric (2011) Huntz, Steve (1970, 1975) Hurst, Bruce (1989-93) Hyers, Tim (1994-95) Hynes, Colt (2013) Hyzdu, Adam (2005)

### 1(3)

Iguchi, Tadahito (2008) Iorg, Dane (1986) Ivie, Mike (1971, 1974-77)

### J (31)

Jackson, Damian (1999-2001, 2005) Jackson, Danny (1997) Jackson, Darrin (1989-92) Jackson, Edwin (2016) Jackson, Jay (2015) Jackson, Roy Lee (1985) James, Chris (1989) Jankowski, Travis (2015-) Jarvis, Kevin (2000-03) Jay, Jon (2016) Jefferson, Stan (1987-88) Jestadt, Garry (1971-72) Jeter, John (1971-72) Jimenez, D'Angelo (2001-02) Jodie, Brett (2001) Johnson, Ben (2005-2006) Johnson, Brian (1994-96) Johnson, Erik (2016)



### **ALL-TIME ROSTER (1969-2018)**

Johnson, Jerry (1975-76)
Johnson, Jonathan (2002)
Johnson, Mike (1974)
Johnson, Rob (2011)
Johnstone, Jay (1979)
Jones, Bobby J. (2001-02)
Jones, Bobby M. (2002)
Jones, Chris (1997)
Jones, Jimmy (1986-88)
Jones, Randy (1973-80)
Jones, Ruppert (1981-83)
Joshua, Von (1980)
Joyner, Wally (1996-99)

### K (31)

Kazmar, Sean (2008) Keisler, Randy (2003) Kelley, Dick (1969-71) Kellley, Shawn (2015) Kelly, Casey (2012-15) Kelly, Van (1969-70) Kemp, Matt (2015-16) Kendall, Fred (1969-76, 1979-80) Kennedy, Brett (2018-) Kennedy, Ian (2013-2015) Kennedy, Terry (1981-86) Kershner, Jason (2002) Kilkenny, Mike (1972) Kimbrel, Craig (2015) Kingman, Dave (1977) Kingsale, Gene (2002) Kinney, Dennis (1978-80) Kirby, Clay (1969-73) Kirkman, Michael (2016) Kivlehan, Patrick (2016) Klesko, Ryan (2000-2006) Knott, Jon (2004, 2006) Kolb, Brandon (2000) Kotsay, Mark (2001-03, 2012-13) Kouzmanoff, Kevin (2007-09) Kroon, Marc (1995, 1997-98) Krueger, Bill (1994-95) Krug, Chris (1969) Kruk, John (1986-89) Kubiak, Ted (1975-76) Kuhaulua, Fred (1981)

### L (57)

LaForest, Pete (2007) Lamet, Dinelson (2017-) Lampkin, Tom (1990-92, 2002) Lancellotti, Rick (1982) Lane, Jason (2007, 2014-15) Langston, Mark (1998) Lankford, Ray (2001-02) Lansford, Joe (1982-83) LaPoint, Dave (1986) LaRocca, Greg (2000) Latos, Mat (2009-2011) Lauer, Eric (2018-) Lawrence, Brian (2001-05) Laxton, Bill (1971, 1974) Layne, Tommy (2012-13) LeBlanc, Wade (2008-11) Ledezma, Wil (2007-08) Lee, David (2001) Lee, Derrek (1997) Lee, Leron (1971-73) Lee, Mark (1978-79) Lee, Zach (2017) Lefebvre, Joe (1981-83) Lefferts, Craig (1984-87, 1990-92) Leiper, Dave (1987-89) Leone, Justin (2006) Lewis, Jim (1991) Leyritz, Jim (1998-99) Lezcano, Sixto (1982-83)

Libran, Francisco (1969 Lilliquist, Derek (1990-91) Linebrink, Scott (2003-2007) Liriano, Rymer (2014) Littlefield, John (1981) Livingstone, Scott (1994-97) Lloyd, Kyle (2017) Lobaton, Jose (2009) Lockett, Walker (2018) Lockhart, Keith (1994, 2003) Locklear, Gene (1973-76) Loewer, Carlton (2001, 2003) Lolich, Mickey (1978-79) Lollar, Tim (1981-84) Long, Joey (1997) Long, Terrence (2004) Lopez, Arturo (2009) Lopez, Luis (1993-94, 1996) Lopez, Raffy (2018) Lopez, Rodrigo (2000) Loretta, Mark (2003-05) Lucas, Gary (1980-83) Lucchesi, Joey (2018-) Ludwick, Ryan (2010-11) Luebke, Cory (2010-12) Lundquist, David (2001-02) Lyles, Jordan (2017-18) Lynn, Fred (1990)

### M (92)

Mabry, John (2000)

Macias, Drew (2007-09) Mack. Shane (1987-88) Mackowiak, Rob (2007) Maddux, Greg (2007-08) Maddux, Mike (1991-92) Magadan, Dave (1999-2001) Makita, Kazuhisa (2018-) Manuel, Jerry (1982) Margot, Manuel (2016-) Marquis, Jason (2012-13) Marshall, Dave (1973) Martin, Al (2000) Martinez, Carmelo (1984-89) Martinez, Jose (1994) Martinez, Luis (2011) Martinez, Pedro (1993-94) Mason, Don (1971-73) Mason, Roger (1993) Mateo, Marcos (2015) Maton, Phil (2017-) Matos, Julius (2002) Matthews, Mike (2003) Matthews Jr., Gary (1999, 2003) Maurer, Brandon (2015-17) Maurer, Dave (2000-01) Mauser, Tim (1993-95) May, Darrell (2005) Maybin, Cameron (2011-14) Mazzoni, Cory (2015-17) McAndrew, Jim (1974) McAnulty, Paul (2005-08) McBean, Alvin (1969) McCool, Billy (1969) McCovey, Willie (1974-76) McCullers, Lance (1985-88) McDavid, Ray (1994-95) McElroy, Chuck (2001) McGrath, Kyle (2017- ) McGriff, Fred (1991-93) McIntosh, Joe (1974-75) McLeary, Marty (2004) McReynolds, Kevin (1983-86) Meadows, Brian (2000) Medica, Tommy (2013-14) Mejía, Francisco (2018-)

Melendez, Luis (1976-77) Mellville, Tim (2017) Mendez, Donaldo (2001, 2003) Menhart, Paul (1997) Meredith, Cla (2006-09) Merloni, Lou (2003) Metzger, Butch (1975-77) Miceli, Dan (1998-99) Middlebrook, Jason (2001-02) Middlebrooks, Will (2015) Mikolas, Miles (2012-13) Miller, Bob (1971, 1973) Miller, Ed (1984) Mirabelli, Doug (2006) Mitchell, Bryan (2018-) Mitchell, Kevin (1987) Monge, Sid (1983-84) Montanez, Willie (1980) Montefusco, John (1982-83) Montgomery, Steve (2000) Moore, Adam (2014) Morales, Jerry (1969-73) Morales, Rich (1973-74) Moreland, Keith (1988) Moreno, Edwin (2009) Moreno, Jose (1981) Moreno, Juan (2002) Morrow, Brandon (2015-16) Morton, Colt (2007-08) Moseley, Dustin (2011-12) Moses, Jerry (1975) Mota, Jose (1991) Mouton, James (1998) Mujica, Edward (2009-10) Mulligan, Sean (1996) Mumphrey, Jerry (1980) Mura, Steve (1978-81) Murphy, Dan (1989) Murray, Heath (1997, 1999) Murrell, Ivan (1969-73) Myers, Greg (1998-99) Myers, Randy (1992, 1998) Myers, Rodney (2000-02) Myers, Wil (2015-) Myrow, Bryan (2007-08)

### N (23)

Nady, Xavier (2000, 2003-05, 2014) Nagy, Charles (2003) Neal, Blaine (2004) Nelson, Chris (2014) Nelson, Rob (1987-90) Neshek, Pat (2011) Nettles, Graig (1984-86) Nevin, Phil (1999-05) Newfield, Marc (1995-96) Newhan, David (1999-2000) Nicholson, Kevin (2000) Nickle, Doug (2002) Niekro, Joe (1969) Nieves, Melvin (1993-95) Nieves, Wil (2002, 2015) Nix, Jacob (2018-Nolte, Eric (1987-89, 1991) Noonan, Nick (2016) Norman, Fred (1971-73) Norris, Bud (2015) Norris, Derek (2015-2016) Nunez, Jose (2001-2002) Nyman, Gerry (1970)

### 0 (16)

Ohlendorf, Ross (2012) Ojeda, Miguel (2003-05) Olivo, Miguel (2005) Oquist, Mike (1996) Oropesa, Eddie (2004)

Melendez, Jose (1991-92)

# \$

# HISTORY & RECORDS

### ALL-TIME ROSTER (1969-2018)

Orosco, Jesse (2003)
Osting, Jimmy (2001)
O'Sullivan, Sean (2013)
Osuna, Al (1996)
Osuna, Antonio (2004)
Otsuka, Akinori (2004-05)
Overton, Dillon (2017)
Owchinko, Bob (1976-79)
Owens, Eric (1999-2000)
Owings, Micah (2012)
Oxspring, Chris (2005)

### P (41)

Pagliarulo, Mike (1989-90) Palacios, Vicente (2000) Palmer, Lowell (1974) Palmer, Matt (2012) Parent, Mark (1986-90) Park, Chan Ho (2005-2006) Parrino, Andy (2011-12) Patterson, Bob (1985) Patterson, Eric (2011) Patterson, Scott (2008) Patton, Troy (2014) Payton, Jay (2004) Pearson, Jason (2002) Peavy, Jake (2002-09) Pelaez, Alex (2002) Pena, Roberto (1969) Perdomo, Luis (2009-10) Perdomo, Luis (2016-) Perez, Oliver (2002-03) Perez, Santiago (2001) Perkins, Broderick (1978-82) Perlozzo, Sammy (1979) Perry, Gaylord (1978-79) Petagine, Roberto (1995) Peterson, Adam (1991) Peterson, Jace (2014) Pettis, Gary (1992) Phillips, Kyle (2011) Phillips, Mike (1981) Phoebus, Tom (1971-72) Piazza, Mike (2006) Pickford, Kevin (2002) Pirela, Jose (2016-) Pittman, Joe (1982) Plantier, Phil (1993-95, 1997) Podres, Johnny (1969) Pomeranz, Drew (2016) Poreda, Aaron (2009) Presley, Jim (1991) Puffer, Brandon (2004) Pyznarski, Tim (1986)

### Q (5)

Quackenbush, Kevin (2014-17) Qualls, Chad (2011) Quantrill, Paul (2005) Quentin, Carlos (2012-2014) Quintero, Humberto (2003-04)

### R (70)

Rader, Doug (1976-77)
Rakers, Aaron (2007)
Ramirez, Alexei (2016)
Ramirez, Mario (1981-85)
Ramirez, Roberto (1998)
Ramos, Cesar (2009-10)
Randa, Joe (2005)
Ransom, Cody (2013)
Rasmussen, Dennis (1983, 1988-91)
Rasmussen, Eric (1978-80)
Rea, Colin (2015-16)
Ready, Randy (1986-89)
Rearick, Chris (2015)
Reberger, Frank (1969)

Redding, Tim (2005) Reed, Jody (1995-96) Reed, Steve (2002) Reineke, Chad (2008) Relaford, Desi (2000) Renfroe, Hunter (2016-Rettenmund, Merv (1976-77) Reyes, Carlos (1998, 1999, 2000) Reyes, Dennys (2005) Reynolds, Don (1978-79) Reyes, Franmil (2018-) Reynolds, Ken (1976) Reynolds, Ronn (1990) Richard, Clayton (2009-13, 2016-18) Richards, Gene (1977-83) Riggs, Adam (2001) Ring, Royce (2007) Rivera, Mike (2003) Rivera, Rene (2013-14) Rivera, Roberto (1999) Rivera, Ruben (1997-2000) Rizzo, Anthony (2011) Roa, Joe (2003) Roach, Donn (2014) Roberts, Dave A. (1969-71) Roberts, Dave R. (2005-2006) Roberts, Dave W. (1972-75, 1977-78) Roberts, Leon (1986, '88-91, '94-95) Robinson, Chris (2013) Robinson, Dave (1970-71) Robinson, Kerry (2004) Robles, Oscar (2007) Robles, Rafael (1969-70, 1972) Rodney, Fernando (2016) Rodriguez, Aurelio (1980) Rodriguez, Eddy (2012) Rodriguez, Edwi (1983, 1985) Rodriguez, Luis (2008-09) Rodriguez, Rich (1990-93) Rodriguez, Roberto (1970) Roenicke, Ron (1984) Romero, Mandy (1997-98) Romo, Vicente (1973-74) Rondon, Jose (2016) Rosales, Adam (2016) Rosenberg, Steve (1991) Roskos, John (2000) Ross, David (2005) Ross, Gary (1969-74) Ross, Tyson (2013-16, '18) Royster, Jerry (1985-86) Ruberto, Sonny (1969) Ruiz, Jose (2017)

### S (94)

Rusch, Glendon (2008) Russell, Adam (2009-10)

Rzepczynski, Marc (2015)

Sager, A.J. (1994) Salazar, Luis (1980-84, 1987, 1989) Salazar, Oscar (2009-10) Sanchez, Duaner (2009) Sanchez, Hector (2016-17) Sanders, Reggie (1999) Sanders, Scott (1993-96, 1998) Santiago, Benito (1986-92) Santorini, Al (1969-71) Sardinas, Luis (2016-17) Sawyer, Rick (1976-77) Scanlon, Pat (1977) Schaeffer, Mark (1972) Schimpf, Ryan (2016-17) Schiraldi, Calvin (1989-90) Schulze, Don (1989) Scott, John (1974-75) Scott, Tim (1991-93, 1997) Scribner, Evan (2011)

Seanez, Rudy (1993, 2001, 2005, 2006) Sears, Todd (2003) Selma, Dick (1969) Seminara, Frank (1992-93) Serafini, Dan (2000) Serrano, Wascar (2001) Severinsen, AI (1971-72) Sharon, Dick (1975) Sheets, Andy (1998) Sheffield, Gary (1992-93) Sherman, Darrell (1993) Shields, James (2015-16) Shiell, Jason (2002) Shipley, Craig (1991-94, 1996-97) Shirley, Bob (1977-80) Show, Eric (1981-90) Shumpert, Terry (1997) Siebert, Paul (1977) Siebert, Sonny (1975) Sierra, Candy (1988) Sikorski, Brian (2006) Silva, Walter (2009) Simpson, Steve (1972) Sipin, John (1969) Sisk, Tommy (1969) Slaught, Don (1997) Sledge, Terrmel (2006-2007) Slocum, Ron (1969-71) Slocumb, Heathcliff (2000) Smith, Burch (2013) Smith, Jake (2016) Smith, Ozzie (1978-81) Smith, Pete (1997-98) Smith, Seth (2014) Snook, Frank (1973) Solarte, Yangervis (2014-17) Solis, Ali (2012) Sosa, Elias (1983) Spangenberg, Cory (2014-18) Spence, Josh (2011-12) Spencer, Stan (1998-2000) Spiezio, Ed (1969-72) Spillner, Dan (1974-78) Sprague, Ed (2000) Stablein, George (1980) Stahl, Larry (1969-72) Stairs, Matt (2010) Stammen, Craig (2017-) Stanley, Fred (1972) Stansberry, Craig (2007-09) Staton, Dave (1993-94) Stauffer, Tim (2005-2014) Steels, James (1987) Stephenson, Phil (1989-92) Steverson, Todd (1996) Stewart, Chris (2010) Stilwell, Kurt (1992-93) Stimac, Craig (1980-81) Stock, Robert (2018-) Stoddard, Bob (1986) Stoddard, Tim (1985-86) Stone, Ricky (2004) Strahm, Matt (2018-) Street, Huston (2012-2014) Strom, Brent (1975-77 Stults, Eric (2012-2014) Summers, Champ (1984) Suppan, Jeff (2012) Sutherland, Gary (1977) Sweeney, Brian (2004, 2006) Sweeney, Mark (1997-98, 2002, 2005) Sweet, Rick (1978) Swisher, Steve (1981-82) Szczur, Matt (2017-18) Szuminski, Jason (2004)

T (36)

### **ALL-TIME ROSTER (1969-2018)**

Tabaka, Jeff (1994-95) Tankersley, Dennis (2002-2004) Tatum, Jim (1996) Taylor, Kerry (1993-94) Taylor, Ron (1972) Tejada, Miguel (2010) Tekotte, Blake (2011-12) Tellman, Tom (1979-80) Templeton, Garry (1982-91) Tenace, Gene (1977-80) Terrell, Walt (1989) Teufel, Tim (1991-93) Tewksbury, Bob (1996) Thatcher, Joe (2007-13) Thayer, Dale (2012- 2015) Thomas, Derrel (1972-74, 1978) Thompson, Jason (1996) Thompson, Mike (2006-2007) Thon, Dickie (1988) Thornton, Matt (2016) Thurmond, Mark (1983-86) Tingley, Ron (1982) Tolan, Bobby (1974-75, 1979) Toliver, Fred (1989) Tollberg, Brian (2000-2003) Tomko, Brett (2002, 2007, 2008) Tomlin, Dave (1974-77) Torrealba, Yorvit (2010) Torrens, Luis (2017) Torres, Alex (2014) Torres, Hector (1975-76) Torres, Jose (2016-17) Trammell, Bubba (2001-03) Troedson, Rich (1973-74) Trujillo, J.J. (2002)

### U (4)

Upton, Justin (2015) Upton, Melvin (2015-16) Urías, Luis (2018-) Urrea, John (1981)

Turner, Jerry (1974-81, 1983)

### V (26)

Valdez, Ismael (2004) Valdez, Jose (2017) Valdez, Rafael (1990) Valdez, Wilson (2005) Valentine, Bobby (1975-77) Valenzuela, Fernando (1995-97) Vander Wal, John (1998-99) VanRyn, Ben (1998) Vargas, Cesar (2016) Vatcher, Jim (1991-92) Vaughn, Greg (1996-98) Vazquez, Ramon (2002-04) Velandia, Jorge (1997) Velasquez, Guillermo (1992-93) Venable, Will (2008- 2015) Veras, Dario (1996-97) Veras, Quilvio (1997-99) Victorino, Shane (2003) Villafuerte, Brandon (2002-2003) Villanueva, Carlos (2016) Villanueva, Christian (2017-18) Villone, Ron (1995-96) Vincent, Nick (2012-15) Vitiello, Joe (2000) Volquez, Edinson (2012-13) Vosberg, Ed (1986, 1998-99)

### W (57)

Walker, Kevin (2000-03) Walker, Pete (1996) Walker, Todd (2006) Wall, Donne (1998-2000) Wallace, Brett (2015-16) Walter, Gene (1985-86) Walters, Dan (1992-93) Ward, Kevin (1991-92) Wasinger, Mark (1986) Watkins, Steve (2004) Weaver, Jered (2017) Webb, Ryan (2009-10) Webb, Tyler (2018) Weber, Thad (2013) Webster, Ramon (1970-71) Weeks, Jemile (2016) Wehrmeister, Dave (1976-78) Wells, David (2004, 2006-2007) Wells, Jared (2008) Wells, Kip (2012) Welsh, Chris (1981-83) Wengert, Don (1998) Werner, Andrew (2012) Whisenant, Matt (1999-2000) White, Rondell (2003) Whitehurst, Wally (1993-94) Whiteside, Matt (1999-2000) Whitson, Ed (1983-84, 1986-91) Wick, Rowan (2018) Wieck, Brad (2018-) Wieland, Joe (2012-14) Wiggins, Alan (1981-85) Wiley, Mark (1978) Wilhelm, Jim (1978-79) Wilkins, Rick (2001) Williams, Bernie (1974) Williams, Brian (1995) Williams, Eddie (1990, 1994-95, 1998) Williams, George (2000) Williams, Jim (1969-70) Williams, Randy (2005) Williams, Woody (1999-2001, 2005-06) Williamson, Scott (2006) Willis, Ron (1970) Wilson, Earl (1970) Wilson, Josh (2009) Winfield, Dave (1973-80) Wingenter, Trey (2018-) Wise, Rick (1980-82) Witasick, Jay (2000-01, 2003-04) Witt, Kevin (2001) Wojna, Ed (1985-87) Wolf, Randy (2008) Wood, Travis (2017) Worrell, Tim (1993-97) Wright, Jaret (2003)

### X(0)

None

### Y (3)

Yates, Kirby (2017- ) Young, Chris (2006-10) Young, Eric (2005-06)

Wynne, Marvell (1986-89)

### Z (1)

Zawadzki, Lance (2010)

### MANAGERS (18)

Black, Bud (2007-2015) Bochy, Bruce (1995-2006) Boros, Steve (1986) Bowa, Larry (1987-88) Coleman, Jerry (1980) Craig, Roger (1978-79) Dark, Alvin (1977) Gomez, Preston (1969-72) Green, Andy (2016-) Howard, Frank (1981) McKeon, Jack (1988-90) McNamara, John (1974-77) Murphy, Pat (2015) Riddoch, Greg (1990-92) Riggleman, Jim (1992-94) Skinner, Bob (1977) Williams, Dick (1982-85) Zimmer, Don (1972-73)

### COACHES (89)

Akerfelds, Darrel (2001-12) Alomar, Sandy (1986-90) Amalfitano, Joe (1976-77) Anderson, Sparky (1969) Balsley, Darren (2003- ) Bialas, Dave (1993-94) Blair, Willie (2013-2015) Bloomfield, Jack (1974) Bochy, Bruce (1993-94) Bochtler, Doug (2016-) Booker, Greg (1997-2003) Brinkman, Eddie (1981) Brock, Tarrik (2016) Cisco, Galen (1985-87 Colbert, Craig (2007-08) Craig, Roger (1969-72, 1976-78) Davenport, Jim (1974-75) Dobson, Pat (1988-90) Dunlop, Harry (1983-87) Espy, Duane (2000-02) Estrada, Chauck (1978-81) Flannery, Tim (1996-2002) Garcia, Dave (1970-73) Heist, AI (1980) Herman, Billy (1978-79) Hoffman, Glenn (2006- ) Johnson, Josh (2018) Jones, Deacon (1984-87) Jones, Jimmy (2012) Joyner, Wally (2007-08) Kimm, Bruce (1991-92) Kotsay, Mark (2015) Krol, Jack (1981-86) Lefebyre, Jim (2009) Little, Grady (1996) Lopes, Davey (1995-99, 2003-05) Mathews, Jonathan (2017) Magadan, Dave (2003-2006) Maloof, Jack (1990) McCullough, Clyde (1980-82) McGwire, Mark (2016-18) Meacham, Bobby (2007) Moon, Wally (1969) Morgan, Tom (1975) Muser, Tony (2003-2006) Nettles, Graig (1995) Oglivie, Ben (2000) Otis, Amos (1988-90) Phillips, Dick (1980) Picciolo, Rob (1990-2005) Plantier, Phil (2012-2014) Podres, Johnny (1973) Posedel, Bill (1974) Powell, Alonzo (2012-15) Rader, Doug (1978-79) Radison, Dan (1993-94) Ready, Randy (2009-11) Rettenmund, Merv (1991-99, 2006-07) Renteria, Rick (2008-13) Riddoch, Greg (1987-90) Rigney, Bill (1975) Roarke, Mike (1991-93) Roberts, Dave (2011-2015) Rodriguez, Eddie (2016) Roof, Phil (1978) Schumaker, Skip (2018-) Sherry, Norm (1982-84) Siebert, Sonny (1994-95)




### COACHES CONT. (89)

Simmons, Ted (2009-10)
Sisler, Dick (1975-76)
Skinner, Bob (1970-73, 1977)
Smith, Dave (1999-01)
Snyder, Jim (1991-92)
Sommers, Denny (1988-90)
Stairs, Matt (2018)
Stevens, Ed (1981)
Stevens, Ed (1981)
Stewart, Dave (1998)
Tolan, Bobby (1980-83)
Trammell, Alan (2000-02)
Valentin, Jose (2014-15)
Vazquez, Ramon (2017)
Virgil, Ozzie (1982-85)
Waller, Tye (1995, 2006)
Warthen, Dan (1996-97)
Washington, Johnny (2017-)
Wietelmann, Whitey (1969-79)
Williams, Don (1977-80)
Zimmer, Don (1972)
Zinter, Alan (2016-17)

### NOTES

# **動 NOTES**

# OPPONENTS



ARIZONA DIAMON	IDBACKS	
Stadium Capacity Dimensions (LF-CF-RF) 2018 Record and Finish EVP/General Manager Manager Torey		
ALL-TIME MARKS vs. ARI		

ALL-IIVIE WA	ARNO VS. ARI
Last Season vs. D-Backs Best Season vs. D-Backs Most runs in game by SD Most runs in game by ARI Longest Winning Streak Longest Losing Streak	

### LAST TIME THE PADRES SWEPT A...

3-game series in SD (7x)	June 14-15, 2013
3-game series in ARI (2x)	Aug. 24-26, 2012
4-game series in SD (1x)	April 10-13, 1998
4-game series in ARI	Never

### **ATLANTA BRAVES**

SunTrust Park (2017)
41,084
)335-400-325
190-72, 1st Place, NL East
Alex Anthopoulos
. Brian Snitker (3rd Full Season)

### ALL-TIME MARKS vs. ATL

Last Season vs. Braves	3-4 (.429)
Best Season vs. Braves	
Most runs in game by SD	
Most runs in game by ATL	16, 6/1/1990
Longest Winning Streak	7 Games, 6/28 - 9/10/72
Longest Losing Streak	.15 Games, 4/18 - 9/15/74

### LAST TIME THE PADRES SWEPT A...

3-game series in SD (6x)	August 17-19, 2015
3-game series in ATL (3x)	August 1-3, 1989
4-game series in SD (2x)	May 29-31, 1979
4-game series in ATL (2x)	July 25-27, 1975

### **CHICAGO CUBS**

Stadium	
Capacity	
Dimensions (LF-CF-RF	355-400-353
2018 Record and Finis	h 95-68, 2nd Place, NL Central
EVP/General Manager	Jed Hoyer
Manager	Joe Maddon (5th Season)

### **ALL-TIME MARKS vs. CHC**

Last Season vs. Cubs	2-5 (.286)
Best Season vs. Cubs	7-0 (1.000) in 2006
Most runs in game by SD	
Most runs in game by CHC.	
Longest Winning Streak	7 Games, 5/5-14/2006
Longest Losing Streak9	Games, 8/19/70 - 5/16/71

### LAST TIME THE PADRES SWEPT A...

3-game series in SD (6x)	May 29-31, 2017
3-game series in CHC (4x)	May 12-14, 2006
4-game series in SD (1x)	May 5-8, 2006
4-game series in CHC (1x)	August 16-19, 2010

### **CINCINNATI REDS**

Stadium	Great American	Ball Park (2003)
Capacity		42,271
Dimensions (LF-CF-F	RF)	328-404-325
2018 Record and Fini	ish 67-95, 5th P	lace, NL Central
EVP/General Manage	er	Dick Williams
Manager	David F	Bell (1st Season)

### ALL-TIME MARKS VS. CIN

Last Season vs. Reds	4-3 (.571)
Best Season vs. Reds	11-1 (.917) in 1998
Most runs in game by SD	
Most runs in game by CIN	15 (2x), last 8/4/02
Longest Winning Streak	. 10 Games, 4/7/98 - 5/14/99
Longest Losing Streak, 9 Gam	nes (2x), last 9/18/92-6/25/93

### LAST TIME THE PADRES SWEPT A.

3-game se	ries in SD (10x	()June 12 -	June 14, 2017
3-game se	eries in CIN (4x	)́	May 4-6, 2001
4-game se	eries in SD		Never
4-game se	eries in CIN		Never

### **COLORADO ROCKIES**

StadiumCoors Field (199	95)
Capacity	44
Dimensions (LF-CF-RF) 347-415-3	
2018 Record and Finish91-72, 2nd Place, NL We	est
EVP/General ManagerJeff Bridi	ch
Manager Bud Black (3rd Seaso	n)

### **ALL-TIME MARKS vs. COL**

Last Season vs. Rockies	8-11 (.421)
Best Season vs. Rockies	9-4 (.692) in 1999
Most runs in game by SD	16 (3x), last 4/9/16
Most runs in game by COL	
Longest Winning Streak7	Games (2x), last 5/1 - 8/15/2015
Longest Losing Streak	7 Games. 6/3-9/16/2017

### LAST TIME THE PADRES SWEPT A...

3-game series in SD (6x)	May 1-3, 2015
3-game series in COL (2x).	September 19-21, 2011
4-game series in SD (1x)	June 25-28, 1999
4-game series in COL	Never

### **LOS ANGELES DODGERS**

Stadium	Dodger Stadium (1962)
Capacity	
Dimensions (LF-CF-RF)	
2018 Record and Finish	92-71, 1st Place, NL West
President, Baseball Opera	ations Andrew Friedman
Manager	Dave Roberts (4th Season)

### ALL-TIME MARKS vs. LAD

Last Season vs. Dodgers	5-14 (.263)
Best Season vs. Dodgers	9-3 (.750) in 1999
Most runs in game by SD	.14 (2x), last 6/27/1995
Most runs in game by LAD	
Longest Winning Streak 10 Ga	ames, 9/22/96 - 6/28/1997
Longest Losing Streak 16 Car	mas = 0/0/73 = 0/20/1074

### LAST TIME THE PADRES SWEPT A...

3-game series in 8	SD (10x)Septemb	er 6-8, 2010
3-game series in L	_AD (11x)April	15-17, 2013
4-game series in S	SD (2x)April	15-18, 1982
4-game series in I	_AD (1x)June	20-23, 1983

# **OPPONENTS**

MIAMI MARLINS
Stadium         Marlins Park (2012)           Capacity         37,446           Dimensions (LF-CF-RF)         345-407-335           2018 Record and Finish         63-98, 5th Place, NL East           President, Baseball Operations         Mike Hill           Manager         Don Mattingly (4th Season)
ALL-TIME MARKS vs. MIA
Last Season vs. Marlins
LAST TIME THE PADRES SWEPT A

3-game series in SD (1x)...... May 6-8, 2013

4-game series in SD (1x)..... August 18-21, 2011

4-game series in MIA.....Never

# MILWAUKEE BREWERS Stadium Miller Park (2001) Capacity 41,900 Dimensions (LF-CF-RF) 344-400-345 2018 Record and Finish 96-67, 1st Place, NL Central EVP/General Manager David Stearns Manager Craig Counsell (5th Season) ALL-TIME MARKS vs. MIL Last Season vs. Brewers 5-1 (.833) in 2001 Most runs in game by SD 13 (6x), last 8/3/15 Most runs in game by MIL 12 (3x), last 8/13/09 Longest Winning Streak 7 Games, 8/27/00 - 7/22/01 Longest Losing Streak 7 Games, 5/31/02 - 5/27/03 LAST TIME THE PADRES SWEPT A... 3-game series in SD (3x) May 25-27, 2007 3-game series in MIL Never 4-game series in MIL Never 4-game series in MIL Never

NEW	ORK METS
Capacity Dimensions (LF-CF-RF) 2018 Record and Finish EVP/General Manager .	Citi Field (2009) 41,922 335-408-330 77-85, 4th Place, NL East Brodie Van Wagenen Mickey Callaway (2nd Season)
ALL-TIME	MARKS vs. NYM
Best Season vs. Mets Most runs in game by S Most runs in game by N Longest Winning Streak	

PHILADELPI	HIA PHILLIES
CapacityDimensions (LF-CF-RF) 2018 Record and Finish EVP/General Manager	Citizens Bank Park (2004) 43,651 329-401-330 80-82, 3rd Place, NL East Matt Klentak Gabe Kapler (2nd Season)
ALL-TIME M	ARKS vs. PHI
Best Season vs. Phillies Most runs in game by SD Most runs in game by PHI	3-3 (.500) 8-1 (.889) in 1998 16, 7/26/1970 18, 8/24/1999 .6 Games (2x), last 7/9-21/1992

ES SWEPT A
August 14-16, 2001
August 13-15, 2002
June 5-8, 2008
August 23-26, 2004

Longest Losing Streak 11	Games, 5/23/04 - 7/4/06
LAST TIME THE PAD	RES SWEPT A
3-game series in SD (8x) 3-game series in PHI (2x) 4-game series in SD (1x) 4-game series in PHI	August 25-27, 1998 July 9-12, 1992

PITTSBURGH PIRATES		
Capacity  Dimensions (LF-CF-RF).  2018 Record and Finish.  EVP/General Manager	PNC Park (2001)	
ALL-TIME MARKS vs. PIT		
	4-3 (.571) 6-0 (1.000) in 2010	

ALL-IIME MA	ARNS VS. PII
Last Season vs. Pirates	4-3 (.571)
Best Season vs. Pirates	6-0 (1.000) in 2010
Most runs in game by SD	
Most runs in game by PIT	
Longest Winning Streak	.9 Games, 9/19/09-8/12/10
Longest Losing Streak10	O Games, 8/29/92 - 8/22/93

LAST TIME THE PAD	RES SWEPT A
3-game series in SD (10x)	
3-game series in PIT (6x)	
4-game series in SD (1x)	September 17-20, 2007
4-game series in PIT (1x)	August 8-11, 1996

ST. LOUIS CARDINALS		
Stadium		
ALL-TIME MARKS vs. STL		
Last Season vs. Cardinals		

Longest Winning Streak9 Longest Losing Streak11	9 Games, 6/22/91 - 5/1/92
LAST TIME THE PAG	RES SWEPT A
3-game series in SD (13x)	
3-game series in STL (1x)	
4-game series in SD4-game series in STL	
4-yame senes in STL	INC V CI

Most runs in game by STL...... 17, 5/7/1987

### **SAN FRANCISCO GIANTS**

Stadium	Oracle Park (2000)
Capacity	<u> </u>
Dimensions (LF-CF-RF)	339-399-309
2018 Record and Finish	73-89, 4th Place, NL West
President, Baseball Opera	tions Farhan Zaidi
Manager	. Bruce Bochy (13th Season)

### 

### LAST TIME THE PADRES SWEPT A...

3-game series in SD (12)	x)July 15-17, 2016
3-game series in SF (7x)	September 12-14, 2016
4-game series in SD (3x)	July 4-7, 1996
4-game series in SF (1x)	June 27-30, 1996

### **BALTIMORE ORIOLES**

Stadium	Camden Yards (1992)
Capacity	
Dimensions (LF-CF-RF)	333-400-318
2018 Record and Finish	47-115, 5th Place, AL East
EVP/General Manager	Mike Elias
Manager	Brandon Hyde (1st Season)

### ALL-TIME MARKS vs. BAL

2016 vs. Orioles	1-3 (.250)
Best Season vs. Orioles	
Most runs in game by SD	
Most runs in game by BAL	12, 6/29/2016
Longest Winning Streak3	Games, 6/20/10-5/15/13
Longest Losing Streak	3 Games, 6/22-6/29/16

### **NEW YORK YANKEES**

Stadium	Yankee Stadium (2009)
Capacity	
Dimensions (LF-CF-RF)	318-408-314
2018 Record and Finish	100-62, 2nd Place, AL East
EVP/General Manager	Brian Cashman
Manager	Aaron Boone (2nd Season)

### **ALL-TIME MARKS vs. NYY**

2016 vs. Yankees	2-1 (.667)
Best Season vs. A's	2-1 (.667) in 2013, 2016
Most runs in game by SD	10, 6/11/2004
	8 (2x), 6/18/2008
Longest Winning Streak	.3 Games, 8/04/13 - 7/02/16
Longest Losing Streak	.5 Games, 6/12/04 - 6/19/08

### **TORONTO BLUE JAYS**

Stadium	Rogers Centre (1989)
	49,286
	328-400-328
2018 Record and Finish	73-89, 4th Place, AL East
EVP/General Manager	Ross Atkins
Manager	Charlie Montoyo (1st Season)

### ALL-TIME MARKS vs. TOR

2010 vs. Diuc Jays	1-2 (.000)
Best Season vs. Blue Jays	2-1 (.667) in 2013
Most runs in game by SD	8 (2x), 7/27/2016
Most runs in game by TOR	7 (3x), 7/26/2016
Longest Winning Streak	2 Games, 5/31 - 6/1/13
Longest Losing Streak	.3 Games, 6/2/13 - 7/26/16

### **WASHINGTON NATIONALS**

Stadium	Nationals Park (2008)
Capacity	
Dimensions (LF-CF-RF)	
2018 Record and Finish	82-80, 2nd Place, NL East
	Mike Rizzo
Manager	Dave Martinez (1st Season)

### ALL-TIME MARKS vs. WSH

Last Season vs. Nationals	2-4 (.333)
Best Season vs. Nationals	.6-1 (.857) in 2004
Most runs in game by SD	20, 5/19/2001
Most runs in game by MON/WSH	15, 5/13/1990
Longest Winning Streak 5 Games (4x)	
Longest Losing Streak15 Games	, 7/25/93 - 5/24/95

### LAST TIME THE PADRES SWEPT A...

3-game series in SD	(7x) Aug 31 - Sept 2, 2009
3-game series in MO	N/WSH (7x)Sept 19-21, 2008
4-game series in SD	(1x) April 26-29, 2004
4-game series in MO	N/WSHNever

### **BOSTON RED SOX**

Stadium	
Capacity	37,755
Dimensions (LF-CF-RF)	310-390-302
2018 Record and Finish	108-54, 1st Place, AL East
President, Baseball Open	rations Dave Dombrowski
Manager	Alex Cora (2nd Season)

### ALL-TIME MARKS vs. BOS

2016 vs. Red Sox	1-2 (.333)
Best Season vs. Red Sox	2-1 (.667) in 2011
Most runs in game by SD	
Most runs in game by BOS	14, 6/20/2011
Longest Winning Streak	2 Games, 6/22-7/2/11
Longest Losing Streak	3 Games, 7/2-7/4/13

### **SEATTLE MARINERS**

Stadium	T-Mobile Park (1999)
Capacity	47,929
Dimensions (LF-CF-RF)	331-401-326
2018 Record and Finish	89-73, 3rd Place, AL West
EVP/General Manager	
Manager	Scott Servais (4th Season)

### **ALL-TIME MARKS vs. SEA**


2018 vs. Mariners	4-0 (1.000)
Best Season vs. Mariners	4-0 (1.000) in 2018
Most runs in game by SD	
Most runs in game by SEA	16, 2x, last 6/2/2016
Longest Winning Streak 4 Ga	
Longest Losing Streak7 Ga	ames, 5/17/08 - 6/17/09

### TAMPA BAY RAYS

Stadium	Tropicana Field (1990)
Capacity	25,025
Dimensions (LF-CF-RF)	315-404-322
2018 Record and Finish	90-72, 3rd Place, AL East
EVP/General Manager	Erik Neander
Manager	Kevin Cash (5th Season)

### ALL-TIME MARKS vs. TB

2016 vs. Rays	0-3 (.000)
Best Season vs. Rays	2-3 (.667), 3x, in 2002, 2007, 2010
Most runs in game by SD	9 (2x), last, 6/13/2007
Most runs in game by TB	15, 8/16/2016
Longest Winning Streak	4 Games, 6/13/07 - 6/23/10
Longest Losing Streak	7 Games, 6/24/10 - Present





PLAYER DEVELOPMENT STAFF	
Senior Director, Player Development	Sam Geaney
Director, Player Development	Ben Sestanovich
Director, International Operations	César Rizik
Director, Pitching Development	Steve Lyons
Director, International Scouting/Field Coordinator	Chris Kemp
Pitching Coordinator	Eric Junge
Coordinator of Instruction	Ryley Westman
High Performance and Outfield/Baserunning Coordinator	Tony Tarasco
Infield Coordinator	
Minor League Hitting Instructor	Oscar Benard
Roving Pitching Instructor	
Special Assistant, Player Development	Moises Alou
Special Assistant	
Director, Professional Development	
Coordinator, Arizona/Rehab	
International Player Development/Infield Instructor	
Instructor, Player Development	Dave Bingham
Coordinator, Baseball Instruction	Kaitlyn Teske
Manager, Minor Leagues/Peoria Operations	
Manager, Minor League Equipment & Clubhouse	
Minor League ATC Coordinator	
Minor League Medical Administration Coordinator	
Strength and Conditioning Coordinator	
Minor League Physical Therapist	
Minor League Physical Therapist	John Biggar
Minor League Equipment Assistant	Kyle Ross
Athletic Training Assistant/Interpreter	
Coordinator, Scouting and Player Development Video Operations	Ethan Dixon
Administrator, International Operations	
Complex Administrative Assistant	
Latin America Mental Skills Coach	Rosa Pou



SAM GEANEY
SENIOR DIRECTOR,
PLAYER DEVELOPMENT



BEN SESTANOVICH
DIRECTOR,
PLAYER DEVELOPMENT



CÉSAR RIZIK
DIRECTOR,
INTERNATIONAL OPERATIONS



STEVE LYONS
DIRECTOR,
PITCHING DEVELOPMENT



ERIC JUNGE
PITCHING COORDINATOR



RYLEY WESTMAN
COORDINATOR
OF INSTRUCTION



TONY TARASCO
HIGH PERFORMANCE
AND OUTFIELD/BASERUNNING
COORDINATOR



KEVIN HOOPER
INFIELD COORDINATOR



OSCAR BERNARD
HITTING INSTRUCTOR



GORMAN HEIMUELLER
ROVING
PITCHING INSTRUCTOR



MOISES ALOU SPECIAL ASSISTANT, PLAYER DEVELOPMENT



STEVE FINLEY
SPECIAL ASSISTANT



JASON AMOROSO DIRECTOR, PROFESSIONAL DEVELOPMENT



BEN FRITZ
COORDINATOR, ARIZONA/REHAB



VICENTE CAFARO
INTERNATIONAL
PLAYER DEVELOPMENT/
INFIELD INSTRUCTOR



DAVE BINGHAM
INSTRUCTOR,
PLAYER DEVELOPMENT



TODD STEPHENSON
MANAGER, MINOR LEAGUES/
PEORIA OPERATIONS



ZACH NELSON

MANAGER,

MINOR LEAGUE EQUIPMENT

& CLUBHOUSE





BEN FRASER
MINOR LEAGUE
ATC COORDINATOR



JOJO TARANTINO
MEDICAL ADMINISTRATION
COORDINATOR



DAN BYRNE
STRENGTH &
CONDITIONING COORDINATOR



TANNER FIELDS
MINOR LEAGUE PHYSICAL
THERAPIST



JOHN BIGGAR
MINOR LEAGUE PHYSICAL
THERAPIST



KYLE ROSS
MINOR LEAGUE EQUIPMENT
ASSISTANT

SCOUTING STAFF	
Director, Amateur Scouting	Mark Conner
Director, Pro Scouting	Pete DeYoung
Director, Pro Scouting Director, International Scouting/Field Coordinator	Chris Kemp
Director Pacific Rim Operations	Acey Kohrogi
Assistant Scouting Director	Kurt Kemp
National Crosschecker	Chip Lawrence
Scouting Crosschecker, Advisor to Baseball Operations	Luke Murton
Manager Amateur Scouting	Sam Ray
Manager Professional Scouting	Preston Mattingly
Coordinator, Amateur Scouting and Baseball Operations	Ethan Dixon



MARK CONNER DIRECTOR, **AMATEUR SCOUTING** 



PETE DEYOUNG DIRECTOR, PROFESSIONAL SCOUTING



**CHRIS KEMP** DIRECTOR, INTERNATIONAL SCOUTING/ FIELD COORDINATOR



**ACEY KOHROGI** DIRECTOR, PACIFIC RIM **OPERATIONS** 



**KURT KEMP ASSISTANT SCOUTING** DIRECTOR



**CHIP LAWRENCE** NATIONAL CROSSCHECKER



**LUKE MURTON** SCOUTING CROSSCHECKER, ADVISOR TO BASEBALL **OPERATIONS** 



**SAM RAY** MANAGER. AMATEUR SCOUTING



PRESTON MATTINGLY MANAGER.



COORDINATOR, SCOUTING AND PROFESSIONAL SCOUTING PLAYER DEVELOPMENT VIDEO **OPERATIONS** 



**PROFESSIONAL SCOUTS** 

Keith Boeck Professional Scout Kimball Crossley Professional Scout

Spencer Graham Special Assistant to Professional Scouting

Tim Holt Professional Scout

Mike Juhl Professional Scout Crosschecker Chuck LaMar Professional Scout Crosschecker

Mark MerilaProfessional ScoutDominic ScavoneProfessional ScoutDuane ShafferProfessional ScoutMatt SimonettiProfessional ScoutTyler TuftsProfessional ScoutMike VenafroProfessional Scout

Dominic Viola Professional Scout Crosschecker

Cory Wade Professional Scout

## AMATEUR CROSSCHECKER AND REGIONAL SUPERVISORS

Yancy Ayres Central Supervisor
Josh Emmerick West Coast Supervisor
Chris Kelly Southeast Supervisor
Andrew Salvo Northeast Supervisor
Matt Haas Amateur Crosschecker

#### **AMATEUR SCOUTS AND TERRITORIES**

Stephen Baker Gulf States
Justin Baughman Northwest

Nick Brannon Amateur Crosschecker/Carolinas Brian Cruz South Florida and Puerto Rico Carlos Fisher Los Angeles Kevin Ham South Texas/South Louisiana

Kevin Ham South Texas/South Loui Troy Hoerner Upper Midwest

Jake Koenig Northeast/International Crosschecker

Nick Long San Diego/Orange County

Matt Maloney Ohio Valley
John Martin North Florida
Stephen Moritz Plain States
James Parker Four Corners

Tim Reynolds Northern California & Northern Nevada

Willie Ronda Puerto Rico Daniel Sader Mid-Atlantic

Matt Schaffner North Texas/North Louisiana
Tyler Stubblefield Georgia & Eastern Tennessee

Murray Zuk Canada

## INTERNATIONAL SCOUTING SUPERVISORS

Trevor Schumm Supervisor, International

Bill McLaughlin International Crosschecker/Supervisor, Mexico

Felix Feliz Coordinator, Latin American Scouting Yfrain Linares Supervisor, Venezuela

Alvin Duran Supervisor, Dominican Republic Matt Williams International Crosschecker

## INTERNATIONAL SCOUTS

Antonio Aleios Venezuela Manuel Marin Venezuela Andres Cabadias Columbia Ricardo Montenegro Panama Milton Croes Aruba Hoon Namgung Korea and Taiwan Emenejildo Diaz Dominican Republic Luis Prieto Venezuela Ysrael Rojas Dominican Republic Jhonathan Feliz Dominican Republic Takashi Saito Po-Hsuan Keng Taiwan Japan Victor Magdaleno Jose Salado Dominican Republic Venezuela

Damian Shanahan

Australia

## **PROFESSIONAL SCOUTS**



**KEITH BOECK** 



KIMBALL CROSSLEY



**SPENCER GRAHAM** 



TIM HOLT



MIKE JUHL



CHUCK LAMAR



MARK MERILA



DOMINIC SCAVONE



**DUANE SHAFFER** 



MATT SIMONETTI



**TYLER TUFTS** 



**MIKE VENAFRO** 



**DOMINIC VIOLA** 



**CORY WADE** 



## AMATEUR CROSSCHECKER AND REGIONAL SUPERVISORS







JOSH EMMERICK



CHRIS KELLY



**ANDREW SALVO** 



**MATT HAAS** 

## **AMATEUR SCOUTS**



**STEPHEN BAKER** 



**JUSTIN BAUGHMAN** 



**NICK BRANNON** 



**BRIAN CRUZ** 



**CARLOS FISHER** 



**KEVIN HAM** 



TROY HOERNER



**JAKE KOENIG** 



NICK LONG



MATT MALONEY



**JOHN MARTIN** 



STEPHEN MORITZ



JAMES PARKER



TIM REYNOLDS



**WILLIE RONDA** 



**DANIEL SADER** 



MATT SCHAFFNER



TYLER STUBBLEFIELD



**MURRAY ZUK** 

## INTERNATIONAL SCOUTING SUPERVISORS







**BILL MCLAUGHLIN** 



YFRAIN LINARES



**FELIX FELIZ** 



**ALVIN DURAN** 

## INTERNATIONAL SCOUTS



**ANTONIO ALEJOS** 



**ANDRES CABADIAS** 



**MILTON CROES** 



**EMENEJILDO DIAZ** 



JHONATHAN FELIZ



**PSO-HSUAN KENG** 



VICTOR MAGDALENO



MANUEL MARIN



RICARDO MONTENEGRO



**HOON NAMGUNG** 



**LUIS PRIETO** 



**YSRAEL ROJAS** 



**TAKASHI SAITO** 



**JOSE SALADO** 



**DAMIAN SHANAHAN** 



## **2018 AWARD WINNERS**

## **PLAYER OF THE YEAR**

OF Josh Naylor was named the Padres Minor League Player of the Year for his performance in the 2018 season.

- · The 21-year-old native of Ontario, Canada spent the entire campaign with San Antonio (AA) and set career highs in nearly every offensive category.
- Among all SD farmhands, he ranked third in batting average (.297), tied for third in RBI (74) and tied for fourth in HR (17).
- · His 54 RBI led the Texas League in the first half and he was one of a league-best nine Missions selected to the TL All-Star Game...he homered in the bottom of the third for the South Division All-Stars.
- In his eight postseason games during the TL playoffs, Naylor hit .303 (10-for-33) with two doubles and six RBI.
- Made 89 starts in left field, the first non-first base appearances in his career
- Naylor entered 2019 rated as the Padres No. 9 prospect by Baseball America, No. 11 by MLB Pipeline and No. 14 by ESPN.com.

## PITCHER OF THE YEAR

RHP Chris Paddack was named the 2018 Padres Minor League Pitcher of the Year, going 7-3 with a 2.10 ERA (21 ER, 90.0 IP) in 17 combined starts between Lake Elsinore (A) and San Antonio (AA).

- · Between the two clubs, he fanned 120 while walking only eight, and he did not walk more than one batter in any of his 17 starts, issuing one walk in eight outings and no walks nine times.
- In the first half of the season for LE, the Austin, TX native went 3-1 with a 1.91 ERA (9 ER, 42.1 IP) with 70 SO against three walks, en route to being named a California League Mid-Season All-Star.
- Following his 2018 performance, he was named Minor League Pitcher of the Year by Yahoo! Sports and Padres Pitching Prospect of the Year by MLB Pipeline.
- · Paddack entered 2019 rated as the No. 34 prospect in all of baseball by MLB Pipeline, No. 44 by ESPN.com and No. 66 by Baseball America.
- · Among prospect rankings in the Padres system entering 2019, he was rated No. 4 by ESPN.com, No. 5 by MLB Pipleine and No. 6 by Baseball America.

## **JACK KROL AWARD**

Dan Byrne was the 2018 recipient of the Jack Krol Award for contributions to player development.

- 2018 was Byrne's sixth season with the Padres organization and his second as minor league strength & conditioning coordinator.
- Since joining the Padres in 2013, Byrne has been instrumental in working with the Padres' top rated farm system at all levels, including Short Season, Low-A, High-A and Double-A affiliates.
- In 2012, Byrne graduated from Loughborough University in England with a Master's degree in Exercise Physiology...in 2010. Dan earned a Bachelor of Science degree majoring in Kinesiology with concentration in exercise and fitness from the University of Illinois at Chicago.
- He grew up in Cary, III., and now resides in Phoenix, AZ.

#### **ALL-STAR FUTURES GAME**

July 15, 2018 at Nationals Park, Washington D.C.

- World roster: INF Fernando Tatis Jr., INF Luis Urías and C Francisco Mejía (while with CLE)
- US roster: OF Buddy Reed

## AWARD WINNERS

#### PLAYERS OF THE YEAR Homer Bush

Raul Casanova 1994 1995 Derrek Lee 1996 Derrek Lee 1997 Mike Darr 1998 George Arias 1999 Sean Burroughs 2000 Mike Darr/Jeremy Owens Xavier Nady Josh Barfield/Jon Knott 2002 Josh Barfield 2004 Paul McAnulty 2005 Ben Johnson 2006 2007

1993

2011

2018

1993

2018

2014

2015

2016

2017 2018

Will Venable Chase Headley 2008 Kyle Blanks 2009 James Darnell 2010 Jason Hagerty/Luis Martinez/Jeudy Valdez

2012 Jedd Gyorko/Rico Noel/Rico Noel 2013 Tommy Medica/Austin Hedges/Travis Jankowski 2014 Fernando Perez/Trea Turner/Mallex Smith Nick Torres 2015 2016 Hunter Renfroe 2017 Fernando Tatis Jr.

Josh Navlor

Bryce Florie

## PITCHER OF THE YEAR

Jedd Gyorko/Rico Noel/Rymer Liriano

1994 1995 Glenn Dishman Heath Murray 1996 1997 Shane Dennis Matt Clement 1998 1999 Harry Herndon, Jr. Ricky Guttormson Brian Lawrence/Jake Peavy 2000 2001 Dennis Tankerslev 2002 Justin Germano 2003 Gabe Ribas 2004 Tim Stauffer/Brad Baker 2005 Jared Wells 2006 Mike Ekstrom 2007 Josh Geer 2008 Jeremy Hefner 2009 Simon Castro 2010 **Brad Brach** 2011 Keyvius Sampson 2012 Matt Wisler Matt Wisler 2013 2014 James Needy 2015 Colin Rea 2016 Walker Lockett Joey Lucchesi 2017

#### JACK KROL AWARD

1995 Jim Daniel 1996 Jerry Royster Tony Franklin 1997 1998 Darrel Akerfelds 1999 Don Werner 2000 Craig Colbert/Darren Balsley 2001 Craig Colbert 2002 George Hendrick 2003 Gary Jones 2004 Gary Jones Rick Renteria 2005 2006 Carlos Lezcano 2007 Randy Ready Steve Webber Doug Dascenzo 2008 2009 2010 Gary Jones Tom Tornincasa 2011 2012 Nelson Cruz 2013 Rich Dauer

Michael Collins

Rod Barajas

Vinny Lopez Dan Byrne

Anthony Contreras

Chris Paddack

## 2018 LEAGUE AWARD WINNERS

#### **PACIFIC COAST LEAGUE**

#### PACIFIC COAST LEAGUE ALL-STAR GAME

INF Luis Urías and RHP Brett Kennedy

PACIFIC COAST LEAGUE POST-SEASON ALL-STAR TEAM INF Luis Urías

PACIFIC COAST LEAGUE TURF MANAGER OF THE YEAR Travis Howard

#### **TEXAS LEAGUE**

## TEXAS LEAGUE ALL-STAR GAME

INF Fernando Tatis Jr., INF Ty France, INF River Stevens, LHP Brad Wieck, RHP Rowan Wick, RHP Cal Quantrill, LHP Logan Allen, C Austin Allen and INF/OFJosh Naylor

## TEXAS LEAGUE PITCHER OF THE YEAR

LHP Logan Allen

#### TEXAS LEAGUE POST-SEASON ALL-STAR TEAM

C Austin Allen, LHP Logan Allen, INF/OF Josh Naylor and INF Fernando Tatis Jr.

#### **CALIFORNIA LEAGUE**

## CALIFORNIA LEAGUE ALL-STAR GAME

RHP Elliot Ashbeck, RHP Reggie Lawson, RHP Chris Paddack, LHP Adrian Morejon, INF Hudson Potts, OF Edward Olivares and OF Buddy Reed

#### GERIK BAXTER AWARD

RHP Reggie Lawson

#### CALIFORNIA LEAGUE TRAINER OF THE YEAR

Ricky Huerta

#### CALIFORNIA LEAGUE POST-SEASON ALL-STAR TEAM

RHP Elliot Ashbeck and INF Hudson Potts

#### MIDWEST LEAGUE

#### MIDWEST LEAGUE ALL-STAR GAME

C Luis Campusano and LHPs Travis Radke, Aaron Leasher and Nick Margevicius

#### MIDWEST LEAGUE POST-SEASON ALL-STAR TEAM

LHPs Osvaldo Hernandez and Travis Radke

## NORTHWEST LEAGUE

#### NORTHWEST LEAGUE ALL-STAR GAME

RHP Jordan Guerrero, LHP Dan Dallas, RHP Henry Henry and INF Olivier Basabe

# NORTHWEST LEAGUE POST-SEASON ALL-STAR TEAM RHP Jordan Guerrero

NORTHWEST LEAGUE WOMAN EXECUTIVE OF THE YEAR

Ann Shivley

#### **ARIZONA LEAGUE**

#### ARIZONA LEAGUE POST-SEASON ALL-STAR TEAM

INF Nick Gatewood and RHP Tom Colletti for AZL Padres 1 and INF Tucupita Marcano for AZL Padres 2

## **2018 ORGANIZATIONAL LEADERS**

	ВА	TTIN	G				
PLAYER	AVG	G	AB	R	Н	HR	RBI
Marcano, Tucupita Solomon, Lee	.366 .298	52 41	194 151	45 27	71 45	7	26 30
Naylor, Josh	.297	128	501	72	149	17	74
Urias, Luis Nicholas. Brett	.296 .291	120 117	450 412		133 120	8 16	45 83
Allen, Austin	.290	119	451	59	131	22	56
Peterson, Shane Tatis Jr., Fernando	.286	126 88	426 353		122 101	11 16	74 43
Torrens, Luis Olivares, Edward	.280	122 129	475 531	62	133 147	6 12	73 62

PLAYER	HR
Allen, Austin	22 22
France, Ty Potts, Hudson	19
Naylor, Josh	17
Zunica, Brad	17
PLAYER	RBI
France, Ty	96
Nicholas, Brett	83
Naylor, Josh	74
Peterson, Shane	74
Torrens, Luis	73
PLAYER	<u>SB</u>
Reed, Buddy	51
Ruiz, Esteury	49
Podorsky, Robbie	24
Edwards, Xavier	22
Olivares, Edward	21

CLUB	AVG.	AB	R	Н	HR	SB
El Paso	.268	4746	739	1271	142	44
Lake Elsinore	.258	4752	630	1226	105	93
San Antonio	.256	4600	604	1176	130	98
AZL Padres 1	.249	1841	267	459	24	51
Fort Wayne	.246	4530	585	1115	79	133
Tri-City 1	.246	2557	340	630	34	66
AZL Padres 2	.235	1825	282	428	29	48

	PITC	HING			
PITCHER		ERA	IP		BB SO
Paddack, Chris		2.10	90.0	66	8 120
Patino, Luis		2.16		65	24 98
Allen, Logan	14-6	2.54	148.2	110	51 151
Leasher, Aaron	6-7	3.49	118.2	125	52 117
Margevicius, Nick	10-8	3.60	135.0	148	17 146
Cosgrove, Tom	3-6	3.71	116.1	129	34 122
Acevedo, Angel	4-4	3.97	70.1	60	18 57
Scholtens, Jesse	8-8	4.14	137.0	134	34 119
Avila, Pedro	7-9	4.27	130.2	136	54 142
Ramirez, Emmanuel	8-8		115.2		371362

PITCHER	W
Allen, Logan	14 11
Hernandez, Osvaldo Keel, Jerry	10
Kennedy, Brett Margevicius, Nick	10
_	10
PITCHER	SV
Radke, Travis	16
Wick, Rowan	14 13
Valdez, Dauris Wieck, Brad	12
Bednar, David	10
PITCHER	so
Allen, Logan Margevicius, Nick	151
Margevicius, Nick	146
Avila, Pedro Ramirez, Emmanuel	142 136
Quantrill. Cal	123

CLUB	W-L	ERA	H	SHO	SV	BB	SO
Fort Wayne	64-74	3.54	1158	9	32	391	1219
San António	71-67	3.58	1119	14	35	391	1161
Tri-City	35-41	3.82	636	5	20	249	709
AZL Padres 1			444	4	13	200	534
AZL Padres 2	26-30	4.10	429	5	7	224	536
Lake Elsinore	68-72	4.10	1196	7	38	471	1360
El Paso	82-57	4.20	1202	7	40	455	1063



## **EL PASO CHIHUAHUAS**



# PACIFIC COAST LEAGUE (TRIPLE-A) PACIFIC SOUTHERN DIVISION

2018 RECORD: 82-57 (.590)
2018 FINISH: 1st, PCL Pacific Southern
PRESIDENT: Alan Ledford

P.R. CONTACT: Tim Hagerty PHONE/FAX: 915-533-2273 / 915-242-2031

WEBSITE: www.epchihuahuas.com
PADRES AFFILIATE SINCE: 2014

**BALLPARK INFO:** 

Southwest University Park
Built in 2014 ~ Capacity 8,100
One Ballpark Way
El Paso, TX 79901

#### 2018 AWARDS, HIGHLIGHTS & RANKINGS

- The El Paso Chihuahuas finished the season in first place in the Pacific Coast League Pacific Southern Division, earning the fourth straight division title.
- They became the Padres' first Triple-A affiliate to win four consecutive division titles...the Chihuahuas finished
  with a franchise-best 82-57 record, tied with the Fresno Grizzlies for the second-best record in the PCL and just
  one win shy of finishing tied for the best record.
- The club posted a club record 17-game winning streak at home as well as two eight-game winning streaks, which
  also tied for a team record.
- El Paso became the first PCL club to reach the playoffs in four straight seasons since the Omaha Storm Chasers (2011-14), where they eventually fell to the Fresno Grizzlies in the best-of-five series.
- 2018 was highlighted with many accomplishments, including when INF Carlos Asuaje hit for the second cycle in El Paso history on 6/17.
- Luis Urías and Brett Kennedy were both named PCL Mid-Season All-Stars...Urías was named to the World roster for the SiriusXM All-Star Futures Game and to the PCL Postseason All-Star team.
- Four Chihuahuas earned PCL Players of the Week with three of them coming in consecutive weeks: C Brett Nicholas (4/22), OFs Travis Jankowski (4/29), Franmil Reyes (5/6) and Forrestt Allday (7/8).
- El Paso groundskeeper Travis Howard was named the Pacific Coast League's Sports Turf Manager of the Year, becoming the second PCL groundskeeper to earn the accolade in consecutive seasons and the third to win for El Paso over the last four years (also, Andy Beggs in 2015).
- Announced the extension of their Padres' affiliation through the 2022 season on 2/7/19.

#### **2018 NOTABLE RANKINGS**

- Several Chihuahuas finished near the top in many offensive categories in the PCL, including INF Luis Urías, who
  finished the season sixth in runs (83), hits (133) and on-base percentage (.398), fifth in walks (67), tied for eighth
  in 3B (seven), and tied for 11th with teammate C Brett Nicholas in 2B (30).
- · Nicholas also finished tied for eighth in RBI (83), and INF Javy Guerra ranked tied for fifth in 3B (nine).
- Among PCL pitchers, RHP Brett Kennedy ranked tied for fourth in wins (10), while RHP Walker Lockett finished
  third in lowest BB/9 IP ratio (2.23), fifth in highest SO/9 IP ratio (7.97), tied for 10th in games started (23) and SO
  (118) and tied for 11th in innings pitched (133.1).
- RHP Jonathan Aro and LHP Kyle McGrath both finished tied for fifth in holds (9).

PLAYER	AVG	G	AB	R	Н	2B	3B	HR	RBI	SAC	SF	HBP	ВВ	SO	SB	CS	OBP	SLG	Е
Allday, Forrestt	.281	80	288	54	81	16	3	4	35	0	1	14	34	52	11	2	.383	.399	6
Asuaje, Carlos	.314	47	175	33	55	10	5	2	19	2	1	5	16	26	0	1	.386	.463	4
Batten, Matthew	.167	2	6	2	1	0	0	0	0	0	0	0	4	3	0	0	.500	.167	0
Bousfield, Auston	.239	87	272	42	65	17	2	2	26	1	5	3	38	63	3	5	.333	.338	0
Coleman, Dusty	.202	103	302	42	61	20	0	13	36	0	0	4	23	146	7	4	.267	.397	8
Cordero, Franchy	.259	7	27	3	7	1	0	1	1	0	0	0	4	10	3	0	.355	.407	0
Craig, Allen	.293	92	317	52	93	18	1	13	59	0	3	4	39	73	0	0	.375	.479	4
France, Ty	.287	25	94	18	27	8	0	5	19	0	1	2	13	19	0	0	.382	.532	3
Goris, Diego	.265	89	325	41	86	20	1	7	53	1	0	0	16	77	4	2	.299	.397	6
Guerra, Javy	.223	122	430	52	96	18	9	13	55	6	1	0	27	166	2	0	.269	.398	13
Hedges, Austin	.407	7	27	7	11	3	0	3	11	0	1	0	3	9	0	0	.452	.852	1
Jankowski, Travis	.363	22	80	17	29	4	0	1	11	1	0	2	11	21	4	3	.452	.450	2
Kennedy, A.J.	.152	20	46	3	7	3	0	1	3	0	1	0	0	19	0	0	.149	.283	2
Lopez, Raffy	.261	50	180	27	47	12	1	9	38	0	2	1	18	56	0	0	.328	.489	4
McGee, Stephen	.136	18	44	5	6	2	0	1	4	0	0	0	5	23	0	0	.224	.250	1
Mejía, Francisco	.328	31	122	22	40	8	1	7	23	0	2	1	7	25	0	0	.364	.582	1
Myers, Wil	.300	5	20	3	6	3	0	1	3	0	0	0	0	7	1	0	.300	.600	0
Nicholas, Brett	.291	117	412	65	120	30	1	16	83	0	3	4	37	86	1	1	.353	.485	6
Peterson, Shane	.286	126	426	61	122	31	3	11	74	2	1	2	35	113	1	0	.343	.451	4
Renfroe, Hunter	.220	10	41	6	9	1	0	2	4	0	0	0	2	10	0	0	.256	.390	0
Reyes, Franmil	.324	58	210	50	68	11	1	16	52	0	1	2	37	59	0	0	.428	.614	4
Roman, Luis		1	0	0	0	0	0	0	0	0	0	0	1	0	0	0	1.000		-
Schulz, Nick	.228	62	162	17	37	8	0	1	16	0	2	3	18	55	2	0	.314	.296	1
Spangenberg, Cory	.341	21	88	14	30	8	2	4	16	1	0	0	6	30	3	0	.383	.614	2
Stevens, River	.143	3	7	0	1	0	0	0	0	0	0	0	1	0	0	0	.250	.143	0
Szczur, Matt	.316	10	38	4	12	3	1	0	6	0	1	0	4	7	0	0	.372	.447	0
Urías, Luis	.296	120	450	83	133	30	7	8	45	3	2	11	67	109	2	1	.398	.447	9
TEAM TOTAL	.268	139	4746	739	1271	291	39	142	701	35	28	59	479	1329	44	19	.341	.435	87

			201	18 EL	PAS	0 CI	AUHIH	HUA	S PITO	CHING	STA	TIST	ICS						
PLAYER	W	L	ERA	G	GS	CG	SHO	SV	IP	Н	R	ER	HR	НВ	BB	so	WP	BK	AVG
Allen, Logan	4	0	1.63	5	5	0	0	0	27.2	21	7	5	4	0	13	26	1	0	.206
Aro, Jonathan	2	3	3.68	38	0	0	0	2	44.0	38	19	18	3	4	19	36	1	0	.241
Baumann, Buddy	0	0	0.00	8	0	0	0	1	6.2	2	0	0	0	0	5	9	0	0	.095
Blueberg, Colby	0	0	18.00	1	0	0	0	0	1.0	3	2	2	0	0	0	1	0	0	.500
Boushley, Caleb	0	0	9.00	_ 1	0	0	0	0	1.0	_ 1	_1	1	0	0	0	0	1	0	.333
Brewer, Colten	3	4	3.75	37	0	0	0	3	48.0	40	24	20	3	1	15	63	5	1	.229
Capps, Carter	1	1	1.00	8	0	0	0	1	9.0	4	2	1	0	1	7	9	1	0	.121
Carkuff, Jared	0	0	27.00	1	0	0	0	0	1.0	3	3	3	0	0	2	1	0	0	.600
Castillo, Jose	1	0	0.79	10	0	0	0	3	11.1	6 17	3 12	1 12	1 2	0	13	13 15	2	0	.150
Diaz, Miguel	0	3	8.10	5	0	0		0	13.1 3.1							15	3	1	.304
Goris, Diego	0	0 5	18.90 6.91	4 16	14	0	0	0	70.1	6 98	7 57	7 54	0 10	0 5	3 32	40	1	1	.375 .343
Huffman, Chris Johnson, Erik	0	2	8.00	7	0	0	0	0	9.0	12	8	8	3	5 1	32	12	1	0	.343
Keel, Jerry	4	1	4.68	12	8	0	0	0	57.2	63	32	30	7	0	19	35	0	0	.278
Keen, Jerry Kennedv. Brett	10	Ó	2.72	16	16	0	0	0	89.1	77	32	27	6	4	23	80	3	0	.233
Lauer. Eric	2	1	2.53	4	4	0	0	0	21.1	13	6	6	1	1	9	22	0	0	.173
Llovd. Kvle	3	2	5.59	15	9	0	0	0	46.2	51	29	29	5	1	19	42	4	0	.280
Lockett, Walker	5	9	4.73	23	23	0	ő	0	133.1	145	87	70	17	9	33	118	4	0	.279
Lucchesi, Joey	Ö	1	23.62	1	1	0	0	0	2.2	7	7	7	1	1	4	2	1	0	.538
Lyles, Jordan	0	2	17.47	2	2	0	0	0	5.2	14	11	11	4	i	2	4	2	0	.452
Makita, Kazuhisa	1	1	3.76	24	0	Ő	Ö	Õ	26.1	23	12	11	i	2	10	22	2	0	.235
Mariot, Michael	Ó	1	12.15	10	1	0	Ö	1	13.1	23	18	18	5	1	7	14	1	0	.377
Maton, Phil	0	0	2.84	6	0	0	0	2	6.1	5	2	2	0	1	1	10	0	0	.200
McGrath, Kyle	7	3	2.75	43	Ō	Ō	Ö	0	52.1	42	19	16	6	0	18	42	3	Ĩ.	.219
Nicholas, Brett	0	0	0.00	1	0	0	0	0	0.1	3	0	0	0	0	0	0	0	0	.750
Nix, Jacob	1	0	0.00	1	1	0	0	0	6.0	5	0	0	0	0	0	3	0	0	.250
Overton, Dillon	7	2	2.90	16	13	0	0	0	80.2	70	27	26	10	2	22	48	4	0	.234
Perdomo, Luis	6	3	3.72	13	13	1	0	0	75.0	72	33	31	12	1	21	61	2	0	.255
Quantrill, Cal	3	1	3.48	6	6	0	0	0	31.0	39	17	12	4	1	5	22	1	0	.300
Radke, Travis	0	0	0.00	3	0	0	0	1	3.2	0	0	0	0	0	1	0	1	0	.000
Ramirez, Emmanuel	0	0	2.25	1	0	0	0	0	4.0	3	1	1	0	0	2	5	0	0	.200
Rea, Colin	3	2	5.08	12	9	0	0	0	51.1	58	33	29	11	0	23	49	3	0	.293
Schlichtholz, Fred	0	0	0.00	1	0	0	0	0	3.0	2	0	0	0	0	0	4	0	0	.182
Scholtens, Jesse	1	4	8.38	8	6	0	0	0	29.0	39	29	27	4	1	10	21	0	0	.320
Simmons, Seth	1	1	4.12	13	6	0	0	1	39.1	38	20	18	10	3	20	23	1	0	.259
Stock, Robert	0	0	1.59	24	0	0	0	8	28.1	15	8	5	2	1	11	27	4	0	.158
Webb, Tyler	1	1	2.05	19	0	0	0	0	22.0	20	6	5	1	0	8	28	1	0	.244
Weir, T.J.	2	1	3.57	27	0	0	0	1	45.1	38	20	18	3	0	23	37	3	0	.232
Wick, Rowan	2	0	1.99	20	0	0	0	9	22.2	16	6	5	3	0	10	22	0	0	.193
Wieck, Brad	3	0	3.44	17	0	0	0	2	18.1	16	8	7	2	0	9	34	0	0	.229
Wingenter, Trey	3	3	3.45	40	0	0	0	4	44.1	29	19	17	4	6	24	53	4	0	.186
Yardley, Eric	3	0	5.40	14	0	0	0_		21.2	25	13	13	2	1	7	10	0	0	.291
TEAM TOTAL	82	57	4.20	139	139	1	7	401	226.2	1202	640	573	147	49	455	1063	64	4	.257

## 2019 EL PASO CHIHUAHUAS COACHING STAFF



EDWIN RODRIGUEZ MANAGER



BRONSWELL PATRICK PITCHING COACH



MORGAN BURKHART HITTING COACH



LANCE BURKHART FIELDING COACH



DANIEL LEJA ATHLETIC TRAINER



DANIEL TURNER ATHLETIC TRAINER



A.J. RUSSELL STRENGTH COACH



## **AMARILLO SOD POODLES**



# TEXAS LEAGUE (DOUBLE-A) SOUTH DIVISION 2018 RECORD (as SA): 71-67 ( 514 ) BALL PARK INFO:

**2018 RECORD (as SA):** 71-67 (.514) **2018 FINISH:** 2nd (1st half); 4th (2nd half) **PRESIDENT:** Tony Ensor

P.R. CONTACT: Shane Phillips

PHONE/FAX: 806-803-5778 / 806-803-7760 WEBSITE: www.sodpoodles.com PADRES AFFILIATE SINCE: 2019 Hodgetown Built in 2019 ~ Capacity 7,300 715 South Buchanan Street, Amarillo. TX 79101

## 2019 AMARILLO SOD POODLES OUTLOOK

- On 10/1/18, the Padres and Amarillo Professional Baseball announced their agreement to a two-year player-development contract that will run through the 2020 season...over the last 12 seasons, the Padres had been affiliated with the Missions in San Antonio (AA) where they won three Texas League titles (2007, 2011, 2013).
- Amarillo became the organization's second-ever Double-A affiliate that spanned from 1976 to 1982 (seven seasons)...
   the Padres have been involved in the Texas League for 35 seasons since joining in 1972.
- On 11/13, the club announced its name as the Sod Poodles...the announcement came after a "name the team" sweepstakes, in which the finalists included the Boot Scooters, Bronc Busters, Jerky and Long Haulers.

#### 2018 AWARDS & HIGHLIGHTS (AS SAN ANTONIO MISSIONS)

- The San Antonio Missions finished the season in second place in the Texas League South, and they advanced to
  postseason play in consecutive seasons, defeating Corpus Christi in the TL Division series before falling to Tulsa
  in the Championship Series.
- LHP Logan Allen and RHP Jason Jester combined to throw the Missions' 13th no-hitter in franchise history on 5/31 at Tulsa...Allen was named TL Pitcher of the Year, becoming the 11th Missions pitcher to earn the award and the first since Josh Geer in 2007...also was Pitcher of the Week twice (once for the week ending in 4/29 and again for the week ending on 6/3, which he shared with teammate RHP Jason Jester).
- OF Josh Naylor (4/15) and C Austin Allen (4/22) also earned Player of the Week honors for the Missions...nine Missions were named as TL Mid-Season All-Star, including INF Fernando Tatis Jr., INF Ty France, INF River Stevens, LHP Brad Wieck, RHP Rowan Wick, RHP Cal Quantrill, Logan Allen, Austin Allen and Naylor.
- In addition to being named a Mid-Season All-Star, Tatis Jr. was named TL Player of the Month in May and was selected to the World roster of the SiriusXM All-Star Futures Game...Austin Allen earned TL Player of the Month for April, and four players were named to the TL Post-Season All-Star team, including Austin Allen, Logan Allen, Naylor and Tatis Jr.

#### 2018 NOTABLE RANKINGS (AS SAN ANTONIO MISSIONS)

- OF Josh Naylor headlined many TL offensive categories, including tied for second in hits (149), second in walks (64), tied for third in OBP (.383), fifth in OPS (.830), tied for fifth in total bases (224), tied for fifth in BA (.297), sixth in RBI (74), eighth in runs (72) and tied for ninth in HR with teammate Ty France (17).
- INF Fernando Tatis Jr. finished second in SLG (.507) and OPS (.862) and fifth in runs (77)...France also finished first in HBP (25) and fifth in RBI (77), while C Austin Allen ranked tied for second in TB (228), second in SLG (.506) and OPS (.857), tied for third in 2B (31) and fifth in HR (22).
- LHP Logan Allen also finished among TL leaders in several categories, including first in WHIP (1.05), first in opponent BA (.205), second in SO (125), second in ERA (2.75), tied for third in wins (10) and tied for fourth in innings pitched (121.0)...RHP Jason Jester finished tied for fifth in appearances (40), while RHP Cal Quantrill finished tied for fifth in games started (22) and fifth in SO (101)...LHP Brad Wieck finished fifth in saves (10), while RHP Rowan Wick led TL pitchers with 11 holds.

2018 SAN ANTONIO MISSIONS BATTING STATISTICS																		
PLAYER	AVG	G	AB	R	Н	2B	3B	HR	RBI	SAC	SF	HBP	ВВ	SO	SB	cs	OBP	SLG I
Allday, Forrestt	.248	41	145	18	36	5	0	0	4	2	0	0	18	31	0	2	.331	.283
Allen, Austin	.290	119	451	59	131	31	0	22	56	0	3	7	37	97	0	3	.351	.506
Batten, Matthew	.260	63	181	22	47	6	1	2	18	3	0	2	29	55	11	2	.368	.337
Bousfield, Auston	.250	12	40	7	10	3	1	0	3	0	0	2	5	8	4	1	.362	.375
Boykin, Rod	.214	67	224	33	48	5	3	4	23	1	0	2	21	106	8	2	.287	.317
France, Ty	.263	112	415	66	109	22	2	17	77	1	5	25	33	70	3	4	.349	.448 1
Gettys, Michael	.230	125	431	51	99	22	3	15	53	4	1	6	31	160	17	6	.290	.399
Giron, Ruddy	.231	9	26	4	6	2	0	1	2	1	0	0	1	9	0	0	.259	.423
Kohlwey, Taylor	.265	72	204	25	54	8	4	6	22	3	2	6	25	58	4	4	.359	.431
Naylor, Josh	.297	128	501	72	149	22	1	17	74	0	2	7	64	69	5	5	.383	.447 1
Overstreet, Kyle	.272	124	470	45	128	23	1	9	46	0	2	3	32	75	2	0	.321	.383
Potts, Hudson	.154	22	78	5	12	0	0	2	5	0	0	1	10	33	1	0	.258	.231
Reed, Buddy	.179	43	179	21	32	7	0	1	15	1	3	0	12	63	18	3	.227	.235
Rivas, Webster	.276	57	217	19	60	7	1	4	23	1	1	1	13	47	1	1	.319	.373
Rosario, Eguy	.182	3	11	2	2	0	0	0	2	0	0	1	2	5	1	0	.357	.182
Schulz, Nick	.173	44	127	14	22	3	0	6	13	0	0	3	22	45	2	2	.309	.339
Stevens, River	.265	49	155	20	41	2	1	4	29	0	0	2	17	22	5	3	.345	.368
Tansel, Deion	.000	2	7	0	0	0	0	0	1	0	0	1	0	1	0	0	.125	.000
Tatis Jr., Fernando	.286	88	353	77	101	22	4	16	43	0	2	6	33	109	16	5	.355	.507 1
Van Gansen, Peter	.253	103	336	42	85	16	1	4	40	4	4	0	38	50	0	6	.325	.342
TEAM TOTAL	.256	138	4600	604	1176	206	23	130	551	25	25	75	445	1138	98	49	.330	.395 10

			20	18 S	AN A	NTO	NIO M	IISSI	ONS P	ITCHI	NG S	TATI	STIC	s					
PLAYER	W	L	ERA	G	GS	CG	SHO	sv	IP	Н	R	ER	HR	НВ	ВВ	so	WP	BK	AVG
Allen, Logan	10	6	2.75	20	19	0	0	0	121.0	89	41	37	7	5	38	125	4	0	.205
Ashbeck, Elliot	1	2	7.50	7	1	0	0	0	12.0	18	10	10	1	0	4	13	1	0	.346
Bachar, Lake	3	7	5.59	20	14	0	0	1	87.0	99	56	54	15	5	38	62	9	0	.292
Baez, Michel	0	3	7.36	4	4	0	0	0	18.1	22	20	15	4	2	12	21	2	0	.301
Blueberg, Colby	1	1	3.91	16	0	0	0	0	25.1	29	13	11	3	3	9	31	5	0	.287
Carkuff, Jared	0	0	3.00	2	0	0	0	0	3.0	2	1	1	1	0	0	3	0	0	.182
Castillo, Jose	2	1	3.00	12	0	0	0	5	15.0	14	7	5	0	0	8	26	2	0	.246
Diaz, Miguel	5	2	2.35	19	9	0	0	2	65.0	45	21	17	4	2	30	66	4	2	.195
Frank, Trevor	1	0	2.11	12	0	0	0	1	21.1	18	6	5	2	0	4	15	2	1	.222
Huffman, Chris	1	1	2.86	11	3	0	0	2	28.1	20	10	9	3	1	12	21	0	0	.202
Jester, Jason	2	4	4.33	40	0	0	0	0	60.1	69	34	29	2	0	13	56	1	0	.289
Johnson, Erik	3	3	2.84	19	0	0	0	0	31.2	27	12	10	4	0	9	33	1	0	.221
Keel, Jerry	6	3	4.55	16	16	0	0	0	91.0	99	46	46	9	1	22	73	2	0	.282
Maton, Phil	0	0	1.59	5	0	0	0	0	5.2	5	1	1	1	0	1	7	0	0	.227
Megill, Trevor	1	0	3.18	11	0	0	0	0	17.0	16	6	6	2	0	7	9	0	0	.254
Munoz, Andres	2	1	0.95	20	0	0	0	7	19.0	11	2	2	0	0	11	19	0	0	.175
Nix, Jacob	2	3	2.05	9	9	0	0	0	52.2	39	13	12	3	3	9	41	2	0	.211
Overton, Dillon	1	0	2.84	7	0	0	0	0	12.2	9	4	4	2	0	2	15	1	0	.191
Paddack, Chris	3	2	1.91	7	7	1	0	0	37.2	23	8	8	1	2	4	37	2	1	.177
Quantrill, Cal	6	5	5.15	22	22	0	0	0	117.0	135	78	67	12	5	38	101	5	1	.288
Radke, Travis	0	0	3.18	3	1	0	0	0	11.1	12	4	4	0	1	2	8	2	0	.300
Ramirez, Emmanue	2	2	2.63	4	4	0	0	0	24.0	21	7	7	2	0	6	27	3	0	.241
Rea, Colin	0	3	7.13	6	6	0	0	0	24.0	32	23	19	3	1	13	21	2	0	.311
Reyes, Gerardo	1	2	3.00	31	0	0	0	1	39.0	32	20	13	1	5	17	49	1	0	.222
Scholtens, Jesse	7	4	3.00	19	18	0	0	0	108.0	95	43	36	5	5	24	98	7	0	.236
Sexton, Danny	0	0	40.50	1	0	0	0	0	1.1	5	6	6	0	0	2	2	1	0	.556
Simmons, Seth	1	1	3.00	5	2	0	0	0	15.0	12	5	5	1	0	4	13	0	0	.218
Stock, Robert	1	0	2.00	8	0	0	0	1	9.0	7	4	2	1	0	3	15	3	0	.200
Strahm, Matt	1	0	2.51	9	2	0	0	0	14.1	14	5	4	1	2	4	22	1	0	.259
Weir, T.J.	3	1	1.71	17	1	0	0	0	26.1	18	8	5	1	0	4	27	2	0	.191
Wick, Rowan	2	4	3.16	29	0	0	0	5	31.1	22	14	11	0	0	21	42	1	1	.198
Wieck, Brad	1	2	1.93	27	0	0	0	10	28.0	20	10	6	1	0	8	36	3	0	.190
Yardley, Eric	2	4	3.43	34	0	0	0	0	39.1	40	19	15	2	1	12	27	1	0	.276
TEAM TOTAL	71	67	3.58	138	138	1	14	35	1212.0	1119	557	482	94	44	391	1161	70	6	.246

## 2019 AMARILLO SOD POODLES COACHING STAFF



PHILLIP WELLMAN MANAGER



JIMMY JONES
PITCHING COACH



RAUL PADRON HITTING COACH



FREDDY FLORES
FIELDING COACH



NICK COBERLY ATHLETIC TRAINER



DREW GARNER
ATHLETIC TRAINER



DREW HEITHOFF STRENGTH COACH



## LAKE ELSINORE STORM



#### CALIFORNIA LEAGUE (SINGLE-A) SOUTH DIVISION **BALLPARK INFO:** 2018 RECORD: 68-72 (.486)

2018 FINISH: 2nd (1st half); T-3rd (2nd half)

The Diamond GENERAL MANAGER: Raj Narayanan Built in 1994 ~ Capacity 6,064+

P.R. CONTACT: Sean McCall & Matt Rodriguez 500 Diamond Drive PHONE/FAX: 951-245-4487 / 951-245-0305 Lake Elsinore, CA 92530

WEBSITE: www.stormbaseball.com **PADRES AFFILIATE SINCE: 2001** 

#### 2018 AWARDS & HIGHLIGHTS

- The Lake Elsinore Storm fell short of the postseason for the sixth time in the last 18 seasons as a SD affiliate, finishing third in the California League South with an overall record of 68-72.
- There were six walk-off victories at The Diamond in 2018, and Storm relievers finished the season with the secondmost saves in the CAL League (38), one shy of tying for the most.
- Lake Elsinore recorded the highest attendance total in the CAL League this season (214,955) for the eighth time in the last 10 years, posting an average attendance total of 3,071. Lake Elsinore's 2018 attendance total was its highest since 2014 (220,069).
- OF Buddy Reed represented the Padres on the USA team in the SiriusXM Futures Game, while also earning the CAL League Player of the Month award for April, Player of the Week (for the weeks ending on 4/22 and 5/27) and Team MVP along with teammate INF Hudson Potts.
- In the end of season team awards, RHPs Pedro Avila and Reggie Lawson were each named Pitcher of the Year, Lawson was honored with the Gerik Baxter Award, and Buddy Reed and Hudson Potts were both named Team MVP
- Seven Storm players were named to the CAL League South Mid-Season All-Star roster, including Avila, Lawson, Potts, Reed, OF Edward Olivares, RHP Chris Paddack, LHP Adrian Morejon and RHP Elliot Ashbeck and Potts were also named as CAL League Postseason All-Stars.
- Lake Elsinore's trainer, Ricky Huerta, was named the CAL League Trainer of the Year.

#### **2018 NOTABLE RANKINGS**

- Several Lake Elsinore players finished near the top in many offensive categories in the CAL League, including OF Edward Olivares who ranked second in games played (129) and at bats (531), tied for second in triples (10), third in hits (147), and fourth in runs scored (79) and total bases (228).
- C Luis Torrens finished third in doubles (36) while INF Hudson Potts finished tied for fourth in doubles (35)...OF Buddy Reed finished third in SB (33), Torrens ranked seventh in RBI (73) and Potts was fifth in SLG (.498).
- On the mound, RHP Dauris Valdez tied for third in appearances (48) and saves (13), while RHP Pedro Avila ranked first in SO/9 IP (9.42), second in SO (142), and second in opponent average (.275).
- RHP Ronald Bolanos ranked third in SO/9 IP ratio (8.60) while RHPs David Bednar and Blake Rogers tied for fifth in games (47)...RHP Elliot Ashbeck finished first among relievers in lowest batting against (.191), BB/9 IP ratio (2.04) and lowest baserunners/9 IP ratio (8.41).

2018 LAKE ELSINORE STORM BATTING STATISTICS  PLAYER AVG G AB R H 2B 3B HR RBI SAC SF HBP BB SO SB CS OBP SLG																			
								HR			SF	HBP				cs			Ε
Baker, Chris	.248	64	218	30	54	10	2	4	27	2	1	4	13	68	3	0	.301		11
Batten, Matthew	.341	13	41	7	14	2	0	0	4	0	0	0	6	12	1	0	.426	.390	0
Boykin, Rod	.203	36	128	13	26	5	2	2	17	1	1	2	4	61	2	3	.237	.320	3
Cantu, Michael	.194	11	36	4	7	0	0	2	4	0	0	0	3	13	0	0	.256	.361	1
Cordoba, Allen	.206	45	155	15	32	6	2	2	16	1	2	2	4	46	3	4	.233	.310	4
Curry, Michael	.375	2	8	0	3	0	0	0	1	0	0	0	0	1	0	0	.375	.375	0
Easley, Nate	.273	102	355	51	97	26	4	5	44	0	3	1	37	90	10	4	.341	.411	2
Giron, Ruddy	.255	57	212	22	54	12	1	2	24	1	2	1	6	51	2	2	.276	.349	11
Greene Jr., Marcus	.256	51	168	21	43	7	0	2	21	0	0	1	17	45	0	0	.328	.333	2
Guzman, Luis	.150	14	40	4	6	2	1	0	3	0	0	0	7	11	1	0	.277	.250	0
Hedges, Austin	.333	4	12	1	4	1	0	0	1	0	1	0	1	1	0	0	.357	.417	0
Jarmon, Hunter	.188	9	32	2	6	1	0	0	1	0	0	0	2	11	0	0	.235	.219	0
Kennedy, A.J.	.205	21	73	7	15	4	0	1	8	0	0	1	4	22	0	0	.256	.301	0
Kohlwey, Taylor	.196	17	46	7	9	3	0	2	9	1	1	1	5	17	1	0	.283	.391	2
Lambert, Greg	.065	10	31	3	2	0	0	0	1	1	0	0	3	17	0	0	.147	.065	2
Melean, Kelvin	.263	49	175	17	46	9	1	0	13	3	1	4	7	42	2	0	.305		16
Myers, Wil	.143	4	14	2	2	0	0	2	3	0	0	0	1	3	0	0	.200	.571	0
Olivares, Edward	.277	129	531	79	147	25	10	12	62	1	6	8	29	102	21	8	.321	.429	8
Oña, Jorge	.239	100	368	44	88	24	2	8	44	0	2	7	33	110	0	2	.312	.380	3
Podorsky, Robbie	.211	5	19	4	4	0	1	0	2	0	0	0	0	4	1	1	.211	.316	1
Potts, Hudson	.281	106	406	66	114	35	1	17	58	1	2	7	37	112	3	1	.350		13
Reed, Buddy	.324	79	315	54	102	21	7	12	47	1	2	1	24	84	33	7	.371	.549	2
Rosario, Eguy	.239	121	457	60	109	28	1	9	45	0	2	8	38	119	9	8	.307		15
Tansel, Deion	.167	2	6	0	1	0	0	0	0	0	0	1	0	1	0	0	.286	.167	1
Torrens, Luis	.280	122	475	62	133	36	3	6	73	0	8	6	26	77	1	1	.320		14
Zunica, Brad	.251	123	431	55	108	20	3	17	60	0	5	8	53	148	0	0	.340		<u> 19</u>
TEAM TOTAL	.258	140	4752	630	1226	277	41	105	588	13	39	63	360	1268	93	41	.316	.400 1	43

		Z	018 L	AKE	ELS	INO	RE S	TOF	M PIT	ГСНІІ	NG S	TAT	IST	ICS					
PLAYER	W	L	ERA	G	GS	CG	SHO	sv	IP	Н	R	ER	HR	HB	BB	so	WP	BK	AVG
Acevedo, Angel	0	1	5.06	1	1	0	0	0	5.1	5	3	3	2	1	2	3	0	0	.278
Anderson, Korey	0	0	4.05	5	0	0	0	0	6.2	7	3	3	1	2	2	9	0	0	.280
Ashbeck, Elliot	4	2	2.44	35	0	0	0	4	66.1	44	19	18	4	3	15	69	5	0	.191
Avila, Pedro	7	9	4.27	24	20	0	0	1	130.2	136	69	62	8	5	54	142	13	0	.270
Bachar, Lake	2	2	1.91	7	4	0	0	1	28.1	16	11	6	3	3	9	18	0	1	.167
Baez, Michel	4	7	2.91	17	17	0	0	0	86.2	73	32	28	5	4	33	92	3	0	.229
Bednar, David	2	4	2.73	47	0	0	0	10	69.1	65	29	21	4	4	29	96	10	0	.246
Blueberg, Colby	4	1	3.24	18	0	0	0	1	25.0	21	15	9	1	3	13	27	2	0	.226
Bolanos, Ronald	6	9	5.11	25	23	0	0	0	125.0	138	84	71	13	10	50	118	9	1	.282
Boushley, Caleb	1	1	3.09	6	1	0	0	0	11.2	10	4	4	2	0	1	12	1	0	.233
Capps, Carter	0	0	5.73	13	0	0	0	1	22.0	21	15	14	4	3	8	20	1	0	.247
Colletti, Tom	1	0	0.00	3	0	0	0	1	3.2	1	0	0	0	0	0	3	1	0	.091
Erb, Dalton	0	0	18.00	1	0	0	0	0	1.0	2	2	2	0	0	1	1	0	0	.400
Lauer, Eric	0	0	0.00	1	1	0	0	0	3.0	3	0	0	0	0	1	4	0	0	.300
Lawson, Reggie	8	5	4.69	24	22	0	0	0	117.0	130	69	61	11	2	51	117	6	2	.280
Leasher, Aaron	1	2	4.29	4	3	0	0	0	21.0	28	13	10	2	0	11	21	3	0	.329
Lopez, Diomar	0	0	9.90	6	0	0	0	0	10.0	16	13	11	3	0	4	7	4	0	.372
Lucchesi, Joey	0	0	0.00	1	1	0	0	0	4.0	0	0	0	0	1	0	6	0	0	.000
Margevicius, Nick	5	3	4.30	10	9	0	0	0	58.2	69	31	28	5	2	8	59	1	0	.297
Maton, Phil	0	0	0.00	1	0	0	0	0	1.0	2	0	0	0	0	1	2	0	0	.400
Megill, Trevor	1	1	3.20	13	0	0	0	1	19.2	13	7	7	3	2	1	32	2	0	.186
Mitchell, Bryan	1	3	4.13	6	6	0	0	0	28.1	23	19	13	6	3	12	28	7	0	.223
Morejon, Adrian	4	4	3.30	13	13	0	0	0	62.2	54	27	23	6	4	24	70	1	0	.233
Paddack, Chris	4	1	2.24	10	10	0	0	0	52.1	43	13	13	3	4	4	83	0	1	.223
Radke, Travis	0	1	2.70	4	0	0	0	1	6.2	7	3	2	0	0	2	6	1	0	.304
Ramirez, Emmanuel	5	4	5.43	23	9	0	0	0	71.1	72	52	43	13	1	24	78	8	0	.257
Reyes, Gerardo	0	1	2.20	14	0	0	0	1	16.1	11	4	4	0	2	12	20	0	0	.200
Rodriguez, Hansel	2	0	3.86	8	0	0	0	0	9.1	4	4	4	2	2	5	11	1	0	.129
Rogers, Blake	3	3	4.84	47	0	0	0	3	57.2	57	35	31	5	5	29	70	3	0	.253
Sheckler, Ben	0	0	10.38	2	0	0	0	0	4.1	9	5	5	1	0	2	5	1	0	.429
Smith, Austin	0	2	7.56	21	0	0	0	0	33.1	39	32	28	3	1	24	33	9	0	.293
Tyler, Cody	2	2	3.98	15	0	0	0	0	20.1	23	9	9	1	3	7	19	1	0	.284
Valdez, Dauris	1	4	4.39	48	0	0	0	13	53.1	46	32	26	4	3	29	76	17	0	.224
Wilson, Steven	0	0	18.00	2	0	0	0	0	3.0	8	6	6	2	0	3	3	1	0	.471
TEAM TOTAL	68	72	4.10	140	140	0	7	38	1235.0	1196	660	562	117	73	471	1360	111	5	.254

## 2019 LAKE ELSINORE STORM COACHING STAFF



TONY TARASCO MANAGER



PETE ZAMORA
PITCHING COACH



DOUG BANKS HITTING COACH



FELIPE BLANCO FIELDING COACH



RICKY HUERTA ATHLETIC TRAINER



JAY YOUNG STRENGTH COACH



## FORT WAYNE TINCAPS



## MIDWEST LEAGUE (SINGLE-A) EASTERN DIVISION

2018 RECORD: 64-74 (.464) 2018 FINISH: 5th (1st half); 5th (2nd half) PRESIDENT/GM: Mike Nutter P.R. CONTACT: John Nolan PHONE/FAX: 260-482-6400 / 260-471-4678

WEBSITE: www.TinCaps.com **PADRES AFFILIATE SINCE: 1999** 

# **BALLPARK INFO:**

Parkview Field Built in 2009 ~ Capacity 8100 1301 Ewing Street Fort Wayne, IN 46802

#### 2018 AWARDS & HIGHLIGHTS

- The Fort Wayne TinCaps fell short of postseason play by a game but celebrated several highlights in 2018.
- TinCaps pitchers walked the fewest batters in the Midwest League (391) and had the best SO/BB ratio (3.12).
- Defensively, the TinCaps set a franchise record by turning six double plays on May 11 @ Kane County. Shortstop Gabriel Arias was involved in turning all six, tying a MWL individual record.
- In August, INF Gabriel Arias became the first TinCap to hit for the cycle in more than 25 years, and LHP Ryan Weathers (the Padres' seventh overall selection in the 2018 First-Year Player Draft) made his TinCaps debut.
- LHP MacKenzie Gore, San Diego's third overall selection in the 2017 First-Year Player Draft, struck out a careerhigh 10 batters in his start on 7/15.
- The TinCaps posted two six-game winning streaks during the season and celebrated their four millionth fan at Parkview Field in August.
- INF Esteury Ruiz swiped a MWL-best 49 SB, the most in the league since 2015 and the most by a TinCap since Mallex Smith also led the MWL with 64 SB in 2013.
- LHP Osvaldo Hernandez became the first-ever lefty for Fort Wayne to win the MWL Left-Handed Pitcher of the Year award, while LHP Travis Radke was awarded the MWL Left-Handed Reliever of the Year award (Fort Wayne's first since Rusty Tucker in 2002). Hernandez was also named MWL Pitcher of the Week for the week ending on 8/12.
- Four TinCaps were named MWL Mid-Season All-Stars, including C Luis Campusano and LHPs Radke, Aaron Leasher and Nick Margevicius. Radke and Hernandez also made the MWL Post-Season All-Star Roster, the first time that Fort Wayne had multiple MWL Post-Season All-Stars in the same season since 2012 (Austin Hedges and Adys Portillo).
- The TinCaps' ballpark, Parkview Field, was named the Best Ballpark in Class A by Ballpark Digest, and the TinCaps also earned Ballpark Digest's "Continued Excellence Award" for 10 seasons of success at Parkview Field.

#### **2018 NOTABLE RANKINGS**

- Several TinCaps ranked among MWL leaders during the 2018 season, including OF Jeisson Rosario, who finished the season fifth in runs (79), sixth in walks (66) and seventh in OBP (.368)
- INF Esteury Ruiz finished first in SB (49) while INF Gabriel Arias ranked tied for seventh in games (124).
- LHP Osvaldo Hernandez ranked tied for first in the MWL in wins (11), while LHP Tom Cosgrove finished sixth in SO (122) and tied for sixth in ERA (3.71).
- LHP Travis Radke finished the season ranking fourth in saves (14), tied for third in games finished (27) and first among relievers in lowest opponent clip (.175).

			2018	FORT	(AW	/NE	TIN	CAP:	S BA	TTING	a ST	ATIS	TICS						
PLAYER	AVG	G	AB	R	Н	2B	3B	HR	RBI	SAC	SF	HBP	BB	SO	SB	CS	OBP	SLG	Е
Almanzar, Luis	.176	63	221	27	39	10	0	2	16	0	3	2	23	79	3	2	.257	.249	20
Arias, Gabriel	.240	124	455	54	109	27	3	6	55	4	3	1	41	149	3	3	.302	.352	30
Basabe, Olivier	.258	17	66	7	17	1	1	1	4	0	1	1	3	8	1	0	.296	.348	6
Belen, Carlos	.219	45	155	21	34	7	0	5	24	0	0	3	23	66	2	0	.331	.361	7
Burgos, Aldemar	.195	27	77	10	15	2	0	1	3	2	1	1	6	27	0	0	.259	.260	1
Campusano, Luis	.288	70	260	26	75	11	0	3	40	0	1	4	19	43	0	1	.345	.365	3
Cantu, Michael	.207	10	29	4	6	1	0	3	6	0	0	0	6	8	0	0	.343	.552	0
Carter, Tre	.192	31	99	4	19	2	0	0	2	0	0	0	17	36	3	2	.310	.212	0
Feight, Nick	.223	47	175	14	39	14	1	2	17	0	1	0	5	23	1	0	.243	.349	4
Fernandez, Juan	.224	66	232	22	52	13	0	2	23	1	1	4	20	49	0	4	.296	.306	7
Ilarraza, Reinaldo	.180	28	89	8	16	2	0	0	9	4	1	0	7	29	7	1	.237	.202	10
Jarmon, Hunter	.150	7	20	4	3	1	0	0	4	1	0	2	2	7	2	1	.292	.200	2
Lopez, Justin	.224	68	246	23	55	9	3	6	25	2	2	1	19	80	0	0	.280	.358	16
Melean, Kelvin	.241	45	158	17	38	9	0	4	18	1	2	3	15	35	2	1	.315	.373	7
Miller, Owen	.336	26	107	18	36	11	0	2	13	0	1	2	4	17	0	0	.368	.495	2
Ornelas, Tirso	.252	86	309	45	78	13	3	8	40	0	3	3	40	68	5	1	.341	.392	7
Podorsky, Robbie	.366	57	205	34	75	7	5	1	25	5	0	7	12	24	23	5	.420	.463	1
Rosario, Jeisson	.271	117	436	79	118	17	5	3	34	8	6	5	66	108	18	12	.368	.353	3
Ruiz, Agustin	.267	4	15	2	4	3	0	0	2	0	0	0	2	5	0	0	.353	.467	1
Ruiz, Esteury	.253	117	439	63	111	20	5	12	53	6	1	9	38	141	49	11	.324	.403	25
Seagle, Chandler	.042	8	24	0	1	0	0	0	0	0	0	1	2	12	0	0	.148	.042	0
Suwinski, Jack	.255	111	392	57	100	16	7	10	57	3	4	5	37	89	7	3	.324	.408	2
Washington, Jalen	.234	100	321	46	75	10	4	8	30	3	3	5	45	82	7	5	.334	.364	11
TEAM TOTAL	.246	138	4530	585	1115	206	37	79	500	40	34	59	452	1185	133	52	.320	.360	183

			2018	FORT	WAYI	NE TIN	CAP	S PI	TCHIN	G ST/	ATIS	TICS							
PLAYER	W	L	ERA	G	GS	CG S	OH	SV	ΙP	Н	R	ER	HR	ΗВ	ВВ	so	WP	BK	AVG
Anderson, Korey	2	0	3.24	5	0	0	0	0	8.1	8	3	3	1	0	3	6	0	0	.250
Belen, Carlos	0	0	0.00	2	0	0	0	0	2.0	1	0	0	0	0	2	2	0	0	.143
Boushley, Caleb	5	3	2.54	31	0	0	0	0	60.1	50	23	17	4	1	13	60	5	0	.219
Cantillo, Joey	0	1	9.82	1	1	0	0	0	3.2	4	4	4	0	0	3	5	0	0	.286
Carkuff, Jared	3	1	5.40	13	0	0	0	2	20.0	23	14	12	1	1	9	21	0	0	.303
Coleman, Dylan	1	2	3.24	13	0	0	0	3	16.2	14	7	6	0	0	9	22	7	0	.226
Cosgrove, Tom	3	6	3.71	24	21	0	0	0	116.1	129	59	48	6	2	34	122	17	1	.276
Dallas, Dan	0	1	3.00	7	0	0	0	1	9.0	8	3	3	0	0	6	11	0	0	.229
Galindo, Joe	0	1	6.75	2	0	0	0	0	2.2	0	3	2	0	0	4	1	0	0	.000
Gore, MacKenzie	2	5	4.45	16	16	0	0	0	60.2	61	35	30	5	5	18	74	9	0	.260
Guerrero, Jordan	0	1	3.60	20	0	0	0	0	20.0	19	8	8	1	3	11	17	3	0	.253
Henry, Henry	1	1	8.66	7	2	0	0	0	17.2	19	20	17	0	1	14	11	5	2	.279
Hernandez, Osvaldo	11	4	1.81	21	19	0	0	0	109.2	104	34	22	3	4	27	94	7	3	.254
Knehr, Reiss	0	1	4.02	8	1	0	0	0	15.2	14	8	7	1	3	7	20	1	0	.241
Kulman, Spencer	0	0	27.00	2	0	0	0	0	1.2	3	6	5	1	0	4	2	1	0	.333
Kuzia, Nick	0	0	4.05	2	0	0	0	0	6.2	5	3	3	3	1	1	4	0	0	.208
Leasher, Aaron	5	5	3.32	20	15	0	0	0	97.2	97	42	36	5	3	41	96	13	0	.260
Lopez, Diomar	0	0	18.00	2	0	0	0	0	2.0	3	5	4	1	0	2	4	4	0	.273
Margevicius, Nick	5	5	3.07	13	13	0	0	0	76.1	79	32	26	5	3	9	87	4	0	.261
Martinez, Adrian	0	1	9.87	8	1	0	0	1	17.1	28	20	19	2	1	12	26	2	1	.354
Miller, Evan	5	6	2.54	41	0	0	0	6	63.2	54	28	18	3	1	12	61	8	0	.236
Mosser, Gabe	1	1	0.00	3	0	0	0	0	12.0	8	1	0	0	0	3	18	0	0	.182
Patino, Luis	6	3	2.16	17	17	0	0	0	83.1	65	25	20	1	5	24	98	13	1	.220
Quezada, Jose	1	1	3.86	7	0	0	0	0	11.2	9	9	5	2	1	5	13	2	0	.200
Radke, Travis	2	4	1.74	35	0	0	0	14	57.0	36	16	11	3	2	9	77	4	0	.175
Ramirez, Emmanuel	1	2	2.20	3	3	0	0	0	16.1	14	4	4	1	1	5	26	3	0	.222
Schlichtholz, Fred	2	3	3.83	28	0	0	0	2	47.0	53	23	20	4	2	16	39	6	0	.283
Seagle, Chandler	0	0	18.00	1	0	0	0	0	1.0	3	2	2	0	0	1	1	0	0	.600
Sexton, Danny	0	1	3.97	7	0	0	0	0	11.1	10	6	5	0	0	6	8	0	0	.250
Sheckler, Ben	1	5	4.29	32	6	0	0	2	79.2	90	45	38	8	0	23	52	7	4	.286
Smith, Austin	1	1	3.18	20	0	0	0	1	34.0	27	12	12	3	1	12	31	4	0	.214
Stillman, Will	0	0	14.29	4	0	0	0	0	5.2	11	9	9	1	0	6	3	3	0	.407
Thompson, Mason	6	8	4.94	22	20	0	0	0	93.0	95	61	51	8	8	37	97	9	1	.255
Washington, Jalen	0	0	0.00	2	0	0	0	0	2.2	3	0	0	0	0	2	1	0	0	.273
Weathers, Ryan	0	1	3.00	3	3	0	0	0	9.0	11	8	3	0	0	1_	9	0	1_	.282
TEAM TOTAL	64	74	3.54	138	138	0	9	32	1191.2	1158	578	469	73	49	3911	219	137	14	.253

## 2019 FORT WAYNE TINCAPS COACHING STAFF



ANTHONY CONTRERAS MANAGER



**BURT HOOTON**PITCHING COACH



JONATHAN MATHEWS
HITTING COACH



JHONNY CARVAJAL FIELDING COACH



ALLYSE KRAMER ATHLETIC TRAINER



SAM HOFFMAN ATHLETIC TRAINER



## TRI-CITY DUST DEVILS



# NORTHWEST LEAGUE (SHORT-A) NORTH DIVISION 2018 TRI-CITY RECORD: 35-41 (.461) BALLPARK INFO:

2018 TRI-CITY RECORD: 35-41 (.461)
2018 FINISH: 3rd (1st half); 4th (2nd half)
PRESIDENT: Brent Miles
G.M./P.R. CONTACT: Derrel Ebert
PHONE/FAX: 509-544-8789 / 509-547-9570
WEBSITE: www.dustdevilsbasebali.com

PADRES AFFILIATE SINCE: 2015

Gesa Stadium
Built in 1995 ~ Capacity 3,700
6200 Burden Blvd.
Pasco, WA 99301

#### 2018 AWARDS & HIGHLIGHTS

- The Tri-City Dust Devils finished the 2018 season with an overall record of 35-41.
- Tri-City pitchers collectively recorded 709 strikeouts, most in the Northwest League, and 20 saves, tied for the second-highest in the NWL.
- It marked the second straight year that Tri-City tallied 700-or-more strikeouts and their second consecutive year leading the NWL in this category.
- Eight draft picks from the 2018 First-Year Player Draft began their professional careers with the Dust Devils, including Grant Little (Competitive Balance Round B, 74th overall), Owen Miller (third round), Dylan Coleman (fourth round), Dwanya Williams-Sutton (fifth round), Steven Wilson (eighth round), Luke Becker (10th round), Michael Curry (16th round) and Gabe Mosser (27th round).
- Four Dust Devils were named NWL Mid-Season All-Stars, including RHP Jordan Guerrero, LHP Dan Dallas, RHP Henry Henry and INF Olivier Basabe. Guerrero was also named to the NWL Post-Season All-Star Roster.
- Tri-City's Ann Shivley, Assistant General Manager Sponsorships, was awarded the 2018 NWL Woman Executive of the Year, and Gesa Stadium was tabbed as Ballpark Digest's Best Short Season-A Ballpark.

#### **2018 NOTABLE RANKINGS**

- . OF Tre Carter tied for fourth in the NWL in games played (68) and tied for third in triples (five).
- INF Luis Asuncion tied for fifth in doubles (18), while INF Owen Miller ranked third in OBP (.395) and fourth in BA (.335).
- RHPs Joe Galindo and Diomar Lopez tied for seventh in appearances (23), while RHP Adrian Martinez tied for fifth in games started (13).
- RHP Angel Acevedo was first in opposing BA (.220), second in WHIP (1.09) and seventh in ERA (3.88).

			2018 '	TRI-C	HTY	DUS	T DE	VIL	S BA	TTIN	G S1	ATIS	TICS						
PLAYER	AVG	G	AB	R	Н	2B	3B	HR	RBI	SAC	SF	HBP	ВВ	so	SB	cs	OBP	SLG	Е
Alarcon, Kelvin	.173	52	173	22	30	5	2	0	13	1	1	1	14	53	2	2	.238	.225	10
Asuncion, Luis	.245	63	237	34	58	18	0	6	28	0	0	4	10	67	3	3	.287	.397	4
Basabe, Olivier	.313	40	150	18	47	13	0	4	28	1	2	3	12	26	5	3	.371	.480	11
Becker, Luke	.206	51	160	15	33	6	2	0	12	0	1	1	18	46	4	1	.289	.269	4
Benson, Tyler	.188	11	32	3	6	2	0	0	5	0	1	2	8	12	2	0	.372	.250	1
Burgos, Aldemar	.257	30	113	21	29	6	3	2	14	0	3	3	12	25	2	3	.336	.416	2
Carter, Tre	.219	67	233	33	51	5	5	5	28	1	4	2	21	63	10	3	.285	.348	3
Curry, Michael	.256	54	203	23	52	11	1	2	29	0	0	3	15	42	1	2	.317	.350	2
Edwards, Xavier	.314	24	86	21	27	4	0	0	5	2	0	1	18	15	10	0	.438	.360	1
Gatewood, Nick	.190	6	21	2	4	2	0	0	1	0	0	0	1	7	0	0	.227	.286	
House, Mason	.121	18	58	5	7	3	0	2	9	0	1	2	12	32	0	0	.288	.276	2
Hunt, Blake	.271	56	207	34	56	13	0	3	25	0	3	8	27	56	2	1	.371	.377	9
llarraza, Reinaldo	.205	11	39	6	8	2	0	0	2	1	0	0	3	14	1	1	.262	.256	2
Kennedy, A.J.	.250	2	4	0	1	0	0	0	0	0	0	0	0	0	0	0	.250	.250	0
Lezama, Jose	.158	15	38	1	6	1	0	0	4	1	1	0	6	7	1	0	.267	.184	1
Little, Grant	.262	39	149	16	39	8	0	0	17	1	3	2	20	28	9	2	.351	.315	1
Marcano, Tucupita	.314	17	70	12	22	1	2	1	9	1	1	1	4	6	5	0	.355	.429	1
Miller, Owen	.335	49	191	22	64	8	3	2	20	1	3	6	15	24	4	4	.395	.440	6
Paulsen, Justin	.230	55	204	28	47	8	2	5	25	0	0	1	25	59	1	1	.317	.363	4
Quintero, Alison	.286	2	7	0	2	0	0	0	0	0	0	0	0	2	0	0	.286	.286	0
Ruiz, Agustin	.200	2	10	1	2	0	0	0	1	0	0	0	0	5	0	0	.200	.200	0
Sabala, Elvis	.150	7	20	1	3	1	0	0	0	0	0	0	4	11	0	1	.292	.200	0
Seagle, Chandler	.213	16	47	6	10	2	0	0	5	0	1	4	8	16	2	0	.367	.255	1
Solarte, Angel	.200	5	15	2	3	0	0	0	0	0	0	0	1	2	2	0	.250	.200	0
Williams-Sutton, Dwar	nya.256	27	90	14	23	5	1	2	14	0	1	1	8	26	0	1	.320	.400	0
TEAM TOTAL	.246	76	2557	340	630	124	21	34	294	10	26	45	262	644	66	28	.324	.351	82

		20	)18 TRI-	CITY	DUS	T DE	VILS	PIT	CHIN	G ST	ATI	STIC	s						
PLAYER	W	L	ERA	G	GS	CG	SHO	sv	ΙP	Н	R	ER	HR	НВ	BB	SO		BK	AVG
Acevedo, Angel	4	3	3.88	12	11	0	0	0	65.0	55	30	28	1	3	16	54	2	1	.223
Anderson, Korey	0	1	2.84	12	0	0	0	0	19.0	18	7	6	2	3	3	29	3	0	.257
Belen, Carlos	1	0	0.00	2	0	0	0	0	3.0	0	0	0	0	0	2	2	2	0	.000
Bellinger, Cole	1	6	5.43	13	12	0	0	1	54.2	57	35	33	8	4	24	48	8	0	.273
Capps, Carter	0	1	1.29	6	0	0	0	1	7.0	5	1	1	0	1	2	10	1	0	.200
Coleman, Dylan	0	0	3.00	5	0	0	0	1	6.0	6	3	2	0	2	2	7	2	0	.273
Contreras, Efrain	1	0	0.00	2	0	0	0	0	6.0	1	0	0	0	0	2	7	0	0	.056
Cosme, Jean	0	1	13.50	1	0	0	0	0	2.2	5	4	4	1	0	2	1	0	0	.385
Cruz, Omar	1	0	2.01	6	5	0	0	0	22.1	16	5	5	0	2	16	29	1	2	.211
Dallas, Dan	1	1	2.03	16	0	0	0	1	26.2	12	6	6	0	1	12	45	1	0	.138
Galindo, Joe	2	0	2.28	23	0	0	0	1	23.2	16	9	6	1	2	14	30	1	0	.195
Garcia, Jeferson	0	1	9.00	1	1	0	0	0	3.0	5	3	3	0	0	3	4	1	0	.357
Guerrero, Jordan	0	1	0.00	22	0	0	0	8	22.1	9	3	0	0	1	7	29	1	0	.125
Guzman, Jonathan	3	1	3.41	20	0	0	0	1	34.1	27	18	13	1	5	17	45	3	2	.214
Guzman, Manny	1	1	6.14	2	2	0	0	0	7.1	7	6	5	0	0	5	3	3	0	.250
Henry, Henry	4	3	3.32	11	11	0	0	0	59.2	62	26	22	4	2	11	44	2	1	.271
Keating, Sam	3	6	5.20	12	12	0	0	0	55.1	56	39	32	5	12	28	34	10	0	.259
Kulman, Spencer	1	0	3.25	17	0	0	0	0	27.2	22	10	10	0	2	11	31	7	0	.216
Kuzia, Nick	1	2	4.26	22	1	0	0	3	31.2	36	21	15	1	5	14	33	3	0	.293
Lopez, Diomar	2	2	2.73	23	0	0	0	2	29.2	27	18	9	1	3	7	42	3	0	.248
Martinez, Adrian	4	5	6.00	13	13	0	0	0	57.0	84	45	38	3	3	14	52	9	2	.336
Mosser, Gabe	2	1	2.37	16	0	0	0	1	30.1	26	8	8	3	0	7	41	1	1	.230
Munoz, Andres	0	0	0.00	5	0	0	0	0	5.2	0	0	0	0	0	2	9	0	0	.000
Perez, Ramon	2	1	2.48	11	8	0	0	0	40.0	33	14	11	1	4	16	45	2	0	.228
Quezada, Jose	0	0	9.00	1	0	0	0	0	1.0	2	1	1	0	0	0	1	0	0	.400
Seagle, Chandler	0	0	9.00	1	0	0	0	0	1.0	3	1	1	0	0	0	0	0	0	.500
Sung, Wen-Hua	0	3	10.80	19	0	0	0	0	20.0	38	28	24	4	1	8	23	6	0	.396
Tyler, Cody	0	1	9.00	3	0	0	0	0	4.0	4	4	4	2	0	3	5	0	0	.250
Wilson, Steven	1_	0	1.80	3	0	0	0	0	5.0	4	2	1	0	0	1	6	1	0	.235
TEAM TOTAL	35	41	3.82	76	76	0	5	20	671.0	636	347	285	38	56	249	709	73	9	.250

## 2019 TRI-CITY DUST DEVILS COACHING STAFF



MIKE MCCOY MANAGER



PAT O'SULLIVAN
HITTING COACH



OSCAR SALAZAR
FIELDING COACH



DAVID BRYAN ATHLETIC TRAINER



COREY MEASNER STRENGTH COACH

## **NOT PICTURED**

LEO ROSALES
PITCHING COACH



## **AZL PADRES 1**



#### ARIZONA LEAGUE (ROOKIE) **WEST DIVISION BALLPARK INFO:**

2018 RECORD: 27-29 (.482) **2018 FINISH:** 5th (1st half); 2nd (2nd half)

Peoria Sports Complex PHONE: 623-486-7000 8131 West Paradise Lane FAX: 623-486-6549 Peoria, AZ 85382

# 2018 AWARDS & HIGHLIGHTS

- The Rookie-Level AZL Padres finished the 2018 campaign in third place in the Arizona League with an overall record of 27-29 (10-18 in the first half, 17-11 in the second half).
- During the 2018 season the AZL Padres welcomed several draft selections from the First-Year Player Draft.
- The 38th overall selection for SD, INF Xavier Edwards, shined in his debut week, going 10-for-22 (.455) with six walks.
- INF Lee Solomon, the Padres' 25th-round selection, posted a seven-game hitting streak in August (15-for-29, .517).
- INF Nick Gatewood ranked high in many offensive categories in the AZL to finish the 2018 campaign...Gatewood and RHP Tom Colletti were named AZL Post-Season All-Stars for the AZL Padres 1.

#### **2018 NOTABLE RANKINGS**

- INF Nick Gatewood led the AZL in at bats (219), hits (62) and doubles (18), while ranking tied for first in RBI (37) and games played (54) with Padres 2 INF Jordy Barley and ranked second in total bases (97).
- OF Agustin Ruiz finished first in triples (10), second in runs (39), third in games (53), fourth in hits (56) and total bases (90) and sixth in at bats (193).
- OF Jawuan Harris ranked sixth in walks (29) and INF Lee Solomon finished third in SLG (.517)...RHP Tom Colletti finished the 2018 season tied for second in games (19) among AZL pitchers.

			21	D18 <i>A</i>	AZL P	ADR	RES	1 BA	TTIN	IG ST	ATIS	STICS	3						
PLAYER	AVG	G	AB	R	Н	2B	3B	HR	RBI	SAC	SF	HBP	ВВ	so	SB	cs	OBP	SLG	Е
Aguilar, Rainie	.174	9	23	1	4	0	0	0	4	0	2	1	3	14	0	0	.276	.174	3
Almanzar, Luis	.211	15	57	9	12	1	0	0	4	0	1	0	5	9	3	0	.270	.228	5
Benson, Tyler	.175	29	80	13	14	4	2	0	11	1	0	2	9	25	6	0	.275	.275	1
Cantu, Michael	.244	12	45	6	11	4	0	0	7	0	1	1	3	13	0	0	.300	.333	1
Dale, Jarryd	.207	29	87	12	18	5	0	0	6	0	0	2	7	28	3	0	.281	.264	8
Edwards, Xavier	.384	21	73	19	28	4	1	0	11	1	1	0	13	10	12	1	.471	.466	4
Gatewood, Nick	.283	54	219	28	62	18	1	5	37	0	2	1	13	52	0	0	.323	.443	2
Giron, Ruddy	.348	7	23	4	8	1	0	1	2	0	0	1	3	1	1	0	.444	.522	2
Guzman, Luis	.262	29	65	8	17	3	0	0	12	0	2	1	12	10	0	1	.375	.308	8
Harris, Jawuan	.225	49	160	23	36	7	4	3	20	1	4	7	29	50	14	6	.360	.375	2
llarraza, Reinaldo	.252	36	111	16	28	7	3	0	15	3	1	1	10	23	2	3	.317	.369	8
Lambert, Greg	.202	28	94	11	19	2	0	1	5	0	0	1	12	29	2	1	.299	.255	1
Landinez, Yerry	.185	21	54	8	10	1	0	1	4	0	0	5	7	23	0	1	.333	.259	6
Luis, Carlos	.238	45	160	22	38	4	1	0	16	0	0	0	16	39	0	1	.307	.275	9
McGee, Stephen	.333	2	6	0	2	0	0	0	0	0	0	0	1	2	0	0	.429	.333	0
Roman, Luis	.200	4	10	0	2	1	0	0	0	0	0	0	1	2	0	0	.273	.300	0
Ruiz, Agustin	.290	53	193	39	56	11	10	1	28	0	1	3	27	66	2	3	.384	.466	3
Solomon, Lee	.298	41	151	27	45	8	2	7	30	0	0	1	15	38	6	4	.365	.517	8
Vizcarra, Gilberto	.148	37	115	11	17	2	0	2	11	0	1	2	21	24	0	0	.288	.217	7
Williams, Jaquez	.278	32	115	10	32	7	1	3	19	0	0	4	6	49	0	0	.336	.435	5
TEAM TOTAL	.249	56	1841	267	459	90	25	24	242	6	16	33	213	507	51	21	.335	.364	95

			20	18 /	AZL F	PADR	ES 1 I	PITC	HING S	TAT	STIC	s							
PLAYER	W	L	ERA	G	GS	CG	SHO	sv	IP	Н	R	ER	HR	НВ	BB	so	WP	BK	AVG
Aguilar, Rainie	0	1	9.00	2	0	0	0	0	1.0	3	2	1	0	0	1	0	0	0	.500
Arias, Luarbert	3	4	3.50	11	9	0	0	0	43.2	46	18	17	4	4	11	37	2	1	.274
Belen, Carlos	3	1	4.02	15	0	0	0	0	15.2	16	10	7	0	3	7	19	3	0	.254
Bencomo, Edwuin	3	3	4.04	13	3	0	0	1	42.1	47	21	19	0	4	8	33	8	1	.280
Cabrera, Jose	1	1	2.52	14	0	0	0	0	25.0	22	8	7	2	3	12	16	3	0	.237
Carrasco, Martin	1	0	6.94	10	0	0	0	0	11.2	21	12	9	2	3	1	11	1	2	.396
Colletti, Tom	2	0	0.64	19	0	0	0	4	28.1	11	3	2	0	2	6	32	2	0	.120
Contreras, Efrain	1	3	2.72	9	4	0	0	0	43.0	36	15	13	3	3	9	44	3	1	.231
Cordero, Starlin	0	3	6.53	17	0	0	0	4	20.2	16	16	15	0	4	16	31	12	2	.211
Cosme, Jean	1	1	4.50	4	3	0	0	0	6.0	5	3	3	0	1	0	6	0	0	.238
Cruz, Omar	0	1	1.80	5	5	0	0	0	20.0	18	8	4	0	4	6	30	1	1	.231
Erb, Dalton	1	3	3.09	14	1	0	0	1	35.0	23	18	12	0	0	16	41	7	0	.177
Eusebio, Luis	0	0	15.00	1	0	0	0	0	3.0	4	5	5	1	0	3	2	3	0	.333
Fernandez, Omar	2	0	3.66	11	0	0	0	1	19.2	21	10	8	0	0	7	13	3	1	.288
Garcia, Jeferson	3	1	3.77	7	5	0	0	0	28.2	25	17	12	0	1	11	38	3	0	.227
Knehr, Reiss	3	0	2.84	12	0	0	0	2	19.0	12	8	6	2	0	8	25	3	0	.167
Lloyd, Kyle	0	0	0.00	5	4	0	0	0	8.0	4	1	0	0	0	1	15	0	0	.138
Lopez, Frank	1	4	4.38	9	7	0	0	0	24.2	24	16	12	1	6	18	29	4	0	.261
Lugo, Moises	0	1	24.00	2	2	0	0	0	3.0	10	8	8	0	0	4	4	0	0	.526
Miller, Vijay	0	0	6.00	2	0	0	0	0	3.0	4	2	2	0	0	2	4	0	0	.333
Minjarez, Felix	1	0	0.00	1	0	0	0	0	1.2	2	1	0	0	0	1	0	0	0	.333
Morejon, Adrian	0	1	6.75	1	1	0	0	0	2.2	5	2	2	0	0	0	4	0	1	.385
Mortensen, Tyler	1	0	0.00	1	0	0	0	0	3.0	2	0	0	0	0	0	5	1	0	.167
Overton, Dillon	0	0	6.00	1	0	0	0	0	3.0	5	3	2	0	0	2	6	0	0	.357
Rodriguez, Hansel	0	0	3.00	3	1	0	0	0	3.0	1	2	1	0	0	1	4	1	0	.077
Sims, Jake	0	0	7.64	15	0	0	0	0	17.2	18	20	15	0	2	18	31	8	1	.250
Thwaits, Nick	0	0	2.42	8	5	0	0	0	26.0	18	9	7	0	2	11	35	8	0	.189
Torres, Wilmer	0	0	9.00	2	0	0	0	0	2.0	1	2	2	0	1	4	1	1	0	.143
Tyler, Cody	0	0	6.75	4	0	0	0	0	5.1	7	4	4	0	0	3	5	0	0	.318
Vega, Alexuan	0	1_	10.80	7	6	0	0	0	15.0	17	18	18	2	3	13	13	3	0	.283
TEAM TOTAL	27	29	3.99	56	56	0	4	13	480.2	444	262	213	17	46	200	534	80	11	.242

## **AZL PADRES 2**



## ARIZONA LEAGUE (ROOKIE)

**2018 RECORD:** 26-30 (.464) **2018 FINISH:** 3rd (1st half); 4th (2nd half) **PHONE:** 623-486-7000

# ) WEST DIVISION BALLPARK INFO:

Peoria Sports Complex 8131 West Paradise Lane Peoria. AZ 85382

#### 2018 AWARDS & HIGHLIGHTS

- In its second season with the Rookie-Level AZL Padres sectioned into two squads, the AZL Padres 2 finished the 2018 season in fourth place in the AZL West with an overall record of 26-30.
- The AZL Padres 2 finished the season with several players ranking high offensively in the AZL, including INF Tucupita Marcano who led the league in batting average, on-base percentage and OPS.
- INF Jason Pineda, a 17th-round selection in the 2017 First-Year Player Draft, hit for the cycle on 6/25.
- · INF Tucupita Marcano was named an AZL Post-Season All-Star for the AZL Padres 2.

FAX: 623-486-6549

#### **2018 NOTABLE RANKINGS**

- INF Tucupita Marcano led the AZL in batting average (.395), on-base percentage (.497) and OPS (.940).
- INF Jordy Barley ranked tied for first in games with Padres 1 INF Nick Gatewood with 54 each, and Barley also
  finished tied for fourth in at bats (195), while INF Sean Guilbe ranked tied for fifth in OBP...Guilbe also led the AZL
  in walks (40) and INF Jason Pineda ranked tied for third in this category (30).
- LHP Joey Cantillo ranked third in the AZL in ERA (2.18), tied for seventh in strikeouts (58) and second in WHIP (0.99)...RHP Michell Miliano ranked tied for fourth in games started (11).



			20	)18 A	ZL P	ADR	ES	2 BA	TTIN	IG ST	ATIS	STICS	5						
PLAYER	AVG	G	AB	R	Н	2B	3B	HR	RBI	SAC	SF	НВР	ВВ	SO	SB	cs	OBP	SLG	Е
Barley, Jordy	.200	54	195	30	39	9	2	4	20	0	3	5	15	59	12	7	.271	.328	18
Batista, Carlos	.000	2	3	0	0	0	0	0	0	0	0	0	0	3	0	0	.000	.000	0
Dale, Jarryd	.121	11	33	2	4	1	0	0	0	0	0	2	0	19	0	1	.171	.152	1
Francisco, Yordi	.262	38	126	19	33	6	0	2	22	2	0	6	12	33	6	4	.354	.357	1
Giron, Ruddy	.200	2	5	1	1	1	0	0	1	0	0	1	0	0	0	0	.333	.400	0
Guilbe, Sean	.218	40	133	19	29	10	1	5	15	0	0	3	40	62	6	0	.409	.421	8
Homza, Jonny	.226	44	155	25	35	7	1	3	21	0	0	4	26	37	0	0	.351	.342	11
House, Mason	.241	26	83	10	20	2	2	3	7	0	0	1	10	36	1	1	.330	.422	3
Ilarraza, Reinaldo	.200	4	15	1	3	1	0	0	4	2	0	1	1	2	0	0	.294	.267	0
Jarmon, Hunter	.229	34	96	16	22	4	2	1	7	0	0	5	13	32	4	1	.351	.344	1
Marcano, Tucupita	.395	35	124	33	49	4	1	0	17	5	3	2	26	10	10	7	.497	.444	5
McGee, Stephen	.167	6	12	0	2	0	0	0	0	0	0	1	5	4	0	0	.444	.167	1
Perez, Blinger	.229	34	105	20	24	4	0	3	17	0	2	4	15	25	0	0	.341	.352	1
Pineda, Jason	.210	47	162	21	34	11	1	2	22	0	3	4	30	67	0	0	.342	.327	5
Quintero, Alison	.288	38	132	19	38	9	0	0	19	0	0	3	10	22	0	1	.352	.356	4
Roman, Luis	.265	28	83	7	22	5	0	3	19	0	0	0	14	19	1	0	.371	.434	2
Sabala, Elvis	.262	24	65	13	17	4	0	2	18	0	1	0	14	15	1	1	.388	.415	6
Smith, Payton	.141	31	85	15	12	1	0	0	8	0	1	0	12	41	1	0	.245	.153	3
Solarte, Angel	.219	39	151	25	33	8	2	1	9	0	2	3	12	32	5	2	.286	.318	1
Stevens, River	.375	3	8	0	3	0	0	0	3	0	1	0	2	0	0	0	.455	.375	0
Suarez, Michael	.148	21	54	6	8	1	0	0	3	0	1	2	4	20	1	0	.230	.167	3
TEAM TOTAL	.235	56	1825	282	428	88	12	29	232	9	17	47	261	538	48	25	.342	.344	82

			20	18 <i>A</i>	\ZL F	PADR	ES 2	PITC	HING S	TAT	ISTIC	S							
PLAYER	W	L	ERA	G	GS	CG	SHO	sv	IP	Н	R	ER	HR	НВ	ВВ	so	WP	вк	AVG
Anderson, Korey	1	0	2.70	1	0	0	0	0	3.1	3	1	1	0	0	0	4	0	0	.231
Cantillo, Joey	2	2	2.18	11	9	0	0	0	45.1	33	18	11	0	3	12	58	12	0	.198
Cosme, Jean	1	1	1.64	5	4	0	0	0	11.0	10	2	2	0	1	1	10	1	0	.250
Erb, Dalton	0	0	9.00	1	0	0	0	0	2.0	2	2	2	0	2	2	1	0	0	.333
Eusebio, Luis	1	1	5.00	12	0	0	0	0	36.0	34	23	20	1	2	19	28	12	0	.260
Eusebio, Luis	1	1	5.77	13	0	0	0	0	39.0	38	28	25	2	2	22	30	15	0	.266
Fox, Mason	1	1	3.80	15	0	0	0	2	21.1	14	9	9	1	2	8	28	2	0	.182
Garcia, Jeferson	1	1	6.89	5	1	0	0	1	15.2	22	13	12	1	1	6	14	5	0	.328
Guzman, Manny	1	2	3.99	11	9	0	0	0	49.2	41	25	22	2	2	15	50	14	0	.224
Kulman, Spencer	0	1	3.18	4	0	0	0	0	5.2	4	2	2	0	0	2	6	0	0	.211
Lopez, Frank	0	0	0.00	1	1	0	0	0	3.1	2	1	0	0	0	4	6	3	0	.143
Megill, Trevor	0	0	9.00	1	0	0	0	0	1.0	2	1	1	0	0	0	1	0	1	.500
Miliano, Michell	1	3	9.21	11	11	0	0	0	28.1	35	33	29	2	6	19	34	10	0	.304
Miller, Vijay	1	1	5.88	13	0	0	0	0	26.0	26	19	17	2	1	13	27	1	1	.263
Minjarez, Felix	3	0	1.65	16	0	0	0	1	27.1	22	8	5	0	0	10	39	8	0	.216
Morales, Gabriel	1	0	3.79	11	7	0	0	0	35.2	28	16	15	2	2	26	44	5	0	.222
Mortensen, Tyler	2	2	5.40	10	0	0	0	1	21.2	17	15	13	4	1	20	17	9	0	.215
Newman, Chandler	0	2	12.27	9	0	0	0	0	7.1	2	12	10	0	4	16	6	13	0	.087
Overton, Dillon	0	0	0.00	1	1	0	0	0	3.0	3	0	0	0	0	0	3	0	0	.273
Perez, Blinger	0	0	0.00	. 1	0	0	0	0	1.0	0	0	0	0	0	0	_ 1	0	0	.000
Quijada, Hazahel	2	3	2.59	15	0	0	0	0	24.1	12	11	7	0	0	14	34	7	0	.146
Rodriguez, Hansel	0	0	0.00	2	0	0	0	0	2.0	.0	0	0	0	0	1	3	0	0	.000
Sexton, Danny	2	0	1.00	9	0	0	0	2	18.0	17	2	2	0	1	3	13	1	0	.262
Shelton, Trent	4	3	2.81	14	1	0	0	0	32.0	30	10	10	1	0	5	40	5	0	.244
Taccolini, Dominic	1	1	5.51	11	1	0	0	0	16.1	19	10	10	1	2	3	19	6	1	.311
Vela, Noel	1	4	4.19	11	7	0	0	0	34.1	43	32	16	3	0	22	41	12	0	.307
Weathers, Ryan	0	2	3.86	4	4	0	0	0	9.1	8	8	4	2	1_	3	9	1	0	.211
TEAM TOTAL	26	30	4.10	56	56	0	5	7	481.0	429	273	219	22	31	224	536	127	3	.239



VINNY LOPEZ MANAGER



AARON LEVIN MANAGER



PITCHING COACH



**JOHN HALAMA** PITCHING COACH



**RAUL GONZALEZ** HITTING COACH



**JONATHAN MEYER** FIELDING COACH



**SUNG HEON HONG** FIELDING COACH

## **2019 AZL SUPPORT STAFF**



**MARITZA CASTRO** ATHLETIC TRAINER



**JORDAN LIGHT** ATHLETIC TRAINER



ERIC WOOD
ASSISTANT STRENGTH & CONDITIONING COORDINATOR



**JUSTIN SEYLER** ATHLETIC TRAINER



**BEN LOFTIS** STRENGTH COACH

## NOT PICTURED

**JED MORRIS** HITTING COACH



## **DOMINICAN SUMMER LEAGUE PADRES**



DOMINICAN SUMMER LEAGUE (ROOKIE)

**2018 RECORD:** 37-35 (.514) **2018 FINISH:** 8th **PHONE:** 809-685-5000 **FAX:** 809-730-1600

BALLPARK INFO: Padres Dominican Republic Baseball Park Najayo, San Cristobal Dominican Republic

			2018	DON	IINIC	ANI	PAD	RES	BAT	TING	STA	TIST	ICS						
PLAYER	AVG	G	AB	R	Н	2B	3B	HR	RBI	SAC	SF	HBP	ВВ	so	SB	cs	OBP	SLG	Е
Antunez, Adrian	.169	61	213	39	36	10	4	1	21	1	1	9	37	81	11	8	.315	.268	3
Arias, Andelson	.091	7	22	1	2	0	0	0	0	0	0	0	3	13	0	0	.200	.091	0
Batista, Carlos	.100	13	40	4	4	0	0	0	0	1	0	2	5	17	0	0	.234	.100	0
De La Cruz, Julio	.211	28	95	8	20	1	0	0	10	0	0	1	12	26	2	0	.306	.221	5
Echavarria, Vladimir	.205	60	176	32	36	7	2	2	20	1	1	8	55	70	16	8	.413	.301	21
Garcia, Juan	.093	34	86	14	8	2	0	1	7	0	1	8	20	52	3	2	.313	.151	7
Guerra, Emmanuel	.221	57	195	42	43	11	1	7	34	0	2	10	44	77	4	0	.386	.395	5
Heredia, Cristian	.240	54	200	27	48	9	0	4	24	0	0	1	26	63	1	3	.330	.345	1
Morales, Yanger	.190	30	79	13	15	3	0	0	10	0	3	9	18	28	1	0	.385	.228	3
Nova, Victor	.197	38	117	21	23	3	1	2	17	0	3	1	33	30	7	2	.370	.291	6
Paez, Luis	.256	60	227	42	58	6	1	0	20	0	0	3	50	32	11	9	.396	.291	9
Perez, Junior	.176	61	204	26	36	6	2	3	26	0	2	4	53	80	12	5	.354	.270	2
Polanco, Matias	.260	30	100	7	26	2	0	0	17	0	3	0	15	25	2	1	.347	.280	3
Santana, Yeison	.258	36	132	23	34	1	5	0	25	0	5	3	33	30	5	5	.405	.341	16
Torres, Bryan	.226	54	199	30	45	6	0	0	24	1	4	2	34	35	9	3	.339	.256	12
Valenzuela, Brandon	.253	54	198	34	50	7	2	1	27	0	3	3	39	59	2	1	.379	.323	4
TEAM TOTAL	.212	72	2283	363	484	74	18	21	282	4	28	64	477	718	86	47	.359	.288	114

				201	8 DC	MINI	CAN F	ADF	RES PIT	CHIN	G ST	ATIS	TICS	5					
PLAYER	W	L	ERA	G	GS	CG	SHO	sv	IP	Н	R	ER	HR	НВ	ВВ	so	WP	BK	AVG
Asencio, Eudi	4	2	4.50	15	12	0	0	0	52.0	54	36	26	1	5	30	50	11	1	.260
Batista, Bryan	0	2	8.10	14	0	0	0	0	13.1	9	19	12	0	0	28	11	10	0	.176
Carrizoza, Sergio	4	2	1.85	16	2	0	0	1	43.2	30	17	9	1	5	18	42	11	0	.189
Castaneda, Alfredo	2	2	4.00	14	0	0	0	0	18.0	10	11	8	0	2	13	17	6	0	.152
Cisneros, Jesus	2	2	4.38	11	3	0	0	0	24.2	22	21	12	1	6	13	24	9	1	.218
Contreras, Efrain	0	0	1.40	5	3	0	0	1	19.1	12	4	3	1	1	3	25	1	0	.171
Garcia, Jeferson	0	0	2.00	3	1	0	0	0	9.0	6	2	2	0	0	2	15	2	0	.176
Garcia, Jose	1	1	2.17	17	1	0	0	5	29.0	17	8	7	2	2	5	31	5	0	.168
Geraldo, Jose	1	0	4.74	16	0	0	0	1	19.0	17	11	10	1	1	7	18	1	1	.239
Gonzalez, Cesar	1	3	7.20	17	0	0	0	2	20.0	23	19	16	4	1	10	21	8	0	.284
Gonzalez, Jesus	4	2	2.20	13	7	0	0	0	49.0	43	17	12	1	2	7	45	6	0	.231
Guarate, Carlos	1	1	2.33	8	4	0	0	0	27.0	21	11	7	1	1	7	20	1	0	.219
Leo, Jorge	4	4	2.43	22	0	0	0	4	29.2	28	14	8	0	2	3	27	1	1	.257
Martinez, Edgar	2	2	2.01	13	5	0	0	1	49.1	47	13	11	2	1	14	40	1	0	.254
Mundo, Alan	2	4	6.09	16	4	0	0	0	34.0	37	27	23	4	2	24	29	11	0	.278
Partida, Manuel	2	4	2.31	13	12	0	0	0	58.1	48	20	15	0	1	11	58	5	0	.220
Rios, Nick	2	0	0.64	11	0	0	0	0	14.0	6	1	1	0	0	8	16	2	0	.136
Rodriguez, Mauricio	2	1	2.70	13	9	0	0	0	50.0	50	27	15	4	6	15	35	3	1	.263
Rondon, Miguel	2	1	2.52	13	9	0	0	0	50.0	39	19	14	0	3	12	50	7	0	.209
Sosa, Heriberto	1	2	5.70	16	0	0	0	1	23.2	22	19	15	1	5	14	26	9	0	.242
TEAM TOTAL	37	35	3.21	72	72	0	8	16	633.0	541	316	226	24	46	244	600	110	5	.227

# SCOUTING & PLAYER

# **SCOUTING & PLAYER DEVELOPMENT**

## 2019 DOMINICAN PADRES COACHING STAFF



NELSON CRUZ PITCHING COACH



JACKSON QUEZADA PITCHING COACH



JHONALDO POZO COACH



EDINSON RINCON COACH



OSCAR ORENGO ATHLETIC TRAINER

## NOT PICTURED

MIGUEL DEL CASTILLO MANAGER YUNIR GARCIA
HITTING COACH

WILFRI DE LA CRUZ COACH DON DONOHUE
STRENGTH & CONDITIONING COACH

JUAN SALGADO
ASSISTANT STRENGTH &
CONDITIONING COACH

JAIRO GARCIA ASSISTANT ATHLETIC TRAINER



## PADRES DOMINICAN REPUBLIC BASEBALL PARK

The San Diego Padres set new standards for Major League Baseball training facilities with their state-of-the-art Dominican Republic Baseball Park in Najayo, San Cristobal.

Officially opened on April 30, 2008, the complex serves as the hub of the Padres' Latin American operations where international players live and train year-round. The complex is also the home of the Dominican Summer League Padres. It served as the host location for the 2013 Padres' Instructional League.

The facility boasts two regulation-size playing fields and a half field, batting tunnels, covered pitching mounds, and a clubhouse containing Major League-caliber weight and training rooms. In addition, the complex has housing for over 60 players as well as managers and coaches and includes a kitchen and dining facilities. In an effort to create the ultimate facility, the Padres have incorporated on-site classrooms, a library and computer learning centers and have established a first-rate player education program.

In conjunction with the construction of its Dominican Republic Baseball Park, the Padres have pioneered a community outreach program aimed at improving the quality of basic public education in the Dominican Republic. The Padres have partnered with SDSU, UCSD, SurFuturo, USAID and the American Chamber of Commerce Dominican Republic to improve four local community schools and incorporate afterschool programs for students.

Location: Najayo, San Cristobal, Dominican Republic Design: HOK Sport

Local Architect: Jose Mella Febles & Assoc., S.A. Construction Management: RALCO Construction Management

Contractors: Ing. Cristian Ciccone y Asociados, C. Por A. Gross Sq. Footage: 15 acres (653,400 square feet)

#### Features:

- Two regulation-size playing fields
- One half field
- Batting tunnels
- 20,000 sq. ft. clubhouse
- 18,000 sq. ft. players residence
  5,000 sq. ft. managers/coaches residence
- Administrative offices
- Weight and training rooms
- Dining hall
- Classrooms









		201	B FIRST	Γ-YEAR	PLAYE	R DRAFT								
RD.	PLAYER	POS.	B/T	HT	WT	SCHOOL								
1.	Ryan Weathers	LHP	6-2	210	R/L	Loretto High School (Tenn.)								
CBA	Xavier Edwards	SS	5-10	155	R/R	North Broward Prep. High School (Fl.)								
CBB	Grant Little	OF	6-1	185	R/R	Texas Tech University								
3.	Owen Miller	SS	6-0	190	R/R	Illinois State University								
4.	Dylan Coleman	RHP	6-5	215	R/R	Missouri State University								
5.	Dwanya Williams-Sutton	OF	6-2	215	R/R	East Carolina University								
6.	Alexuan Vega	LHP	6-2	160	L/L	Leonides Morales Rodriguez HS (Puerto Rico)								
7.	Jawuan Harris	OF	5-9	195	R/R	Rutgers University								
8.	Steven Wilson	RHP	6-3	185	R/R	Santa Clara University								
9.	Luke Becker	2B	5-11	190	S/R	University of Kentucky								
10.	Jose Quezada	RHP	5-9	175	R/R	Texas Tech University								
11.	Nick Gatewood	С	6-1	190	L/R	Georgia State University								
12.	Sean Guilbe	2B	6-1	190	R/R	Muhlenberg High School (Pa.)								
13.	Antoine Kelly	LHP	6-5	175	L/L	Maine East High School (III.)								
14.	Erik Sabrowski	LHP	6-4	235	R/L	Cloud County Community College (Kan.)								
15.	Nick Thwaits RHP 6-2 195 R/R Fort Recovery High School (Ohio) Michael Curry C 6-1 212 R/R University of Georgia													
16.	Michael Curry	С	6-1	212	R/R	University of Georgia								
17.	Hazahel Quijada	LHP	6-2	185	L/L	University of California, Riverside								
18.	Dylan Smith	RHP	6-2	155	R/R	Stafford High School (Tx.)								
19.	Ian Villers	RHP	6-5	235	R/R	Northgate High School (Ca.)								
20.	Reiss Knehr	RHP	6-2	205	L/R	Fordham University (N.Y.)								
21.	Mason Fox	OF	6-2	170	R/R	Gardner-Webb University (N.C.)								
22.	Payton Smith	OF	6-5	225	R/R	Strom Thurmond High School (S.C.)								
23.	Nelson Alvarez	RHP	6-6	230	R/R	Miami Dade C.C. South (Fl.)								
24.	Pavin Parks	3B	6-1	200	L/R	Kent State University (Ohio)								
25.	Lee Solomon	2B	5-10	202	R/R	Lipscomb University (Tenn.)								
26.	Tyler Mortensen	LHP	6-4	205	L/L	Davis Senior High School (Ca.)								
27.	Gabe Mosser	RHP	6-4	179	R/R	Shippensburg University (Pa.)								
28.	Jake Plastiak	3B	6-3	200	S/R	Victor J. Andrew High School (III.)								
29.	William Duncan	RHP	6-4	200	R/R	Richardson High School (Tx.)								
30.	Cullen Dana	LHP	6-4	210	S/L	Seton Hall University (N.J.)								
31.	Jake Sims	RHP	6-2	215	L/R	St. Leo University (Ca.)								
32.	Cody Tyler	LHP	6-0	180	L/L	Wichita State University (Kan.)								
33.	Rainier Aguilar	С	5-11	200	R/R	University of Redlands (Ca.)								
34.	George Arias	RHP	5-11	165	R/R	Tucson High Magnet School (Az.)								
35.	Jake Pfennigs	RHP	6-6	190	R/R	Post Falls High School (Idaho)								
36.	Will Freeman	RHP	6-2	210	R/R	Jones County Junior College (Miss.)								
37.	Ben Abram	RHP	6-7	210	R/R	Georgetown District H.S. (Ontario, Canada)								
38.														
39.	Seth Mayberry	RHP	6-3	195	R/R	Dinwiddie County Senior High School (Va.)								
40.	Michael Knorr	RHP	6-6	215	R/R	Carlsbad High School (Ca.)								
		2010	NON-DRA	ETEN ED	DEE AGEN	IT SIGNINGS								

	2018 NON-DRAFTED FREE AGENT SIGNINGS											
N/A	Felix Minjarez	RHP	6-2	216	R/R	University of Redlands (Ca.)						
N/A	Trent Shelton	LHP	6-4	205	L/L	Cal Poly, San Luis Obispo						

Players in  $\boldsymbol{bold}$  signed or agreed to terms



		ALL-IIM	E FIRST R	OUND DK	AFT FICK	.3	
/EAR	MONTH	PLAYER	POS.	YEAR	MONTH	PLAYER	POS
969	June	Randy Elliott	OF-INF	1994	June	<b>Dustin Hermanson</b>	RHP
970	Jan.	John Scott	OF	1995	June	Ben Davis	С
	June	Mike Ivie	С	1996	June	Matt Halloran	INF
971	Jan.	Dave Hilton	INF	1997	June	Kevin Nicholson	INF
		*John Grubb	OF	1998	June	Sean Burroughs	INF
	June	Jay Franklin	RHP	1999	June	Vince Faison	OF
972	Jan.	Cliff Butcher	RHP			Gerik Baxter	RHP
		*Rich Troedson	LHP			Omar Ortiz	RHP
	June	Dave Roberts	INF	2000	June	Mark Phillips	LHP
973	Jan.	Dave Wehrmeister	RHP	2001	June	Jake Gautreau	INF
	June	Dave Winfield	OF	2002	June	Khalil Greene	INF
974	Jan.	Tucker Ashford	INF	2003	June	Tim Stauffer	RHP
	June	Bill Almon	INF	2004	June	Matt Bush	INF
975	Jan.	Gene Richards	OF	2005	June	Cesar Carrillo	RHP
		*Juan Eichelberger	RHP			*Cesar Ramos	LHP
	June	Mike Lentz	LHP	2006	June	Matt Antonelli	INF
976	Jan.	Keith Miller	С			*Kyler Burke	OF
		Bob Shirley	LHP	2007	June	Nick Schmidt	LHP
	June	Bob Owchinko	LHP			* Kellen Kulbacki	OF
977	Jan.	Kevin Chapman	RHP			* Drew Cumberland	SS
	June	Brian Greer	OF			* Mitch Canham	C
978	Jan.	Don Johnson	LHP			* Cory Luebke	LHP
0.0	June	Andy Hawkins	RHP			* Daniel Payne	OF
979	Jan.	John Stevenson	INF	2008	June	Allan Dykstra	INF
010	June	Joe Lansford	INF	2000	ounc	*Jaff Decker	OF
	ounc	Bob Geren	C			* Logan Forsythe	INF
980	Jan.	Ricky McMullen	INF	2009	June	Donavan Tate	OF
000	June	Jeff Pyburn	OF	2010	June	# Karsten Whitson	RHP
981	June	Kevin McReynolds	OF	2011	June	Cory Spangenberg	INF
301	Julic	Frank Castro	C	2011	Julic	Joe Ross	RHP
982	Jan.	*Scott Parsons	RHP			*Michael Kelly	RHF
302	June	Jimmy Jones	RHP			*# Brett Austin	C
	Julie	*Kevin Towers	RHP			*Jace Peterson	INF
983	June	Ray Hayward	LHP	2012	June	Max Fried	LHP
903	June	*Craig Reid	INF	2012	June	*Zach Eflin	RHF
984	Jan.	Larry Martin	OF			*Travis Jankowski	OF
304	Jan.	*Randell Byers	<b>OF</b>			*Walker Weickel	RHF
	June	Shane Mack	OF	2013	June	Hunter Renfroe	OF
	June	*Robert Grandstaff	INF	2013	June	Trea Turner	SS
005	June		INF	2014	June	None	33
985 986	June Jan.	Joey Cora	RHP	2015	June	Cal Quantrill	RHF
900	Jan.	Doug Brocail	LHP	2016	June	Hudson Potts	INF
	lean a	*Brian Harrison					
	June	Thomas Howard	OF	2017	luna	Eric Lauer	LHP
007	la	*Pete Roberts	LHP	2017	June	MacKenzie Gore	LHP
987	June	Kevin Garner	RHP	2018	June	Ryan Weathers	LHP
988	June	Andy Benes	RHP				
989	June	None					
990	June	Robbie Beckett	LHP				
991	June	Joey Hamilton	RHP		in the Seconda	ary Phase	
992	June	None		# Did not			
993	June	Derrek Lee	INF	Players in	blue reached	the Majors with the Padres	

#### **OVERALL #1 DRAFT SELECTIONS TO APPEAR WITH THE PADRES** Since the Padres first season in 1969, the franchise has seen a total of eight No. 1 overall draft choices play in a Padres uniform. DRAFT **PLAYER ORIGINAL TEAM** YEARS WITH PADRES 1970 Mike Ivie (1B) San Diego 1971, 1974-1977 San Diego 1972 Dave Roberts (3B) 1972-75, 1977-78 1974 Bill Almon (INF) San Diego 1974-1979 1984 Shawn Abner (OF) New York-NL 1987-1991 1988 Andy Benes (RHP) San Diego 1989-1995 1992 Phil Nevin (INF) Houston 1999-2005 2000 Adrian Gonzalez (1B) Florida 2006-2010 2005 Justin Upton (LF) 2015 Arizona

# PADRES AFFILIATE HISTORY

	ALL-TIME PADRES T	RIPLE-A AFF	LIATES	
1969 Omaha 1970 Salt Lake City 1971-82 Honolulu 1983-2000 Las Vegas	American Association Pacific Coast League Pacific Coast League Pacific Coast League	2001-10 2011-13 2014-	Portland Tucson El Paso	Pacific Coast League Pacific Coast League Pacific Coast League

ALL-TIME PADRES DOUBLE-A AFFILIATES										
1969 1972-75 1976-82 1983-86	Elmira Alexandria Amarillo Beaumont	Eastern League Texas League Texas League Texas League	1987-94 1995-96 1997-2006 2007-2018 2019-	Wichita Memphis Mobile San Antonio Amarillo	Texas League Southern League Southern League Texas League Texas League					

	ALL-TIME PADRES									
HIGH-A AFFILIATES										
1969 1970-71 1972 1975-87 1981-83 1983-94 1988-90 1991-92 1993-2000 2001-	Key West Lodi Kinston Reno Salem Miami Riverside High Desert Rancho Cuc. Lake Elsinore	Florida State League California League Carolina League California League Carolina League Florida State League California League California League California League California League California League California League								

ALL-TIME PADRES LOW-A AFFILIATES									
1985-92	Charleston	South Atlantic League							
1989-94	Waterloo	Midwest League							
1993-99	Clinton	Midwest League							
1999-	Fort Wayne	Midwest League							

	ALL-TIME PAI SHORT-A AFFIL	
1969-70 1970-72 1973-82 1980 1983-94 2001-14 2015-	Elmira Tri Cities Walla Walla Grays Harbor Spokane Eugene Tri-City	Eastern League Northwest League Northwest League Northwest League Northwest League Northwest League

ALL-TIME PADRES Rookie Affiliates										
1969	Salt Lake City	Pioneer League								
1981	Bradenton	Gulf Coast League								
1982	Sarasota	Gulf Coast League								
1989-92	Scottsdale	Arizona Rookie League								
1993-2000	Peoria	Arizona Rookie League								
1995-2003	Idaho Falls	Pioneer League								
2004-	Peoria	Arizona Rookie League								
2017-	Peoria 2	Arizona Rookie League								

# NOTES

	20	19 MINOR	LEAGUE	PLAYERS		
ACEVEDO, ANGEL						RHP
HT: 6-1 WT: 180 BORN: 9/19/98 in Calabozo, VE HOW ACQUIRED: Signed as an	B/T: R/I				HOMETOWN: Cala OPENING DAY AC SIGNED BY: Yfrain	<b>3E</b> : 20
YR         CLUB         W-L           2016         DSL Padres (R)         4-2           2017         AZL Padres (R)         0-2           2018         Lake Elsinore (A)         0-1           Tri-City (A)         4-3           Minor League Totals         8-8	2.86 13 9.98 14 5.06 1 3.88 12 4.82 40	GS         CG         SHO           7         0         0           3         0         0           1         0         0           11         0         0           22         0         0	SV IF 1 50.1 0 30.2 0 5.1 0 65.0 1 151.1	1 61 23 1 2 55 43 3 1 5 3 0 55 30 2	R         HR         HB         BB           6         2         3         18           14         4         1         13           3         2         1         2           8         1         3         16           1         9         8         49	SO         WP         BK         AVG           33         7         0         .293           25         7         0         .379           3         0         0         .278           54         2         1         .223           115         16         1         .285
AGUILAR, RAINIER  HT: 5-11 WT: 200  BORN: 7/4/96 in Loma Linda, C/HIGH SCHOOL: San Gorgonio HOW ACQUIRED: Signed as a 3	High School (CA)	)	First-Year Pla	yer Draft	HOMETOWN: Lon OPENING DAY AC COLLEGE: Univer SIGNED BY: Jeff S	SE: 22 sity of Redlands (CA)
YR CLUB AVG 2018 AZL Padres 1 (R) .174	<b>G AB R</b> 9 23 1			SH SF HP 0 2 1	BB SO SB 3 14 0	CS OBP SLG E 0 .276 .174 3
ALARCON, KELVIN						INF
HT: 6-1 WT: 155 BORN: 3/6/99 in Villa de Cura, V HOW ACQUIRED: Signed as an					HOMETOWN: Villa OPENING DAY AC SIGNED BY: Luis	a de Cura, VE <b>SE</b> : 20
YR         CLUB         AVG           2016         DSL Padres (R)         .254           2017         AZL Padres 2 (R)         .202           2018         Tri-City (A)         .173           Minor League Totals         .210	G         AB         R           58         169         34           35         119         21           52         173         22           145         461         77	43 4 2 24 2 0 2 30 5 2	0 19 1 17 2 0 13	SH         SF         HP           3         0         2           0         1         3           1         1         1           4         2         6	BB         SO         SB           58         43         16           23         28         0           14         53         2           95         124         18	CS         OBP         SLG         E           4         .450         .290         12           1         .342         .244         5           2         .238         .225         10           7         .351         .254         27
ALCANTARA, JONATH	AN					RHP
HT: 6-4 WT: 175 BORN: 9/16/01 in Puerto Plata, I HOW ACQUIRED: Signed as an					HOMETOWN: Pue OPENING DAY AC	<b>SE</b> : 17
		3			SIGNED BY: Alvin	Duran (Padres)
ALMANZAR, LUIS					SIGNED BY: Alvin	Duran (Padres)
ALMANZAR, LUIS HT: 6-0 WT: 180 BORN: 11/1/99 in Santo Doming HOW ACQUIRED: Signed as a in	<b>B/T:</b> R/I o, DR	R	SIG	GNED BY: Felix F	HOMETOWN: San	INF ato Domingo, DR
HT: 6-0 WT: 180 BORN: 11/1/99 in Santo Doming HOW ACQUIRED: Signed as a ii  YR CLUB AVG 2017 Tri-City (A) 230 2018 AZL Padres 1 (R) .211 Fort Wayne (A) .176	<b>B/T:</b> R/I o, DR	agent: 7/2/16  2 H 2B 3E 6 60 10 10 10 10 10 10 10 10 10 10 10 10 10	HR RBI 2 21 0 0 4 0 2 16	GNED BY: Felix F  SH SF HP  0 1 1 0 1 0 0 3 2 0 5 3	HOMETOWN: San	INF ato Domingo, DR BE: 19
HT: 6-0 WT: 180 BORN: 11/1/99 in Santo Doming HOW ACQUIRED: Signed as a ii  YR CLUB AVG 2017 Tri-City (A) 230 2018 AZL Padres 1 (R) .211 Fort Wayne (A) .176	B/T: R/I o, DR nternational free G AB R 67 261 3 15 57 8 63 221 27	agent: 7/2/16  2 H 2B 3E 6 60 10 10 10 10 10 10 10 10 10 10 10 10 10	HR RBI 2 21 0 4 0 2 16	SH         SF         HP           0         1         1           0         1         0           0         3         2	HOMETOWN: San OPENING DAY AG eliz, Alvin Duran, Tro BB SO SB 25 85 10 5 9 3 23 79 3	INF ato Domingo, DR SE: 19 evor Schumm (Padres) CS OBP SLG E 5 .299 .299 23 0 .270 .228 5 2 .257 .249 20
HT: 6-0 WT: 180 BORN: 11/1/99 in Santo Doming HOW ACQUIRED: Signed as a i  YR CLUB AVG 2017 Tri-City (A) .230 2018 AZL Padres 1 (R) .211 Fort Wayne (A) .176 Minor League Totals .206  ANDERSON, KOREY HT: 6-2 WT: 205 BORN: 9/11/94 in Snellville, GA HIGH SCHOOL: Grayson High S	B/T: R/I o, DR nternational free  G AB R 67 261 36 15 57 9 63 221 27 145 539 72  B/T: R/I School (GA)	R agent: 7/2/16  R H 2B 3E 6 60 10 0 12 1 0 7 39 10 0 2 111 21	HR RBI 2 21 0 4 0 2 16	SH         SF         HP           0         1         1           0         1         0           0         3         2	HOMETOWN: San OPENING DAY AG eliz, Alvin Duran, Tro BB SO SB 25 85 10 5 9 3 23 79 3	INF to Domingo, DR 3E: 19 evor Schumm (Padres) CS OBP SLG E 5 299 299 23 0 270 228 5 2 257 249 20 7 278 271 48 RHP  yson, GA
HT: 6-0 WT: 180 BORN: 11/1/99 in Santo Doming HOW ACQUIRED: Signed as a i  YR CLUB AVG 2017 Tri-City (A) 230 2018 AZL Padres 1 (R) .211 Fort Wayne (A) .176 Minor League Totals .206  ANDERSON, KOREY HT: 6-2 WT: 205 BORN: 9/11/94 in Snellville, GA	B/T: R/I o, DR nternational free  G AB R 67 261 36 15 57 9 63 221 27 145 539 72  B/T: R/I School (GA)	R agent: 7/2/16  R H 2B 3E 6 60 10 0 12 1 0 7 39 10 0 2 111 21	HR RBI 2 21 0 4 0 2 16	SH SF HP  0 1 1 0 0 3 2 0 5 3  P H R E 0 16 12 1 0 18 7 1 3 1 1 8 3	HOMETOWN: San OPENING DAY AC eliz, Alvin Duran, Tru BB SO SB 25 85 10 5 9 3 23 79 3 53 173 16  HOMETOWN: Gra OPENING DAY AC COLLEGE: Weste	INF to Domingo, DR 3E: 19 evor Schumm (Padres) CS OBP SLG E 5 299 299 23 0 270 228 5 2 257 249 20 7 278 271 48 RHP  yson, GA
HT: 6-0 WT: 180 BORN: 11/1/99 in Santo Doming HOW ACQUIRED: Signed as a i YR CLUB AVG 2017 Tri-City (A) .230 2018 AZL Padres 1 (R) .211 Fort Wayne (A) .176 Minor League Totals .206  ANDERSON, KOREY HT: 6-2 WT: 205 BORN: 9/11/94 in Snellville, GA HIGH SCHOOL: Grayson High S HOW ACQUIRED: Signed as a r YR CLUB W-L 2017 AZL Padres 1 (R) 0-1 2018 Lake Elsinore (A) 0-0 Tri-City (A) 0-1 AZL Padres 2 (R) 1-0 Fort Wayne (A) 2-0	B/T: R// o, DR nternational free  G AB R 67 261 35 7 9 63 221 27 145 539 72  B/T: R// School (GA) non-drafted free a  ERA G 5.82 12 4.05 5 2.84 12 2.70 1 3.24 5	agent: 7/2/16  R H 2B 3E 6 60 10 12 1 1 7 39 10 0 2 1111 21  R  agent: 7/17/17  GS CG SHO 0 0 0 0 0 0 0 0 0 0 0 0 0 0 0 0 0 0 0 0 0 0 0 0 0 0 0 0 0 0 0 0 0 0	SV IF 1 17.0 0 3.1 0 3.1 0 4 41	SH SF HP  0 1 1 0 0 3 2 0 5 3  P H R E 0 16 12 1 0 18 7 1 3 1 1 8 3	HOMETOWN: San OPENING DAY AC eliz, Alvin Duran, Tro BB SO SB 25 85 10 5 9 3 23 79 3 53 173 16  HOMETOWN: Grac OPENING DAY AC COLLEGE: Weste  R HR HB BB 11 1 2 6 3 1 2 2 3 3 1 0 0 0 0 3 1 0 0 3	INF  Into Domingo, DR  SE: 19  Every Schumm (Padres)  CS OBP SLG E  5 299 299 233  0 270 228 5  2 257 249 20  7 278 .271 48  RHP  INF  INF  INF  INF  INF  INF  INF  IN
HT: 6-0 WT: 180 BORN: 11/1/99 in Santo Doming HOW ACQUIRED: Signed as a in Santo Doming HOW ACQUIRED: Signed as a in Santo Doming Tri-City (A) 230 2018 AZL Padres 1 (R) 211 Fort Wayne (A) 1.76 Minor League Totals 206  ANDERSON, KOREY HT: 6-2 WT: 205 BORN: 9/11/94 in Snellville, GA HIGH SCHOOL: Grayson High SCHOOL: Grayson High SCHOOL: Signed as a recommendation of the School Commendation of the S	B/T: R/I o, DR nternational free G AB R 67 261 357 9 63 221 27 145 539 72  B/T: R/I School (GA) non-drafted free a ERA G 5.82 12 4.05 5 2.84 12 2.70 1 3.24 5 3.98 35	R agent: 7/2/16  R H 2B 3E 6 60 10 12 1 1 12 1 1 21 1 21 1 21 1 21 1 2	SV IF 1 17.0 0 3.1 0 3.1 0 4 41	SH SF HP  0 1 1 0 0 3 2 0 5 3  P H R E 0 16 12 1 2 7 3 1 8 7 1 8 3 1 52 26 2	HOMETOWN: San OPENING DAY AC eliz, Alvin Duran, Tri BB SO SB 25 85 10 5 9 3 23 79 3 53 173 16  HOMETOWN: Grac OPENING DAY AC COLLEGE: Weste  R HR HB BB 11 1 2 6 3 1 2 2 6 2 3 3 1 0 3 3 1 0 3 4 5 7 14  HOMETOWN: Higo OPENING DAY AC	INF  to Domingo, DR  SE: 19 ever Schumm (Padres)  CS OBP SLG E  5 299 299 29  7 278 .271 48  RHP  yson, GA  SE: 24 rn Carolina (NC)  SO WP BK AVG  19 2 0 .232 9 0 0 .280 29 3 0 .281 6 0 0 .250 67 5 0 .249  INF  uey, DR

HOMETOWN: Paramo Tucani, VE HT: 6-3 **WT**: 195 B/T: R/R BORN: 1/17/99 in Paramo Tucuni, VE **OPENING DAY AGE: 20** HOW ACQUIRED: Signed as an international free agent: 7/2/16 SIGNED BY: Yfrain Linares (Padres) ΗР OBP CLUB AVG 2B 3B HR RBI SH SF ВВ so SB cs SLG **E** 2017 DSL Padres (R) .182 37 121 51 .268 .273 2018 DSL Padres (R) Minor League Totals .169 .268 54

ANTUNEZ, NEIFI INF

WT: 160 BORN: 4/21/02 in Rio Tucani, VE HOW ACQUIRED: Signed as an international free agent: 7/2/18

HT: 5-10

HOMETOWN: Rio Tucani, VE OPENING DAY AGE: 16 SIGNED BY: Yfrain Linares & Victor Magdaleno (Padres)

B/T: R/R



AQUINO, CHARLIS INF HOMETOWN: San Cristobal, DR B/T: R/R BORN: 11/18/01 in San Cristobal, DR **OPENING DAY AGE: 17** HOW ACQUIRED: Signed as an international free agent: 7/2/18 SIGNED BY: Chris Kemp & Jake Koenig (Padres) C ARIAS, ANDELSON HT: 6-1 WT: 170 B/T: S/R HOMETOWN: Bani, DR BORN: 6/14/00 in Bani, DR **OPENING DAY AGE: 18** HOW ACQUIRED: Signed as an international free agent: 7/2/17 SIGNED BY: Felix Feliz & Alvin Duran (Padres) YR CLUB 2018 DSL Padres (R) RBI HR SH HP OBP 091 200 ARIAS, GABRIEL INF HT: 6-1 WT: 187 B/T: R/R HOMETOWN: Araqua, VE BORN: 2/27/00 in Aragua, VE **OPENING DAY AGE: 19** HOW ACQUIRED: Signed as an international free agent: 7/2/16 SIGNED BY: Chris Kemp, Yfrain Linares, Trevor Schumm (Padres) BB OBF Fort Wayne (A) AZL Padres 2 (R) .275 37 153 18 42 3 0 13 3 10 51 6 329 353 10 2018 Fort Wayne (A) Minor League Totals .302 670 166 80 53 ARIAS, LUARBERT RHP WT: 176 B/T: R/R HOMETOWN: Aragua, VE BORN: 12/12/00 in Aragua, VE **OPENING DAY AĞE:** 18 HOW ACQUIRED: Signed as an international free agent: 7/2/17 SIGNED BY: Yfrain Linares, Trevor Schumm, Luis Prieto (Padres) YR CLUB 2018 AZL Padres 1 (R) so **ASENCIO, EUDI** RHP HT: 6-1 WT: 170 B/T: R/R HOMETOWN: San Cristobal, DR BORN: 6/18/99 in San Cristobal, DR **OPENING DAY AGE: 19** HOW ACQUIRED: Signed as an international free agent: 7/2/17 SIGNED BY: Felix Feliz & Alvin Duran (Padres) sv ВВ WP BK AVG ERA GS CG SHO HB 2018 DSL Padres (R) 4.50 36 30 50 ASHBECK, ELLIOT RHP HT: 6-3 WT: 215 B/T: L/R HOMETOWN: Marshfield, WI BORN: 11/16/93 in Marshfield, WI **OPENING DAY AGE: 26** HIGH SCHOOL: Marshfield High School (WI) COLLEGE: Bradley (IL) HOW ACQUIRED: Signed as a 16th-round selection in the 2015 First-Year Player Draft SIGNED BY: Jeff Stewart (Padres) GS CG SHO S٧ HB BB WP BK AVG AZL Padres (R) 2-0 3.51 16 2016 Lake Elsinore (A) 0-1 0.00 0 3.1 0 0 0 .182 Fort Wayne (A) 2-1 1.71 6 0 n 21.0 10 1 n 0 2 15 0 0 .143 AZL Padres (R) 1-1 2017 0.00 0 n Ω 42 2 3 0 0 111 0-0 1.69 ŏ Ŏ 10.2 2 ō ŏ Tri-City (A) 0 2 13 0 .179 AZL Padres 2 (R 0-0 3.0 ō Ŏ 0.00 n .182 Lake Elsinore (A) 4-2 2.44 35 n 0 n 66.1 44 19 18 3 15 60 5 .191 2018 San Antonio (AA Minor League Totals 7 50 18 10 346 2.70 .208 146.2 111 51 0E **ASUNCION, LUIS** HOMETOWN: Santo Domingo, DR HT: 6-4 WT: 205 BORN: 2/27/97 in Santo Domingo, DR **OPENING DAY AGE: 22** HOW ACQUIRED: Signed as an international free agent: 11/1/13 SIGNED BY: Felix Feliz (Padres) OBP 2014 DSL Padres (R 135 26 54 104 196 3 DSL Padres (R) 366 2015 236 216 25 51 3 4 31 n 2 6 20 72 316 2016 Tri-City (A) .241 58 199 21 48 i2 Ŏ 21 ŏ 21 Ó .335 .317 54 2017 Tri-City (A) 267 66 36 68 14 66 6 .319 3 Tri-City (A 58 239 .287 1011 10 Minor League Totals 267 23 354 AVILA, MANUEL RHP HT: 5-11 HOMETOWN: Guarico. VE WT: 160 B/T: R/R BORN: 1/27/01 in Guarico, VE **OPENING DAY AGE: 18** HOW ACQUIRED: Signed as an international free agent: 7/2/18 SIGNED BY: Yfrain Linares (Padres)

RΔ	CHA	P I	VKE																			RH	P
HT: 6-			WT	: 205 d, IL		B/T	: R/R													eaton, SE: 23		IXII	
						School ound se		n in t	he 20	16 Fi	rst-Ye	ar Play	er Dr	aft							onsin- ier (Pa		
YR 2016 2017 2018 Minor	Fort V AZL F AZL F Fort V Lake	Elsino Padres Vayne Padres Padres Vayne Elsino Intonic	(R) (A) 1 (R) 2 (R) (A) re (A)	W-L 1-0 1-2 0-0 1-0 0-0 4-1 2-2 3-7	3.60 3.45 0.00 1.00 2.25 4.06 1.91 5.59	5 10 5 10 6 5 7 7 8 7 9 20	1 0 1 5 1 7	5 0 5 0 0 1 6 4 14	0 0 0 0 0 0 0 0 0	0 0 0 0 0 0 0	5V 1 0 0 0 0 0 1 1 1	5.1 28.3 3.1 9.1 4.1 37.3 28. 87.1 <b>202.</b> 3	0 2 2 0 0 0 2 3 1 1	0 5 2 33 16	2 11 0 1 1 21 11 56	2 11 0 1 1 17 6 54 92	HR 0 1 0 1 0 6 3 15 26	0 1 0 0 0 0 0 3 5	0 6 1 6 2 6 9 38 <b>68</b>	50 5 35 1 15 4 28 18 62 168	0 0 0 2 2 4 0	0 1 0 0 0 0 1 0	.250 .231 .000 .156 .154 .239 .167 .292
ВА	EZ, I	41CH	IEL																			RH	IP
	N: 1/21		Maya	: 220 beque ed as a		<b>B/T</b> nationa	: R/R I free	agen	it: 12/	19/16	6	SIGN	IED B	Y: Tr	evor S	OF	PENIN	IG D	۹Y AÓ	<b>SE</b> : 23	ue, Cı Koen		ıdres)
	Fort V Lake San A Leagu	Padres Vayne Elsino Intonic le Tota	(A) re (A) o (AA) als	W-L 1-0 6-2 4-7 0-3 11-12	2.45 2.91 7.36 2.91 7.36 2.91	) 1 5 10 1 17 6 4	1 ) ' 7 '	1 10 17 4 32	0 0 0 0 0	0 0 0 0 0	0 0 0 0 0	5.0 58.3 86.3 18.3 <b>168</b> .3	0 2 4 2 7 1 2	73 22	2 16 32 20 <b>70</b>	2 16 28 15 <b>61</b>	HR 1 8 5 4 18	0 2 4 2 8	8 8 33 12 55	80 7 82 92 21 <b>202</b>	1 6 3 2	0 0 0 0	.133 .192 .229 .301
HT: 6- BOR! HIGH	N: 11/2 SCHC	9, 199 <b>OCL:</b> \$	WT 94 in R St. Fra	ncis H				on in	the 2	016 F	First-Y	ear Pla	ıyer D	raft		OF	PENIN	IG D/ 3E: l	<b>AY AG</b> Jniver	SE: 24 sity of	o, CA l Wash ghmar		n
YR 2016 2017 2018 Minor	Lake	ty (A) Vayne Elsino Elsino	rè (A) re (A)	.303 .286 .210 .248	54 17 101 64 <b>236</b>	201 63 376 218 858	33 9 36 30 108	61 18 79 54 <b>212</b>	2B 11 3 16 10 40	3B 0 3 3 2 8	2 3 6 4 <b>15</b>	27 11 37 27 102	0 2 3 2 7	3 0 3 1 7	7 1 5 4	23 7 27 13 <b>70</b>	4: 11: 6: 24	9 8 2 8	5B 14 0 5 3 22	4 0 2 0 6	.389 .366 .270 .301	.388 .571 .316 .367	3 15 1 3 3 8 7 11
HT: 6- BOR	N: 12/3	/99 in	WT San F	: 175 Pedro d		<b>B/T</b> oris, DR nationa		agen	it: 7/2	/16			SIGN	NED E	BY: CI	OF	PENIN	IG D	AY AG	SE: 19	o de M ) Salad		s, DR
	AZL F AZL F Leagu	Padres Padres		.242 .200 . <b>220</b>	49 54 <b>103</b>	182 195 377	34 30 <b>64</b>	44 39 <b>83</b>	2B 11 9 20	3B 6 2 8	4 4 8	28 20 48	0 0 0	0 3 3	HP 2 5 7	11 15 26	6: 5: 12:	5 9	7 12 <b>19</b>	2 7 9	.292 .271 .281	.434 .328	1 30
HT: 6- BORI SCHO	N: 7/15 OOL: F	/97 in aulkn	WT Marad er Uni	: 188 caibo, versity	(AL)	<b>B/T</b> th-round	: R/R	ction	in the	e 201	7 Firs	t-Year	Plave	r Drai	ft	OF	PENIN	IG D	AY AG	racaib BE: 21 nen Ba		IN Padre	
YR 2017 2018	AZL F Tri-Cit	adres ty (A) Vayne	2 (R) (A)	.272 .313 .258	42 40 17 <b>99</b>	AB 162 150 66 378	R 31 18 7 <b>56</b>	H 44 47 17 108	2B 14 13 1 28	3B 1 0 1	HR 1 4 1	24 28 4 56	SH 1 1 0	SF 2 2 1 5	HP 6 3 1	14 12 3 <b>29</b>	2. 2. 2. 5	4 6 8	3 5 1	2 3 0 5	OBP .348 .371 .296	.389 .480 .348 .418	10 11 3 6
	TIST	A, C				D/T										ш	MET	014/0	l- 0	t- D-			F
HT: 6- BOR! HOW	<b>V</b> : 10/3	0/99 i IIRED	in San	: 177 to Dom ed as a	ingo, D an inter	B/I PR nationa	: L/L I free	agen	t: 7/2	/16					SIGI	OF	PENIN	IG D	AY AG	SE: 19	mingo lix Fe		adres)
	DSL F	Padres Padres Padres	(R) 2 (R)	.194 .100 .000	37 13 2 <b>52</b>	93 40 3 <b>136</b>	15 4 0 19	18 4 0 <b>22</b>	2B 4 0 0 4	3B 1 0 0	HR 1 0 0	8 0 0 8	0 1 0	0 0 0 0	HP 6 2 0	21 5 0 26	3: 1: 5:	9 7 3	0 0 0 0	0 0 0 0	.375 .234 .000	.290 .100 .000	0 0 0 0
HT: 5- BORN HIGH	N: 6/22 SCHC	/95 in	WT Shelte St. Jos	: 180 on, CT eph Hi	gh Sch a 32nd-	B/T ool (CT round s	: R/R () selecti	on in	the 2	!017 I	First-Y	⁄ear Pla	ayer D	Oraft		OF	PENIN	IG D/ 3E: (	<b>AY AG</b> Quinni	elton, ( BE: 23 piac U Stewa	CT } Jnivers art (Pa	sity (C	IF CT)
2018		Padres ty (A) Elsino Intonic so (AA	re (A) o (AA) vA)	.263 .206 .341 .260 .167	29 20 13 63 2 127	99 63 41 181 6 <b>390</b>	22 8 7 22 2 61	26 13 14 47 1	2B 6 2 2 6 0	3B 2 0 0 1 0	HR 1 0 0 2 0 3	14 6 4 18 0 42	0 0 0 3 0	0 1 0 0 0 1	HP 0 1 0 2 0	11 12 6 29 4 <b>62</b>	2 1 1 5 10	2 7 2 5 3	1 4 1 1 11 0 17	0 1 0 2 0	.336 .338 .426 .368 .500	.394 .238 .390 .337 .167	1 2 3 2 0 0 7 9



BECKER, LUKE INF B/T: L/R HOMETOWN: Fairmont, MN BORN: 4/8/96 in Fairmont, MN **OPENING DAY AGE: 22** HOW ACQUIRED: Signed as a ninth-round selection of the 2018 First-Year Player Draft COLLEGE: University of Kentucky SIGNED BY: Matt Maloney (Padrés) OBP 2018 Tri-City (A) 51 160 15 12 18 269 RHP BELEN, CARLOS HOMETOWN: Santo Domingo, DR HT: 6-1 WT: 213 B/T: R/R BORN: 2/28/96 in Santo Domingo, DR **OPENING DAY AGE: 23** HOW ACQUIRED: Signed as a international free agent: 7/2/12 SIGNED BY: Felix Feliz &Ysrael Rojas (Padres) S۷ ΗВ ВВ AVG Fort Wayne (A 0-0 143 2 Tri-City (A) 1-0 0.00 0 Λ 0 3.0 Λ Λ 0 0 0 0 2 .000 AZL Padrés 1 (R 4.02 15 0 0 15.2 16 10 0 19 0 254 .218 Minor League Totals 20.2 AVG 2B 3B RBI SF HP BB SO OBP SLG AZL Padres (R 2013 286 368 247 DSL Padres (R) 336 27 64 231 34 57 Q 27 0 6 26 60 6 411 2014 AZL Padres (R) 256 37 133 20 34 9 5 22 Õ 2 6 14 61 3 348 .541 14 5 35 72 2015 Tri-City (A) 218 66 248 31 54 17 6 28 .383 .222 97 21 2016 Fort Wayne (A) 114 436 49 25 12 0 4 32 132 .278 394 2017 Lake Elsinore (A) 89 319 40 76 23 11 46 0 5 28 121 .308 426 9 2018 Fort Wayne (A) Minor League Totals 356 .411 100 BELLINGER, COLE RHP HOMETOWN: Chandler, AZ WT: 175 B/T: R/R BORN: 10/12/99 in Chandler, AZ **OPENING DAY AGE: 19** HIGH SCHOOL: Hamilton High School (AZ) SIGNED BY: James Parker (Padres) HOW ACQUIRED: Signed as a 15th-round selection in the 2017 First-Year Player Draft HB CLUB FRA HR BB SO WP BK AVG AZL Padres 2 (R) Tri-City (A) 2017 0-0 0.68 13 1 8 .273 .255 4.50 22 68.0 65 3 RHP BENCOMO, EDWUIN **WT**: 165 B/T: R/R HOMETOWN: Rio Chico. VE HT: 6-2 BORN: 4/14/99 in Rio Chico, VE **OPENING DAY AGE: 19** SIGNED BY: Antonio Alejos & Yfrain Linares (Padres) HOW ACQUIRED: Signed as an international free agent: 3/2/16 S۷ BB DSL Padres (R 17.0 2017 AZL Padres 2 (R) 0 - 13.18 18 14 11 6 6 23 0 .222 DSL Padres (R) 0-2 5.00 6 Λ n Λ 9.0 q 11 5 Λ 5 Λ 237 2018 AZL Padres 1 (R Minor League Totals 280 4.27 15 63 .268 BENSON, TYLER OF. WT: 180 **B/T:** L/R HOMETOWN: Montville, NJ BORN: 6/17/96 in Montville, NJ **OPENING DAY AGE: 21** COLLEGE: Bloomsburg University (PA) HIGH SCHOOL: Montville Township High School (PA) HOW ACQUIRED: Signed as a 31st-round selection in the 2017 First-Year Player Draft SIGNED BY: Dustin Johnson (Padres) CLUB AVG 2B 3B RB SE HP ВВ SB CS OBP AZL Padres 1 (R) .176 Tri-City (A) 304 21 69 8 21 4 n 0 n 2 13 21 9 .424 362 10 Fort Wayne (A) 172 13 29 80 5 0 0 0 0 5 6 25 0 2 294 241 0 29 .275 AZL Padres 1 (R) 13 Ŏ 275 175 n 11 14 6 Tri-City (A)
Minor League Totals 32 **227** 6 **49** .372 27 31 .286 RHP **BLUEBERG, COLBY** HOMETOWN: Carson City, NV WT: 185 B/T: R/R BORN: 5/11/93 in Carson City, NV **OPENING DAY AGE: 25** HIGH SCHOOL: Carson High School (NV) COLLEGE: University of Nevada-Reno HOW ACQUIRED: Signed as a 24th-round selection in the 2014 First-Year Player Draft SIGNED BY: Sam Ray (Padres) .207 Eugene (A) 18 Fort Wayne (A) 0.00 3.0 250 2015 Lake Elsinore (A) 0-0 21.60 0 0 3 0 .375 8 25 21 Fort Wayne (A) 4-1 2-3 1.07 41 0 0 Λ 21 58.2 59.2 33 58 0 0 15 62 3 Λ 163 3.17 45 Ō Ō 12 21 26 Ō .254 2016 Lake Elsinore (A) 0 5 60 2017 Lake Elsinore (A) 7-2 2.85 45 Ō Ō Ō 10 60.0 50 19 0 25 74 224 2018 Lake Elsinore (A) 4-1 3.24 18 Ō Ō Ō 25.0 21 15 9 3 13 27 Ó .226 0 El Paso (AAA) 0-0 18.00 Λ Λ Λ Λ 1.0 3 Λ 0 Λ .500 San Antonio (ÁA Minor League Totals 29 **224** 

267.0

21-8

187

93

13

297

C

# SCOUTING & PLAYER DEVELOPMENT

**BOLANOS, RONALD** RHP B/T: R/R HOMETOWN: Santa Cruz del Norte. CU BORN: 8/23/96 in Santa Cruz del Norte. CU **OPENING DAY AGE: 22** SIGNED BY: HOW ACQUIRED: Signed as an international free agent: 8/4/16 Chris Kemp and Trevor Schumm (Padres)

S۷ Fort Wayne (A) 69 1 .253 .282

2018 Lake Elsinore (A) Minor League Totals 105 169 **BOUSHLEY, CALEB** RHP

HT: 6-3 WT: 180 B/T: R/R BORN: 10/1/93 in Hortonville, WI HIGH SCHOOL: Hortonville High School (WI)

HOW ACQUIRED: Signed as a 33rd-round selection in the 2017 First-Year Player Drafts

HOMETOWN: Hortonville, WI **OPENING DAY AGE: 25** COLLEGE: Uni. of Wisconsin-La Crosse SIGNED BY: Troy Hoerner (Padres)

SHO HB BB 2017 Lake Elsinore (A 4 15 6 n 316 AZL Padres 1 (R) 2-2 6.03 9 28 3 Ŏ .284 10 0 0 37.1 42 25 2 13 Lake Elsinore (A) 3.09 6 n 0 11 10 4 0 12 0 .233 El Paso (AAA) 0-0 9.00 Λ n n 0 1.0 n Ó n Λ 0 333 50 Fort Wayne (A) 2 54 60 1 60 219 Minor League Totals 8-6 3.85 ñ 114.2 109 58 109 10 .247 40 10 0 28

**BURGOS, ALDEMAR** 

HT: 6-0 WT: 165 B/T: R/R

BORN: 1/23/97 in San Juan, PR HIGH SCHOOL: Carlos Beltran Baseball Academy (PR)

HOW ACQUIRED: Signed as an eighth-round selection in the 2015 First-Year Player Draft

HOMETOWN: San Juan, PR **OPENING DAY AGE: 22** SIGNED BY: Willie Ronda (Padres)

OF

LHP

2B HP ВВ SB OBP 2015 AZL Padres (R) AZL Padres (R) .284 .279 284 2 0 15 .203 2016 164 18 61 8 10 5 0 3 31 2 5 36 5 245 Tri-City (A) 189 106 20 0 6 5 ŏ ŏ Lake Elsinore (A) 0 .000 .000 0 2017 .000 0 0 0 0 47 Ō 37 3 Tri-City (A) 155 22 37 8 3 2 .289 .342 416 2018 Tri-City (A) 30 113 3 14 0 3 3 336 Fort Wayne (A) 195 250 260 Minor League Totals 149 52 11 688 90 25 19 4 10 46 11 17 274 .307

CABRERA, JOSE WT: 170 HT: 6-0

BORN: 9/26/98 in Puerto de La Cruz, VE HOW ACQUIRED: Signed as a non-drafted free agent: 7/2/15 HOMETOWN: La Vaguera, VE **OPENING DAY AGE: 20** 

SIGNED BY: Antonio Alejos & Trevor Schumm (Padres)

CG sv ΙP ВВ so WP ERA HB 2016 DSL Padres (R 2 79 51.2 32 18 16 AZL Padres 1 (R) AZL Padres 1 (R) 6.83 27.2 294 0 32 25 25 2017 0 2.52 25.0 237 2018 Minor League Totals 4-3 3.80 43 13 0 0 0 104.1 86 49 44 13 70 18 .223 3 89

RHP CALVANO, ROBERT

HT: 6-2 WT: 225 B/T: R/R HOMETOWN: Kansas City, MO BORN: 2/27/93 in Kansas City, MO **OPENING DAY AGE: 26** 

HIGH SCHOOL: Bishop Miege High School (KS) COLLEGE: University of Nebraska-Omaha HOW ACQUIRED: Signed as a minor league free agent: 1/9/19

ER/ GS CG S۷ ΗВ BB WP BK AVG HR SO 2016 6.06 GCL Cardinals (R) 15 16 7 2017 6 6 ō ŏ .341 0-3 n Λ 10.1 6 n Johnson City (R) n 14 14 6.75 .348 State College (A) 0-0 0 0 5.1 8 0 1.0 Palm Beach (A) 0-0 9.00 2 n n Ò n n 0 n 0 .250 Peoria (A)
Minor League Totals 7.36 **6.14** 3 **42** .250 2 29 36.2 31 n 36

CAMPUSANO, LUIS

HT: 6-0 WT: 200 BORN: 9/29/98 in Augusta, GA

HIGH SCHOOL: Cross Creek High School (GA)

HOW ACQUIRED: Signed as a second-round selection in the 2017 First-Year Player Draft

HOMETOWN: Augusta, GA **OPENING DAY AGE: 20** SIGNED BY: Tyler Stubblefield (Padres)

AZL Padres 1 (R) .278 AZL Padres 2 (R) .250 90 13 44 5 11 Λ 12 Λ q 11 377 455 3 2018 Fort Wayne (A) Minor League Totals Fort Wayne (A) 260 107 394 111 .373 10

CANTILLO, JOEY

LHP

HOMETOWN: Kailua, HI B/T: L/L BORN: 12/18/99 in Kailua, HI **OPENING DAY AGE: 19** HIGH SCHOOL: Kailua High School (HI) SIGNED BY: Justin Baughman (Padres)

HOW ACQUIRED: Signed as a 16th-round selection in the 2017 First-Year Player Draft

G GS CG SHO SV WP BK AVG ERA ER HR HB BB SO AZL Padres 2 (R 1-0 4.50 8.0 AZL Padres 2 (R) 2-2 2.18 9 Ŏ 33 18 ŏ 3 12 2018 11 11 12 58 198 Fort Wayne (A)
Minor League Totals 10 0 57.0 26 3.00 19



CANTU, MICHAEL	С
HT: 6-3 WT: 235 B/T: R/R HOMETOV BORN: 8/28/95 in Corpus Christi, TX OPENING HIGH SCHOOL: Moody High School (TX) COLLEGE	VN: Corpus Christi, TX DAY AGE: 23 : University of Texas Y: Kevin Ham (Padres)
YR         CLUB         AVG         G         AB         R         H         2B         3B         HR         RBI         SH         SF         HP         BB         SO           2017         AZL Padres 1 (R) .333         3         6         1         2         1         0         0         3         0         0         0         2         1           2018         Lake Elsinore (A) .194         11         36         4         7         0         0         2         4         0         0         0         0         3         13         13           AZL Padres 1 (R) .244         12         45         6         11         4         0         0         7         0         1         1         3         13           Fort Wayne (A) .207         10         29         4         6         1         0         3         6         0         0         0         6         8           Minor League Totals .224         36         116         15         26         6         0         0         0         1         1         4         3	SB         CS         OBP         SLG         E           1         0         .500         .500         0           0         0         .256         .361         1           0         0         .300         .333         1           0         0         .343         .552         0           1         0         .311         .405         2
CARRASCO, MARTIN	RHP
HT: 6-0         WT: 165         B/T: R/R         HOMETOV OPENING           BORN: 11/22/99 in Tijuana, MX         OPENING	VN: Tijuana, MX DAY AGE: 19 Y: Bill McLaughlin (Padres)
YR         CLUB         W-L         ERA         G         GS         CG         SHO         SV         IP         H         R         ER         HR         HB         2017           2018         AZL Padres I (R)         1-4         2.64         13         13         0         0         0         6.11         53         24         18         1           2018         AZL Padres I (R)         1-0         6.94         10         0         0         0         0         11.2         21         12         9         2            Minor League Totals         2-4         3.33         23         13         0         0         0         73.0         74         36         27         3         11	7 7 31 3 0 .227 3 1 11 1 2 .396
CARTER, TRE	OF
BORN: 3/22/97 in Columbus, IN OPENING	VN: Columbus, IN DAY AGE: 22 Y: Tyler Stubblefield (Padres)
YR         CLUB         AVG         G         AB         R         H         2B         3B         HR         RBI         SH         F         HP         BB         SO           2016         AZL Padres (R)         .298         12         47         7         14         0         2         0         10         0         0         0         9         11         27         95           2017         Tri-City (A)         .230         68         261         25         60         6         11         3         32         1         1         1         27         95           2018         Tri-City (A)         .219         67         233         33         51         5         5         5         28         1         4         2         21         63           Minor League Totals         .192         31         99         4         19         2         0         0         0         0         0         0         0         0         0         0         0         0         0         0         0         0         0         0         0         0         0         0         0	SB         CS         OBP         SLG         E           3         2         .411         .383         1           16         2         .303         .372         4           10         3         .285         .348         3           3         2         .310         .212         0           32         9         .306         .339         8
CASTANEDA, ALFREDO	RHP
BORN: 7/10/00 in Baja California, MX OPENING	WN: Baja California, MX DAY AGE: 18 Y: Bill McLaughlin (Padres)
YR         CLUB         W-L         ERA         G         GS         CG         SHO         SV         IP         H         R         ER         HR         HE           2018         DSL Padres (R)         2-2         4.00         14         0         0         0         18.0         10         11         8         0         2	B BB SO WP BK AVG 2 13 17 6 0 .152
CASTILLO, IVAN	INF
	VN: Monte Cristi, DR DAY AGE: 23
YR         CLUB         AVG         G         AB         R         H         2B         3B         HR         RBI         SF         HP         BB         SO           2012         DSL Indians (R)         .236         65         216         28         51         6         0         0         1         14         6         1         2         21         32         4         23           2014         Lake County (A)         .260         84         315         37         82         12         3         5         26         10         3         5         11         61         25         66         20         36         4         3         5         11         61         3         5         11         61         3         5         11         61         3         5         11         61         3         5         11         61         3         5         11         61         3         69         12         1         2         2         24         4         3         0         0         0         0         0         1         1         1         1         5         12         2	SB         CS         OBP         SLG         E           16         6         .308         .278         209         15           13         0         .258         .269         15         11         6         .293         .365         17         20         4         .305         .347         35         3         .282         9         0         0         0.00         00         0         0         0         0         0         0         0         0         0         0         0         0         0         0         0         0         0         0         0         0         0         0         0         0         0         0         0         0         0         0         0         0         0         0         0         0         0         0         0         0         0         0         0         0         0         0         0         0         0         0         0         0         0         0         0         0         0         0         0         0         0         0         0         0         0         0         0         0         0
CEDENO, NERWILIAN	INF
BORN: 3/16/02 in Rio Tucani, VE HOW ACQUIRED: Signed as an international free agent: 7/2/18 SIGNED BY: Chris Kemp, Yfrain Linar	,
	RHP
CISNEROS, JESUS	MNI. Aroque \/E
HT: 6-0 WT: 155 B/T: R/R HOMETOV OPENING HOW ACQUIRED: Signed as an international free agent: 7/2/17 SIGNED BY: Yfrain Lina	VN: Aragua, VE DAY AGE: 18 res & Trevor Schumm (Padres)
HT: 6-0 WT: 155 B/T: R/R HOMETOV OPENING HOW ACQUIRED: Signed as an international free agent: 7/2/17 SIGNED BY: Yfrain Linal YR CLUB W-L ERA G GS CG SHO SV IP H R ER HR HE	DAY AĞE: 18 res & Trevor Schumm (Padres)
HT: 6-0 WT: 155 B/T: R/R R  BORN: 12/7/00 in Aragua, VE  HOW ACQUIRED: Signed as an international free agent: 7/2/17  SIGNED BY: Yfrain Lina  YR CLUB W-L ERA G GS CG SHO SV IP H R ER HR HE  2018 DSL Padres (R) 2-2 4.38 11 3 0 0 0 24.2 22 21 12 1 10  COHEN, JUSTIN  HT: 6-0 WT: 190 B/T: R/R	DAY AĞE: 18 res & Trevor Schumm (Padres) B BB SO WP BK AVG

COLEGATE, RYAN			RHP									
HT: 6-5 WT: 195 BORN: 11/12/93 in Dayton, OH HIGH SCHOOL: Centerville High Sch HOW ACQUIRED: Signed as a minor		HOMETOWN: Dayton, OH OPENING DAY AGE: 25 COLLEGE: Ohio Dominican U										
YR         CLUB         W-L         ER           2015         Indians (R)         0-1         7.4           2016         Mahoning Valley (A)         6-2         7.2           2017         Lake County (A)         2-2         5.9           2018         Florence (IND)         0-0         2.5           Minor League Totals         8-5         5.1	5 14 0 0 0 2 19 3 0 0 7 27 0 0 0 3 11 0 0 0	0 19.1 30 17 16 1 4 8 12 0 50.1 46 25 18 1 4 15 44 0 60.1 76 48 40 4 6 17 39 0 10.2 9 5 3 2 2 4 10	NP         BK         AVG           4         2         .375           2         0         .246           1         1         .305           1         0         -           7         3         .295									
COLEMAN, DYLAN												
HT: 6-5 BORN: 9/16/96 in Potosi, MO HIGH SCHOOL: Potosi High School HOW ACQUIRED: Signed as a fourth		HOMETOWN: Potosi, MO OPENING DAY AGE: 22 COLLEGE: Missouri State U irst-Year Player Draft SIGNED BY: Troy Hoerner (										
YR         CLUB         W-L         ER.           2018         Tri-City (A)         0-0         3.0           Fort Wayne (A)         1-2         3.2           Minor League Totals         1-2         3.1	0 5 0 0 0 4 13 0 0 0	1 6.0 6 3 2 0 2 2 7 3 16.2 14 7 6 0 0 9 22	VP         BK         AVG           2         0         .273           7         0         .226           9         0         .238									
COLLETTI, TOM  HT: 6-3 WT: 220  BORN: 6/22/95 in Wheaton, IL  HIGH SCHOOL: Wheaton North High  HOW ACQUIRED: Signed as a non-		HOMETOWN: Wheaton, IL OPENING DAY AGE: 23 COLLEGE: Ohio University SIGNED BY: Matt Maloney	RHP (Padres)									
YR         CLUB         W-L         ER           2017         AZL Padres 2 (R)         2-1         4.2           2018         Lake Elsinore (A)         1-0         0.0           AZL Padres 1 (R)         2-0         0.6           Minor League Totals         5-1         1.9		0 19.0 26 11 9 1 0 7 30 1 3.2 1 0 0 0 0 0 3 4 28.1 11 3 2 0 2 6 32	VP         BK         AVG           5         0         .321           1         0         .091           2         0         .120           8         0         .207									
CONTRERAS, EFRAIN			RHP									
HT: 5-10 WT: 185 BORN: 1/2/00 in Chihuahua, MX HOW ACQUIRED: Signed as an inter	B/T: R/R rnational free agent: 7/8/17	HOMETOWN: Chihuahua, N OPENING DAY AGE: 19 SIGNED BY: Emmanuel Rangel & Bill McLau										
YR         CLUB         W-L         ER           2018         AZL Padres 1 (R)         1-3         2.7           Tri-City (A)         1-0         0.0         1.4           DSL Padres (R)         0-0         1.4           Minor League Totals         2-3         2.1	$\begin{array}{cccccccccccccccccccccccccccccccccccc$	0 43.0 36 15 13 3 3 9 44 0 6.0 1 0 0 0 0 2 7 1 19.1 12 4 3 1 1 3 25	NP         BK         AVG           3         1         .231           0         0         .056           1         0         .171           4         1         .201									
CORDERO, STARLIN			RHP									
HT: 6-7 WT: 220 BORN: 7/21/98 in San Cristobal, DR HOW ACQUIRED: Signed as an inter	B/T: R/R rnational free agent: 3/2/15	HOMETOWN: San Cristoba OPENING DAY AGE: 20 SIGNED BY: Felix Feliz (Pa	,									
YR         CLUB         W-L         ER           2015         DSL Padres (R)         3-2         4.9           2016         AZL Padres (R)         2-1         2.8           2017         AZL Padres 2 (R)         1-0         4.9           2018         AZL Padres 1 (R)         0-3         6.5           Minor League Totals         6-6         4.7	4 15 4 0 0 4 15 2 0 0 7 12 0 0 0 3 17 0 0 0	0 31.0 24 24 17 0 3 28 32 0 25.1 22 16 8 0 1 17 31 1 12.2 10 9 7 0 1 15 14 4 20.2 16 16 15 0 4 16 31	VP         BK         AVG           9         0         .209           8         0         .227           4         0         .196           12         2         .211           33         2         .212									
CÓRDOBA, ALLEN			INF/OF									
HT: 6-1 WT: 210 BORN: 12/6/95 in Changuinola, Pana HOW ACQUIRED: Selected from STI		HOMETOWN: Changuinola OPENING DAY AGE: 23  I) of the Major League phase of the 2016 Rule 5 Draft: 12/										

YR	CLUB	AVG	G	AB	R	Н	2B	3B	HR	RBI	SH	SF	HP	ВВ	so	SB	cs	OBP	SLG	Е
2013	DSL Cardinals (R)	.272	41	125	20	34	5	1	0	7	3	0	5	19	24	5	3	.389	.328	11
2014	DSL Cardinals (R)	.258	62	244	41	63	9	1	2	18	2	5	2	15	46	14	4	.301	.328	27
2015	GCL Cardinals (R)	.342	53	202	40	69	6	2	2	20	2	3	7	15	20	11	3	.401	.421	20
2016	Johnson City (A)	.362	50	196	49	71	16	5	0	18	0	1	2	21	19	22	4	.427	.495	17
2017	SAN DIEGO	.208	100	202	17	42	2	2	4	15	0	3	4	18	54	2	2	.282	.297	5
2018	Lake Elsinore (A)	.206	45	155	15	32	6	2	2	16	1	2	2	4	46	3	4	.233	.310	4
	League Totals	.208	100	202	17	42	2	2	4	15	0	3	4	18	54	2	2	.282	.297	- 5
Minor	League Totals	.292	251	922	165	269	42	11	6	79	8	11	18	74	155	55	18	.352	.381	79

COSGROVE, TOM LHP HOMETOWN: Staten Island, NY

HT: 6-2 WT: 190 B/T: L/L
BORN: 6/14/96 in Staten Island, NY
HIGH SCHOOL: Monsignor Farrell High School (NY)
HOW ACQUIRED: Signed as a 12th-round selection in the 2017 First-Year Player Draft OPENING DAY AGE: 22 COLLEGE: Manhattan College (NY) SIGNED BY: John Stewart (Padres)

YR	CLUB	W-L	ERA	G	GS	CG	SHO	SV	IP	Н	R	ER	HR	HB	BB	SO	WP	BK	AVG
2017	AZL Padres 1 (R)	0-0	0.00	2	0	0	0	1	3.1	2	0	0	0	0	0	5	0	0	.167
	Tri-City (A)	1-4	3.48	11	6	0	0	0	41.1	40	22	16	0	1	16	36	7	0	.248
2018	Fort Wayne (A)	3-6	3.71	24	21	0	0	0	116.1	129	59	48	6	2	34	122	17	1	.276
Minor	League Totals	4-10	3.58	37	27	0	0	1	161.0	171	81	64	6	3	50	163	24	1	.267



		T. 455		D/T	D/D							HOM	-TO14"	M. T.	۰ ۱۱۸			łΡ
HT: 6-2 BORN:	5/24/96 in Baya	<b>T:</b> 155 amon. PF	3	B/T: I	K/K								ETOWI IING D			'K		
	CQUIRED: From			nge for F	RHP O	drisame	er Desp	aigne: 2	/4/16				ED BY			n (Ori	oles)	
	CLUB	W-L	ERA	G	GŞ	CG S		V		H R				BB	so	WP		
	GCL Orioles (R) Aberdeen (A)	2-0 3-5	4.70 4.74	9 12	1 12	0	0			3 8 6 31		8 1 0 2		8 18	17 53	4 4	0 2	.2
	Fort Wayne (A)	8-8	3.22	28	18	0	ő		6.1 11				3	23	94	3	1	.2
:017 L	_ake Elsinore (A)	0-3	7.43	6	6	0	0			5 19				12	17	1	1	.3
	AZL Padres 1 (R) Fri-City (A)	1-1 0-1	4.50 13.50	4 1	3	0	0			5 3 5 4		3 0 4 1		0	6 1	0	0	.2
	AZL Padres 2 (R)	1-1	1.64	5	4	0	0			0 2		2 0	1	1	10	1	ő	.2
linor L	eague Totals	15-19	4.23	65	44	0	0	0 22	1.1 22	6 114	1 10	4 8	12	64	198	13	4	.2
CRIS	SOSTOMO,	LUIS															RH	łΡ
<b>IT</b> : 6-2		<b>T</b> : 175		B/T: I	R/R								TOW			ningo	, DR	
	8/18/00 in Sant CQUIRED: Sign			ational f	ree an	ent: 7/1	9/18						IING D ED BY			(Pad	res)	
		nou do d	ii iiitoiiit	ationari	roo ag	0116. 771	0/10					Oloiti		. 7 4 4 111	Daran	(i dd	,	
	Z, OMAR																LH	11
T: 6-0	1/26/99 in Sono	<b>T</b> : 170		B/T: I	L/L								ETOW IING D			МX		
	CQUIRED: Sign		n interna	ational f	ree age	ent: 7/3	/17			SIG	NED E	BY: Bill				s Kem	np (Pa	adr
R C	CLUB	W-L	ERA	G	GS	CG S	SHO S	V	IP	H R	R EF	R HR	НВ	ВВ	so	WP	вк	A
	AZL Padres 1 (R)		1.80	5	5	0	0			8 8	3 4	4 0	) 4	6	30	1	1	.2
	Fri-City (A) eague Totals	1-0 <b>1-1</b>	2.01 1.91	6 11	5 10	0	0 <b>0</b>			6 5 4 13		5 0 9 0		16 <b>22</b>	29 <b>59</b>	1 2	2 3	.2
																		) F
	RY, MICHAI			D/T	D/D							HOM	TOW"	Ni. \A/e	ot Del-	n Darr		
T: 6-1 ORN:	7/4/97 in West	<b>T</b> : 212 Palm Be	ach. Fl	B/T: I	R/K								ETOWI IING D			ьеа	un, Fl	L
IGH S	CHOOL: Gaine	sville Hig	gh Ścho									COLL	EGE:	Univer	sity of			
OW A	.CQUIRED: Sign	ned as a	16th-rou	und sel	ection i	in the 2	018 Firs	st-Year F	layer Di	raft		SIGNI	ED BY	: Tyler	Stubb	lefield	l (Pad	ire
	CLUB	AVG	G	AB	R	H 2B		HR RB								ОВР	SLG	
	ake Elsinore (A)	.375	2	8		3 0	0	0 .		0	0	0	1	0	0	.375	.375	
	Fri-City (A) eague Totals	.256 . <b>261</b>	54 <b>56</b>	203 <b>211</b>		2 11 5 11	1	2 29		0	3 3	15 <b>15</b>	42 43	1	2 <b>2</b>	.317 . <b>319</b>	.350 .351	
																	- 18	16
	E, JARRYD																II.	VГ
		<b>T:</b> 180 Journe A	ustralia	B/T: I	R/R								ETOWI			e, Aus	tralia	
ORN:	9/11/00 in Melb DL: McKinnon S	ourne, A econdar	y Colleg	е								OPEN	ETOWI IING D ED BY	AY AG	<b>SE</b> : 18			es
ORN: CHOO IOW A	9/11/00 in Melb	ourne, A econdar	y Colleg	е		ent: 7/2	/17					OPEN	IING D	AY AG	GE: 18 or Schu	umm (		es
ORN: CHOO IOW A	9/11/00 in Melb DL: McKinnon S CQUIRED: Sign CLUB	econdar ned as a	y Collegon internation	e ational f <b>AB</b>	ree age	H 2B	3B	HR RB		SF		OPEN SIGNI BB	IING D ED BY SO	SB	GE: 18 or Schu	umm (	(Padre	3
ORN: CHOC OW A R C	9/11/00 in Melb DL: McKinnon S CQUIRED: Sign	econdar ned as a	y Colleg n interna	e ational f	ree age R 1			HR RB	6 0	<b>SF</b> 0 0	HP 2 2 2	OPEN	IING D ED BY	AY AG	GE: 18 or Schu	umm (	(Padre	<u>3</u>
ORN: CHOC OW A R C	9/11/00 in Melb DL: McKinnon S CQUIRED: Sign CLUB AZL Padres 1 (R)	econdar ned as a AVG .207	y Collegon internations of the collegon of the	e ational f <b>AB</b> 87	ree age	<b>H 2B</b> 8 5	<b>3B</b>	0 6	6 0 0 0	0	2	OPEN SIGNI BB 7	SO 28	SB 3	GE: 18 or Schu CS 0	umm ( OBP .281	Padre SLG	<b>3</b> 4 2
BORN: BCHOC IOW A 7R C 018 A Minor L	9/11/00 in Melb DL: McKinnon S .CQUIRED: Sign CLUB AZL Padres 1 (R) AZL Padres 2 (R) eague Totals	econdarined as a AVG .207 .121	y Colleg n interna G 29 11	e ational f AB 87 33	ree age	H 2B 8 5 4 1	3B 0 0	0 6	6 0 0 0	0 0	2 2	OPEN SIGNI BB 7 0	SO 28 19	SB 3 0	GE: 18 or Schu CS 0 1	obp .281 .171	SL0 .264 .152 .233	3 4 2 3
IOW A  OR OR  OTHER  JOHN	9/11/00 in Melb DL: McKinnon S CQUIRED: Sign CLUB AZL Padres 1 (R) AZL Padres 2 (R) eague Totals	econdarined as a AVG .207 .121 .183	y Colleg n interna G 29 11	e ational f AB 87 33 120	ree age R 1 12 1 2 14 2	H 2B 8 5 4 1	3B 0 0	0 6	6 0 0 0	0 0	2 2	OPEN SIGNI BB 7 0 7	SO 28 19 47	SB 3 0 3	CS 0 1	OBP .281 .171 .252	(Padro SLO .264 .152	3 4 2 3
GORN: GCHOC IOW A R C 018 A A Minor L DAL	9/11/00 in Melb DL: McKinnon S CQUIRED: Sign CLUB AZL Padres 1 (R) AZL Padres 2 (R) eague Totals	econdar ned as a AVG 207 121 .183	y Colleg n interna G 29 11	e ational f AB 87 33	ree age R 1 12 1 2 14 2	H 2B 8 5 4 1	3B 0 0	0 6	6 0 0 0	0 0	2 2	OPEN SIGNI BB 7 0 7	SO 28 19	SB 3 0 3	CS 0 1 1 1 1 1 1 1 1 1 1 1 1 1 1 1 1 1 1	OBP .281 .171 .252	SL0 .264 .152 .233	4 2 3
ORN: CHOC IOW A R C 018 A A linor L DAL IT: 6-1 ORN:	9/11/00 in Melb DL: McKinnon S CQUIRED: Sign CLUB AZL Padres 1 (R) AZL Padres 2 (R) eague Totals LAS, DAN	econdar ned as a AVG 207 .121 .183	y Colleg n interna G 29 11 <b>40</b>	e ational f AB 87 33 120 B/T: I	ree ago R 1 12 1 2 14 2	H 2B 8 5 4 1 2 6	3B 0 0 0	0 0	6 0 0 0 6 <b>0</b>	0 0 <b>0</b>	2 2	OPEN SIGNI BB 7 0 7 HOME OPEN HIGH	SO 28 19 47 ETOWI	SB 3 0 3 N: Buff DAY AG	CS 0 1 1 1 1 1 1 1 1 1 1 1 1 1 1 1 1 1 1	OBP .281 .171 .252 Y	SLG .264 .152 .233 LH	4 2 3
GORN: GCHOC IOW A R C 018 A A Ilinor L DAL IT: 6-1 GORN:	9/11/00 in Melb DL: McKinnon S CQUIRED: Sign CLUB AZL Padres 1 (R) AZL Padres 2 (R) eague Totals LAS, DAN W 12/24/97 in Buf	econdar ned as a AVG 207 .121 .183	y Colleg n interna G 29 11 <b>40</b>	e ational f AB 87 33 120 B/T: I	ree ago R 1 12 1 2 14 2	H 2B 8 5 4 1 2 6	3B 0 0 0	0 0	6 0 0 0 6 <b>0</b>	0 0 <b>0</b>	2 2	OPEN SIGNI BB 7 0 7 HOME OPEN HIGH	SO 28 19 47 ETOWI	SB 3 0 3 N: Buff DAY AG	CS 0 1 1 1 1 1 1 1 1 1 1 1 1 1 1 1 1 1 1	OBP .281 .171 .252 Y	SLG .264 .152 .233 LH	4 2 3
ORN: CHOO IOW A R C 018 A Minor L DAL IT: 6-1 SORN: IOW A	9/11/00 in Melb DL: McKinnon S CQUIRED: Sign CLUB AZL Padres 1 (R) 4ZL Padres 2 (R) eague Totals LAS, DAN W 12/24/97 in Buff CQUIRED: Sign	Avg 207 121 183 T: 204 Talo, NY ned as a	y Colleg n interna G 29 11 40 seventh	e ational f AB 87 33 120 B/T: I	ree age	H 2B 5 4 1 1 2 6 on in th	3B 0 0 0	0 6 0 0 0 6 First-Ye	S 0 0 0 S 0	0 0 0 r Draft	2 2 4	OPEN SIGNI BB 7 0 7 T HOME OPEN HIGHI SIGNI	SO 28 19 47 47 ETOWING D SCHOED BY	SB 3 0 3 N: Bufff DAY AC OOL: C : John BB	CS 0 1 1 falo, N GE: 20 canisius Stewa	OBP .281 .171 .252  Y s HS, art (Pa	SLG .262 .152 .233 LH NY adres)	4 2 3
R CORN: CHOCK OW A  R CORN: CHOCK OTHER FRICTION OTHER FRICTION OTHER OT	9/11/00 in Melb DL: McKinnon S CQUIRED: Sigi CLUB AZL Padres 1 (R) AZL Padres 2 (R) eague Totals  LAS, DAN W 12/24/97 in Buf CQUIRED: Sigi CLUB AZL Padres (R)	Avg. 207 121 183 T: 204 falo, NY ned as a w-L 1-2	y Collegn internations of the seventh	e ational f  AB  87  33  120  B/T: I	R	H 2B 5 4 1 1 2 6 6 9 9 9 9 9 9 9 9 9 9 9 9 9 9 9 9 9	3B 0 0 0 0	0 (0 (0 (0 (0 (0 (0 (0 (0 (0 (0 (0 (0 (0	ar Playe  IP  1.2 1	0 0 0 r Draft	2 2 4	OPEN SIGNI BB 7 0 7 T HOME OPEN HIGH SIGNI R HR	SO 28 19 47 47 ETOWN SING D SCHOOL BY	SB 3 0 3 N: Buff OOL: C : John BB 7	CS 0 1 1 1 1 1 1 1 1 1 1 1 1 1 1 1 1 1 1	OBP .281 .171 .252  Y s HS, art (Pa	SLG .264 .152 .233 LH NY adres)	3 4 2 3 4 2 3
ORN: CHOC OW A Palinor Lo DAL T: 6-1 ORN: OW A	9/11/00 in Melb DL: McKinnon S CQUIRED: Sign CLUB AZL Padres 1 (R) AZL Padres 2 (R) eague Totals  LAS, DAN W 12/24/97 in Buf CQUIRED: Sign CLUB AZL Padres 1 (R)	Avg. 207 121 183 T: 204 falo, NY ned as a w-L 1-2	y Colleg n interna G 29 11 40 seventh	e ational f AB 87 33 120 B/T: I	ree age	H 2B 5 4 1 1 2 6 on in th	3B 0 0 0	0 6 0 0 0 0 0 0 0 0 0 0 0 0 0 0 0 0 0 0	ar Playe  IP  1.2 1 0.0 1	0 0 0 r Draft	2 2 4	OPEN SIGNI BB 7 0 7 T HOME OPEN HIGH SIGNI R HR	SO 28 19 47 ETOWING D SCHOED BY	SB 3 0 3 N: Bufff DAY AC OOL: C : John BB	CS 0 1 1 falo, N GE: 20 canisius Stewa	OBP .281 .171 .252  Y s HS, art (Pa	SLG .262 .152 .233 LH NY adres)	3 4 2 3 4 1 1 1 1 1
ORN: CHOC OW A R C D18	9/11/00 in Melb DL: McKinnon S CQUIRED: Sign CLUB AZL Padres 1 (R) AZL Padres 2 (R) eague Totals LAS, DAN W 12/24/97 in Buf CQUIRED: Sign CLUB AZL Padres (R) AZL Padres 1 (R) including the CQUIRED: Sign CLUB AZL Padres 1 (R) including the CQUIRED: Sign CLUB AZL Padres 1 (R) including the CQUIRED: Sign CLUB AZL Padres 1 (R) including the CQUIRED: Sign	Avg. 207 .121 .183  T: 204 falo, NY ned as a w-L 1-2 0-2 1-1 0-1	y Colleg n interna G 29 11 40 seventh ERA 3.09 9.00 2.03 3.00	e attional f AB 87 33 120 B/T: I n-round G 5 4 16 7	R   12   1   2   14   2   2   2   2   2   2   2   2   2	H 2B 8 5 4 1 2 6 on in the	3B 0 0 0 0 ee 2016	0 6 0 0 0 0 0 0 0 0 0 0 0 0 0 0 0 0 0 0	ar Playe  IP  1.2 1 0.0 1 6.2 1 9.0	0 0 0 r Draft H R 11 6 2 10 2 6 8 3	2 2 4 4 8 8 10 11 6 13	OPEN SIGNI BB 7 0 7 HOME OPEN HIGH SIGNI R HR 4 0 0 6 0 3 0	SO 28 19 47 ETOWN SING D SCHOOL BY SCHOOL BY SCHOOL BY SCHOOL BY SOLUTION OF THE STORY OF THE ST	N: Buff OAY AC 0 3 0 3 N: Buff OAY AC 0 OOL: C : John BB 7 6 12 6	CS 0 1 falo, N GE: 20 canisius Stewar S0 16 16 45 11	OBP .281 .171 .252  Y s HS, art (Pa  WP 3 1 1 0	SLC .264.155.233 LH NY adres) BK 0 0 0 0	4 2 3 4 2 3 4 1 2 3 3
ORN: CHOC OW A R CD18 A linor Lo DAL T: 6-1 ORN: OW A D16 A D17 A D18 T Elinor Lo	9/11/00 in Melb DL: McKinnon S CQUIRED: Sign CLUB AZL Padres 1 (R) AZL Padres 2 AZL Padres 1 (R) AZL Padres 1 (R) Tri-City (A) Fort Wayne (A) eague Totals	Avg. 2007 Avg. 2007 121 183 T: 204 falo, NY ned as a W-L 1-2 0-2 1-1	y Collegn internated Seventh S	e attional f 87 33 120 B/T: I	R   12   1   12   14   2   14   2   2   14   2   2   14   2   2   2   2   2   2   2   2   2	H 2B 8 5 4 1 1 2 6 6 9 9 9 9 9 9 9 9 9 9 9 9 9 9 9 9 9	3B 0 0 0 0 0 0 0 0 0 0 0 0 0 0 0 0 0 0 0	0 6 0 0 0 0 0 0 0 0 0 0 0 0 0 0 0 0 0 0	ar Playe  IP  1.2 1 0.0 1 6.2 1 9.0	0 0 0 r Draft H R 1 6 2 10 2 6	2 2 4 4 8 8 10 11 6 13	OPEN SIGNI BB 7 0 7 HOME OPEN HIGH SIGNI R HR 4 0 0 6 0 3 0	SO 28 19 47 ETOWN SING D SCHOOL BY SCHOOL BY SCHOOL BY SCHOOL BY SOLUTION OF THE STORY OF THE ST	SB 3 0 3 N: Buff OAY ACOOL: C : John BB 7 6 12	CS 0 1 1 1 1 1 1 1 1 1 1 1 1 1 1 1 1 1 1	OBP .281 .171 .252  Y s HS, art (Pa  WP 3 1 1	SLG .264 .155 .233 LH NY .0 0 0 0	A A A A A A A A A A A A A A A A A A A
GORN: GCHOC IOW A  R O18 A Innor L IT: 6-1 GORN: IOW A  R O16 A O17 A O18 T F Innor L III	9/11/00 in Melb DL: McKinnon S CQUIRED: Sign CLUB AZL Padres 1 (R) AZL Padres 2 (R) eague Totals LAS, DAN W 12/24/97 in Buf CQUIRED: Sign CLUB AZL Padres (R) AZL Padres 1 (R) including the CQUIRED: Sign CLUB AZL Padres 1 (R) including the CQUIRED: Sign CLUB AZL Padres 1 (R) including the CQUIRED: Sign CLUB AZL Padres 1 (R) including the CQUIRED: Sign	Avg. 207 .121 .183  T: 204 falo, NY ned as a w-L 1-2 0-2 1-1 0-1	y Colleg n interna G 29 11 40 seventh ERA 3.09 9.00 2.03 3.00	B/T: 1  B/T: 1  B-round  G  7  32	R   12   1   2   14   2   2   14   2   2   2   2   2   2   2   2   2	H 2B 8 5 4 1 2 6 on in the	3B 0 0 0 0 ee 2016	0 6 0 0 0 0 0 0 0 0 0 0 0 0 0 0 0 0 0 0	ar Playe  IP  1.2 1 0.0 1 6.2 1 9.0	0 0 0 r Draft H R 11 6 2 10 2 6 8 3	2 2 4 4 8 8 10 11 6 13	OPEN SIGNI BB 7 0 7 HOME OPEN HIGH SIGNI R HR 4 0 0 6 0 3 0	SO 28 19 47 ETOWN SING D SCHOOL BY SCHOOL BY SCHOOL BY SCHOOL BY SOLUTION OF THE STORY OF THE ST	N: Buff OAY AC 0 3 0 3 N: Buff OAY AC 0 OOL: C : John BB 7 6 12 6	CS 0 1 falo, N GE: 20 canisius Stewar S0 16 16 45 11	OBP .281 .171 .252  Y s HS, art (Pa  WP 3 1 1 0	SLC .264.155.233 LH NY adres) BK 0 0 0 0	A) 1P
CORN: CHOCOLOW A  R CO118 A A Ininor L  DAL  IT: 6-1  OON A  R CO16 A A  OON A  R CO16 A A  IT: 6-4  Ininor L  DAN  IT: 6-4	9/11/00 in Melb DL: McKinnon S CQUIRED: Sign CLUB AZL Padres 1 (R) AZL Padres 2 (R) eague Totals  LAS, DAN W 12/24/97 in Buf CQUIRED: Sign CQUIRED: Sign AZL Padres 1 (R) AZL Padres 1 (R) AZL Padres 1 (R) Fir-City (A) cort Wayne (A) eague Totals  A, CULLEN W	according to the control of the cont	y Colleg n interna G 29 11 40 seventh ERA 3.09 9.00 2.03 3.00	e attional f AB 87 33 120 B/T: I n-round G 5 4 16 7	R   12   1   2   14   2   2   14   2   2   2   2   2   2   2   2   2	H 2B 8 5 4 1 2 6 on in the	3B 0 0 0 0 ee 2016	0 6 0 0 0 0 0 0 0 0 0 0 0 0 0 0 0 0 0 0	ar Playe  IP  1.2 1 0.0 1 6.2 1 9.0	0 0 0 r Draft H R 11 6 2 10 2 6 8 3	2 2 4 4 8 8 10 11 6 13	OPEN SIGNI    HOME	SO 28 19 47 47 47 ETOWING D SCHOOL B HB B 10 10 10 10 10 10 10 10 10 10 10 10 10	SB 3 0 3 N: Buffl AY AG OOL: C : John BB 7 6 12 6 31	CS	OBP .281 .171 .252 Y  S HS, art (Pa  WP  3 1 1 0 5	SLG .264 .155 .233 LH NY .0 0 0 0	A A A A A A A A A A A A A A A A A A A
ORN: CHOCO OW A R PART OF PART	9/11/00 in Melb DL: McKinnon S CQUIRED: Sign CLUB AZL Padres 1 (R) AZL Padres 2 (R) eague Totals  LAS, DAN W 12/24/97 in Buf CQUIRED: Sign CQU	T: 204  ### W-L  1-2  1-2  1-1  1-2  1-1  1-1  1-1  1	y Collegn interna G 29 11 40 seventh ERA 3.09 9.00 2.03 3.00 3.61	B/T: 1  B/T: 1  B-round  G  7  32	R   12   1   2   14   2   2   14   2   2   2   2   2   2   2   2   2	H 2B 8 5 4 1 2 6 on in the	3B 0 0 0 0 ee 2016	0 6 0 0 0 0 0 0 0 0 0 0 0 0 0 0 0 0 0 0	ar Playe  IP  1.2 1 0.0 1 6.2 1 9.0	0 0 0 r Draft H R 11 6 2 10 2 6 8 3	2 2 4 4 8 8 10 11 6 13	OPEN SIGNI BB 7 7 0 7 HOMEO OPEN HIGH SIGNI R HR 4 0 2 2 6 6 2 3 3 0 2 3 3 3 2 3 4 4 6 6 6 6 6 6 6 6 6 6 6 6 6 6 6 6 6	SO 28 19 47 ETOWNING D SCHOED BY 10 10 10 10 10 10 10 10 10 10 10 10 10	SB 3 0 3 N: Bufffl AAY AG OOL: C: John BBB 7 6 12 6 31	CS 0 0 1 1 1 1 1 1 1 1 1 1 1 1 1 1 1 1 1	OBP 281 171 2252  Y  S HS, int (Pa  WP 3 1 1 0 5	SLC 264.152 .233 LH NY ddres) BK 0 0 0 0	A 22 33 1P
ORN: CHOCO OW A R C C ON A C C C C C C C C C C C C C C C C C C	9/11/00 in Melb DL: McKinnon S CQUIRED: Sign CLUB AZL Padres 1 (R) AZL Padres 2 (R) eague Totals  LAS, DAN W 12/24/97 in Buf CQUIRED: Sign CQUIRED: Sign AZL Padres 1 (R) AZL Padres 1 (R) AZL Padres 1 (R) Fir-City (A) cort Wayne (A) eague Totals  A, CULLEN W	ourne, A econdar ned as a a AVG 207 .121 .183  T: 204 ffalo, NY ned as a W-L 1-2 0-2 1-1 0-1 2-6  T: 210 en, NY sosco Prosoco	y Collegn internet G G 29 11 40 seventh ERA 3.09 9.00 2.03 3.00 3.61	e attional fi B/T: 1  B/T: 1  B/T: 1  B/T: 1	R   12   1   12   1   12   1   12   1   1	H 2B 8 5 4 1 1 1 2 6 6 1 1 1 1 1 1 1 1 1 1 1 1 1 1	3B 0 0 0 0 ee 2016 SHO S 0 0 0	First-Ye  SV  0 1 0 1 1 2 5	ar Playe  IP 1.2 1 0.0 1 6.2 1 9.0	0 0 0 0 r Draft H R 11 6 2 10 2 8 8 3	2 2 4 4 8 8 10 11 6 13	OPEN SIGNI BB 7 0 7 7	SO 28 19 47 47 47 ETOWING D SCHOOL B HB B 10 10 10 10 10 10 10 10 10 10 10 10 10	AY AG: Trevco SB 3 0 3 3 0 3 N: Bufff ODL: C: John BB 7 6 12 6 31	CS 0 1 1 1 1 1 1 1 1 1 1 1 1 1 1 1 1 1 1	OBP	SLC .262 .152 .233 LH  NY .27 .283 BK	A 22 33 1P
CHOCO OWA  R CO18 P P III: 6-1 OON OWA  R CO16 DAL III: 6-1 OON III: 6-4 OON III: 6-4 OON OON OON OON OON OON OON OON OON OO	9/11/00 in Melb DL: McKinnon S CQUIRED: Sigr CLUB AZL Padres 2 (R) eague Totals  LAS, DAN W 12/24/97 in Buf CQUIRED: Sigr CLUB AZL Padres (R) Tri-City (A) eague Totals  A, CULLEN 8/7/97 in Goshe CQUIRED: Sigr	iourne, A econdarned as a AVG 207 .121 .183  T: 204 falo, NY ned as a W-L 1-2 0-2 1-1 0-1 2-6  T: 210 en, NY Bosco Prened as a	y Collegn internet G G 29 11 40 seventh ERA 3.09 9.00 2.03 3.00 3.61	e attional fi B/T: 1  B/T: 1  B/T: 1  B/T: 1	R   12   1   12   1   12   1   12   1   1	H 2B 8 5 4 1 1 1 2 6 6 1 1 1 1 1 1 1 1 1 1 1 1 1 1	3B 0 0 0 0 ee 2016 SHO S 0 0 0	First-Ye  SV  0 1 0 1 1 2 5	ar Playe  IP 1.2 1 0.0 1 6.2 1 9.0	0 0 0 0 r Draft H R 11 6 2 10 2 8 8 3	2 2 4 4 8 8 10 11 6 13	OPEN SIGNI BB 7 0 7 7	SO 28 19 47 47 47 47 47 47 47 47 47 47 47 47 47	AY AG: Trevco SB 3 0 3 3 0 3 N: Bufff ODL: C: John BB 7 6 12 6 31	CS 0 1 1 1 1 1 1 1 1 1 1 1 1 1 1 1 1 1 1	OBP	SLC   264   264   264   264   264   264   264   264   264   264   264   264   264   264   264   264   264   264   264   264   264   264   264   264   264   264   264   264   264   264   264   264   264   264   264   264   264   264   264   264   264   264   264   264   264   264   264   264   264   264   264   264   264   264   264   264   264   264   264   264   264   264   264   264   264   264   264   264   264   264   264   264   264   264   264   264   264   264   264   264   264   264   264   264   264   264   264   264   264   264   264   264   264   264   264   264   264   264   264   264   264   264   264   264   264   264   264   264   264   264   264   264   264   264   264   264   264   264   264   264   264   264   264   264   264   264   264   264   264   264   264   264   264   264   264   264   264   264   264   264   264   264   264   264   264   264   264   264   264   264   264   264   264   264   264   264   264   264   264   264   264   264   264   264   264   264   264   264   264   264   264   264   264   264   264   264   264   264   264   264   264   264   264   264   264   264   264   264   264   264   264   264   264   264   264   264   264   264   264   264   264   264   264   264   264   264   264   264   264   264   264   264   264   264   264   264   264   264   264   264   264   264   264   264   264   264   264   264   264   264   264   264   264   264   264   264   264   264   264   264   264   264   264   264   264   264   264   264   264   264   264   264   264   264   264   264   264   264   264   264   264   264   264   264   264   264   264   264   264   264   264   264   264   264   264   264   264   264   264   264   264   264   264   264   264   264   264   264   264   264   264   264   264   264   264   264   264   264   264   264   264   264   264   264   264   264   264   264   264   264   264   264   264   264   264   264   264   264   264   264   264   264   264   264   264   264   264   264   264   264   264   264   264   264   264   264   264   264   264   264	4 2 3 3 4 1 2 .3 .1 .2 .2
CHOCO OWA  R CO18 A A A A A A A A A A A A A A A A A A A	9/11/00 in Melb DL: McKinnon S CQUIRED: Sign CLUB AZL Padres 1 (R) AZL Padres 2 (R) eague Totals  LAS, DAN W 12/24/97 in Buf CQUIRED: Sign A CRUZ, JI	ourne, A econdarned as a AVG .207 .121 .183 .124 .126 .12 .12 .12 .12 .12 .12 .12 .12 .12 .12	y Collegn internet G G 29 11 40 seventh ERA 3.09 9.00 2.03 3.00 3.61	e attional fi	R   112   1   12   14   2   2   14   2   2   14   2   2   14   2   14   2   14   2   14   2   16   16   16   16   16   16   16	H 2B 8 5 4 1 1 1 2 6 6 1 1 1 1 1 1 1 1 1 1 1 1 1 1	3B 0 0 0 0 ee 2016 SHO S 0 0 0	First-Ye  SV  0 1 0 1 1 2 5	ar Playe  IP 1.2 1 0.0 1 6.2 1 9.0	0 0 0 0 r Draft H R 11 6 2 10 2 8 8 3	2 2 4 4 8 8 10 11 6 13	OPEN SIGNI BB 7 0 7 7 T T T T T T T T T T T T T T T T	SO 28 19 47 ETOWNING D S CHOCKED BY 10 10 10 10 10 10 10 10 10 10 10 10 10	AY AG 3 0 3 N: Bufff AY AG 0OOL: C: John FBB 7 6 12 2 6 31 N: Gossay AY AG Seton : Jake	GE: 18 or Schut CS   0	OBP .281 .171 .252 Y S HS, at t (Pa 3 1 1 0 5 5 )	SLC   .26	4 2 3 3 4 1 2 .3 .1 .2 .2
ORN: CHOCO OWA R C OWA C	9/11/00 in Melb DL: McKinnon S CQUIRED: Sign CLUB AZL Padres 1 (R) AZL Padres 2 (R) eague Totals  LAS, DAN W 12/24/97 in Buf CQUIRED: Sign A CRUZ, JI	r: 204 falo, NY ned as a  W-L 1-2 0-2 1-1 2-6  T: 210 en, NY osco Prined as a  JLIO T: 170	y Collegn internal G	e attional fi B/T: 1  B/T: 1  B/T: 1  B/T: 1	R   112   1   12   14   2   2   14   2   2   14   2   2   14   2   14   2   14   2   14   2   16   16   16   16   16   16   16	H 2B 8 5 4 1 1 1 2 6 6 1 1 1 1 1 1 1 1 1 1 1 1 1 1	3B 0 0 0 0 ee 2016 SHO S 0 0 0	First-Ye  SV  0 1 0 1 1 2 5	ar Playe  IP 1.2 1 0.0 1 6.2 1 9.0	0 0 0 0 r Draft H R 11 6 2 10 2 8 8 3	2 2 4 4 8 8 10 11 6 13	OPEN SIGNI BB 7 0 7 7 7	SO 28 19 47 47 47 47 47 47 47 47 47 47 47 47 47	AY AG: Trevco SB 3 0 3 N: Bufffer OOL: C : John PBB 7 6 6 12 6 12 6 31 N: Gossav Seton Set	GE: 18 BF: 18 BF	OBP .281 .171 .252 Y S HS, at t (Pa 3 1 1 0 5 5 )	SLC   .26	4 2 3 3 4 1 2 .3 .1 .2 .2
ORN: CHOCO OWA R C OWA	9/11/00 in Melb DL: McKinnon S CQUIRED: Sign CLUB AZL Padres 1 (R) AZL Padres 1 (R) eague Totals  LAS, DAN  W 12/24/97 in Buf CQUIRED: Sign AZL Padres (R) AZL Padres 1 (R) Tir-City (A) Fir-City (A) Fort Wayne (A) eague Totals  A, CULLEN W 8/7/97 in Goshe CCQUIRED: Sign CQUIRED: Sign CQUIRED: Sign A CRUZ, JU W	T: 204 ffalo, NY ned as a  W-L 1-2 1-1 0-1 2-6  T: 210 en, NY losed as a  JLIO T: 170 to Domin	y Collegn interns  G 29 11 40  seventh  ERA 3.09 9.00 2.03 3.00 3.61	e attional f B/T: 1  AB 87 33 33 120  B/T: 1  B/T: 1  B/T: 1	R	H 28 8 5 4 1 1 2 6 0 0 0 0 0 0 0 0 0 0 0 0 0 0 0 0 0 0	3B   0   0   0   0   0   0   0   0   0	First-Ye  SV  0 1 0 1 1 2 5	ar Playe  IP 1.2 1 0.0 1 6.2 1 9.0	0 0 0 0 r Draft H R 11 6 2 10 2 8 8 3	2 2 4 4 8 8 10 11 6 13	OPEN SIGNI BB 70 77  HOMEO OPEN HIGH SIGNI R HR HR HR 10 22 6 1 0 0 0 0 0 0 0 0 0 0 0 0 0 0 0 0 0 0	SO  28 19 47 47 ETOWNING D SCHOED BY HB 0 0 1 0 1 0 2 2 2 ETOWNING D SCHOED BY	AY AG: Trevc  SB 3 0 3 3  N: Buffft AY AG  OOL: C: John 12 6 31  N: Gos AY AG  2: Seton 3 J  N: Gos AY AG  3 J  N: Gos AY AG  C: John AY AG  AY  AG  AY  AG  AY  AG  AY  AG  AY  AG  AY  AG  AY  AG  AY  AG  AY  AG  AY  AG  AY  AG  AY  AG  AY  AG  AY  AG  AY  AG  AY  AG  AY  AG  AY  AG  AY  AG  AG	GE: 18 or Schu  CS or Schu  Or	OBP	Padre   SLC   .266   .152   .233   LH   NY   ddres   O   O   LH   .234   .245   .245   .245   .245   .245   .245   .245   .245   .245   .245   .245   .245   .245   .245   .245   .245   .245   .245   .245   .245   .245   .245   .245   .245   .245   .245   .245   .245   .245   .245   .245   .245   .245   .245   .245   .245   .245   .245   .245   .245   .245   .245   .245   .245   .245   .245   .245   .245   .245   .245   .245   .245   .245   .245   .245   .245   .245   .245   .245   .245   .245   .245   .245   .245   .245   .245   .245   .245   .245   .245   .245   .245   .245   .245   .245   .245   .245   .245   .245   .245   .245   .245   .245   .245   .245   .245   .245   .245   .245   .245   .245   .245   .245   .245   .245   .245   .245   .245   .245   .245   .245   .245   .245   .245   .245   .245   .245   .245   .245   .245   .245   .245   .245   .245   .245   .245   .245   .245   .245   .245   .245   .245   .245   .245   .245   .245   .245   .245   .245   .245   .245   .245   .245   .245   .245   .245   .245   .245   .245   .245   .245   .245   .245   .245   .245   .245   .245   .245   .245   .245   .245   .245   .245   .245   .245   .245   .245   .245   .245   .245   .245   .245   .245   .245   .245   .245   .245   .245   .245   .245   .245   .245   .245   .245   .245   .245   .245   .245   .245   .245   .245   .245   .245   .245   .245   .245   .245   .245   .245   .245   .245   .245   .245   .245   .245   .245   .245   .245   .245   .245   .245   .245   .245   .245   .245   .245   .245   .245   .245   .245   .245   .245   .245   .245   .245   .245   .245   .245   .245   .245   .245   .245   .245   .245   .245   .245   .245   .245   .245   .245   .245   .245   .245   .245   .245   .245   .245   .245   .245   .245   .245   .245   .245   .245   .245   .245   .245   .245   .245   .245   .245   .245   .245   .245   .245   .245   .245   .245   .245   .245   .245   .245   .245   .245   .245   .245   .245   .245   .245   .245   .245   .245   .245   .245   .245   .245   .245   .245   .245   .245   .245   .245	4 2 3 3 4 1 2 .3 .1 .2 .2
ORN: CHOCO OWA  R CHOCO OWA  DELL IT: 6-4 OGN: OWA  DELL IT: 6-3 OGN: OWA  OWA  OWA  OWA  OWA  OWA  OWA  OWA	9/11/00 in Melb DL: McKinnon S CQUIRED: Sign CLUB AZL Padres 1 (R) AZL Padres 2 (R) eague Totals  LAS, DAN W 12/24/97 in Buf CQUIRED: Sign CQU	T: 204 falo, NY ned as a  W-L 1-2 0-2 1-1 2-6  T: 210 en, NY Sosco Prined as a  JLIO T: 100 Timed as a	y Collegn interns  G 29 11 40  seventh  ERA 3.09 9.00 2.03 3.00 3.61	e attional f B/T: 1  AB 87 33 33 120  B/T: 1  B/T: 1  B/T: 1	R	H 28 8 5 4 1 1 2 6 0 0 0 0 0 0 0 0 0 0 0 0 0 0 0 0 0 0	3B   0   0   0   0   0   0   0   0   0	First-Ye  SV  0 1 0 1 1 2 5	IP 1.2 1 1 2 1 1 1 1 1 1 1 1 1 1 1 1 1 1 1	0 0 0 r Draft H F 1 2 10 2 2 6 8 3 3 25	2 2 4 4	OPEN SIGNI BB 7 0 7 THOMES OPEN HIGH SIGNI R 4 H R 1 0 2 2 6 6 0 0 3 3 2 2	SO 28 19 47 47 47 ETOWING D SCHOOL SC	AY AG: Trevc  SB 3 0 3  N: Bufflid AY AG  OOL: C : John  BBB 7 6 6 12 2 6 31  N: Gos AY AG  N: Gy AY AG  AY AG  AY AG  SHANAY AG  SHANAY AG  C : Alvin	GE: 18 or Schulder Sc	OBP	Padre   SLC   .266   .152   .233   LH   NY   ddres   O   O   LH   .234   .245   .245   .245   .245   .245   .245   .245   .245   .245   .245   .245   .245   .245   .245   .245   .245   .245   .245   .245   .245   .245   .245   .245   .245   .245   .245   .245   .245   .245   .245   .245   .245   .245   .245   .245   .245   .245   .245   .245   .245   .245   .245   .245   .245   .245   .245   .245   .245   .245   .245   .245   .245   .245   .245   .245   .245   .245   .245   .245   .245   .245   .245   .245   .245   .245   .245   .245   .245   .245   .245   .245   .245   .245   .245   .245   .245   .245   .245   .245   .245   .245   .245   .245   .245   .245   .245   .245   .245   .245   .245   .245   .245   .245   .245   .245   .245   .245   .245   .245   .245   .245   .245   .245   .245   .245   .245   .245   .245   .245   .245   .245   .245   .245   .245   .245   .245   .245   .245   .245   .245   .245   .245   .245   .245   .245   .245   .245   .245   .245   .245   .245   .245   .245   .245   .245   .245   .245   .245   .245   .245   .245   .245   .245   .245   .245   .245   .245   .245   .245   .245   .245   .245   .245   .245   .245   .245   .245   .245   .245   .245   .245   .245   .245   .245   .245   .245   .245   .245   .245   .245   .245   .245   .245   .245   .245   .245   .245   .245   .245   .245   .245   .245   .245   .245   .245   .245   .245   .245   .245   .245   .245   .245   .245   .245   .245   .245   .245   .245   .245   .245   .245   .245   .245   .245   .245   .245   .245   .245   .245   .245   .245   .245   .245   .245   .245   .245   .245   .245   .245   .245   .245   .245   .245   .245   .245   .245   .245   .245   .245   .245   .245   .245   .245   .245   .245   .245   .245   .245   .245   .245   .245   .245   .245   .245   .245   .245   .245   .245   .245   .245   .245   .245   .245   .245   .245   .245   .245   .245   .245   .245   .245   .245   .245   .245   .245   .245   .245   .245   .245   .245   .245   .245   .245   .245   .245   .245   .245   .245   .245   .245   .245   .245	4 2 3 4 1 1 2 .2 .2 .2 .1
ORN: CHOC OWA  R CHOC DAL IT: GOIT OF N: CHOC DAL IT: GOIT DAL IT: GOIT DAN T:	9/11/00 in Melb DL: McKinnon S CQUIRED: Sign CLUB AZL Padres 1 (R) AZL Padres 2 (R) eague Totals  LAS, DAN  12/24/97 in Buf CQUIRED: Sign CLUB AZL Padres (R) AZL Padres (R) AZL Padres 1 (R) Tri-City (A) Fir-City (A) Fort Wayne (A) eague Totals  A, CULLEN W 8/7/97 in Goshe CQUIRED: Sign LA CRUZ, JU W 1/29/01 in Sant CQUIRED: Sign LA CQUIRED: Sig	T: 204 falo, NY ned as a  W-L 1-2 0-2 1-1 2-6  T: 210 en, NY ned as a  JLIO T: 170 no Domin ned as a	y Collegn internal G G 29 11 40  seventh  ERA 3.09 9.00 2.03 3.61  ep (NJ) 30th-rou	e e attional f AB 87 33 3120  B/T: 1  B/T: 1  B/T: 1  B/T: 1  B/T: 1	R	H 2B 8 5 5 6 6 6 6 6 6 6 6 6 6 6 6 6 6 6 6 6	3B   0   0   0   0   0   0   0   0   0	0 6 0 0 0 0 0 0 0 0 0 0 0 0 0 0 0 0 0 0	8 0 0 0 0 0 0 0 0 0 0 0 0 0 0 0 0 0 0 0	0 0 0 r Draft H F 1 2 10 2 2 6 8 3 3 25	2 2 4 4	OPEN SIGNI BB 7 0 7 THOMES OPEN HIGH SIGNI R 4 H R 1 0 2 2 6 6 0 0 3 3 2 2	SO 28 19 47 47 47 ETOWING D SCHOOL SC	AY AG: Trevc  SB 3 0 3  N: Buffl AY AG  OOL: C : John  BB 7 6 12 2 6 31  N: Gos AY AG	GE: 18 BE: 18 September 19 Sept	OBP	Padru   SLC   .264   .152   .233   LH   NY   .154   .234   .235   LH   NY   .154   .235   .235   .235   .235   .235   .235   .235   .235   .235   .235   .235   .235   .235   .235   .235   .235   .235   .235   .235   .235   .235   .235   .235   .235   .235   .235   .235   .235   .235   .235   .235   .235   .235   .235   .235   .235   .235   .235   .235   .235   .235   .235   .235   .235   .235   .235   .235   .235   .235   .235   .235   .235   .235   .235   .235   .235   .235   .235   .235   .235   .235   .235   .235   .235   .235   .235   .235   .235   .235   .235   .235   .235   .235   .235   .235   .235   .235   .235   .235   .235   .235   .235   .235   .235   .235   .235   .235   .235   .235   .235   .235   .235   .235   .235   .235   .235   .235   .235   .235   .235   .235   .235   .235   .235   .235   .235   .235   .235   .235   .235   .235   .235   .235   .235   .235   .235   .235   .235   .235   .235   .235   .235   .235   .235   .235   .235   .235   .235   .235   .235   .235   .235   .235   .235   .235   .235   .235   .235   .235   .235   .235   .235   .235   .235   .235   .235   .235   .235   .235   .235   .235   .235   .235   .235   .235   .235   .235   .235   .235   .235   .235   .235   .235   .235   .235   .235   .235   .235   .235   .235   .235   .235   .235   .235   .235   .235   .235   .235   .235   .235   .235   .235   .235   .235   .235   .235   .235   .235   .235   .235   .235   .235   .235   .235   .235   .235   .235   .235   .235   .235   .235   .235   .235   .235   .235   .235   .235   .235   .235   .235   .235   .235   .235   .235   .235   .235   .235   .235   .235   .235   .235   .235   .235   .235   .235   .235   .235   .235   .235   .235   .235   .235   .235   .235   .235   .235   .235   .235   .235   .235   .235   .235   .235   .235   .235   .235   .235   .235   .235   .235   .235   .235   .235   .235   .235   .235   .235   .235   .235   .235   .235   .235   .235   .235   .235   .235   .235   .235   .235   .235   .235   .235   .235   .235   .235   .235   .235   .235   .235   .235   .	4 4 2 3 4 1 2 3 1 1 1 1 1 1 1 1 1
ORN: OWA  R C ORN: ORN: ORN: ORN: ORN: ORN: ORN: ORN:	9/11/00 in Melb DL: McKinnon S CQUIRED: Sign CLUB AZL Padres 1 (R) AZL Padres 2 (R) eague Totals  LAS, DAN W 12/24/97 in Buf CQUIRED: Sign CQU	T: 204 falo, NY ned as a  W-L 1-2 0-2 1-1 2-6  T: 210 en, NY Sosco Prined as a  JLIO T: 100 Timed as a	y Collegn internal G	e ational f AB 87 33 33 120  B/T: 1 6 7 32  B/T: 1 AB	R	H 28 8 5 5 6 6 6 6 6 6 6 6 6 6 6 6 6 6 6 6	3B   0   0   0   0   0   0   0   0   0	0 6 0 0 0 0 0 0 0 0 0 0 0 0 0 0 0 0 0 0	8 0 0 0 0 0 0 0 0 0 0 0 0 0 0 0 0 0 0 0	0 0 0 r Draft H R R 11 6 2 2 6 8 3 3 25	2 2 4 4 4 5 5 5 2 5 2 5 4 1 HP	OPEN SIGNI BB 70 77  HOME OPEN HIGH HOME OPEN SIGNI OPEN SIGNI HOME OPEN SIGNI BB BB	SO 28 19 47 ETOWING D SCHOED BY HB 10 10 10 10 10 10 10 10 10 10 10 10 10	N: Buffling N: Buffling N: Buffling N: Buffling N: Buffling N: Buffling N: Gos N: Seton S: Jake N: Gos AY AG S: Alvin SB	GE: 18 BE: 18 September 19 Sept	OBP 281 171 2252  Y S HS, art (Pa WP 3 1 1 0 5 5 1 1 1 1 1 1 1 1 1 1 1 1 1 1 1	Padru   SLC   264   152   264   152   264   152   264   152   264   152   264   152   264   264   264   264   264   264   264   264   264   264   264   264   264   264   264   264   264   264   264   264   264   264   264   264   264   264   264   264   264   264   264   264   264   264   264   264   264   264   264   264   264   264   264   264   264   264   264   264   264   264   264   264   264   264   264   264   264   264   264   264   264   264   264   264   264   264   264   264   264   264   264   264   264   264   264   264   264   264   264   264   264   264   264   264   264   264   264   264   264   264   264   264   264   264   264   264   264   264   264   264   264   264   264   264   264   264   264   264   264   264   264   264   264   264   264   264   264   264   264   264   264   264   264   264   264   264   264   264   264   264   264   264   264   264   264   264   264   264   264   264   264   264   264   264   264   264   264   264   264   264   264   264   264   264   264   264   264   264   264   264   264   264   264   264   264   264   264   264   264   264   264   264   264   264   264   264   264   264   264   264   264   264   264   264   264   264   264   264   264   264   264   264   264   264   264   264   264   264   264   264   264   264   264   264   264   264   264   264   264   264   264   264   264   264   264   264   264   264   264   264   264   264   264   264   264   264   264   264   264   264   264   264   264   264   264   264   264   264   264   264   264   264   264   264   264   264   264   264   264   264   264   264   264   264   264   264   264   264   264   264   264   264   264   264   264   264   264   264   264   264   264   264   264   264   264   264   264   264   264   264   264   264   264   264   264   264   264   264   264   264   264   264   264   264   264   264   264   264   264   264   264   264   264   264   264   264   264   264   264   264   264   264   264   264   264   264   264   264   264   264   264   264   264   264   264   264   26	4 2 3 3 HP NJ NF
ORN: OWA  R C ORN: ORN: ORN: ORN: ORN: ORN: ORN: ORN:	9/11/00 in Melb DL: McKinnon S CQUIRED: Sign CLUB AZL Padres 1 (R) AZL Padres 2 (R) eague Totals  LAS, DAN W 12/24/97 in Buf CQUIRED: Sign CQU	T: 204 falo, NY ned as a  W-L 1-2 0-2 1-1 2-6  T: 210 en, NY Sosco Prined as a  JLIO T: 100 Timed as a	y Collegn internal G	e ational f AB 87 33 33 120  B/T: 1 6 7 32  B/T: 1 AB	R	H 28 8 5 5 6 6 6 6 6 6 6 6 6 6 6 6 6 6 6 6	3B   0   0   0   0   0   0   0   0   0	0 6 0 0 0 0 0 0 0 0 0 0 0 0 0 0 0 0 0 0	8 0 0 0 0 0 0 0 0 0 0 0 0 0 0 0 0 0 0 0	0 0 0 r Draft H R R 11 6 2 2 6 8 3 3 25	2 2 4 4 4 5 5 5 2 5 2 5 4 1 HP	OPEN SIGNI BB 70 77  HOMEOOPEN HIGH 100 2 2 3 3 2 2 3 3 2 2 3 3 2 2 3 3 3 2 3 3 3 3 3 3 3 3 3 3 3 3 3 3 3 3 3 3 3 3	SO 28 19 47 ETOWING D SCHOED BY HB 10 10 10 10 10 10 10 10 10 10 10 10 10	AY AG SB 3 0 3 N: Bufff AY AG OOL: C John BB 6 12 6 13 1 N: Gos AY AG Seton Seton Stay AY AG Seton Set	CS O 1 1 1 1 1 1 1 1 1 1 1 1 1 1 1 1 1 1	OBP	Padru   SLC   26-26-25-23   SLC   SLC   23-35-25-25-25-25-25-25-25-25-25-25-25-25-25	4 4 2 2 3 3 1 F

**OPENING DAY AGE: 17** 

#### SCOUTING & PLAYER DEVELOPMENT

DIAZ, JOSTTIN INF HT: 6-0 WT: 170 B/T: S/R HOMETOWN: Santo Domingo, DR BORN: 5/18/02 in Santo Domingo, DR **OPENING DAY AGE: 16** HOW ACQUIRED: Signed as an international free agent: 7/2/18 SIGNED BY: Felix Felix & Ysrael Roias (Padres) DISABATINO, DOMINIC RHP HT: 6-5 HOMETOWN: Middletown, DE WT: 190 B/T: R/R BORN: 3/21/96 in Middletown, DE **OPENING DAY AGE: 23** HIGH SCHOOL: St. Mark's High School (DE) COLLEGE: Harford Community College SIGNED BY: Dustin Johnson (Padres) HOW ACQUIRED: Signed as a 20th-round selection in the 2016 First-Year Player Draft CLUB Tri-City (A) AZL Padres (R) **ERA** 0.00 2016 .000 13 ŏ 9.58 12 10.1 13 2016 0 - 12017 Did Not Play Did Not Play 2018 Minor League Totals 0-1 7.82 14 O 0 0 0 12.2 15 13 11 2 5 15 5 0 .283 INF DUARTE, VICTOR HOMETOWN: Tucupita, VE WT: 170 B/T: R/R BORN: 2/23/01 in Tucupita, VE **OPENING DAY AGE: 23** SIGNED BY: Yfrain Linares & Luis Prieto (Padres) HOW ACQUIRED: Signed as an international free agent: 7/2/18 **EASLEY, NATE** INF/OF HOMETOWN: Glendale, AZ OPENING DAY AGE: 23 HT: 5-10 WT: 170 R/T· R/R BORN: 1/11/96 in Glendale, AZ HIGH SCHOOL: Sandra Day O'Connor (AZ)
HOW ACQUIRED: Signed as a 23rd-round selection in the 2016 First-Year Player Draft COLLEGE: Yavapai College (AZ) SIGNED BY: Doug Banks (Padres) ΗP OBP 2016 Tri-City (A) Lake Elsinore (A) 261 67 241 46 385 340 14 .059 ŏ .059 .059 2017 17 0 0 n n n 2 n 4 0 0 0 2 Fort Wayne (A) .261 77 257 39 67 14 25 4 0 41 64 14 4 367 .393 44 34 23 Lake Elsinore (A) Minor League Totals 250 870 135 228 46 13 10 88 124 37 12 357 .379 ECHAVARRIA, VLADIMIR INF WT: 160 HOMETOWN: Santo Domingo, DR HT: 5-11 B/T: R/R BORN: 4/12/00 in Santo Domingo, DR **OPENING DAY AGE: 18** HOW ACQUIRED: Signed as an international free agent: 7/2/17 SIGNED BY: Alvin Duran & Jhonathan Feliz (Padres) RBI OBP 2B 3B HR SH SF HP BB SO SB CS 2018 DSL Padres (R) 8 55 413 **EDWARDS, XAVIER** INF HT: 5-9 WT: 160 B/T: S/R HOMETOWN: Mineola, NY BORN: 8/9/99 in Mineola, NY **OPENING DAY AGE: 19** HIGH SCHOOL: North Broward Prep. (FL) SIGNED BY: Brian Cruz (Padres) HOW ACQUIRED: Signed in Competitive Balance Round A of the 2018 First-Year Player Draft AZL Padres 1 (R) OBP .466 384 Tri-City (A) 27 55 Minor League Totals 159 40 .453 409 5 RHP EUSEBIO, LUIS WT: 180 B/T: R/R HOMETOWN: Cabrera, DR BORN: March 15, 1996 in Cabrera, DR **OPENING DAY AGE: 23** HOW ACQUIRED: Signed as an international free agent: 12/5/16 SIGNED BY: Felix Feliz & Alvin Duran (Padres) ERA ΗВ вв CG S۷ so WP GS AVG DSL Padres (R) .333 2018 AZL Padres 1 (R) 0-0 15 00 n Ó n n 3.0 4 5 5 0 3 2 3 0 23 67 .260 AZL Padres 2 (R) 5.00 4.58 36.0 96.1 34 88 19 **53** 12 29 2-7 12 67 Minor League Totals **FABIAN, ALBERT** 0F HOMETOWN: Santiago, DR HT: 6-0 WT: 215 B/T: 1 /I

HOW ACQUIRED: Signed as an international free agent: 7/2/18

SIGNED BY: Felix Felix & Alvin Duran (Padres)

FEIGHT, NICK

INF

HT: 5-11

WT: 205

B/T: R/R

HOMETOWN: Gainsville, VA

BORN: 12/21/01 in Santiago, DR

BORN: 11/4/95 in Sacramento, CA **OPENING DAY AGE: 23** HIGH SCHOOL: Battlefield High School (VA) COLLEGE: UNC Wilmington (NC) SIGNED BY: Nick Brannon (Padres) HOW ACQUIRED: Signed as a 19th-round selection in the 2017 First-Year Player Draft R RR SH SE HP CS ORP RR SO SR SLG Е 2017 AZL Padres 2 (R) .247 40 150 380 5 4 30 37 18 2018 Fort Wayne (A) Minor League Totals



FELIZ, IGNACIO								RHP
			for RHP Walk	er Lockett: 1:	1/20/18		WN: Santo Domino DAY AGE: 19	
YR CLUB 2017 Indians (R) 2018 Indians 2 (R) Indians 1 (R) Minor League Totals	W-L ER 2-4 4.3 4-2 2.1 1-1 5.7 7-7 3.7	A G GS 9 13 13 2 7 7 3 3 3	CG SHO 0 0 0 0	SV         II           0         55.           0         34.           0         11.           0         100.	P H F 1 47 36 0 23 13 0 11	3 8 0 9 7 0	4 41 42 4 4 10 36 4 1 4 18 2	VP         BK         AVG           5         1         .239           4         1         .192           2         0         .250           1         2         .224
FERNANDEZ, JU	AN							С
HT: 5-11 WT: BORN: 3/7/99 in Valenci HOW ACQUIRED: Signe		B/T: R/R rnational free a	gent: 3/2/16			OPENING	WN: Valencia, VE DAY AGE: 20 BY: Yfrain Linares	
YR         CLUB           2016         DSL Padres (R)           2017         AZL Padres 1 (R)           AZL Padres 2 (R)           2018         Fort Wayne (A)           Minor League Totals	AVG         G           .353         33           .250         8           .307         27           .224         66           .268         134	AB R 85 13 24 5 88 18 232 22 429 58	H         2B         3B           30         3         1           6         1         0           27         8         2           52         13         0           15         25         3	HR RBI 1 17 1 3 2 15 2 23 6 58	\$\begin{array}{cccccccccccccccccccccccccccccccccccc	HP         BB         SO           4         17         16           1         0         0           3         9         14           4         20         49           12         46         79	SB         CS         OBI           0         1         .473           0         0         .286           3         1         .399           0         4         .299           3         6         .353	2 .447 6 0 .417 0 0 .511 3 6 .306 7
FERNANDEZ, OM	1AR							LHP
HT: 5-11 WT: BORN: 4/20/99 in Carora HOW ACQUIRED: Signe		B/T: L/L rnational free a	gent: 10/8/15			OPENING	WN: Carora, VE DAY AGE: 19 BY: Victor Magdale	eno (Padres)
YR         CLUB           2016         DSL Padres (R)           2017         AZL Padres 2 (R)           2018         AZL Padres 1 (R)           Minor League Totals	W-L         ER           3-0         0.7           3-2         7.7           2-0         3.6           8-2         3.6	6 12 12 5 10 10 6 11 0	2 0 0 0 0 0 0	SV         II           0         59.           0         40.           1         19.           1         119.	1 33 ( 2 55 4 2 21 1	1 35 5 0 8 0	5 11 30 5 5 22 31 0 7 13	WP         BK         AVG           5         0         .162           1         1         .329           3         1         .288           9         2         .245
FOX, MASON								RHP
HT: 6-2 WT: BORN: 1/7/97 in Ashevil HIGH SCHOOL: Pisgah HOW ACQUIRED: Signe	High School		in the 2018 F	First-Year Pla	ıyer Draft	OPENING COLLEGE	WN: Canton, NC DAY AGE: 22 E: Gardner-Webb U BY: Nick Brannon (	
YR CLUB 2018 AZL Padres 2 (R)	W-L ER 1-1 3.8			SV II 2 21.		R ER HR H 9 9 1		<b>VP BK AVG</b> 2 0 .182
FRANCISCO, YO	RDI							OF
HT: 6-1 WT: BORN: 3/14/97 in Santia HOW ACQUIRED: Signe		B/T: L/R drafted free age	ent: 12/23/15			OPENING	WN: Puerto Plata, DAY AGE: 22 BY: Victor Magdale	
YR CLUB 2016 DSL Padres (R)	AVG G	<b>AB R</b> 142 18	H 2B 3B	<b>HR RBI</b> 0 12	<b>SH SF</b> 0 1	<b>HP BB SO</b> 3 19 61	SB CS OBI 8 5 .309	
2017 DSL Padres (R) 2017 DSL Padres (R) 2018 AZL Padres 2 (R) Minor League Totals	.275 65 .262 38 .252 150	247 29 126 19	29 4 4 68 12 3 33 6 0 <b>30 22 7</b>	3 31 2 22 5 65	0 1 2 0 <b>2 2</b>	9 14 49 6 12 33 18 45 143	6 1 .33 6 4 .35 20 10 .33	6 .385 2 4 .357 1
GALINDO, JOE								RHP
HT: 6-4 WT: BORN: May 16, 1995 in HIGH SCHOOL: Montwo HOW ACQUIRED: Signe	ood High Sch		ı in the 2016 l	First-Year Pla	ayer Draft	OPENING COLLEGE	WN: El Paso, TX DAY AGE: 23 E: New Mexico Sta BY: Doug Banks (F	
YR CLUB 2017 Lake Elsinore (A) Tri-City (A)	<b>W-L ER</b> 0-0 0.0 1-0 0.0	0 1 (	0 0	<b>SV</b> II 0 1. 1 15.	0 0 (		0 0 2 0	WP BK AVG 0 0 .000 0 0 .100
Fort Wayne (A) 2018 Tri-City (A) Fort Wayne (A) Minor League Totals	1-1 3.3 2-0 2.2 0-1 6.7 4-2 2.2	8 23 ( 5 2 (	0 0	1 21. 1 23. 0 2. 3 64.	2 16 9 2 0 3	9 6 1 3 2 0	2 14 30 ° 0 4 1 0	3 0 .217 1 0 .195 0 0 .000 4 <b>0 .173</b>
GARCIA, JEFERS	SON							RHP
	: 165 o, VE	B/T: R/R	gent: 7/6/17		SI	OPENING	<b>WN:</b> Turmero, VE <b>DAY AGE:</b> 19 In Linares & Luis Pr	rieto (Padres)
YR CLUB	W-L ER	A G GS	CG SHO	SV II	Р Н Б	R ER HR H	B BB SO V	VP BK AVG
2017 DSL Padres (R) 2018 AZL Padres 1 (R) Tri-City (A) AZL Padres 2 (R) DSL Padres (R) Minor League Totals	0-0 0.0 3-1 3.7 0-1 9.0 1-1 6.8 0-0 2.0 4-3 4.5	7 7 5 0 1 6 9 5 0 3	0 0 0 0 0 0 0 0	0 1. 0 28. 0 3. 1 15. 0 9. 1 57.	2 25 17 0 5 3 2 22 13 0 6	7 12 0 3 3 0 3 12 1 2 2 0	1 11 38 3 0 3 4 1 6 14 9 0 2 15	0 0 .333 3 0 .227 1 0 .357 5 0 .328 2 0 .176 1 0 .259

GARCIA, JOSE							LHI	Р
		B/T: L/L rnational free ag	ent: 12/21/16		(	HOMETOWN: Cor DPENING DAY AC SIGNED BY: Yfrai		)
CLUB O17 DSL Padres (R) O18 DSL Padres (R) Innor League Totals	W-L ER 0-0 2.4 1-1 2.1 1-1 2.2	0 11 0 7 17 1	0 0	0 15.0 5 29.0	H R ER 13 5 4 17 8 7 30 13 11	HR HB BB 1 1 1 4 2 2 5 3 3 9	31 5 0	.228 .168
GARCIA, JUAN							IN	F
HT: 6-0 WT BORN: 3/16/01 in Santo HOW ACQUIRED: Sign			ent: 1/3/18		(	HOMETOWN: Sa DPENINGxd DAY BIGNED BY: Jose	<b>AGE</b> : 18	
CLUB DSL Padres (R)	AVG G .093 34	<b>AB R</b> 86 14	<b>H 2B 3B H</b> 8 2 0	HR RBI SH 1 7 0	SF HP B	B SO SB 20 52 3	CS OBP SLG 2 .313 .151	
GATEWOOD, NIC	CK							С
HT: 6-1 WT BORN: 7/17/97 in Dulut HIGH SCHOOL: Peach HOW ACQUIRED: Sign	tree Ridge Hi		in the 2018 Fin	st-Year Player	(			
(R CLUB 1018 AZL Padres 1 (R) Tri-City (A) Minor League Totals	AVG G .283 54 .190 6	219 28 6 21 2	H 2B 3B F 22 18 1 4 2 0 66 20 1	HR RBI SH 5 37 0 0 1 0 5 38 0	0 0	B SO SB  3 52 0 1 7 0  4 59 0	CS OBP SLG 0 .323 .443 0 .227 .286 0 .315 .429	1 2
GERALDO, JOS		2-10 30 0	20 1	U 00 0	- I	U	0 .315 .429	
<u> </u>	ī: 200 , DR	B/T: R/R rnational free ag	ent: 1/12/18		(	HOMETOWN: AZU DPENING DAY AC BIGNED BY: Felix	a, DR <b>SE:</b> 20	•
CLUB DSL Padres (R)	<b>W-L ER</b> 1-0 4.7		<b>CG SHO S</b>		H R ER	<b>HR HB BB</b> 1 1 7	SO WP BK 1	.239
GETTYS, MICHA	EL						0	F
HT: 6-1 WT BORN: October 22, 199 HIGH SCHOOL: Gaines HOW ACQUIRED: Sign	sville High Sc	hool (GA)	on in the 2014 F	irst-Year Playe	(	HOMETOWN: Ga DPENING DAY AC BIGNED BY: Andr		1
(R CLUB 1014 AZL Padres (R) 1015 Fort Wayne (A) 1016 Lake Elsinore (A) Fort Wayne (A) 1017 Lake Elsinore (A) 1018 San Antonio (AA) 1010 League Totals	AVG         G           .310         52           .231         122           .306         60           .304         68           .254         116           .230         125           .261         543	213 29 6 494 62 11 248 40 7 257 37 7 457 84 11	66 8 5 4 27 6 6 13 0 78 10 5 6 22 4 9 22 3	IR         RBI         SH           3         38         1           6         44         1           9         33         2           3         27         2           17         51         2           15         53         4           53         246         12	5 1 2 2 3 1 2 10 1 2 6 4	5 66 14 28 162 20 17 77 9 18 69 24 16 191 22 31 160 17	CS         OBP         SLG           2         .353         .437           10         .271         .346           6         .356         .468           10         .369         .416           8         .329         .431           6         .290         .399           42         .318         .408	10 6 8 8 1 6 4 9
GIRON, RUDDY							IN	F
HT: 5-11 WT BORN: 1/4/97 in Santo HOW ACQUIRED: Sign			nt: 7/2/13		(	HOMETOWN: Sar OPENING DAY AC OBY: Felix Feliz 8		dres
(R CLUB 1015 CAT Padres (R) 1016 CAT Wayne (A) 1016 Lake Elsinore (A) 1017 Lake Elsinore (A) 1018 Lake Elsinore (A) 1018 AZL Padres 1 (R) 1019 San Antonio (AA) 1019 AZL Padres 2 (R)	AVG G  .168 48 .285 96 .426 14 .222 106 .233 117 .255 57 .348 7 .231 9 .200 2 .244 456	185 23 3 386 58 11 47 7 2 401 49 8 450 50 10 212 22 5	11 10 0 0 12 4 10 7 1 19 23 2 15 26 2 14 12 1 8 1 0 6 2 0 1 1 0	HR RBI SH 0 13 3 9 49 1 1 5 0 2 20 10 7 36 1 2 24 1 1 2 0 1 2 1 0 1 0 23 152 17	0 0 0 1 3	8 42 1 199 68 15 3 13 1 134 74 8 33 119 13 6 51 2 3 1 1 1 9 0 0 0 0	CS         OBP         SLG           2         205         .222           14         .335         .407           0         .460         .681           7         .284         .304           2         .290         .347           2         .276         .349           0         .444         .522           0         .259         .423           0         .333         .400           27         .295         .350	2 13 2 24 3 25 3 12 3 12 3 ()
GONZALEZ, JES		1750 210 42	.4 34 10	20 102 17	0 3 1	17 377 41	LH	
<u> </u>	ī: 160 ua, VE	B/T: R/R rnational free ag	ent: 7/2/17		(	HOMETOWN: Ara DPENING DAY AC BY: Yfrain Linares	gua, VE	
CLUB 2018 DSL Padres (R)	W-L ER 4-2 2.2		CG SHO S		H R ER 43 17 12	<b>HR HB BB</b> 1 2 7	<b>SO WP BK</b> 45 6 0	.23
GORE, MacKEN							LH	Р
HT: 6-3 W7 BORN: 2/24/99 in White HIGH SCHOOL: White HOW ACQUIRED: Sign	ille High Sch		third overall) in	the 2017 First-	(			
CLUB O17 AZL Padres 1 (R)	W-L ER 0-1 1.2 2-5 4.4	7 7 7		0 21.1	H R ER 14 5 3 61 35 30	HR HB BB 0 1 7 5 5 18		.184 .260



GREENE, MARCUS		C
HT: 5-11 WT: 200 BORN: 8/19/94 in Pomona, ( HIGH SCHOOL: Vista del La HOW ACQUIRED: From the	CA go High School (CA)	HOMETOWN: Palm Springs, CA OPENING DAY AGE: 24 COLLEGE: New Mexico JC RHP Jon Edwards) in exchange for OF Will Venable: 8/18/15.
YR         CLUB         AVG           2013         Spokane (A)         227           2014         Hickory (A)         .17           Spokane (A)         .316           2015         Hickory (A)         .218           2016         Lake Elsinore (A)         .14           Fort Wayne (A)         .217	58 203 27 46 11 1 13 39 5 7 1 1 3 42 148 30 47 9 2 3 25 78 17 17 5 1 18 63 5 9 1 106 10 23 5 0	3 15 0 0 4 41 49 3 2 .367 .335 6 0 1 0 0 1 9 15 0 0 .347 .256 1 3 24 0 1 9 26 30 7 0 .446 .466 3 5 9 0 0 2 16 23 2 0 .365 .500 4 1 4 0 0 2 6 22 0 0 .239 .206 3 5 13 1 2 1 10 31 0 2 .286 .406 5
2017 Fort Wayne (A) .270 2018 Lake Elsinore (A) .256 Minor League Totals .247	5 51 168 21 43 7 0 7 322 1090 163 269 60 5	2 21 0 0 1 17 45 0 0 328 333 2 30 132 1 6 25 165 274 15 6 357 394 28
GUARATE, CARLOS HT: 6-2 WT: 178 BORN: 3/30/01 in Cojedes, \ HOW ACQUIRED: Signed as	B/T: R/R	RHP  HOMETOWN: Cojedes, VE  OPENING DAY AGE: 17  SIGNED BY: Trevor Schumm, Yfrain Linares, Luis Prieto (Padres)
YR         CLUB         W-           2018         DSL Padres (R)         1-		SV         IP         H         R         ER         HR         HB         BB         SO         WP         BK         AVG           0         27.0         21         11         7         1         1         7         20         1         0         .219
GUERRA, EMMANUI HT: 6-3 WT: 185 BORN: 11/16/00 in Los Robl HOW ACQUIRED: Signed as	B/T: R/R	INF  HOMETOWN: Los Robles, VE  OPENING DAY AGE: 18  SIGNED: Yfrain Linares, Trevor Schumm, Antonio Alejos (Padres)
YR         CLUB         AVO           2018         DSL Padres (R)         .221		HR         RBI         SH         SF         HP         BB         SO         SB         CS         OBP         SLG         E           7         34         0         2         10         44         77         4         0         .386         .395         5
GUERRERO, JORDA HT: 6-5 WT: 266 BORN: 8/1/96 in Sarasota, F HIGH SCHOOL: Braden Riv HOW ACQUIRED: Signed as	<b>B/T</b> : R/R L	HOMETOWN: Sarasota, FL OPENING DAY AGE: 22 COLLEGE: Polk State (FL)
YR         CLUB         W-           2015         AZL Padres (R)         3-           2016         Tir-City (A)         4-           2017         Tri-City (A)         1-           Fort Wayne (A)         0-           Fort Wayne (A)         0-           Minor League Totals         8-	1 4.23 13 3 0 0 5 4.34 10 7 0 0 1 1 1.69 13 0 0 0 1 2.77 11 0 0 0 1 0.00 22 0 0	SV         IP         H         R         ER         HR         HB         BB         SO         WP         BK         AVG           1         27.2         31         14         13         1         0         13         27         4         0         .274           0         37.1         39         27         18         2         3         22         23         4         2         .265           0         21.1         13         5         4         0         2         7         34         2         0         .173           0         13.0         11         5         4         0         1         10         18         3         0         .239           8         22.1         9         3         0         0         1         7         29         1         0         .125           0         20.0         19         8         8         1         3         11         17         3         0         .253           9         141.2         122         62         47         4         10         70         148         17         2         .231 </td
GUILBE, SEAN HT: 6-1 WT: 190 BORN: 12/3/99 in Philadelph HIGH SCHOOL: Muhlenberg HOW ACQUIRED: Signed a	ia, PA	HOMETOWN: Philadelphia, PA OPENING DAY AGE: 19 SIGNED BY: Dustin Johnson (Padres)
YR         CLUB         AVG           2018         AZL Padres 2 (R)         .218		
GUZMAN, JONATHA HT: 5-10 WT: 180 BORN: 2/8/95 in San Cristob HOW ACQUIRED: Signed as	B/T: R/R	RHP HOMETOWN: San Cristobal, DR OPENING DAY AGE: 24 SIGNED BY: Felix Feliz (Padres)
YR         CLUB         W-           2015         DSL Padres (R)         2-           2016         AZL Padres (R)         2-           DSL Padres (R)         1-           2017         AZL Padres 1 (R)         1-           2018         Tir-City (A)         3-           Minor League Totals         9-	3 3.68 19 0 0 0 2 7.18 17 1 0 0 0 0.75 4 1 0 0 2 5.90 20 0 0 0 1 3.41 20 0 0	SV         IP         H         R         ER         HR         HB         BB         SO         WP         BK         AVG           0         36.2         31         32         15         2         9         26         30         12         0         .225           0         26.1         32         24         21         2         9         13         21         5         1         .299           0         12.0         9         1         1         0         3         3         12         0         1         .209           2         29.0         31         24         19         2         3         22         33         4         3         .274           1         34.1         27         18         13         1         5         17         45         3         2         .214           3         138.1         130         99         69         7         29         81         141         24         7         .246
GUZMAN, LUIS		INF
HT: 6-2 WT: 175 BORN: 6/20/98 in Santo Dor HOW ACQUIRED: Signed as		HOMETOWN: Santo Domingo, DR OPENING DAY AGE: 20 SIGNED BY: Felix Feliz & Israel Rojas (Padres)
YR         CLUB         AVG           2015         DSL Padres (R)         .341           2016         DSL Padres (R)         .302           2017         DSL Padres (R)         .236           2018         Lake Elsinore (A)         .15           AZL Padres 1 (R)         .262           Minor League Totals         .228	41 125 20 18 2 0 45 136 26 41 2 1 63 225 34 53 6 1 1 14 40 4 6 2 1 2 29 65 8 17 3 0	0 12 2 0 1 34 58 10 4 331 160 25 1 21 1 0 11 24 14 6 4 444 355 10 4 28 0 0 6 32 30 0 3 .346 .324 13 0 3 0 0 0 7 11 1 0 .277 .250 0 0 12 0 2 1 12 10 0 1 .375 .308 8

GUZMAN, MANNY	RHP
HT: 6-4 WT: 180 B/T: R/R	HOMETOWN: Bonao, DR
BORN: 11/1/99 in Bonao, DR HOW ACQUIRED: Signed as an international free agent: 7/2/16	OPENING DAY AGE: 19 SIGNED BY: Emenejildo Diaz, Felix Feliz, Chris Kemp (Padres)
YR         CLUB         W-L         ERA         G         GS         CG         SHO         SV           2017         AZL Padres 2 (R)         1-2         6.57         9         8         0         0         0	IP         H         R         ER         HR         HB         BB         SO         WP         BK         AVG           37.0         50         32         27         2         3         15         36         6         0         .323
2018 Tri-City (A) 1-1 6.14 2 2 0 0 0 AZL Padres 2 (R) 1-2 3.99 11 9 0 0 0	7.1 7 6 5 0 0 5 3 3 0 .250 49.2 41 25 22 2 2 15 50 14 0 .224
Minor League Totals 3-5 5.17 22 19 0 0 0	94.0 98 63 54 4 5 35 89 23 0 .268
GUZMAN, OLIBER	RHP
HT: 5-11 WT: 180 B/T: R/R BORN: 3/15/97 in Esperanza, DR HOW ACQUIRED: Signed as a non-drafted free agent: 7/2/15	HOMETOWN: Valverde, DR OPENING DAY AGE: 22 SIGNED BY: Emenejildo Diaz & Felix Feliz (Padres)
YR         CLUB         W-L         ERA         G         GS         CG         SHO         SV           2015         DSL Padres (R)         0-0         0.00         1         0         0         0         0	IP         H         R         ER         HR         HB         BB         SO         WP         BK         AVG           2.0         1         0         0         1         0         1         1         0         .167
2016 DSL Padres (R) 5-1 2.70 18 1 0 0 0	36.2 28 16 11 1 7 13 24 5 0 .214 id Not Play
	id Not Plaý 38.2 29 16 11 1 8 13 25 6 0 .212
HARRIS, JAWUAN	OF
HT: 5-9 WT: 195 B/T: R/R	HOMETOWN: Tallahassee, FL
BORN: 11/3/96 in Tallahassee HIGH SCHOOL: St. Thomas Aquinas (FL)	OPENING DAY AGE: 22 COLLEGE: Rutgers University (NJ)
HOW ACQUIRED: Signed as a seventh-round selection in the 2018 Firs  YR CLUB AVG G AB R H 2B 3B HR	st-Year Player Draft SIGNED BY: Jake Koenig (Padres)  RBI SH SF HP BB SO SB CS OBP SLG E
2018 AZL Padres 1 (R) .225 49 160 23 36 7 4 3	20 1 4 7 29 50 14 6 .360 .375 2
HEADEAN, WILL	LHP
HT: 6-4 WT: 230 B/T: R/L BORN: 10/11/93 in Lafayette, IN HIGH SCHOOL: Morton High School (IL) HOW ACQUIRED: Signed as a 13th-round selection in the 2015 First-Ye	HOMETOWN: Morton, IL OPENING DAY AGE: 25 COLLEGE: Illinois State ear Player Draft SIGNED BY: Jeff Stewart (Padres)
YR CLUB W-L ERA G GS CG SHO SV	IP H R ER HR HB BB SO WP BK AVG
2015 AZL Padres (R) 0-0 3.12 14 1 0 0 0 Tri-City (A) 1-0 0.00 1 0 0 0 0	26.0 28 9 9 0 0 7 34 3 1 .267 2.2 2 0 0 0 0 0 5 0 0 .222 18.0 20 12 10 0 0 7 12 3 0 .270
2016 Fort Wayne (A) 1-0 5.00 8 0 0 0 2 Tri-City (A) 4-5 4.32 15 14 0 0 0 2017 Fort Wayne (A) 1-5 4.41 30 7 0 0 0	18.0 20 12 10 0 0 7 12 3 0 .270 73.0 75 43 35 4 4 26 77 8 0 .263 85.2 98 49 42 6 1 29 88 10 2 .289
2017 Fort Wayne (A) 1-5 4.41 30 7 0 0 0 0 Lake Elsinore (A) 0-1 3.38 2 1 0 0 Did Not	2.2 3 1 1 0 1 1 3 0 0 .273
Minor League Totals 7-11 4.2 70 23 0 0 2	208.0 226 114 97 10 6 70 219 24 3 .275
HENRY, HENRY	RHP
HT: 6-4 WT: 178 B/T: R/R BORN: 12/17/98 in San Cristobal, DR HOW ACQUIRED: Signed as an international free agent: 7/2/15	HOMETOWN: San Cristobal, DR OPENING DAY AGE: 20 SIGNED BY: Felix Feliz, Alvin Duran, Israel Rojas (Padres)
YR         CLUB         W-L         ERA         G         GS         CG         SHO         SV           2016         AZL Padres (R)         1-4         5.28         9         4         0         0         0	IP         H         R         ER         HR         HB         BB         SO         WP         BK         AVG           29.0         35         24         17         0         2         13         29         5         1         .292
DSL Padres (R) 0-0 3.00 2 2 0 0 0 2017 Tri-City (A) 2-5 3.48 12 11 0 0 0	6.0 5 2 2 0 0 0 8 0 0.227 51.2 52 24 20 0 5 14 43 7 1 .260
AZL Padres 2 (R) 1-0 1.50 1 1 0 0 0 0 2018 Tri-City (A) 4-3 3.32 11 11 0 0 0	6.0 4 1 1 1 0 0 6 0 0 .182 59.2 62 26 22 4 2 11 44 2 1 .271
Fort Wayne (A) 1-1 8.66 7 2 0 0 0 Minor League Totals 9-13 4.18 42 31 0 0 0	17.2         19         20         17         0         1         14         11         5         2         .279           170.0         177         97         79         5         10         52         141         19         5         .268
HEREDIA, CHRISTIAN	OF
HT: 6-3 WT: 175 B/T: R/R BORN: 4/12/01 in Madrid, Spain	HOMETOWN: Madrid, Spain OPENING DAY AGE: 17
HOW ACQUIRED: Signed as an international free agent: 7/2/17	SIGNED BY: Felix Felix, Jose Salado, Trevor Schumm (Padres)
YR         CLUB         AVG         G         AB         R         H         2B         3B         HR           2018         DSL Padres (R)         .240         54         200         27         48         9         0         4	RBI         SH         SF         HP         BB         SO         SB         CS         OBP         SLG         E           24         0         0         1         26         63         1         3         .330         .345         1
HERNANDEZ, OSVALDO	LHP
HT: 6-0 WT: 175 B/T: L/L BORN: 5/15/98 in Havana, Cuba HOW ACQUIRED: Signed as an international free agent: 5/13/17	HOMETOWN: Havana, Cuba OPENING DAY AGE: 20 SIGNED BY: Chris Kemp, Trevor Schumm, Jake Koenig (Padres)
YR CLUB W-L ERA G GS CG SHO SV	IP H R ER HR HB BB SO WP BK AVG
2017 AZL Padres 1 (R) 0-1 6.00 1 1 0 0 0 Tri-City (A) 2-3 5.33 8 8 0 0 0	6.0 4 4 4 2 0 2 11 0 0 .182 27.0 37 20 16 0 0 8 31 3 0 .319
AZL Padres 2 (R) 0-0 1.69 1 1 0 0 0 0 Fort Wayne (A) 1-2 5.27 3 2 0 0 0 0 0 0 0 0 0 0 0 0 0 0 0 0 0 0	5.1 4 1 1 0 1 0 9 0 0 .211 13.2 13 9 8 1 1 4 16 2 1 .250 109.2 104 34 22 3 4 27 94 7 3 .254
Minor League Totals 14-10 2.84 34 31 0 0 0	161.2 162 68 51 6 6 41 161 12 4 .262



HIDALGO, EDUARD OF B/T: L/L HOMETOWN: Barinas. VE BORN: 5/25/02 in Barinas, VE **OPENING DAY AGE: 16** HOW ACQUIRED: Signed as an international free agent: 7/2/18 SIGNED BY: Yfrain Linares, Victor Magdaleno, Chris Kemp (Padres) HOMZA, JONNY C/INF HT: 6-0 WT: 185 B/T: R/R HOMETOWN: Anchorage, AK BORN: 6/13/99 in Anchorage, AK **OPENING DAY AGE: 19** HIGH SCHOOL: South High School (AK) SIGNED BY: Justin Baughman (Padres) HOW ACQUIRED: Signed as a fifth-round selection in the 2017 First-Year Player Draft RB SF ΗP BB OBP SB CS SI G AZL Padres 1 (R 2018 AZL Padres 2 Minor League Totals AZL Padres 2 (R) 44 53 20 HOUSE, MASON 0F HT: 6-3 WT: 190 B/T: S/I HOMETOWN: Tyler, TX OPENING DAY AGE: 20 BORN: 9/10/98 in Tyler, TX HIGH SCHOOL: Whitehouse High School (TX) SIGNED BY: Matt Schaffner (Padres) HOW ACQUIRED: Signed as a third-round selection in the 2017 First-Year Player Draft ВΒ OBP .463 AZL Padres 2 (R) 18 Ō .288 2018 Tri-City (A) 121 58 Λ C Λ AZL Padrés 2 Minor League Totals 26 83 83 **305** 10 35 .330 .**333** 43 10 136 40 .416 HUFFMAN, CHRIS RHP HOMETOWN: Fort Defiance, VA WT: 205 BORN: 11/25/92 in Fort Defiance, VA **OPENING DAY AGE: 26** HIGH SCHOOL: Fort Defiance High School (VA) COLLEGE: James Madison Uni. (VA) **HOW ACQUIRED:** Signed as a 14th-round selection in the 2014 First-Year Player Draft SIGNED BY: Tom Burns (Padres) **ERA** CG SHO HR ΗB BB 2014 Eugene (A) Fort Wayne (A) 4.26 3.28 19 0 0-16 2015 9-6 22 ŏ 107.0 108 5 Ŏ .263 n 50 23 18 n 30 58 70 2016 Lake Elsinore (A) 10-5 3.78 28 23 0 0 131.0 126 55 4 43 98 10 22 12 26 2017 Lake Elsinore (A) 1-3 3.16 8 6 n 0 42.2 45 15 3 6 30 2 .266 El Paso (AAA) 3-1 3.31 n n 0 322 35 72 12 6 9 27 n 0 273 San Antonio (AA) 4-4 3 13 0 69.0 24 15 59 Ô ŏ .268 11 11 n 2018 3-5 57 32 El Paso (AAA) 6.91 16 0 0 0 70.1 98 10 5 40 .343 14 San Antonio (AA)
Minor League Totals .202 2.86 31-26 82 525 217 42 0 258 HUNT, BLAKE C HOMETOWN: Costa Mesa, CA HT: 6-3 WT: 185 B/T: R/R BORN: 11/10/98 in Costa Mesa, CA OPENING DAY AGE: 20 HIGH SCHOOL: Mater Dei High School (CA) SIGNED BY: Nick Long (Padres) HOW ACQUIRED: Signed as a Compensation B round selection (69th overall) in the 2017 First-Year Player Draft CLUB AZL Padres 1 (R RB BB OBF AZL Padres 2 (R) .250 22 88 14 22 15 0 5 29 0 .316 409 0 2018 Tri-City (A) Minor League Totals 56 **86** 56 **84** 25 44 27 **35** .260 323 13 55 .352 .387 10 ILARRAZA, REINALDO INF HOMETOWN: Yaracuy, VE OPENING DAY AGE: 20 HT: 5-10 WT: 150 B/T: S/R BORN: 1/12/99 in Yaracuy, VE HOW ACQUIRED: Signed as a non-drafted free agent: 7/2/15 SIGNED BY: Yfrain Linare & Luis Prieto (Padres) HR RB SH SE HP ВВ SB OBP 2016 AZI Padres (R 170 13 0 2017 Fort Wayne (A) .229 126 480 58 110 17 2 4 6 1<u>4</u>9 26 .295 .298 22 45 3 40 .252 36 3 Ó 3 10 23 3 317 AZL Padres 1 (R) 111 16 28 15 .369 8 Tri-City (A) 205 11 39 6 8 0 0 0 n 3 14 .262 256 2 9 237 202 10 Fort Wayne (A) 180 28 89 16 29 AZI Padres 2 (R Minor League Totals 223 218 237 292 .288 46 10 68 36 IRIARTE, JAIRO RHP B/T: R/R HOMETOWN: Vargas, VE BORN: 12/15/01 in Vargas, VE **OPENING DAY AGE: 17** SIGNED BY: Yfrain Linares & Luis Prieto (Padres) HOW ACQUIRED: Signed as an international free agent: 7/2/18

IA	RMON, HUNTI	<b>-</b> D																0	<b>-</b>
HT: 6-		: 195		B/T:	R/R								но	METO	WN: W	aco T	Y	U	Г
BORN HIGH	I: 3/2/95 in Waco, SCHOOL: Midway ACQUIRED: Sign	TX y High :		TX)		·· 6/20/	017						OPI	ENING LLEGE	DAY A : Oreg Y: Pre	GE: 2 on Sta	4 ite Univ		res)
YR	CLUB	AVG	G	AB	R I		3B	HR	RBI	SH	SF	НР	ВВ	so	SB	CS	OBP	SLG	E
2017 2018	AZL Padres 2 (R) Lake Elsinore (A) Fort Wayne (A)	.247 .188 .150	23 9 7	77 32 20	13 19 2 6 4 3	9 2 6 1	1 0	0 0	9 1 4	0 0 1	0 0	0 0 2	12 2 2	24 11 7	2 0 2	0 0 1	.348 .235 .292	.299 .219 .200	4 0
Minor	AZL Padres 2 (R) League Totals	.229 . <b>222</b>	34 <b>73</b>	96 <b>225</b>	16 22 35 50		2 3	1	7 <b>21</b>	<u>0</u>	0	5 7	13 <b>29</b>	32 <b>74</b>	8	1 2	.351	.344	
	ATING, SAM														-			RH	
HT: 6- BORN				B/T:	R/R								OPI	ENING	NN: Fo DAY A BY: Tyle	<b>GE</b> : 2	0	(Padr	es)
HOW	ACQUIRED: Sign	ed as a	fourth-r	ound se							Draft				,		,	`	,
<b>YR</b> 2017	AZL Padres 1 (R)	<b>W-L</b> 0-3	<b>ERA</b> 6.87	<u>G</u> 7	<u>GS</u> 7	CG S	0H8	<b>SV</b>	18.1		H 32	<b>R</b> 21	ER I	<u> 1R H</u>		<b>3 S</b> (			.376
2018	Tri-City (A) League Totals	3-6 <b>3-9</b>	5.20 5.62	12 19	12 19	0	0	0	55.1 <b>73.</b> 2	1 !	56 88	39 <b>60</b>	32 <b>46</b>	5 1 <b>5 1</b>	2 2	3	4 10	0	.259 .292
KE	NNEDY, A.J.																		С
	0 WT I: 1/23/94 in Irvine SCHOOL: Savani		Sahaal	B/T:	R/R								OPI	ENING	NN: An	GE: 2	5	,	
	ACQUIRED: Savani				ection in	the 2	015 F	irst-Ye	ear Pla	yer D	raft				: Cal S Y: Jos				s)
<b>YR</b> 2015	CLUB Tri-City (A)	.276	<b>G</b> 24	<b>AB</b> 87	R H		<b>3B</b>	HR 0	<b>RBI</b> 16	<b>SH</b> 2	SF 2	<b>HP</b> 2	<b>BB</b> 7	<b>SO</b>	<b>SB</b> 0	CS 1	.337	.345	<b>E</b>
2016	Lake Elsinore (A)	.226	52	186	27 42	2 11	0	1	17	1	2	3	10	52	0	2	.274	.301	3
	San Antonio (AA) Fort Wayne (A)	.161 .233	10 16	31 43	0 ! 5 10	3	0	0	2	0 1	1 0	0	4	12 9	0	2	.250 .298	.161 .302	
2017	San Antonio (AA) Fort Wayne (A)	.069 .138	27 42	101 138	4 1		0	2	8 11	1	1	3 4	5 5	36 52	1 1	0	.136 .189	.139 .210	
2018	Lake Elsinore (A)	.205	21	73 4	7 1	5 4	0	1	8	0	0	1	4	22	0	0	.256	.301	0
Minar	Tri-City (A) El Paso (AAA)	.152	20	46 <b>709</b>	3	7 3	0	1	3	0	1	0	39	19	0 2	7	.149	.283	2
	League Totals	.183	214	709	69 13	32	U	7	67	6	8	13	39	218		,	.237	.258 RH	
HT: 6-	EHR, REISS 2 wt	: 205		B/T:	I /R								HO	METO	WN: Ma	anhass	set NY	KIII	•
BORN HIGH	I: 11/3/96 in Manh SCHOOL: St. Dor ACQUIRED: Sign	asset, I minic H	igh Scho	ool (NY)	)	n the 2	018 F	irst-Ye	ear Pla	ıyer D	raft		OPI	ENING LLEGE	DAY A : Ford Y: Jak	GE: 2 Iham L	2 Jniversi		)
YR	CLUB	W-L	ERA	G	GS		НО	sv	IF		Н			HR H					AVG
2018	AZL Padres 1 (R) Fort Wayne (A)	3-0 0-1	2.84 4.02	12 8	0	0	0	2 0	19.0 15.2	2 .	12 14	8	6 7	1	3		0 1	0	.167 .241
	League Totals	3-1	3.38	20	1	0	0	2	34.2	2 :	26	16	13	3	3 1	5 4	5 4		.200
<b>HT</b> : 6-	HLWEY, TAYL  3 WT  I: 7/20/94 in Holm	: 200		B/T:	L/L										NN: Ho			0	r
COLL	EGE: University o ACQUIRED: Sign	f Wisco				tho 20	116 =	irot V	oor Dlo	vor D	roft				<b>Y:</b> Tro			adres)	
YR	CLUB	AVG	<b>G</b>	AB	R I		3B	HR	RBI	SH	SF	HP	ВВ	so	SB	cs	ОВР	SLG	Е
2016	Lake Elsinore (A) Tri-City (A)	.302	13 33	53 127	8 16 14 28	3 2	2	0	3 20	0	0	1	3 19	16 27	0	1 3	.351	.415 .339	2
0047	Fort Wayne (A)	.357	7	28	3 10	) 1	0	0	2	1	0	1	2	6	4	1	.419	.393	0
2017 2018	Lake Elsinore (A) Lake Elsinore (A)	.244 .196	92 17	303 46	40 74	3	5 0	1	25 9	6 1	3 1	5 1	27 5	81 17	2 1	2	.314 .283	.337 .391	4
Minor	San Antonio (AA) League Totals	.265 . <b>251</b>	72 <b>234</b>	204 <b>761</b>	25 54 <b>97 19</b>		4 15	6 10	22 <b>81</b>	3 11	7	6 <b>15</b>	25 <b>81</b>	58 <b>205</b>	4 19	11	.359 .332	.431 . <b>373</b>	1 10
KU	LMAN, SPEN	CER																RH	Р
HT: 6- BORN HIGH	1 WT I: 3/29/95 in Briard SCHOOL: Briardi	: 205 cliff Mar ff High	School (			·· 7/4/1	7						OPI	ENING	WN: Br DAY A : Woffe	GE: 2	3	. ,	
novv YR	ACQUIRED: Sign CLUB	eu as a W-L	ERA	G	e agen		, SHO	sv	IF	,	н	R	ER I	HR H	в в	3 S(	) WP	ВК	AVG
2017	Lake Elsinore (A)	0-0	0.00	2	0	0	0	0	2.0	0	2	0	0	0	0	1	2 1	0	.250
2018	AZL Padres 1 (R) Tri-City (A)	1-0 1-0	1.21 3.25	13 17	0	0	0	4 0	22. 27.	2 2	13 22	5 10	3 10	0	1 1	1 3	1 7	0	.160 .216
	AZL Padres 2 (R)	0-1	3.18	4	0	0	0	0	5.2 1.2		4	2	2				6 0		.211
	Fort Wayne (A)	0-0	27.00	2	0	U	U	U	1.4	_	J	6	5	- 1	0 '	+	2 1	0	.333



KUZIA, NICHOL	AS														RHE	•
	<b>r</b> : 190 our, CT our High				: 6/23/17	,				OPI	METOW ENING I LLEGE:	DAY AĞ	E: 24			
YR         CLUB           2017         AZL Padres 2 (R)           2018         Tri-City (A)           Fort Wayne (A)           Minor League Totals	3-1 1-2 0-0 <b>4-3</b>	4.35 4.26 4.05 <b>4.27</b>	16 22 2 40	0 1 0 1	G SHO 0 0 0 0 0 0	3 3 0	20.2 31.2 6.2 <b>59.0</b>	24 36 5 <b>65</b>	17 21 3 41	ER I 10 15 3 28	HR HB 2 0 1 5 3 1 6 6	12 14 1 27	24 33 4 61	WP 2 3 0 5	0 .	293 293 293 208 <b>284</b>
LAMBERT, GRE	G														OF	=
HT: 6-0 W'BORN: 9/27/95 in Ather HIGH SCHOOL: Madis HOW ACQUIRED: Sigr	on Acade				he 2017	First-Y	ear Play	er Draft	:	OPI	METOW ENING I LEGE: NED B	Southe	E: 23 rn Illin	ois Ur		ty
YR         CLUB           2017         Lake Elsinore (A) AZL Padres 1 (R) Tri-City (A)           2018         Lake Elsinore (A) AZL Padres 1 (R)           Minor League Totals	.167 .253 .375 .065 .202	3 27 4 10 28 <b>72</b>	6 95 8 31 94	R H 0 1 16 24 1 3 3 2 11 19 31 49	5 0 0 2	B HR 0 0 1 0 0 0 0 0 0 0 1 1 1 1	RBI 0 10 1 1 5 17	0 0 1 0	0 ( 0 7 1 ( 0 ( 0 7	) 1 1 5 0 0	1 22 4 17 29 73	0 2 0 0 2 4	1 . 0 . 0 . 1 .	286 297 333 147 299 <b>279</b>	.167 .326 .375 .065 .255	1 1 0 2 1 5
LANDINEZ, YER HT: 6-1 W BORN: 1/20/01 in San HOW ACQUIRED: Sigr	<b>ľ</b> : 170 Felipe, V		<b>B/T:</b> S		t: 7/2/17			SIGN	ED BY	OPI	METOW ENING I Linares	DAY AG	<b>E</b> : 18		INF	
YR CLUB 2018 AZL Padres 1 (R)	.185	<b>G</b> 21	<b>AB</b> 54	<b>R H</b> 8 10	2B 3I	<b>3 HR</b>	RBI 4	SH S	F HF		<b>SO</b> 23	<b>SB</b> 0		333	SLG .259	<b>E</b>
LAWSON, REG							•								RHF	
BORN: 8/2/97 in Victor HIGH SCHOOL: Victor HOW ACQUIRED: Sign	Valley H ned as a	Compet	itive Bal	ance Ro						OPI SIG Player		OAY AG	E: 21 tevens	(Pad	,	
YR CLUB 2016 AZL Padres (R) 2017 Fort Wayne (A) 2018 Lake Elsinore (A) Minor League Totals	W-L 0-0 4-6 8-5 12-11	8.31 5.30 4.69 <b>5.07</b>	5 17 24 <b>46</b>	3 17 22 <b>42</b>	G SHO 0 0 0 0 0 0	0 0 0	8.2 73.0 117.0 <b>198.2</b>	12 65 130 <b>207</b>	8 44 69 <b>121</b>	8 43 61	IR         HB           0         0           8         2           11         2           19         4	3 35 51 89	89 117 <b>213</b>	2 10 6 18	1 . 2 . 2 .	316 236 280 <b>266</b>
LEASHER, AAR	ON														LHF	þ
HT: 6-3 W BORN: 4/28/96 in Mour HIGH SCHOOL: Mt. PI HOW ACQUIRED: Sigr	easant H	igh Sch			the 2017	First-Y	⁄ear Play	ver Draff	t	OPI	METOV ENING I LLEGE: NED B	DAY AG Morehe	E: 22 ead Sta	ate Ur	i. (KY)	)
YR CLUB 2017 Tri-City (A) AZL Padres 2 (R) 2018 Lake Elsinore (A) Fort Wayne (A) Minor League Totals	W-L 0-1 1-2 1-2 5-5 <b>7-10</b>	2.08 5.56 4.29 3.32 3.67	G 4 7 4 20 35	GS 0 4 7 3 15 29	G SHO 0 0 0 0 0 0 0 0	0 0 0	13.0 22.2 21.0 97.2 154.1	5 31 28 97 <b>161</b>	5 20 13 42 <b>80</b>	3 14 10 36 <b>63</b>	HR HB 0 0 1 1 2 0 5 3 8 4	8 11 11 41 <b>71</b>	10 23 21 96 150	WP 2 1 3 13	0 . 0 . 0 .	119 333 329 260 <b>272</b>
LEO, JORGE HT: 6-1 W BORN: 2/18/98 in Nuev HOW ACQUIRED: Sign			B/T: R		t: 7/7/17					OPI	METOV ENING I NED BY	DAY AG	E: 21	,		
YR CLUB 2018 DSL Padres (R)	W-L 4-4	<b>ERA</b> 2.43	<b>G</b> 22		G SHO		IP 29.2	<b>H</b> 28	<b>R</b>	ER I	IR HB	<b>BB</b> 3	<b>SO</b> 27	•	BK A	,
LEZAMA, JOSE	4-4	2.43	22	U	0 0	4	29.2	20	14	8	0 2	J	21		1 .	-201
		n interna	B/T: L		t: 1/15/1	5				OPI	METOW ENING I NED BY	DAY AĞ	<b>E</b> : 21		dres)	
YR         CLUB           2015         DSL Padres (R)           2016         AZL Padres (R)           2017         AZL Padres 1 (R)           Tri-City (A)         Tri-City (A)           Minor League Totals	.325 .259 .313 .278 .158	35 25 6 15	126 1 116 1 48 18 38	R H 14 41 17 30 9 15 1 5 1 6 12 97	4 1 0 1	B HR 0 0 0 0 1 0 0 0 0 0 0 0 1 0	23 13 5 4	2 2 0 1	1 2 3 4 1 0 0 0 1 0	2 32 1 19 1 17 1 2	17 14 10 6 7	SB 0 2 0 0 1 3	1 . 2 . 1 . 0 .	466 373 485 350 267 412	.381 .293 .375 .278 .184	13 4 2 1 1 2

LITTLE, GRAN	Г																C	)F
HT: 6-0 W BORN: 7/8/97 in Abile HIGH SCHOOL: Victor HOW ACQUIRED: Sig	Valley H	igh Sch	B/T: F	)	Roun	d R in	the 2	018 Fir	st-Yea	r Plav	/er Dr	OPE		DAY A	GE: 2 s Tech	1 Unive		es)
YR CLUB 2018 Tri-City (A)	AVG .262	<b>G</b> 39	AB		H 2B	<b>3B</b>	HR 0	<b>RBI</b>	<b>SH</b>	<b>SF</b> 3	HP 2	<b>BB</b> 20	<b>SO</b> 28	<b>SB</b>	<b>CS</b> 2	<b>OBP</b> .351	.31	3 E
LLOYD, KYLE																	RH	ΙP
HT: 6-4 W BORN: 10/16/90 in Sa HIGH SCHOOL: Carm HOW ACQUIRED: Sig	el High S	chool (0	B/T: F CA) ound in		13 Firs	t-Yea	r Playe	er Draft				OPE	NING LEGE	DAY A	GE: 2 ersity o	ento, C. 8 of Evan art (Pac	sville	(IN)
\text{YR} \text{CLUB} \text{CLUB} \text{2013} \text{Lake Elsinore (A)} \text{Eugene (A)} \text{2015} \text{Fort Wayne (A)} \text{2015} \text{Lake Elsinore (A)} \text{2016} \text{San Antonio (AA)} \text{2017} \text{San DIEGO} \text{El Padres 1 (R)} \text{AZL Padres 1 (R)} \text{AZL Padres 1 (R)}	4-1 6-5 7-11 7-7 <b>0-0</b> 1-4 7-5 0-0	6.00 2.30 3.61 4.72 3.31 9.00 7.02 3.71 0.00	2 19 27 31 30 1 12 15	0 0 21 20 20 1 12 15 4	0 0 0 0 0 <b>0</b> 1 1	0 0 0 0 0 0 0	0 0 0 0 0 0	119.2 137.1 137.1 130.1 4.0 57.2 89.2	139 139 124 139 124 127 127	2 1 4 6 9 8 4 5 <b>6</b> 9 4 8 4	2 8 60 85 4 <b>4</b> 19	2 12 48 72 48 <b>4</b> 45 37 0	10 4 9 2 1 8 2 0	0 1 2 3 4 4 2 3 <b>0</b> 2 1 2	2 5 5 4 15 1 13 8 9 <b>2</b> 7 5 4 8 1 1	4 0 1 2 5 9 9 8 9 6 <b>2</b> 0 0 4 5 0	0 0 1 1 0 0 0	.182 .233 .245 .262 .252 .333 .334 .229
El Paso (AAA) Minor League Totals Major League Totals	3-2 35-35 0-0	5.59 4.12 9.00	15 156 1	9 101 1	0 2 0	0 1 0	0 0 0	46.2 <b>639.1</b> 4.0	63	3 33		29 93 4	5 47 10 1		1 65		0 2 0	.28 .25 .33
HT: 6-0 W BORN: 12/15/96 in Landow ACQUIRED: Sign	T: 165 reynaga,				ant: 11	1/13						OPE	NING	DAY A	GE: 2	caragu 2 : (Padre		ΙP
YR CLUB 2014 DSL Padres (R) 2015 DSL Padres (R) 2016 Tir-City (A) 2017 AZL Padres 1 (R Tir-City (A) AZL Padres 2 (R Fort Wayne (A) 2018 Lake Elsinore (A) Tri-City (A) Tri-City (A) Minor League Totals	0-0 1-0 2-2	2.30 2.18 2.98 1.50 0.00 4.50 4.46 9.90 2.73 18.00	12 11 20 4 1 2 25 6 23 2	GS 0 0 0 0 0 0 0 0 0	CG :	0 0 0 0 0 0 0 0	1 1 2 1 0 0 2 0 2	15.2 20.2 42.1 6.0 2.0 4.0 42.1 10.0 29.2 2.0	1 1 3 3 3 3 3 3 3 3 3 3 3 3 3 3 3 3 3 3	5 1 1 9 1 2 0 5 5 11 2 16 1 7 1	6 5 9 3 0 2 3 3 8 5	4 5 14 1 0 2 21 11 9	3 2 0 0 0 0 0 0 0 0 0 0 0 0 0 0 0 0 0 0	1 2 1 1 2 0 0 0 1 1 1 1 3	3 4 1 0 3 1 0 1 3 4 4 7 4	8 1 7 0 8 4 5 0 3 0 3 0 4 6 7 4 2 3 4 4	0 0 1 0 0 0 0 0 0 0	.24 .15 .23 .10 .00 .31 .25 .37 .24 .27
LOPEZ, FRANK			B/T: F		ent: 7/2	2/17		SIGNE	D BY:	Chris	s Kem	OPE	METOV NING vor Sc	DAY A	<b>IGE</b> : 1	7	RH es (Pa	
7R CLUB 2018 AZL Padres 1 (R AZL Padres 2 (R Minor League Totals	<b>W-L</b> ) 1-4	4.38 0.00 3.86	9 1 10	7 1 8		0 0 0	0 0 0	24.2 3.1 <b>28.</b> 0	2	<b>1</b> 1	<b>R E</b> 6 1		1 ( 0 (	BI BI	8 2 4	<b>O</b> WP 9 4 6 3	,	.26 .14
LOPEZ, JUSTIN HT: 6-2 W BORN: 5/9/00 in Boba HOW ACQUIRED: Sig	<b>T:</b> 170 re, VE	n interna	B/T: S		ent: 7/2	2/16	s	IGNED	BY: \	ictor/	Mago	OPE	METOV NING , Chris	DAY A	<b>GE</b> : 1	8		NF adre
TR CLUB 2017 Tri-City (A) 2018 Fort Wayne (A) Minor League Totals	.246 .224 .235	68	246	R I 25 69 23 59 48 124	9 16 5 9	3B 0 3	HR 2 6 8	22 25 47	SH 1 2 3	SF 2 2 4	HP 2 1 3	17 19 36	80 80 160	\$B 1 0	2 0 2	.291 .280 .286	.324 .356	4 1 8 1
<b>30RN:</b> 8/20/02 in Mar.	T: 165 acay, VE	n intern	B/T: F		ant: 12	116/19	2						METOV NING				Rŀ	ΙP
IOW ACQUIRED: Sig LUGO, MOISES	neu as a	i iiiteirit	auuridi II	ee age	711L 1Z	10/10	,										RH	ID.

LUGO, MOISES RHP **HT**: 6-1 **WT**: 185 B/T: R/R HOMETOWN: San Cristobal, DR BORN: 1/20/99 in San Cristobal, DR **OPENING DAY AGE: 20** SIGNED BY: Chris Kemp, Jake Koenig (Padres) HOW ACQUIRED: Signed as an international free agent: 3/15/17 YR CLUB
2017 DSL Padres (R)
2018 AZL Padres 1 (R)
Minor League Totals 1.97 24.00 **2.96 CG** 0 0 **G** 13 2 **SO** 54 4 
 WP
 BK
 AVG

 9
 0
 .217

 0
 0
 .526
 HR НВ ВВ 64.0 3.0 **67.0** 



LUI	S, CAR	LOS																		II.	lF.
	I: 9/4/99 in	Tamay			B/T:	_		7/0/4			0101		D)/- [	OP	METO	G DAY	AGE	: 19		· (D-	
HOW . YR	ACQUIRE CLUB	ם: Sign	ed as a	in intern G	ationai AB	rree a	igent: H		B HR	RBI	SIG	SF	BY: F	Felix Fo	eliz, Al <b>SO</b>				Kem BP	o (Pa SLC	
2017 2018	DSL Padre AZL Padre League To	s 1 (R)	.286 .238 . <b>245</b>	7 45 <b>52</b>	28 160 <b>188</b>	5 22 <b>27</b>	8 38 <b>46</b>	3 4 7	0 1 1 0 <b>1 1</b>	3 16	0 0	0	0	16	4 39 <b>43</b>	0 0 <b>0</b>		0 .:	333 307 <b>311</b>	.500 .275	5
MA	RCANO	TUC	UPIT	Ą																II.	IF.
	0 <b>I:</b> 9/16/99 i <b>ACQUIRE</b>	n Tucu				L/R free a	gent:	7/2/16	3	SIGN	NED E	<b>Y:</b> Ar	ntonio		METO ENING s, Chri	3 DAY	AGE	: 19		s (Pa	adre
<b>/R</b> 2017	CLUB DSL Padre	e (P)	AVG .206	<b>G</b>	<b>AB</b> 170	<b>R</b> 17	H 35	2B 3	8 <b>B HR</b>		SH 1	SF 3	HP 1		<b>SO</b>	<b>SB</b>			337	SLC .253	
	Tri-City (A)	) ` ′	.314	17 35	70 124	12 33	22 49	1	2 1	9	1 5	1 3	1 2	4	6 10	5 10		0 .:	355 497	.429	9
linor	League To		.291	101	364	62	106	9	5 1	41	7	7	4		31	25	1	0 .:	396	.352	2 ′
	RTINEZ				D/T	D/D								ш	METC	NA/AL.	Marria	ali M	IV.	RH	ΙP
	2 I: 12/10/96 ACQUIRE	in Mex				R/R free a	gent:	3/6/15	5					OP	METC ENING SNED	G DAY	AGE	: 22		adre	s)
<b>'R</b> 1015	CLUB DSL Padre	s (R)	<b>W-L</b> 0-0	<b>ERA</b> 4.41	<b>G</b> 7	G			0 0	16.		<b>H</b> 19	<b>R</b>	<b>ER</b> 8	<b>HR F</b>	1 <b>B</b> 1	<b>BB</b>	<b>SO</b>	<b>WP</b> 2	<b>BK</b>	.27
016 017	AZL Padre	s 1 (R)	2-3	4.50	13				Did No	30.			17	15	3	1	9	37	4	1	.2
018	Tri-City (A)	e (A)	4-5 0-1 <b>6-9</b>	6.00 9.87 <b>5.97</b>	13 8 <b>41</b>	20	1 (	0	0 0 0 1 <b>0 2</b>	57.0 17. <b>120.</b>	1 2	28	45 20 <b>91</b>	38 19 <b>80</b>	3 2 8	3 1 7	14 12 <b>37</b>	52 26 <b>134</b>	9 2 <b>17</b>	2 1 4	.3
	League To			5.97	41	20		U	0 2	120	2 10	) <u>Z</u>	91	00	0	<u>'</u>	31	134	17	RH	.3
T: 5-			T: 155		B/T:	R/R								НС	MET	OWN:	Bono	oa, Di	R	IXI	''
	I: 2/26/01 i ACQUIRE				ational	free a	aent:	7/4/17	, s	IGNED	BY: T	revo	r Sch		ENING Alvin D				enia (	Padr	es'
R	CLUB		W-L	ERA	G	GS				II	P	н	R				вв	so	•	вк	,
	DSL Padre	. ,	2-2	2.01	13	,	5	0	0 1	49.	1 4	17	13	11	2	1	14	40	1	0	.2
MA IT: 6-	TOS, D\		E : 154		R/T·	R/R								нс	MET	οwν.	Cahi	ral Di	Đ	RH	IP
ORN	i: 11/7/00 i ACQUIRE	n Cabra	al, Cuba				nent.	1/9/10	,						ENING						
	YBERRY				ational	11000	igorit.	170710	<u> </u>											RH	ΙP
<b>T:</b> 6-	2	WT	T: 195		B/T:	R/R									METO				, VA		•
IGH	I: 6/22/00 i SCHOOL:	Dinwid	ldie Hig	h Schoo											ENING SNED				son (F	Padre	es)
ow.	ACQUIRE	D: Sign	ed as a	a 39th-ro	ound se	lection	n in tr	ne 201	3 First-1	'ear Pla	ayer D	ratt									
	GILL, TI																			RH	
IGH	8 I: 12/5/93 i SCHOOL: ACQUIRE	n Long Bixby (	Charter	School			rtion i	in the :	2015 Fir	st-Year	Plave	er Dra	aft	OP CO	METO ENING LLEG ENED	G DAY E: Loy	AGE ola N	∷ 25 ⁄Iarym	ount	(CA)	
R	CLUB		W-L	ERA	G	GS	s co	S SH	o sv	II	P	Н	R	ER		IB I	ВВ	so	WP	вк	Α١
015 016	AZL Padre Tri-City (A		0-0 2-0	3.97 2.70	10				0 0 0 1 Did No	11. 20.		13 14	6 6	5 6	4	0	3 8	16 27	2 4	0	.1
016	Lake Elsin AZL Padre		1-0 1-0	13.50 2.84	2				0 0 0 0 0 0	t Play 2.: 6.		5 4	4	4 2	0	0	2	3	1	0	.3
018	Tri-City (A) Lake Elsin	ore (A)	3-0 1-1	0.98 3.20	16 13	(	)	0	0 2	18. 19.	1 1	10 13	2 7	2 7	0	0	2	35 32	4	0	.1
	San Anton AZL Padre	io (AA) s 2 (R)	1-0 0-0	3.18 9.00	11 1	(	0	0 0	0 0	17. 1.	0 1 0	16 2	6 1	6 1	2	0	7 0	9 1	0	0 1	.2
	League To		9-1	3.08	63	(	0	0	0 4	96.	1 7	77	34	33	10	2	26	129	13	1	.2
ME T: 6-	LEAN, k		N : 165		P/T·	R/R								шО	METO	WN-	Guati	re \/E		-11	IF.
ORN	0 <b>I</b> : 9/5/98 in <b>ACQUIRE</b>	Guatire	e, VE	an intern			gent:	7/2/15	5	SIGN	ED B	<b>Y:</b> Yfr	rain L		ENING	3 DAY	AGE	: 20		o (Pa	dre
<b>'R</b> 016	CLUB DSL Padre	e (P)	AVG .291	<b>G</b>	<b>AB</b> 172	<b>R</b> 30	H 50	<b>2B</b> 3	3 0		SH 1	SF 2	<b>HP</b>		<b>SO</b>	<b>SB</b>			<b>BP</b> 401	SLC .372	
017	Tri-City (A)	) `´	.229	59 49	231 175	26 17	53 46	5 9	1 0	17	1 3	4	3	26	47 42	3		4 .	311 305	.260	) .
	Fort Wayn League To	e (A)	.241	45 <b>202</b>	158 <b>736</b>	17	38 1 <b>87</b>	9 <b>31</b>	0 4 <b>5 4</b>	18	6	2 9	3 16	15	35 <b>152</b>			1 .	315 <b>333</b>	.373	3

MILIANO, MICHE	LL											RHP
	: 170 to Domingo			7/2/16		SIC	SNED BY	OF	ENING D	AY AGE		, DR is (Padres)
YR CLUB 2017 AZL Padres 1 (R) 2018 AZL Padres 2 (R) Minor League Totals	W-L E	ERA G 6.60 7 9.21 11 8.31 18	<b>GS C</b> (		0 0 0	15.0 28.1 43.1	H R 17 16 35 33 52 49	R ER 3 11 3 29	HR HB 1 2 2 6 3 8	8 19 <b>27</b>	SO WP 18 4 34 10 52 14	BK AVG 0 .270 0 .304 0 .292
MILLER, EVAN		0.01 10	10			40.1	02 40	7 40			02 14	RHP
	e High Sch			he 2016 F	First-Yea	ır Playeı	· Draft	OF CC		AY AGE ndiana-		rt Wayne
YR CLUB 2016 Tri-City (A) Fort Wayne (A) 2017 Tri-City (A) Fort Wayne (A) 2018 Fort Wayne (A) Minor League Totals	1-3 2 0-0 2 2-3 1 1-1 6 5-6 2	ERA G 2.08 15 1.93 4 1.33 12 6.48 12 2.54 41 2.96 84	0 0 0	SHO 0 0 0 0 0 0 0 0 0 0 0 0 0 0 0 0	2 0 1 0 6	26.0 4.2 20.1 25.0 63.2 139.2	H R 16 9 4 1 17 6 31 21 54 28 <b>122 65</b>	9 6 1 1 3 3 1 18 3 18	HR HB 1 0 0 0 1 1 0 0 3 1 5 2	15 2 3 11 12 43	SO WP  25 3 4 0 18 0 18 0 61 8 126 11	BK AVG 0 .163 0 .250 0 .239 0 .301 0 .236 0 .236
MILLER, OWEN												INF
HT: 6-0 WT BORN: 11/15/96 in Meq HIGH SCHOOL: Ozauk HOW ACQUIRED: Sign	ee Ĥigh Sc			ne 2018 F	irst-Year	· Player	Draft	OF CC		AY AGE Ilinois S		
YR CLUB 2018 Tri-City (A) Fort Wayne (A) Minor League Totals	.335 4 .336 2 .336 7	6 107	R H 22 64 18 36 40 100	2B 3B 8 3 11 0 19 3	2 2	13	H SF 1 3 0 1 1 4	HP BB 6 15 2 4 8 19	24 17 41	0	S OBP 4 .395 0 .368 4 .386	SLG E .440 6 .495 2 .460 8
MILLER, VIJAY HT: 6-3 WT BORN: 11/8/97 in Fultor HIGH SCHOOL: Itawam HOW ACQUIRED: Sign	ba Agricul		chool (MS)		irst-Year	· Player	Draft	OF CC		AY AGE East Mis		
YR         CLUB           2017         AZL Padres 2 (R)           2018         AZL Padres 1 (R)           AZL Padres 2 (R)           Minor League Totals	1-0 3 0-0 6 1-1 5	ERA G 3.75 15 6.00 2 5.88 13 4.92 30	0	SHO 0 0 0 0 0 0 0 0	0 0 0 0	24.0 3.0 26.0 <b>53.0</b>	H R 19 11 4 2 26 19 49 32	1 10 2 2 9 17	HR HB 3 2 0 0 2 1 5 3	10 2 13 <b>25</b>	SO         WP           30         1           4         0           27         1           61         2	BK AVG 0 .216 0 .333 1 .263 1 .246
MINJAREZ, FEL	Х											RHP
HT: 6-3 WT BORN: 9/13/96 in River HIGH SCHOOL: Rubido HOW ACQUIRED: Sign	ux High So			6/15/18				OF CC		AY AGE Jniversit		
YR CLUB 2018 AZL Padres 1 (R) AZL Padres 2 (R) Minor League Totals	1-0 ( 3-0	ERA G 0.00 1 1.65 16 1.55 17	0	SHO 0 0 0 0 0 0	0 1	1.2 27.1 <b>29.0</b>	H R 2 1 22 8 24 9	0 3 5	HR HB 0 0 0 0 0 0	1 10 11	SO         WP           0         0           39         8           39         8	BK AVG 0 .333 0 .216 0 .222
MORALES, GAB HT: 6-3 WT BORN: 4/14/99 in Marac HOW ACQUIRED: Sign	: 175 caibo, VE	B/T:		9/16/16				OF	METOWN PENING D SNED BY	AY AGE		LHP (Padres)
YR CLUB 2017 DSL Padres (R) 2018 AZL Padres 2 (R) Minor League Totals	W-L E	ERA G 3.40 14 3.79 11 3.56 25	GS CC		0 0 0	1P 47.2 35.2 83.1	H R 40 23 28 16 68 39	R ER 3 18 3 15	HR HB 4 0 2 2 6 2	23 26 49	SO WP 31 5 44 5 75 10	BK AVG 3 .226 0 .222 3 .224
MORALES, YANG HT: 6-0 WT BORN: 6/17/00 in Guigu HOW ACQUIRED: Sign	: 175 ie, VE	B/T:		7/2/15				OF	METOWN PENING D GNED BY:	AY AĞE		C adres)
YR CLUB 2018 DSL Padres (R)	.190 3	<b>G AB</b> 60 79	<b>R H</b> 13 15	<b>2B 3B</b> 3 0	HR R		H SF 0 3	<b>HP BB</b> 9 18	<b>SO</b> 28	SB C	S OBP 0 .385	SLG E .228 3
BORN: 2/2799 in Havar	: 163 a, Cuba	B/T:						OF	METOWN PENING D	AY AGE	: 120	LHP
HOW ACQUIRED: Sign YR CLUB 2017 Tri-City (A) Fort Wayne (A) 2018 Lake Elsinore (A) AZL Padres 1 (R) Minor League Totals	W-L E 2-2 3 1-2 4 4-4 3 0-1 6	nternational f ERA G 3.57 7 4.23 6 3.30 13 6.75 1 3.65 27	GS CC 7 6 13 1		0 0 0 0	35.1 27.2 62.2 2.2	FY: Chris  H R 37 14 28 14 54 27 5 2 124 57	R ER 14 13 7 23 2 2	revor Schu HR HB 2 2 2 1 6 4 0 0 10 7	mm and 3 13 24 0 40	SO WP 35 5 23 4 70 1 4 0 132 10	z (Padres) <b>BK AVG</b> 2 .266  0 .264  0 .233  1 .385 <b>3 .253</b>



MORENO, EDDYSON OF B/T: L/L HOMETOWN: Santo Domingo, DR BORN: 6/23/01 in Santo Domingo, DR **OPENING DAY AGE: 17** HOW ACQUIRED: Signed as an international free agent: 7/2/18 SIGNED BY: Ysraell Rojas & Alvin Duran (Padres) LHP MORTENSEN, TYLER HT: 6-4 WT: 205 B/T: L/L HOMETOWN: Sacramento, CA BORN: 6/25/00 in Sacramento, CA **OPENING DAY AGE: 18** HIGH SCHOOL: Davis Senior High School (CA) SIGNED BY: Tim Reynolds (Padres) HOW ACQUIRED: Signed as a 26th-round selection in the 2018 First-Year Player Draft GS CG SHO ER HR ΗВ BB SO BK AVG 16 AZL Padres 2 (R Minor League Totals 5.40 .215 MOSSER, GABE RHP HT: 6-4 WT: 179 B/T: R/R HOMETOWN: Allentown, PA BORN: 6/8/96 in Allentown, PA **OPENING DAY AGE: 22** HIGH SCHOOL: Parkland High School (PA) COLLEGE: Shippensburg Uni. (PA) HOW ACQUIRED: Signed as a 27th-round selection in the 2018 First-Year Player Draft SIGNED BY: Dustin Johnson (Padres) CG SHO ER HR нв вв so BK AVG Tri-City (A) 2.37 26 .230 Fort Wayne (A) Minor League Totals .182 59 MUNDO, ALAN RHP WT: 170 B/T: R/R HOMETOWN: Chihuahua, MX HT: 6-2 BORN: 5/27/00 in Chihuahua, MX **OPENING DAY AGE: 18** HOW ACQUIRED: Signed as an international free agent: 7/8/17 SIGNED BY: Bill McLaughlin & Emanuel Rangel (Padres) YR CLUB 2018 DSL Padres (R) 1P 34.0 MUÑOZ, ANDRES RHP HOMETOWN: Los Mochis, MX B/T: R/R WT: 165 BORN: 1/16/99 in Los Mochis, MX **OPENING DAY AGE: 20** HOW ACQUIRED: Signed as an international free agent: 7/7/15 SIGNED BY: Trevor Schumm & Chris Kemp (Padres ER/ SV BF WP 2016 AZL Padres (R 5.49 19 2 16 .213 .176 3.80 23.2 15 2017 Tri-City (A) 3-0 21 Λ Λ Λ 13 10 2 2 16 35 52 0-0 0 Fort Wayne (A) 3.86 2.1 2 0 .222 3 0 0 0 3 2018 Tri-City (A) 0-0 0.00 Ō Ō 5.2 0 0 0 0 Õ .000 San Antonio (AA)
Minor League Totals 65 70.1 44 32 92 RHP **NEWMAN, CHANDLER** HT: 6-2 B/T: R/R HOMETOWN: Richmond Hill. GA WT: 175 BORN: 2/5/97 in Richmond Hill, GA **OPENING DAY AGE: 21** HIGH SCHOOL: Richmond Hill High School (GA) COLLEGE: Chattahoochee Valley CC (AL) SIGNED BY: Stephen Baker (Padres) HOW ACQUIRED: Signed as an 11th-round selection in the 2017 First-Year Player Draft **ERA** CG SHO BF AVG AZL Padres 1 (R 2018 AZL Padres 2 (R 0-2 12 27 n 12 10 6 13 0 087 Minor League Totals 12.86 12 26 18 0 14.0 22 20 0 33 11 240 INF **NOVA, VICTOR** WT: 160 B/T: S/R HOMETOWN: Santo Domingo, DR BORN: 1/6/00 in Santo Domingo, DR **OPENING DAY AGE: 19** HOW ACQUIRED: Signed as an international free agent: 4/26/17 SIGNED BY: Felix Feliz, Emenejildo Diaz, Alvin Duran (Padres) 3B YR CLUB 2018 DSL Padres (R) RB OBP OCHOA, DUILIO RHP HOMETOWN: Culiacan, Sinaloa, MX WT: 180 R/T· R/R BORN: 8/2/98 in Culiacan, Sinaloa, MX **OPENING DAY AGE: 20** HOW ACQUIRED: Signed as an international free agent: 10/4/16 SIGNED BY: Bill McLaughlin & Emanuel Rangel (Padres) ΙP so FRA BK DSL Padres (R) 12.0 AZL Padres 2 (R) 3-0 5.00 10 5 0 Ô Λ 36.0 44 28 20 5 3 15 29 0 301 2018 Did Not Play , 48.0 Minor League Totals 4-0 4.50 16 32 23 40 .283

.413 .565

.430 .475 .359

.341 .462 .343 .364 .296

# **SCOUTING & PLAYER DEVELOPMENT**

OÑA, JORGE										OF
HT: 6-0 WT: 220 BORN: 12/31/96 in Havana, C HOW ACQUIRED: Signed as			/16	SIGNI	FN RV: I	0	PENING	DAY AG	ana, Cuba <b>E:</b> 22 , Chris Kem	n (Padres)
YR CLUB AVG 2017 Fort Wayne (A) .277 2018 Lake Elsinore (A) .239 Minor League Totals .259	<b>G AB</b> 107 415 100 368	R H 2B 54 115 18 44 88 24 98 203 42	3B HR 1 11 2 8 3 19		6H SF 0 2 0 2 0 4	HP BE 8 40 7 33 15 73	<b>SO</b> 115		CS OBP 2 .351 2 .312 4 .333	SLG E .405 1 .380 3 .393 4
ORNELAS, TIRSO	207 700	00 200 42	0 10	100	• •	10 70	220		4 .000	OF
HT: 6-3 WT: 200 BORN: 3/11/00 in Tijuana, MX HOW ACQUIRED: Signed as a			16		SIGNI	0	OMETOV PENING nris Kemp	DAY ÁG		Padres)
YR         CLUB         AVG           2017         AZL Padres 2 (R)         .276           2018         Fort Wayne (A)         .252	<b>G AB</b> 53 196 86 309	<b>R H 2B</b> 46 54 11 45 78 13	3B HR 3 3 3 8	RBI S 26 40	6H SF 0 1 0 3	HP BE	61	<b>SB</b> 0 5	OBP 0 .399 1 .341	SLG E .408 3 .392 7
Minor League Totals .261		91 132 24	6 11	66	0 4	4 80		5	1 .364	.398 10
OVERSTREET, KYLE HT: 6-0 WT: 205 BORN:9/4/93 in Birmingham, / HIGH SCHOOL: Boaz High Sc HOW ACQUIRED: Signed as	chool (AL)		15 First-Y	ear Plave	r Draft	0	OMETOV PENING OLLEGE GNED B	DAY AG : Alabam	z, AL <b>E:</b> 25	C/INF Padres)
YR CLUB AVG	G AB	R H 2B	3B HR	RBI S	H SF	HP BE	so	SB	CS OBP	SLG E
2015 AZL Padres (R) .202 2016 Tri-City (A) .253 Fort Wayne (A) .267 2017 Lake Elsinore (A) .321 Fort Wayne (A) .327 2018 San Antonio (AA) .272	11 30 53 190 17 55 124 470	15 24 3 25 61 7 3 8 2 25 61 13 10 18 6 45 128 23	1 1 0 0 0 0 0 4 0 2 1 9	9 28 2 29 6 46	1 2 1 5 0 0 0 4 0 0 0 2	1 18 1 21 0 5 1 20 1 11 3 32	40 5 5 31 8 2 75	0 1 0 1 0 2	2 .307 0 .310 0 .371 0 .381 1 .448 0 .321	.269 3 .290 6 .333 3 .453 4 .545 0 .383 7
Minor League Totals .271	304 1105 1	123 300 54	3 16	120	2 13	7 107	186	4	3 .336	.369 23 LHP
OVERTON, DILLON HT: 6-2 WT: 172	B/T:	L/L				H	OMETOV	VN: Clint	on, OK	LHP
BORN: 8/17/91 in Clinton, OK HIGH SCHOOL: Weatherford HOW ACQUIRED: Claimed of	High School (OK	<b>(</b> )				0	PENING	DAY AG		K)
YR CLUB W-L 2014 AZL Athletics (R) 0-2	<b>ERA G</b> 1.64 7	<b>GS CG SI</b>	10 SV	<b>IP</b> 22.0	<b>H</b> 19	<b>R ER</b> 8 4	HR HE	<b>BB</b> 2 3	<b>SO WP</b> 31 0	<b>BK AVG</b> 0 .232
Vermont (A) 0-1 2015 Midland (AA) 5-2	2.40 5 3.06 13	5 0 13 0	0 0	15.0 64.2	11	4 4 22 22	0 1	1 1	22 0 47 1	0 .200 0 .260
Stockton (A) 2-4 2016 <b>OAKLAND 1-3</b>	3.82 14 <b>11.47 7</b>	12 0 <b>5 0</b>	0 0 <b>0</b> 0	61.1 <b>24.1</b>	62 <b>48</b>	29 26 <b>31 31</b>	7 3 <b>12</b> 1	3 12 <b>1 7</b>	59 1 <b>17 1</b>	0 .270 <b>0 .407</b>
Nashville (AAA) 13-5 2017 <b>SAN DIEGO 0-1</b>	3.29 21 <b>7.71 1</b>	20 1 <b>1 0</b>	0 0 <b>0</b> 0	125.2 <b>4.2</b>	9	50 46 <b>4 4</b>	2 1	2 31 <b>1 2</b>	105 1 <b>3 0</b>	1 .268 <b>0 .429</b>
SEATTLE 0-0 El Paso (AAA) 6-4	<b>6.38 9</b> 5.63 12	<b>1 0</b> 12 0	<b>0 0</b> 0	<b>18.1</b> 64.0	77	<b>15 13</b> 41 40	12 1	<b>0 2</b> 1 17	8 3 30 2 22 2 6 0	<b>0</b> . <b>280</b> 0 .294
Tacoma (AAA) 1-2 2018 AZL Padres 1 (R) 0-0	9.33 7 6.00 1	6 0 0 0	0 0	27.0 3.0	5	28 28 3 2	0 0	0 12 0 2		0 .301 0 .357
El Paso (AAA) 7-2 San Antonio (AA) 1-0	2.90 16 2.84 7	13 0 0 0	0 0	80.2 12.2	9	27 26 4 4	2 (	2 22	48 4 15 1	0 .234 0 .191
AZL Padres 2 (R) 0-0 Minor League Totals 35-22		1 0 <b>89 1</b>	0 0 <b>0</b> 0	3.0 <b>479.0</b>		0 0 16 202	0 ( <b>50 1</b> 1	1 117	3 0 388 12	0 .273 1 .262
Major League Totals 1-4	9.13 17	7 0	0 0	47.1	78	50 48	18 2	2 11	28 4	0 .364
PAEZ, LUIS HT: 5-10 WT: 160	B/T:	R/R				Н	OMETOV	VN: Sant	to Domingo	INF DR
BORN: 9/3/00 in Santo Domin HOW ACQUIRED: Signed as	go, DR		17	SI	GNED B	0	PENING	DAY AG		,
YR CLUB AVG 2018 DSL Padres (R) .256	<b>G AB</b> 60 227	<b>R H 2B</b> 42 58 6	<b>3B HR</b>	RBI S	<b>SH SF</b> 0 0	<b>HP BE</b>		<b>SB</b> 11	<b>CS OBP</b> 9 .396	SLG E .291 9
										RHP
PAGE, ENRIQUE										
PAGE, ENRIQUE HT: 6-7 WT: 195 BORN: 1/7/01 in San Cristoba HOW ACQUIRED: Signed as a			18		;	0	PENING	DAY AG	Cristobal, [ E: 18 Alvin Dura	
HT: 6-7 WT: 195 BORN: 1/7/01 in San Cristoba	l, DR		18		;	0	PENING	DAY AG	<b>E</b> : 18	
HT: 6-7 WT: 195 BORN: 1/7/01 in San Cristoba HOW ACQUIRED: Signed as a	I, DR an international f B/T: I nada	free agent: 8/3/ L/R		shord as a		O SIGNED E H	PENING BY: Jose S OMETOV PENING	DAY AG Salado & VN: Onta DAY AG	E: 18 Alvin Dura ario, Canada	n (Padres)

SH

SF

 YR
 CLUB
 AVG

 2015
 Vancouver (A)
 .252

 Blue Jays (R)
 .391

 2016
 Lansing (A)
 .231

 2017
 Dunedin (A)
 .231

 2018
 New Hampshire (AA)
 .232

 Minor League Total
 .251



PARTIDA, MANUEL		LHP
HT: 6-1 WT: 175 BORN: 9/25/00 in Tepic, MX	B/T: L/L s an international free agent: 7/2/17	HOMETOWN: Tepic, MX OPENING DAY AGE: 18 SIGNED BY: Bill McLaughlin & Chris Kemp (Padres)
YR         CLUB         W-           2018         DSL Padres (R)         2-		SV         IP         H         R         ER         HR         HB         BB         SO         WP         BK         AVG           0         58.1         48         20         15         0         1         11         58         5         0         .220
PATIÑO, LUIS		RHP
HT: 6-0 WT: 150 BORN: 10/26/99 in Barrangq		HOMETOWN: Barrangquilla, Colombia OPENING DAY AGE: 19 SIGNED BY: Andres Cabadias & Chris Kemp (Padres)
YR         CLUB         W-           2017         AZL Padres 1 (R)         2-           DSL Padres (R)         2-           2018         Fort Wayne (A)         6-	1 2.48 9 8 0 0 1 1.69 4 4 0 0 3 2.16 17 17 0 0	SV         IP         H         R         ER         HR         HB         BB         SO         WP         BK         AVG           0         40.0         32         14         11         2         2         16         43         4         1         213           0         16.0         11         5         3         0         0         2         15         2         0         .193           0         83.1         65         25         20         1         5         24         98         13         1         .220
Minor League Totals 10-	5 2.20 30 29 0 0	0 139.1 108 44 34 3 7 42 156 19 2 .215
PAULA, WILLMERT HT: 6-1 WT: 165 BORN: 9/30/01 in Santo Don HOW ACQUIRED: Signed as	is <b>B/T:</b> L/R ningo, DR s an international free agent: 7/2/18	INF HOMETOWN: Santo Domingo, DR OPENING DAY AGE: 17 SIGNED BY: Felix Feliz & Ysrael Rojas (Padres)
PAULINO, ABISMAE HT: 6-7 WT: 195 BORN: 6/3/97 in Santo Domi HOW ACQUIRED: Signed as	<b>B/T:</b> R/R	RHP  HOMETOWN: Santo Domingo, DR OPENING DAY AGE: 21 SIGNED BY: Alvin Duran (Padres)
PERALTA, AXCEL		OF
HT: 6-4 WT: 190 BORN: 10/24/01 in San Crist		HOMETOWN: San Cristobal, DR OPENING DAY AGE: 17 SIGNED BY: Felix Feliz, Ysrael Rojas, Alvin Duran (Padres)
PEREZ, BLINGER HT: 6-0 WT: 170 BORN: 8/21/98 in Barquisim HOW ACQUIRED: Signed as		OF  HOMETOWN: Barquisimeto, VE OPENING DAY AGE: 20 SIGNED BY: Yfrain Linares & Alvin Duran (Padres)
YR         CLUB         AVG           2016         DSL Padres (R)         .202           2017         AZL Padres (R)         .250           DSL Padres (R)         .270           2018         AZL Padres 2 (R)         .225           Minor League Totals         .242	2 25 84 7 17 3 0 0 4 16 3 4 0 0 0 48 163 21 44 12 0 0 34 105 20 24 4 0	0 0 6 0 0 1 13 18 1 0 .316 238 1 0 1 0 0 1 0 0 0 1 7 0 0 .294 250 0 0 2 24 0 1 3 23 28 0 2 .368 .380 0 3 3 17 0 2 4 15 25 0 0 .341 .352 1
PEREZ, JUNIOR		OF
HT: 6-1 WT: 165 BORN: 7/4/01 in San Cristob HOW ACQUIRED: Signed as		HOMETOWN: San Cristobal, DR OPENING DAY AGE: 17 SIGNED BY: Felix Feliz, Junior Perez, Trevor Schumm (Padres)
YR CLUB AVG 2018 DSL Padres (R) .176		
PEREZ, RAMON		LHP
HT: 6-0 WT: 195 BORN: 7/2/99 in Baracoa, Co		HOMETOWN: Baracoa, Cuba OPENING DAY AGE: 18
YR         CLUB         W-           2017         AZL Padres 2 (R)         2-           2018         Tri-City (A)         2-           Minor League Totals         4-	2 2.66 12 9 0 0 1 2.48 11 8 0 0	SV         IP         H         R         ER         HR         HB         BB         SO         WP         BK         AVG           0         50.2         37         21         15         0         7         33         48         8         0         .208           0         40.0         33         14         11         1         4         16         45         2         0         .228           0         90.2         70         35         26         1         11         49         93         10         0         .217
PINEDA, JASON		INF
HT: 6-2 WT: 202 BORN: 11/22/99 in Bronx, N' HIGH SCHOOL: Monroe Hig HOW ACQUIRED: Signed as	Y	HOMETOWN: Bronx, NY OPENING DAY AGE: 19 SIGNED BY: John Stewart (Padres) First-Year Player Draft
YR         CLUB         AVG           2017         AZL Padres 1 (R)         .223           2018         AZL Padres 2 (R)         .210           Minor League Totals         .216	G         AB         R         H         2B         3B           3         38         121         13         27         7         0           0         47         162         21         34         11         1	B         HR         RBI         SH         SF         HP         BB         SO         SB         CS         OBP         SLG         E           0         2         16         0         2         1         14         45         2         1         304         331         5           1         2         22         0         3         4         30         67         0         0         .342         .327         5

PODORSKY, ROBBIE OF	
HT: 5-7 WT: 170 B/T: R/R BORN: January 27, 1995 in Prairieville, LA OPENING DAY AGE: 24	
HIGH SCHOOL: Dutchtown High School (LA)  COLLEGE: McNeese State (LA)	
HOW ACQUIRED: Signed as a 25th-round selection in the 2017 First-Year Player Draft  SIGNED BY: Kevin Ham (Padres)  YR CLUB AVG G AB R H 2B 3B HR RBI SH SF HP BB SO SB CS OBP SLG	_
2017 Tri-City (A) .302 37 149 22 45 6 2 1 13 1 1 7 11 12 16 5 .375 .389	<u>E</u>
AZL Padres 2 (R) .400 11 45 13 18 3 2 0 8 0 0 1 5 3 3 1 .471 .556 2018 Lake Elsinore (A) .211 5 19 4 4 0 1 0 2 0 0 0 0 4 1 1 .211 .316	1
Fort Wayne (A) . 366 57 205 34 75 7 5 1 25 5 0 7 12 24 23 5 .420 .463  Minor League Totals . 340 110 418 73 142 16 10 2 48 6 1 15 28 43 43 12 .400 .440	1 4
POLANCO, ANDERSON LHP	•
HT: 6-3 WT: 175 B/T: L/L HOMETOWN: Santiago, DR	
BORN: 2/5/98 in Santiago, DR HOW ACQUIRED: Signed as an international free agent: 2/29/16  OPENING DAY AGE: 21  SIGNED BY: Felix Felix and Emenejildo Diaz (Padre	es)
YR CLUB W-L ERA G GS CG SHO SV IP H R ER HR HB BB SO WP BK A	,
2016 DSL Padres (R) 3-3 3.95 12 6 0 0 1 41.0 40 19 18 1 3 17 38 13 1 .2	263 118
	276
	251
POLANCO, MATIAS C	:
HT: 5-11 WT: 175 B/T: L/R HOMETOWN: Barcelona, VE OPENING DAY AGE: 18	
HOW ACQUIRED: Signed as an international free agent: 7/2/17 SIGNED BY: Yfrain Linares & Antonio Alejos (Padre	s)
YR         CLUB         AVG         G         AB         R         H         2B         3B         HR         RBI         SH         SF         HP         BB         SO         SB         CS         OBP         SLG           2018         DSL Padres (R)         .260         30         100         7         26         2         0         0         17         0         3         0         15         25         2         1         .347         .280	<u>E</u>
QUEZADA, JOSE RHP	•
HT: 5-9 WT: 175 B/T: R/R HOMETOWN: Chihuahua, MX	
BORN: 9/7/95 in Chihuahua, MX HIGH SCHOOL: Northglenn High School (CO) OPENING DAY AGE: 23 COLLEGE: Texas Tech University	
HOW ACQUIRED: Signed as a 10th-round selection in the 2018 First-Year Player Draft  SIGNED BY: Matt Schaffner (Padres)	
YR         CLUB         W-L         ERA         G         GS         CG         SHO         IP         H         R         ER         HR         HB         BB         SO         WP         BK         A           2018         Tri-City (A)         0-0         9.00         1         0         0         0         1.0         2         1         1         0         0         1         0         0         4	400
Fort Wayne (A) 1-1 3.86 7 0 0 0 0 11.2 9 9 5 2 1 5 13 2 0 .2	200 <b>220</b>
QUIJADA, HAZAHEL LHP	•
HT: 6-2 WT: 185 B/T: L/L HOMETOWN: San Bernadino, CA	
BORN: 9/18/97 in San Bernadino, CA HIGH SCHOOL: San Gorgonio High School (CA) OPENING DAY AGE: 21 COLLEGE: UC Riverside (CA)	
HOW ACQUIRED: Signed as a 17th-round selection in the 2018 First-Year Player Draft  SIGNED BY: Nick Long (Padres)	
YR         CLUB         W-L         ERA         G         GS         CG         SHO         SV         IP         H         R         ER         HR         HB         BB         SO         WP         BK         A           2018         AZL Padres 2 (R)         2-3         2.59         15         0         0         0         24.1         12         11         7         0         0         14         34         7         0         .1	146
QUINTERO, ALISON	
<b>HT</b> : 5-11 <b>WT</b> : 175 <b>B</b> / <b>T</b> : R/R <b>HOMETOWN</b> : Carabobo, VE	
BORN: 4/24/00 in Carabobo, VE HOW ACQUIRED: Signed as an international free agent: 7/2/16 SIGNED BY: Yfrain Linares & Trevor Schumm (Padr	res)
YR CLUB AVG G AB R H 2B 3B HR RBI SH SF HP BB SO SB CS OBP SLG	E
2017 DSL Padres (R) .174 15 46 5 8 2 1 0 4 0 1 1 6 15 0 0 .278 .261 2018 Tri-City (A) .286 2 7 0 2 0 0 0 0 0 0 0 0 2 0 0 .286 .286	1
AZL Padres 2 (R) .288 38 132 19 38 9 0 0 19 0 0 3 10 22 0 1 .352 .356 Minor League Totals .259 55 185 24 48 11 1 0 23 0 1 4 16 39 0 1 .330 .330	5
RADKE, TRAVIS LHP	•
HT: 6-4 WT: 220 B/T: L/L HOMETOWN: Ennis, MT	
BORN: 3/6/93 in Thousand Oaks, CA HIGH SCHOOL: Oaks Christian High School (CA)  OPENING DAY AGE: 26 COLLEGE: University of Portland (OR	₹)
HOW ACQUIRED: Signed as a 25th-round selection in the 2014 First-Year Player Draft  SIGNED BY: Justin Baughman (Padre	,
YR         CLUB         W-L         ERA         G         GS         CG         SHO         SV         IP         H         R         ER         HR         HB         BB         SO         WP         BK         A           2014         Eugene (A)         2-3         3.12         17         2         0         0         34.2         32         20         12         0         2         16         44         3         3         .2	241
2015 Lake Elsìnore (A) 1-4 8.10 7 7 0 0 0 33.1 50 32 30 7 3 12 26 3 0 .3	362 298
Fort Wayne (A) 1-1 3.94 3 3 0 0 0 16.0 19 9 7 0 1 4 13 5 0 .3	302
2017 Tri-City (A) 0-0 1.80 14 1 0 0 1 20.0 12 5 4 2 0 1 27 1 0 .1	179
El Paso (AAA) ´ 0-0 0.00 3 0 0 0 1 3.2 0 0 0 0 0 1 0 1 0 .0	304 000
	300 175
	254



RAMIREZ, ALEX

### **SCOUTING & PLAYER DEVELOPMENT**

WT: 170 R/T· R/R HOMETOWN: Zulia, VE HT: 5-9 BORN: 1/16/02 in Zulia. VE **OPENING DAY AGE: 17** HOW ACQUIRED: Signed as an international free agent: 7/2/18 SIGNED BY: Yfrain Linares & Luis Prieto (Padres) RAMIREZ, EMMANUEL RHP HOMETOWN: Puerto Plata, DR HT: 6-2 WT: 190 B/T: R/R BORN: 7/15/94 in Puerto Plata, DR **OPENING DAY AGE: 24** SIGNED BY: Felix Feliz (Padres) HOW ACQUIRED: Signed as an international free agent: 11/19/12 2013 DSL Padres (R) 8.92 4.56 51 18 7 .255 .258 DSL Padres (R) 12 Õ 25.2 25 2014 3-1 0 0 0 15 13 7 0 10 31 8 29 2015 AZL Padres (R) 4-2 1.51 6 0 21 185 Tri-City (A) 2-1 3.00 Ō Ō 24.0 20 9 8 0 8 25 .217 5 2 8 52 DSL Padrés (R) 0-0 4.91 0 0 6 0 5 0 0 .231 0 0 1 2.62 87 13 21 2016 Tri-City (A) Fort Wayne (A) 0 36 16 13 42 53 0 44.2 58 34 42 2-3 16 ŏ ŏ 57.1 32 30 5 54 264 3.82 15 17 Lake Elsinore (A) 6 0 14 5 274 2017 Tri-City (A) 8 8 0 0 54.1 15 10 53 .214 Fort Wayne (A) 0-23.63 9 0 0 17 1 21 72 12 52 8 24 08 Λ .300 5.43 2.25 ŏ 78 Lake Elsinore (A) Ō 24 2 2018 23 0 71.1 43 13 257 El Paso (AAA) 0-0 4.0 Ō 0 0 0 .200 San Antonio (AA) 2.63 24.0 21 241 Fort Wayne (A)
Minor League Totals 2.20 .222 16 26 28-24 457.1 417 256 202 32 180 489 66 LHP RIOS, NICK WT: 170 B/T: L/L HOMETOWN: Zulia, VE HT: 6-0 BORN: 6/24/00 in Zulia, VE **OPENING DAY AGE: 18** HOW ACQUIRED: Signed as an international free agent: 7/2/17 SIGNED BY: Yfrain Linares (Padres) DSL Padres (R) 14.0 0.64 OF RODRIGUEZ, EMMANUEL HT: 6-4 WT: 200 B/T: R/R HOMETOWN: Santo Domingo, DR BORN: 11/17/01 in Santo Domingo, DR **OPENING DAY AGE: 17** HOW ACQUIRED: Signed as an international free agent: 7/2/18 SIGNED BY: Felix Feliz & Ysrael Rojas (Padres) RHP RODRIGUEZ JR., FERNANDO HT: 6-3 WT: 230 B/T: R/R HOMETOWN: El Paso, TX BORN: 6/18/84 in El Paso, TX **OPENING DAY AGE: 34** HIGH SCHOOL: Franklin High School (TX) COLLEGE: El Paso CC (TX) HOW ACQUIRED: Signed as a minor league free agent: 1/22/19 CLUB S۷ ΗB WP BK AVG 29 2003 6.48 .284 Angels (R) 25.0 24 18 1.50 ō Provo (R) 0-0 Ō 6.0 9 0 35 87 Provo (R) 27 73 .300 12 58.2 18 0 28 27 22 2005 Cedar Rápids (A) 8-10 4.18 28 0 0 157.1 161 8 13 7 49 128 .265 92 71 2006 Rancho Cucamonga (A)11-8 4.57 28 22 0 0 163.1 188 83 15 49 112 10 0 293 ŏ 138 5 46 .285 Arkansas (AA) 8-4 4.52 125.1 63 14 61 3 2008 Arkansas (AA 5.53 33 22 Ō 136.2 153 96 84 10 10 62 **2** 85 6 .289 LOS ANGELÉS-AL 27.00 Ō 0.2 3 2 Ō .250 0-0 0 0 23 22 42 44 20 134 Salt Lake (AAA) 23 0 0 0 37.0 33 31 2 .312 3 4 Arkansas (AA) 26 31 1.28 0 17 6 64 0 52 3-10 0 42.1 0 137 2010 Salt Lake (AAA) 4-6 5.92 Ō Ö 97.1 78 12 6 84 .329 47 51 24 23 30 2011 HOUSTON 3.96 6 .264 Oklahoma City (AAA) 1.50 16 24.0 16 190 2012 HOUSTON 2-10 5.37 71 0 0 0 n 70.1 68 45 42 10 1 34 78 10 0 .252 Dio Not 2013 2014 OAKLAND 1.00 9.0 0 .129 1.97 38 16 235 Sacramento (AAA) **56** 200 2015 OAKLAND 4-2 3.84 0 0 0 0 58.2 43 27 25 **4** 2 24 65 0 Nashville (AAA) 2.81 5 6 **17** 0 0 0 16.0 8 5 18 0 2 0 143 4.20 ŏ 40.2 19 19 3 ŏ .210 2016 OAKLAND 2-0 34 0 ō 30 37 1-0 9 11.2 .205 2017 Iowa (AAA) 3.09 13 GCL Red Sox (R) 0-0 3.00 Λ 3 .0 Λ .250 2018 Pawtucket (AAA) Major League Totals 3 20 30 6 n 64 50 10 26 215 .230 11-15 4.35 216 231.2 197 119 112 109 242 19 24 Minor League Totals 55-53 4.41 329 137 1 10 1014.0 1066 583 497 92 53 386 827 50 2 .273 RODRIGUEZ, HANSEL RHP HOMETOWN: Santo Domingo, DR HT: 6-2 WT: 170 B/T: R/R BORN: 2/27/97 in Santo Domingo, DR
HOW ACQUIRED: Acquired by TOR in exchange for Melvin Upton, Jr. and cash considerations: July 26, 2016
SIGNED BY: Ismael Cruz, Luis Marquez, Rafael Moncada (Blue Jays) **OPENING DAY AGE: 22** HB WP BK 2014 GCL Blue Jays (R 18 18 257 .286 2015 GCL Blue Jays (R) 4 68 1-2 n 0 42 1 48 25 37 2016 Tri-City (A) Bluefield (R) 0-2 6.97 6 ŏ ŏ 20.2 25 17 16 ż ż 12 13 5 ō 298 6 0 3.06 13 11 26 .203 2017 Fort Wayne (A) 7-9 3.80 35 10 0 0 10 90.0 76 44 38 6 3 31 103 12 0 .224 2 2018 Lake Elsinore (A) 3 86 8 0 0 n 0 9 1 4 4 4 5 11 0 129 0-0 ō ŏ Ŏ AZL Padres 1 (R) 3 00 n 3.0 077 AZL Padres 2 (R) 0-0 0.00 n .000 Minor League Totals 83

RODRIGUEZ, MA	AURIC	:10														RH	Р
	<b>T</b> : 155		B/T: R/R										: Aragı <b>XY AG</b> I				
HOW ACQUIRED: Sign	ned as a			•				SNED E		ain Lir	ares, l	Luis I	Prieto,	Chris			,
YR CLUB 2018 DSL Padres (R)	<b>W-L</b> 2-1	<b>ERA</b> 2.70	<b>G</b> (	9 (		<b>SV</b>	<b>IP</b> 50.0	<b>H</b> 50	<b>R</b> 27	<b>ER</b> 15	<b>HR</b> 4	<b>HB</b> 6	<b>BB</b> 15	<b>SO</b> 35	<u>WP</u>	<b>BK</b>	.263
RODRIGUEZ, PA	CO															LH	Р
HT: 6-2 W BORN: 4/16/91 in Miam HOW ACQUIRED: Sign		n minor lea	B/T: R/R aue free		2/17/19								: Miam				
YR CLUB	W-L	ERA	Ğ (	S CO	SHO	sv	IP	Н	R	EŖ		НВ	ВВ	so	WP		AVG
2012 LOS ANGELES-N Chattanooga (AA) Great Lakes (A)		<b>1.35</b> 1.32 0.00	<b>11</b> 15 6	0 0	0	<b>0</b> 3 2	<b>6.2</b> 13.2 6.0	<b>3</b> 7 4	1 2 0	1 2 0	<b>0</b> 0 0	<b>4</b> 6 0	22 10	<b>0</b> 1 0	<b>0</b> 0 0	<b>0</b> 0 0	.136 .149 .182
2013 LOS ANGELES-N 2014 LOS ANGELES-N	IL 3-4	2.32 3.86	76 19	0 0	0	2	54.1 14.0	30 12	15 6	14 6	5 1	19 4	63 14	2	0	3	.164
Albuquerque (AAA 2015 LOS ANGELES-N	A) 2-3 IL <b>0-0</b>	4.40 <b>2.61</b>	32 <b>18</b>	0 0	0	1 <b>0</b>	28.2 <b>10.1</b>	25 <b>10</b>	16 <b>3</b>	14 3	4 0	17 <b>3</b>	35 <b>8</b>	0 <b>0</b>	0 <b>0</b>	2	.231
Oklahoma City (AA Rancho Cucamonga	(Á) 0-0	0.00	2	1 (	0	0	2.0	1 2	0	0	0	0	4 2	0	0	0	.143
2017 Orioles (R) 2018 Chattanooga (AA) Fort Myers (A)	1-2 3-1 0-0	7.50 4.26 0.00	9 19 3	0 (	0	0 0 0	12.0 25.1 5.2	17 20 6	12 13 2	10 12 0	2 0 0	6 16 3	10 19 7	0 1 0	1 1 0	2 4 0	.333 .220 .250
Major League Totals Minor League Totals	4-5 7-6	2.53 3.59	124 88	0 0	0	2 6	85.1 95.1	55 82	25 45	24 38	6	30 49	91 109	2	0	3	.189
ROGERS, BLAK		0.00					-							_		RH	
HT: 6-2 W	<b>T</b> : 200	v	B/T: R/R										: Lewis		TX		
BORN: 2/23/94 in Lewis HIGH SCHOOL: Lewis HOW ACQUIRED: Sign	ville Ĥig	h School (		on in th	e 2015 F	irst-Y	ear Playe	er Draft		CC	DLLEG	E: C	<b>AY AGI</b> Oklahor Lane [	ma	(Pac	ires)	
YR CLUB 2015 Lake Elsinore (A)	<b>W-L</b> 0-0	<b>ERA</b> 3.68	<b>G</b> (	3 <b>S C</b>		<b>SV</b>	<b>IP</b> 7.1	<u>Н</u> 8	<b>R</b> 3	ER 3	<b>HR</b> 0	<b>HB</b>	<b>BB</b> 3	<b>SO</b> 5	<b>WP</b>	<b>BK</b>	.286
AZL Padres (R) 2016 Lake Elsinore (A)	1-1 0-0	2.53 3.60	14 2	0 0	0 (	6 1	21.1	18 3	8	6 2	0 1	3 1	3	22 2	3	0 1	.209
Fort Wayne (A) 2017 AZL Padres 1 (R)	1-3 0-1	5.58 0.00	21 2	2 (	0	0	61.1 2.0	78 2	44 1	38 0	6 0	2	20 2	36 2	3 1	1 0	.310 .286
Tri-City (A) Fort Wayne (A)	2-0 2-4	3.00 5.91	9 24 47	0 (	0	0	15.0 35.0	9 44	5 30	5 23	0 3	3	4 13	15 29	3	0 0 0	.176
2018 Lake Elsinore (A) Minor League Totals	3-3 <b>9-12</b>	4.84 4.75	123	0 ( <b>2</b> (		3 10	57.2 <b>204.2</b>	57 <b>219</b>	35 <b>129</b>	31 <b>108</b>	5 <b>15</b>	5 <b>18</b>	29 <b>74</b>	70 <b>181</b>	3 14	2	.253 . <b>268</b>
ROJAS, EDWIN	170		D										,		<b></b>	0	F
BORN: 11/12/01 in Mor HOW ACQUIRED: Sign			B/T: R/R ional free		7/2/18			SIG	NED E	OF	PENIN	G DA	: Mona AY AGI & Luis	E: 17		dres)	
ROMAN, LUIS																IN	F
HT: 6-0 W BORN:12/19/94 in Pone	<b>r</b> : 215 ce. Pue	rto Rico	B/T: L/R										: Pond		erto R	ico	
HIGH SCHOOL: Klein ( HOW ACQUIRED: Sign	Dak Hig ned as a	h School ( 23rd-rour	nd selecti							SI	GNED	BY:	exas V Matt S	Vesley chaffn	er (P	adres	s)
YR CLUB 2017 AZL Padres 1 (R) AZL Padres 2 (R)	.333 .186	2	<b>NB</b> R 3 0 97 15	1 18	2B 3B 0 0 4 0	HR 0 1	0 10		F HF 0 ( 3 1	0 (	SC 26	2	0 1	0 .:	333 268	.333 .258	3 0
2018 AZL Padres 1 (R) El Paso (AAA)	.200		10 0	2	1 0 0	0	0	0	0 0	) 1	2	2	0	0 .	273 000	.300	0 (
AZL Padres 2 (R) Minor League Totals	.265 . <b>223</b>	28	83 7 93 22	22 43	5 0 10 0	3 4	19 <b>29</b>	0	0 0 3 1	) 14	19 49	9	2	0 .	371 <b>317</b>	.434	2
RONDON, MIGU	EL															RH	Р
HT: 5-11 W BORN: 1/26/01 in Mara HOW ACQUIRED: Sign			B/T: R/R		7/2/17				SIGN	OF	PENIN	G DA	: Mara AY AGI nares 8	E: 18		) (Pa	drae'
YR CLUB 2018 DSL Padres (R)	W-L 2-1	ERA 2.52		9 (	SHO	<b>SV</b>	IP 50.0	<b>H</b> 39	<b>R</b> 19	ER 14		<b>нв</b> 3	<b>BB</b>	<b>SO</b> 50		BK	
ROSARIO, EGUY	<b>′</b>															IN	F
HT: 5-9 W BORN: 8/25/99 in San HOW ACQUIRED: Sign			<b>B/T:</b> R/R		25/15		SIGN	NED BY	<b>/</b> ∙ Felix	OF	PENIN	G DA	: San ( AY AGI	<b>E</b> : 19			dres
YR CLUB	AVG		AB R	H	2B 3B	HR		SH S			SC				BP	SLG	
2016 AZL Padres (R) DSL Padres (R)	.379 .341	7 53 1	29 3 85 42	11 63	3 0 19 1	0 1	1 24	0	0 1 3 5	2 23	7 31	7 1 2	1 21	1 .4	438 421	.483 .470	8 2
2017 Fort Wayne (A) AZL Padres 2 (R)	.206 .282	50 10 50 20	80 15 06 36	37 58	9 2 12 7	0	13 33	1 0	0 3	3 20 3 24	51 43	] ^ }	17 16	5 .: 7 .:	296 363	.278 .422	6 9
2018 Lake Elsinore (A) San Antonio (AA)	.239	3	57 60 11 2	109	28 1 0 0	9 0	45 2	0	2 8 0 1	2	119	5	9	0 .:	307 357	.363	2 0
Minor League Totals	.262	284 10	68 158	280	71 11	11	118	1	6 21	109	256	, (	65	JU .	341	.380	40



ROSARIO, JEI	SSON																0	F
	<b>NT</b> : 175 anto Dom				ıt: 7/2/	16		sic	NED	BY: (	Chris	OPE	ENING	DAY A	AGE: 1	omingo 9 elix Fel	DR	-
YR CLUB 2017 AZL Padres 1 (F 2018 Fort Wayne (A) Minor League Totals	AVG	52 117 <b>169</b>	<b>AB</b> 187 436	R H 31 56 79 118 10 174	2B 10 17 27	3B 0 5	HR 1 3	RBI 24 34 58	SH 1 8	SF 2 6	HP 1 5	33 66 99	\$0 36 108 144	SB 8 18 26	6 12 18	OBP .404 .368 .379	SLG .369 .353	5 3 8
ROSARIO, ROI HT: 6-4 N BORN: 12/10/98 in H	DRIGO NT: 170 iguey, DF	2	B/T: F	R/R								HOI	METOV ENING	VN: Hi	guey,	DR	RHI	
ROWLEY, CHR	•	an intern	ational fr	ee agen	it: 7/16	6/18						SIG	NED B	Y: Alvi	n Dura	an (Pad	res) RH	P
	<b>NT</b> : 201 anta, GA th Forsytl			A)	2/28/1	19				С	OLLE	OPE EGE: U		DAY A	AGE: 2 adem		Point (	
YR CLUB 2013 GCL Blue Jays 2016 Dunedin (A) 2017 TORONTO Buffalo (AAA) New Hampshire TORONTO Buffalo (AAA) Round Rock (A Major League Totals Minor League Totals	10-3 1-2 3-5 (AA) 3-2 0-1 5-6	ERA 1.10 3.49 6.75 2.66 1.73 40.50 3.30 3.46 7.91	9 31 6 12 17 2 17 7	5 14 3 8 5 0 17 7	0 0 0 0 0 0 0 0 0 0	HO 0 0 0 0 0 0 0 0	SV 0 1 0 0 0 0 0 0 0 0 0 0 0 0 0 0 0 0 0	32.2 123.2 18.2 64.1 52.0 0.2 101.0 41.2 19.1	1 12 12 12 16 16 16 16 16 16 16 16 16 16 16 16 16	9 8 5 4 1 60 2 83 1 2 18 4 60 1	5 4 14 21 10 4 4 18 18	4 48 <b>14</b> 19 10 <b>3</b> 37 16 <b>17</b>	14 2 4 1 1 1 1 1 1 1 1 1 1 1 1 1 1 1 1 1	0 2 3 0 5 1 3 0 5 4 1 1 1 0	3 3 0 8 <b>0</b> 1 7 4 9 4 <b>1</b> 2 6 6 3	9 3 6 4 1 1 6 1 9 1 0 0 3 4 3 1	0 0 1 0 0 0 0	AVG .162 .269 .304 .247 .179 .400 .253 .252 .310
RUIZ, AGUSTI HT: 6-2 N BORN: 9/23/99 in Vill HOW ACQUIRED: Si	<b>NT</b> : 175 ahermos		<b>B/T</b> : L ational fr		it: 7/3/	16	SI	IGNED	BY: E	Bill Mo	cLaug	OPE	ENING	DAY A	AGE: 1	nosa, M 9 Schumr		
YR CLUB 2017 AZL Padres 1 (F 2018 AZL Padres 1 (F Tri-City (A) Fort Wayne (A) Minor League Totals		18 53 2 4 77	193 3 10 15	R H 10 11 39 56 1 2 2 4 52 73	2B 2 11 0 3 16	3B 1 10 0 0 11	HR 0 1 0 0	RBI 3 28 1 2 34	0 0 0 0 0	\$F 1 1 0 0	1 3 0 0	7 27 0 2 36	22 66 5 5	\$B 1 2 0 0 3	1 3 0 0	.306 .384 .200 .353	.283 .466 .200 .467	1 3 0 1 5
RUIZ, ESTEUR HT: 6-0 N BORN: 2/15/99 in Azi HOW ACQUIRED: Ad Ryan Buchter: 7/24/1	<b>NT:</b> 200 ua, DR cquired by	y KC witl	<b>B/T</b> : F		od and	d Mat	t Stra	hm in e	excha	nge fo	or RH	OPE	METOV ENING or Cah	DAY A	AGE: 2	.0	IN and Li	
YR CLUB 2016 DSL Royals (R) 2017 AZL Padres 1 (F AZL Royals (R) 2018 Fort Wayne (A) Minor League Totals	AVG .313 R) .300 .419 .253 .291	56 31 21 117 <b>225</b>	217 120 86 439	R H 44 68 23 36 22 36 33 111 52 251	2B 18 10 10 20 58	3B 5 4 6 5 20	5 1 3 12 21	26 16 23 53 118	3 2 0 6	SF 1 0 1 1	4 3 0 9	19 9 4 38 70	35 34 20 141 230	3 17 9 49 88	10 6 0 11 27	.378 .364 .440 .324	.512 .475 .779 .403	9 12 2 25 48
SABALA, ELV HT: 6-1 N BORN: 9/26/97 in Sa HOW ACQUIRED: Si	<b>NT</b> : 178 nto Domi				ıt: 7/2/	14						OPE	ENING	DAY A	AGE: 2	omingo 11 z (Padre		F
YR CLUB 2015 DSL Padres (R) 2016 DSL Padres (R) 2017 DSL Padres (R) 2018 Tri-City (A) AZL Padres 2 (F) Minor League Totals	.123 .232 .204 .150	48 53 64 7 24 196	155 2 185 2 201 3 20 65	R H 28 19 19 43 30 41 1 3 13 17 91 123	2B 2 7 6 1 4 20	3B 1 0 1 0 0 0	HR 0 2 2 0 2	8 30 14 0 18 70	\$H 1 3 0 0 0 4	SF 2 3 2 0 1	9 2 3 0 0	26 16 46 4 14	80 45 57 11 15 208	SB 12 4 5 0 1	3 3 1 1 1	OBP .281 .296 .357 .292 .388	SLG .148 .303 .274 .200 .415	20 9 24 0 6
SABROWSKI,	<b>NT:</b> 235 lberta, Ca spects Ba	seball A		(Alberta,			irst-Ye	ear Play	yer Dr	raft \$	SIGNI	OPE	ENING LLEGE	DAY A	d Cou	nty CC	(KS)	
SANTANA, YE	ISON NT: 170 ua, DR		B/T: F	R/R								HOI	METOV ENING	VN: Az DAY A	zua, Di	₹	IN	F
YR CLUB	AVG	G	AB	R H	2B	3B	HR	RBI	SH	SF	НР	ВВ	so	SB	cs	OBP	SLG	Е

																			_
	HLICHTHOLZ		D															LH	P
	1: 9/18/95 in Chula			B/T: F	R/L								OPE	NETOW	DAY A	GE: 2	3		
HOW	SCHOOL: Corona ACQUIRED: Sign	ed as a	13th-ro	ound sele	ection ir	the 20	17 Fi	rst-Ye	ear Play	er Dra	aft		SIG	LEGE: NED B	<b>Y:</b> Sam	Ray	(Padre	s)	
YR	CLUB	W-L	ERA	G	GS		HO	sv	IP	H	l F	R E		IR HB		SC		BK	AVG
2017 2018	Tri-City (A) El Paso (AAA)	4-2 0-0	0.81 0.00	16 1	0	0	0	2	22.1 3.0	16	2 (	3	2	0 0	0	2	4 0	0	.200 .182
Minor	Fort Wayne (A) League Totals	2-3 <b>6-5</b>	3.83 2.74	28 <b>45</b>	0	0 <b>0</b>	0 <b>0</b>	<u>2</u>	47.0 <b>72.1</b>	53 <b>7</b> 1	3 2: 1 <b>2</b> :	3 2 9 2	20 <b>22</b>	4 2 4 2	16 25	39 60		0	.283 . <b>255</b>
SC	HULZ, NICK																	0	F
HT: 6-		: 215		B/T: F	R/R									METOW NING				CA	
HIGH	1: 5/3/91 in Mounta SCHOOL: St. Fra	ncis Hig	gh Scho										COL	LEGE	San Jo	ose S	tate Ur		
	ACQUIRED: Sign				•									NED B		•	,		,
YR 2014	CLUB Eugene (A)	.167	<b>G</b> 12	<b>AB</b> 48	R F	3 2	<b>3B</b> 0	HR 1	<b>RBI</b> 5	<b>SH</b> 0	<b>SF</b> 0	<b>HP</b> 0	<b>BB</b> 4	<b>SO</b>	<b>SB</b> 0	<b>CS</b> 0	.231	.271	0
2015	Fort Wayne (A) Lake Elsinore (A)	.341 .238	49 122		30 60 66 108	8 3 26	2	8 12	30 48	2	0 3	2	11 67	47 112	1 2	1 6	.386	.545 .384	
2016	Lake Elsinore (A)	.231	13 106	39	2 9	9 2	0	10	2 50	0	0	0	4	3 101	0 5	1	.302	.282	. 0
2017	San Antonio (AA) San Antonio (AA)	.251	88	311	36 78	3 17	1	14	41	0	2	6	44	96	7	4	.353	.447	0
2018	El Paso (AAA) San Antonio (AA)	.182 .173	29 44		13 16 14 22		1	4	8 13	0	1	1	8 22	20 45	1 2	0	.255 .309	.364	
Minor	League Totals	.228 .250	62 <b>525</b>		17 37 <b>25 44</b> 9		7	1 56	16 <b>213</b>	<u>0</u>	2 8	3 <b>28</b>	18 <b>221</b>	55 <b>492</b>	2 20	0 18	.314 .340	.296	
	AGLE, CHANI	II ER																	С
HT: 6-		: 190		B/T: F	R/R								HOI	METOW	/N· Nev	v Ren	n NC		
BORN	1: 5/23/96 in New I	Bern, N			UIV								OPE	ENING	DAY AC	3E: 2	2	(1.10)	
	SCHOOL: New B ACQUIRED: Sign				t pick ir	n the 20	)17 F	irst-Ye	ear Play	er Dr	aft		SIG	LEGE: NED B	: Appala <b>Y:</b> Nick	acnıar Branı	n State non (Pa	(NC) adres)	
YR	CLUB	AVG	G	AB	R F		3B	HR	RBI	SH	SF	HP	вв	so	SB	cs	OBP	SLG	
2017	Tri-City (A) Fort Wayne (A)	.229	24 10	83 27	7 19		0	1	8 4	1	0	4	6 0	21 12	1	1	.312	.313	0
2018	Tri-City (A) Fort Wayne (A)	.213	16	47 24	6 10		0	0	5	0	1	4	8	16 12	2	0	.367	.255	1
Minor	League Totals	.188	58		14 34		Ö	1	17	1	2	9	16	61	3	1	.284	.243	
SE	XTON, DANIE	L																LH	Р
HT: 5-		: 196		B/T: F	R/L									METOW					
	N: 6/30/95 in Patas SCHOOL: Watkin			h Schoo	I (OH)									NING I					
	ACQUIRED: Sign					: 6/23/1	17								3		- (- ,		
YR 2017	AZL Padres 1 (R)	W-L 1-3	<b>ERA</b> 6.75	<b>G</b> 13	<b>GS</b> 2	CG S	<b>HO</b>	<b>SV</b>	30.2	36			<b>R</b> F	1R HB 2 2		3		<b>BK</b>	.279
2018	San Antonio (AA)	0-0	40.50	1	0	0	0	0	1.1	5	5 (	ô	6	0 0	2	- 2	2 1	0	.556
	AZL Padres 2 (R) Fort Wayne (A)	2-0 0-1	1.00 3.97	9 7	0	0	0	2	18.0 11.1	17 10	) (	2 6	2 5	0 0			8 0	0	.262 .250
Minor	League Totals	3-4	5.28	30	2	0	0	2	61.1	68	3 4	5 ;	36	2 3	22	5	8 4	0	.280
	ECKLER, BEN																	LH	Р
HT: 6-	·8 <b>WT</b> <b>\!</b> : 5/12/95 in Spart	: 240 a Mich	inan	B/T: L	./L									METOW ENING					
HIGH	SCHOOL: Sparta	High S	chool (N							_			COL	LEGE:	Corne	rstone	e Unive		MI)
	ACQUIRED: Sign		•							ayer L				NED B				,	
YR 2016	AZL Padres (R)	<b>W-L</b> 1-2	4.25	<b>G</b> 16	<b>GS</b> 2	0	<b>HO</b> 0	<u>sv</u>	1P 29.2	33	1 F	7	14	1	12	SC	5 3	<b>BK</b> 0	.280
2017	Tri-City (A) Tri-City (A)	0-1 3-3	2.25	2 13	0 12	0	0	0	4.0 72.2	70	2 :	2 :	1	1 0		60		0	.167
	Fort Wayne (A)	2-3 0-0	5.63	13	0	0	0	1	24.0	31	1 19	5 : 5	15 5	1 1	11	34		0	.295
2018	Lake Elsinore (A) Fort Wayne (A)	1-5	10.38 4.29	32	6	ŏ	Ö	2	4.1 79.2	90	) 4	5 3	38	8 0	23	52	2 7	4	.286
	League Totals	7-14	3.95	78	20	0	0	5	214.1	235	5 12	U 9	94	14 8	68	180	0 20	4	.275
	ELTON, TREN																	LH	Р
HT: 6- BORN	4 WT 1: 6/24/94 in Lafay	: 195 ette. C/	Α	B/T: l	./L									METOW ENING					
HIGH	SCHOOL: Campo	olindo H	ligh Sch			. 6/05/4	10						COL	LEGE:	Cal Po	oly Sa	ın Luis		0
HOW	ACQUIRED: Sign	eu as a	non-ara	arted fre	agent	. 0/25/1	0						SIG	NED B	i. Jen S	sievei	ns (Pa	ires)	

 YR
 CLUB
 W-L
 ERA

 2018
 AZL Padres 2 (R)
 4-3
 2.81



SIDES, GRANT RHP HT: 6-4 WT: 215 B/T: R/R HOMETOWN: Northport, AL BORN: 6/22/89 in Northport, AL **OPENING DAY AGE: 29** HIGH SCHOOL: Tuscaloosa County HS (AL) COLLEGE: Samford Uni. (AL) HOW ACQUIRED: Signed as a minor league free agent: 1/3/19 S۷ WP BK HB BB AVG Mahoning Valley (A) .259 .241 2011 0-0 4.85 13.0 2012 Carolina (A) 3.52 1.05 21 18 5 30.2 34.1 26 15 4 12 23 11 38 5 0 1-0 ŏ 19 37 Lake County (A) Ō Ō 0 0 Õ .157 2013 Carolina (A) 27 Ō 0 7 39.2 39 32 5 0 17 11 29 32 12 2 27 .264 2-0 Ó ∟ake County (A) 1.38 18 0 0 0 26.0 15 4 0 34 169 0 2014 Akron (AA) 0-0 0 0 0 0 1.0 Λ 0 Λ 0 .000 0 6 1 022230220 0 4 3 2 4 Carolina (A) 2.67 ŏ 43 21 43 54.0 50 .221 2015 Akron (AA) 0-3 3.91 15 Ō Ō Ō 25.1 11 20 18 226 Lynchburg (A) Akron (AA) 2.59 19 Ō Ō Ō 24.1 19 8 9 42 27 2 5 2016 3.36 0 0 0 3 61.2 41 26 23 4 69 0 190 Reno (AAA) 0 - 10 0 2.0 6 6 5 4 2017 0 0 .5003.27 ŏ ŏ ŏ ŏ Jackson (AA) 0-0 11.0 12 Ō 8 2 293 32 Kansas City (IND) 2-3 2.4 45 Ō Ō 48.2 16 13 22 184 3 York (IND) 0 - 19 5 0 0 0 4.0 0 389 2018 York (IND) 4-0 1.44 30 Λ 0 0 13 31.1 20 6 5 48 3 Λ 183 1.17 Jalisco (MEX) 1-0 137 15.1 20 Minor League Totals 3.4 255 137 .218 SIMON, HARRISON RHP HT: 6-4 WT: 210 B/T: L/R HOMETOWN: Los Angeles, CA BORN: 7/21/95 in Malibu, CA **OPENING DAY AGE: 23** HIGH SCHOOL: Palisades Charter High School (CA) COLLEGE: Loyola Marymount (CA) HOW ACQUIRED: Signed as a 24th-round selection in the 2017 First-Year Player Draft SIGNED BY: Jeff Stevens (Padres) SIMS, JAKE RHP HT: 6-2 WT: 205 **B/T:** L/R HOMETOWN: Ontario, Canada BORN: 3/8/97 in Ontario, Canada **OPENING DAY AGE: 22** HIGH SCHOOL: Bishop Macdonell Catholic High School (ON, Canada) COLLEGE: Saint Leo Uni. (FL) HOW ACQUIRED: Signed as a 31st-round selection in the 2018 First-Year Player Draft SIGNED BY: John Martin (Padres) CG SHO WP BK AVG **ERA** 7.64 GS 0 BB SO AZL Padres 1 (R) <del>18</del> 17 2 SKENDER, ETHAN INF HT: 5-11 WT: 175 B/T: R/R HOMETOWN: Metamora, IL BORN: 12/22/96 in Metamora, IL **OPENING DAY AGE: 22** HIGH SCHOOL: Metamora Township High School (IL) COLLEGE: State College of Florida HOW ACQUIRED: Signed as a 28th-round selection in the 2016 First-Year Player Draft SIGNED BY: Chris Kelly (Padres) SMITH, AUSTIN RHP WT: 220 B/T: R/R HOMETOWN: Boynton Beach, FL BORN: 7/9/96 in Boynton Beach, FL **OPENING DAY AGE: 22** HIGH SCHOOL: Park Vista High School (FL) SIGNED BY: Willie Bosque (Padres) HOW ACQUIRED: Signed as a second-round selection in the 2015 First-Year Player Draft CLUB AZL Padres (R 7.94 2015 375 Fort Wayne (A) 5.26 104 .294 2016 4-6 25 15 90.2 60 53 6 3 46 2017 Tri-City (A) 1-0 5.14 19 0 0 21.0 20 14 12 11 24 6 0 .260 31 32 Fort Wayne (A) 2-3 6.64 11 8 Λ Λ Λ 39.1 36 29 28 33 242 0-2 2018 Lake Elsinore (A) 7.56 21 0 33.1 39 28 24 9 0 293 0 3 Fort Wayne (A)
Minor League Totals 214 3.18 5.70 8-15 105 32 253 130 29 0F SMITH, PAYTON HT: 6-5 B/T: L/R HOMETOWN: Augusta, NC OPENING DAY AGE: 18 WT: 225 BORN: 5/22/00 in Augusta, NC HIGH SCHOOL: Strom Thurmond High School (SC) SIGNED BY: Nick Brannon (Padres) HOW ACQUIRED: Signed as a 22nd-round selection in the 2018 First-Year Player Draft RBI SH SF HP 2B 3B BB OBP SLG AZL Padres 2 (R) SOLARTE, ANGEL OF B/T: R/R HOMETOWN: Zulia, VE BORN: 3/29/01 in Zulia, VE **OPENING DAY AGE: 18** Yfrain Linares & Chris Kemp (Padres) HOW ACQUIRED: Signed as an international free agent: 7/2/17 SIGNED BY: AVG RRI HP OBP CLUB 2R 3B HR SH SE BB SO SR CS SLG Tri-City (A) .200 200 AZL Padres 2 (R) 307

# **SCOUTING & PLAYER DEVELOPMENT**

SOLOMON, LEE IN	F/OF
HT: 5-10 WT: 195 B/T: R/R HOMETOWN: Columbus, OH	r/Ur
BORN: 8/6/96 in Columbus, OH HIGH SCHOOL: Columbus Academy (OH) HIGH SCHOOL: Columbus	
HOW ACQUIRED: Signed as a 25th-round selection in the 2018 First-Year Player Draft  YR CLUB AVG G AB R H 2B 3B HR RBI SH SF HP BB SO SB CS OBP  2010 10 10 10 10 10 10 10 10 10 10 10 10	SLG E
2018 AZL Padres 1 (R) .298 41 151 27 45 8 2 7 30 0 0 1 15 38 6 4 .365 SOSA, HERIBERTO	.517 8 RHP
HT: 6-0 WT: 170 B/T: R/R HOMETOWN: Santo Domingo,	
BORN: 11/9/98 in Santo Domingo, DR HOW ACQUIRED: Signed as an international free agent: 7/2/17  OPENING DAY AGE: 20 SIGNED BY: Jose Salado (Pad	lres)
YR         CLUB         W-L         ERA         G         GS         CG         SHO         SV         IP         H         R         ER         HR         HB         BB         SO         WP           2018         DSL Padres (R)         1-2         5.70         16         0         0         0         1         23.2         22         19         15         1         5         14         26         9	<b>BK AVG</b> 0 .242
SOTO, JESSEL	RHP
HT: 6-4 WT: 186 B/T: R/R HOMETOWN: Maracay, VE BORN: 1/20/00 in Maracay, VE OPENING DAY AGE: 17	
HOW ACQUIRED: Signed as an international free agent: 7/2/18  SIGNED BY: Yfrain Linares & Luis Prieto (Pa	dres)
SUAREZ, MICHAEL	INF
HT: 6-2 WT: 200 B/T: L/L BORN: 5/21/00 in Miami, FL  UNIVERSAL OPENING DAY AGE: 18	>
HIGH SCHOOL: Miami Sunset High School (FL) HOW ACQUIRED: Signed as a 38th-round selection in the 2018 First-Year Player Draft  SIGNED BY: Brian Cruz (Padre	es)
YR         CLUB         AVG         G         AB         R         H         2B         3B         HR         RBI         SH         SF         HP         BB         SO         SB         CS         OBP           2018         AZL Padres 2 (R)         .148         21         54         6         8         1         0         0         3         0         1         2         4         20         1         0         .230	<b>SLG E</b> .167 3
SUNG, WEN-HUA	RHP
HT: 6-1 WT: 198 B/T: R/R HOMETOWN: Taitung, Taiwan OPENING DAY AGE: 22	
HOW ACQUIRED: Signed as an international free agent: 7/3/16 SIGNED BY: Acey Kohrogi (Par	dres)
YR         CLUB         W-L         ERA         G         GS         CG         SHO         SV         IP         H         R         ER         HR         HB         BB         SO         WP           2018         Tri-City (A)         0-3         10.80         19         0         0         0         20.0         38         28         24         4         1         8         23         6	<b>BK AVG</b> 0 .396
ALIMINIARY TARK	
SUWINSKI, JACK	OF
HT: 6-2 WT: 195 B/T: L/L HOMETOWN: Chicago, IL OPENING DAY AGE: 20	
HT: 6-2 WT: 195 B/T: L/L HOMETOWN: Chicago, IL	
HT: 6-2 WT: 195 B/T: L/L  BORN: 7/29/98 in Chicago, IL  HIGH SCHOOL: Taft High School (IL)  HOW ACQUIRED: Signed as a 15th-round selection in the 2016 First-Year Player Draft  YR CLUB AVG G AB R H 2B 3B HR RB SH SF HP BB SO SB CS OBP 2016 AZL Padres (R) .241 30 108 12 26 5 0 0 10 0 1 2 12 19 3 0 .325	dres)  SLG E .287 3
HT: 6-2 WT: 195 B/T: L/L  BORN: 7/29/98 in Chicago, IL  HIGH SCHOOL: Taft High School (IL)  HOW ACQUIRED: Signed as a 15th-round selection in the 2016 First-Year Player Draft  YR CLUB AVG G AB R H 2B 3B HR RB SH SF HP BB SO SB CS OBP  2016 AZL Padres (R) 241 30 108 12 26 5 0 0 10 0 1 2 12 12 19 3 0 .325  2017 Fort Wayne (A) .227 125 462 64 105 21 4 9 41 2 4 9 55 139 6 5 .319  2018 Fort Wayne (A) .255 111 392 57 100 16 7 10 57 3 4 5 37 89 7 3 .324	SLG E  .287 3 .348 7 .408 2
HT: 6-2 WT: 195 B/T: L/L BORN: 7/29/98 in Chicago, IL HIGH SCHOOL: Taft High School (IL) HOW ACQUIRED: Signed as a 15th-round selection in the 2016 First-Year Player Draft  YR CLUB AVG G AB R H 2B 3B HR RB SH SF HP BB SO SB CS OBP 2016 AZL Padres (R) 2.241 30 108 12 26 5 0 0 10 0 1 2 12 12 19 3 0 .325 2017 Fort Wayne (A) 227 125 462 64 105 21 4 9 41 2 4 9 55 139 6 5 .319 2018 Fort Wayne (A) 255 111 392 57 100 16 7 10 57 3 4 5 37 89 7 3 .324 Minor League Totals .240 266 962 133 231 42 11 19 108 5 9 16 104 247 16 8 .322	SLG E .287 3 .348 7
HT: 6-2 WT: 195 B/T: L/L  BORN: 7/29/98 in Chicago, IL  HIGH SCHOOL: Taft High School (IL)  HOW ACQUIRED: Signed as a 15th-round selection in the 2016 First-Year Player Draft  YR CLUB AVG G AB R H 2B 3B HR RBI SH SF HP BB SO SB CS OBP  2016 AZL Padres (R) 241 30 108 12 26 5 0 0 10 0 0 1 2 12 12 19 3 0 325  2017 Fort Wayne (A) 227 125 462 64 105 21 4 9 41 2 4 9 55 139 6 5 319  2018 Fort Wayne (A) 255 111 392 57 100 16 7 10 57 3 4 5 37 89 7 3 324  Minor League Totals 240 266 962 133 231 42 11 19 108 5 9 16 104 247 16 8 322  TACCOLINI, DOMINIC  HT: 6-3 WT: 215 B/T: R/R	SLG E  .287 3 .348 7 .408 2 .366 12
HT: 6-2 WT: 195 B/T: L/L BORN: 7/29/98 in Chicago, IL HIGH SCHOOL: Taft High School (IL) HOW ACQUIRED: Signed as a 15th-round selection in the 2016 First-Year Player Draft  YR CLUB AVG G AB R H 2B 3B HR RBI SH SF HP BB SO SB CS OBP 2016 AZL Padres (R) .241 30 108 12 26 5 0 0 10 0 1 2 12 19 3 0 .325 2017 Fort Wayne (A) .227 125 462 64 105 21 4 9 41 2 4 9 55 139 6 5 .319 2018 Fort Wayne (A) .255 111 392 57 100 16 7 10 57 3 4 5 37 89 7 3 .324 Minor League Totals .240 266 962 133 231 42 11 19 108 5 9 16 104 247 16 8 .322  TACCOLINI, DOMINIC  HT: 6-3 WT: 215 B/T: R/R BORN: 9/28/94 in Sugar Land, TX HIGH SCHOOL: Kempner High School (TX)  HOMETOWN: Chicago, IL OPENING DAY AGE: 20 SIGNED BY: Troy Hoerner (Padres) SIGNED BY:	SLG E .287 3 .348 7 .408 2 .366 12 RHP
HT: 6-2 WT: 195 B/T: L/L BORN: 7/29/98 in Chicago, IL HIGH SCHOOL: Taft High School (IL) HOW ACQUIRED: Signed as a 15th-round selection in the 2016 First-Year Player Draft  YR CLUB AVG G AB R H 2B 3B HR RBI SH SF HP BB SO SB CS OBP 2016 AZL Padres (R) .241 30 108 12 26 5 0 0 10 0 1 2 12 12 19 3 0 .325 2017 Fort Wayne (A) .227 125 462 64 105 21 4 9 41 2 4 9 55 139 6 5 .319 2018 Fort Wayne (A) .255 111 392 57 100 16 7 10 57 3 4 5 37 89 7 3 .324 Minor League Totals .240 266 962 133 231 42 11 19 108 5 9 16 104 247 16 8 .322  TACCOLINI, DOMINIC  HT: 6-3 WT: 215 B/T: R/R BORN: 9/28/94 in Sugar Land, TX HIGH SCHOOL: Kempner High School (TX) HOW ACQUIRED: Signed as a 10th-round selection in the 2017 First-Year Player Draft  HOMETOWN: Chicago, IL OPENING DAY AGE: 20 SIGNED BY: Troy Hoerror (Padres)	SLG E .287 3 .348 7 .408 2 .366 12 RHP
HT: 6-2 WT: 195 B/T: L/L BORN: 7/29/98 in Chicago, IL HIGH SCHOOL: Taft High School (IL) HOW ACQUIRED: Signed as a 15th-round selection in the 2016 First-Year Player Draft  YR CLUB AVG G AB R H 2B 3B HR RB SH SF HP BB SO SB CS OBP 2016 AZL Padres (R) 241 30 108 12 26 5 0 0 10 0 1 2 12 12 19 3 0 325 2017 Fort Wayne (A) 227 125 462 64 105 21 4 9 41 2 4 9 55 139 6 5 319 2018 Fort Wayne (A) 255 111 392 57 100 16 7 10 57 3 4 5 37 89 7 3 324 Minor League Totals .240 266 962 133 231 42 11 19 108 5 9 16 104 247 16 8 .322  TACCOLINI, DOMINIC  HT: 6-3 WT: 215 B/T: R/R BORN: 9/28/94 in Sugar Land, TX HIGH SCHOOL: Kempner High School (TX) HOW ACQUIRED: Signed as a 10th-round selection in the 2017 First-Year Player Draft  YR CLUB W-L ERA G GS CG SHO SV IP H R R ER HR HB BB SO WP 2017 AZL Padres 2 (R) 1-1 5.51 11 1 0 0 0 0 6 5.2 7 10 8 1 5 9 3 6 9 10 10 1 2 3 19 6	SLG E 287 3 .348 7 .408 2 .366 12 RHP
HT: 6-2 WT: 195 B/T: L/L BORN: 7/29/98 in Chicago, IL HIGH SCHOOL: Taft High School (IL) HOW ACQUIRED: Signed as a 15th-round selection in the 2016 First-Year Player Draft    VR	SLG E 287 3 3.48 7 408 2 .366 12 RHP  Sas 24dres)  BK AVG 0 .269 1 311 1 .299
HT: 6-2 WT: 195 B/T: L/L BORN: 7/29/98 in Chicago, IL HIGH SCHOOL: Talk High School (IL) HOW ACQUIRED: Signed as a 15th-round selection in the 2016 First-Year Player Draft  YR CLUB AVG G AB R H 2B 3B HR RBI SH SF HP BB SO SB CS OBP 2016 AZL Padres (R) .241 30 108 12 26 5 0 0 10 0 1 2 12 12 19 3 0 .325 2017 Fort Wayne (A) .227 125 462 64 105 21 4 9 41 2 4 9 55 139 6 5 .319 2018 Fort Wayne (A) .225 111 392 57 100 16 7 10 57 3 4 5 37 89 7 3 .324  Minor League Totals .240 266 962 133 231 42 11 19 108 5 9 16 104 247 16 8 .322  TACCOLINI, DOMINIC  HT: 6-3 WT: 215 B/T: R/R BORN: 9/28/94 in Sugar Land, TX HIGH SCHOOL: Kempner High School (TX) HOW ACQUIRED: Signed as a 10th-round selection in the 2017 First-Year Player Draft  YR CLUB W-L RRA G GS CG SHO SV IP H R RR HB BB SO WS 15 9 3 2018 AZL Padres 2 (R) 1-1 5.51 11 1 0 0 0 0 16.1 19 10 10 1 2 3 19 6  Minor League Totals 1-2 7.36 16 1 0 0 0 22.0 26 20 18 2 3 8 28 9  THOMPSON, MASON	sas AVG 0 269 1 311 1 299 RHP
HT: 6-2 WT: 195 B/T: L/L BORN: 7/29/98 in Chicago, IL HIGH SCHOOL: Talk High School (IL) HOW ACQUIRED: Signed as a 15th-round selection in the 2016 First-Year Player Draft  YR CLUB AVG G AB R H 2B 3B HR RBI SH SF HP BB SO SB CS OBP 2016 AZL Padres (R) .241 30 108 12 26 5 0 0 10 0 1 2 12 12 19 3 0 .325 2017 Fort Wayne (A) .227 125 462 64 105 21 4 9 41 2 4 9 55 139 6 5 .319 2018 Fort Wayne (A) .225 111 392 57 100 16 7 10 57 3 4 5 37 89 7 3 .324  Minor League Totals .240 266 962 133 231 42 11 19 108 5 9 16 104 247 16 8 .322  TACCOLINI, DOMINIC  HT: 6-3 WT: 215 B/T: R/R BORN: 9/28/94 in Sugar Land, TX HIGH SCHOOL: Kempner High School (TX) HOW ACQUIRED: Signed as a 10th-round selection in the 2017 First-Year Player Draft  YR CLUB W-L RRA G GS CG SHO SV IP H R RR HB BB SO WS 15 9 3 2018 AZL Padres 2 (R) 1-1 5.51 11 1 0 0 0 0 16.1 19 10 10 1 2 3 19 6  Minor League Totals 1-2 7.36 16 1 0 0 0 22.0 26 20 18 2 3 8 28 9  THOMPSON, MASON	SLG E .287 3 .348 7 .408 2 .366 12  RHP  Sas as addres)  BK AVG 0 .269 1 .311 1 .311 1 .299
HT: 6-2 WT: 195 B/T: L/L BORN: 7/29/98 in Chicago, IL HIGH SCHOOL: Taft High School (IL) HOW ACQUIRED: Signed as a 15th-round selection in the 2016 First-Year Player Draft  YR CLUB AVG G AB R H 2B 3B HR RBI SH SF HP BB SO SB CS OBP 2016 AZL Padres (R) .241 30 108 12 26 5 0 0 10 0 1 2 12 12 19 3 0 .325 2017 Fort Wayne (A) .227 125 462 64 105 21 4 9 41 2 4 9 55 139 6 5 .319 2018 Fort Wayne (A) .225 111 392 57 100 16 7 10 57 3 4 5 37 89 7 3 .324  Minor League Totals .240 266 962 133 231 42 11 19 108 5 9 16 104 247 16 8 .322  TACCOLINI, DOMINIC  HT: 6-3 WT: 215 B/T: R/R BORN: 9/28/94 in Sugar Land, TX HIGH SCHOOL: Kempner High School (TX) HOW ACQUIRED: Signed as a 10th-round selection in the 2017 First-Year Player Draft  YR CLUB WL ERA G SS CS SHO SV IP H R RER HB BB SO WT: 2018 AZL Padres 2 (R) 1-1 5.51 11 1 0 0 0 0 15.1 19 10 10 1 2 3 19 6 Minor League Totals 1-2 7.36 16 1 0 0 0 22.0 26 20 18 2 3 8 28 9  THOMPSON, MASON  HT: 6-6 WT: 180 B/T: R/R BORN: 2/20/98 in Round Rock, TX HIGH SCHOOL: Kenner Rock, TX HIGH SCHOOL: Round Rock High School (TX) HOW ACQUIRED: Signed as a third-round selection in the 2016 First-Year Player Draft  HOMETOWN: Chicago, IL OPENING DAY AGE: 20 SIGNED BY: Troy Hoerner (Padres - Padres	SLG E 287 3 348 7 408 2 366 12 RHP  SAS 240Fes 0 269 1 311 1 .299  RHP
HT: 6-2 WT: 195 B/T: L/L  BORN: 7/29/98 in Chicago, IL  HIGH SCHOOL: Taft High School (IL)  HOW ACQUIRED: Signed as a 15th-round selection in the 2016 First-Year Player Draft  YR CLUB AVG G AB R H 2B 3B HR RBI SH SF HP BB SO SB CS OBP  2016 AZL Padres (R) . 241 30 108 12 26 5 0 0 10 0 1 2 12 12 19 3 0 .325  2017 Fort Wayne (A) . 227 125 462 64 105 21 4 9 41 2 4 9 55 139 6 5 .319  2018 Fort Wayne (A) . 225 111 392 57 100 16 7 10 57 3 4 5 37 89 7 3 .324  Minor League Totals . 240 266 962 133 231 42 11 19 108 5 9 16 104 247 16 8 .322  TACCOLINI, DOMINIC  HT: 6-3 WT: 215 B/T: R/R  BORN: 9/28/94 in Sugar Land, TX  HIGH SCHOOL: Kempner High School (TX)  HOW ACQUIRED: Signed as a 10th-round selection in the 2017 First-Year Player Draft  YR CLUB W-L ERA G GS CG SHO SV IP H R RER HB BB SO WB  Minor League Totals 1-2 7.36 16 1 0 0 0 0 22.0 26 20 18 2 3 8 28 9  THOMPSON, MASON  HT: 6-6 WT: 180 B/T: R/R  BORN: 9/28/98 in Round Rock, TX  HIGH SCHOOL: Round Rock High School (TX)  HOW ACQUIRED: Signed as a third-round selection in the 2016 First-Year Player Draft  YR CLUB W-L ERA G GS CG SHO SV IP H R RER HB BB SO WP  THOMPSON, MASON  HT: 6-6 WT: 180 B/T: R/R  BORN: 9/28/98 in Round Rock, TX  HIGH SCHOOL: Round Rock High School (TX)  HOW ACQUIRED: Signed as a third-round selection in the 2016 First-Year Player Draft  YR CLUB W-L ERA G GS CG SHO SV IP H R RER HB BB SO WP  2016 AZL Padres (R) 0-0 2.25 5 5 5 0 0 0 0 12.0 8 3 3 0 2 5 12 2	SLG E .287 3 .348 7 .408 2 .366 12  RHP  Sas as addres)  BK AVG 0 .269 1 .311 1 .311 1 .299
HT: 6-2 WT: 195 BORN: 7/29/98 in Chicago, IL HIGH SCHOOL: Taft High School (IL) HOW ACQUIRED: Signed as a 15th-round selection in the 2016 First-Year Player Draft  YR CLUB AVG G AB R H 2B 3B HR RBI SH SF HP BB SO SB CS OBP 2016 AZL Padres (R) . 241 30 108 12 26 5 0 0 10 0 1 2 12 12 19 3 0 .325 2017 Fort Wayne (A) . 227 125 462 64 105 21 4 9 41 2 4 9 55 139 6 5 .319 2018 Fort Wayne (A) . 225 111 392 57 100 16 7 10 57 3 4 5 37 89 7 3 .324 Minor League Totals . 240 266 962 133 231 42 11 19 108 5 9 16 104 247 16 8 .322  TACCOLINI, DOMINIC  HT: 6-3 WT: 215 B/T: R/R BORN: 9/28/94 in Sugar Land, TX HIGH SCHOOL: Kempner High School (TX) HOW ACQUIRED: Signed as a 10th-round selection in the 2017 First-Year Player Draft  YR CLUB W-L ERA G GS CG SHO SV IP H R RR HB BB SO WS SIGNED BY: Stephen Moritz (F Windows ACQUIRED: Signed as a 10th-round selection in the 2018 AZL Padres 2 (R) 1-1 5.51 11 1 0 0 0 0 16.1 19 10 10 1 2 3 19 6 Minor League Totals 1-2 7.36 16 1 0 0 0 0 22.0 26 20 18 2 3 8 28 9  THOMPSON, MASON  HT: 6-6 WT: 180 B/T: R/R BORN: 9/28/98 in Round Rock, TX HIGH SCHOOL: Round Rock High School (TX) HOW ACQUIRED: Signed as a third-round selection in the 2016 First-Year Player Draft  YR CLUB W-L ERA G GS CG SHO SV IP H R RR HB BB SO WP 2017 AZL Padres 2 (R) 1-1 5.51 11 1 0 0 0 0 0 16.1 19 10 10 1 2 3 19 6 Minor League Totals 1-2 7.36 16 1 0 0 0 0 22.0 26 20 18 2 3 8 28 9  THOMPSON, MASON  HT: 6-6 WT: 180 B/T: R/R BORN: 2/20/98 in Round Rock, TX HIGH SCHOOL: Round Rock High School (TX) HOW ACQUIRED: Signed as a third-round selection in the 2016 First-Year Player Draft  YR CLUB W-L ERA G GS CG SHO SV IP H R ER HR HB BB SO WP 2016 AZL Padres (R) 0-0 2.25 5 5 5 0 0 0 0 12.0 8 3 3 0 2 5 5 12 2	sas AVG 0 269 1 311 299 RHP
HT: 6-2 WT: 195 BORN: 7/29/98 in Chicago, IL HIGH SCHOOL: Taft High School (IL) HOW ACQUIRED: Signed as a 15th-round selection in the 2016 First-Year Player Draft  YR CLUB AVG G AB R H 2B 3B HR RBI SH SF HP BB SO SB CS OBP 2016 AZL Padres (R) .241 30 108 12 26 5 0 0 10 0 1 2 12 19 3 0 .325 2017 Fort Wayne (A) .227 125 462 64 105 21 4 9 41 2 4 9 55 139 6 5 .319 2018 Fort Wayne (A) .255 111 392 57 100 16 7 10 57 3 4 5 37 89 7 3 .324 Minor League Totals .240 266 962 133 231 42 11 19 108 5 9 16 104 247 16 8 .322  TACCOLINI, DOMINIC  HT: 6-3 WT: 215 B/T: R/R BORN: 9/28/94 in Sugar Land, TX HIGH SCHOOL: Kempner High School (TX) HOW ACQUIRED: Signed as a 10th-round selection in the 2017 First-Year Player Draft  YR CLUB W-L ERA G G S CG SHO SV IP H R R ER HR HB BB SO WB Minor League Totals 1-2 7.36 16 1 0 0 0 22.0 26 20 18 2 3 8 28 9  THOMPSON, MASON  HT: 6-6 WT: 180 B/T: R/R BORN: 9/28/98 in Round Rock, TX HIGH SCHOOL: Round Rock High School (TX) HOW ACQUIRED: Signed as a third-round selection in the 2016 First-Year Player Draft  YR CLUB W-L ERA G G S CG SHO SV IP H R R ER HR HB BB SO WP 2016 AZL Padres 2 (R) 1-1 5.51 11 1 0 0 0 0 16.1 19 10 10 1 2 3 19 6 Minor League Totals 1-2 7.36 16 1 0 0 0 0 22.0 26 20 18 2 3 8 28 9  THOMPSON, MASON	sas   AVG   C   287   3   348   7   408   2   286   12   RHP   288   346   12   346   13   1   299   346   346   346   346   346   346   346   346   346   346   346   346   346   346   346   346   346   346   346   346   346   346   346   346   346   346   346   346   346   346   346   346   346   346   346   346   346   346   346   346   346   346   346   346   346   346   346   346   346   346   346   346   346   346   346   346   346   346   346   346   346   346   346   346   346   346   346   346   346   346   346   346   346   346   346   346   346   346   346   346   346   346   346   346   346   346   346   346   346   346   346   346   346   346   346   346   346   346   346   346   346   346   346   346   346   346   346   346   346   346   346   346   346   346   346   346   346   346   346   346   346   346   346   346   346   346   346   346   346   346   346   346   346   346   346   346   346   346   346   346   346   346   346   346   346   346   346   346   346   346   346   346   346   346   346   346   346   346   346   346   346   346   346   346   346   346   346   346   346   346   346   346   346   346   346   346   346   346   346   346   346   346   346   346   346   346   346   346   346   346   346   346   346   346   346   346   346   346   346   346   346   346   346   346   346   346   346   346   346   346   346   346   346   346   346   346   346   346   346   346   346   346   346   346   346   346   346   346   346   346   346   346   346   346   346   346   346   346   346   346   346   346   346   346   346   346   346   346   346   346   346   346   346   346   346   346   346   346   346   346   346   346   346   346   346   346   346   346   346   346   346   346   346   346   346   346   346   346   346   346   346   346   346   346   346   346   346   346   346   346   346   346   346   346   346   346   346   346   346   346   346   346   346   346   346   346   346   346   346   346   346   346   346   346   346   346   346   346   346   346   346   346   346   346   3
HT: 6-2 WT: 195 B/T: L/L BORN: 7/29/98 in Chicago, IL HIGH SCHOOL: Taft High School (IL) HOW ACQUIRED: Signed as a 15th-round selection in the 2016 First-Year Player Draft  YR CLUB AVG G AB R H 2B 3B HR RBI SH SF HP BB SO SB CS OBP 2016 AZL Padres R(R) 241 30 108 12 26 5 5 0 0 10 0 1 2 12 19 3 0 325 2017 Fort Wayne (A) 227 125 462 64 105 21 4 9 41 2 4 9 555 139 6 5 319 2018 Fort Wayne (A) 255 111 392 57 100 16 7 10 57 3 4 5 37 89 7 3 324 Minor League Totals 240 266 962 133 231 42 11 19 108 5 9 16 104 247 16 8 322  TACCOLINI, DOMINIC  HT: 6-3 WT: 215 B/T: R/R BORN: 9/28/94 in Sugar Land, TX HGH SCHOOL: Kempner High School (TX) HOW ACQUIRED: Signed as a 10th-round selection in the 2017 First-Year Player Draft  HOMETOWN: Sugar Land, TX HGH SCHOOL: Agenpare High School (TX) HOW ACQUIRED: Signed as a 10th-round selection in the 2017 First-Year Player Draft  THOMPSON, MASON  HT: 6-6 WT: 180 B/T: R/R BORN: 2/20/98 in Round Rock, TX HIGH SCHOOL: Round Rock High School (TX) HOW ACQUIRED: Signed as a third-round selection in the 2016 First-Year Player Draft  THOMPSON, MASON  HT: 6-6 WT: 180 B/T: R/R BORN: 2/20/98 in Round Rock, TX HIGH SCHOOL: Round Rock High School (TX) HOW ACQUIRED: Signed as a third-round selection in the 2016 First-Year Player Draft  THOMPSON, MASON  HT: 6-6 WT: 180 B/T: R/R BORN: 2/20/98 in Round Rock, TX HIGH SCHOOL: Round Rock High School (TX) HOW ACQUIRED: Signed as a third-round selection in the 2016 First-Year Player Draft  HT: 6-6 WT: 180 B/T: R/R BORN: 2/20/98 in Round Rock, TX HIGH SCHOOL: Round Rock High School (TX) HOW ACQUIRED: Signed as a third-round selection in the 2016 First-Year Player Draft  HT: 6-6 WT: 180 B/T: R/R BORN: 2/20/98 in Round Rock, TX HIGH SCHOOL: Round Rock High School (TX) HOW ACQUIRED: Signed as a third-round selection in the 2016 First-Year Player Draft  HT: 6-6 WT: 180 B/T: R/R BORN: 2/20/98 in Round Rock, TX HIGH SCHOOL: Round Rock High School (TX) HIGH SCHOOL: Round Rock High School (TX) HIGH SCHOOL: Round Rock High School (TX) HIGH SCHOOL: Round Rock High School	SLG E 287 3 .348 7 408 2 .386 12 RHP  Sas Padres)  BK AVG 0 .269 1 .311 1 .299 RHP  Cadres)  BK AVG 0 .269 0 .269 1 .311 1 .299 RHP  Cadres)
HT: 6-2 WT: 195 BORN: 7/29/98 in Chicago, IL HIGH SCHOOL: Taft High School (IL) HGH SCHOOL: Taft High School (IL) HOW ACQUIRED: Signed as a 15th-round selection in the 2016 First-Year Player Draft  YR CLUB AVG G AB R H 2B 3B HR RBI SH SF HP BB SO SB CS OBP 2016 AZL Padres (R) 241 30 108 12 26 5 0 0 0 10 0 1 2 1 2 12 19 3 0 325 2017 Fort Wayne (A) .227 125 462 64 105 21 4 9 11 2 12 19 3 0 325 2018 Fort Wayne (A) .225 111 392 57 100 16 7 10 57 3 4 5 37 89 7 3 324 Minor League Totals .240 266 962 133 231 42 11 19 108 5 9 16 104 247 16 8 322  TACCOLINI, DOMINIC  HT: 6-3 WT: 215 B/T: R/R BORN: 9/28/94 in Sugar Land, TX HIGH SCHOOL: Kempner High School (TX) HOW ACQUIRED: Signed as a 10th-round selection in the 2017 First-Year Player Draft  YR CLUB W-L ERA G GS CG SHO SV IP H R ER HB BB SO WP 2017 AZL Padres 1 (R) 0-1 12.71 5 0 0 0 0 0 5 2.2 7 10 8 1 1 5 9 3 2018 AZL Padres 2 (R) 1-1 5.51 11 1 0 0 0 0 16.1 19 10 10 1 2 3 19 6 Minor League Totals 1-2 7.36 16 1 0 0 0 0 22.0 26 20 18 2 3 8 28 9  THOMPSON, MASON  HT: 6-6 WT: 180 B/T: R/R BORN: 2/20/98 in Round Rock High School (TX) HOW ACQUIRED: Signed as a third-round selection in the 2016 First-Year Player Draft  YR CLUB W-L ERA G GS CG SHO SV IP H R ER HB BB SO WP 2017 AZL Padres 2 (R) 1-1 5.51 11 1 0 0 0 16.1 19 10 10 1 2 3 3 19 6 Minor League Totals 1-2 7.36 16 1 0 0 0 0 22.0 26 20 18 2 3 8 28 9  THOMPSON, MASON  HT: 6-6 WT: 180 B/T: R/R BORN: 2/20/98 in Round Rock, TX HIGH SCHOOL: Round Rock High School (TX) HOW ACQUIRED: Signed as a third-round selection in the 2016 First-Year Player Draft  YR CLUB W-L ERA G GS CG SHO SV IP H R ER HR HB BB SO WP 2016 AZL Padres (R) 0-0 2.25 5 5 0 0 0 0 12.0 8 3 3 0 2 5 5 12 2 2017 Fort Wayne (A) 2.4 4.67 7 7 7 0 0 0 0 27.0 23 17 14 2 2 1 12 28 2 2018 Fort Wayne (A) 2.4 4.67 7 7 7 0 0 0 0 27.0 23 17 14 2 1 1 2 2 2 5 5 12 2 2018 Fort Wayne (A) 3 4 4.67 7 7 7 0 0 0 0 27.0 23 17 14 2 2 1 12 2 8 2 2018 Fort Wayne (A) 3 4 4.67 7 7 7 0 0 0 0 12.0 8 8 3 8 8 3 3 0 2 5 5 12 2 2018 Fort Wayne (A) 3 4 4.64 34 32 0 0 0 0 132.0 126 81 68 10 11 5	SLG E 287 3 .348 7 408 2 .386 12 RHP  Sas Padres)  BK AVG 0 .269 1 .311 1 .299 RHP  Cadres)  BK AVG 0 .269 0 .269 1 .311 1 .299 RHP  Cadres)

 YR
 CLUB
 W-L
 ERA

 2018
 AZL Padres 1 (R)
 0-0
 2.42



TORRES, BRYAN	N			IN	F
	: 165 <b>B</b> acay, VE	/T: R/R nal free agent: 7/2/16		HOMETOWN: Maracay, VE OPENING DAY AGE: 19 SIGNED BY: Luis Prieto (Padres)	
YR CLUB 2017 DSL Padres (R) 2018 DSL Padres (R) Minor League Totals	AVG G AB  -228 68 246  -226 54 199  -227 122 445	R H 2B 3B 42 56 10 1 30 45 6 0 72 101 16 1	HR RBI SH SF 1 26 4 8 0 24 1 4 1 50 5 12	F HP BB SO SB CS OBP SLG B 3 41 31 2 5 .336 .289 4 2 34 35 9 3 .339 .256	20
TOVAR, WILFRE					С
HT: 6-0 WT BORN: 11/13/01 in Barc HOW ACQUIRED: Signo	elona, VE	/T: R/R nal free agent: 7/2/16	SIGI	HOMETOWN: Barcelona, VE OPENING DAY AGE: 18 NED BY: Antonio Alejos & Yfrain Linares (Padr	es)
TYLER, CODY				LH	Р
HT: 6-0 WT: BORN: 10/26/94 in Dalla HIGH SCHOOL: Forney HOW ACQUIRED: Sign	as, TX High School (TX)	/T: L/L d selection in the 2018	First-Year Player Draf	HOMETOWN: Dallas, TX OPENING DAY AGE: 24 COLLEGE: Wichita State (KS) t SIGNED BY: Stephen Moritz (Padres	s)
CLUB Lake Elsinore (A) AZL Padres 1 (R) Tri-City (A) Minor League Totals	0-0 6.75 0-1 9.00	G GS CG SHO 15 0 0 0 4 0 0 0 3 0 0 0 22 0 0 0	SV         IP         H           0         20.1         23           0         5.1         7           0         4.0         4           0         29.2         34	$\begin{array}{cccccccccccccccccccccccccccccccccccc$	.284 .318 .250
VALDEZ, DAURIS	_		0 25.2 54	RH	
	: 221 <b>B</b> i, DR	/T: R/R nal free agent: 2/12/16		HOMETOWN: Bani, DR OPENING DAY AGE: 23 SIGNED BY: Chris Kemp & Alvin Duran (Pac	
(R CLUB 2016 DSL Padres (R) 2017 Tri-City (A) Fort Wayne (A) 2018 Lake Elsinore (A) Minor League Totals	1-1 4.30 0-1 2.38 1-4 4.39	G GS CG SHO 14 9 0 0 10 3 0 0 7 0 0 0 48 0 0 0 79 12 0 0	SV         IP         H           0         56.1         50           0         23.0         20           0         11.1         7           13         53.1         46           13         144.0         123	29 22 1 6 14 56 11 4 12 11 3 1 5 31 6 1	.238 .233 .171 .224
VALENZUELA, B		12 0 0	10 144.0 120		С
	: 170 <b>B</b> ra, MX	/T: S/R nal free agent: 7/3/17	SIGNED BY: Bill N	HOMETOWN: Sonora, MX OPENING DAY AGE: 18 IcLaughlin, Trevor Schumm, Chris Kemp (Pad	
YR CLUB 2018 DSL Padres (R)	AVG G AB .253 54 198	R H 2B 3B 34 50 7 2	HR RBI SH SF 1 27 0 3		
VAN GANSEN, P	ETER			IN	F
HT: 5-9 WT: BORN: 3/4/94 in San Fe HIGH SCHOOL: Alemar HOW ACQUIRED: Signo	ernando, CA ny High School (CA		First-Year Player Draft	HOMETOWN: San Fernando, CA OPENING DAY AGE: 25 COLLEGE: Cal Poly San Luis Obisp SIGNED BY: Josh Emmerick (Padre:	
CLUB 1015 Tri-City (A) 1016 Fort Wayne (A) 1017 Lake Elsinore (A) San Antonio (AA) 1018 San Antonio (AA)	AVG         G         AB           .267         67         270           .237         125         459           .242         51         182           .121         10         33           .274         21         62           .253         103         336	17 44 9 2 0 4 0 0 12 17 4 0 42 85 16 1	HR RBI SH SF 2 30 3 1 31 13 4 1 25 0 2 0 0 0 0 0 9 0 0 4 40 4 4	2 34 40 6 1 .352 .352 2 54 80 1 5 .318 .285 2 0 15 28 1 0 .296 .330 0 0 3 8 1 1 .194 .121 0 7 17 1 0 .343 .339 4 0 38 50 0 6 .325 .342	5 13 5 0 3 2 7
Minor League Totals	.247 377 1342	169 331 53 9	8 135 20 12	2 4 151 223 10 13 .322 .317 RH	_
VAN STEENSEL, HT: 6-2 WT: BORN: 1/14/91 in Sydne HOW ACQUIRED: Signe	: 215 B ey, Australia	/T: R/R		HOMETOWN: Sydney, Australia OPENING DAY AGE: 28	
(R CLUB 2009 GCL Phils (R) 2011 Elizabethton (R) 2014 Cedar Rapids (A) Fort Myers (A) 2015 Fort Myers (A) 2016 Fort Myers (A) Chattanooga (AA) 2017 Chattanooga (AA) 2018 Chattanooga (AA) 2018 Chattanooga (AA)	W-L ERA  2-1 5.83 5-2 5.68 0-0 1.30 1-0 1.52 2-4 2.32 4-2 3.46 1-0 2.25 5-3 1.38 5-1 3.07 25-13 3.06 2	G GS CG SHO 12 5 0 0 13 10 0 0 16 0 0 0 16 0 0 0 39 0 0 0 39 0 0 0 36 0 0 0 25 2 0 0 15 17 0 0	SV         IP         H           0         29.1         38           0         57.0         60           8         34.2         23           1         23.2         15           13         66.0         53           5         54.2         48           0         8.0         6           0         58.2         42           4         44.0         26	21 19 3 2 8 29 3 0 40 36 10 3 17 58 6 1 5 5 4 4 9 45 2 0 4 4 0 0 15 26 3 0 17 17 5 4 32 81 7 0 25 21 1 3 27 50 4 1 2 2 1 0 2 7 1 0 9 9 0 5 25 25 59 5 0 15 15 1 3 23 49 4 0 138 128 25 24 158 404 35 2	.314 .263 .189 .181 .223 .238 .207 .207 .169
VEGA, ALEXUAN HT: 6-2 WT BORN: 6/22/99 in Mayae SCHOOL: Leonides Mot HOW ACQUIRED: Signe	: 160 B guez, Puerto Rico rales Rodriguez Hig	/T: L/L gh School (PR) selection in the 2018	First-Year Player Draft	LH HOMETOWN: Mayaguez, Puerto Ric OPENING DAY AGE: 19 SIGNED BY: Brian Cruz (Padres)	

**VELA, NOEL** LHP HT: 6-1 WT: 165 B/T: 1 /I HOMETOWN: Mission, TX BORN: 12/21/98 in Mission, TX **OPENING DAY AGE: 20** SCHOOL: Veterans Memorial High School (TX) SIGNED BY: Kevin Ham (Padres) HOW ACQUIRED: Signed as a 28th-round selection in the 2017 First-Year Player Draft BK AVG 2017 AZL Padres 1 (R) 2018 AZL Padres 2 (R) Minor League Totals 3.46 4.19 13.0 18 .307 3.99 VELEZ, JOSE OF. HT: 5-11 WT: 170 B/T: R/R HOMETOWN: Santo Domingo, DR BORN: 10/21/01 in Santo Domingo, DR **OPENING DAY AGE: 19** SIGNED BY: Felix Felix & Ysrael Rojas (Padres) **HOW ACQUIRED:** Signed as an international free agent: 7/2/18 **VERGARA, CARLOS** OF HOMETOWN: Tujillo, VE HT: 6-3 WT· 170 B/T: R/R BORN: 1/7/02 in Tujillo, VE **OPENING DAY AGE: 17** HOW ACQUIRED: Signed as an international free agent: 7/2/18 SIGNED BY: Yfrain Linares & Luis Prieto (Padres) VIZCARRA, GILBERTO С HOMETOWN: Mexicali, MX B/T: R/R BORN: 3/1/99 in Mexicali, MX **OPENING DAY AGE: 20** HOW ACQUIRED: Signed as an international free agent: 10/17/1 SIGNED BY: Bill McLaughlin, Emanuel Rangel, Trevor Schumm (Padres) DSL Padres (R 2018 AZL Padres 1 Minor League Totals AZL Padres 1 (R) 3 281 11 WASHINGTON, JALEN r. WT: 185 HOMETOWN: Twinsburg, OH HT: 5-11 B/T: R/R BORN: 2/28/95 in Twinsburg, OH HIGH SCHOOL: Twinsburg High School (OH) OPENING DAY AGE: 24 COLLEGE: Ohio State (OH) HOW ACQUIRED: Signed as a 29th-round draft pick in the 2017 First-Year Player Draft SIGNED BY: Matt Maloney (Padres) 2B 3B RBI SF HP вв SB OBP 265 27 75 2017 182 42 148 10 2018 Fort Wayne (A) Minor League Totals 100 46 30 364 11 .217 142 469 102 16 **WEATHERS, RYAN** LHP B/T: R/L HOMETOWN: Loretto, TN BORN: 12/17/99 in Loretto, TN **OPENING DAY AGE: 19** SCHOOL: Loretto High School (TN) SIGNED BY: Tyler Stubblefield (Padres) HOW ACQUIRED: Signed as a first-round selection (third overall) in the 2018 First-Year Player Draft sv FRA GS IP HR HB BB SO WP BK AVG AZL Padres 2 (R) 0-2 3.86 9 1 8 .211 .282 Fort Wayne (A)
Minor League Totals 0 - 19.0 18.1 .247 **WILLIAMS, JAQUEZ** INF/OF HOMETOWN: Sharpsburg, GA WT: 215 B/T: L/R BORN: 11/16/97 in Sharpsburg, GA **OPENING DAY AGE: 21** HIGH SCHOOL: East Coweta High School (GA) SIGNED BY: Tyler Stubblefield (Padres) HOW ACQUIRED: Signed as a 18th-round selection in the 2016 First-Year Player Draft. ΗP OBP CLUB AVG AB 2B 3B RB SH SF BB SO SB CS SLG 2016 AZL Padres (R 40 .245 .303 169 26 89 15 2017 AZL Padres 1 (R) .203 43 143 21 29 0 24 Ō 52 335 .378 2018 AZL Padres 1 (R) Minor League Totals 19 **55** .435 OF WILLIAMS-SUTTON, **DWANYA** HOMETOWN: Wilson, NC HT: 6-2 WT: 215 B/T: R/R BORN: 7/10/97 in Wilson, NC **OPENING DAY AGE: 21** HIGH SCHOOL: Greenfield High School (NC) COLLEGE: East Carolina Uni. (NC) HOW ACQUIRED: Signed as a fifth-round selection in the 2018 First-Year Player Draft. SIGNED BY: Nick Brannon (Padres) RBI 3B SH SF HP SB CS OBP 2018 Tri-City (A) 27 90 14 23 14 0 .320 .400 Ω WILSON, STEVEN RHP HOMETOWN: Littleton, CO WT: 215 B/T: R/R BORN: 8/24/94 in Littleton, CO **OPENING DAY AGE: 24** HIGH SCHOOL: Dakota Ridge High School (CO) COLLEGE: Santa Clara Uni. (CA) HOW ACQUIRED: Signed as an eighth-round selection in the 2018 First-Year Player Draft SIGNED BY: Tim Reynolds (Padres) **ERA** 18.00 GS CG SHO SV HR HB BB SO WP BK 2018 Lake Elsinore (A) Tri-City (A) Minor League Totals



ZIMMERMAN, M.	ARK																	RH	IP
HT: 6-0 WT BORN: 3/29/94 in Akror HIGH SCHOOL: Green HOW ACQUIRED: Sign	High So				in the	2016 F	First-Y	ear Play	/er Dr	aft		0	PENII OLLE	NG D. GE: [	AY AC Baldwi	on, OH <b>SE:</b> 25 in-Wall Malone			
YR CLUB	W-L	ERA	G	GS	CG	SHO	sv	IP			R	ER	HR	HB	BB	SO	WP	BK	AVG
2016 Lake Elsinore (A)	0-0	2.20	12	0	0	0	1	16.1	1:		6	4	2	1	4	14	1	0	.200
Tri-City (A)	1-2	0.86	10	0	0	0	0	21.0		5	4	2	0	2 5	4	31	5	0	.197
2017 Fort Wayne (A)	0-2	4.89	24	0	0	0	1	42.1	4		30	23	2	5	22	52	5	1	.274
Tri-City (A) 2018	1-0	0.69	11	0	0	0	id Not	13.0	•	4	1	1	0	0	3	23	0	0	.098
Minor League Totals	2-4	2.91	57	0	0	0	3	92.2	7	6 /	11	30	4	8	33	120	11	-1	.223
ccagac .caac			•				_			_		-		_					
ZUNICA, BRAD																		- IN	IF
HT: 6-6 WT BORN: 10/21/95 in Han HIGH SCHOOL: Lakew HOW ACQUIRED: Sign	ood Rai	nch High 15th-roi	B/T: n Schoo und sel	ol (FL)	n the	2015 F	First-Ye	ear Play			EGE:	O Sta	PENII te Col	NG D	AY AC	denton <b>SE:</b> 23 ida, Ma Kelly (	nate		asota
YR CLUB	AVG	G	AB	R	H 21	B 3B	HR	RBI	SH	SF	HP	BE	s s	0	SB	cs o	DBP	SLG	
2015 AZL Padres (R)	.271		129			8 0	7	24	0	0	1	10		10	0		329	.496	
2016 Fort Wayne (A)	.242		401	48 9			14	61	0	3	6	25		56	0		294	.401	
2017 Fort Wayne (A)	.250		276	44 6			18	51 60	0	4	7	43		)2	1		361	.504	
2018 Lake Elsinore (A) Minor League Totals	.251 .250		431   <b>237</b> 1	55 10 168 30			17 <b>56</b>	196	0	5 12	22 22	53 <b>13</b> 1		18	1		340 330	.429	
Willion League Totals	.230	302 I	231	100 30	9 0	0 3	56	130	U	12	22	13	44	+0	•	-	JJ0	.444	+ 45

#### NOTES

# MISCELLANEOUS



# \$

# PETCO PARK INFORMATION



OPENING DAY: April 8, 2004

PETCO PARK ADDRESS: 19 Tony Gwynn Drive...the Padres fundamental address during post-game ceremonies honoring "Mr. Padre," Tony Gwynn, following the last game of his 20-year playing career on October 7, 2001...the frontage road between Park Blvd. and Seventh Avenue was officially renamed Tony Gwynn Drive on March 11, 2004.

OFFICE ADDRESS: 100 Park Blvd., San Diego, CA 92101

**OWNERSHIP:** Owned 70 percent by the City of San Diego and 30 percent by the San Diego Padres for 30 years (through 2034), and 100 percent by the City thereafter.

BALLPARK OPERATOR: San Diego Padres Baseball Club, under a Joint Use & Management Agreement (JUMA) with City of San Diego.

**NAMING RIGHTS SPONSOR:** Petco Animal Supplies, Inc., San Diego, CA.

CAPACITY: 40,204 fixed seats, plus ADA accessible seating, ticking for numerous group/social spaces, and additional "Park Passes" that provide access to standing room locations throughout the ballpark and lawn seating in the Park at the Park.

SECURITY: Prior to the 2015 season, as part of a Major League Baseball initiative to strengthen and standardize security practices across the League, CEIA walk-through metal detectors were installed at all Petco Park entry gates and access points. In addition to pre-existing bag checks prior to entry, all guests must now be screened prior to entering the ballpark, with no exceptions.

**PLAYING SURFACE:** Bandera Bermuda overseeded with Ryegrass.

FIELD DIMENSIONS: Prior to the 2013 season, the Padres altered the dimensions of Petco Park. From the right field porch to the right center gap, the wall was moved in 11 feet, and at the deepest point in left center field, the fence was moved in from 402 feet to 390 feet. After the 2014 season, the club improved the left field seating area and in doing so, brought in the left field and left center field wall four feet.

Left-Field Foul Line: 336 feet

Left-Center: 386 feet

Straightaway Center Field: 396 feet

Right-Center: 391 feet

Right-Field Foul Line: 322 feet

OUTFIELD FENCES: Five feet tall from the Down the Line Suite presented by AMR in the corner of the Western Metal Supply Co. Building to the left field wall...seven feet tall from the left-field wall to the door that leads to the Padres bullpen at which point it increases to eight feet tall to the right side of the batter's eye. Prior to the 2016 season, the wall in front of the Sun Diego Beach and the Craft Pier presented by Ballast Point was reduced from seven feet, ten inches tall to five feet, two inches tall. At the right field wall, it goes back to eight feet tall for the 140-foot length of the wall and LED display...the fence tapers down to seven feet, six inches tall along the side of the trapezoid that forms the Home Run Porch in right field...remains at seven feet, six inches tall along the front of the Home Run Porch, and tapers back up to 10 feet tall along the side of the trapezoid that forms the 101 feet tall along the foot of the trapezoid that forns to the right field foul pole (the length

#### HIGH-DEF MAKEOVER

- Prior to the 2018 season, a second HD video board was added in upper right field. Manufactured by Daktronics, the new 55.2' by 31.2' (1722.24 sq. ft.) video board uses 13mm HD product that boasts a max 11,000 nits, allowing for optimal viewing during bright sunny days.
- The second video board allows for mirroring of the main board in left field for replays, features and crowd shots, as well as independent operation and unique content.
- Prior to the 2016 season, a new LED ribbon board (3.5-feet tall by 70-feet wide) manufactured by Daktronics was installed along the fascia of the top level of The Pier in right-center field.
- Prior to the 2015 season, the Padres installed a state-of-theart high-definition video board.
- •The board measures 61.2-feet tall by 123.6-feet wide, covering 7,564.32 square feet, the third-largest in Major League Baseball and the largest in the National League (Safeco Field, 56.7' x 201.5' 11,425 sq. ft. and Kauffman Stadium, 105' x 84' 8,820 sq. ft.).
- The video board itself, provided by Daktronics, is nearly five times the size of the previous video screen (30-feet tall by 53feet wide; 1,590 square feet), which was in place since 2004 when Petco Park opened.
- The entire board can be run full-screen to show live action or video replays, or it can be split into sections for statistical information, graphics and animations.
- •The video board's resolution is 1224x2472, with 3,025,728 total pixels.
- New LED ribbon boards accompanied the new video board spanning nearly 750 feet along the first and third base lines on the Toyota Terrace Level (3.6-feet tall), as well as on the left field grandstand fascia (7.5 feet tall by 130-feet wide).
- Sony also provided a state-of-the-art HD control room, including in-house production, broadcast and entertainment

of the fence that forms the Home Run Porch is 15 feet, 9 inches along the side nearest to center field, 25 feet, 3 inches along the front of the Home Run Porch at the first row of seats, and 15 feet, 9 inches along the side that connects to the right field foul pole).

LIGHTING: Petco Park took another major step toward energy efficiency and sustainability prior to the 2016 season, with the installation of Musco's SportsCluster® LED™ system, in partnership with Cisterra Development. The Padres are the first team in the National League to install LED lighting. With specially designed optics, the new system cuts glare both inside and outside the ballpark, enhances television broadcasts and provides a stage-like atmosphere for spectators. Petco Park is now 100 percent LED.

Ten "racks," encompassing 460 light fixtures, all with 1,200-watt bulbs, except for 110, 130-watt housekeeping bulbs...the tallest light standards, which are in a vertical configuration, are atop the First Base and Third Base Towers – 205 feet above the playing field...other light standards, in a conventional horizontal configuration, are 190 feet above the field.

## PETCO PARK INFORMATION

SIGHT LINES: Designed to provide the best and closest views of the game in Major League Baseball, re-directed seating angles maximize sight lines for baseball and comfort...all seats down the lines are angled toward home plate, to maximize views of the field from every seat...the top two decks are built on extended, 56-foot cantilevers to bring all seats lower and closer to the field.

SEAT SPECIFICATIONS: Prior to the 2016 season, 222 new seats manufactured by American Seating were installed in the Lexus Home Plate Club. Fixed seats elsewhere around the ballpark are manufactured by Hussey Seating and measure 19, 20 or 21 inches in width, depending on location...all seats are Pacific Blue in color.

PARK AT THE PARK VIDEO BOARD: Upgraded in 2014, the video board on the back of the Batter's Eye, facing the Park at the Park, is 17-feet high by 29-feet wide.

RIGHT FIELD LED RIBBON BOARD: In 2013, new LED ribbon boards were added to right field...upper right field board measures 6-feet high by 192-ft. wide and the right field wall board measures 7-feet high by 104-feet wide...both boards provided by Daktronics.

AUDIO SYSTEM: Prior to the start of the 2014 season, Daktronics installed several new distributed loudspeakers in numerous locations, replaced speakers in other areas of the park as well as completely retuned the entire sound system to provide a base level of uniform system operations...all systems are tied together using the latest state-of-the-art Digital Signal Processing Systems.

CONCOURSE FLOORING: Between 2014 and 2015, approximately 255,000 square feet of concourse flooring was replaced with decorative waterproof, flake flooring system manufactured by Neogard and installed locally by KTM Coating.

**DUGOUTS:** The Padres dugout is located on the first-base side and is 57 feet long by 14 feet wide... the visitors', on the third-base side, is 46 feet long by 14 feet wide...both dugouts have steps that lead to the field for half their length, and a rail on the other half.

PROTECTIVE NETTING: The Padres extended the protective netting prior to this season, separating spectators behind home plate and down the foul lines from the field of play. The netting, manufactured by Promats® Athletics, features the latest technology to minimize the appearance of the net and provide an optimal viewing experience, while maintaining high safety standards. The netting was extended to the end of Section 116 in left field and Section 115 in right field, surpassing the suggested guidelines by MLB. The netting will reach a maximum height of 24-feet before tapering down the foul lines and will be attached to both dugout tops, as well as the walls along the warning track.

**BULLPENS:** The Padres bullpen in left field is 87' 8" long by 27' 8" wide, and elevated 3' 6" above field level...the visitors' bullpen was re-located from the field before the 2013 season...is now tiered behind the home bullpen, elevated another 3' 6". It is 80' 11" long and 27' wide. The visiting team pitches east to west, while the home team pitches west to east. Each bullpen has a separate entrance to the playing field.

BATTER'S EYE: Background for batters in center field is painted Pacific Blue, except for the side facing the Park at the Park, which is covered with green ivy...the structure houses an equipment storage room on the Field Level and "The Batter's Eye Porch," a pre- and post-game and special event area 30 feet high by 80 feet long in the Park at the Park...above this is a security command post and a 10-foot rotational sign that provides a solid background when batters are at home plate and offsets rotating panels between innings.

RETIRED NUMBERS: Prior to the 2016 season, Padres retired numbers were relocated from the top of the batter's eye to a more prominent location inside Home Plate Plaza, where fans can ree them up close and take photos with them. In addition, retired numbers are now positioned on the upper deck façade behind home plate, above the Jerry Coleman Broadcast Center and adjacent press box. The numbers – No. 6, Steve Garvey; No. 19, Tow Gwynn; No. 31, Dave Winfield; No. 35, Randy Jones; No. 51, Trevor Hoffman; No. 42, Jackie Robinson (retired throughout Major League Baseball in 1997) – are flanked by the players' first and last name white – the start of a Padres' ring of honor around the upper deck.

#### PADRES HALL OF FAME

The Padres Hall of Fame, presented by Sony, showcasing the history of the San Diego Padres and baseball in San Diego, opened at Petco Park on July 1, 2016. Located on K St. just inside the Gaslamp Gate, it features a five-panel media wall, an 80-footlong, in-depth timeline, a state-of-the-art 4K interactive theater, and 1stwo-call memorabilia throughout. The centerpiece of the space is 13 two-called illuminated panels dedicated to each current member

of the Padres Hall of Fame. The panels depict imagery of these legendary Padres, while telling the story of their career highlights and personal achievements.

#### TEAM CLUBHOUSE FACILITIES

- Clubhouses are located on the Field Level, with direct access to the dugouts and service corridor.
- The home clubhouse is approximately 16,500 square ft, including a 3,560 square foot locker room with 40 cubicles (4 feet wide), configured in a circle...the home clubhouse includes a 240 square foot video coaching area located near the home (first base) dugout, with access from inside and outside the clubhouse...other facilities include a 7,580 square foot, fully-equipped weight and exercise room, dry sauna, hydrotherapy room, player lounge and kitchen, manager's office, coaches' locker room, rehab room, medical facilities, offices, laundry, media interview room and storage.
- The visitors' clubhouse is approximately 8,990 square ft., including a 2,140 square ft. locker room with 40 cubicles, training room, manager's office, coaches' locker room, weight and exercise room, player lounge and kitchen, laundry and storage.
- Internal batting and pitching tunnels (two for the home team, one for the visiting team) are located on the Service Level with access to the clubhouses and are fully-equipped, including cameras for video recording...tunnels are sized to accommodate two batters and/or two pitchers.
- Views to the home batting tunnel are available from the Lexus Home Plate Club through one-way glass so club patrons can observe players at work.
- Other facilities include an auxiliary locker room (approximately 2,040 square ft.), with an operable partition, the umpires' locker room (approximately 910 square ft.), a home team family waiting room, a visiting team family waiting room and a greenroom/VIP dressing room.

**SEATING DECKS:** Three (Field Level, Toyota Terrace Level, Upper Deck).

PARK AT THE PARK: A landscaped park of 2.8 acres beyond the outfield fence, featuring a video board on the back of the Batter's Eye, Picnic Hill (gently sloped area for lawn seating with views of the game and video board), "tot lot" play area, children's baseball diamond and portable concessions.

 Petco Park is the first Major League ballpark since Forbes Field in Pittsburgh (closed in 1970) to have a park adjacent to the outfield...The Park at the Park is a ticketed area and vital part of the baseball experience on game days, including admission to conveniences and amenities of the seating bowl with a Park Pass during ticketed events...it functions as a special events venue when there is no game and daily as a neighborhood park.

WESTERN METAL SUPPLY CO. BUILDING: The historic brick warehouse that housed the Western Metal Supply Company, which dates to 1909 and has ties to the Old West, was renovated and incorporated into the ballpark, with the left-field foul pole attached to its southeastern corner...the building holds the Padres Majestic Team Store on the first floor, 12 party suites (available on an individual game basis) on the second and third floors, a restaurant with terrace dining on the fourth floor, and another restaurant and group space on the rooftop, 80 feet above field level.

**WI-FI:** Introduced in 2012, the Padres provide wireless internet access to fans at Petco Park in partnership with Verizon.

#### OTHER UNIQUE FEATURES

- In 2016, the Padres unveiled a two-level social space in right-center field inspired by San Diego's beach lifestyle, featuring pillings and decking constructed from environmentally friendly recycled composite wood. The lower level, the Sun Diego Beach, is utilized as a group space, while the upper level, The Craft Pier presented by Ballast Point, is a multi-use area. In total, the space accommodates nearly 600 people in a standing room only capacity. The space was constructed in the location previously occupied by The Beachers seating area and The Beach play area. As part of the design, the children's sand play area was preserved and relocated to a space along K Street, further removed from the playing field and safe from balls in play. Partners on this project were San Diego-based architecture firm Larimer Design and Clark Construction.
- 2015's left field renovation project included the debut of several new social spaces and seating areas, including The Landing presented by Estrella Jalisco, a private 300-person group space immediately below the video board and the Down the Line Suite presented by AMR on the ground floor of the Western Metal Supply Co. Building. Also introduced in 2015 was the Hideaway presented by Deep Eddy Vodka down the left field line on the Toyota Terrace level.

# \$

# **PETCO PARK INFORMATION**

- The On-Deck Suite, introduced in 2014, is an eight-person suite next to the visitor's dugout, giving fans an unprecedented view of the action...closer to the batter's box than the pitcher on the mound is.
- The T-Mobile Home Run Deck, created in 2013, is nestled just beyond the wall in right field and houses 56 seats.
- Unveiled in 2016, The Barkyard presented by Petco consists of six semi-private, premium dog-friendly box seats in Petco Park's left-center field, available for every Padres home game. Each of the six boxes in The Barkyard can accommodate up to four people and two dogs. The Barkyard features a designated entrance from K Street in the Park at the Park, a check-in area staffed by a Petco brand ambassador, and a watering station near check-in. A Padres pet concierge is on-hand to escort fans and their dogs to and from The Barkyard. Conveniently located just a short walk from the designated Pet Relief Area in the Park at the Park, The Barkyard is tailored to a dog's needs. Each box offers umbrellas to protect dogs from the sun and specially selected easy-to-clean artificial turf that does not retain heat, to ensure every pup's paws stay cool.
- Picnic Terraces, to the left of the Batter's Eye, have tiered picnic tables and are intended primarily as a group sales area.
- Palm Court Plaza, with 13 palm trees and 13,588 bricks, of which 10,842 are personalized, commemorative bricks.
- Omni San Diego Hotel and The Metropolitan (36 luxury condominiums on the top 11 floors of the hotel) connected to the main concourse by a pedestrian skybridge.
- The audio and video graphics to celebrate Padres players' home runs at Petco Park have a distinct military and nautical flavor.
   The sound of a ship's horn is an actual recording of the horn of the Navy's USS Ronald Reagan (CVN-76) nuclear aircraft carrier, which was formerly home-ported in San Diego. To accompany the horn, fireworks blast from the top of the video board during night games.

#### **ARCHITECTURAL FEATURES**

- Seating bowl "fractured" by first base and third base Towers housing vertical light standards and other elements to create distinctive "seating neighborhoods."
- First base and third base Garden Buildings house concession areas, premium seating club membership lounges, offices, restrooms and other programming elements usually housed inside a ballpark.
- Spacious concourses and terraces afford outstanding views of San Diego Bay, Coronado Bay Bridge, downtown skyline, Pacific sunsets, glimpses of Balboa Park and mountains to the east.

#### **LANDSCAPE**

- · Entire ballpark is designed and landscaped to "be a garden."
- Landscape includes plants inside as well as outside, vines and flowering vegetation spilling over bridges, walkways and trellises.
- Wall of flowing water at Home Plate Plaza captures the spirit of San Diego's casual, coastal lifestyle.
- Garden Buildings feature bougainvillea and colorful planters. Jacaranda trees line the main entrance, Home Plate Plaza features coral trees at the top of the staircase and palms, and Palm Court Plaza features signature palm trees.
- Park at the Park features landscaped lawn, flowering trees, shrubs, gardens with perennials and annuals selected to bloom in sequence throughout the year, and plantings evoke the gardens of Balboa Park and flower fields of Carlsbad.
- Landscape and vegetation selected to be "water-wise," low allergenic, and environmentally responsible, requiring minimal use of pesticides and toxic chemicals.

ENVIRONMENTAL FEATURES: An agreement with the Environmental Health Coalition comprehensively addressed issues of air and water quality, urban runoff, removal of hazardous materials, and use of pesticides and toxic chemicals in the construction and operation of the ballpark...progressive recycling and waste management programs also help make Petco Park one of the greenest ballparks in Major League Baseball.

GOING SOLAR: Prior to the 2018 season, the Padres and Petco Park continued their efforts as industry leaders in energy sustainability with the installation of a 336,520-watt Sullivan Solar Power system. The project consists of 716 high-efficiency, 470-watt solar modules and will generate 330 kilowatts of solar power, enough to power the entire Padres front office. The solar power system will serve as the largest solar power system in Major League Baseball.

#### **MORE THAN A BALLPARK**

In addition to serving as the home of the Padres, Petco Park also hosts concerts, special events and other sporting events. In November 2018, it hosted the fourth annual nine-hole golf event, The Links at Petco Park, in partnership with Callaway Golf. The venue transitioned into an outdoor noops arena in 2015 for the Bill Walton Basketball Festival, featuring a week of community events, tournaments and high school games, culminating in the SDSU vs. USD men's basketball game. In early 2019, the park welcomed monster trucks and dirt bikes back, as host of Monster Jam and Monster Energy Supercross. The inaugural World Baseball Classic semi-finals and final were played at Petco Park 12006, with the site playing host to second-round games in 2009 and 2017. Petco Park has hosted the 2014 Davis Cup, the USA SEVENS Rugby tournament and international soccer matches including the Tijuana Xolos. Petco Park also serves as a year-round concert venue, having hosted The Rolling Stones (Nov. 2005 & May 2015), Madonna (Nov. 2008), Taylor Swift (Aug. 2015), Billy Joel (May 2016), Metallica (Aug. 2017) and most recently The Eagles, Zac Brown Band, Journey and Def Leppard (Sept. 2018). In June of 2019, Sir Paul McCartney returns to Petco Park for the first time since his 2014 show.

CONCESSIONAIRE/FOOD SERVICE AND RETAIL PROVIDER: Delaware North Companies' Sportservice Corporation.

PADRES '47 BRAND TEAM STORE: On the ground floor of the Western Metal Supply Co. Building, with entrances from Seventh Ave. and Palm Court Plaza.

#### ENTRANCE/EXIT GATES:

- · Home Plate Plaza at Park Blvd. and Tony Gwynn Drive
- · Palm Court Plaza at Gaslamp Gate, Seventh Ave. and K St.
- East Village Gate at 10th Avenue and K Street
- Park Boulevard Gate at 10th Avenue
- . Downtown Gate to Park at the Park at Eighth Ave. and J St.
- Balboa Gate to Park at the Park at Ninth Avenue and J St.

#### POINTS OF ENTRY: 44

TICKET WINDOWS: 38 total-31 open to the street and seven internal

- Home Plate Plaza: 18 windows, street level, shaded
- · Western Metal Building: nine windows, all open to street
- Right Field Grandstand: six windows, four open to street, two to concourse
- The Mercado: three windows, advance sales, open to Main Concourse
- First Base Tower: two windows, advance sales and Padres Ticket Office

#### ACCESSIBILITY:

- At least 1% of all fixed seats are semi-ambulant, and at least 1% is reserved for wheelchair and companion with removable arm seats.
- Wheelchair and companion seating is available in all seating categories, dispersed proportionately throughout the three seating levels, and equally distributed in areas exposed to the sun and in shade.
- All concession stands are accessible.
- · All restrooms are equipped with accessible water closets.
- All ramps and elevators were designed to exceed federal and state requirements for people with disabilities.

ARCHITECTS: HOK Sport+Venue+Event, Kansas City, MO, Executive Architect. (Joseph E. Spear, AIA, Senior Principal).

Antoine Predock Architect, Albuquerque, NM, Design Architect

Spurlock Poirier, San Diego, CA, Landscape Architect. (Andrew J. Spurlock, Principal)

ROMA Design Group, San Francisco, CA, Master Plan Architect, Ballpark District. (Boris Dramov, President)

Heritage Architecture & Planning, San Diego, CA, Restoration Architect (Milford Wayne Donaldson, AIA, Principal)

### PETCO PARK INFORMATION

**DEVELOPMENT MANAGER:** Hines, Houston, TX. (Rick Vogel, Vice President, Project Manager).

**GENERAL CONTRACTOR:** San Diego Ballpark Builders – A Joint Venture of Clark Construction Group, Inc., Roel Construction Company, and douglas e. barnhart, inc. (Officer In Charge: Alan Petrasek, Senior Vice President, Clark Construction. Project Executive: Jim McLamb, Vice President, Clark Construction).

**BALLPARK CONSTRUCTION COST: \$298 million** 

BALLPARK PROJECT COST: \$474 million, including land assemblage, infrastructure work, and implementation agreement obligations.

**BALLPARK DISTRICT:** 26 blocks bordered by Market Street to the north, Harbor Drive and Sixth Avenue to the west, 12th Avenue to the east, and Imperial Avenue to the south.

HISTORIC RESOURCES: In addition to the Western Metal Supply Co. Building, several other historic resources in the Ballpark District are being preserved in accordance with a 1999 Settlement Agreement between the National Trust for Historic Preservation, the Save Our Heritage Organization (SOHO), the Padres, the City of San Diego, the Centre City Development Corporation and JMI Realty...Schieffer & Sons Warehouse on J Street and Showley Brothers Candy Factory (Bumble Bee Foods), parts of Levi Wholesale Grocery Building (Kvaas Construction), and Wellman Peck Warehouse (TR Produce) on the north side of J Street are to be preserved and adaptively re-used.

#### PETCO PARK FIRSTS

FIRST GAME: April 8, 2004 vs. SF ATTENDANCE: 41,400 (sellout) FIRST PITCH: 7:08 pm PDT TEMPERATURE: 64 degrees

PADRES STARTING LINEUP: 3B Sean Burroughs, 2B Mark Loretta, RF Brian Giles, 1B Phil Nevin, LF Ryan Klesko, CF Jay Payton, C Ramon Hernandez, SS Khalil Greene, P David Wells

BATTER: SF 2B Ray Durham

HIT: Padres RF Brian Giles single to CF in the B-1st.

RUN: Padres SS Khalil Greene in B-3rd.

SINGLE: Giles in the B-1st

DOUBLE: Padres 3B Sean Burroughs in B-3rd TRIPLE: Giles in B-4th on April 11, 2004 vs. SF HR: SF CF Marquis Grissom in T-10th

PADRES HR: SD Mark Loretta in B-1st on April 15, 2004 vs. LAD SB: SD's Adam Eaton and Burroughs double steal in B-7th on April 13 vs. LAD

SO: SD's Jay Payton in the bottom of the 2nd ERROR: SF's Durham in B-4th on April 11, 2004 PITCH: SD's David Wells (called strike) WINNING PITCHER: SD's Eddie Oropesa LOSING PITCHER: SF's Matt Heraes

SAVE: SD's Trevor Hoffman on April 10, 2004 vs. SF

DAY GAME: April 18, 2004 vs. ARI

NON-MLB EVENT: Uni. of Houston vs. SDSU on March 11, 2004 CONCERT: The Rolling Stones on November 11, 2005

\* Firsts are from April 8, 2004 unless noted.

#### MR. PADRE

The nine-foot, 1,200-pound bronze likeness of "Mr. Padre" was unveiled at the Park at the Park prior to the Padres vs. Phillies game on July 21, 2007 as part of "Tribute to Tony Weekend," honoring the 2007 National Baseball Hall of Fame inductee. The statue was molded by sculptor William Behrends, whose artistic credits include a statue of Willie Mays at San Francisco's AT&T Park. The statue and surrounding plaza includes bricks with personalized messages from fans to Gwynn.



#### THE COLONEL

On September 15, 2012, the Padres honored the late Jerry Coleman's 70 years in baseball and his 40 years with the Padres in a pre-game ceremony at Petco Park, during which the club unveiled a bronze statue of Coleman at the ballpark, standing at 7.5' tall, weighing 650 lbs. It depicts Coleman in the uniform he wore as a pilot in the Marine Corps. San Diego Mayor Jerry Sanders proclaimed the day "Jerry Coleman Day."



#### **TREVOR TIME**

"Hells Bells" blared through the speakers at Petco Park on August 18, 2018 as the club celebrated one of its most iconic figures in Trevor Hoffman. After his induction into the National Baseball Hall of Fame, Hoffman's statue was unveiled prior to the Padres vs. D-Backs game as part of a weekend-long celebration for the closer. William Behrends sculpted the nine-foot, 1,000 pound likeness, which overlooks the bullpen in left-centerfield and depicts Hoffman's signature high leg kick.



# MEDIA







Craig Hughner



Danny Sanchez Sr. Manager, Business Communications & Spanish Media Relations



Darren Feeney Sr. Manager, Media Relations



JP Nolan Manager, Media Relations



Vanessa Dominguez Coordinator, Business Communications

#### **MEDIA GUIDELINES**

CREDENTIALS: Media credentials are only issued to working members of the media and are non-transferable. The Padres shall issue full-season credentials to those media members who will cover the club on a regular basis throughout the season. Credentials will be issued on a game-by-game basis to members of the media who expect to cover the team periodically throughout the season. Credentials provide access to areas of Petco Park as designated on each individual credential. Any unauthorized use of a credential shall result in confiscation of the credential and ejection from Petco Park.

- Credential requests can be made online at https://credentials.mlb.com no later than 24 hours before the requested date. All questions and inquiries regarding credentials should be directed to the Padres Communications office at credential@padres.com.
- Credentials may be picked up at the Media window within Home Plate Plaza beginning four hours before game time.

PARKING: Media parking is available on a limited basis in the Lexus Premier surface lot and MTS Garage on the corner of Park Boulevard and Imperial Avenue, conveniently located near the VIP/Media Gate. Please contact the Padres Communications Department to arrange for parking passes that provide complimentary admission to a parking lot.

CLUBHOUSE ACCESS: The Padres clubhouse opens only to media with approved credentials. The clubhouse will be open for a period of at least 50 minutes before each game, typically around three and one-half hours before game time but earlier on days with early batting practice. Please check with the Padres Communications department for timing. The clubhouse -will always close once the team takes the field for batting practice. No still photographers will be granted pre-game clubhouse access. While clubhouses are closed, approved media may access the field and dugouts through the tunnel located alongside the press elevator behind homeplate. Following all games, the clubhouse opens no later than 10 minutes after the final out.

- The Padres clubhouse is located on the first base side and the visitors clubhouse on the third base side. Access to the visiting clubhouse shall be regulated by the visiting club.
- The Padres clubhouse may be closed at any time at the discretion of the manager or a club Communications representative.
- All non-BBWAA credential holders must sign in before entering the clubhouse. As per Major League Baseball quidelines, the umpires' dressing room is off limits to the media.

FIELD ACCESS: Members of the media whose credentials provide for field access are asked to be respectful of players and coaches who are preparing for a game, and, for their own safety, to remain in foul territory, between first and third base at all times. Members of the media are asked to refrain from conducting interviews during stretch and batting practice. No one under the age of 18 is permitted on the field.

PRESS BOX: The Petco Park press box is located on the Toyota Terrace Club Level. To access the press box from the service level, please take the press elevator to the Toyota Terrace Club Level.

Press box seating is available to accredited members of the working media on assignment only. Credentialed members of the media without an assigned press box seat may sit at any unassigned location in the top row of the press box. The Padres ask for the cooperation of the media in maintaining a professional working environment. Cheering, rooting or clapping of any kind for either team in the press box shall result in credential revocation and ejection from the ballpark.

GAME INFORMATION: Statistics and game notes for both clubs are made available in the press box and on padrespressbox.com at least two hours prior to game time. Starting lineups are distributed as soon as they are available from both teams. Following the game, post-game notes, official boxscores, play-by-play reports and updated statistics will be made available approximately 10 minutes after the final out.

WIRELESS INTERNET: Complimentary Wireless Internet access is available in the press box. Contact the Communications Department for details or view signage in the press box area.

INTERVIEW REQUESTS: Requests to interview Padres players or coaches should be made through the Communications Department at least one day in advance.

AUTOGRAPHS/PHOTOS PROHIBITED: All credentialed members of the media are prohibited from requesting autographs, equipment or photos from players AT ALL TIMES. Any violation of these guidelines will result in immediate revocation of the credential and could bar future use.

PHONE USAGE/LIVE TRANSMISSIONS: The use of cellular phones, including text messaging, is prohibited in the dugout and in both clubhouses. Live transmissions are permitted from Petco Park by non-rightsholders prior to and after every game telecast.

Bernie Wilson (Vice Chairman) Associated Press

John Maffei (Secretary/Treasurer) UT San Diego Jay Posner UT San Diego

Jeff Sanders UT San Diego

A.J. Cassavell MLB.com Kevin Acee UT San Diego

Kirk Kenney UT San Diego

Kazumi Gillespie At-Large Dennis Lin The Athletic

Bryce Miller UT San Diego

> Jay Paris At-Large

#### **LIFETIME MEMBERS**

Nick Canepa Bill Center Gary Hyvonen Tom Krasovic



FOX Sports San Diego enters its eighth season as telecast partner with the San Diego Padres and will televise approximately 160 games during the 2019 regular season. **Don Orsillo** returns for television play-by-play duties, alongside former Padres starting pitcher, **Mark Grant**. Also returning to the FOX Sports San Diego team in 2019 is sideline reporter, and former big-league pitcher, **Bob Scanlan**. Originating live from Petco Park and on the road, "Padres Live" returns to provide unmatched access to the Padres. Hosted by **Mike Pomeranz**, with expert analysis from **Mark Sweeney**, the 30-minute pre-game and full post-game coverage is a true extension of the game that keeps Padres fans entertained and informed. Live event

coverage of the Padres on FOX Sports San Diego will also feature four Grass Valley Super Slo Mo cameras to create opportunities for analysts to share perspective and expertise with an up-to-the-moment illustration. Also returning this season, Fox Vision will complement the traditional game coverage by helping to breakdown plays throughout the game as it provides 3D replays and virtual enhancements. In addition to game-day coverage, FOX Sports San Diego will deliver two weekly shows including "Padres POV" every Sunday and "Inside San Diego Sports" on Tuesday nights. FOX Sports San Diego can be seen locally in San Diego on AT&T U-Verse channels 776 and 1776 (HD), COX channels 56 and 1056 (HD), DIRECTV channel 694, DISH channel 408 and Spectrum channel 322. For complete sports news, provocative opinions, telecast schedules and updated statistics, long-on to www.foxsportssandiego.com and follow on Twitter: @FoxSportsSD and Instagram: @FoxSportsSD and like on Facebook: facebook.com/foxsportssandiego.com

After switching over to broadcast in FM for the first time in the team's history in 2017 and moving up the dial to 97.3 in 2018, the San Diego Padres will once again be heard on their English flagship station, The Fan, in 2019. All Padres regular season game will be broadcast live on 97.3 The Fan with **Ted Leitner** and **Jesse Agler** providing the play-by-play and color commentary along with analysis from Tony Gwynn Jr. 97.3 The Fan will once again be home to expanded one-hour pre and post-game shows this season with all podcasts and digital content available at 973thefansd.com.





All regular-season Padres games will air live in Spanish on XEMO 860 AM, which is in its 17th season as the club's Spanish flagship station. Eduardo Ortega returns for his 33rd season calling Padres games and will be joined again by Carlos Hernandez, who returns for his seventh season, to provide the play-by-play and color commentary in 2019.

# **BROADCASTERS**



#### TED LEITNER

2019 marks Ted Leitner's 40th season behind the microphone for "My Padres."

Now in his 42nd year broadcasting in San Diego, Leitner is also the voice of San Diego State University Aztecs football and basketball.


Leitner spent 25 years (1978-2002) as sports anchor for KFMB-TV (CBS 8) in San Diego.

Leitner's previous play-by-play credits include the National Football League's San Diego Chargers and Philadelphia Eagles, the National Basketball Association's San Diego Clippers, the University of Oklahoma and the University of Connecticut.

Leitner studied TV and radio broadcasting at Oklahoma State University and earned his Master's degree in Radio/Television/Film from the University of Oklahoma in Norman.

A fixture in the San Diego community, he has served as master of ceremonies at several Padres events over the years, including Opening Day ceremonies, Padres Hall of Fame induction ceremonies and 2012's Jerry Coleman Day, honoring Coleman's 70 years in baseball. He has also served as MC for the memorials of Coleman and Mr. Padre, Tony Gwynn.

Leitner has six sons: twins Nicholas and Ryan, Mark, Matthew, Jordan and Teddy, a daughter, Kristin and 3 granddaughters: Scarlett, Cecily & Sofia.





#### **JESSE AGLER**

2019 marks Jesse Agler's sixth season as a member of the Padres' broadcast team, his fourth as a primary voice for Padres radio broadcasts on the club's flagship staion 97.3 The Fan. Agler also serves as the fill-in announcer on Padres telecasts on FOX Sports San Diego. He previously served as the host of Padres Social Hour, as well as the club's fill-in play-by-play announcer.

Agler joined the Padres front office in February of 2014 as director of content, a role in which he oversaw all club digital and social operations, including the integration of content for padres. com and Padres social media accounts.

During the baseball offseason, Agler calls play-by-play of national radio broadcasts on Compass Media Networks for NFL, NCAA football and NCAA basketball games.

Having come to San Diego by way of Miami, Agler spent four seasons as the pregame, halftime and postgame host on the Dolphins Radio Network, also calling select preseason games during that time period. In 2013, he did television play-by-play for the Dolphins' preseason games on CBS-4.

In addition to his gameday duties, Agler hosted The Finsiders, the Miami Dolphins' daily multimedia talk show, airing on radio (940-WINZ), Dolphins.com and FOX Sports Florida. He also served as host of the TV show Finsiders Final Drive, which aired weekly on FOX Sports Florida and locally in Miami on the NFL Network.

Agler began his professional career in 2005. His experience includes serving as pregame, halftime and postgame radio host for the then-Florida Marlins, the Florida Panthers and the University of Miami Hurricanes' football and basketball teams. Agler has also previously been the fill-in play-by-play announcer for the Marlins.

A graduate of the University of Miami, Agler's first job out of college was calling baseball games for the Elkhart (KS) Dusters of the Jayhawk League. Agler and his wife, Tovah, reside in San Marcos with their son, Jonah.

## **BROADCASTERS**



#### **DON ORSILLO**

Don Orsillo made his debut as a member of the Padres' broadcast team in 2016, calling games for both television and radio broadcasts. After assuming the full-time television play-by-play duties in 2017, Orsillo returns in 2019 for his fourth season in San Diego.

In addition to his work for the Padres, Orsillo has called regular season games for FS1 and TBS during the 2016-17 seasons and FOX Saturday baseball and MLB on TBS during the 2018 season. Orsillo came to San Diego from Boston, where he spent 15 seasons with NESN as the primary play-by-play announcer for the Red Sox. While at NESN, he also hosted the weekly Red Sox Report, as well as the offseason weekly program Hot Stove Live.

In addition to his postseason experience with the Red Sox, Orsillo called MLB Division Series games on TBS from 2007 to 2013 and again during the 2018 postseason.

Orsillo's broadcasting repertoire also includes college basketball and hockey, having called both Boston College basketball games and Hockey East matches on NESN, as well as Providence College basketball games on the Big East Network/ESPN PLUS.

Orsillo's numerous accolades include two Emmy Awards for outstanding play-by-play (2003 and 2004) and two New England Sports Best Play-by-Play awards (2014 and 2015). He was named Massachusetts Sportscaster of the year in 2005.

Through his role with the Red Sox, Orsillo has appeared in a number of motion pictures, including 2013's The Heat, 2010's The Town and 2005's Fever Pitch.

A graduate of Northeastern University, Orsillo began his broadcasting career in minor league baseball, calling games for the Pittsfield Mets (1991-92), Binghamton Mets (1993-95), and Pawtucket Red Sox (1996-2000). He also has previously called minor league hockey (Springfield Indians/Falcons 1991-96).

Orsillo has two daughters: Sydney, 18, and Madison, 16. He and his wife Kathy reside in Coronado.



#### **MARK GRANT**

Mark Grant returns to FOX Sports San Diego in 2019 for his 24th season as color analyst for Padres television broadcasts.

No stranger to San Diego baseball, Grant pitched for the Padres from 1987-90. Originally selected by the San Francisco Giants with the 10th pick in the first round of the 1981 Draft out of Joliet (IL) Catholic High School, he played parts of eight Major League seasons with San Francisco, San Diego, Atlanta, Seattle, Houston and Colorado. Grant went 22-32 with eight saves and a 4.31 ERA in 233 games (58 starts). He recorded a career-high eight wins and posted a 3.33 ERA for the Padres in 1989.

Grant began his broadcasting career at KFMB Radio in 1994 as a sports anchor and talk show host. After retiring from baseball in 1995, he provided analysis of Prime Sports' Padres broadcasts in 1996, then joined Channel 4 San Diego upon its inception in 1997. In 2012, he was part of

the on-air team that helped launch the new regional sports network FOX Sports San Diego.

Grant is active in the community, where he works with the Down Syndrome Association of San Diego and has been associated with the Cystic Fibrosis Foundation of San Diego since 1987. Additionally, he serves as a spokesperson for St. Madeleine Sophie's Center in El Cajon, a vocational and educational center for developmentally disabled adults.

Grant and his wife, Mary, reside in Alpine with their daughter, Alexis, and two sons, Andrew and Aidan.

### **BROADCASTERS**



#### TONY GWYNN JR.

Tony Gwynn Jr. returns for his third season as part of the Padres' broadcast team in 2019 after returning to San Diego prior to the 2017 season. Gwynn Jr. will once again serve as both an analyst for FOX Sports San Diego and select Padres radio broadcasts.

Son of legendary "Mr. Padre," Gwynn Jr. played for the Padres from 2009-10. Originally selected by the Milwaukee Brewers in the 2nd round of the June 2003 draft out of San Diego State, he played parts of eight Major League seasons with Milwaukee, San Diego, Los Angeles and Philadelphia. Gwynn Jr. batted a career .238 (381-for-1,600) with 48 doubles, 23 triples, seven home runs, 98 RBI and 192 runs scored in 685 games played.

Gwynn Jr. began his broadcasting career in 2016 after joining the broadcast team for the Dodgers' postgame show on AM 570 LA Sports Radio. He currently serves as co-host of "Gwynn & Chris" on 97.3 The Fan and resides in San Diego with his wife, Alyse, their son

Trey, and three daughters, Makayla, Jordan and Leighton.





#### EDUARDO ORTEGA

Eduardo Ortega, the Spanish-language voice of the Padres, will be calling Padres games for the 33rd season in 2019, his 39th year in the broadcasting business. Ortega does play-by-play for both Spanish radio (XEMO) and Spanish television (FOX Deportes) broadcasts.

One of the most highly regarded Spanish-language sports broadcasters in the business, Ortega has broadcast in the postseason since 1993 for various outlets, including CBS Hispanic Radio Network, Cadena Caracol, LBC Radio Network and ESPN Deportes radio.

He has called 18 MLB All-Star Games, 23 World Series and five no-hitters. Milestones Ortega has called include Tony Gwynn's and Ricky Henderson's 3,000th hits, Randy Johnson's 4,000th strikeout, Mark McGwire's 500th homerun, Barry Bonds' 700th and 755th home

runs, Trevor Hoffman's breaking of the all-time saves record, Hoffman's 500th career save, Greg Maddux's 350th victory, both cycles in Padres history and four of San Diego's five division titles.

Ortega handled the play-by-play worldwide telecasts of the Caribbean Series for Galavision and Fox Sports for 12 seasons and was the lead Spanish play-by-play voice for the World Baseball Classic in 2006, 2009, 2013 and 2017.

In addition to his time with the Padres, Ortega served one season (1991) as the voice of the San Francisco Giants, four years as play-by-play announcer for the Tijuana Potros of the Mexican-Pacific Winter League, two seasons broadcasting for Tijuana's team in the northern Sonora Double-A Summer League, and one year as the voice of the Cotton Growers of Torreon, in the Mexican Summer League. Since 2005, he has been the radio voice of the Mexicali Aguilas in the Liga Mexicana del Pacífico, and starting in 2015, on the national cable television network Megacable.

In 2015, Ortega was inducted into the Hispanic Heritage Baseball Museum Hall of Fame. Prior to that, in 2012, he was inducted into the Tijuana Sports Hall of Fame. He also was honored in 2004 by the Tijuana sports media with a Career Achievement Award, and the Mexican Federation of Sportscasters celebrated his 25th anniversary in broadcasting and his multiple contributions to the industry.

In addition, Ortega was named Sportscaster of the Year by the Sportswriters Association of Tijuana in 1997, Sports Ambassador of Tijuana by the city's mayor in 1998, the Broadcasting Award by ACDN (National Sports Writers of Nicaragua) in 2012 and more recently, the 2017 Abelardo Raidi Career Achievement Award, named after the pioneer and founder of AIPS American, a worldwide sports media organization.

Ortega is a Tijuana native and a long-time San Diego resident.



#### **CARLOS HERNANDEZ**

In 2019, Carlos Hernandez enters his eighth season as the main Padres color analyst on FOX Deportes, following a Major League playing career that spanned 11 seasons with the Los Angeles Dodgers (1990-96), San Diego Padres (1997-2000) and St. Louis Cardinals (2000).

Signed by the Dodgers as a free agent in 1984, Hernandez became the second Venezuelan catcher in MLB history, following Bo Díaz. He made his Major League debut in 1990 with the Los Angeles Dodgers. A highly skilled defensive player, he spent his Dodgers career (1990-96) mainly as a back-up catcher to Mike Scioscia and Mike Piazza, appearing in 230 games, with 133 starts. He signed with the Padres as a free agent and in his first full season as a regular catch for the organization, Hernandez batted .262 with 9 home runs and 52 RBI in 129 games played.

Hernandez finished his career batting .253 (315-1244) with 24 home runs, 141 RBI, 102 runs, 51 doubles, one triple and one stolen base in 488 games played. In 22 postseason games, he hit .299 (20-67) with one home run and two RBI.

In 2004, Hernández led the Toros de Tijuana to the playoffs as manager of the Mexican Summer League team.

Hernandez returned to the Padres organization in 2005, serving as the club's catching coordinator until 2007. He served as manager of the prestigious Leones del Caracas Venezuelan Winter League club from 2006-08 and was the catching coordinator for the Arizona Diamondbacks from 2010-13.



# PEDRO GUTIÉRREZ

Pedro Gutiérrez enters his sixth season as a Spanish Broadcaster for the Padres in 2019. Gutiérrez hosts the Padres' Spanish pregame and postgame show for the entire 162 game schedule, as well as handles fill-in play-by-play duties on both Spanish radio (XEMO) and Spanish television (FOX Deportes) broadcasts.

During his career, Gutiérrez has spent six seasons in the Mexican Winter League and has called three championship series while doing play-by-play for Megacable, the largest cable network provider in the country. He worked five seasons with the Aguilas de Mexicali and the Charros de Jalisco in 2018. Previously, he served as producer for Padres Spanish radio broadcasts from 2006 to 2012.

Prior to joining the Padres, Gutiérrez served for two years as the director of media relations for the Mexican Pacific League, coordinating all aspects of the league's communication platforms. In his two years there, he was part of two Caribbean Series championships won by Mexico's representing team.

Gutiérrez and his wife Ericka reside in Tijuana with their daughter, Natalia.



# **⑤ SPRING TRAINING**



The Padres begin preparations for the 2019 season in Peoria, Ariz. for their 26th Spring Training at the Peoria Sports Complex. The complex, located 20 miles northwest of downtown Phoenix, serves as the spring home for both the Padres and the Seattle Mariners. It is the premier Cactus League venue on the west side of Phoenix providing easy access from the 101 Loop and is within walking distance to Peoria's P83 entertainment district featuring shopping, dining and entertainment.

The Peoria Sports Complex provides separate state of the art facilities for both clubs with both the Padres and Mariners clubhouses receiving over a combined 31 million dollars in renovations prior to the 2014 season. Each team's facility has six full fields, two-half fields for infield and base running drills, a bunting field, four covered batting tunnels and eight open air batting tunnels. Each team's clubhouse is over 55,000 square feet and includes administrative offices, full service kitchens and cafeterias, weight and training rooms and media workrooms.

Peoria Stadium also underwent large LED and audio system upgrades prior to the 2017 season including:

- New 2,100 square foot LED display, the largest in baseball's Cactus and Grapefruit Leagues and first to feature 13HD LED.
- New display will measure approximately 35 feet high by 61 feet wide and feature a 13HD pixel layout to provide highresolution imagery.
- Upgraded audio system includes fully-distributed sound, providing full-range sound reproduction for a powerful audio experience.

Other transformations implemented at Peoria Stadium prior to the 2014 season include:

- New 2,400 square foot team store along with renovated entrance gates and administrative offices.
- · New fixed seats with cup holders as well as new seats along the first and third baselines and field level seating behind home plate
- The Colonnade, a new group space down the third base line was installed in 2016 featuring an upscale catering menu, TV's, private restrooms, full bar and viewing patio for groups of up to 200
- New outfield pavilion in left field to accommodate groups of 20-300 as well as widened pedestrian walkway around the outfield
- Accessible seating platforms added as well as an ADA accessible ramp to the stadium field
- Public restroom upgrades
- Infrastructure upgrades to water, fiber and information technology

The working press box at Peoria Stadium has space for 35 writers and five separate broadcast booths. To reserve broadcast booth space, please contact the Padres Media Relations Department at (619) 795-5295.



# **SPRING TRAINING**

#### 

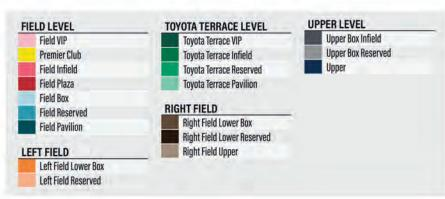
		PADRE	S ANNI	JAL SPRIN	G TRAINING RE	SULTS		
YEAR	RECORD	ATTENDANCE	YEAR	RECORD	ATTENDANCE	YEAR	RECORD	ATTENDANCE
1969	10-15	14,987	1985	11-15	61,421	2002	18-15	83,777
1970	14-12	17,991	1986	16-14	62,103	2003	8-17-2	88,709
1971	11-14	16,540	1987	13-16	59,531	2004	11-20	77,918
1972	12-8	13,437	1988	11-16	59,485	2005	16-14	96,522
1973	6-16	13,735	1989	18-8	69,541	2006	17-11	85,443
1974	10-10	15,748	1990	12-2	23,481	2007	17-14	100,063
1975	10-10	16,462	1991	15-12	63,298	2008	12-14-4	132,361
1976	8-7	10,420	1992	13-15	63,071	2009	10-21	88,794
1977	16-10	24,279	1993	13-15	64,142	2010	18-10	79,671
1978	15-13	30,270	1994	11-18	91,011	2011	13-17-1	75,906
1979	9-11	35,180	1995	3-8-1	38,375	2012	20-16	87,962
1980	8-10	27,881	1996	20-13	75,385	2013	16-21	92,638
1981	12-13	30,972	1997	20-11	82,752	2014	11-13-6	81,212
1982	15-8	29,788	1998	19-10-3	104,995	2015	17-12-1	106,328
1983	12-13	47,000	1999	20-12-1	104,975	2016	10-21-2	95,410
1984	13-17	50,262	2000	16-14	96,359	2017	11-21	89,874
			2001	17-11	77,035	2018	15-10	82,421
						Total	658-644-64	3,137,922



# **動 NOTES**

# PETCO PARK SEATING CHART





# **勤** 2019 SCHEDULE

MA	RCH/	APRI	L			Ð
SUN	MON	TUE	WED	THU	FRI	SAT
24	25	26	27	28 SF 1:10	29 SF 7:10	30 SF 5:40
31 SF 1:10	1 ARI 7:10	2 ARI 7:10	3 ARI 12:40	4 STL 1:15	5	6 STL 11:15
7 STL 11:15	8 SF 6:45	9 SF 6:45	10 SF 12:45	11 ARI 6:40	12 ARI 6:40	13 ARI 5:10
14 ARI 1:10	15 COL 7:10	16 COL 6:10	17	18 CIN 7:10	19 CIN 7:10	20 CIN 5:40
21 CIN 1:10	22	23 SEA 7:10	24 SEA 12:40	25	26 WSH 4:05	27 WSH 1:05

JUL	Y.					\$
SUN	MON	TUE	WED	THU	FRI	SAT
30 STL 1:10	1 SF 7:10	2 SF 7:10	3 SF 6:10	4 6:10	5 LAD 7:10	6 LAD 7:10
7 LAD 1:10	B HR DERBY	ASG	10	11	ATL 7:10	13 ATL 5:40
14 ATL 1:10	15	16 MIA 4:10	17 MIA 4:10	18 MIA 9:10	19 CHC 11:20	20 CHC 11:20
CHC 11:20	22	23 NYM 4:10	24 NYM 4:10	25 NYM 9:10	26 SF 7:10	27 SF 5:40
28 SF 1:10	29 BAL 7:10	30 BAL 12:40	31			

MA	Y					S
SUN	MON	TUE	WED	THU	FRI	SAT
28	29	30	1	2	3	4
WSH	ATL	ATL	ATL	ATL	LAD	LAD
10:35	4:20	4:20	4:20	9:10	7:10	5:40
5	6	7	B	9	10	11
LAD	NYM	NYM	NYM		COL	COL
1:10	7:10	7:10	12:40		5:40	5:10
12	13	14	15	16	17	18
COL		LAD	LAD	PIT	PIT	PIT
12:10		7:10	7:10	7:10	7:10	5:40
19	20	21	22	23	24	25
PIT	ARI	ARI	ARI		TOR	TOR
1:10	7:10	7:10	12:40		4:07	12:07
26 TOR 10:07	27 NYY 10:05	28 NYY 3:35	29 NYY 10:05	30	31 MIA 7:10	

AU	GUST	1				\$
SUN	MON	TUE	WED	THU	FRI	SAT
				LAD 7:10	2 LAD 7:10	3 LAD 6:10
LAD 1:10	5	6 SEA 7:10	7 SEA 3:40	8 COL 7:10	9 COL 7:10	10 COL 5:40
11 COL 12:40	12 TB 7:10	13 TB 7:10	14 TB 12:40	15	16 PHI 4:05	17 PHI 4:05
18 PHI 10:05	19 CIN 4:10	20 CIN 4:10	21 CIN 9:35	22	23 BOS 7:10	24 BOS 5:40
25 BOS 1:10	26 LAD 7:10	27 LAD 7:10	28 LAD 6:10	29 SF 6:45	30 SF 7:15	31 SF 6:05

JUN	JUNE											
SUN	MON	TUE	WED	THU	FRI	SAT						
						MIA 7:10						
2 MIA 3:10	3 PHI 7:10	4 PHI 7:10	5 PHI 12:40	6 WSH 7:10	7 WSH 7:10	8 WSH 7:10						
9 WSH 1:10	10	11 SF 6:45	12 SF 6:45	13 COL 5:40	14 COL 5:40	15 COL 5:10						
16 COL 12:10	17 MIL 7:10	18 MIL 7:10	19 MIL 12:40	20	21 PIT 4:05	22 PIT 1:05						
PIT 10:35	24	25 BAL 4:05	26 BAL 12:05	27	28 STL 7:10	29 STL 7:10						

SUN	MON	TUE	WED	THU	FRI	SAT
SF 1:05	2 ARI 1:10	3 ARI 6:40	4 ARI 6:40	5	COL 7:10	7 COL 5:40
B	9	10	11	12	13	14
COL	CHC	CHC	CHC	CHC	COL	COL
1:10	7:10	7:10	7:10	12:40	5:40	5:10
15	16	17	18	19	20	21
COL	MIL	MIL	MIL	MIL	ARI	ARI
12:10	4:40	4:40	4:40	1:10	7:10	5:40
22	23	24	25	26	27	28
ARI		LAD	LAD	LAD	ARI	ARI
1:10		7:10	7:10	12:40	6:40	5:10
29 ARI 12:10	30					

HOME GAMES

**AWAY GAMES** 

ALL TIMES LISTED ARE PACIFIC TIME. ALL ELEMENTS OF THIS SCHEDULE ARE SUBJECT TO CHANGE.

619.795.5555

PADRES.COM

PADRESBEISBOL.COM





PADRES



FACEBOOK.COM/PADRES

