2019 SEATTLE MARINERS INFORMATION GUIDE EDGAR DINETALE CLASS OF 2019
HALL OF FAME - CLASS OF 2019




- Seven-Time AL All-Star
- Five-Time AL Silver Slugger
- 2004 Roberto Clemente Award
- Two-Time AL Batting Champion
- Five-Time Edgar Martinez Outstanding DH Award
- # HALL OF FAMER











CAREER TIMELINE

1982: Signed by the Mariners as a free agent on Dec. 19.

1987: Made his Major League debut on Sept. 12.

1992: Won his first batting title and earned his first All-Star Game selection.

1995: His double sent the Mariners to their first ALCS...won his second batting title and led the AL with 52 doubles...finished third in AL MVP voting.

2000: Led the AL with a career-high 145 RBI... also belted a career-best 37 home runs.

2001: Hit over .300 and eclipsed 100 RBI for the winningest team in American League history...earned his fifth Outstanding DH of the Year award.

2003: Collected his fifth Silver Slugger Award... earned his 7th All-Star Game bid.

2004: Retired following the season, his 18th in the Majors, all with Seattle...MLB renamed the DH of the Year award the Edgar Martinez Outstanding Designated Hitter Award...received the Roberto Clemente Award.

2007: Became the 4th member of the Mariners Hall of Fame on June 2.

2017: His number (11) was retired by the Mariners on Aug. 12.

2019: Elected to the National Baseball Hall of Fame.

INFORMATION BOX INDEX

1-0 Games	. 241
100 RBI Seasons	
5-Hit Mariners	. 289
7-RBI Mariners	. 197
Attendance, Top 10	. 208
Baseball America League Top Prospects	. 220
Baseball Museum of the Pacific Northwest.	. 304
Best Record (by Month)	
Birthdays	. 160
By the Numbers	. 275
Consecutive Records	
Cycle Designated Hitters, 2018	. 153
Doubleheaders	. 241
Draft, 2017	
Draft, All-Time No. 1 Selections	
Extra Base Hits, 4 in a Game	
Fishel Award Recipients	
Game Definitions	
Game Ending Hits	
General Managers, History	10
Gold Glove Legacy	
Grand Slams	. 241
Ground Rules	.312
Hall of Fame	. 229
Hall of Famers, Mariners Connections	. 176
Hitting Streaks, Mariners Longest	
Home Run Notes	. 198
Home Runs, Both Sides of the Plate	. 286
Home Runs, Inside-the-Park	.200
Home Runs, Most in a Game	
Home Runs, Opponents at T-Mobile Park	. 171
Home Runs, T-Mobile Park	
How To Figure	
Interleague Play	
Kingdome Farewell	
Logos Through the Years	
Longtime Mariners	

Low Hit Games	302
Manager, All-Time Records	21
Mariner Moose	
Mariners Firsts	100
Mariners Care	
Mariners Hall of Fame, Criteria	
MarinersMedia.com	
Minor League All-Stars, 2018	
Minor League All-Time Affiliates	
Multi-Hit Games, Consecutive	
No-Hitters, Mariners	
No-Hitters, Opponents	
Opening Day Records	
Opening Day Roster, 2018	
Organizational Standings, 2018	
Ownership History	
Pinch-Hitters, 2018	
Pitchers Who Have Batted	
Players Who Have Pitched	
Pre-Game Workout Schedule	
Qualifying Numbers	
Record by Decade	
Record, 2017 Breakdown	
Roof, T-Mobile Park	
Rookie Qualifications	
Saves, Single SeasonScoreless Innings Streak All-Time	
Season Leaders by Position	
Spring Training, Top-10 Crowds	210
Seattle Baseball History	217
Strikeouts, 4 in Inning	
Ticket Information	
T-Mobile Park, Inaugural Game Lineup	
T-Mobile Park, Outfield Wall Dimensions	
Two-Time Mariners	
Winning & Losing Streaks	
Wins, First Season with Club	
Youngest Mariners Debuts	

On The Cover: The 2019 Seattle Mariners Information Guide features Edgar Martinez, who will be inducted into the National Baseball Hall of Fame in Cooperstown, New York on July 21, 2019. Martinez becomes the 2nd Mariner to be elected to the Hall of Fame – joining 2016 inductee Ken Griffey Jr. In his 10th, and final, year on the BBWAA ballot, Martinez received 85.4% (363x425) of the vote.

2019 INFORMATION GUIDE **TABLE OF CONTENTS**

AL Club Stats	145
Attendance Information:	
2018 at Home	159-160
All-Time	208
Award Winners, Mariners	192-194
Batting:	
2018	146
42 Season Totals	183
Leaders Year-by-Year	187
All-Time Top 10	190
Behind the Scenes	31-34
Broadcasters	
Coaches Biographies, MLB	
Day-by-Day, 2018	155-157
Directory, Front Office	
Directory, Public Relations	6
Draft, 2018	298
Executive Biographies	8-18
Fielding:	
2018	147
42 Season Totals	185
Fill Box Index	2
Finishes	174
Hall of Famers	178-179
Mariners Hall of Fame	296-297
Highlights, 2018 Team	148-151
Highs & Lows, 2018	
In the Community	
Last Time It Happened	188-189
League Leaders, 2018 AL & NL	144
Manager's Biography	20-21
Minor League:	
Directory	218
2018 Team Stats	
Minor League Staff	
Team Profiles	
Player Biographies	
, , ,	

Opening Day Lineups	201 202
Opponents	162-171
Pitching:	
2018	
42 Season Totals	184
Leaders Year-by-Year	186
All-Time Top 10	191
Player Biographies	36-139
Postseason	210-216
Promotions Schedule, 2019	320
Pronunciation GuideInside	
Radio/TV Information	
Records, Club:	
Batting	195-196
Pitching	
General	
Fielding	
Rookie	
Roster:	200
2019 Spring	140 142
All-Time	
Schedule, 2019	
Scouting	
Seattle Baseball History	
Spring Training Info and Records	
Standings, 2018 Major League Final.	
T-Mobile Park	300-304
Transactions, 2018	157-158
Won-Lost Breakdown:	
2018	154
All-Time	182
vs. Each Club	

CONNECTING WITH THE MARINERS

Mailing address: P.O. Box 4100 Seattle, WA 98194

Home Park: T-Mobile Park 1250 First Ave. S. Seattle, WA 98134

Telephone: (206) 346-4000 Fax Number: (206) 346-4400

Internet: www.Mariners.com Media Website: MarinersMedia.com

CREDITS

Tim Hevly
Carl Morton & Katie Abram
Kelly Munro, Ryan Hueter,
Randy Adamack, Rebecca Hale
DCG ONE; Seattle, WA

Photography...... Ben Van Houten, Getty Images, Bill Mitchell, MLB Photos Special Thanks......Elias Sports Bureau, STATS, Inc., Baseball-Reference, David Vincent

STATISTICAL LEGEND

+ tied for league lead # MLB rehab * led league Ages listed for Major League players are as of March 1, 2019

FRONT OFFICE DIRECTORY

BOARD OF DIRECTORS

John Stanton, Chairman; John Ellis & Howard Lincoln, Chairman Emeriti; Chris Larson, Jeff Raikes, Frank Shrontz, Buck Ferguson

OFFICERS

Chairman & Managing Partner	
President & Chief Executive Officer	
Senior Vice President, Special Advisor to the Chairman & CEO	
Executive Assistant – Chairman, President & Ownership	
BASEBALL OPER	RATIONS
Executive Vice President & General Manager - Baseball Operations	
Assistant General Manager – Baseball Operations	
Vice President – Scouting	
Special Assistant to the GM	
Director - Amateur Scouting	
Director – Player Development	
Director – International Amateur Scouting	
Director – Major League Operations Director – Baseball Analytics	
Player Personnel Manager	Brondan Domaracki, Jason Karagaannas, Emanual Sifuantas
Manager, Baseball Operations	
Manager, Analytics	
Coordinator, Scouting	
Coordinator, Baseball Operations	
Coordinator, Advance Scouting	
Coordinator, Player Development	
Analyst	
Assistant Coordinator, Scouting	
Assistant, Advance Scouting	Skylar Śhibayama
Director - Dominican Republic Administration	Martin Valerio
Supervisor - Dominican Republic Scouting	
Coordinator - Special Projects International	Ted Heid
Administrator – Player Development	Jan Plein
Special Assistant, Scouting	
Medical Director	
Team Physician	
Senior Athletic Trainer	
Assistant Athletic Trainer	
Physical Therapist	
Director - Strength and Conditioning	
Assistant Strength and Conditioning Coach	
Athletic Trainer Emeritus	
Home Clubhouse Manager	
Assistant Clubhouse Managers	
Video Coordinator – Major Leagues	limmy Hartley
Video Coordinator – Minor Leagues	
BALLPARK EVENTS &	
Senior Vice President – Ballpark Events & Operations	Trever Gooby
	Ryan van Maarth
Senior Director – Event Sales	Ryan van MaarthAlisia Anderson
Senior Director - Event Sales	Ryan van Maarth Alisia Anderson Mariah Jones
Senior Director – Event Sales	Ryan van Maarth Alisia Anderson Mariah Jones Juan Rodriguez
Senior Director - Event Sales	Ryan van Maarth Alisia Anderson Mariah Jones Juan Rodriguez Jessica Reid Bateman
Senior Director – Event Sales	Ryan van Maarth Allsia Anderson Mariah Jones Juan Rodriguez Jessica Reid Bateman Melissa Leung
Senior Director – Event Sales	Ryan van Maarth Alisia Anderson Mariah Jones Juan Rodriguez Jessica Reid Bateman Melissa Leung Ashley Gornley
Senior Director – Event Sales Director – Ballpark Services Director – Ballpark Operations Director – Security Assistant Director - Guest Experiences Senior Manager – Ballpark Operations	Ryan van Maarth Alisia Anderson Mariah Jones Juan Rodriguez Jessica Reid Bateman Melissa Leung Ashley Gormley Jenna Massaro
Senior Director – Event Sales. Director – Ballpark Services. Director – Ballpark Operations. Director – Security Assistant Director - Guest Experiences. Senior Manager – Ballpark Operations. Event Sales Account Executive. Event Sales & Tour Coordinator Senior Coordinator – Guest Experience.	Ryan van Maarth Alisia Anderson Mariah Jones Juan Rodriguez Jessica Reid Bateman Melissa Leung Ashley Gormley Jenna Massaro Sara Buchana Milke McGuire
Senior Director – Event Sales. Director – Ballpark Services. Director – Ballpark Operations. Director – Security. Assistant Director - Guest Experiences. Senior Manager – Ballpark Operations. Event Sales Acount Executive. Event Sales & Tour Coordinator Senior Coordinator - Guest Experience. Coordinator – Team Member Services.	Ryan van Maarth Alisia Anderson Mariah Jones Juan Rodriguez Jessica Reid Bateman Melissa Leung Ashley Gornlley Jenna Massaro Sara Buchanan Mike McGuire Ngoc Do
Senior Director – Event Sales. Director - Ballpark Services. Director - Ballpark Services. Director - Security . Assistant Director - Guest Experiences. Senior Manager - Ballpark Operations. Event Sales Account Executive Event Sales & Tour Coordinator Senior Coordinator - Guest Experience. Coordinator - Team Member Services.	Ryan van Maarth Allisia Anderson Mariah Jones Juan Rodriguez Jessica Reid Bateman Melissa Leung Ashley Gormley Jenna Massan Sara Buchanan Mike McGlurie Ngoc Do West Hatae
Senior Director – Event Sales. Director – Ballpark Services. Director – Ballpark Operations. Director – Security. Assistant Director - Guest Experiences. Senior Manager – Ballpark Operations. Event Sales Account Executive. Event Sales Account Executive. Event Sales Account Executive. Coordinator – Guest Experience. Coordinator – Team Member Services. Coordinator, Ballpark Operations. Coordinator, Ballpark Operations.	Ryan van Maarth Allisia Anderson Mariah Jones Juan Rodriguez Jessica Reid Bateman Melissa Leung Ashley Gormley Jenna Massaro Sara Buchanan Milke McGuire Ngoc Do West Hatae Devin Burns
Senior Director – Event Sales. Director – Ballpark Services. Director – Salipark Operations. Director – Security. Assistant Director - Guest Experiences Senior Manager – Ballpark Operations. Event Sales Account Executive. Event Sales & Tour Coordinator Senior Coordinator – Guest Experience. Coordinator – Team Member Services. Coordinator, Ballpark Operations. Coordinator, Ballpark Operations. Coordinator – Ballpark Services. Coordinator – Ballpark Services.	Ryan van Maarth Alisia Anderson Mariah Jones Juan Rodriguez Jessica Reid Bateman Melissa Leung Ashley Gornley Jenna Massaro Sara Buchanan Mike McGuirei Ngoc Do West Hatae Devin Burns Wendy Walz
Senior Director – Event Sales. Director – Ballpark Services. Director – Ballpark Operations. Director – Security Assistant Director - Guest Experiences. Senior Manager - Ballpark Operations. Event Sales A Coount Executive Event Sales & Tour Coordinator Senior Coordinator - Guest Experience. Coordinator – Team Member Services. Coordinator, Ballpark Operations. Coordinator - Ballpark Operations.	Ryan van Maarth Allisia Andresso Mariah Jones Juan Rodriguez Jessica Reid Batema Melissa Leung Ashley Gormley Jenna Massaro Sara Buchanan Mike McGuries Ngoc Do West Hatae Devin Burns Wendy Walz
Senior Director – Event Sales. Director – Ballpark Services. Director – Sellpark Operations. Director – Security. Assistant Director - Guest Experiences. Senior Manager – Ballpark Operations. Event Sales Account Executive. Event Sales Account Executive. Event Sales Account Executive. Event Sales Account Executive. Coordinator – Guest Experience. Coordinator – Team Member Services. Coordinator, Ballpark Operations. Coordinator, Ballpark Operations. Coordinator – Ballpark Services. Senior Manager – Security Head Groundskeeper.	Ryan van Maarth Alisia Anderson Mariah Jones Juan Rodriguez Jessica Reid Bateman Melissa Leung Ashley Gormley Jenna Massaro Sara Buchanan Mike McGuire Ngoc Do West Hatae Devin Burns Wendy Walz Erik Hackmann Bob Christofferson
Senior Director – Event Sales. Director – Ballpark Services. Director – Sallpark Operations. Director – Security. Assistant Director - Guest Experiences. Senior Manager – Ballpark Operations. Event Sales Account Executive. Event Sales & Tour Coordinator Senior Coordinator – Guest Experience. Coordinator – Team Member Services. Coordinator, Ballpark Operations. Coordinator, Ballpark Operations. Coordinator – Ballpark Services. Senior Manager – Security Head Groundskeeper. Assistant Head Groundskeeper.	Ryan van Maarth Alisia Anderson Mariah Jones Juan Rodriguez Jessica Reid Bateman Melissa Leung Ashley Gornley Jenan Massaro Sara Buchanan Mike McGurier Ngoc Do West Hatae Devin Burns Wendy Walz Erik Hackmann Bob Christofferson Tim Wilson
Senior Director – Event Sales. Director – Ballpark Services. Director – Selipark Operations. Director – Security Assistant Director – Guest Experiences. Senior Manager – Ballpark Operations. Event Sales Account Executive Event Sales & Tour Coordinator Senior Coordinator – Guest Experience. Coordinator – Team Member Services Coordinator, Ballpark Operations. Coordinator, Ballpark Operations. Coordinator – Ballpark Services Coordinator – Ballpark Operations. Coordinator – Ballpark Operations Coordinator – Ballpark Operations Coordinator – Sellpark Services Senior Manager – Security Head Groundskeeper Building Electricians	Ryan van Maarth Allisia Anderson Mariah Jones Juan Rodriguez Jessica Reid Bateman Melisias Leung Ashley Gormley Jenna Massaro Sara Buchanan Mike McGuirei Ngoc Do West Hatae Devin Burns Wendy Walz Erik Hackmann Bob Christofferson Tim Wilson Paul Fuller, Josh Dreyer, Steve Groshong
Senior Director – Event Sales. Director – Ballpark Services. Director – Sellpark Operations. Director – Security. Assistant Director - Guest Experiences. Senior Manager – Ballpark Operations. Event Sales Account Executive. Event Sales & Tour Coordinator Senior Coordinator - Guest Experience. Coordinator – Team Member Services. Coordinator – Ballpark Operations. Coordinator, Ballpark Operations. Coordinator – Ballpark Operations. Coordinator – Ballpark Services. Senior Manager – Security Head Groundskeeper. Assistant Head Groundskeeper Building Electricians.	Ryan van Maarth Alisia Anderson Mariah Jones Juan Rodriguez Jessica Reid Bateman Melissa Leung Ashley Gornlley Jenna Massaro Sara Buchanan Mike McGuirei Ngoc Do West Hatae Devin Burns Wendy Walz Erik Hackmann Bob Christofferson Tim Wilson Paul Fuller, Josh Dreyer, Steve Groshong Kenny Stanton, Jamie Whittaker
Senior Director – Event Sales. Director - Ballpark Services. Director - Ballpark Services. Director - Security . Assistant Director - Guest Experiences. Senior Manager - Ballpark Operations. Event Sales & Tour Coordinator Senior Coordinator - Guest Experience. Coordinator - Team Member Services. Coordinator - Ballpark Operations. Coordinator - Ballpark Services. Senior Manager – Security Head Groundskeeper. Assistant Head Groundskeeper Building Electricians Building Plumbers. Building Plainter	Ryan van Maarth Allisia Andress Mariah Jones Juan Rodriguez Jessica Reid Bateman Melissa Leung Ashley Gormley Jenna Massaro Sara Buchanan Mike McQuirei Ngoc Do West Hatae Devin Burns Wendy Walz Erik Hackmann Bob Christofferson Tim Wilson Paul Fuller, Josh Dreyer, Steve Groshong Kenny Stanton, Jamie Whittaker Shelton Schneider
Senior Director – Event Sales. Director – Ballpark Services. Director – Selipark Operations. Director – Security Assistant Director – Guest Experiences. Senior Manager – Ballpark Operations. Event Sales Account Executive Event Sales & Tour Coordinator Senior Coordinator – Guest Experience. Coordinator – Team Member Services. Coordinator, Ballpark Operations. Coordinator, Ballpark Operations. Coordinator, Ballpark Services Senior Manager – Security Head Groundskeeper. Assistant Head Groundskeeper Building Electricians Building Plumbers. Building Planter Boor Operations.	Ryan van Maarth Allisia Anderson Mariah Jones Juan Rodriguez Jessica Reid Bateman Melisias Leung Ashley Gormley Jenna Massaro Sara Buchanan Mike McGuire Ngoc Do West Hatae Devin Burns Wendy Walz Erik Hackmann Bob Christofferson Tim Wilson Paul Fuller, Josh Dreyer, Steve Groshong Kenny Stanton, Jamie Whittaker Shelton Schneider Vance Akres, Rob Wolford
Senior Director – Event Sales Director - Ballpark Services Director - Security Assistant Director - Guest Experiences Senior Manager - Ballpark Operations Event Sales Account Executive. Event Sales Account Executive. Event Sales & Tour Coordinator Senior Condinator - Guest Experience Coordinator - Team Member Services Coordinator - Ballpark Operations Coordinator, Ballpark Operations Coordinator, Ballpark Operations Coordinator, Ballpark Operations Coordinator - Ballpark Services Senior Manager - Security Head Groundskeeper Building Electricians Building Electricians Building Plumbers Building Painter Roof Operations Maintenance Specialists Chri	Ryan van Maarth Alisia Anderson Mariah Jones Juan Rodriguez Jessica Reid Bateman Melissa Leung Ashley Gornley Jenna Massaro Sara Buchanan Mike McGuirei Ngoc Do West Hatae Devin Burns Wendy Waiz Erik Hackmann Bob Christofferson Tim Wilson Paul Fuller, Josh Dreyer, Steve Groshong Kenny Stanton, Jamie Whittaker Shelton Schneider Shelton Schneider Wance Akres, Rob Wöldschest, Jeromey Campbell
Senior Director – Event Sales. Director – Ballpark Services. Director – Ballpark Operations. Director – Security Assistant Director – Guest Experiences. Senior Manager – Ballpark Operations. Event Sales & Tour Coordinator Senior Coordinator – Guest Experience. Coordinator – Team Member Services. Coordinator – Ballpark Operations. Coordinator – Ballpark Operations. Coordinator – Ballpark Operations. Coordinator – Ballpark Operations. Coordinator – Ballpark Services. Senior Manager – Security Head Groundskeeper. Assistant Head Groundskeeper Building Plumbers Building Plumbers Building Plainter Roof Operations. Chri- HVAC Technicians.	Ryan van Maarth Alisia Anderson Mariah Jones Juan Rodriguez Jessica Reid Bateman Melissa Leung Ashley Gornley Jenna Massaro Sara Buchanan Mike McGuire Ngoc Do West Hatae Devin Burns Wendy Walz Erik Hackmann Bob Christofferson Tim Wilson Paul Fuller, Josh Dreyer, Steve Groshong Kenny Stanton, Jamie Whittaker Shelton Schneider Shelton Schneider Shelton Schneider Steve Monson, Ron Patton, Ty Garceau, Trevor Anderson
Senior Director – Event Sales. Director – Ballpark Services. Director – Sellpark Services. Director – Security. Assistant Director - Guest Experiences. Senior Manager – Ballpark Operations. Event Sales Account Executive Event Sales Account Executive Event Sales & Tour Coordinator Senior Coordinator – Guest Experience. Coordinator – Team Member Services. Coordinator, Ballpark Operations. Coordinator, Ballpark Operations. Coordinator, Ballpark Services Senior Manager – Security Head Groundskeeper. Building Electricians. Building Electricians Building Plumbers. Building Plumbers. Building Planter Roof Operations. Maintenance Specialists. Chri-HVAC Technicians.	Ryan van Maarrh Alisia Anderson Mariah Jones Juan Rodriguez Jessica Reid Bateman Melissa Leung Ashley Gormley Jenna Massaro Sara Buchanan Mike McGuire Ngoc Do West Hatae Devin Burns Wendy Walz Erik Hackmann Bob Christofferson Tim Wilson Paul Fuller, Josh Dreyer, Steve Groshong Kenny Stanton, Jamie Whittaker Shelton Schneider Vance Akres, Rob Wolford S Corsi, Dave Randolph, Michael Winchester, Jeromey Campbell Steve Monson, Ron Patton, Ty Garceau, Trevor Anderson Christopher McCaniels
Senior Director – Event Sales. Director - Ballpark Services. Director - Ballpark Services. Director - Security Assistant Director - Guest Experiences. Senior Manager - Ballpark Operations. Event Sales Account Executive Event Sales & Tour Coordinator Senior Coordinator - Guest Experience. Coordinator - Team Member Services. Coordinator - Ballpark Operations. Coordinator - Ballpark Operations. Coordinator - Ballpark Operations. Coordinator - Ballpark Services. Senior Manager - Security Head Groundskeeper. Assistant Head Groundskeeper Building Electricians. Building Plumbers. Building Plumbers. Building Plambers. Building Plamber Maintenance Specialists Chri HVAC Technicians. Event Sallpark Severity Ballpark Security Chri HVAC Technicians.	Ryan van Maarth Alisia Anderson Mariah Jones Juan Rodriguez Jessica Reid Bateman Melissa Leung Ashley Gormley Jenna Massaro Sara Buchanan Mike McGuire Ngoc Do West Hatae Devin Burns Wendy Walz Erik Hackmann Bob Christofferson Tim Wilson Paul Fuller, Josh Dreyer, Steve Groshong Kenny Stanton, Jamie Whittaker Shelton Schneider Vance Akres, Rob Wolford S Corsi, Dave Randolph, Michael Winchester, Jeromey Campbell Steve Monson, Ron Patton, Ty Garceau, Trevor Anderson Christopher McDaniels Louis Newsom, Zac Price, Rick Sheridan, Bittary Tomlin, Charles Whites
Senior Director – Event Sales. Director – Ballpark Services. Director – Sellpark Services. Director – Security. Assistant Director - Guest Experiences. Senior Manager – Ballpark Operations. Event Sales Account Executive Event Sales Account Executive Event Sales & Tour Coordinator Senior Coordinator – Guest Experience. Coordinator – Team Member Services. Coordinator, Ballpark Operations. Coordinator, Ballpark Operations. Coordinator, Ballpark Services Senior Manager – Security Head Groundskeeper. Building Electricians. Building Electricians Building Plumbers. Building Plumbers. Building Planter Roof Operations. Maintenance Specialists. Chri-HVAC Technicians.	Ryan van Maarth Alisia Anderson Mariah Jones Juan Rodriguez Jessica Reid Bateman Melissa Leung Ashley Gornley Jenna Massaro Sara Buchanan Mike McGuire Ngoc Do West Hatae Devin Burns Wendy Waiz Erik Hackmann Bob Christofferson Tim Wilson Paul Fuller, Josh Dreyer, Steve Groshong Kenny Stanton, Jamie Whittaker Scheider Scheider Scheider Scheider Scheider Vance Akres, Rob Wolford S Corsi, Dave Randolph, Michael Winchester, Jeromey Campbell Steve Monson, Ron Patton, Ty Garceau, Trevor Anderson Christopher McDaniels Louis Newsom, Zac Price, Rick Sheridan, Brittary Tomlin, Charles White Andrew Jones

SALES

SALES	
Senior Vice President – Sales	Frances Traisma
Sales Business Analyst Sales Analyst	
Executive Administrative Assistant	Judy Vaugh
/ice President - Ticket Sales & Service	0 0 1
/ice President - Ticket Sales & Service	
Senior Manager – Business Development	Brett Breec
oriector - Group business Development Senior Manager - Business Development Senior Manager - Group Sales Sues Senior Manager - Group Event Sales Senior Manager - Premium Experience	Nicholette Collin
Senior Manager – Group Sales	Marc Mahone
Senior Manager – Premium Experience	
benior Manager - Season Ticket Sales	JP Rya
Sales & Retention Strategist	Ethan Drigota
Senior Account Managers - Client Services	Mike Aceto, Jill Dahlen, Chuck Vil
an Engagement Strategist. Senior Account Managers – Client Services. Fermium Sales. Season Ticket Sales. Kendra Griffin, Antho	asey Cochran, Max Manix, Mike Mendoli
Season Ticket SalesKendra Griffin, Antho	iny Marchetto, Chris Mueller, Erica Zemk Brady Miletic
roup Event Sales	dney Severson, Emily Wright, Ashton Zet Dague, Matthew Reinikka, Garrett William
Justomer Engagement Coordinator PARTNERSHIPS //ice President – Partnerships & Community Relations	laylor Marie Irobaug
/ice President – Partnerships & Community Relations	Joe Char
Account Executives.	Albert Jaimes, Tim Sexton, Kevin William
Joordinator - Client Services	Kylle Gacek, Sopnie Kuel
Administrative Assistant - Client Services	Melissa Wallad
LEGAL, GOVERNMENT & COMMUNITY A Executive Vice President & General Counsel	AFFAIRS
Executive vice President & General Courise	Melissa Robertso
COMMUNITY RELATIONS //ce President – Partnerships & Community Relations	Justin Flats
nce President - Partnersnips & Community Relations	Joe Chai
Manager - Community Programs Coordinator - Community Services Coordinator - Community and Client Services	Sean Grindle
Doordinator - Community Services	Demetrius Gra
Coordinator - Community and Client Services	
HIMAN DECOLOCES	Wickenzie Wilton
HUMAN RESOURCES Benior Vice President, People & Culture - Human Resources IR Director/Strategic HR Business Partner	Lisa Winst
HR Director/Strategic HR Business Partner	Brooke Sulliva
Director - Payroll	Ginger Oldha
Director - Payroll enior Manager - Project Management Manager - Workers Compensation and Liability	Iami ioms Therese Rayt
Benefits Manager	Tara Lindsa
Benefits Manager	Bailey Walth
Human Resources Analyst	Nichelle Merr
Executive Vice President - Chief Financial Officer	
Executive Vice President - Chief Financial Officer	Tim Kornega
/ice President - Finance	Greg Masse
/ault Manager/Sr Accountant	Terry Jemtegaa
Controller. Accounts Payable Supervisor	Monica Marmole
Accounts Payable Supervisor	Danny Cifal
Senior Accountant	
lice President – Information Services	David Cur
Director – Database and Applications Development	Justin Stolmeid
Solutions Architect/ManagerSenior Systems Administrator	Josh Wittmi
Software Architect	Can/ Prui
Senior Software Developer	Lyle Haz
Business Systems Developer	Dexter Glosterma Yezmin Rlı
Manager - Áudio & Video Engineering Database Development Analyst	Liza Teichl
rideo Maintenance Technician	Scott Thoma
1 Support Specialist	Davoritae Glerin, Jacob Hei
Senior Director – Procurement	Norma Can
PROCUREMENT Procurement Manager/Buyer	Casey Tage
rocurement Assistant Buyer	Austin Benso
Procurement Assistant	Jim Reh
>oo oo 1.000 ooutiliitiitii	RJ Sanche
Manager – Shipping & Receiving	Stoven Merels
Manager - Shipping & Receiving	Steveri Morale
Varehouse/Shipping & Receiving Assistant	Cole Linde
Varehouse/Shipping & Receiving Assistant	Cole Linde
Varehouse/Shipping & Heceiving Assistant MERCHANDISING Senior Director - Retail Operations WERCHANDISING	Julie McGillivra
Varenouse/Shipping & Hecerving Assistant MERCHANDISING Senior Director - Retail Operations West of the State of the Sta	Julie McGillivra
Varenouse/Shipping & Hecerving Assistant MERCHANDISING Senior Director - Retail Operations West of the State of the Sta	Julie McGillivra
Varenouse/Shipping & Hecerving Assistant MERCHANDISING Senior Director - Retail Operations West of the State of the Sta	Julie McGillivra
Warehouse/Shipping & Hecerving Assistant MERCHANDISING Senior Director - Retail Operations	Julie McGillivra
Warehouse/Shipping & Hecerving Assistant MERCHANDISING Senior Director - Retail Operations	Julie McGillivra
Marehouse/Shipping & Heceiving Assistant MERCHANDISING Senior Director — Retail Operations	
Warehouse/Shipping & Hecerving Assistant Senior Director - Retail Operations. Director - Retail Merchandising Director - Retail Stores. Senior Manager - Distribution Center. Jame Used & Memorabilia Manager/Senior Buyer - Hardgoods. Retail Marketing Manager/Buyer - Women's and Kids. Manager - Team Store. Managers - Team Store. Manager - Bram Store. Manager - TeMobile Park Team Store Assistant Manager - Distribution Center.	Julie McGillivrz Julie McGillivrz Renee Stey Mary Beeme Jordan Seib Shawn We Lindsay Lawsc Kelly Wals so Iwahashi, Rhys Stanley, Tashina Willar Sean Guine Derrick Cept
Marehouse/Shipping & Heceiving Assistant MERCHANDISING Senior Director - Retail Merchandising Director - Retail Merchandising Director - Retail Stores. Senior Manager - Distribution Center. Same Used & Memorabilia Manager/Senior Buyer - Hardgoods. Retail Marketing Manager/Senior Buyer - Hardgoods. Retail Manager - T-Mobile Park Team Store. Manager - T-Mobile Park Souvenirs. Assistant Manager - T-Mobile Park Souvenirs. Assistant Manager - Distribution Center. Merchandise Assistant.	Julie McGillivrz Julie McGillivrz Renee Stey Mary Beema Jordan Seibe Shawn We Lindsay Lawso Kelly Wals so Iwahashi, Rhys Stanley, Tashina Willar Sean Guine Derrick Cepp
Warehouse/Sinpping & Heceiving Assistant MERCHANDISING Senior Director - Retail Merchandising Director - Retail Merchandising Director - Retail Stores. Senior Manager - Distribution Center. Same Used & Memorabilia Manager/Senior Buyer - Hardgoods. - Heatil Marketing Manager/Buyer - Women's and Kids Manager - T-Mobile Park Team Store. Manager - T-Mobile Park Souvenirs Manager - Mobile Park Souvenirs Manager - Mobile Park Souvenirs Manager - Mobile Park Souvenirs Mob	Julie McGillivra Julie McGillivra Renee Stey Mary Beema Jordan Seibh Shawn We Lindsay Lawso Kelly Wals to Iwahashi, Rhys Stanley, Tashina Willan Derrick Cepp Trevor Weim Francesca Taporc
Merchandising A Heceiving Assistant MERCHANDISING Senior Director - Retail Merchandising Director - Retail Merchandising Director - Retail Stores. Senior Manager - Distribution Center. Same Used & Memorabilia Manager/Senior Buyer - Hardgoods. Retail Marketing Manager/Buyer - Women's and Kids Manager - T-Mobile Park Team Store. Manager - T-Mobile Park Souvenirs Assistant Manager - T-Mobile Park Souvenirs Assistant Manager - Distribution Center. Merchandise Assistant Ticket Services Ticket Services	Julie McGillivre Renee Stey Mary Beema Jordan Seibi Shawn We Lindsay Lawso Kelly Wals to lwahashi, Rhys Stanley, Tashina Willar Sean Guine Derrick Cepp Trevor Weim Francesca Taporo Malcolm Rog
Marehouse/Sinpping & Heceiving Assistant MERCHANDISING Senior Director - Retail Merchandising Director - Retail Merchandising Director - Retail Stores. Senior Manager - Distribution Center. Same Used & Memorabilia Manager/Senior Buyer - Hardgoods Retail Marketing Manager/Senior Women's and Kids - Manager - T-Mobile Park Team Store Manager - T-Mobile Park Souvenirs Manager - T-Mobile Park Souvenirs Mobile Park Souvenirs Mobi	
Marehouse/Shipping & Heceiving Assistant MERCHANDISING Senior Director - Retail Merchandising Director - Retail Merchandising Director - Retail Merchandising Director - Retail Stores. Senior Manager - Distribution Center. Same Used & Memorabilia Manager/Senior Buyer - Hardgoods. Retail Marketing Manager/Super - Women's and Kids Manager - T-Mobile Park Team Store. Manager - T-Mobile Park Souvenirs. Sasistant Manager - T-Mobile Park Souvenirs. Assistant Manager - Distribution Center. Merchandise Assistant In Certain Manager - Merchandise Assistant TICKET SERVICES TICKET SERVICES	Julie McGillivra Alenee Stey Mary Beema Jordan Seibe Shawn We Lindsay Lawso Kelly Wals to Iwahashi, Rhys Stanley, Tashina Willian Sean Guine Derrick Cepp Trevor Weime Francesca Taporc Malcolm Rog Jennifer Sweige Lincoln Leebe
Manager - Shipping & Receiving Shipping & Receiving Assistant Warehouse/Shipping & Receiving Assistant Warehouse/Shipping & Receiving Assistant Senior Director - Retail Operations Director - Retail Merchandising Director - Retail Stores Senior Manager - Distribution Center Game Used & Memorabilia Manager/Senior Buyer - Hardgoods Retail Marketing Manager/Buyer - Women's and Kids Manager - Thombolle Park Faram Store Manager - T-Mobile Park Souvenirs Manager - Manager - Distribution Center Merchandise Assistant Ticket Services Wice President - Ticket Operations & Event Services Director - Ticket Services Manager - Ticket Services Manager - Ticket Services Manager - Parking Operations Manager - Parking Operations Manager - Parking Operations	Julie McGillivra Renee Stey Mary Beema Jordan Seibe Shawn We Lindsay Lawso Kelly Wals to lwahashi, Rhys Stanley, Tashina Willian Sean Guine Derrick Cepp Trevor Weime Francesca Taporc Malcolm Rog Jennifer Sweige Linclon Loebe Bob Brunne Tracy Koletzky, Laurie Romer

FRONT OFFICE DIRECTORY (continued) MARKETING & COMMUNICATIONS

MAINETING & COMMON	
Senior Vice President – Marketing & Communications	
Vice President – Communications	
Vice President – Marketing	
Senior Director – Public Information	
Senior Director – Mariners Productions	
Director – Graphic Design	Carl Morton
Director - Marketing	
Team Photographer	
Senior Manager – Baseball Information	Kelly Munro
Senior Manager – Digital Marketing	Nathan Rauschenberg
Senior Manager – Marketing	Camden Finney
Senior Manager – Productions	Olav Nossum
Manager - Graphic Design	Katie Abram
Manager - Baseball Information	Ryan Hueter
Manager – Marketing	Tyler Thompson
Manager - Marketing	Eric Vaughn
Coordinator – Broadcasting/Marketing	Carissa Hunt
Coordinator – Digital Marketing	
Coordinator – Baseball Information	
Digital Content Specialist	Andy Menarchek
Digital Graphic Designer	Trevor Milless
Video Editor	Renae Weaver
Mascot Coordinator	
In-Game Social Media Coordinator	
Public Address Announcer	Tom Hutyler
Radio/TV Broadcasters	
Executive Producer/Engineer, Radio	Gary Hill Jr.
Television Director	Jim Armintrout

2019 PUBLIC RELATIONS DIRECTORY AMERICAN LEAGUE

Team	Contact	Area Code	Office	Direct
Baltimore	Kristen Hudak	410	547-6100	547-6159
	Jim Misudek	410	547-6100	547-6106
Boston	Kevin Gregg	617	226-6000	226-6759
	Abby Murphy	617	226-6000	226-6214
Chicago	Bob Beghtol	312	674-1000	674-5303
· ·	Ray Garcia	312	674-1000	674-5306
Cleveland	Bart Swain	216	420-4238	420-4386
	Court Berry-Tripp	216	420-4238	420-4391
Detroit	Ron Colangelo	313	471-2000	471-2024
	Chad Crunk	313	471-2000	471-2092
Houston	Gene Dias	713	259-8000	259-8985
	Steve Grande	713	259-8000	259-8990
Kansas City	Mike Swanson	816	921-9000	504-4713
•	Mike Cummings	816	921-9000	504-4368
Los Angeles	Tim Mead	714	940-2000	940-2003
9	Eric Kay	714	940-2000	940-2173
Minnesota	Dustin Morse	612	659-3400	659-3472
	Mitch Hestad	612	659-3400	659-3473
New York	Jason Zillo	718	579-4460	579-4515
	Michael Margolis	718	579-4460	579-4503
Oakland	Fernando Alcalá	510	638-4900	563-2236
	Mark Ling	510	638-4900	746-4418
SEATTLE	Tim Hevly	206	346-4000	346-4402
	Kelly Munro	206	346-4000	346-4401
	Ryan Hueter	206	346-4000	346-4403
	Alex Coffey	206	346-4000	346-4404
Tampa Bay	Dave Haller	727	825-3137	825-3485
, ,	Craig Vanderkam	727	825-3137	825-3473
Texas	John Blake	817	273-5203	273-5208
	Rich Rice	817	273-5203	273-5204
Toronto	Richard Griffin	416	341-1303	341-1691
	Ryan Brown	416	341-1303	341-1064
MLB	Pat Courtney	212	931-7800	931-7878
	Mike Teevan	212	931-7800	931-7879

NATIONAL LEAGUE

Team	Contact	Area Code	Office	Direct
Arizona	Josh Rawitch	602	462-6500	462-6746
Atlanta	Jonathan Kerber	404	522-7630	614-1379
Chicago	Peter Chase	773	404-2827	404-4021
Cincinnati	Rob Butcher	513	765-7000	765-7090
Colorado	Warren Miller	303	312-2325	312-2326
Florida	Jason Latimer	305	626-7400	480-1390
Los Angeles	Joe Jareck	323	224-1500	224-1549
Milwaukee	Mike Vassallo	414	902-4500	902-4473
New York	Harold Kaufman	718	507-6387	(504) 289-7372
Philadelphia	Greg Casterioto	215	463-6000	218-5297
Pittsburgh	Jim Trdinich	412	323-5000	325-4728
St. Louis	Brian Bartow	314	345-9600	345-9313
San Diego	Craig Hughner	619	795-5000	795-5261
San Francisco	Matt Chisholm	415	972-2000	972-2441
Washington	Kyle Brostowitz	202	640-7000	640-7439



OFFICERS



JOHN STANTON

Chairman & Managing Partner

John Stanton is the Mariners Chairman & Managing Partner. He was named Chairman on Aug. 19, 2016, and has served in that role since. Stanton joined the Mariners ownership group in December of 2000, and became a member of the Board of Directors in 2016.

Born in Seattle and raised in Bellevue, WA, Stanton is considered a wireless industry pioneer, co-founding three national wireless operators in the United States over the past four decades.

He is currently Chairman of the Trilogy Partnerships, a private investment firm, and also serves on the boards of the Microsoft Corporation and Costco Wholesale Corporation. He is Chairman of Year Up (a non-profit program for youth in Seattle), and a member of the board of the Institute for Health Metrics and Evaluation, after previously serving as chair (or co-chair) of the boards of Whitman College, the Business Partnership for Early Learning, the United Way of King County campaign, the Washington Roundtable and the Regional Transportation Commission.

John and his wife Terry Gillespie currently own interests in the Tacoma Rainiers (AAA Pacific Coast League) and in the Walla Walla Sweets and Yakima Pippins of the West Coast Collegiate Baseball League. He has been active in youth baseball in the area for over 15 years.

John earned a B.A. from Whitman College (Walla Walla, WA) and an MBA from Harvard Business School. John and Terry have two grown sons.



KEVIN MATHER

President & Chief Executive Officer

Kevin Mather was promoted to President & Chief Executive Officer of the Seattle Mariners on Nov. 9, 2017. He had served as the Mariners President and Chief Operating Officer since Feb. 1, 2014.

The Mariners Executive Vice Presidents and Sr. Vice Presidents report to Mather and form the senior leadership team for the organization.

Mather joined the Mariners in 1996 as the Vice President of Finance and Administration. He was promoted to Executive Vice President of Finance and Ballpark Operations in 1999.

Kevin has participated on a variety of Major League Baseball committees over the years. His committee appointments currently include Revenue Sharing Definitions Committee and the Audit Committee.

Prior to the Mariners, Mather worked for the Minnesota Twins from 1989-1996 where he served as Director and then Vice President of Finance. Before his career in baseball, Mather was with the Certified Public Accounting firm of Deloitte, Haskins & Sells for four years, and The Pohlad Companies of Minneapolis for one year.

Mather grew up listening to Bob Uecker as a Milwaukee Brewers fan in Madison, Wisconsin. He is a 1984 graduate of the University of Wisconsin where he received his B.A. degree in accounting and risk/insurance.

He is on the Executive Board of Junior Achievement of Washington. He is also the Chair of Seattle Children's Corporate Leadership Council and on the Seattle Children's Hospital and Research Foundation Board of Trustees. His hobbies include his family, golf and his two dogs.

He and his wife Shannon live in Issaquah and have three grown sons: J.P., David and Steven and two dogs, Dutch and Augustus.

OFFICERS (continued)



HOWARD LINCOLN

Chairman Emeritus

A key player in the formation of the ownership group that saved the Mariners for Seattle in 1992, Howard Lincoln served as Chairman and Chief Executive Officer from Sept. 27, 1999 to Aug. 19, 2016, when he was named Chairman Emeritus. His service was recognized with the Seattle Mariners Franchise Achievement Award in 2016. Lincoln continues as a member of the board of directors.

On Feb. 14, 2000 Lincoln retired from his position as chairman of Nintendo of America, Inc. to devote his full efforts to the Mariners. Lincoln joined Nintendo as its senior vice president and general counsel in January 1983. In February 1994, he

was elected to the board of Nintendo of America, Inc. and appointed chairman of the company.

Philanthropy plays an important role in Lincoln's life. In addition to his strong support of the Mariners Care Foundation, he is a former chairman of the Children's Hospital Foundation. He was the Campaign Chair of United Way of King County's 2003/04 Annual Campaign. Lincoln is a board member of The Washington Roundtable.

Lincoln is a graduate of the University of California at Berkeley, and holds a law degree from Boalt Hall, the University of California School of Law. Following graduation from law school, Lincoln served as a Lieutenant in the U.S. Navy Judge Advocate General's Corps from 1966 to 1970. He practiced law in Seattle from 1970 to 1983. He and his wife, Grace, reside on Mercer Island. Their son, Brad, and his wife, Kim, have two children: Ethan and Benjamin.



JOHN ELLIS Chairman Emeritus

A life-long resident of the Seattle area, John Ellis led the efforts to keep Major League Baseball in the Pacific Northwest. Upon transfer of the Mariners franchise to the new ownership group, Ellis became its first chairman and CEO, serving from June 29, 1992 until September 27, 1999, when he was named Chairman Emeritus. Ellis continues as a member of the Mariners Board of Directors.

During the seven full seasons of his tenure, the Mariners only finished below .500 once, while winning two Division titles and narrowly missing a third. Community and fan support improved enormously – attendance grew from 1,651,398

in 1992 to 3,507,975 in 2001. The greatest accomplishment under his leadership was the construction of our world-class ballpark, T-Mobile Park.

His service was recognized with the Seattle Mariners Franchise Achievement Award in 2016.

Ellis has served variously on the MLB Executive Council, the International, Ownership and Compensation & Finance Committee and he chaired the Baseball Endowment Limited Partnership (BELP) Committee.

John started his career as a lawyer with Perkins Coie in 1953 (where he is now of counsel). He then joined Puget Sound Power & Light Company (now Puget Sound Energy) in 1970, where he served variously as President, C.E.O. and Chairman until his retirement in 1993. During his utility career he served nationally as Chair of the Edison Electric Institute, and the Electric Power Research Institute.

Although a loyal Husky, he was also Chair of the Board of Regents of Washington State University and Seattle University, uniquely at the same time. He has 4 children and 8 grandchildren – all Mariners fans.

BASEBALL OPERATIONS



JERRY DIPOTO

Executive Vice President & General Manager, Baseball Operations

Jerry Dipoto (dih-POH-toe) was named as the ninth General Manager in Seattle Mariners history after being hired on Sept. 28, 2015.

In his three seasons in charge (2016-18), the Mariners have the 5th-most wins in the American League, trailing only Boston, Houston, Cleveland and New York.

This past off-season, Dipoto led a reimagining of the Mariners, making 8 trades in

a 6-week period between Nov. 8-Dec. 21 to acquire 16 players and position a younger, more athletic, deeper, more controllable roster for greater success in the future.

In 2018, Seattle won 89 games, its highest total in 15 seasons, and the team's 253 wins over the past three years is its highest total in a three-year span since 2001-2003.

In 2017, Jerry and his staff managed through a flood of injuries (22 different disabled list placements) and used 61 different players, including 40 pitchers (17 starters) while remaining relevant in the wild card race into the seasons final days despite having four of the projected five starting pitchers spend time on the DL.

Seattle Mariners GMs

Lou Gorman	1977-80
Dan O'Brien	1981-83
Hal Keller	1984-85
Dick Balderson	1986-88
Woody Woodward	1988-99
Pat Gillick	2000-03
Bill Bavasi	2004-08
Jack Zduriencik	2009-8/28/15
Jerry Dipoto	9/28/2015-

In his first months on the job in 2016, Dipoto completely remade the Mariners Major League roster, as well as revamping the Mariners Major League staff, scouting and player development departments.

The reshaping of the roster and minor league system resulted in the 2016 Mariners organization playing 927 total games (at all levels) and only one -- the final regular season game for the big league club -- not having playoff implications.

The Mariners were in the race through 161 games, and each of the seven minor league affiliates advanced to the postseason.

Prior to being hired by Seattle, Dipoto was working as a Special Assistant for the Boston Red Sox. He joined the Sox after resigning from his position as the Los Angeles Angels General Manager on July 1, 2015.

Dipoto was the Angels GM from Oct. 29, 2011-July 1, 2015, helping guide the club to the American League West title in 2014, finishing with the most wins (98) in the Majors. Notable acquisitions during his Angels tenure included trades for All-Stars Huston Street, Zack Greinke, David Freese and Hector Santiago, and the free agent signings of Albert Pujols (2011) and C.J. Wilson (2011).

In his 18th season as a baseball executive, Jerry got his start immediately after retiring as a player in 2001. He was a special assistant for the Colorado Rockies (2001-02), followed by two seasons working in the scouting department for the Boston Red Sox (2003-04). He returned to the Rockies as the Director of Player Personnel (2005) and then moved to the Arizona organization as Vice President of Player Personnel (2006-10) and was appointed the Diamondbacks interim General Manager on July 1, 2010. He spent the 2011 season as the D-Backs Sr. VP of Scouting and Player Development.

Dipoto appeared in 390 Major League games, all in relief, with the Indians (1993-94), New York Mets (1995-96) and Colorado Rockies (1997-2000). The right-handed pitcher compiled a career 27-24 record with 49 saves and a 4.05 ERA prior to retiring during spring training in 2001 with a bulging disc in his neck.

He was originally selected by the Cleveland Indians in the 3rd round of the 1989 June Draft out of Virginia Commonwealth University (Richmond, VA). Dipoto led the Rams to their first appearance in the NCAA Tournament in 1988 and remains in the top 10 in VCU history in several pitching categories. Dipoto played high school baseball at Toms River High School North in New Jersey.

Jerry and his wife, Tamie, reside in Mercer Island, WA. They have two daughters: Taylor (husband Andrew) and Jordan, and one son, Jonah.

JERRY DIPOTO CAREER TIMELINE

JERNY DIPOTO CAREEN TIMELINE
1989-1992Minor League Baseball with Cleveland Indians
1993-2000Played 8 MLB seasons with Cleveland (1993-94), New York-NL (1995-96), Colorado (1997-2000)
2001Rockies Special Assistant to the GM
2003-2004Red Sox Scouting Department
2005Rockies Director of Player Personnel
2006-2010Diamondbacks Vice President, Player Personnel
2010Diamondbacks Interim General Manager (July 1, 2010 - Sept. 21, 2010)
2011Diamondbacks Sr. Vice President, Scouting & Player Development
2011-2015Angels General Manager (Oct. 29, 2011 - July 1, 2015)
2015Red Sox Special Assistant
2015-currentMariners Executive Vice President & General Manager of Baseball Operations (hired Sept. 28, 2015)



JUSTIN HOLLANDER

Assistant General Manager, Baseball Operations

Justin Hollander is in his third full year with the Mariners, his first since being promoted to Assistant General Manager on Nov. 1, 2018. He was hired as the team's Director of Baseball Operations on September 23, 2016.

In his current role, Justin assists Jerry Dipoto in all aspects of education and strategic planning including player procurement, negotiation of Major League contracts and 40-man roster management. In addition, he provides oversight of the team's Minor League Free Agent process, Advance Scouting efforts, salary arbitration work and supervises the club's baseball operations staff.

Prior to joining the Mariners, Justin spent the previous nine seasons in the Los Angeles Angels front office, serving several different roles in the Angels baseball operations department.

He began his career with the Angels in January, 2008, as a player development & scouting assistant. In that role, he worked closely with department heads in several different aspects of baseball operations, including arbitration, research and advance scouting. He was promoted to Director, Baseball Operations in 2012 and served as the Director, Player Personnel in 2016.

A native of Dayton, OH, Hollander is a 2001 graduate of Ohio State University (B.S., business administration and marketing) and received his law degree from the University of San Diego in 2004.

Justin, and his wife Whitney, reside in Seattle with their son, Elliott and daughter, Lucy.



JOE BOHRINGER

Special Assistant to the General Manager

Joe Bohringer was named to his current position on Oct. 29, 2015. This season will be his 30th year in professional baseball.

He spent the previous four seasons (2012-2015) as the Chicago Cubs Director of Professional Scouting. Joe served as a pro scout for the Arizona Diamondbacks (2006-11) where he evaluated professional players at all levels and assisted with crosschecking amateur players for the Arizona drafts in 2009 & 2010. He previously spent five seasons as an area scouting supervisor for the Seattle Mariners from

2002-06, first in California and then in the upper Midwest. Before beginning his scouting career, he spent three seasons as Senior Manager of Player Development for the Los Angeles Dodgers (1998-2001). Prior to joining the Dodgers, Joe worked with minor league clubs in Buffalo, New York and Ottawa.

Joe graduated from the Massachusetts Institute of Technology in 1993 with a business degree from MIT's Sloan School of Management and began his baseball career with internships with the New York Yankees and Pittsburgh Pirates while a student at MIT.

He resides in Western Springs, IL, with his wife, Kathleen and daughter, Lauren.



ROGER HANSEN

Special Assistant to the General Manager

Roger Hansen was named to his current position on Sept. 12, 2011. Prior to his promotion, he spent the previous 18 years working in Mariners player development, and an additional three seasons as a player in the Mariners minor league system.

Hansen spent nine seasons (2003-2011) as the Mariners Catching Coordinator, overseeing catching throughout the Seattle minor league system.

He was the Mariners bullpen coach in 1992, spending the season as the youngest coach in the Majors. Roger returned to the Major League coaching staff on Aug. 9, 2010 and remained through the end of the 2010 season as the interim bench coach.

Roger spent the 1998-2001 seasons as the Major League catching instructor for the Orix Blue Wave organization in Japan.

Hansen originally signed as the Royals second-round selection in the 1980 June Draft, and spent the final three seasons of his professional career in the Mariners minor league system. In all, he played nearly 900 minor league games, and was a career .272 hitter.

Roger, his wife Lynn, and their two children reside in Stanwood, WA. He graduated from Rio Mesa High School in Camarillo, Calif., in 1980.



TOM McNAMARA

Special Assistant to the General Manager

The 2019 season is Tom McNamara's third as a Special Assistant to the GM. Tom was promoted to his new role on Sept. 2, 2016 and is responsible for continuing to scout amateur players in preparation for the June draft, but now also evaluates professional players and scouts players around the globe.

McNamara spent eight seasons as the Mariners Director of Amateur Scouting after being named to the position on November 10, 2008. McNamara oversaw eight Mariners drafts (2009-2016) that have produced 30 Major League players including

Kyle Seager (2009), James Paxton (2010), Mike Zunino & Edwin Diaz (2012) and Andrew Moore (2015).

McNamara was the recipient of the 2015 A.B. "Turk" Karam Award, as voted by New York city area scouts. McNamara was previously an Area Scout for the Mariners from 1994-2000, covering the Northeast. McNamara signed with the Mariners in 1988 as a non-drafted free agent and played one year in the Northwest League with the Bellingham Mariners.

Following his playing career, McNamara spent three years coaching baseball at Rockland Community College in Suffern, NY. McNamara has 24 years scouting experience. He spent three years working in Milwaukee – two years as an Area Scout (2001-02) and one year as the East Coast Supervisor (2008). McNamara also spent four years as a Professional Scout with the San Diego Padres. McNamara signed several Major League players including All-Star first baseman Prince Fielder.

In 1988, McNamara graduated from Dominican College in Blauvelt, NY with a Bachelor of Arts degree in Humanities. As a center fielder he set the NY State College record for most stolen bases in a season with 71 in 1988. He is a member of the Rockland Community College and Dominican College Athletic Hall of Fame. McNamara grew up in Pearl River, NY. He has one son, Martin, and currently resides in New York City.



TOM ALLISON

Vice President, Scouting

Tom Allison is in his seventh season with the Mariners, his fourth in his current role of overseeing all three branches of the Mariners scouting operation. Tom was originally hired as the Mariners Director of Professional Scouting on Sept. 26, 2012. Allison has over 23 years of scouting experience.

In his current role, Tom oversees all aspects of the Mariners scouting operation: Professional. Amateur and International.

Before joining the Mariners, Allison served as a Regional Crosschecker for the Boston Red Sox amateur scouting department (2011-2012). Prior to that, he was the Director of Scouting for the Arizona Diamondbacks (2007-10), where he oversaw several top draft classes, including the 2009 draft that was tabbed by *Baseball America* and ESPN.com as the No. 1 draft in MLB.

Allison's extensive scouting background also includes seven seasons as a Regional Crosschecker for the Milwaukee Brewers (2000-06), and 10 years in the New York Mets organization as an Area Scouting Supervisor (1996-99) and Assistant Scouting Director (1995-96).

Allison played and coached in the Mets minor league system from 1990-94.

Allison graduated from Chapman University (Orange, CA) with a BA in legal studies. He played college baseball at Loyola Marymount University, and was a member of the Lions squad that advanced to the 1986 College World Series. A Northwest native, Allison grew up in the Vancouver (WA) area. He currently resides in Phoenix, Ariz., with his wife, Katie, and children Lyndi and Teagan.



SCOTT HUNTER

Director, Amateur Scouting

Scott Hunter was promoted to Director, Amateur Scouting for the Mariners on Sept. 26, 2016. He oversaw his first draft in 2017.

Scott spent the previous three seasons (2014-2016) as the Mariners international cross checker. Overall, Hunter has over 24 seasons in professional baseball.

Prior to joining the Mariners, Hunter spent 10 seasons as a coach or scout in the New York Mets organization, including four years as a northeast regional scouting supervisor and crosschecker from 2009 - 2013. Hunter was a coach with A Brooklyn

in 2006 and rookie Gulf Coast League Mets in 2005. He also served as an area scout for the Mets in Delaware, Maryland, New Jersey, New York and Pennsylvania areas from 2004 - 2009.

After being named a USA Today All American as well as a Gatorade All American in 1993, Hunter was selected by the Los Angeles Dodgers in the 5th round of the 1993 MLB First-Year Player Draft out of Northeast High School (Philadelphia, PA). He played nine seasons in the minor leagues, primarily as an outfielder, from 1994 – 2002 in the Dodgers (1994-95), Mets (1995-99 & 2001-02), Expos (1999-2000), Indians (2000) and Orioles (2002) organizations.

Scott and his wife, Kari, have two sons, Cade and Grant.



ANDY McKAY

Director, Player Development

Andy McKay was named Director of Player Development on Oct. 21, 2015. He is responsible for overseeing all aspects of the Mariners minor league system, including roster management and skills development.

In 2016, his first season overseeing player development, the Mariners seven minor league affiliates combined for a 451-314 (.590) record, all seven advanced to the postseason and two (AA Jackson and AZL Mariners) claimed league titles.

McKay was the Peak Performance Coordinator for the Colorado Rockies minor league system from Sept. of 2012 until being hired by Seattle.

Prior to joining the Rockies, Andy was the Head Baseball Coach at Sacramento City College for 14 seasons (1999-2012). He compiled a record of 427-205-2 (.675) with 8 League Titles, and finished in the top-3 in the State of California 3 times, including 1 State Championship. He was the Assistant Coach at Sacramento City College from 1994-1998, after spending one season as a Player/Coach at the Univ. of Tampa in 1993. Tampa won the Division II National Title in his only season there.

McKay has also coached in the summers in the Cape Cod League and the Northwoods League.

Andy, a Sacramento native, is a graduate of Del Campo HS (Sacramento), Sacramento City College and Sacramento State University. He earned his MBA in Organizational Behavior Studies from Sacramento State in 1996.

In addition to coaching at Sacramento City College, McKay taught classes in PE and Business. McKay and his wife. Anne. have two children: Hank and Gabrielle.



JACK MOSIMANN

Director, Major League Operations

Jack Mosimann was promoted to Director, Major League Operations prior to the 2017 season.

Jack is responsible for serving as the liaison between the Major League team, manager, coaches and staff and the front office. He also oversees clubhouse operations, video operations and all aspects of the Major League team's travel.

Jack was the Mariners Player Development assistant from February, 2013, until being promoted to his current position. In 2016 the Mariners seven minor league affiliates combined for a 451-314 (.590) record, all seven advanced to the post-

season and two (AA Jackson and AZL Mariners) claimed league titles. He began his Mariners career in March, 2012, as the Clinton LumberKings' video coordinator.

A native of Lee's Summit, MO, Jack graduated from Kansas State University in 2011 with a B.A. in finance. He resides in Seattle.



JESSE SMITH

Director, Baseball Analytics

Jesse Smith was promoted to Director, Baseball Analytics prior to the 2017 season

In his current role, he is responsible for leading the Mariners baseball analytics group and providing data-driven information to assist with on-field strategy, player acquisition, development and scouting.

Jesse began his career with the Mariners as an intern in the baseball operations department in Feb., 2012. He was hired full-time as Baseball Operations Analyst in

Oct., 2012 and spent four years in that role prior to being promoted to Manager of Analytics in April, 2015. A Seattle native, Smith graduated from the University of Chicago in 2008. After spending 2009 working in the cognitive psychology research lab at the University of Chicago, he spent two years founding and running a concert promotion company based in Portland. OR. that operated in 20 cities.

He resides in Seattle.



FRANKIE THON JR.

Director, International Amateur Scouting

Frankie Thon Jr. was named Director, International Amateur Scouting for the Mariners on Sept. 26, 2018. He oversees all aspects of the Mariners international scouting operation.

Frankie spent the past two years (Oct. 2016-Sept. 2018) with the Los Angeles Angels as their Assistant International Director / International Cross Checker. His responsibilities included both scouting in Latin America and Asia and overseeing scouts working in five countries.

Prior to joining the Angels, he worked with the Arizona Diamondbacks for eight years. He began his scouting career in Jan. 2009 as the D-backs Ohio Valley area scout, before being promoted to South Florida & Puerto Rico area scout in October 2011. He was promoted again in October 2014 to Northeast/Mid-Atlantic Regional Cross Checker (overseeing 14 states), a position he held for a year prior to being promoted (in October 2015) to the role of Southeast Regional Cross Checker, where he supervised scouts in Florida, Georgia, Alabama, Mississippi, Louisiana and Tennessee. He held that position until joining the Angels.

Thon Jr. graduated from Villanova University with a BA in Psychology and a minor in Philosophy in 2004. He received a master's degree in Philosophy and Asian Religions from Florida International University in 2008. Thon Jr. is the son of longtime MLB scout Frankie Thon, who is currently scouting for Baltimore.



KEN GRIFFEY JR.

Special Consultant to the Franchise

Ken Griffey Jr., a 2016 inductee into the National Baseball Hall of Fame, was named Special Consultant to the Franchise in 2011. He assists in numerous areas of the Mariners operations including, but not limited to, Major League Baseball Operations, player development, minor league system, marketing, broadcasting and community relations.

Ken has always been active in the community. The Ken Griffey Jr. Family Foundation supports local, regional and national causes, including the Boys and Girls Clubs of America and the Children's Hospital in Seattle, Orlando, Cincinnata and elsewhere. He's on the National Board of Directors for the Boys and Girls Clubs of America, and has been hopping by a variety of causes.

Board of Directors for the Boys and Girls Clubs of America, and has been honored by a variety of causes for his personal support, including the Make-A-Wish Foundation and the Baseball Assistance Team (BAT). "Junior" was named on a then-record 99.3% (437 of 440) of ballots cast in his first year of eligibility for

the Hall of Fame. His election was announced on Jan. 6, 2015, and he was inducted on July 24, 2016. His No. 24 was retired at all levels of the Seattle organization in a pre-game ceremony on Aug. 8, 2016, the first number ever retired by the franchise. (Jackie Robinson's No. 42 has been retired by all of baseball).

Griffey was selected first overall in the June 1987 draft by the Mariners and less than two years later at

Griffey was selected first overall in the June 1987 draft by the Mariners and less than two years later, at age 19, he was in center field on Opening Night in 1989. He had a 22-year MLB career with the Mariners (1989-1999, 2009-2010), Cincinnati (2000-2008) and Chicago-AL (2008).

Griffey was elected to the Mariners Hall of Fame in 2013, and to the Reds Hall of Fame in 2014.

Griffey retired from baseball on June 2, 2010. Among his achievements: 1997 American League MVP (unanimous selection) and RBI leader; 13-time All-Star; 10-time Gold Glove winner; 7-time Silver Slugger winner; 4-time AL home run leader; 3-time MLB All-Star Home Run Derby champ; 630 career home runs. Ken is near the top in every offensive category in the Mariners record book.

In 1999, he was one of 30 players named to the All-Century Team, a roster of the greatest players at each position in the history of MLB.

Griffey resides in Orlando, FL, with his wife, Melissa and their three children: Trey, Taryn and Tevin. See full bio on page 174.

MARINERS TEAM PHYSICIANS

E. Edward Khalfayan, MD, Medical Director

Dr. Ed Khalfayan has been the Mariners Medical Director and Orthopedic Surgeon since 2006. He specializes in sports medicine and arthroscopic surgery. Dr. Khalfayan is a clinical instructor at the University of Washington School of Medicine and is an editorial reviewer for the American Journal of Sports Medicine. He is also the head team physician and has been an orthopedic surgeon for the NFL Seattle Seahawks since 1996. Dr. Khalfayan did his pre-medical education at Boston College, and graduated from St. Louis University School of Medicine.

Timothy Johnson, MD, Team Physician

Dr. Timothy Johnson joined the Mariners as team physician prior to the 2018 season. He is an internist affiliated with the Swedish Medical Group and UW Medicine/Harborview Medical Center. Dr. Johnson earned his medical degree from the University of Michigan and did his residency at the University of Washington.

EXECUTIVES



TIM KORNEGAY

Executive Vice President, Finance

Tim Kornegay is in his 24th season with the Mariners, his second since being promoted to Executive Vice President, Finance, on Jan. 12, 2018.

His responsibilities include managing the club's financial reporting, budgeting, banking, tax return and projections. Tim is responsible for the operations of the ticket office and parking garage, oversees the merchandising and procurement departments and now has the team's information services group reporting to him.

Kornegay was originally hired in February 1995 as the club's Director of Strategic Planning as the team planned to develop T-Mobile Park. He was promoted to Controller in 1997. Tim was promoted to Sr. Vice President, Finance in October, 2014 and to Vice President, Finance in 2004.

Prior to joining the Mariners, Tim worked as a manager in Cooper & Lybrand's Convention, Sports and Leisure practice. He was the controller for a private development company in Texas prior to that.

A native of St. Louis, MO, Tim graduated from the University of Illinois with a degree in accounting. He resides in Bellevue with his wife, Beth, and children, Ted and Jane.



FRED RIVERA

Executive Vice President, General Counsel

Fred Rivera joined the Mariners front office on March 20, 2017 as Executive Vice President & General Counsel.

He is responsible for overseeing all of the club's legal affairs, both in the baseball and business areas of the franchise, and he oversees government relations at the federal, state and local level and the Mariners relationship with its landlord, the Public Facilities District.

Beginning in November of 2017, he added oversight responsibility of the Mariners Human Resources and Community Relations departments.

Prior to joining the Mariners, Rivera spent most of the previous 19 years with the Perkins Coie law firm in Seattle, concluding his time with the firm as the Seattle Office Managing Partner. He has been recognized by his peers as one of the Best Lawyers in America.

Prior to joining Perkins Coie, Fred was a trial attorney with the US Department of Justice, Civil Rights Division in Washington, DC from 1993-98 and he was VP of Internal Investigations with Fannie Mae from 2006-2008.

Rivera, a native of the Los Angeles, CA, area graduated from Cal State Northridge in 1990, and also played baseball at Santa Monica College. He graduated Magna Cum Laude from the Gonzaga School of Law in 1993.

Fred is active in the Seattle community. He is currently a member of the Board of Directors and Chair-Elect for the United Way of King County, and on the Boards of the Downtown Seattle Association, ArtsFund and King County Bar Foundation. He previously served on the boards of the Martinez Foundation, The Rotary Boys & Girls Club and the South Puget Sound Housing Center and is a member of the Leadership Tomorrow class of 2006. Fred has also served in leadership positions with the Latino Bar Association of Washington and Hispanic National Bar Association.

A passionate baseball fan, he is part of the ownership group of the AAA Tacoma Rainiers and coaches for the Seattle Select youth baseball program. Fred lives in Seattle, and has two sons (Leo and Henry) and a daughter (Theresa).



RANDY ADAMACK

Senior Vice President, Special Advisor, Chairman & CEO

Randy Adamack has been with the Mariners for 42 of their 43 seasons. He was promoted to Senior Vice President, Special Advisor to the Chairman & CEO on Nov. 9, 2017. He reports directly to John Stanton and Kevin Mather and works on special projects, scheduling and a focus on the history of the franchise. He also serves on the board of *ROOT SPORTS* NW.

Randy served as Sr. Vice President of Communications from January 2013 to his last promotion after serving as Vice President of Communications since Sept. 1990.

Randy was honored with the Fishel Award for Public Relations Excellence in December 2005. The award goes to the "active, non-uniformed representative of Major League Baseball whose ethics, character, dedication, service, professionalism and humanitarianism best represent the standards propounded by Robert O. Fishel."

In 2001, Adamack organized the local efforts for Major League Baseball's All-Star Week in Seattle.

Adamack joined the Mariners in 1978 as Director of Public Relations and was promoted to Director of Marketing in 1983. In 1987, he was named Senior Director of Communications.

A native of Conneaut, OH, Randy served the Cleveland Indians as Director of Public Relations from 1975-78. Following his 1973 graduation from Wittenberg University in Springfield, OH, he attended the sports administration graduate program at Ohio University.

Adamack and his wife, Morgan, live in Seattle. He has a daughter, Elizabeth, and a son, Joe.

EXECUTIVES (continued)



TREVOR GOOBY

Senior Vice President, Ballpark Operations

Trevor Gooby was promoted to Sr. Vice President, Ballpark Operations on Nov. 9, 2017. He was hired as VP of Ballpark Operations on Oct. 4, 2016. Trevor oversees all T-Mobile Park maintenance, operations, and capital projects, as well as security, non-baseball events, game day staff, grounds keeping and the team's sustainability operations.

Gooby was previously the Pittsburgh Pirates Sr. Director of Operations in Florida and the Dominican Republic, after originally being hired by Pittsburgh in 2004 to oversee the team's Spring Training operations in Bradenton, FL. He began his

baseball career with the Los Angeles Dodgers, spending seven years as the GM of the Vero Beach Dodgers while overseeing baseball operations at Dodgertown.

A native of Ipswich, MA, Gooby received his B.Š. in Communication and Media Studies in 1998 from Emerson College. He and his wife, Christina, reside in Seattle. Trevor has three children: Devin, Ava and London.



KEVIN MARTINEZ

Senior Vice President, Marketing & Communications

Kevin Martinez is in his 28th season with the Mariners, his second since being promoted to Senior Vice President, Marketing & Communications on Nov. 9, 2017. He oversees the Mariners marketing and promotions activities, including brand-

ing, advertising, social media, digital content creation, research, in-park entertainment, fan experience and special events as well as directing the club's communications departments, including broadcasting, public information and baseball information.

Martinez spent 16 seasons as the Mariners Vice President of Marketing after being promoted in Dec. 2001. He was originally hired as the club's Promotions Manager in 1990 and was promoted to Director of Promotions in 1993. Kevin was the Boston Celtics Director of Promotions & Special Events from 1994-96; responsibilities included planning and executing promotions and marketing for the final season in Boston Garden and the Inaugural Season in the FleetCenter, now the TD Garden. Martinez returned to the Mariners in 1996 as Director of Marketing. Prior to joining the Mariners, Kevin worked for the ABC Television Network in New York.

A native of Edison, New Jersey, Martinez graduated from the S.I. Newhouse School of Public Communications at Syracuse University. Martinez resides in Seattle.



FRANCES TRAISMAN

Senior Vice President, Sales

Frances Traisman is in her 24th season with the Mariners, her second since being promoted to Senior Vice President, Sales on Nov. 9, 2017.

Traisman directs the Mariners partnerships department, including corporate sponsorship and radio sales, and oversees business development and revenue generation for the Mariners through tickets sales, including suite, premium, season and group tickets, customer retention and engagement and analytics.

Traisman began her career with the Mariners in January 1996 as a Sales Account Executive, and began selling premium seats for the new ballpark in 1998.

She was promoted to Director of Ticket Sales Administration in 2002, Sr. Director of Sales in 2004 and Vice President of Sales in Dec. 2007. Frances continues to play a key role in planning, development, sales and marketing of ballpark projects, including the Press Box Suite, the All-Star Club and The T-Mobile 'Pen, and works closely with Major League Baseball on online initiatives to enhance the fan experience.

A native of Saratoga Springs, NY, Traisman graduated from Hope College (Holland, MI) with a degree in English. She spent a year teaching in Hangzhou, China before moving to Washington, DC where she met her husband, Clifford. They reside in Seattle with their four children, Quinn, Leo, Ellis and Nora.

EXECUTIVES (continued)



LISA WINSBY

Senior Vice President, People and Culture

Lisa was promoted to Sr. Vice President, People and Culture on Dec. 20, 2018. She joined the Mariners as Vice President of Human Resources on Nov. 28, 2016. Winsby oversees all aspects of human resources management including strategy development and implementation, talent management and acquisition, learning and development, succession planning, employee relations, worker's compensation, total rewards, employee engagement and recognition, regulatory compliance and employee benefits, payroll and compensation administration for a

full-time staff of 450, including those working internationally.

Winsby previously spent 10 years leading the human resources function of the Bartell Drug Company, starting as a Director of Human Resources in 2006. She was promoted to Vice President, Human Resources in 2007 and was named Sr. Vice President, Human Resources in 2014. Prior to Bartells, Lisa spent 9 years with MTC, a federal contractor that provides academic, technical and social skills training and job placement to young adults.

A native of Sacramento, California, Winsby has a business degree from San Francisco State University and she earned an SPHR designation in 2004. Winsby resides in Bellevue, WA.



CORY CARBARY

Vice President, Ticket Sales and Service

Cory Carbary is in his 15th season with the Mariners, his first since being promoted to Vice President, Ticket Sales and Service in Dec. 2018.

Carbary oversees all aspects of the Mariners ticket sales operation, including season tickets, group and premium sales, strategy and fan engagement.

Cory was originally hired in Dec., 2004 as an Account Executive. He was promoted to Director, Ticket Sales in 2011 and Sr. Director, Ticket Sales in 2017.

Prior to joining the Mariners, Carbary spent four years (Jan. 2000 - Dec. 2004) as the Group Sales Manager for the AAA Tacoma Rainiers.

Carbary, a Mukilteo, Wash., native, graduated from Washington State University with a degree in Sport Management, Business. He resides in Snoqualmie, Wash., with his wife, Dani, daughter Rainey, and sons, Cobe, Alex and Gavin.



JOE CHARD

Vice President, Partnerships & Community Relations

Joe Chard is in his 29th season with the Mariners, his 18th since being promoted to Vice President of Partnerships & Community Relations in December 2001. Chard oversees the Mariners corporate sponsorship and radio sales, as well as all aspects of the Mariners community relations efforts.

Chard was originally hired as Director of Community Relations by the club in Sept. 1990. He was instrumental in establishing Mariners Care, the club's non-profit foundation, which has become a national model. Last season Mariners Care provided

over \$1 million to local charities, thousands of tickets to Mariners games and hundreds of personal visits by players to hospitals, schools and youth organizations throughout the Northwest. Joe was promoted to Director of Corporate Business in 1998, and to Director, Corporate Business & Community Relations in 2000.

Prior to joining the Mariners, Chard was Executive Director of the Cystic Fibrosis Foundation of Washington. A Seattle native, Chard graduated from Carroll College in Montana. He resides in Seahurst, Wash., with his wife, LisaJo. He has a daughter, AshLee, and a son, Creed.



DAVE CURRY

Vice President, Information Services

Dave Curry is in his 22nd season with the Mariners, his 12th since being promoted to Vice President, Information Services in December 2007. His responsibilities include overseeing all technology needs for the Mariners facilities, including computing networks, application development, PBX/IP phone systems, and the audio and video systems. Curry was originally hired in March 1998 as the club's Network Manager to help design and build T-Mobile Park's technology infrastructure as well as update the Mariners existing computer environment. He was promoted to Direc-

tor of Information Services in 2001 and to Senior Director in 2006.

Prior to joining the Mariners, Dave began his career with AccessOne as a network and sales engineer. A native of Seattle, Dave attended the University of Nevada Reno. He resides in Snoqualmie with his wife, Trina, and their two children: daughter Delaney and son Deklan.

EXECUTIVES (continued)



GREGG GREENE

Vice President, Marketing

Gregg Greene is in his 22nd season with the Mariners, his first since being promoted to Vice President, Marketing in Dec. 2018. Gregg is responsible for marketing, advertising, promotions, giveaways, game entertainment, web site, social media and other digital initiatives

Greene began his career with the Mariners as a part-time stadium DJ in 1995. He was marketing intern in 1997, and was hired as Marketing Coordinator in 1998 and promoted to Manager, Promotions in 2000 and Director, Promotions in 2001.

He was promoted to Director, Marketing in 2006 and to Sr. Director, Marketing in 2013.

Gregg has assisted Major League Baseball at nine All-Star Games and has, for the past nine years, taught a graduate-level Marketing & Communications course for the University of Washington's Intercollegiate Athletic Leadership program.

Greene is a native of Woodinville, WA. He received his BA in Communications & Political Science from the University of Washington in 1995 and his Master's, Business & Communications from Syracuse University in 1998. Greene resides in Seattle with his wife, Elisa, and their children Max and Sam.



TIM HEVLY

Vice President, Communications

Tim Hevly is in his 30th season with the Mariners, his second since being promoted to Vice President, Communications in Nov. 2017. Working in conjunction with the Baseball and Public Information departments Hevly oversees all aspects of public & media relations and contributes to the decisions made on internal and external communications issues.

Hevly was a seasonal intern with the Mariners in 1990-91, and was hired full time prior to the 1992 season as Public Relations Assistant. He was promoted to Assistant Director, Public Relations in 1995, and to Director, Baseball Information

in 1998. He was named Sr. Director of Baseball Information in Feb. 2011.

Hevly, winner of the 2013 Fishel Award, has contributed to the PR efforts for the opening of T-Mobile Park in July 1999, the 2001 All-Star Game, the 2012 & 2019 Mariners Opening Day in Japan and four Mariners postseason appearances. He was also part of the Japan-America All-Star Series in 2004.

Hevly is a Seattle native, graduating from Roosevelt High School. He received his B.A. in English from Whitman College (Walla Walla, WA) in 1988 and his M.S. in Athletic Administration from Seattle Pacific University in 1991. Hevly resides in Seattle with his wife, Kris.



GREG MASSEY

Vice President, Finance

Greg Massey is in his 22nd season with the Mariners, his third since being promoted to Vice President, Finance in Jan. 2017. Greg oversees the day-to-day operations of the finance department, as well as managing the Mariners insurance, treasury, external audit and accounting functions. He also monitors the teams diversified investment portfolio.

Massey was originally hired in 1998 as Assistant Controller and was promoted to Controller in 2004. Prior to joining the Mariners, Greg worked in public account-

ing and private business. Greg was a member of the Seattle Aquarium Board of Directors from 2009-15.

Massay was born in San Francisco, California, but moved to Washington in his tenns. He graduated

Massey was born in San Francisco, California, but moved to Washington in his teens. He graduated from Washington State University (B.A., Business Administration with an emphasis in Accounting) and is a Certified Public Accountant (CPA). Massey resides in Seattle.



MALCOLM ROGEL

Vice President, Ticket and Event Services

Malcolm Rogel is in his 21st season with the Mariners, his first since being promoted to Vice President, Ticket and Event Services in December, 2018.

Malcolm oversees the day-to-day operations of the ticket office, as well as managing the Mariners Garage and the team's relationship with Centerplate, T-Mobile Park's concessionaire. Rogel also works closely with the city staff in Peoria, Arizona, home to the Mariners Spring Training facility.

Rogel was originally hired in 1999 as the Box Office Manager. He was promoted to Director, Ticket & Parking Operations in Oct., 2007 and to Sr. Director, Ticket & Parking Operations in Jan., 2013.

Rogel is an Enumclaw, Wash., native. He graduated from Washington State University with a B.A. in Communications in 1998.

Malcolm and his wife, Joanne, reside in Bonney Lake, WA, with their children: Iris, Hudson and Carter.



THE MANAGER



SCOTT SERVAIS (29)

POSITION: Manager, former catcher

AGE: 51, turns 52 June 4 BORN: 6-4-67 in LaCrosse. WI

BATTED: Right THREW: Right

NAMED MANAGER: Oct. 23, 2015

2018:

- Mariners won 89 games, their highest total in 15 seasons.
- Forced to use 53 different players, including 32 pitchers, during season.
- Led team on a 35-15 tear from April 24-June 16 despite losing top set-up guy to injury during spring training and three-hole hitter to 80-game suspension on May 13.
- Kept team in contention for wild card berth into September.
- Won his 250th game as a Manager on Sept. 25 vs. Oakland.

MANAGING HIGHLIGHTS:

Mariners have won 253 games over Scott's three seasons (2016-2018), the team's highest three-year win total 2001-2003...253 since wins are the 5th-most wins in the American League in that span, trailing only Boston, Houston, Cleveland and New York...in 2017 Servais led Seattle to a 78-84 (.481) record in his second season as Mariners despite manager forced to use club-record 61 different players, including

SERV	'AIS' REC	CORD A	48	M	ANAG	ER
YEAR CLUB	LG LG	W	L	PCT	FINISH	
2016 SEAT	TLE AL	86	76	.531	2nd	
2017 SEAT	TLE AL	78	84	.481	tie-3rd	
2018 SEAT	TLE AL	89	73	.549	3rd	
MLB Totals		253	233	.521		
2016- 2012-2015 2006-2011 2005 2003-2004 1991-2001 1988-1991	SERVA SEATTLE MARINER LOS ANGELES ANGE TEXAS RANGERS COLORADO ROCKIES CHICAGO CUBS 4 MAJOR LEAGUE TI HOUSTON ASTROS	ELS Asst. GI Sr. Dire S Pro Sco Roving	er M, Sco ctor, P out Catchi	uting & layer D	Player Devel evelopment	opment

40 different pitchers...the Mariners led the Majors in one-run game winning percentage at .634 (26-15)...used 22 different rookies (2nd-most in club history) including 10 who made MLB debut...team placed 16 players on DL (22 total DL stints) resulting in 1,121 games missed...after setting Opening Day roster, club made 219 transactions involving the 40-man roster in the next 182 days...in 2016 led Seattle to a 86-76 (.531) record in his first season as a Major League manager...the Mariners improved their win total by 10 games over the 2015 club; was the 5th-largest improvement from 2015 to 2016 in the Major Leagues (Boston: 15, Cleveland: 13, Detroit and Washington: 12)...became the 5th manager in club history to lead the Mariners to a .500 or better record in his first year as skipper; joined Bob Melvin (93-69, 2003), Lloyd McClendon (87-75, 2014), Don Wakamatsu (85-77, 2009) and Lou Piniella (82-80, 1993)...had club in contention for a postseason berth until penultimate day of the regular season; finished 3.0 games back in wild card race despite going 16-8 in Seattle's final 24 games...led the Mariners to a 18-11 record in September/October, tied for the 3rd-best winning percentage in the Majors over the final four-plus weeks of the season...skippered the club to a 4.00 team ERA while setting a single-season club record for pitchers used (32), including 13 different starting pitchers, T7th-most in franchise history...was his first season as a manager at any level: named the 20th manager (17th full-time) in Mariners history on October 23, 2015.

COACHING/PLAYER DEVELOPMENT HIGHLIGHTS:

Prior to being hired as manager, spent 10 years (2006-2015) in high level player development positions, building and managing staffs, evaluating players, and coaching players at spring and during minor league regular season...spent four seasons (2012-2015) as Assistant General Manager, Scouting and Player Development with the Los Angeles Angels...was the Texas Rangers Sr. Director of Player Development from 2006-2011...during time in Texas, was also responsible for instructing catchers on Rangers Major League roster...worked as a pro scout for the Rockies in 2005...began coaching career as the Chicago Cubs Roving Catching Instructor in 2003 and 2004.

SERVAIS (continued)

PERSONAL: Scott Daniel Servais...pronounced 'service'...resides in Renton, WA...Scott and his wife, Jill, have three children: son Tyler and daughters Jacqueline and Victoria...Scott played college baseball at Creighton University (his head coach was former Cubs GM Jim Hendry) and was inducted into the Creighton Athletic Hall of Fame in 2003...was a member of Team USA, winning a Silver Medal in the Pan Am Games in 1987 and a Gold Medal in the 1988 Olympics (Seoul, South Korea)...earned USA Baseball's Alumni Award in 1994....was selected in the third round of the 1988 June Draft following his junior year of college...Scott is a native of Coon Valley, WI and graduated from Westby High School (WI) in 1985...was drafted by the New York Mets in the second round (scout: Terry Ryan) out of high school but did not sign.

PLAYING CAREER: Scott had an 11-year Major League playing career (1991-2001) with the Houston Astros (1991-95, 2001), Chicago Cubs (1995-98), San Francisco Giants (1999-2000) and Colorado Rockies (2000)...batted .245 with 130 doubles, 63 home runs and 319 RBI in 820 career MLB games...ranked among the top-three National League catchers in fielding percentage in three separate seasons (1996, 1997 & 1998).

SERVAIS' PLAYING RECORD

YEAR	CLUB	AVG	G	AB	R	Н	TB	2B	3B	HR	RBI	SH	SF	НВ	BB	S0	SB	CS	SLG	OBP
1989	Osceola	.268	46	153	16	41	56	9	0	2	23	0	5	2	16	35	0	2	.366	.335
	Columbus	.236	63	199	20	47	55	5	0	1	22	1	4	3	19	42	0	3	.276	.307
1990	Tucson	.218	89	303	37	66	98	11	3	5	37	3	4	4	18	61	0	0	.323	.267
1991	Tucson	.324	60	219	34	71	89	12	0	2	27	3	1	6	13	19	0	4	.406	.377
	HOUSTON	.162	16	37	0	6	9	3	0	0	6	1	0	0	4	8	0	0	.243	.244
1992	HOUSTON	.239	77	205	12	49	58	9	0	0	15	6	0	5	11	25	0	0	.283	.294
1993	HOUSTON	.244	85	258	24	63	107	11	0	11	32	3	3	5	22	45	0	0	.415	.313
1994	HOUSTON	.195	78	251	27	49	93	15	1	9	41	7	3	4	10	44	0	0	.371	.235
1995	HOUSTON	.225	28	89	7	20	33	10	0	1	12	1	1	1	9	15	0	1	.371	.300
	CHICAGO-NL	.286	52	175	31	50	98	12	0	12	35	1	2	2	23	37	2	1	.560	.371
1996	CHICAGO-NL	.265	129	445	42	118	171	20	0	11	63	3	7	14	30	75	0	2	.384	.327
1997	CHICAGO-NL	.260	122	385	36	100	139	21	0	6	45	7	3	6	24	56	0	1	.361	.311
1998	CHICAGO-NL	.222	113	325	35	72	110	15	1	7	36	3	1	5	26	51	1	0	.338	.289
1999	SAN FRANCISCO	.273	69	198	21	54	79	10	0	5	21	3	0	3	13	31	0	0	.399	.327
	Fresno #	.273	3	3	11	3	30	3	3	6	2	0	0	0	0	1	0	0	.545	.273
2000	COLORADO	.218	33	101	6	22	29	4	0	1	13	0	1	1	7	16	0	1	.287	.273
	Colorado Springs	# .292	20	65	7	19	32	2	1	3	12	1	0	1	4	8	0	1	.492	.343
	SAN FRANCISCO	.250	7	8	1	2	2	0	0	0	0	0	0	0	2	1	0	0	.250	.400
2001	HOUSTON	.375	11	16	1	6	6	0	0	0	0	0	0	0	2	3	0	0	.375	.444
Minor	Lg Totals	.260	281	942	125	247	360	42	7	19	123	8	14	16	70	166	0	10	.382	.428
ML To	tals	.245	820	2493	243	611	934	130	2	63	319	35	21	46	183	407	3	6	.375	.306

[#] MLB Rehab Assignment

DIVISION SERIES

2B 3B HR RBI SH SF YEAR CLUB, OPP AVG G AB TB HB BB SO SB CS SLG OBP 1998 CHI vs. ATL 0 0 0 .667 .667 2 0 0 0 0 0 0 0 0 .667 3

N	MARINERS MANAGERIA	AL MARKS	
Manager	Years	W-L	Pct
Darrell Johnson	1977-8/3/1980	226-362	.384
Maury Wills	8/4/1980-5/5/1981	26-56	.317
Rene Lachemann	5/6/1981-6/24/1983	140-180	.438
Del Crandall	6/25/1983-8/31/1984	93-131	.415
Chuck Cottier	9/1/1984-5/7/1986	98-119	.452
Marty Martinez	5/8/1986	0-1	.000
Dick Williams	5/9/1986-6/5/1988	159-192	.453
* Jim Snyder	6/6/1988-10/2/1988	45-60	.429
Jim Lefebvre	1989-91	233-253	.479
Bill Plummer	1992	64-98	.395
Lou Piniella	1993-2002	840-711	.542
Bob Melvin	2003-2004	156-168	.481
Mike Hargrove	2005-7/1/2007	192-210	.478
John McLaren	7/2/2007-6/19/2008	68-88	.436
Jim Riggleman	6/20/2008-9/28/2008	36-54	.400
Don Wakamatsu	2009-8/8/10	127-147	.464
* Daren Brown	8/9/2010-10/3/2010	19-31	.380
Eric Wedge	2011-2013	213-273	.438
Lloyd McClendon	2014-15	163-161	.503
Scott Servais	2016-	253-233	.521
* interim manager			

THE COACHES



MANNY ACTA (14)

POSITION: Bench Coach, former infielder

AGE: 50

BORN: 1-11-69 in San Pedro de Macoris. DR

THREW: Right **BATTED:** Right

PERSONAL: Manuel Elias Acta...resides in Madeira Beach, Florida, with wife Cindy...has two children: Jennifer and Leslie...graduated from San Esteban Episcopal School in San Pedro de Macoris...earned US Citizenship in

1999 (holds dual citizenship in US and Dominican Republic)...founded the impACTA Kids Foundation in November, 2007 which focuses on providing opportunities for children in the US and Dominican Republic by emphasizing the importance of education, health and athletics... inducted into Florida State League Hall of Fame Nov. 15, 2017.

MANAGING/COACHING CAREER:

In fourth season with the Mariners. and his second as bench coach... spent 2016-17 as third base coach...2019 is his 15th season as a big league coach or manager... also responsible for defensive infield positioning...worked as an analyst for ESPN and ESPN Deportes 2013-2015...Cleveland Indians manager from 2010-12, compiling a 215-266 mark...team improved from 69 wins to 80 wins in his second season despite having 11 different players their MLB debuts...was manager of Washington Nationals for two-and-a-half seasons 2007-July, 2009...second manager in

ACTA's COACHING & MANAGING CAREER

2018-	SEATTLE MARINERS	Bench Coach
2016-17	SEATTLE MARINERS	Third Base Coach
2010-12	CLEVELAND INDIANS	Manager
2007-09	WASHINGTON NATIONALS	Manager
2005-06	NEW YORK METS	Third Base Coach
2002-04	MONTREAL EXPOS	Third Base Coach
2001	New Orleans Zephyrs (AAA)	Coach
1998-2000	Kissimmee Cobras (A)	Manager
1997	Quad City River Bandits (A)	Manager
1993-96	Auburn Astros/Doubledays (A)	Manager
1992	Asheville Tourists (A)	Coach

		. ,				
YEAR	CLUB	LG	W	L	PCT	FINISH
1993	Auburn	NY Penn	30	46	.395	4th
1994	Auburn	NY Penn	45	31	.592	2nd
1995	Auburn	NY Penn	40	34	.541	2nd
1996	Auburn	NY Penn	37	39	.487	3rd
1997	Quad City	Midwest	59	75	.440	6th/2nd
1998	Kissimmee	Florida State	64	75	.466	4th/3rd
1999	Kissimmee	Florida State	71	66	.518	3rd/1st
2000	Kissimmee	Florida State	73	66	.525	3rd/2nd
2007	WASHINGTON	NL	73	89	.451	4th
2008	WASHINGTON	NL	59	102	.366	5th
2009	WASHINGTON	NL (1)	26	61	.296	5th
2010	CLEVELAND	AL	69	93	.426	4th
2011	CLEVELAND	AL	80	82	.494	2nd
2012	CLEVELAND	AL (2)	65	91	.417	4th
Minor I	eague Totals		419	492	.492	
MLB To	otals		372	518	.418	
1 Reliev	ed of duties July 13					

WASH franchise history (following Frank Robinson)...was 37 years old when hired, youngest manager in Majors...finished 6th in NL Manager of the Year voting his first season...prior to joining Nationals was New York Mets third base coach for two seasons (2005-2006)... began big league coaching career as Montreal Expos third base coach in 2002, a position he held through 2004...was a coach or manager in the Houston Astros minor league system for 10 seasons from 1992-2001...began managing career with four seasons (1993-96) in Auburn, compiling a 152-150 mark...moved to Quad City in 1997...spent three seasons (1998-2000) in Kissimmee, posting a 208-207 mark and winning a FSL title in 1999; was named FSL Manager of the Year in 1999...spent 2001 season as a coach at AAA New Orleans...has managed in the Dominican Winter League, and is currently GM of Licey.

PLAYING CAREER: Career spanned six seasons in the Houston Astros organization after being signed as an undrafted free agent infielder...best season was in 1988 with A Osceola in the Florida State League.

ACTA'S PLAYING RECORD

YEAR	CLUB	AVG	G	AB	R	Н	TB	2B	3B	HR	RBI	SH	SF	HB	BB	S0	SB	CS	SLG	OBP
1986	DSL Astros				S	TATIST	ICS NO	T AVA	ILAB	LE										
1987	Sarasota	.268	59	235	37	63	78	5	2	2	13	3	0	2	13	37	5	10	.332	.312
1988	Osceola	.255	107	333	32	85	101	10	3	0	40	6	4	2	24	62	10	9	.303	.306
1989	Osceola	.000	5	11	1	0	0	0	0	0	3	0	0	0	4	0	0	0	.000	.214
	Columbus	.130	36	77	8	10	15	2	0	1	9	1	0	2	5	15	1	0	.195	.202
1990	Osceola	.206	44	126	12	26	29	3	0	0	2	0	0	1	15	16	3	0	.230	.296
	Columbus	.239	41	109	15	26	33	4	0	1	10	1	0	1	5	23	0	1	.303	.278
1991	Burlington	.257	78	276	27	71	93	14	1	2	35	0	3	3	16	40	0	1	.337	.302
Minor	Lg Totals	.241	370	1167	132	281	349	38	6	6	109	11	7	11	81	197	19	21	.299	.295



JIM BROWER (38)

POSITION: Bullpen Coach, former pitcher

AGE: 46

BORN: 12-29-72 in Edina, MN

BATTED: Right THREW: Right

PERSONAL: James Robert Brower...resides in Deephaven, MN, with wife Jessica and daughter Landry...played in 1985 Little League World Series with East Tonka Little League...graduated from Minnetonka High School

in 1991 where he played baseball, basketball & football... selected in the 56th round of the 1991 Draft by Pittsburgh Pirates but did not sign...attended the University of Minnesota; was All-Big-10 in 1994 and won Dave Winfield Award as Gophers top

BROWER'S COACHING CAREER

2019 SEATTLE MARINERS 2016-17 Chicago Cubs 2013-15 NW Arkansas (AA) 2011-2012 Kane County (A)

ERS Bullpen Coach
ERS Assistant Coach
Minor League Pitching Coordinator
Pitching Coach
Pitching Coach


pitcher...selected by Texas in 6th round of 1994 Draft.

MANAGING/COACHING CAREER: Begins his second season as a Major League coach, his first as the bullpen coach...was assistant coach in 2018...spent previous two seasons as the Chicago Cubs minor league pitching coordinator...was pitching coach for AA NW Arkansas (the Royals AA affiliate) from 2013 - 2015...began his pro coaching career as the pitching coach with single-A Kane County in 2011 and 2012.

PLAYING CAREER: Appeared in parts of 9 Major League seasons with Cleveland (1999-2000), Cincinnati (2001-2002), Montreal (2002), San Francisco (2003-2005), Atlanta (2005), Baltimore (2006), San Diego (2006) and New York-AL (2007)...appeared in Division Series in 2003 (w/SF: 2 G, 0-0, 6.00) and 2005 (w/ATL: 3G, 0-0, 0.00)...pitched in Japan's Central League with the Hiroshima Carp in 2008...appeared in 18 games in the Independent Leagues in 2009 before finishing his career pitching in Italy in 2010...compiled an overall Major League record of 33-32 with 5 saves in 354 games, including 28 starts.

BROWER'S PLAYING RECORD

Year	Team	W-L	ERA	G	GS	CG	Sh0	SV	INN	Н	R	ER	HR	НВ	ВВ	S0	WP	BK
1994	Hudson Valley	2-1	3.20	4	4	- 1	0	0	19.2	14	10	7	0	0	6	15	0	1
	Charleston	7-3	1.72	12	12	3	2	0	78.2	52	18	15	2	0	26	84	6	0
1995	Charlotte	7-10	3.89	27	27	2	1	0	173.2	170	93	75	16	8	62	110	11	0
1996	Charlotte	9-8	3.79	23	21	2	0	0	145.0	148	67	61	11	0	40	86	7	2
	Tulsa	3-2	3.78	5	5	1	1	0	33.1	35	16	14	4	0	10	16	1	0
1997	Tulsa	5-12	5.21	23	23	1	0	0	140.0	156	99	81	13	0	42	103	15	1
	Oklahoma City	2-1	7.23	4	3	0	0	0	18.2	30	17	15	3	0	8	7	3	0
1998	Akron	13-5	3.01	23	23	2	2	0	155.2	142	60	52	9	7	38	91	5	0
1999	Buffalo	11-11	4.72	27	27	0	0	0	160.0	164	101	84	23	8	59	76	9	2
	CLEVELAND	3-1	4.56	9	2	0	0	0	25.2	27	13	13	8	1	10	18	0	0
2000	Buffalo	9-4	3.11	16	15	1	0	0	101.1	99	41	35	7	3	24	68	2	0
2000	CLEVELAND	2-3	6.24	17	11	0	0	0	62.0	80	45	43	11	2	31	32	3	0
2001	Louisville	1-0	4.09	2	2	0	0	0	11.0	12	5	5	1	1	2	11	0	0
	CINCINNATI	7-10	3.97	46	10	0	0	- 1	129.1	119	65	57	17	5	60	94	5	1
2002	CINCINNATI	2-0	3.89	22	0	0	0	0	39.1	38	18	17	2	0	10	24	0	0
	MONTREAL	1-2	4.83	30	0	0	0	0	41.0	39	22	22	5	4	22	33	1	0
2003	SAN FRANCISC	0 8-5	3.96	51	5	0	0	2	100.0	90	48	44	8	1	39	65	4	0
2004	SAN FRANCISC	0 7-7	3.29	89	0	0	0	1	93.0	90	42	34	6	4	36	63	10	0
2005	Richmond	0-1	2.25	4	0	0	0	1	4.0	1	1	1	0	0	2	1	0	0
	SAN FRANCISC	0 2-1	6.53	32	0	0	0	1	30.1	40	22	22	5	2	15	25	2	0
	ATLANTA	1-2	4.20	37	0	0	0	0	30.0	33	14	14	6	3	17	28	2	0
2006	Portland	5-2	4.98	24	0	0	0	1	34.1	37	21	19	5	0	18	28	1	1
	Albuguerque	0-1	3.93	15	0	0	0	0	18.1	20	9	8	3	0	3	13	2	0
2006	BALTÍMORE	0-1	13.86	12	0	0	0	0	12.1	21	19	19	1	3	13	9	2	0
	SAN DIEGO	0-0	9.39	6	0	0	0	0	7.2	11	8	8	1	2	1	5	0	0
2007	Indianapolis	1-0	3.68	6	0	0	0	1	7.1	9	3	3	0	0	2	4	0	0
	Scranton/W-B	4-2	2.27	38	0	0	0	21	47.2	44	12	12	2	0	13	45	2	0
	NEW YORK-AL	0-0	13.50	3	0	0	0	0	3.1	8	7	5	0	1	2	1	0	0
2008	Hiroshima	0-2	3.98	21	0	0	0	0	20.1	26	9	9	0	0	8	13	4	0
	Louisville	0-1	2.88	17	0	0	0	2	25.0	27	13	8	1	0	11	28	2	0
	Round Rock	0-0	0.00	2	0	0	0	1	3.0	4	3	0	0	0	0	5	0	0
	lowa	2-1	4.26	17	0	0	0	5	19.0	25	11	9	2	0	11	11	1	0
2009	Long Island	0-0	0.00	7	0	0	0	1	8.0	5	1	0	0	0	3	5	1	0
	St. Paul	0-0	3.77	11	0	0	0	3	14.1	16	11	6	0	0	6	9	2	0
2010	RMI	8-4	2.38	14	14	1	1	0	83.1	59	29	22	2	5	25	68	1	0
	Lg. Totals	81-65	3.80	289	162	13	6	32	1195.2	1189	600	504	102	27	377	802	67	7
	League Totals	0-2	3.98	21	0	0	0	0	20.1	26	9	9	0	0	8	13	4	0
ML TO	TALS	33-32	4.67	354	28	0	0	5	574.0	596	323	298	70	28	256	397	29	1



PAUL DAVIS (28)

POSITION: Pitching Coach, former pitcher

AGE: 54, turns 55 May 12 **BORN:** 5-12-64 in Orlando, FL

BATTED: Right THREW: Right

PERSONAL: Paul A. Davis...resides in Omaha, NE, with wife Martha; they have two children Nick and Jake...graduated from Osceola High School in Kissimmee, FL in 1981, where he played baseball for three seasons...played at Valencia Community College (Orlando, FL)

in 1983 prior to transferring to Creighton (B.A. Psychology '85), where he played two seasons (1984-85)...also has B.S. in History Education from Peru State College (2004) and a M.Ed. in Educational Administration from the University of Nebraska-Lincoln (2004)

...completed advanced course work in Leadership Studies at University of Nebraska-Lincoln through 2007, lacking only a dissertation for his doctoral (PhD) degree...taught college courses for many years, including working as an adjunct professor in Athletic Coaching at the University of Nebraska (2005-2012), teaching Psychology at Iowa

DAVIS'S COACHING CAREER 2019 SEATTLE MARINERS Pitching Coach Manager, Pitching Analytics 2018 St Louis Cardinals 2016-17 Assistant Pitching Coordinator St. Louis Cardinals 2015 St. Louis Cardinals Rehab Pitching Coach 2014 Johnson City (R) Pitching Coach / Coordinator, Pitching Analytics 2013 Johnson City (R) Pitching Coach

Western Community College (2005-2011) and Sports Management at Nebraska Wesleyan University (2007-2009).

COACHING CAREER: Begins his first season as a ML coach, and his first in the Seattle organization...spent the past six seasons with the St. Louis Cardinals, taking on increasing responsibility in their minor league system...was the Cardinals Manager of Pitching Analytics in 2018, working to assist pitchers at all levels of the Cardinals organization... spent 2016-17 as the Assistant Pitching Coordinator for the Cardinals minor league system after spending 2015 season as Rehab pitching coach...began his pro coaching career in 2013, working with the Cardinals Advanced Rookie team (Johnson City) as the pitching coach; returned to that role in 2014, but added responsibilities as the Coordinator of Pitching Analytics...prior to the Cardinals had a varied baseball background, working as the head coach at Dana College (Blair, NE) from 1995-1999 as well as for the Omaha Indians college summer team in 1998...in 5 seasons at Dana, Davis was twice named Nebraska-Iowa Athletic Conference Coach-of-the-Year and led the Vikings to a schoolrecord 32 wins and a conference championship in 1996 at the NAIA level...has experience as a high school and American Legion coach...scouting background includes his work as Cardinals Pitching Mechanics Team Leader 2014-2018, and spent four seasons as a consultant for Phillies scouting department...worked with Mets area scout as a "bird-dog" scout for two seasons.

HOW TO FIGURE

Batting Average — Divide the total number of hits collected by a player by the total number of at bats. Example: Player A is 12-of-40 or .300.


Slugging Percentage — Divide the number of total bases by the total number of at bats. Example: Player A's 12 hits include six singles (6), one double (2), two triples (6) and three home runs (12) for a total of 26 total bases in 40 at bats and a .650 slugging percentage.

On-Base Percentage — Divide the total of hits, walks and hit by pitch by the total of at bats, all bases on balls, hit by pitch and sacrifice flies.

Earned Run Average — The total number of earned runs allowed by a pitcher is divided by the total number of innings pitched and then multiplied by nine for his per-game average. Example: Pitcher B has allowed 12 earned runs in 45 innings of work for a 2.40 ERA.

Fielding Percentage — The sum of putouts and assists is divided by the sum of putouts, assists and errors. Example: Player C has made 16 putouts and 24 assists and two errors. That's 40 putouts and assists divided by 42 chances for a fielding average of .952.

Magic Number — Determine the number of games yet to be played by the division leader, add one, then subtract the number of games ahead in the loss column of the standings from the closest opponent.



PERRY HILL (6)

POSITION: First Base / Infield Coach, former infielder

AGE: 66, turns 67 March 19 **BORN:** 3-19-52 in Salina, KS

BATTED: Right THREW: Right

PERSONAL: Perry Wendell Hill...resides in Rochester Hills, Ml...was inducted into the Paris (TX) Junior College Hall of Fame in 2014, the Hurst/Euless/Bedford (TX) Hall of Fame (hometown school district) in Feb. 2002 and Clarinda (IA) Hall of Fame in Nov. 2002...lettered three

times in baseball at L.D. Bell High School in Hurst, TX...attended Univ. of Texas - Pan American in Edinburg, TX, for two years; hit .351 and was team captain in 1974...spent previous two seasons Paris Junior College (TX) and earned all-conference honors both years...in 2002, directed and produced a DVD entitled "Ultimate Infield", an instructional video on the fundamentals of fielding.

COACHING CAREER: In his first season as the Mariners first base & infield coach, but

his 24th year as a big league coach and 33 years in pro ball, overall... in his pro career, he has coached Rawlings® Gold Glove winners at all four (1B, 2B, SS, 3B) infield positions...has led three different teams to league-best fielding percentage marks: Miami (.988 in 2017), Pittsburgh (.988 in 2009) and Detroit (.985 in 1997)...immediately prior to joining Seattle, spent the last 6 years with the Miami Marlins as the club's Major League Infield and First Base Coach...the Marlins eight best fielding percentage seasons came while Hill was coaching... oversaw Dee Gordon's transition to

HILL	3 5 CUF	CHING CAREER
2019-	SEATTLE MARINE	RS First Base/Infield Coach
2013-2018	MIAMI MARLINS	First Base/Infield Coach
2011	FLORIDA MARLINS	Infield Coach
2009	PITTSBURGH PIRAT	TES Infield Coach
2002-2006	FLORIDA MARLINS	First Base/Infield Coach
2000-2001	MONTREAL EXPOS	First Base/Infield Coach
1997-1999	DETROIT TIGERS	Third Base/Infield Coach
1996	Texas Rangers	Infield Instructor /
		Coordinator of Minor League Instruction
7/16-10/1/95	TEXAS RANGERS	First Base Coach
4/6-7/15/95	Texas Rangers	Infield Instructor /
		Coordinator of Minor League Instruction
1992-1994	TEXAS RANGERS	First Base/Infield Coach
1987-1992	Texas Rangers	Roving Infield Instructor /
		Coordinator of Minor League Instruction
1985-1986	Daytona Beach (A)	Assistant Coach
1984	Tri-Cities (A)	Coach

HILLS'S COACHING CADEED

second base in 2015; Gordon won Gold Glove...in 2017, he was named Infield Coach of the Year by the MLB Network as Marlins fewest errors in MLB...in 2016 Marlins infielders

went 26 consecutive games (May 29-June 30) without an error, a MLB record...in addition to Miami, Hill has been a Major League coach with Texas (1992-94, 1995), Detroit (1997-99), Montreal (2000-2001) and Pittsburgh (2009)...under Hill in 2009 Pittsburgh led all MLB teams in fielding percentage (.988) and made fewest errors

MAJOR LEA	GUE GOLD	GLOVE
WINNERS U	INDER PERF	RY HILL
PLAYER (POSITION)	TEAM	YEAR
DEE GORDON (2B)	MIAMI	2015
LUIS CASTILLO (2B)	FLORIDA	2005
MIKE LOWELL (3B)	FLORIDA	2005
LUIS CASTILLO (2B0	FLORIDA	2004
LUIS CASTILLO (2B0	FLORIDA	2003
DEREK LEE (1B)	FLORIDA	2003

MONTREAL

(73) among all teams...the 1997 Tigers are only team in MLB history to go from last (in '96) to first (in '97) in fielding percentage in Hill's first year...spent 13 seasons in the Texas Rangers organization, including all or parts of four seasons in the big leagues, and six seasons as the Rangers Coordinator of Minor League Instruction...made two trips to Japan following 1993 season to work with Chunichi Dragons of Japanese Central League...also worked with club in their January 1995 camp in Arizona.

ORLANDO CABRERA (SS)

PLAYING CAREER: Hill played six seasons of professional baseball, spending the 1976 season with Rio Grande of the Gulf States League, and the 1977-81 seasons in the Mexican Sonora League...signed as a shortstop by Rio Grande in the Gulf States League in May 1, 1976; played one season batting .200 with 2 home runs and 18 RBI...played in 622 games in Mexico before retiring as a player, hitting .257 with 8 home runs and 228 RBI.

HILL'S PLAYING RECORD

YEAR CLUB	AVG	G	AB	R	Н	TB	2B	3B	HR	RBI	SH	SF	HB	BB	SO	SB	CS	SLG	OBP
1976 Rio Grande	.200	57	180	25	36	49	7	0	2	18	6	0	2	32	49	3	-	.272	.327



TIM LAKER (21)

POSITION: Hitting Coach, former catcher

AGE: 49

BORN: 11-27-69 in Encino, CA

BATTED: Right THREW: Right

PERSONAL: Timothy John Laker...resides in Simi Valley, CA, with wife Ginger, and son, Brando...graduated from Simi Valley High School... selected by the Kansas City Royals in the 49th round of the 1987 MLB June Amateur Draft but did not sign...attended Oxnard (CA)

Community College...selected by the Montreal Expos in the 6th round of the 1988 Draft.

MANAGING/COACHING **CAREER:** In his first season as the Mariners hitting coach, and his third season as a big league coach, overall... spent the past two seasons (2017-18) as the Diamondbacks assistant hitting coach...prior to joining Arizona, spent 10 seasons as a minor league coach in various roles with the Indians, Mariners and White Sox organizations...spent the 2016 season as the hitting coach for AA Akron (Cleveland)...from 2011-15, served in multiple roles with Chicago-AL: hitting coach with AAA Charlotte (2011), minor league hitting coordinator (2012-14) and minor

	NAGING (•
2017-18 ARIZOI 2016 Akron 2015 Chicag 2012-14 Chicag 2011 Charlo 2010 West T 2008-09 Clevels	LE MARINERS IA DIAMONDBACKS (AA) O White Sox O White Sox te (AAA) enn (AA) ind Indians ing Valley (short-A)	Hitting (Hitting (Hitting (Hitting (Hitting (Manage Catchin Manage	tting (Coach nstru Coord Coach er g coo	Coach 1 ctor inator	
YEAR CLUB	LG	W	L	PCT	FINISH
2010 West Tenn (A) Southern	73	66	.525	*2nd
2007 Mahoning V	alley New York-Penn	37	37	.500	2nd
*Lost semi-finals 3 gam	es to 1 to Tennessee				

LAKER'S COACHING &

league hitting instructor (2015)...managed AA West Tennessee (Seattle) to a 73-66 record and an appearance in the Southern League playoffs in 2010... began his coaching career with Cleveland, spending the 2007 season as the manager of short-season A Mahoning Valley and the 2008-09 seasons as the Indians minor league catching coordinator.

PLAYING CAREER: Was a catcher for parts of 11 Major League seasons with Montreal (1992-95), Baltimore (1997), Tampa Bay (1998, 2005), Pittsburgh (1998-99) and Cleveland (2001-04, '06).

LAKER'S PLAYING RECORD

YEAR	CLUB	AVG	G	AB	R	Н	TB	2B	3B	HR	RBI	SH	SF	НВ	BB	S0	SB	CS	SLG	OBP
1988	Jamestown	.224	47	152	14	34	43	9	0	0	17	2	1	0	8	30	2	1	.283	.261
1989	Rockford	.229	14	48	4	11	14	- 1	- 1	0	4	0	0	0	3	6	1	0	.292	.275
	Jamestown	.222	58	216	25	48	65	9	1	2	24	0	3	2	16	40	8	4	.301	.278
1990	Rockford	.221	120	425	46	94	139	18	3	7	57	1	8	1	32	83	7	2	.327	.273
	West Palm	.000	2	3	0	0	0	0	0	0	0	0	0	0	0	1	0	0	.000	.000
1991	West Palm	.231	100	333	35	77	111	15	2	5	33	0	4	2	22	51	10	3	.333	.280
	Harrisburg	.286	11	35	4	10	14	1	0	1	5	0	0	1	2	5	0	1	.400	.342
1992	Harrisburg	.242	117	409	55	99	169	19	3	15	68	0	5	5	39	89	3	1	.413	.312
	MONTREAL	.217	28	46	8	10	13	3	0	0	4	0	0	0	2	14	1	1	.283	.250
1993	Ottawa	.230	56	204	26	47	69	10	0	4	23	0	1	1	21	41	3	2	.338	.304
	MONTREAL	.198	43	86	3	17	21	2	1	0	7	3	1	1	2	16	2	0	.244	.222
1994	Ottawa	.309	118	424	68	131	203	32	2	12	71	2	1	3	47	96	11	6	.479	.381
1995	MONTREAL	.234	64	141	17	33	52	8	1	3	20	1	1	1	14	38	0	1	.369	.306
1996						njured	- Did n	ot pla	٧ .											
1997	Rochester	.259	79	290	45	75	121	11	1	11	37	0	4	5	34	49	1	2	.417	.342
	BALTIMORE	.000	7	14	0	0	0	0	Ó	0	1	1	1	Õ	2	9	Ó	0	.000	.118
1998	Durham	.239	40	134	36	32	72	7	Ō	11	26	Ó	1	ĭ	28	32	ĩ	i	.537	.372
	TAMPA BAY	.200	3	5	1	1	1	0	Ō	0	0	Ō	Ó	Ó	1	1	Ó	1	.200	.333
	Nashville	.355	44	152	30	54	105	16	1	11	34	Ō	1	3	21	26	ĩ	Ó	.691	.441
	PITTSBURGH	.375	14	24	2	9	13	1	Ó	1	2	Ō	1	Õ	1	-3	Ó	Õ	.542	.385
1999	Nashville	.269	112	405	48	109	180	29	3	12	65	Ō	3	4	29	68	3	Õ	.444	.322
	PITTSBURGH	.333	6	9	0	3	3	0	Õ	0	0	Ō	Õ	0	0	2	Õ	Õ	.333	.333
2000	Nashville	.247	121	421	70	104	197	28	4	19	75	Ō	8	ĭ	54	73	5	Õ	.468	.329
2001	Buffalo	.247	86	320	45	79	152	13	Ó	20	57	Ō	2	4	28	53	2	Ĩ	.475	.314
	CLEVELAND	.182	16	33	5	6	9	0	Ō	1	5	1	0	0	6	8	0	Ó	.273	.308
2002	Columbus	.289	11	38	5	11	18	1	Ō	2	13	Ó	1	ĭ	10	6	ō	Õ	.474	.440
	Buffalo	.227	62	216	23	49	71	10	Ō	4	28	Ō	1	3	21	52	2	Õ	.329	.303
2003	CLEVELAND	.241	52	162	17	39	59	11	Ō	3	21	5	Ó	Õ	9	38	2	2	.364	.281
2004	CLEVELAND	.214	43	117	12	25	36	2	Ō	3	17	2	1	Ĭ	7	28	0	0	.308	.262
2005	Durham	.226	89	327	48	74	126	19	Ō	11	44	0	4	2	37	80	ō	Õ	.385	.305
	TAMPA BAY	.000	1	1	0	0	0	0	Ō	0	0	Ō	Ó	0	0	1	ō	Õ	.000	.000
2006	Buffalo	.207	54	188	24	39	53	14	Ō	Ō	12	2	1	2	13	50	ō	Õ	.282	.265
	CLEVELAND	.308	4	13	1	4	5	1	Ō	Ō	2	0	Ó	0	0	4	Ō	Ō	.385	.308
	Minor Lg Totals	.248	1341	4740	651	1177	1922	262	21	147	693	7	49	41	465	931	60	24	.405	.318
	AL Totals	.217	127	345	36	75	110	14	0	7	46	9	2	1	25	89	2	3	.319	.271
	NL Totals	.235	155	306	30	72	102	14	2	4	33	4	3	2	19	73	3	2	.333	.282
	ML TOTALS	.226	282	455	66	147	212	28	2	11	79	13	5	3	44	162	5	5	.326	.276



CHRIS PRIETO (13)

POSITION: Third Base Coach, former outfielder

AGE: 46, turns 47 Aug. 24 BORN: 8-24-72 in Carmel, CA BATTED: Left THREW: Left

PERSONAL: Christian Michael Prieto...resides in Surprise, AZ, with wife Laryn, daughters Averi & Logyn and son Parx...graduated from Carmel (CA) high school in 1990...attended San Jose City Junior College and the University of Nevada-Reno...selected by the San

Diego Padres in the 24th round of the 1993 June Draft...played alongside his twin brother, Rick, during his time in the Padres minor league system.

COACHING/MANAGING CAREER: Chris is in his first season as the Mariners Third Base

Coach, but his sixth season on the Mariners Major League staff, overall...was first base coach in 2018...was replay point person in 2016 and 2017...spent 2017 as the team's special projects coach... spent previous three years (2014-16) as club's quality assurance coach...managed the Mariners Pulaski team (Appalachian League) to a 41-27 mark in 2013, winning their division and an Appy League title...spent 2011 and 2012 as a

PRIETO'S COACHING &														
MΔ	NAGING	CAF	2F	FR										
2019 SEAT	Base Coach													
2018 SEAT	2018 SEATTLE MARINERS First Base Coach													
2017 SEAT	TLE MARINERS	Special	Special Projects Coach											
2014-16 SEAT	TLE MARINERS		Quality Assurance Coach											
2013 Pulas	ski Mariners	Manage	Manager											
2011-12 Euge	ne Emeralds	Coach												
YEAR CLUB	LG	W	L	PCT	FINISH									
2013 Pulaski	Appy	41	27	.603	1st*									
*Annu Loonus Chomo														
*Appy League Champi	UIIS													

DDIETO'S COACHING O

coach with Eugene Emeralds in the Padres minor league system.

PLAYING CAREER: Made his Major Leage debut with the Angels May 14, 2005 and appeared in two big league games...had a 13-year career in the minors...during his minor league career in the Padres, Astros, A's, Cardinals, Dodgers and Angels system, was a career .280 (1213x4326) hitter in 1,232 games...also played parts of two seasons in Mexico and part of one year in Independent ball...on May 30, 1998, Chris and his twin brother Rick became the first set of twins to play together in the same Pacific Coast League game in over 30 years.

PRIETO's PLAYING RECORD

YEAR	CLUB	AVG	G	AB	R	Н	TB	2B	3B	HR	RBI	SH	SF	НВ	BB	S0	SB	CS	SLG	OBP
1993	Spokane	.289	73	280	64	81	111	17	5	1	28	0	3	5	47	30	36	3	.396	.397
1994	Rancho Cuca.	.246	102	353	64	87	106	10	3	1	29	6	4	5	52	49	29	11	.300	.348
1995	Rancho Cuca.	.273	114	366	80	100	130	12	6	2	35	8	5	5	64	55	39	14	.355	.384
1996	Rancho Cuca.	.241	55	216	36	52	73	11	2	2	23	2	0	0	39	36	23	8	.338	.357
	Memphis	.333	7	12	1	4	6	0	1	0	0	0	0	0	1	2	2	0	.500	.385
	Las Vegas	.000	5	7	1	0	0	0	0	0	0	0	0	0	0	0	0	0	.000	.000
1997	Rancho Cuca.	.280	22	82	21	23	39	4	0	4	12	3	0	0	19	16	4	3	.476	.416
	Mobile	.320	109	388	80	124	170	22	9	2	58	1	5	10	59	55	26	6	.438	.418
1998	Las Vegas	.304	92	352	65	107	143	18	6	2	35	1	0	1	40	48	20	11	.406	.377
1999	Las Vegas	.241	108	348	66	84	128	14	6	6	29	2	2	6	46	51	21	6	.368	.338
2000	Mexico City	.366	24	93	28	34	50	4	3	2	13				25	10	12	3	.538	.500
	Albuquerque	.278	85	248	53	69	112	13	3	8	31	3	1	4	50	42	25	5	.452	.406
2001	Las Vegas	.291	118	446	98	130	226	27	6	19	58	2	1	13	67	79	25	7	.507	.398
2002	Chico	.167	3	12	5	2	5	0	0	- 1	2				2	3	1	0	.417	.286
	New Orleans	.198	21	86	10	17	19	2	0	0	1	0	0	1	8	11	0	1	.221	.274
	0axaca	.290	63	252	58	73	126	18	7	7	51				30	32	18	0	.500	.365
2003	Sacramento	.280	94	328	56	92	126	10	6	4	46	4	4	5	39	35	5	3	.384	.362
2004	Memphis	.284	130	451	73	128	166	17	6	3	41	6	2	9	51	56	28	8	.368	.366
2005	Salt Lake	.317	97	363	71	115	166	18	12	3	45	12	3	5	60	41	26	10	.457	.418
2005	LOS ANGELES-A	AL.000	2	2	0	0	0	0	0	0	0	1	0	0	0	0	0	0	.000	.000
Minor	Lg Totals	.280	1232	4326	839	1213	1721	195	71	57	471	50	30	69	642	606	309	96	.398	.380
ML To	tals	.000	2	2	0	0	0	0	0	0	0	1	0	0	0	0	0	0	.000	.000



JARED SANDBERG (48)

POSITION: Major League Field Coordinator, former infielder

AGE: 40, turns 41 March 2 BORN: 3-2-78 in Olympia. WA

BATTED: Right THREW: Right

PERSONAL: Jared Lawrence Sandberg...resides in Olympia, WA, with his wife Julie and children Evan and Clara...attended Capital High School in Olympia, WA...selected by Tampa Bay in the 16th round of the 1996 MLB First-Year Player Draft...is the nephew of Hall of Famer Ryne

Sandberg.

COACHING/MANAGING CAREER:

Sandberg is in his first season as the Mariners Major League field coordinator, and his first year as a big league coach, overall...spent the last 11 seasons working in the Rays organization, including the last 10 seasons as a minor league manager...led his clubs to 7 winning seasons and 3 league championships... boasts a career mark of 612-522 (.540) as a minor league manager...was the Durham (AAA) skipper for last 4 seasons: led the Bulls to back-toback International League titles in 2017 and 2018, highlighted by the Triple-A National Championship in 2017...managed Charlotte (FSL) in 2014 and Bowling Green (MWL) in 2013...spent three seasons (2010-

SANDBERG's COACHING &														
ı	MAN	AGIN	G C	AF	RE	ER								
2019-	SEATTLE	MARINERS	Major	Major League Field Coordinator										
2015-2018	Durham (A	AAA)	Manag	Manager										
2014	Charlotte	(A)	Manag	er										
2013	Bowling 6	ireen (A)	Manag	er										
2010-2012	Hudson Va	alley (short-A)	Manag	er										
2009	Princeton	(R)	Manag	er										
2008	Hudson Va	alley (short-A)	Coach											
YEAR CLU	В	LG		W	L	PCT	FINISH							
2009 Prin	ceton	Арру		36	31	.537	2nd							
2010 Hud	son Valley	NY Penn		39	36	.520	2nd							
2011 Hud	son Valley	NY Penn		37	39	.487	3rd							
2012 Hud	son Valley	NY Penn		52	24	.684	1st							
2013 Bow	ling Green	Midwest		82	56	.594	1st							
2014 Cha	rlotte	Florida State L	eague	63	70	.474	4th							
2015 Durl	ham	International L	.eague	74	70	.515	T3rd							
2016 Durl	ham	International L	.eague	64	80	.444	3rd							
2017 Durl	ham	International L	.eague	86	56	.606	1st							
2018 Durh	ham	International L	eague	79	60	.568	1st							
Minor Leagu	ie Totals			612	522	.540								
2017 AAA Nationa	I Champion													

2012) with Hudson Valley (NYP) after beginning his managerial career with Princeton... started his coaching career with Hudson Valley in 2008.

PLAYING CAREER: Had a 12-year playing career as an infielder, including 3 Major League seasons with the Tampa Bay Rays (2001-03)....spent a total of 9 seasons in the Rays organization and holds the Rays all-time minor league record with 113 home runs, 473 RBI and 417 runs...played for four AA clubs after leaving Tampa organization following the 2004 season, appearing in the Boston, Houston and Cleveland organizations.

SANDBERG'S PLAYING RECORD

YEAR	CLUB	AVG	G	AB	R	Н	TB	2B	3B	HR	RBI	SH	SF	HB	BB	S0	SB	CS	SLG	OBP
1996	Devil Rays	.169	22	77	6	13	17	2	1	0	7	3	0	0	9	26	1	0	.221	.256
1997	St. Petersburg	.333	2	3	1	- 1	1	0	0	0	2	0	0	0	2	2	0	0	.333	.600
	Princeton	.302	67	268	61	81	157	15	5	17	68	0	0	2	42	94	12	3	.586	.401
1998	Charleston SC	.183	56	191	31	35	55	11	0	3	25	0	1	3	27	76	4	0	.288	.293
	Hudson Valley	.288	73	271	49	78	133	15	2	12	54	0	4	5	42	76	13	3	.491	.388
1999	St. Petersburg	.276	136	504	73	139	231	24	1	22	96	1	5	9	51	133	8	2	.458	.350
2000	Durham	.400	3	15	2	6	15	3	0	2	7	0	0	0	0	6	0	0	1.000	.400
	Orlando	.258	67	244	30	63	95	15	1	5	35	0	3	2	33	55	5	3	.389	.348
2001	Tampa bay	.206	39	136	13	28	38	7	0	1	15	2	0	1	10	45	1	0	.279	.265
	Durham	.239	93	322	39	77	141	16	0	16	50	2	0	6	38	81	0	1	.438	.331
	Orlando	.286	8	28	4	8	13	2	0	1	4	0	0	0	6	10	0	0	.464	.412
2002	Tampa bay	.229	102	358	55	82	159	21	1	18	54	1	2	1	39	139	3	2	.444	.305
2002	Durham	.281	30	114	20	32	53	9	0	4	21	0	0	2	14	42	1	0	.465	.369
2003	Tampa bay	.213	55	136	15	29	59	10	1	6	23	2	0	2	16	52	0	0	.434	.305
	Durham	.232	74	272	40	63	118	17	1	12	37	1	0	2	30	95	1	0	.434	.313
2004	Durham	.230	126	435	61	100	185	26	1	19	67	1	3	3	29	138	1	2	.425	.281
2005	Portland	.233	130	463	64	108	191	29	0	18	71	1	2	10	62	131	3	3	.413	.335
2006	Corpus Christi	.186	39	140	16	26	47	9	0	4	13	0	0	1	9	43	2	0	.336	.240
	Akron	.232	39	125	17	29	52	14	0	3	22	0	1	3	15	36	2	1	.416	.326
	Somerset	.206	10	34	2	7	13	1	1	1	6	0	1	0	3	14	0	0	.382	.263
2007	Wichita	.103	18	68	5	7	10	0	0	1_	2	0	0	1_	9	20	0	0	.147	.218
	Minor Lg Totals	.245	983	3540	519	866	1514	207	12	139	581	9	19	49	418	1064	53	18	.428	.331
	ML TOTALS	.221	196	630	83	139	256	38	2	25	92	5	2	4	65	236	4	2	.406	.297



BRIAN De LUNAS (40)

POSITION: Director, Pitching Development & Strategies, former pitcher

AGE: 43, turns 44 May 3 **BORN:** 5-3-75 in St Louis, MO

BATTED: Right THREW: Right

PERSONAL: Brian De Lunas...resides in Columbia, IL, with wife Johannah, son, Rory, and daughter, Maren...graduated from Oakville (MO) High School...graduated from Missouri Baptist University, where he pitched for the Spartans.

MANAGING/COACHING CAREER: Named to current position on Nov. 21, 2018...works with pitchers, pitching

De LUNAS' COACHING CAREER

2019 SEATTLE MARINERS Director, Pitching Development & Strategies 2018 SEATTLE MARINERS Bullpen Coach

coaches and analysts at all levels of Mariners organization (Major and minor) to optimize pitching development and performance...spent 2018 season, his first in pro ball, as Mariners bullpen coach...immediately prior to joining the Mariners he was the director of pitching development at CSE Talent in St. Louis...he has coached elite high school, college, minor league and MLB pitchers since founding Premier Pitching and Performance in St. Louis in 2014 and helped pioneer the use of several technologies to assist in pitching performance...worked as a high school pitching coach in 2010-11 and 2004-05...spent one season (2009) as pitching coach for the Duluth Huskies in the Northwoods League... was a volunteer assistant coach at the Univ. of Missouri from 2006-09 where he worked with several drafted pitchers, including Max Scherzer (1st round, 2006), Aaron Crow (1st round, 2008), Kyle Gibson (1st round, 2009), Nathan Culp (4th round, 2006), Rick Zagone (6th round, 2008), Nick Tepesch (14th round, 2010) and Tyler Clark (24th round, 2010)... was pitching coach at Forest Park CC in 2005-06...pitching coach for Rawlings Prospects Baseball (select high school) from 2004-06 and was Marquette High School pitching coach from 2004-2005.



DUSTIN LIND (88)

POSITION: Director, Hitting Development & Strategies, former outfielder AGE: 30, turns 31 Oct. 28

BORN: 10-28-88 in Bozeman, MT **BATTED:** Both **THREW:** Right

PERSONAL: Dustin Thomas Lind...resides in Missoula, MT with his wife Misha...graduated from Florence-Carlton (MT) High School in 2007...attended Montana State University-Billings where he played baseball prior to injuries ending his playing career...transferred to

Idaho State University and graduated in 2014 with a degree in exercise science...earned his doctorate in physical therapy from the University of Montana in 2017.

MANAGING/COACHING
CAREER: In first season
as club's Director,
Hitting Development and

second

LIND's COACHING CAREER

2019- SEATTLE MARINERS 2018 Seattle Mariners **Director, Hitting Development & Strategies**Minor League Quality Assurance Coach

season in the Mariners organization...works with hitters, hitting coaches and analysts at all levels of Mariners organization (Major and minor) to optimize hitting development and performance...hired as the Mariners minor league quality assurance coach in 2018...was an independent hitting consultant, working with Major and minor league players, from 2014-2017.



EDGAR MARTINEZ (11)

POSITION: Organizational hitting advisor, former designated hitter

AGE: 56

BORN: 1-2-63 in New York, NY **BATTED:** Right **THREW:** Right

HALL OF FAME: Elected to the Baseball Hall of Fame with 85.4% of vote in 2019 HOF balloting, his 10th year on the ballot...will be inducted on July 21, 2019...**see full bio on page 299**.

PERSONAL: Edgar Martinez...resides in Bellevue, WA with wife Holli, son Alexander and daughters Tessa and Jacqueline...graduated from high school in Dorado, PR in 1979...attended American College in Puerto Rico...following the 2004 season he was recognized with the Roberto Clemente Award, and in 2007 he was inducted into the World Sports Humanitarian Hall of Fame...Mariners retired his number (11) on Aug. 12, 2017 in a pre-game ceremony; he joined Ken Griffey Jr. as only two Mariners with number retired.

COACHING CAREER: In

first season as club's organizational hitting advisor...spent previous

MARTINEZ'S COACHING CAREER

2019- SEATTLE MARINERS 2015-2018 SEATTLE MARINERS

Organizational Hitting Advisor Hitting Coach

four seasons as big league hitting coach after being named to position on June 20, 2015... prior to being named hitting coach served as a guest instructor during spring training and special assistant.

PLAYING CAREER: Retired at the end of the 2004 season after playing his entire 18-year Major League career (1987-2004) for the Seattle Mariners...inducted into the Mariners Hall of Fame on June 2, 2007...over his career made seven All-Star appearances, (1992, 1995, 1996, 1997, 2000, 2001, 2003), won two batting titles (.343, 1992, .356, 1995), five Silver Sluggers (1992, 1995, 1997, 2001, 2003) and five Designated Hitter of the Year Awards (1995, 1997, 1998, 2000, 2001)...after retiring MLB announced that the Designated Hitter of the Year Award would be renamed the Edgar Martinez Award... originally signed with Seattle as non-drafted free agent Dec. 19, 1982.



FLEMING BÁEZ (66)

POSITION: Bullpen Catcher, former catcher

Fleming is in his fourth season as the Mariners Major League bullpen catcher...played in the minors, and independent leagues, from 1999-2009, concluding his career with two seasons (2008-2009) in the Mariners organization where he made stops at Everett, Clinton, High Desert, West Tenn and Tacoma...spent bulk of his time catching, but also appeared in the outfield and at first and third base...had one pitching appearance, with Pulaski in 2002.



NASUSEL CABRERA (89)

POSITION: Batting Practice Pitcher, former pitcher

Nasusel is in his fifth season as the Mariners batting practice pitcher after joining the club at mid-season in 2015...served as interim bullpen coach in 2nd half of 2017...was previously the Mariners Latin America pitching coordinator...spent 2014 as pitching coach in Everett, after spending 2009-2013 as pitching coach in Pulaski...was pitching coach of Seattle's Dominican club in 2007...prior to joining Mariners organization spent 18 seasons as a pitching coach in the Dominican... pitched in the Oakland organization from 1986-88 prior to beginning

his coaching career.

Nasusel resides in Lynnwood, WA, with wife Milvia, son Nassuel and daughter Nasmil.

BEHIND THE SCENES



ROB NODINE

Senior Athletic Trainer

Rob Nodine enters his 13th season at the Major League level, his second since being promoted to Senior Athletic Trainer prior to the 2018 season. He spent the previous 11 years as Assistant Athletic Trainer after spending 14 years in the Mariners system. Rob joined the organization in 1993 as Athletic Trainer at Riverside (A). He spent four seasons as an Athletic Trainer for the Mariners affiliate in the California League before moving to Double-A in 1997. Rob spent four years (1997-2001) as the Double-A ATC and was the Athletic Trainer for the

West Division Team in the 2001 Texas League All-Star Game. He moved to AAA Tacoma in 2002. Rob served on the PBATS Executive Board from 2009-2015.

Following the 2013 season the Mariners Athletic Training Staff was honored with the Martin-Monahan Award as the best medical staff in MLB.

Rob received his B.S. degree in Athletic Training from the University of Nevada, Las Vegas in 1992. He worked as a student Athletic Trainer for the baseball, football, basketball and track teams, among others, while a student at UNLV. Nodine is a member of the National Athletic Trainers Association and is licensed in the states of Arizona and Washington.

Rob, and his wife Summer, reside in Edmonds, Wash. He has four children: Olivia, McKenna. Charlotte and Shelby.



MATT TOTH

Assistant Athletic Trainer

Matt Toth is in his eighth season in the Majors, but his 14th in the Mariners organization. He began the big league portion of his Mariners career focusing on assisting players who were rehabilitating injuries. Following the 2013 season the Mariners Athletic Training Staff was honored with the Martin-Monahan Award as the best medical staff in MI R.

Matt is a graduate of John Carroll (OH) University and has an M.S. in Health and Human Performance from Oregon State. Matt spent the

2009-2011 seasons as the athletic trainer for (AA) Jackson. He was with (A) Wisconsin in 2008, after spending 2006 (Inland Empire) and 2007 (High Desert) in the California League. Matt was an athletic trainer with the OSU football and baseball teams in 2004. He worked as an athletic trainer in the Milwaukee organization in 2002-03 after beginning his career in the Cubs organization in 2001. Matt resides in Auburn, Wash., with his wife, Annie, son Alex and daughter Ellie.



YOSHIHIRO NAKAZAWA

Assistant Athletic Trainer

Yoshi Nakazawa is in his sixth season in the Mariners organization, his 11th season as an Assistant Athletic Trainer/Massage Therapist. He spent the 2013 season with the Texas Rangers. Yoshi began his big league career with the Chicago Cubs from 2008-2011, moving to the Cleveland Indians midway through the 2011 season.

Nakazawa worked with the Chunichi Dragons in the Japan Professional Baseball League from 1993-2008. He began his athletic training career with the NTT Tokai Volleyball Team in the Japan Industrial League.

Yoshi's education includes formal training in Japanese Oriental Medicine and Acupuncture. He is a certified athletic trainer, certified massage and shiatsu therapist, certified acupuncturist and a licensed moxibustion therapy specialist.



JAMES CLIFFORD

Director, Strength and Conditioning

James Clifford is in his 22nd season in the Mariners front office, his eighth since joining the Major League staff and his third as Director, Strength and Conditioning. He was the AL Strength and Conditioning Coach in the 2018 All-Star Game in Washington, DC. James spent the previous 14 seasons as Sports Science & Performance Coordinator and was responsible for implementing weight training programs at all levels of Seattle's minor league system. James is a certified strength and conditioning specialist (CSCS) from the National Strength and

Conditioning Association (NSCA), is a Registered Strength and Conditioning Coach Emeritus (RSCC*E). He was the AL rep for the Professional Baseball Strength and Conditioning Coaches Society (PBSCCS) 2015-18 and was elected to the position of Vice President of the PBSCCS at the 2018 MLB Winter Meetings in Las Vegas, NV.

James had a six-year playing career in the Mariners minor league system from 1992-98. June, 2016 marked 25 years in the Seattle Organization for James.

A Seattle native, he graduated from Ingraham High School in 1988, where he was an all-state selection in football and baseball. He was drafted out of high school by the Mariners in 19th round in 1988, but elected to attend and graduated from the University of Washington where he starred in baseball and football. James led the Pac-10 in tackles (164) in 1989 as an inside linebacker and was a member of the Huskies 1991 National Championship team. He played one season of college baseball in 1992 and led the Huskies to their first postseason appearance since 1959.

James resides in Peoria, AZ., with wife Kimberley and daughters Kaelyn, Kennedy and Kinley.



RYAN BITZELPhysical Therapist

Ryan Bitzel is in his second season in the Seattle organization after being hired as the Mariners Major League physical therapist.

Bitzel spent the previous seven seasons as the San Diego Padres rehabilitation coordinator for their minor league system after being hired during the 2010 offseason. Prior to joining the Padres, Ryan worked with the Greenville Drive (a Red Sox minor league affiliate) as their consultant therapist. Bitzel began his pro baseball career as in intern with the Houston Astros in 2003.

A Canton, Ohio, native, Bitzel received his physical therapy degree from Walsh University in Ohio.



RICK GRIFFIN

Athletic Trainer Emeritus

Beginning with the 2018 season, Rick Griffin transitioned to the role of Athletic Trainer Emeritus. In his new role, he stays involved with the Mariners on, and off, the field but no longer works in the training room in an every day capacity.

2017 was Rick's 35th season as the Mariners Head Athletic Trainer after joining the club as only the second athletic trainer in Mariners history on Feb. 3, 1983. On Aug. 13, 2017 Rick worked his 5,500th career game with the Mariners, and he finished the season with 5,543

career regular season games worked, as well as an additional 34 postseason games

Following the 1999 season the Professional Baseball Athletic Trainers Society named Rick and his staff the Major League Baseball Athletic Training Staff of the Year, and following the 2013 season Rick and his staff were honored with the Martin-Monahan Award as the best medical staff in MLB. Rick was inducted into the Washington State Athletic Trainers (WSATA) Hall of Fame in 2016.

Rick has three adult daughters, Ashley, Nicole and Lauren. Rick and his wife, Rachel, reside in Bothell, WA, and have three children: Gabrielle, Nainoa, and Keanu.



RYAN STILES

Equipment Manager

Ryan Stiles is in his 21st year in the Mariners organization and his seventh since being promoted to equipment manager. Stiles is responsible for all home clubhouse operations for the team. His duties include purchasing and maintaining all club baseball equipment while attending to the day-to-day needs of the Mariners players, coaches and staff.

Ryan spent the previous 10 seasons as the team's minor league equipment manager, working out of the Mariners Spring Training Complex in Peoria, Ariz.

Prior to moving to Arizona, he spent three years working in the Mariners finance department. A Longview, WA, native, Ryan graduated from RA Long High School, where he played football and baseball, in 1992. He graduated from Central Washington University in 1997. Ryan resides in Issaguah, Wash. He has two children: Luke and Jack.



BILL SEPICH

Assistant Equipment Manager

"Billy" Sepich begins his 25th season with the Mariners organization, his 17th as the assistant equipment manager in the home clubhouse. He began as an assistant in the visiting clubhouse in 1995, and served as the visiting clubhouse manager in 2002. He moved over to the home side beginning in 2003. In addition to assisting with other clubhouse duties, Sepich oversees inventory on much of the baseball equipment and supplies. Sepich, an avid golfer who sports an eight handicap, attended Eastern Illinois University. He resides in Seattle.



PETE FORTUNE

Clubhouse Assistant

Pete Fortune is in his 34th year in Major League Baseball, his 30th with the Mariners, all spent working in the home clubhouse.

He was originally hired in April 1985 as a Mariners bat boy, and served as a clubhouse assistant from 1986-89. After spending four seasons (1990-93) as a New York Yankees clubhouse assistant, he returned to Seattle in 1994 where he has remained.

Fortune, an Edmonds (WA) native, graduated from Edmonds High School in 1984. He has one son, Jalil, and resides in Seattle.



JEFF BOPP

Visiting Clubhouse Manager

Jeff Bopp is in his 12th year with the Mariners, his fourth since being named Visiting Clubhouse Manager in January, 2016.

Jeff spent the previous eight years working in the Mariners home clubhouse. He was the clubhouse manager for AAA Tacoma in 2002-08.

Bopp is a native of Longview, WA. He graduated from Mark Morris High School in 1982 and graduated from Washington State University with a degree in psychology. Jeff has one daughter (Chloe, 12) and resides in Longview.



MARINERS CLUBHOUSE STAFF

Chris DeWitt (left) is in his 14th season working in the home clubhouse while Joe Van Vleck (right) is in his seventh.

Both Chris and Joe began their careers as bat boys prior to being promoted.



They assist Ryan, Bill and Pete during all home games, as well as at spring Training and selected periods during the off-season.



JIMMY HARTLEY

Video Coordinator - Major Leagues

Jimmy Hartley is in his ninth season with the Mariners after joining the club in January 2011. He spent the previous five seasons (2006-2010) with the Colorado Rockies, working as the assistant video coordinator.

Jimmy oversees all video operations for the organization, helps players and coaches with their day-to-day preparation, and works closely with the Mariners advance scouting staff throughout the season.

With the Rockies, Hartley assisted with all video operations at the Major League level and worked closely with the player development department

during both Spring Training and the fall instructional league.

A native of Vinita, Okla., Hartley is a graduate of Oklahoma State University, where he earned his bachelor's degree in business administration in 2003 and his MBA in 2008. His previous work experience includes time with the Oklahoma State University and University of Texas baseball programs, Baseball Info Solutions, and as the Director of Baseball Operations at North Carolina State University.



CRAIG MANNING

Video Coordinator – Minor Leagues

Craig Manning is in his 13th season with the Mariners after joining the club in January 2007. He spent the 2004-2006 seasons working as an intern with the Mariners MLB Video Coordinator. He was the Tacoma Rainiers video coordinator from 2002-2004.

Craig assists the video coordinator, and is responsible for coordinating all minor league video as well as assisting the scouting department.

Craig is a native of Gig Harbor. He graduated from Central Washington University and currently resides in Renton.



BOB CHRISTOFFERSON

Head Groundskeeper

Bob Christofferson was hired July 1, 2000 as the Mariners head groundskeeper.

In December, 2015, Bob was elected to the Tacoma Pierce County Hall of Fame. In December, 2008, Bob received the "Dedication to Baseball Award" from the Washington State Baseball Coaches Association. Following the 2005 season, Bob was honored with the Harry C. Gill Memorial Award by the Sports Turf Managers Association. The award honors an individual's long-term service and commitment

as well as their professional excellence.

Christofferson spent 20 years prior to being hired by the Mariners as the stadium manager and head groundskeeper of Cheney Stadium for the Triple-A Tacoma franchise of the Pacific Coast League. His father, Bob, joined the original Cheney Stadium grounds crew in 1960. Christofferson was a three-time winner of the PCL Groundskeeper of the Year Award, including the first-ever award in 1992 and back-to-back honors in 1998 & 1999, despite having to battle the Northwest's fickle weather. His tenure included overseeing the Goodwill Games competition when Cheney Stadium was host to 24 games in six days, the world fastpitch softball championship in 1980 and numerous state high school playoffs.

Bob graduated from Stadium HS in Tacoma and Central Washington University, where he played baseball. He was a social studies teacher and varsity baseball coach at Foss HS from 1976-80. Christofferson and his wife, Cyndy, reside in Puyallup with their two children: Tyler and Lauren.





RUBEN ALANIZ (56)

POSITION: Right-Handed Pitcher AGE: 27, turns 28 on June 14

BORN: 6-14-91 in McAllen, TX **BATS:** Right **THROWS:** Right **HEIGHT:** 6-4 **WEIGHT: 220**

ML SERVICE: None

CONTRACT STATUS: Signed through 2019

ACQUIRED: Signed as a free agent on Nov. 15, 2018.

PRONUNCIATION: Alaniz (ah-lah-NIECE)

- The Totals Went 3-4 with 4 saves and a 3.38 ERA (16 ER, 42.2 IP) with 53 strikeouts and 16 walks in 31 relief appearances across 4 levels of the Rays minor league system.
- DL Stints On the disabled list April 18-May 18 (right calf strain) and May 31-June 21 (left calf strain)...made rehab appearances with GCL Rays (6/19) and High-A Charlotte (6/21).
- On the Move Began the year with Double-A Montgomery, where he made 9 appearances before landing on the disabled list...after returning from second DL stint, joined Triple-A Durham and recorded 35 strikeouts and only 8 walks in 27.0 innings across 20 outings.
- PERSONAL: Ruben Alaniz...signed by Houston as a non-drafted free agent on Aug. 14, 2009...injured during his junior year of high school...a swine flu outbreak canceled his senior season...threw a perfect game in an Atlanta showcase game before signing with Houston. 2010: Made 12 starts with Rookie-Greeneville... led the club with 42 strikeouts.
- 2011: Appeared in 27 games (21 starts) with Single-A Lexington...following the season, Baseball America ranked him 15th-best prospect in the Astros organization for the 2nd vear in a row and tabbed him as having the best curveball in the Astros system.
- 2012: Spent the season with High-A Lancaster, posting a record of 6-2, 5.04 (56 ER, 100.0 IP) in 17 starts...was on the disabled list twice with right shoulder injuries.
- 2013: Made 27 appearances (19 starts) with Double-A Corpus Christi...his 9 wins were T5th-most in the Texas League...started Game 4 of the TL semifinals and tossed 7.0 scoreless frames.
- 2014: Transitioned from a starter to a reliever...made 14 appearances with Double-A Corpus Christi... had a pair of DL stints...made 3 rehab starts with GCL Astros...began 50-game suspension for a violation of the Minor League Drug Prevention and Treatment Program.
- 2015: Made his season debut with Double-A Corpus Christi in mid-June after completing a 50-game suspension...appeared in 14 games (5 starts) with Corpus Christi.
- 2016: Joined the Tigers organization and appeared with both Double-A Erie and Triple-A Toledo, combining to go 4-4, 2.69 (22 ER, 73.2 IP) 52 games.
- 2017: Once again, split the season between Double-A Erie and Triple-A Toledo, compiling a record of 3-3, 3.20 (25 ER, 70.1 IP)...struck out 76 in 43 appearances (5 starts).

POSTSEASON EXPERIENCE: None.

ALANIZ'S PLAYING RECORD

YEAR	CLUB	W-L	ERA	G	GS	CG	SH0	SV	IP	Н	R	ER	HR	HB	BB	S0	WP	BK
2010	Greeneville	6-4	4.37	12	12	0	0	0	57.2	65	32	28	5	4	10	42	6	0
2011	Lexington	7-10	4.44	27	21	0	0	0	115.2	111	78	57	11	9	38	96	3	1
2012	Lancaster	6-2	5.04	17	17	0	0	0	100.0	113	58	56	12	6	26	70	6	2
2013	Corpus Christi	9-9	4.53	27	19	0	0	0	113.1	136	73	57	9	7	47	65	9	2
2014	Corpus Christi	0-0	6.44	14	1	0	0	0	29.1	27	22	21	2	1	26	15	3	0
	GCL Astros	1-1	6.94	3	3	0	0	0	11.2	23	15	9	0	1	2	7	3	0
2015	Corpus Christi	6-4	4.55	14	5	0	0	0	57.1	69	32	29	2	4	23	25	4	0
2016	Erie	4-3	2.77	34	0	0	0	4	48.2	50	17	15	1	3	18	49	3	0
	Toledo	0-1	2.52	18	0	0	0	0	25.0	22	8	7	0	1	11	25	1	0
2017	Erie	2-1	2.10	23	2	0	0	3	34.1	29	13	8	3	2	8	36	2	0
	Toledo	1-2	4.25	20	3	0	0	0	36.0	43	21	17	5	4	21	40	4	0
2018	Montgomery	2-1	2.84	9	0	0	0	1	12.2	7	5	4	0	1	7	13	1	0
	GCL Rays	0-0	0.00	1	0	0	0	0	1.0	0	0	0	0	0	0	1	0	0
	Charlotte	0-0	0.00	1	0	0	0	0	2.0	0	0	0	0	0	1	4	0	0
	Durham	1-3	4.00	20	0	0	0	3	27.0	27	15	12	1	3	8	35	3	0
Minor	Lg Totals	45-41	4.29	240	83	0	0	11	671.2	722	389	320	51	46	246	523	53	5

ALANIZ'S CAREER TRANSACTIONS

- Signed by Houston as a non-drafted free agent on Aug. 14, 2009.
- Signed by Detroit as a minor league free agent on Dec. 3, 2015.
- Signed by Tampa Bay as a minor league free agent on Dec. 14, 2017.
- Signed by Seattle as a free agent on Nov. 15, 2018.



DAN ALTAVILLA (53)

POSITION: Right-Handed Pitcher

AGE: 26, turns 27 on Sept. 8
BORN: 9-8-92 in McKeesport, PA
BATS: Right THROWS: Right HEIGHT: 5-11 WEIGHT: 200

ML SERVICE: 1 year, 129 days

CONTRACT STATUS: Signed through 2019

ACQUIRED: Mariners 5th round selection in the 2014 MLB First-Year

Player Draft; signed by Mariners scout Mike Moriarty.

PRONUNCIATION: Altavilla (all-tuh-VIL-uh)

2018:

- The Totals Went 3-2 with 5 holds and a 2.61 ERA (6 ER, 20.2 IP) with 23 strikeouts and 15 walks in 22 outings over 3 stints with Seattle.
- Down Time Made 2 trips to the DL: May 1-12 (right AC join inflammation), including 1 game on rehab with Double-A Arkansas...June 8 (retro to 6/7)-Aug. 29 (right elbow UCL sprain); transferred to 60-day DL on July 31...on Aug. 29, recalled

ALTAVILLA'S CAREER HIGHS

MOST STRIKEOUTS:

4 — 2 times, last: 9/21/17 vs. TEX **LOW-HIT GAME:** None

LONGEST WINNING STREAK:

1 — 4/6/17- Active

LONGEST LOSING STREAK:

1 — 4/12/17- Active

MOST INNINGS: 3.0 — 8/27/17 at NYY

- from rehab assignment with Triple-A Tacoma, reinstated from the DL, optioned to Tacoma.

 Up and Down In his first 7 games (3/29 4/14), was 1-1, 1.29 (1 ER, 7.0 IP)...from April
- 17-29, was 1-1, 8.44 ERA (5 ER, 5.1 IP) in 6 outings...over his last 9 games (5/12 6/6), was 1-0 and allowed 1 run (0 earned runs) on 3 hits, 6 walks and 1 HBP while striking out 7.

 Tacoma Time Optioned to Triple-A Tacoma, May 23-27...during this span, tossed 1.0
- Tacoma Time Optioned to Triple-A Tacoma, May 23-27...during this span, tossed 1.0 scoreless frame May 24 vs. El Paso...entered the game but did not throw a pitch May 26 at Las Vegas...recalled by Seattle the following day.

PERSONAL: Daniel Altavilla...graduated from Elizabeth Forward (PA) High School in 2011... attended Mercyhurst (PA) College (2011-2014)...won inaugural Brett Tomko Award given to NCAA Division II's Most Outstanding Pitcher...2014 ABCA/Rawlings Division II National Pitcher of the Year...highest drafted non-D1 college player in 2014.

CAREER: Has spent entire 5-year pro career with Seattle...ML debut Aug. 27 at Chicago-AL. 2014: Began pro career with Short-A Everett...was 5-3, 4.36 ERA (32 ER, 66.0 IP) in 14 starts. 2015: Spent season with High-A Bakersfield...led Cal League in starts (28) and shutouts (1). 2016: Had a 0.73 ERA (1 ER, 12.1 IP) in 15 games with Seattle...ML debut Aug. 27 at Chicago-AL (1.0 ShO IP)...was 7-3, 1.91 (12 ER, 56.2 IP) with 16 saves in 43 games with Double-A Jackson. 2017: Was 1-1, 4.24 (22 ER, 46.2 IP) with 52 strikeouts in 41 games with Seattle...first ML win April 6 at Houston...2-0, 1.54 (4 ER, 23.1 IP) with 6 saves in 20 games with Triple-A Tacoma. POSTSEASON EXPERIENCE: None.

ALTAVILLA'S PLAYING RECORD

YEAR	CLUB	W-L	ERA	G	GS	CG	SHO	SV	IP	Н	R	ER	HR	HB	BB	S0	WP	BK
2014	Everett	5-3	4.36	14	14	0	0	0	66.0	74	36	32	7	4	32	66	4	0
2015	Bakersfield	6-12	4.07	28	28	1	1	0	148.1	138	82	67	11	7	53	134	13	2
2016	Jackson	7-3	1.91	43	0	0	0	16	56.2	40	15	12	3	3	22	65	2	0
	SEATTLE	0-0	0.73	15	0	0	0	0	12.1	11	1	1	0	1	1	10	1	0
2017	Seattle	1-1	4.24	41	0	0	0	0	46.2	43	27	22	9	1	20	52	9	0
	Tacoma	2-0	1.54	20	0	0	0	6	23.1	17	4	4	1	1	15	36	2	0
2018	SEATTLE	3-2	2.61	22	0	0	0	0	20.2	11	7	6	2	2	15	23	4	0
	Tacoma #	0-2	9.45	9	1	0	0	0	6.2	9	8	7	2	1	4	7	1	0
	Arkansas #	0-0	0.00	1	0	0	0	0	1.0	0	0	0	0	0	0	2	0	0
Minor	Lg Totals	20-20	3.64	115	43	1	1	22	302.0	278	145	122	24	16	126	310	22	2
ML To	tals	4-3	3.28	78	0	0	0	0	79.2	65	35	29	11	4	36	85	14	0

ALTAVILLA'S CAREER TRANSACTIONS

- Selected by Seattle in the 5th round of the 2014 MLB First-Year Player Draft...signed by Mariners scout Mike Moriarty.
- On 10-day disabled list, May 1-12, 2018, with right AC joint inflammation...included rehab assignment with Double-A Arkansas.
- On 10-day disabled list June 8 (retro to 6/7)-Aug. 29, 2018, with a right elbow UCL sprain...transferred to 60-day DL on July 31.



SHAWN ARMSTRONG (37)

POSITION: Right-Handed Pitcher

AGE: 28, turns 29 on Sept. 11
BATS: Right THROWS: Right HEIGHT: 6-2 WEIGHT: 225

ML SERVICE: 1 year, 28 days

CONTRACT STATUS: Signed through 2019

ACQUIRED: In trade with Cleveland in exchange for International

Slot Money on Dec. 13, 2017.

2018:

- The Totals Was 0-1 with 1 save and a 1.23 ERA (2 ER, 14.2 IP) with 15 strikeouts and 3 walks in 14 games with the Mariners...selected from Triple-A Tacoma on Aug. 28.
- Save Me Recorded his first career save on Sept. 30 vs. Texas.
- **Stingy** Did not allow a run in 13 of his 14 outings with Seattle.

ARMSTRONG'S CAREER HIGHS

MOST STRIKEOUTS: 5 - 4/13/17 vs. CWS LOW-HIT GAME: None LONGEST WINNING STREAK: 1 - 4/5/17-active

LONGEST LOSING STREAK: None MOST INNINGS: 2.2 — 5/2/17 at DET

Rainiers Land – Was 15-for-17 in save opportunities with a 1.77 ERA (11 ER, 56.0 IP) in 49 games with Triple-A Tacoma...struck out 82 and walked 26...midseason Triple-A All-Star.

PERSONAL: Shawn Michael Armstrong...graduated from West Craven High School in 2008...*Baseball America* ranked him No. 60 in country in its Top Prospect Ranking in Fall of 2007...played two seasons (2010-11) for East Carolina.

CAREER: An 18th round selection by Cleveland in 2011...ML debut, Aug. 8, 2015 vs. the Twins. **2011:** Appeared in just one game with Mahoning Valley.

2012: Carolina League Midseason All-Star...appeared with Lake County, Carolina and Akron.

2013: Limited to 33 games due to a broken left hand...on DL from April 20-June 29.

2014: Eastern League Midseason All-Star...added to the 40-man roster on Nov. 20.

2015: Spent most of season at Triple-A Columbus...Mid-Season International League All-Star...Major League debut on Aug. 8 with scoreless inning vs. Minnesota.

2016: Triple-A All-Star with Columbus...made 10 appearances with Cleveland.


2017: Split the year with Triple-A Columbus and Cleveland...made the Indians Opening Day roster... first Major League win in season debut, April 5 at Texas...made 28 appearances for Columbus. POSTSEASON EXPERIENCE: None.

ARMSTRONG'S PLAYING RECORD

YEAR	CLUB	W-L	ERA	G	GS	CG	SH0	SV	IP	Н	R	ER	HR	HB	BB	S0	WP	BK
2011	Mahoning Valley	0-0	0.00	1	0	0	0	0	2.0	1	0	0	0	0	0	2	0	0
2012	Lake County	0-0	0.00	2	0	0	0	0	3.2	1	0	0	0	0	2	4	0	0
	Carolina	1-3	2.06	26	0	0	0	1	43.2	31	10	10	0	6	23	52	3	1
	Akron	1-0	0.89	17	0	0	0	3	20.1	12	2	2	0	1	12	22	1	0
2013	Akron	2-3	4.09	30	0	0	0	0	33.0	32	18	15	2	2	21	43	2	0
	AZL Indians	0-0	4.50	3	0	0	0	0	4.0	3	2	2	1	0	0	5	1	0
2014	Akron	6-2	2.12	44	0	0	0	15	51.0	39	12	12	3	1	19	68	2	0
	Columbus	0-0	5.40	5	0	0	0	0	5.0	4	3	3	1	0	3	4	2	0
2015	Columbus	1-2	2.36	46	0	0	0	16	49.2	37	15	13	0	2	26	80	4	0
	CLEVELAND	0-0	2.25	8	0	0	0	0	8.0	5	2	2	1	0	2	11	0	0
2016	Columbus	3-1	1.84	47	0	0	0	9	49.0	27	11	10	0	3	29	72	3	0
	CLEVELAND	0-0	2.53	10	0	0	0	0	10.2	9	3	3	1	0	5	7	1	0
	Lake County	0-0	0.00	2	0	0	0	0	2.0	0	0	0	0	0	0	5	0	0
2017	CLEVELAND	1-0	4.38	21	0	0	0	0	24.2	23	12	12	5	1	10	20	1	0
	Columbus	1-1	3.07	28	0	0	0	10	29.1	27	10	10	3	2	11	36	3	0
2018	Tacoma	2-5	1.77	49	0	0	0	15	56.0	38	17	11	3	0	26	82	2	0
	SEATTLE	0-1	1.23	14	0	0	0	_1	14.2	9	2	2	1	3	3	15	0	0
Minor	Lg Totals	17-17	2.27	300	0	0	0	69	348.2	252	100	88	13	17	172	475	23	1
ML To	tals	1-1	2.95	53	0	0	0	1	58.0	46	19	19	8	4	20	53	2	0

ARMSTRONG'S CAREER TRANSACTIONS

- Selected by Houston in the 33rd round of the 2008 MLB First-Year Player Draft...did not sign.
- Selected by Cleveland in the 18th round of the 2011 MLB First-Year Player Draft.
- Acquired by Seattle from Cleveland in exchange for international slot money, Dec. 13, 2017.



GERSON BAUTISTA (46)

POSITION: Right-Handed Pitcher

AGE: 23, turns 24 on May 31

BATS: Right THROWS: Right HEIGHT: 6-3 WEIGHT: 195

ML SERVICE: 0 years, 18 Days

CONTRACT STATUS: Signed through 2019

ACQUIRED: In trade with New York-NL along with Jay Bruce (of), Anthony Swarzak (rhp), Jarred Kelenic (cf) and Justin Dunn (rhp) for Robinson Canó (inf), Edwin Díaz (rhp) and cash on Dec. 3, 2018.

PRONUNCIATION: Gerson (GURR-shawn) Bautista (BAU-tee-stah)

2018:

- The Totals Was 0-1 with a 12.46 ERA (6 ER, 4.1 IP) with 3 strikeouts and 5 walks in 5 games with the Mets.
- Debut Recalled from Double-A Binghamton on April 17 and made his Major League debut that night vs. Washington with 1.0 scoreless inning.
- Minor Thing Combined for 69 strikeouts in 49.0 innings in the minors (12.67 K/9.0 IP)...was 3-1 with 3 saves a 5.22 ERA (23 ER,

BAUTISTA's CAREER HIGHS

MOST STRIKEOUTS: 1 — 3 times, last: 5/31/18 vs. CHC w/NYM LOW-HIT GAME: None LONGEST WINNING STREAK: None LONGEST LOSING STREAK: 1 — 5/29/18-active w/NYM

MOST INNINGS: 1.1 - 4/19/18 at ATL w/NYM

39.2 IP) with 54 strikeouts and 18 walks in 31 games with Triple-A Las Vegas...in 6 games with Double-A Binghamton, went 1-0 with a 4.82 ERA (5 ER, 9.1 IP) with 15 strikeouts.

PERSONAL: Gerson Bautista...resides in Juan de Herrera, Dominican Republic.

CAREER: Has appeared in 5 minor league seasons with Boston (2014-17) and New York-NL (2017-18)...originally signed with Boston as a non-drafted free agent on April 1, 2013.

2014: Made his pro debut with the DSL Red Sox, going 2-1 with a 1.03 ERA (7 ER, 61.0 IP) with 32 strikeouts and 21 walks in 13 appearances (12 starts)...led the DSL in ERA.

2015: In 12 games (11 starts) with GCL Red Sox, went 3-3 with a 2.77 ERA (16 ER, 52.0 IP) with 41 strikeouts and 27 walks...ranked 5th in the GCL in ERA.

2016: Split the season between Short-Season-A Lowell and Single-A Greenville, combining for a record of 1-4 with a 2.55 ERA (10 ER, 35.1 IP) with 36 strikeouts and 13 walks...after season, tabbed by *Baseball America* as having the best fastball in Red Sox minor leagues.

2017: Spent the year with two organizations...started the season with High-A Salem in the Red Sox system, going 3-2 with 4 saves and a 5.16 ERA (26 ER, 45.1 IP) with 53 strikeouts and 28 walks in 27 relief appearances...acquired by New York-NL from Boston in a 4-player deal on July 31...assigned to High-A St. Lucie in the Mets organization after the trade and went 0-1 with 5 saves and a 1.26 ERA (2 ER, 14.1 IP) with 20 strikeouts and 3 walks in 10 games.

POSTSEASON EXPERIENCE: None.

BAUTISTA'S PLAYING RECORD

YEAR	CLUB	W-L	ERA	G	GS	CG	SH0	SV	IP	Н	R	ER	HR	HB	BB	S0	WP	BK
2014	DSL Red Sox	2-1	1.03	13	12	0	0	0	61.0	37	15	7	1	21	32	2	8	1
2015	GCL Red Sox	3-3	2.77	12	11	0	0	0	52.0	36	18	16	1	27	41	2	8	0
2016	Lowell	0-0	0.87	8	0	0	0	5	10.1	5	1	1	0	2	13	0	1	0
	Greenville	1-4	3.24	15	0	0	0	1	25.0	20	11	9	3	11	23	2	2	0
2017	Salem	3-2	5.16	27	0	0	0	4	45.1	54	33	26	2	28	53	3	10	1
	St. Lucie	0-1	1.26	10	0	0	0	5	14.1	10	3	2	0	3	20	0	0	0
2018	Binghamton	1-0	4.82	6	0	0	0	0	9.1	12	5	5	0	0	15	1	0	0
	NEW YORK-NL	0-1	12.46	5	0	0	0	0	4.1	8	6	6	2	5	3	0	1	0
	Las Vegas	3-1	5.22	31	0	0	0	3	39.2	54	30	23	3	18	54	2	9	0
Minor	Lg Totals	13-12	3.12	122	23	0	0	18	257.0	228	116	89	10	110	251	12	38	2
ML To	tals	0-1	12.46	5	0	0	0	0	4.1	8	6	6	2	5	3	0	1	0

BAUTISTA'S CAREER TRANSACTIONS

- Signed by Boston as an international free agent on April 1, 2013.
- Acquired by New York-NL along with Jamie Callahan (rhp) and Stephen Nogosek (rhp) from Boston in exchange for Addison Reed (rhp) on July 31, 2017.
- Acquired by Seattle from New York-NL along with Jay Bruce (of), Anthony Swarzak (rhp), Jarred Kelenic (cf) and Justin Dunn (rhp) in exchange for Robinson Canó (inf), Edwin Díaz (rhp) and cash considerations on Dec. 3, 2018.



TIM BECKHAM (1)

POSITION: Infielder

AGE: 29 BORN: 1-27-90 in Griffin, GA

HEIGHT: 6-0 **WEIGHT:** 210 **BATS:** Right **THROWS:** Right

ML SERVICE: 4 years, 134 days

CONTRACT STATUS: Signed through 2019

ACQUIRED: Signed as a free agent on Jan. 10, 2019.

- The Totals Appeared in 96 games with Baltimore, batting .230 (85x369) with 45 runs, 17 doubles, 12 home runs and 35 RBI.
- Strong September In 18 games in the month of September, hit .297 (19x64) with 12 runs, 3 doubles, 3 home runs and 8 RBI.
- Swung on and Belted Recorded his 3rd career multi-homer game on Sept. 23 at New York-AL...homered off J.A. Happ in the 2nd and off A.J. Cole in the 6th...drove in 3 runs in the Orioles 6-3 win.

BECKHAM's CAREER HIGHS

MOST HITS: 5 - 7/20/16 at COL w/TB **MOST HOME RUNS:** 2 - 3 times, last: 9/23/18 at NYY w/BAL **MOST RBI:** 4 - 2 times, last: 5/4/17 vs. MIA w/TB **MOST STOLEN BASES:**

1 - 12 times, last: 4/3/18 at HOU w/BAL LONGEST HITTING STREAK:

12 - 2 times, last: 8/1-8/12/17 w/BAL **CAREER GRAND SLAMS: None**

- Back-to-Back Homered in consecutive games, July 7-8 at Tampa Bay...marked the second time in his career to homer in at least 2 straight games...homered in 3 straight games, Aug. 3-5, 2017 vs. Detroit.
- Play the Hits Tallied a season-high 4 hits on Sept. 1 at Kansas City...doubled, homered and drove in 2 runs in a 5-4 loss...marked his 4th career game of 4+ hits.
- Lost Time Placed on the 10-day disabled list with a left groin strain on April 25 (retroactive to 4/24)...transferred to the 60-day DL on May 13...reinstated from the DL on June 25...appeared on rehab assignments with Double-A Bowie (3 G) and Triple-A Norfolk (4 G).
- Return After being reinstated from the disabled list, hit .246 (70x285) with 37 runs, 13 doubles, 11 home runs and 31 RBI in 73 games.
- PERSONAL: Timothy Lamar Beckham...resides in Atlanta, GA...is actively involved in the community of his hometown of Griffin, Ga., during the offseason; has hosted youth baseball clinics at his alma mater, Griffin (GA) High School, and treated Salvation Army kids to holiday shopping sprees...as a senior at Griffin HS, was the No. 1 high school prospect entering the 2008 draft by Baseball America and No. 1 overall prospect by ESPN.com and Baseball Prospectus...hit .482 his senior year as he led Griffin HS to the Region 4A Championship...as a junior, named Baseball America Youth Player of the Year, MVP of the Aflac All-American High School Baseball Classic (San Diego) and Best Batting Prospect at the 2007 Area Code Games (Long Beach, CA)...Tim (1st overall) and his brother, Jeremy (17th round), were both drafted by the Rays in the 2008 June Draft...was the first No. 1 overall selection to be drafted from Georgia since Mike Ivie (Padres) in 1970.
- CAREER: Selected by Tampa Bay with the first overall pick in the 2008 MLB First-Year Player Draft out of Griffin (GA) High School...made his Major League debut with the Rays on Sept. 19, 2013 vs. Texas...has appeared in parts of 5 Major League seasons with the Rays (2013, 2015-17) and Orioles (2017-18).
- 2008: After being selected by the Rays with the No. 1 overall pick in the June Draft, made his professional debut at Rookie League Princeton...in 46 games with the Rays of the Appalachian League, hit .243 (43x177) with 30 runs, 12 doubles, 2 home runs and 14 RBI...on Aug. 27, promoted to Short-A Hudson Valley for 2 games ...after the season, Baseball America ranked him the No. 1 prospect in the Appalachian League, as well as the No. 2 prospect in the Rays organization (behind David Price) and Best Hitter for Average.
- 2009: In his first full minor league season, appeared in 125 games with Single-A Bowling Green, where he hit .275 (135x491) with 58 runs, 33 doubles, 4 triples, 5 home runs and 63 RBI...following the season, ranked by Baseball America as the 6th-best prospect in the Rays system and the 5th-best prospect in the South Atlantic League.

BECKHAM (continued)

- 2010: Led High-A Charlotte in runs, RBI and walks...in 123 games with the Stone Crabs, hit .256 (119x465) with 68 runs, 23 doubles, 5 triples, 5 home runs, 57 RBI and 22 steals.
- 2011: Played for Team USA at the All-Star Futures Game at Chase Field in Arizona and went 1-for-2 with a double and an RBI...split the season between Double-A Montgomery and Triple-A Durham, batting a combined .271 (142x524) with 28 doubles, 12 home runs and 70 RBI...in 107 games with Montgomery, tallied 34 extra-base hits (25 2B, 2 3B, 7 HR) and 15 stolen bases...ranked by Baseball America as the No. 7 prospect in the Rays organization and the Best Infield Arm in the Rays system following the season.
- 2012: Played the first two weeks of the season with Triple-A Durham but missed the next 50 games while serving a suspension for a second violation of the Minor League Drug Prevention and Treatment Program...returned on June 23...in 72 games with the Bulls, hit .256 (73x285) with 40 runs, 10 doubles, 1 triple, 6 home runs and 28 RBI.
- 2013: Saw his first Major League action, making his debut on Sept. 19 vs. Texas; singled off Tanner Scheppers as a pinch-hitter for his first Major League hit...appeared in 5 games with the Rays, going 3-for-7 (.429) with 1 run and 1 RBI...spent the mjaority of the season with Triple-A Durham, batting .276 (127x460) with 71 runs, 25 doubles, 7 triples, 4 home runs, 51 RBI, 44 walks and 17 stolen bases in 122 games...led the International League with 106 starts at shortstop...helped Durham to the International League title by batting .290 in the postseason...ranked by Baseball America as the No. 9 prospect and the Best Infield Arm in the Rays organization following the season...tore the ACL in his right knee while working out during the offseason and underwent surgery on Dec. 17 in Pensacola, FL; surgery was performed by Dr. James Andrews.
- 2014: Missed the first half of the season while recovering from surgery to repair a torn right ACL...placed on 15-day disabled list March 30 before being transferred to the 60-day DL on June 1...after rehab assignments with the GCL Rays (6 G) and High-A Charlotte (3 G), reinstated from the DL on Aug. 9 and optioned to Triple-A Durham...in 15 games with the Bulls, hit .258 (16x62) with 8 runs, 2 doubles and 4 RBI...hit safely in each of his first 9 games back with Durham.
- 2015: Named to his first career Opening Day roster...appeared in 82 games with the Rays, batting .222 (45x203) with 24 runs, 7 doubles, 4 triples, 9 home runs and 37 RBI...made defensive appearances at second base (38 G, 21 GS), shortstop (28 G, 22 GS) and third base (1 GS)...with 2 outs and runners in scoring position, hit .308 (8x26), tops on the club...belted 3 home runs off the bench, including 2 homers as a pinch-hitter (the first 2 home runs of his career)...on April 11 at Miami, hit a pinch-hit homer off Mike Dunn in the 7th...five days later, on April 16 at Toronto, belted a pinch-hit homer off Aaron Loup in the 6th...on April 11-12 at Miami, had a pinch-hit triple and a pinch-hit home run in consecutive games, becoming the first player to do so since Chicago-NL's Leon Durham on Sept. 18-19, 1982 at Montreal and the first American League player to do so since the St. Louis Browns Chet Laabs on June 14-15, 1940 vs. the New York Giants...in those 2 games, went a combined 4-for-5 with 2 runs and 3 RBI off the bench; was the first player with consecutive multi-hit games off the bench since the Marlins Jeff Conine on Sept. 22-23, 2006...on Oct. 3 vs. Toronto, delivered a 2-out, 2-run, walk-off single off Roberto Osuna for a 4-3 win; marked his first career walk-off hit...optioned to Triple-A Durham in May and again in June...overall, appeared in 11 games with the Bulls, batting .308 (12x39) with 5 runs, 6 doubles and 4 RBI...on 15-day disabled list, June 1-26, with a right hamstring strain, including 4 games on a rehab assignment with High-A Charlotte.
- 2016: Made his second consecutive Opening Day roster...was 1 of 4 AL players to make multiple starts at all four infield positions (also: Marwin Gonzalez-HOU, Jurickson Profar-TEX and Andrew Romine-DET)...appeared defensively at shortstop (25 G, 23 GS), second base (19 G, 16 GS), third base (97 G, 4 GS) and first base (6 G, 5 GS)...in 64 games with the Rays, hit .247 (49x198) with 25 runs, 12 doubles, 5 triples, 5 home runs and 16 RBI...optioned to Triple-A Durham on May 25 before being recalled on June 1... optioned to Durham again on Sept. 1...in 5 games with the Bulls, went 3-for-19 (.158)... hit safely in each of his last 10 games before his final option to Durham, batting .429 (15x35)...from the All-Star break through the end of August, hit .327 (32x98) with 15 runs, 7 doubles, 3 triples, 2 home runs and 9 RBI in 29 games...on July 18 at Colorado, went 5-for-5, marking a career high in hits...from July 18-21 at Colorado and Oakland, tied club records with hits in 8 straight at-bats as well as reaching base safely in 9 straight plate appearances...tripled twice on Aug. 20 vs. Texas.

BECKHAM (continued)

2017: Posted a 3.3 WAR (Baseball-Reference), 6th-best among American League shortstops...combined to bat .278 (148x533) with 67 runs, 18 doubles, 5 triples, 22 home runs, 62 RBI, 36 walks and 6 stolen bases in 137 games with the Rays and Orioles... split the season between the Orioles and the Rays, going to Baltimore in exchange for minor league right-hander Tobias Myers on July 31...in 87 games with the Rays, hit .259 (82x317) with 31 runs, 5 doubles, 3 triples, 12 home runs and 36 RBI...after joining the Orioles, batted .306 (66x216) with 36 runs, 13 doubles, 2 triples, 10 home runs and 26 RBI in 50 games...hit safely in 39 of 50 games with the Orioles, including 19 multi-hit games... set single-season career-highs in games, batting, hits, runs, doubles, home runs, RBI, walks and stolen bases...named AL Player of the Week for July 31-Aug. 6 after batting .583 (14x24) with 6 runs, 3 doubles, 1 triple, 3 home runs and 6 RBI in 6 games...in the month of August, hit .394 (50x127) with 27 runs, 6 home runs and 19 RBI in 29 games... hit safely in 27 of 29 games in the month, including a career-high 12-game hitting streak, Aug. 1-12 and an 11-game hit streak, Aug. 21-Sept. 1...according to the Elias Sports Bureau, his 50 hits in August were 2nd-most in a calendar month in club history, behind only Cal Ripken Jr. in Sept. 1983 (53 H)...collected a multi-hit game in each of his first 5 games with the Orioles, Aug. 1-5, marking the first time in his career with more than 2 consecutive multi-hit games...posted 4 straight multi-hit games, Aug. 9-12...from Aug. 2-6, recorded an RBI in 5 straight games for the first time in his career...recorded a career-high 3 doubles on Aug. 12 at Oakland...belted each of his 3 career leadoff home runs: Aug. 14 and Aug. 16 at Seattle and Sept. 4 vs. New York-AL.

POSTSEASON EXPERIENCE: None.

BECKHAM's PLAYING RECORD

YEAR	CLUB	AVG	G	AB	R	Н	TB	2B	3B	HR	RBI	SH	SF	НВ	BB	S0	SB	CS	SLG	OBP
2008	Princeton	.243	46	177	30	43	61	12	0	2	14	2	3	2	13	43	5	1	.345	.297
	Hudson Valley	.333	2	6	5	2	3	1	0	0	0	0	0	1	2	1	1	0	.500	.556
2009	Bowling Green	.275	125	491	58	135	191	33	4	5	63	0	5	7	34	116	13	10	.389	.328
2010	Charlotte	.256	123	465	68	119	167	23	5	5	57	7	4	4	62	119	22	14	.359	.346
2011	Montgomery	.275	107	418	82	115	165	25	2	7	57	5	3	3	39	91	15	4	.395	.339
	Durham	.255	24	106	12	27	49	3	2	5	13	1	0	1	3	29	2	1	.462	.282
2012	Durham	.256	72	285	40	73	103	10	1	6	28	3	4	2	29	71	6	0	.361	.325
2013	TAMPA BAY	.429	5	7	1	3	3	0	0	0	1	0	1	0	0	0	0	0	.429	.375
	Durham	.276	122	460	71	127	178	25	7	4	51	8	5	5	44	108	17	7	.387	.342
2014	GCL Rays #	.476	6	21	5	10	17	2	1	1	4	0	1	0	3	4	1	0	.810	.520
	Charlotte #	.167	3	12	2	2	2	0	0	0	0	0	0	0	1	4	0	0	.167	.231
	Durham	.258	15	62	8	16	18	2	0	0	4	1	0	0	2	14	0	2	.290	.281
2015	TAMPA BAY	.222	82	203	24	45	87	7	4	9	37	0	4	3	13	69	3	1	.429	.274
	Durham	.308	11	39	5	12	18	6	0	0	4	0	1	0	5	10	2	1	.462	.378
	Charlotte #	.250	4	12	1	3	4	1	0	0	0	0	0	0	0	5	0	0	.333	.250
2016	TAMPA BAY	.247	64	198	25	49	86	12	5	5	16	2	0	1	14	67	2	1	.434	.300
	Durham	.158	5	19	0	3	3	0	0	0	0	0	0	0	1	7	0	1	.158	.200
2017	TAMPA BAY	.259	87	317	31	82	129	5	3	12	36	1	1	2	24	110	5	4	.407	.314
	BALTIMORE	.306	50	216	36	66	113	13	2	10	26	0	0	2	12	57	1	1	.523	.348
2018	BALTIMORE	.230	96	369	45	85	138	17	0	12	35	1	2	3	27	100	1	2	.374	.287
	Bowie #	.125	3	8	1	1	1	0	0	0	0	0	0	0	2	0	1	0	.125	.300
	Norfolk #	.133	4	15	1	2	3	1	0	0	0	0	0	0	1	5	0	0	.200	.188
Minor	Lg Totals	.266	672	2596	389	690	983	144	22	35	295	27	26	25	241	627	85	41	.379	.331
ML To	tals	.252	384	1310	162	330	556	54	14	48	151	4	8	11	90	403	12	9	.424	.304

BECKHAM'S CAREER TRANSACTIONS

- Selected by Tampa Bay in the 1st round (1st overall) of the 2008 MLB First-Year Player Draft...signed by Rays scout Milt Hill.
- On 60-day disabled list, March 30-Aug. 9, 2014, while recovering from right knee surgery...included rehab assignments with the GCL Rays and Charlotte.
- On 15-day disabled list, June 1-26, 2015, with a right hamstring strain...included a rehab assignment with Charlotte.
- Acquired by Baltimore from Tampa Bay in exchange for Tobias Myers (rhp) on July 31, 2017.
- On 60-day disabled list, April 25 (retro to 4/24)-June 25, 2018, with a left groin strain...
 included rehab assignments with Bowie and Norfolk.
- Signed by Seattle as a free agent on Jan. 10, 2019.



BRADEN BISHOP (5)

POSITION: Outfielder

AGE: 25, turns 26 on Aug. 22

BATS: Right THROWS: Right HEIGHT: 6-1 WEIGHT: 190

ML SERVICE: None

CONTRACT STATUS: Signed through 2019

ACQUIRED: Selected by Seattle in the 3rd round of the 2015 MLB First-Year Player Draft...signed by Mariners scout Jeff Sakamoto.

2018:

- The Totals Hit .284 (98x345) with 70 runs, 20 doubles, 8 home runs, 33 RBI, 37 walks and 5 stolen bases in 84 games with Double-A Arkansas.
- Injury Had season-ending surgery after being hit by a pitch on his right forearm on July 19.
- League Leader At the time of his injury on July 19, ranked 2nd in the Texas League in runs (70), T9th in hits (98), T10th in doubles (20) and T11th in walks (37).
- Heating Up Went 14-for-91 (.154) in his first 23 games, spanning April 5-May 4, but reached base safely in 52 of his final 61 games, including 44 games with at least 1 hit... over this stretch, from May 5-July 19, hit .331 (84x254) with 56 runs, 16 doubles, 6 home runs, 24 RBI, 5 HBP, 24 walks and 4 steals, raising his season average from .154 to .284.
- Hey Now Started in center field for the North Division in the Texas League All-Star Game.
- Honors Texas League Player of the Month (June)...TL Player of the Week (May 28-June 3).
- Community All-Star Honored by the Mariners as the recipient of the Dan Wilson Community Service Award for his effort in the Little Rock community...participated in numerous community events, speaking appearances and autograph sessions.
- Moving On Up Added to the 40-man roster on Nov. 16.
- PERSONAL: Braden Adam Bishop...resides in San Carlos, CA...graduated from St. Francis (CA) High School in 2012...played 3 seasons at University of Washington (2013-15), where he was First-Team All-Pac-12 and All-Pac-12 Defensive Team in 2015...established 4MOM Foundation to raise awareness for early-onset Alzheimer's Disease after his mom, Suzy Bishop, was diagnosed with the disease in the fall of 2014...in Spring Training of 2018, donated money to Alzheimer's research for every hit he recorded.
- **2015:** Began pro career with Short-A Everett...Northwest League Post-Season All-Star... tied for Northwest League lead in HBP (12), while also ranking 2nd in average (.320), T8th in hits (70), 9th in on base percentage (.367) and 12th in OPS (.760)...Northwest League Player of the Week, Aug. 17-23...reached base safely in 47 of 54 games with an at-bat... named Mariners No. 7 prospect by *Baseball America* heading into the 2016 season.
- 2016: Hit .273 (113x414) with 57 runs, 11 doubles, 1 triple, 3 home runs, 43 RBI, 36 walks and 8 stolen bases in 104 games combined between Single-A Clinton (4/7-6/28) and High-A Bakersfield (6/29-end of season)...totaled 31 multi-hit games.
- 2017: Spent majority of season with High-A Modesto, but also appeared in 31 games with Double-A Arkansas (7/22-end)...combined to hit .306 (147x480) wth 89 runs, 34 double, 4 triples, 3 home runs, 43 RBI, 10 HBP, 60 walks and 22 stolen bases in 119 games... Cal League North Division All-Star...went 4-for-4 with 3 runs, 1 double, 1 triple and 2 stolen bases to earn Cal League All-Star Game MVP honors...among Cal League leaders, ranked T11th in walks (45), 12th in average (.296) and stolen bases (16)...season-high 16-game hit streak, April 7-24, batting .403 (27x67)...promoted to Arkansas on July 22.

POSTSEASON EXPERIENCE: None.

BISHOP's PLAYING RECORD

YEAR	CLUB	AVG	G	AB	R	Н	TB	2B	3B	HR	RBI	SH	SF	HB	BB	S0	SB	CS	SLG	OBP
2015	Everett	.320	56	219	34	70	86	8	1	2	22	11	1	12	5	33	13	3	.393	.367
2016	Clinton	.290	63	248	38	72	82	5	1	1	21	6	1	4	25	48	6	1	.331	.363
	Bakersfield	.247	41	166	19	41	53	6	0	2	22	4	1	2	11	39	2	0	.319	.300
2017	Modesto	.296	88	355	71	105	142	25	3	2	32	4	1	7	45	65	16	4	.400	.385
	Arkansas	.336	31	125	18	42	56	9	1	1	11	1	1	3	15	15	6	1	.448	.417
2018	Arkansas	.284	84	345	70	98	142	20	0	8	33	3	3	6	37	68	5	2	.412	.361
Minor	Lg Totals	.294	363	1458	250	428	561	73	6	16	141	29	8	34	138	268	48	11	.385	.366

BISHOP's CAREER TRANSACTIONS

 Selected by Seattle in the 3rd round of the 2015 MLB First-Year Player Draft...signed by Mariners scout Jeff Sakamoto.



CHASEN BRADFORD (60)

POSITION: Right-Handed Pitcher

AGE: 29 (turns 30 Aug. 5)

BATS: Right THROWS: Right HEIGHT: 6-1 WEIGHT: 226

ML SERVICE: 1 year, 84 days

CONTRACT STATUS: Signed through 2019

ACQUIRED: Claimed off waivers from New York-NL on Jan. 19, 2018

2018:

- The Totals Went 5-0 with 2 holds and a 3.69 ERA (22 ER, 53.2 IP) with 38 strikeouts and 14 walks in 46 games over 4 stints with Seattle.
- Don't Walk Issued 14 walks in 53.2 innings (2.35 BB/9.0 IP) in 46 relief appearances...ranked 23rd in BB/9.0 IP among AL relievers.
- **Reliable** His 53.2 innings were 3rd-most among Mariners relievers.

BRADFORD's CAREER HIGHS

MOST STRIKEOUTS: 4 — 9/9/17 vs. CIN w/NYM LOW-HIT GAME: None

LONGEST WINNING STREAK:

2 - 8/2/17-active

LONGEST LOSING STREAK: None MOST INNINGS:

3.0, 2 times - last: 8/19/18 vs. LAD

- On the Road In 18 games on the road, was 2-0 with 1 hold and a 1.61 ERA (4 ER, 22.1 IP).
- Strong Start Was 4-0, 1.75 (5 ER, 25.2 IP) with 2 holds in 22 games, April 9-June 11.
- Rough Over his last 24 outings (6/12-9/26), was 1-0 with a 5.46 ERA (17 ER, 28.0 IP).
- Homer 12 of the 22 earned runs he allowed came via 9 home runs, all at T-Mobile Park.
- Eating Innings Twice worked a career-high 3.0 innings (4/9 at KC and 8/19 vs. LAD).
 Tacoma In 7 games with Triple-A Tacoma, had 1 save...tossed 6.2 scoreless innings.

PERSONAL: Chasen David Bradford...graduated from Silverado (NV) High School in 2008... First-Team All-State, First-Team All-Southern Nevada and First-Team All-Sunrise Region honors as a junior...pitched two seasons apiece at Southern Nevada and Central Florida. CAREER: Selected by the Mets in the 35th round of the 2011 Draft...ML debut on June 25, 2017 at the Giants...has appeared in 2 ML seasons with the Mets (2017) and Mariners (2018).

2011: Began his career with Kingsport, posting a 3.51 ERA (13 ER, 33.1 IP) in 21 games. **2012:** With Single-A Savannah was 4-5 with 2.47 ERA (14 ER, 51.0 IP) with 41 strikeouts in 37 games. **2013:** Began season with Single-A St. Lucie before promotion to Double-A Binghamton on July 9.

2014: Began the season with Double-A Binghamton before promotion to Triple-A Las Vegas on June 9. 2015: In 53 outings with Triple-A Las Vegas, was 5-4, 4.10 ERA (29 ER, 63.2 IP) with 7 saves. 2016: In 56 games with Triple-A Las Vegas, going 5-3, 4.80 ERA (35 ER, 65.2 IP) with 5 saves. 2017: Was 2-0, 3.74 ERA (14 ER, 33.2 IP) in 28 outings over 2 stints with the Mets...ML debut

June 25 at the Giants...first ML win Aug. 2 at the Rockies...did not allow a run in 23 of 28 games...was 1-1, 4.04 (16 ER, 35.2 IP) with 11 saves in 33 games with Triple-A Las Vegas. **POSTSEASON EXPERIENCE:** None.

BRADFORD'S PLAYING RECORD

YEAR	CLUB	W-L	ERA	G	GS	CG	SHO	SV	IP	Н	R	ER	HR	HB	BB	S0	WP	BK
2011	Kingsport	0-0	3.51	21	0	0	0	1	33.1	35	14	13	2	3	7	37	5	0
2012	Savannah	4-5	2.47	37	0	0	0	3	51.0	43	21	14	3	0	14	41	3	0
2013	St. Lucie	6-2	3.71	30	0	0	0	3	43.2	45	18	18	3	0	9	43	1	0
	Binghamton	3-1	0.71	20	0	0	0	1	25.1	19	6	2	1	0	8	18	1	0
2014	Binghamton	1-2	2.03	23	0	0	0	11	26.2	26	8	6	0	0	6	25	2	0
	Las Vegas	3-2	3.52	34	0	0	0	5	46.0	54	21	18	6	0	4	41	4	0
2015	Las Vegas	5-4	4.10	53	0	0	0	7	63.2	86	35	29	3	4	14	46	2	0
2016	Las Vegas	5-3	4.80	56	0	0	0	5	65.2	84	39	35	5	1	13	54	3	0
2017	Las Vegas	1-1	4.04	33	0	0	0	11	35.2	47	20	16	3	0	7	28	4	0
	NEW YORK-NL	2-0	3.74	28	0	0	0	0	33.2	30	17	14	3	0	13	27	1	0
2018	Tacoma	0-0	0.00	7	0	0	0	1	6.2	5	0	0	0	0	0	4	0	0
	SEATTLE	5-0	3.69	46	0	0	0	0	53.2	55	23	22	9	5	14	38	1	0
Minor	Lg Totals	28-20	3.42	314	0	0	0	48	397.2	444	182	151	26	8	82	337	25	0
ML To	tals	7-0	3.71	74	0	0	0	0	87.1	85	40	36	12	5	27	65	2	0

BRADFORD'S CAREER TRANSACTIONS

- Selected by New York-NL in 35th round of 2011 MLB First-Year Player Draft.
- Claimed off waivers by Seattle from New York-NL on Jan. 19, 2018.



BRANDON BRENNAN (65)

POSITION: Right-Handed Pitcher

AGE: 27, turns 28 on July 26 BORN: 7-26-91 in Mission Viejo, CA BATS: Right THROWS: Right HEIGHT: 6-4 WEIGHT: 225

ML SERVICE: None

CONTRACT STATUS: Signed through 2019

ACQUIRED: Selected from Colorado in the Rule 5 Draft on Dec. 13, 2018.

2018:

- The Totals Between Double-A Birmingham and Triple-A Charlotte, was 5-4 with 1 save and a 3.25 ERA (27 ER, 74.2 IP) with 79 strikeouts and 24 walks in 44 games (1 start).
- The Story from Birmingham Spent most of the season with the Barons, where he was
 4-3 with 1 save and a 3.10 ERA (24 ER, 69.2 IP) with 70 strikeouts and 21 walks in 40
 games (1 start)...among Southern League relievers, ranked 3rd in opponents' average
 against (.197/50x254) and fewest walks per 9.0 innings (2.49).
- Queen City Promoted to Triple-A Charlotte on Aug. 25 and went 1-1 with a 5.40 ERA (3 ER, 5.0 IP) with 9 strikeouts and 3 walks in 4 relief appearances.
- **PERSONAL:** Brandon Sean Michael Brennan...resides in San Juan Capistrano, CA... graduated from Capistrano Valley (CA) High School in 2010...attended the University of Oregon and Orange Coast College, where he pitched for 1 season.
- CAREER: Has appeared in 7 minor league seasons in the White Sox (2012-18) organization... selected by Colorado in the 40th round of the 2010 MLB Draft but did not sign...selected and signed by Chicago-AL in the 4th round of the 2012 Draft out of Orange Coast College.
- **2012:** Made his pro debut with Rookie League Great Falls and appeared in 14 games (7 starts). **2013:** In 15 starts with Single-A Kannapolis, was 4-9 with a 5.53 ERA (50 ER, 81.1 IP).
- 2014: Began the year on the DL with a right elbow injury...made 5 rehab starts with Rookie League Great Falls...split the remainder of the season between Single-A Kannapolis and High-A Winston-Salem, combining for a record of 4-0 with a 2.79 ERA in 9 starts.
- 2015: On the disabled list to start the year (strain in chest)...reinstated June 15 and assigned to High-A Winston-Salem, where he went 3-4 with a 3.55 ERA (23 ER, 58.1 IP) with 39 strikeouts and 24 walks in 12 starts...on the DL (right middle finger blister), Aug. 6-22.
- 2016: Between Double-A Birmingham and High-A Winston-Salem, was 3-12 with a 6.78 ERA (78 ER, 103.1 IP) with 78 strikeouts and 40 walks in 31 outings (15 starts).
- 2017: Worked exclusively out of the bullpen...with Double-A Birmingham, was 2-2 with 9 saves and a 5.36 ERA (25 ER, 42.0 IP) with 39 strikeouts and 20 walks in 28 outings...in 14 games with Triple-A Charlotte, posted a 3.06 ERA (6 ER, 17.2 IP) with 6 saves.

POSTSEASON EXPERIENCE: None.

BRENNAN'S PLAYING RECORD

YEAR	CLUB	W-L	ERA	G	GS	CG	SH0	SV	IP	Н	R	ER	HR	HB	BB	S0	WP	BK
2012	Great Falls	3-2	4.34	14	7	0	0	0	37.1	44	27	18	2	2	16	31	5	1
2013	Kannapolis	4-9	5.53	15	15	0	0	0	81.1	99	66	50	7	3	27	54	8	1
2014	Great Falls	1-1	3.20	5	5	0	0	0	19.2	17	8	7	2	2	7	12	3	0
	Kannapolis	2-0	2.55	3	3	0	0	0	17.2	11	5	5	0	0	6	15	0	0
	Winston-Salem	2-0	2.93	6	6	0	0	0	30.2	32	11	10	1	1	12	22	1	0
2015	Winston-Salem	3-4	3.55	12	12	0	0	0	58.1	55	29	23	2	0	24	39	8	2
2016	Birmingham	2-8	8.09	24	8	0	0	0	65.2	90	63	59	5	4	29	54	6	0
	Winston-Salem	1-4	4.54	7	7	2	1	0	37.2	44	19	19	1	1	11	24	3	0
2017	Birmingham	2-2	5.36	28	0	0	0	9	42.0	47	28	25	1	2	20	39	9	0
	Charlotte	0-0	3.06	14	0	0	0	6	17.2	16	6	6	0	1	9	16	2	0
2018	Birmingham	4-3	3.10	40	1	0	0	1	69.2	54	28	24	4	2	21	70	9	0
	Charlotte	1-1	5.40	4	0	0	0	0	5.0	3	3	3	0	0	3	9	1	0
Minor	Lg Totals	25-34	4.64	172	64	2	1	16	482.2	512	293	249	25	18	185	385	55	4

BRENNAN'S CAREER TRANSACTIONS

- Selected by Colorado in the 40th round of the 2010 MLB First-Year Player Draft...did not sign.
- Selected by Chicago-AL in the 4th round of the 2012 MLB First Year Player Draft...
 signed by White Sox scout Mike Baker.
- Signed by Colorado as a minor league free agent on Nov. 13, 2018.
- Selected by by Seattle from Colorado in the Rule 5 Draft on Dec. 13, 2018.



JAY BRUCE (32)

POSITION: Outfielder

AGE: 31, turns 32 on April 3
BATS: Left THROWS: Left

ML SERVICE: 10 years, 125 days

CONTRACT STATUS: Signed through 2020

ACQUIRED: In trade with New York-NL along with Anthony Swarzak (rhp), Gerson Bautista (rhp), Jarred Kelenic (cf) and Justin Dunn (rhp) in exchange for Robinson Canó (inf), Edwin Díaz (rhp) and cash considerations on Dec. 3, 2018.

2018:

- The Totals Hit .223 (71x319) with 31 runs, 18 doubles, 9 home runs and 37 RBI in 94 games with the Mets.
- DL Stint On the 10-day disabled list, June 19 (retro to 6/18)-August 24, 2018, with a sore right hip.
- Walk This Way Posted a careerbest 11.4% walk rate (41 BB, 361 PA).
- Grand Salami Time Belted two grand slam home runs: April 5 at Washington (Brandon Kintzler) and Sept. 12 vs. Miami (Ben Meyer).

BRUCE'S CAREER HIGHS

MOST HITS: 5 - 6/17/15 vs. DET w/CIN **MOST HOME RUNS:**

BORN: 4-3-87 in Beaumont, TX

HEIGHT: 6-3 WEIGHT: 227

3 - 8/27/10 vs. CHC w/CIN MOST RBI: 6 - 5/2/17 at ATL w/NYM MOST STOLEN BASES:

2 — 3 times, last: 4/19/16 vs. COL w/CIN LONGEST HITTING STREAK: 13 — 7/27-8/9/08 w/CIN CAREER GRAND SLAMS:

7 — last: 9/12/18 (#1) vs. MIA w/NYM

- On the Mend Appeared in 7 games on a rehab assignment with High-A St. Lucie...hit .360 (9x25) with 3 runs, 1 double, 1 home run, 2 RBI and 2 walks.
- PERSONAL: Jay Allen Bruce...resides in Houston, TX, with wife, Hannah, and sons, Carter and Max...graduated from West Brook High School (Beaumont, TX) in 2005...was a National High School Player of the Year candidate his senior season after batting .538 with 12 home runs, 31 RBI and 13 stolen bases...donated \$100,000 to help upgrade the baseball field and stadium at Brian Wilson Field, home to the University of Cincinnati Clermont College's baseball squad...became a charter member of the Taylor Hooton Foundation's advisory board in 2014; the Hooton Foundation is widely acknowledged as the leader in the advocacy against the use of performance and appearance-enhancing drugs by the youth of America...in the aftermath of Hurrican Harvey, assisted in raising more than \$350,000 including a personal donation of \$100,000 for his flood and hurricane-ravaged hometown of Beaumont, TX.
- CAREER: 3-time All-Star (2011-12, '16) and 2-time Silver Slugger Award winner (2012-13)... is 1 of 9 players with at least 9 seasons of 20-plus homers since 2008...5-time National League Player of the Week...named NL Player of the Month for May, 2011...has homered against every current Major League franchise...among outfielders since 2008, ranks 4th in home runs (276) and 5th in RBI (847)...has appeared in parts of 11 Major League seasons with Cincinnati (2008-16), New York-NL (2016-17, '18) and Cleveland (2017)... selected by Cincinnati in the 1st round (12th overall) of the 2005 Draft out of West Brook High School (Beaumont, TX)...made his Major League debut with the Reds on May 27, 2008 vs. Pittsburgh and went 3-for-3 with a double and 2 RBI.
- 2005: In his first professional season, was ranked by Baseball America as the top prospect in the Pioneer League and the 2nd-best prospect in the Gulf Coast League.
- 2006: At Single-A Dayton, was *Baseball America*'s Single-A Player of the Year as well as a *BA* minor league All-Star...was MVP of the Midwest League All-Star Game after going 3-for-5 with 3 runs, 1 double, 1 home run and 2 RBI...Midwest League Postseason All-Star...after the season, named the top prospect in the Midwest League, as well as the No. 2 prospect in Cincinnati's organization, by *Baseball America*...in 117 games with Dayton, hit .291 (129x444) with 42 doubles, 16 home runs and 81 RBI.
- 2007: Was named Minor League Player of the Year by Baseball America, Sporting News and the Reds organization...made stops with High-A Sarasota, Double-A Chattanooga and Triple-A Louisville, and hit a combined .319 (166x521) with 46 doubles, 26 home runs, 89 RBI, 47 walks, a .375 on-base percentage and a .587 slugging mark (.962 OPS)...went 1-for-3 with a triple for the U.S. team in the All-Star Futures Game in San Francisco...after the season, named the top prospect in the Reds organization, the International League and the Florida State League by Baseball America.

BRUCE (continued)

- 2008: Finished 5th in NL Rookie of the Year Award voting...selected from Triple-A Louisville on May 27 and made his Major League debut that night vs. Pittsburgh; went 3-for-3 with a double and 2 RBI...his first career home run was a walk-off homer off Atlanta's Manny Acosta on May 31...in his first week in the Major Leagues, had 15 hits and 3 home runs... was a TOPPS Major League Rookie All-Star...overall, hit .254 (105x413) with 17 doubles, 21 home runs and 52 RBI in 108 games with the Reds...led NL rookies with 8 outfield assists...at the time of his promotion (5/27), led the International League in batting and hits, while ranking 3rd in slugging, 4th in runs, T4th in extra-base hits and T5th in RBI.
- 2009: Ranked 2nd on the club with 22 home runs despite a two-month stint on the disabled list...led the Reds with 89 starts in right field...his 11 outfield assists were T5th-most in the NL...missed 57 games while on the 15-day DL, July 12-Sept. 13, with a broken right wrist suffered while diving for a ball on July 11 at New York-NL...from Sept. 3-13, appeared in 10 games on a rehab assignment with Triple-A Louisville, including 5 games during the International League playoffs...over his last 12 games of the season, hit .375 (12x32) with 9 runs, 3 doubles, 4 home runs, 13 RBI and 7 walks...hit .223 (77x345) with 47 runs, 15 doubles, 2 triples, 22 home runs and 58 RBI in 101 games with Cincinnati.
- 2010: Had the best Major League season of his career to date...in 148 games with the Reds, hit .281 (143x509) with 80 runs, 23 doubles, 5 triples, 25 home runs, 70 RBI, 58 walks and a .353 on-base percentage...was NL Player of the Week for Sept. 27-Oct. 3...in the month of August, hit .333 (27x81) with 16 runs, 8 home runs, 17 RBI and 11 walks in 25 games...had a club-best 5 multi-homer games, including a career-high 3 home runs on Aug. 27 vs. Chicago-NL...after going 1-for-19 in his first 6 games, hit .290 (142x490) for the remainder of the year...from Aug. 31-Sept. 12, missed 12 games with pain in his right side...had 8 home runs in 16 games, Aug. 13-30, until the right side injury...returned from the injury on Sept. 13 and had 2 home runs and 4 RBI in a 7-2 win vs. Arizona that night... went on to hit .346 (18x52) with 7 home runs and 12 RBI over his last 18 games...in a 3-2 win over Houston on Sept. 28, belted a walk-off home run to clinch the NL Central title.
- 2011: Earned his first All-Star Game appearance...finalist for the Rawlings Gold Glove Award...hit .256 (150x585) with 84 runs, 27 doubles, 32 home runs, 97 RBI, 71 walks and a .341 on-base percentage in 157 games with the Reds...among NL leaders, ranked 8th in home runs, T8th in RBI, T8th in intentional walks (14) and T6th in outfield assists (10)... on Sept. 27 at New York-NL, reached the 100-home run plateau at 24 years, 177 days of age...NL Player of the Month for May after leading the league in home runs (12), RBI (33), slugging (.739), runs (23) and extra-base hits (19) during May...two-time NL Player of the Week: May 23-29 and Aug. 8-14...Reds nominee for the Roberto Clemente Award.
- 2012: Named to the NL All-Star Team for the second year in a row...earned his first Silver Slugger Award...Reds nominee for the Hank Aaron Award...finalist for the Rawlings Gold Glove Award...finished 10th in NL Most Valuable Player voting...was 1 of 3 NL players with at least 35 doubles, 30 home runs and 90 RBI, joining Ryan Braun and Adam LaRoche...in 155 games with the Reds, hit .252 (141x560) with 89 runs, 35 doubles, 34 home runs, 99 RBI, 62 walks and a .327 on-base percentage...among NL leaders, ranked 3rd in home runs, 9th in RBI, 4th in extra-base hits (74), 8th in slugging (.514) and 8th in total bases (288)...two-time NL Player of the Week: April 23-29 and Sept. 3-9.
- 2013: Won his second consecutive Silver Slugger Award after leading all Major League right fielders in doubles, home runs, RBI and extra-base hits...was the club's Wilson Defensive Player of the Year recipient...for the second straight year, was a finalist for MLB's Hank Aaron Award and for the third consecutive season, was a finalist for the Rawlings Gold Glove Award...for the second year in a row, finished 10th in NL Most Valuable Player voting...earned the Joe Nuxhall Good Guy Award from the Cincinnati Chapter of the BBWAA...hit .262 (164x626) with 89 runs, 43 doubles, 30 home runs, 109 RBI, 63 walks and a .478 slugging percentage in 160 games with the Reds...led the club in doubles, home runs, RBI and total bases (299)...joined Chris Davis-BAL as the only players in the Majors to eclipse 40 doubles, 30 home runs and 100 RBI...among NL leaders, ranked 2nd in extra-base hits (74), T2nd in RBI, 3rd in home runs, T3rd in doubles, T3rd in outfield assists (13) and 4th in total bases (299)...from June 14-22, homered in 7 of 9 games (8 HR, 9 RBI)...in a 4-3 win over Milwaukee on June 14, belted his 5th career walk-off home run... on June 21 at Arizona, hit his 150th career home run...on Sept. 17 at Houston, the native of nearby Beaumont, hit his 30th homer of the season, a grand slam off Jordan Lyles, which produced his 100th RBI of the season.

BRUCE (continued)

- 2014: Appeared in 137 games with the Reds, batting .217 (107x493) with 71 runs, 21 doubles, 18 home runs and 66 RBI...spent just 2 weeks (May 6-20) on the 15-day disabled list following arthroscopic surgery to repair the torn meniscus in his left knee...from June 20-26, recorded an extra-base hit in 7 straight games, the longest such streak of his career... missed 3 games while on the bereavement list, July 29-31...on April 3 vs. St. Louis, celebrated his 27th birthday with 2 hits, including a 2-run home run...on June 3 vs. San Francisco, recorded an RBI-double off Tim Lincecum for his 500th career RBI...on July 27 vs. Washington, tallied his 500th career run scored...on Aug. 18 at St. Louis, made his 890th career appearance in right field, surpassing Ival Goodman (1935-42) for the most games at that position in club history...nominated for the Bob Feller Act of Valor Award.
- 2015: His 65 extra-base hits (35 2B, 4 3B, 26 HR) were tied with A.J. Pollack-ARI for 8th-most in the National League...hit .226 (131x580) with 72 runs, 35 doubles, 26 home runs and 87 RBI in 157 games with the Reds...recorded 45 RBI after the All-Star Break, 8th-most in the NL...tallied 11 outfield assists, 3rd-most in the NL...from May 14-June 4, reached base safely in a season-high 17 straight games, batting .333 (19x57) with a .465 on-base percentage...tallied a season-high 7-game hitting streak, June 16-24, batting .467 (14x30)...had a pair of multi-homer games (6/7 vs. SD and 9/20 at MIL)... homered on Opening Day vs. Pittsburgh...recorded his 4th career grand slam on April 21 at Milwaukee (off Mike Fiers)...in a 4-0 win on June 7 vs. San Diego, belted 2 homers and drove in all 4 runs...in a 13-inning, 8-4 win vs. Detroit on June 17, tallied a career-high 5 hits...homered in a pair of 1-0 wins: July 10 at Miami (off David Phelps) and July 29 at St. Louis (off John Lackey)...on Aug. 10 at San Diego, recorded his 200th career home run (off Ian Kennedy)...reached the 1,000-hit plateau with a single off Jeff Locke on Sept. 7 vs. Pittsburgh...for the second year in a row, nominated for the Bob Feller Act of Valor Award.
- 2016: Split the season between Cincinnati and New York-NL, batting a combined .250 (135x539) with 74 runs, 27 doubles, 33 home runs and 99 RBI in 147 games...acquired by the Mets from the Reds for Dilson Herrera (inf) and Max Wotell (lhp) on Aug. 1...at the time of the trade, was batting .265 (98x370) with 60 runs, 22 doubles, 25 home runs and 80 RBI in 97 games with Cincinnati...became the first player to be traded during a season while leading his league in RBI since the stat became an official stat in 1920 (Elias Sports Bureau)...among NL leaders, ranked T6th in home runs and 8th in RBI...after joining the Mets, hit .219 (37x169) with 14 runs, 5 doubles, 8 home runs and 19 RBI in 50 games... homered in a career-best 5 straight games, July 23-27...homered in 3 consecutive games, Sept. 27-30...on Sept. 24 vs. Philadelphia, hit his first career pinch-hit home run; was his 30th homer of the season and marked his 4th career 30-homer season.
- 2017: Was traded mid-season for the second year in a row...between New York-NL and Cleveland, hit .254 (141x555) with 82 runs, 29 doubles, 36 home runs and 101 RBI in 146 games...his 36 home runs marked a career-high...was the second time in his career to eclipse 100 RBI...acquired by the Indians from the Mets for Ryder Ryan (rhp) on Aug. 9... at the time of the trade, was batting .256 (104x406) with 61 runs, 20 doubles, 29 home runs and 75 RBI in 103 games with the Mets...after joining the Indians, hit .248 (37x149) with 21 runs, 9 doubles, 7 home runs and 26 RBI in 43 games...had 5 multi-homer games, tied for 8th-most in the Majors in 2017 and tied for most in a season in his career (also: 2010)...among NL leaders at the All-Star break, ranked T4th in home runs (23) and T9th in extra-base hits (41)...on April 19 vs. the Phillies, went 3-for-4 with 2 home runs and 5 RBI, marking the 4th time in his career that he delivered a pair of go-ahead home runs in the same game...on May 2 at Atlanta, went 2-for-5 with 2 home runs, including a grand slam, and a career-high 6 RBI...from July 4-8, homered in 3 straight games...on Aug. 18 at Kansas City, recorded his 25th career multi-homer game, including his 5th of the season... on Sept. 14 vs. Kansas City, delivered a walk-off RBI-double to extend the Indians winning streak to 22 consecutive games.
- POSTSEASON EXPERIENCE: Has appeared in 5 postseason series: 2 National League Wild Card Games, 1 American League Division Series and 2 National League Division Series...has hit .250 (13x52) with 8 runs, 3 doubles, 4 home runs, 10 RBI, 6 walks and a .333 on-base percentage in 15 career postseason games....made his postseason debut with the Reds in 2010 and went 3-for-8 over 3 games vs. the Phillies...in the 2012 NLDS vs. San Francisco, hit safely in 4 of 5 games and recorded an RBI in each of the first 3 games...in the 2017 ALDS vs. New York-NL, homered in each of the first two games of the series, both Cleveland victories.

BRUCE'S PLAYING RECORD

YEAR	CLUB	AVG	G	AB	R	Н.	TB	2B	3B	HR	RBI	SH	SF	HB	BB	S0	SB	CS	SLG	OBP
2005	GCL Reds	.270	37	122	29	33	61	9	2	5	25	0	2	1	11	31	4	6	.500	.331
	Billings	.257	17	70	16	18	32	2	0	4	13	0	0	0	11	22	2	2	.457	.358
2006	Dayton	.291	117	444	69	129	229	42	5	16	81	0	6	4	44	106	19	9	.516	.355
2007	Sarasota	.325	67	268	49	87	157	27	5	11	49	0	4	2	24	67	4	4	.586	.379
	Chattanooga	.333	16	66	10	22	43	7	1	4	15	0	0	0	8	20	2	1	.652	.405
	Louisville	.305	50	187	28	57	106	12	2	11	25	0	1	1	15	48	2	2	.567	.358
2008	Louisville	.364	49	184	34	67	116	9	5	10	37	0	5	0	12	45	8	1	.630	.393
	CINCINNATI	.254	108	413	63	105	187	17	1	21	52	0	2	4	33	110	4	6	.453	.314
2009	CINCINNATI	.223	101	345	47	77	162	15	2	22	58	1	1	2	38	75	3	3	.470	.303
	Louisville #	.278	5	18	3	5	5	0	0	0	0	0	0	0	2	3	2	0	.278	.350
2010	CINCINNATI	.281	148	509	80	143	251	23	5	25	70	0	5	1	58	136	5	4	.493	.353
2011	CINCINNATI	.256	157	585	84	150	277	27	2	32	97	1	2	5	71	158	8	7	.474	.341
2012	CINCINNATI	.252	155	560	89	141	288	35	5	34	99	0	7	4	62	155	9	3	.514	.327
2013	CINCINNATI	.262	160	626	89	164	299	43	1	30	109	0	5	2	63	185	7	3	.478	.329
2014	CINCINNATI	.217	137	493	71	107	184	21	1	18	66	1	5	2	44	149	12	3	.373	.281
2015	CINCINNATI	.226	157	580	72	131	252	35	4	26	87	0	9	2	58	145	9	5	.434	.294
2016	CINCINNATI	.265	97	370	60	98	207	22	6	25	80	0	3	2	27	83	4	2	.559	.316
	NEW YORK-NL	.219	50	169	14	37	66	5	0	8	19	0	0	1	17	43	0	0	.391	.294
2017	NEW YORK-NL	.256	103	406	61	104	211	20	0	29	75	0	2	1	39	102	0	1	.520	.321
	CLEVELAND	.248	43	149	21	37	71	9	2	7	26	0	1	1	18	37	1	0	.477	.331
2018	NEW YORK-NL	.223	94	319	31	71	118	18	1	9	37	0	1	0	41	75	2	3	.370	.310
	St. Lucie #	.360	7	25	3	9	13	1	0	1	2	0	0	0	2	6	0	0	.520	.407
Minor	Lg Totals	.309	365	1384	241	427	762	109	20	62	247	0	18	8	129	348	43	25	.551	.366
ML To	tals	.247	1510	5524	782	1365	2573	290	30	286	875	3	43	27	569	1453	64	40	.466	.318

MLB Rehab Assignment

WILD CARD

YEAR CLUB, OPP	AVG	G	AB	R	Н	TB	2B	3B	HR	RBI	SH	SF	HB	BB	S0	SB	CS	SLG	OBP
2013 CIN, PIT	.250	1	4	0	1	1	0	0	0	1	0	0	0	0	2	0	0	.250	.250
2016 NYM, SF	.000	1	3	0	0	0	0	0	0	0	0	0	0	0	1	0	0	.000	.000
WC Totals	.143	2	7	0	1	1	0	0	0	1	0	0	0	0	3	0	0	.143	.143

DIVISION SERIES

YEAR CLUB, 0	PP AVG	G	AB	R	Н	TB	2B	3B	HR	RBI	SH	SF	НВ	BB	S0	SB	CS	SLG	OBP
2010 CIN, PHI	.250	3	8	1	2	5	0	0	1	1	0	0	0	2	0	0	0	.625	.400
2012 CIN, SF	.263	5	19	2	5	10	2	0	1	4	0	0	1	2	2	0	1	.526	.364
2017 CLE, NY	Y .278	5	18	5	5	12	1	0	2	4	0	1	0	2	8	0	0	.667	.333
DS Totals	.267	13	45	8	12	27	3	0	4	9	0	1	1	6	10	0	1	.600	.358

ALL-STAR GAME

YEAR	CLUB, SITE	AVG	G	AB	R	Н	TB	2B	3B	HR	RBI	SH	SF	HB	BB	S0	SB	CS	SLG	OBP
2011	NL, Philadelphia	.000	1	1	0	0	0	0	0	0	0	0	0	0	0	1	0	0	.000	.000
2012	NL, Kansas City	.000	1	2	0	0	0	0	0	0	0	0	0	0	0	0	0	0	.000	.000
2016	NL, San Diego	.000	1	2	0	0	0	0	0	0	0	0	0	0	0	2	0	0	.000	.000
ASG T	otals	.000	3	5	0	0	0	0	0	0	0	0	0	0	0	3	0	0	.000	.000

BRUCE'S CAREER TRANSACTIONS

- Selected by Cincinnati in the 1st round (12th overall) of the 2005 MLB First-Year Player Draft...signed by Reds scout Brian Wilson.
- On 15-day disabled list, July 12-September 13, 2009, with a broken right wrist... included rehab assignment with Louisville.
- On 15-day disabled list, May 6-20, 2014, with a torn meniscus in his left knee.
- On the bereavement list, July 29-August 1, 2014.
- On the paternity list, April 25-28, 2016.
- Acquired by New York-NL from Cincinnati in exchange for Dilson Herrera (inf) and Max Wotell (lhp) on August 1, 2016.
- Acquired by Cleveland from New York-NL in exchange for Ryder Ryan (rhp) on August 9, 2017.
- Signed by New York-NL as a free agent on January 16, 2018.
- On the paternity list, May 11-14, 2018.
- On 10-day disabled list, June 19 (retro to 6/18)-August 24, 2018, with a sore right hip.
- Acquired by Seattle from New York-NL along with Anthony Swarzak (rhp), Gerson Bautista (rhp), Jarred Kelenic (cf) and Justin Dunn (rhp) in exchange for Robinson Canó (inf), Edwin Díaz (rhp) and cash considerations on Dec. 3, 2018.



J.P. CRAWFORD (3)

POSITION: Shortstop

AGE: 24 BORN: 1-11-95 in Long Beach, CA

BATS: Left THROWS: Right HEIGHT: 6-2 WEIGHT: 199

ML SERVICE: 1 year, 20 days

CONTRACT STATUS: Signed through 2019

ACQUIRED: In trade with Philadelphia along with Carlos Santana (1b) in exchange for Jean Segura (inf), Juan Nicasio (rhp) and James Pazos (lhp) on Dec. 3, 2018.

2018:

- The Totals Appeared in 49 games with the Phillies, batting .214 (25x117) with 17 runs, 6 doubles, 3 triples, 3 home runs and 12 RBI.
- For Openers Made his first Opening Day roster and start, getting the nod on March 29 at Atlanta...batted 6th and played shortstop.
- Getting Defensive Made 36 Major League starts: 27 at shortstop and 9 at 3rd base.

CRAWFORD's CAREER HIGHS

MOST HITS: 3 — 9/12/18 vs. WAS w/PHI MOST HOME RUNS:

1 — 2 times, last: 9/12/18 vs. WAS w/PHI MOST RBI: 3 — 9/17/18 vs. NYM w/PHI MOST STOLEN BASES:

 1 — 3 times, last: 6/16/18 at MIL w/PHI LONGEST HITTING STREAK:
 6 — 9/10-16/17 w/PHI
 CAREER GRAND SLAMS: None

- A Season of Firsts Belted his first career home run on April 11 vs. Cincinnati (off Luis Castillo)...collected a career-high 3 hits on Sept. 12 vs. Washington...had a career-high 3 RBI on Sept. 17 vs. New York-NL.
- September Surge In 15 games in the month of September, hit .292 (7x24) with 3 runs, 1 double, 2 triples, 1 home run and 4 RBI.
- Extra, Extra! In a span of 3 games, April 11-14, collected 4 extra-base hits (2 2B, 2 HR).
- Down Time Limited by two stints on the 10-day disabled list: April 29-June 6 (strained right elbow) and June 20-Aug. 10 (fractured left hand)...appeared on rehab assignments with High-A Clearwater, Triple-A Lehigh Valley and GCL Phillies East.
- Minor Thing Optioned to Triple-A Lehigh Valley on Aug. 13 before being recalled for remainder of the season on Sept. 4.
- PERSONAL: John P. (J.P.) Crawford...graduated from Lakewood (CA) High School in 2013... is the cousin of former Major League outfielder Carl Crawford.
- CAREER: Made his Major League debut with the Phillies on Sept. 5, 2017 at New York-NL...entered the 2018 season as the top prospect in the Phillies minor league system as well as the No. 16 overall prospect in baseball, according to Baseball America...has been ranked among the Phillies top-3 prospects by Baseball America since making his pro debut in 2013 (No. 3) and has been the club's No. 1 prospect since 2014...in 2014, received the Paul Owens Award as the best player in the Phillies minor league system... selected by the Phillies in the 1st round (16th overall) of the 2013 MLB First-Year Player Draft out of Lakewood (CA) High School.
- 2013: Named to the Gulf Coast League All-Star Team in his first professional season...led the GCL in batting and on-base percentage while ranking 5th in slugging...in 39 games with the GCL Phillies, hit .345 (49x142) with 24 runs, 8 doubles, 3 triples, 1 home run, 19 RBI, 25 walks, a .443 on-base percentage and a .465 slugging mark...promoted to Single-A Lakewood on Aug. 18, where hit hit .208 (11x53) with 10 runs, 1 double, 2 RBI and 7 walks in 14 games...following the season, was named the No. 3 prospect in the Phillies organization by Baseball America...participated in Florida Instructional League.
- 2014: Earned the Paul Owens Award as the best player in the Phillies minor league system... led all Phillies minor leaguers in walks (65)...began the season with Single-A Lakewood, where he hit .295 (67x227) with 37 runs, 16 doubles, 3 home runs, 19 RBI, 37 walks and a .398 on-base percentage in 60 games...named to the South Atlantic League Midseason All-Star Team...promoted to High-A Clearwater on June 18...played for Team USA in the All-Star Futures Game on July 13 at Target Field and went 1-for-2 with a run scored and a stolen base...in 63 games with Clearwater, hit .275 (65x236) with 32 runs, 7 doubles, 8 home runs, 29 RBI and 28 walks...after the season, was named the top prospect in the Phillies minor league system by Baseball America...once again, took part in Florida Instructional League.

CRAWFORD (continued)

- 2015: Appeared in his 2nd straight All-Star Futures Game for Team USA on July 12 at Great American Ball Park, where he went 1-for-3 with a run scored and an RBI...started the season with High-A Clearwater, where he hit .392 (31x79) with 15 runs, 1 double, 1 home run, 8 RBI, 14 walks and a .489 on-base percentage in 21 games...missed nearly a month while on the disabled list with a left oblique strain, April 9-May 4...promoted to Double-A Reading on May 30, where he was the youngest player in the Eastern League at the time...named to the EL All-Star Team...among EL leaders, ranked T2nd in triples (7) and 8th in walks (49)...in 86 games with Reading, hit .265 (93x351) with 53 runs, 21 doubles, 7 triples, 5 home runs, 34 RBI and 49 walks...in 8 postseason games, hit .379 (11x29) with 6 runs, 1 home run, 3 RBI and a .486 on-base...after the season, was named the top prospect in the Phillies minor league system by Baseball America for the 2nd straight year.
- 2016: Earned his first invite to Phillies Major League Spring Training...began the season with Double-A Reading, where he hit safely in 9 of his first 10 games...overall with Reading, hit .265 (36x136) with 23 runs, 8 doubles, 3 home runs, 13 RBI, 30 walks and a .398 on-base percentage in 36 games...promoted to Triple-A Lehigh Valley on June 2...did not commit an error through his first 29 Triple-A games...in the month of July, hit .300 (30x100) with 4 doubles, 3 home runs and 14 RBI over 26 games...hit .244 (82x336) with 40 runs, 11 doubles, 1 triple, 4 home runs, 30 RBI and 42 walks in 87 games with Lehigh Valley... following the season, was named the top prospect in the Phillies organization by Baseball America for the 3rd straight year and the No. 2 overall minor league prospect by MLB.com.
- 2017: Broke into the Major Leagues, appearing in 23 games with the Phillies and batting .214 (15x70) with 8 runs, 4 doubles, 1 triple, 6 RBI and 16 walks...began the season with Triple-A Lehigh Valley, where he hit .243 (115x474) with 75 runs, 20 doubles, 6 triples, 15 home runs, 63 RBI, 79 walks and a .351 on-base percentage in 127 games...led the International League in walks, while ranking T3rd in triples and T4th in runs...hit an inside-the-park home run on July 26 vs. Gwinnett...belted a 2-run homer in Lehigh Valley's final game of the season, a 4-3 win over Scranton/W-B, to help the club clinch the division... had his contract selected by the Phillies on Sept. 5 and made his big league debut that night at New York-NL; recorded his first Major League hit (a single) in the 5th inning off Josh Smoker...made 21 Major League starts: 11 at 3rd base, 6 at shortstop and 4 at 2nd base...had 14 walks in his final 13 games...following the season, was named the top prospect in the Phillies minor league system by Baseball America for the 4th straight year. POSTSEASON EXPERIENCE: None.

CRAWFORD'S PLAYING RECORD

YEAR	CLUB	AVG	G	AB	R	Н	TB	2B	3B	HR	RBI	SH	SF	НВ	BB	S0	SB	CS	SLG	OBP
2013	GCL Phillies	.345	39	142	24	49	66	8	3	1	19	1	0	0	25	25	12	5	.465	.443
	Lakewood	.208	14	53	10	11	12	1	0	0	2	0	0	0	7	10	2	1	.226	.300
2014	Lakewood	.295	60	227	37	67	92	16	0	3	19	1	0	2	37	37	14	7	.405	.398
	Clearwater	.275	63	236	32	65	96	7	0	8	29	1	4	2	28	37	10	7	.407	.352
2015	Clearwater	.392	21	79	15	31	35	1	0	1	8	1	0	1	14	9	5	2	.443	.489
	Reading	.265	86	351	53	93	143	21	7	5	34	1	3	1	49	45	7	2	.407	.354
2016	Reading	.265	36	136	23	36	53	8	0	3	13	0	0	0	30	21	5	3	.390	.398
	Lehigh Valley	.244	87	336	40	82	107	11	1	4	30	4	2	1	42	59	7	4	.318	.328
2017	Lehigh Valley	.243	127	474	75	115	192	20	6	15	63	1	1	1	79	97	5	4	.405	.351
	PHILADELPHIA	.214	23	70	8	15	21	4	1	0	6	0	1	0	16	22	1	0	.300	.356
2018	PHILADELPHIA	.214	49	117	17	25	46	6	3	3	12	2	0	5	13	37	2	0	.393	.319
	Clearwater #	.143	12	42	8	6	10	1	0	1	4	0	0	0	7	14	0	0	.238	.265
	Lehigh Valley #	.259	16	58	6	15	22	2	1	1	7	1	0	4	5	17	1	0	.379	.358
	GCL Phillies East #	.000	1	1	2	0	0	0	0	0	3	0	0	0	4	1	0	0	.000	.800
Minor	Lg Totals	.267	562	2135	325	570	828	96	18	42	231	11	10	12	327	372	68	35	.388	.366
ML To	tals	.214	72	187	25	40	67	10	4	3	18	2	1	5	29	59	3	0	.358	.333

CRAWFORD's CAREER TRANSACTIONS

- Selected by Philadelphia in the 1st round (16th overall) of the 2013 MLB First-Year Player Draft...signed by Phillies scout Demerius Pittman.
- On 10-day disabled list, April 29-June 5, 2018, with a right elbow strain...included rehab assignments with Clearwater and Lehigh Valley.
- On 10-day disabled list, June 20-August 9, 2018, with a broken left hand...included rehab assignments with GCL Phillies East and Clearwater.
- Acquired by Seattle from Philadelphia along with Carlos Santana (1b) in exchange for Jean Segura (inf), Juan Nicasio (rhp) and James Pazos (lhp) on Dec. 3, 2018.



JOEY CURLETTA (23)

POSITION: First Baseman and Designated Hitter

AGE: 24, turns 25 March 8

BORN: 3-8-94 in Phoenix, AZ

BATS: Right THROWS: Right HEIGHT: 6-4 WEIGHT: 245

ML SERVICE: None

CONTRACT STATUS: Signed through 2019

ACQUIRED: In trade from Philadelphia in exchange for Pat Venditte

(shp), March 12, 2017.

2018

- The Totals Hit .282 (131x465) with 70 runs, 24 doubles, 23 home runs, 94 RBI and 81 walks in 129 games with Double-A Arkansas...led all Mariners farmhands in home runs and RBI.
- Award Season Named Ken Griffey Jr. Minor League Hitter of the Year by the Mariners.
- Texas League Awards Texas League Player of the Year...named to both the league midseason and postseason All-Star teams.
- What a Year Set career highs in nearly every offensive category...led the Texas League in RBI and walks, while ranking 2nd in OPS (.865), T2nd in OBP (.383), T3rd in home runs, 5th in slugging (.482), T6th in extra-base hits (47) and 7th in games (129).
- Walk this Way Led Mariners farmhands and was T10th among all minor leaguers with 81 walks.
- Twenty Was the first Traveler to hit 20 or more homers since Randal Grichuk in 2013.
- What a Stretch From May 25-Aug. 7, reached base safely in 51 of 63 games, batting .338 (78x231) with 37 runs scored, 13 doubles, 15 home runs, 61 RBI and 38 walks.
- Multi-Hit Madness Recorded 36 multi-hit contests, including 10 3-hit games and a season-high 4 hits on July 14 vs. Springfield (4x5, 2B).

PERSONAL: Joseph Dominic Curletta...resides in Phoenix, AZ...graduated from Mountain Pointe (AZ) High School in 2012...selected by the Dodgers in the 6th round of the 2012 Draft. **2012:** Began professional career with the AZL Dodgers, appearing in 25 games.

2013: Appeared in 62 games with Short-A Ogden...recorded a season-high 11-game hitting streak, Aug. 27-Sept. 6 (.463/19x41, 5 R, 2 2B, HR, 12 RBI, 2 HBP, 3 BB).

2014: Spent season with Single-A Great Lake, appearing in 133 games...recorded 36 multihit contests...recorded a season-high 11-game hit streak, July 18-29.

2015: Spent most of the year with High-A Rancho Cucamonga...also appeared in 3 games with Double-A Tulsa.

2016: Split season between High-A Rancho Cucamonga and Double-A Tulsa, batting a combined .251 (92x367) with 47 runs, 17 doubles, 5 triples, 17 home runs, 67 RBI and 37 walks in 106 games...acquired by the Phillies from the Dodgers on Sept. 15 as the player to be named later in a deal that originally sent Carlos Ruiz (c) to the Dodgers on Aug. 25 in exchange for A.J. Ellis (c) and Tommy Bergjans (rhp).

2017: Appeared in 121 games with High-A Modesto...recorded 31 multi-hit games, including 8 season-high 3-hit games.

POSTSEASON EXPERIENCE: None.

CURLETTA'S PLAYING RECORD

YEAR	CLUB	AVG	G	AB	R	Н	TB	2B	3B	HR	RBI	SH	SF	HB	BB	S0	SB	CS	SLG	OBP
2012	AZL Dodgers	.149	25	74	5	11	13	2	0	0	6	0	2	2	7	25	0	0	.176	.235
2013	Ogden	.326	62	230	41	75	106	16	0	5	42	0	1	3	27	42	2	4	.461	.402
2014	Great Lakes	.277	133	516	60	143	196	30	1	7	68	3	4	4	41	111	15	9	.380	.333
2015	Rancho Cucamong	a .233	119	403	44	94	159	33	1	10	53	0	3	4	37	130	1	2	.395	.302
	Tulsa	.273	3	11	3	3	7	1	0	1	4	0	0	0	2	4	0	0	.636	.385
2016	Rancho Cucamong	a .267	77	270	40	72	134	13	5	13	54	0	2	3	27	87	0	2	.496	.338
	Tulsa	.206	29	97	7	20	36	4	0	4	13	0	0	0	10	37	0	0	.371	.280
2017	Modesto	.256	121	454	72	116	200	37	1	15	68	0	9	3	62	136	13	1	.441	.343
2018	Arkansas	.282	129	465	70	131	224	24	0	23	94	0	9	1	81	130	1	1	.482	.383
Minor	Lg Totals	.264	698	2520	342	665	1075	160	8	78	402	3	30	20	294	702	32	19	.427	.342

CURLETTA'S CAREER TRANSACTIONS

- Selected by Los Angeles-NL in the 6th round of the 2012 MLB First-Year Player Draft.
- —Acquired by Philadelphia from Los Angeles-NL as a player to be named later on Sept. 15, 2016...original trade sent Carlos Ruiz (c) to Los Angeles-NL and A.J. Ellis (c) and Tommy Bergians (rhp) to the Phillies on Aug. 25.
- -Acquired by Seattle from Philadelphia in exchange for Pat Venditte (shp) on March 12, 2017.



ROENIS ELÍAS (55)

POSITION: Left-Handed Pitcher AGE: 30, turns 31 on Aug. 1
BATS: Left THROWS: Left

ML SERVICE: 3 years, 69 days

CONTRACT STATUS: Signed through 2019

ACQUIRED: In trade with Boston in exchange for a player to be named later or cash considerations on April 23...Seattle sent cash considerations on June 15.

PRONUNCIATION: Roenis (roh-EN-ees) Elías (ehl-LEE-us)

2018:

- The Totals Went 3-1 with a 2.65 ERA (15 ER, 51.0 IP) with 34 strike-outs and 16 walks in 23 appearances (4 starts) with the Mariners.
- Start It Up In 4 starts, was 1-1 with a 4.11 ERA (7 ER, 15.1 IP) with 15 strikeouts and 5 walks.
- In Relief Went 2-0 with a 2.02 ERA (8 ER, 35.2 IP) with 19 strikeouts and 11 walks in 19 relief appearances.
- Stepping Up In his last 2 starts of the season (9/14 at LAA and 9/30 vs. TEX), combined for 8.2 scoreless innings, allowing only 2 hits while striking out 8 and walking 2...the Mariners went 2-0 in those games.

ELÍAS' CAREER HIGHS

BORN: 8-1-88 in Guantanamo, Cuba

HEIGHT: 5-11 **WEIGHT:** 205

MOST STRIKEOUTS: STARTER: 10 - 2 times, last: 6/19/15 vs. HOU

RELIEVER: 3 — 3 times, last: 8/29/18 at SD **LOW-HIT GAME:** 3 — 6/1/14 vs. DET

LONGEST WINNING STREAK: 2 – 4 times, last: 5/20 – 25/15 LONGEST LOSING STREAK:

> 4 – 6/24 – 9/7/15 **MOST INNINGS**:

STARTER: 9.0 — 6/1/14 vs. DET **RELIEVER:** 5.0 – 8/29/18 at SD

- Finishing Strong From Aug. 22 through the end of the regular season, went 1-0 with a 0.78 ERA (2 ER, 23.0 IP) with 14 strikeouts and 6 walks in 9 games, including 2 starts.
- What a Relief Worked at least 2.0 innings in 10 of his 19 relief appearances, including
 one outing of 5.0 innings (8/29 at SD), one outing of 4.0 innings (6/9 at TB) and two outings of 3.0 innings (7/6 vs. COL & 9/25 vs. OAK).
- Welcome Back With his appearance on June 1 vs. Tampa Bay, became the 44th player to have spent at least 2 different stints with the Mariners.
- Like He Never Left Worked scoreless frames in the 12th and 13th innings on June 1 vs.
 Tampa Bay, earning the win in his 2018 Mariners debut...marked his first win since Sept.
 12, 2015 vs. Colorado, a span of 992 days between wins in the Major Leagues.
- Sidelined Placed on the 10-day disabled list on July 31 (retro to 7/29) with a left triceps strain...appeared in 3 games (1 start) on a rehab assignment with Triple-A Tacoma, tossing 2.2 scoreless innings with 4 strikeouts and 3 walks...reinstated from the DL on Aug. 19.
- Before and After Prior to his DL stint, went 2-0 with a 2.88 ERA (8 ER, 25.0 IP) with 18 strikeouts and 8 walks in 13 appearances (1 start)...following his DL stint, was 1-1 with a 2.42 ERA (7 ER, 26.0 IP) with 16 strikeouts and 8 walks in 10 games, including 3 starts.
- Join the Club Acquired by the Mariners from the Red Sox for a player to be named later or cash considerations on April 23...Seattle sent cash considerations on June 15.
- Moving On Up Recalled by Seattle on June 1 for his first of two stints with the club: June 1-July 31 and Aug. 19-end of the season.
- Minor Totals Made 7 appearances (6 starts) with Triple-A Tacoma prior to being recalled by the Mariners on June 1, going 2-4 with a 4.94 ERA (17 ER, 31.0 IP) with 27 strikeouts and 12 walks...began the season with Triple-A Pawtucket (Boston), where he was 1-0 with 1 save and a 1.23 ERA (1 ER, 7.1 IP) with 9 strikeouts and 2 walks in 4 games.
- **PERSONAL:** Roenis Leliebre Elias...resides in Austin, TX with wife, Vanessa, son, Roenis Jr., and daughter, Romina...defected from Cuba to Mexico in late 2010 after playing for Guantanamo in Serie Nacional.
- 2011: Began pro career with Peoria in the Arizona League, appearing in one game before transferring to Pulaski on July 18...recorded first career win July 24 at Danville (4.0,3,0,0,0,1).
- 2012: Led High Desert in wins...only the 4th pitcher in franchise history to start at least 25 games and have an ERA under 4.00 in a single season...led club with 12 quality starts.
- 2013: Spent entire season with Double-A Jackson, making 22 starts, 14 quality starts... ranked 7th in the Southern League in ERA...named to the Southern League All-Star team.

ELÍAS (continued)

- 2014: Made his first career Opening Day roster despite not having pitched above Double-A... was 10-12 with a 3.85 ERA (70 ER, 163.2 IP) with 143 strikeouts and 64 walks in 29 starts...became 7th rookie pitcher in club history with at least 10 wins in a season...1 of 7 MLB rookies to record 10 or more wins...among AL rookie pitchers, ranked 3rd in starts and innings, T4th in strikeouts and 7th in wins...posted a 2.31 ERA (3-4 record) in 10 starts after the All-Star break; was 7-8 with a 4.54 ERA (57 ER, 113.0) in 19 starts before the break...tossed a 3-hit shutout on June 1 vs. Detroit, becoming first Mariners rookie to throw a shutout since Freddy Garcia on Aug. 24, 1999 vs. Detroit...made his big league debut April 3 at Oakland (5.0,2,1,1,3,3); had a no-hitter through 4.2 innings...became the 6th starting pitcher in Mariners history to allow 1-or-fewer runs in a MLB debut...struck out a career-high 10 batters on May 1 at New York-AL...shut down for the season after leaving his start on Sept. 16 at LAA with a strained flexor bundle in his left elbow.
- 2015: Was 5-8 with a 4.14 ERA (53 ER, 115.1 IP) with 97 strikeouts and 44 walks in 22 games (20 starts) in two stints with Seattle...equaled a career-high with 10 strikeouts on June 19 vs. Houston...from July 21, 2014-May 25, 2015, allowed 3-or-fewer runs in 16 straight starts...made 2 relief appearances...after recall on Aug. 23, finished season with 9 starts for Seattle...in 12 starts at Triple-A Tacoma, was 4-2 with a 7.34 ERA (50 ER, 61.1 IP).
- 2016: Joined the Boston organization after an offseason trade...made 3 appearances (1 start) over 3 stints with the Red Sox, going 0-1 with a 12.91 ERA (11 ER, 7.2 IP)...in 21 games (19 starts) with Triple-A Pawtucket, was 10-5 with a 3.60 ERA (50 ER, 125.0 IP) with 113 strikeouts and 57 walks...on minor league DL, July 21-29, with a lower back strain.
- 2017: Made only big league appearance on Sept. 4 vs. Toronto...recalled from Triple-A Pawtucket on Sept. 1...spent most of season on DL with Boston...began season on 10-day DL (right oblique strain)...transferred to 60-day DL on June 15...combined for 7 rehab starts with High-A Salem, Short-A Lowell, Double-A Portland and Triple-A Pawtucket...reinstated from 60-day DL, optioned to Pawtucket on Aug. 17, where he made 3 more starts.

POSTSEASON EXPERIENCE: None

ELÍAS' PLAYING RECORD

YEAR	CLUB	W-L	ERA	G	GS	CG	SH0	SV	IP	Н	R	ER	HR	HB	BB	S0	WP	BK
2011	AZL Mariners	0-0	0.00	1	0	0	0	0	1.0	1	0	0	0	0	0	0	0	0
	Pulaski	1-0	0.82	3	1	0	0	0	11.0	11	4	1	0	2	3	8	0	0
	Clinton	4-2	5.45	7	7	0	0	0	36.1	41	24	22	7	1	18	33	4	0
2012	High Desert	11-6	3.76	26	26	0	0	0	148.1	136	80	62	19	8	41	128	2	8
2013	Jackson	6-11	3.18	22	22	0	0	0	130.0	112	57	46	9	4	50	121	2	3
2014	SEATTLE	10-12	3.85	29	29	1	1	0	163.2	151	77	70	16	11	64	143	6	4
	Tacoma	1-0	0.00	1	1	0	0	0	5.0	0	0	0	0	0	1	6	0	0
2015	Tacoma	4-2	7.34	12	12	0	0	0	61.1	80	54	50	9	4	18	47	5	3
	SEATTLE	5-8	4.14	22	20	0	0	0	115.1	106	57	53	15	9	44	97	1	1
2016	Pawtucket	10-5	3.60	21	19	1	0	0	125.0	115	56	50	10	6	57	113	2	1
	BOSTON	0-1	12.91	3	1	0	0	0	7.2	15	11	11	2	0	5	3	0	0
2017	Salem #	0-1	15.75	1	1	0	0	0	4.0	10	9	7	1	0	2	1	0	0
	Lowell #	0-0	0.00	1	1	0	0	0	2.0	0	0	0	0	0	0	2	0	0
	Portland #	0-1	3.38	1	1	0	0	0	2.2	2	1	1	1	0	1	1	0	2
	Pawtucket #	1-4	6.62	7	7	0	0	0	34.0	43	25	25	9	4	9	25	1	2
	BOSTON	0-0	0.00	1	0	0	0	0	0.1	0	0	0	0	0	1	1	0	0
2018	Pawtucket	1-0	1.23	4	0	0	0	1	7.1	2	2	1	1	3	2	9	1	1
	Tacoma	2-4	4.54	10	7	0	0	0	33.2	32	20	17	1	4	15	31	2	0
	SEATTLE	3-1	2.65	23	4	0	0	0	51.0	46	17	15	1_	1	16	34	3	0
	Lg Totals	41-36	4.22	117	105	1_	0	1_	601.2	585	332	282	67	36	217	525	19	20
ML To	tals	18-22	3.97	78	54	1	1	0	338.0	318	162	149	34	21	130	278	10	5

ELÍAS' CAREER TRANSACTIONS

- Signed by Seattle as a minor league free agent on May 3, 2011...signed by Mariners scouts Ted Heid and Patrick Guerrero.
- Acquired by Boston from Seattle along with Carson Smith (rhp) in exchange for Wade Miley (lhp) and Jonathan Aro (rhp) on Dec. 7, 2015.
- On 10-day disabled list, April 1–Aug. 17, 2017, with a right oblique strain...transferred to 60day DL, June 15...included rehab assignments with Salem, Lowell, Portland and Pawtucket.
- Acquired by Seattle from Boston in exchange for a player to be named later or cash considerations on April 23, 2018...Seattle sent cash considerations on June 15.
- On the 10-day disabled list, July 31-Aug. 19, 2018 (retro to 7/29) with a left triceps strain...included rehab assignment at Tacoma.



EDWIN ENCARNACIÓN (10)

POSITION: First Baseman/Designated Hitter

AGE: 36 BORN: 1-7-83 in La Romana, Dominican Republic BATS: Right THROWS: Right HEIGHT: 6-1 WEIGHT: 230

ML SERVICE: 13 years, 85 days

CONTRACT STATUS: Signed thru 2019 with a club option for 2020 **ACQUIRED:** In trade with Cleveland along with a compensatory Round B 2019 draft pick in exchange for Carlos Santana (1B) on Dec. 13, 2018.

2018:

- The Totals Hit .246 (123x500) with 74 runs, 16 doubles, 1 triple, 32 home runs, 107 RBI and a .474 slugging mark in 137 games with Cleveland.
- Benchmark Eclipsed the 30-home run, 100-RBI mark for the 4th straight season and 6th overall in his career.
- **Leader** Among AL leaders, ranked 3rd in RBI and T9th in home runs.
- Milestone Belted his 350th career home run on April 1 at Seattle.
- Cruising On April 2 at the Angels, hit his 2nd career inside-the-park home run (also: 8/31/07 at STL w/CIN).

ENCARNACIÓN'S CAREER HIGHS

MOST HITS: 4 — 8 times, last: 7/6/17 vs. SD w/CLE MOST HOME RUNS: 3 — 3 times, last: 5/2/18 vs. TEX w/CLE MOST RBI: 9 — 8/29/15 vs. DET w/TOR MOST STOLEN BASES: 2 — 6 times, last: 7/20/13 vs. TB w/TOR LONGEST HITTING STREAK: 26 — 7/26-8/31/15 w/TOR

CAREER GRAND SLAMS: 11 — last: 6/24/18 vs. DET w/CLE

- On the Shelf On the 10-day disabled list, Aug. 11-21, with a right hand contusion, his
 first DL stint since 2014...hit on the hand in his final at-bat of the first half (7/15 vs. NYY)
 and persisted over the next month before the transaction...was 8-for-his-last-47 (.170) over
 14 games, July 27-Aug. 10, before being removed from the game, Aug. 10 at Chicago-AL.
- Return Reinstated from the DL on Aug. 22 and hit a pair of two-run home runs that night at Boston...from Aug. 22-end of season, had a .302/.394/.517 slash line in 33 games.
- Ribbies Had 7 games of 4+ RBI, tops in the AL and 2nd-most in MLB (Trevor Story, 8).
- Grand Salami Belted his 11th career grand slam home run on June 23 vs. Detroit.
- Picking Up Steam Over the last 5 months of the season, had a .268/.358/.505 slash line.
- Homer Happy Recorded 4 multi-home run games, tied for 6th-most in the Majors...
 his 4 multi-homer games included his third career three-homer game on May 2 at Texas.
- Start It Up Made 115 starts at designated hitter and 22 starts at first base.

PERSONAL: Edwin Elpidio Encarnación...resides in La Romana, Dominican Republic with wife, Karen, and son, Edwin Jr. ...attended Manuel Toro High School in Caguas, Puerto Rico.

CAREER: Enters the 2019 season 3rd among active players with 380 career home runs (Albert Pujols, 633; Miguel Cabrera, 465)...leads the Majors in home runs (263) and RBI (764) since 2012...is the only player in the Majors with 30 home runs in each of the last 7 seasons (2012-c)...joins Nolan Arenado and Anthony Rizzo as the only players with at least 100 RBI in each of the last 4 seasons (2015-c)...3-time AL All-Star: 2013, 2014, 2016...originally selected by Texas in the 9th round of the 2000 MLB First-Year Player Draft...ML debut with the Reds on June 24, 2005 at Cleveland...has appeared in 14 big league seasons with the Reds (2005-09), Blue Jays (2009-16) and Indians (2017-18).

2000: Hit .311 (55x177) in 51 games during his pro debut with the GCL Rangers.

2001: Began the year with Single-A Savannah...acquired by the Reds on June 15...helped Rookie League Billings to a Pioneer League championship.

2002: Midwest League All-Star with Single-A Dayton...his 17 homers were 4th-most in the league.
2003: Reds' 4th-best prospect (Baseball America) to start season...played at the All-Star Futures Game at Chicago-AL...hit .294 with Single-A Potomac and Double-A Chattanooga.
2004: Southern League All-Star with Double-A Chattanooga...led the league in doubles (35).
2005: Broke into the big leagues, making 69 appearances with the Reds, including 55 starts

2005: Broke into the big leagues, making 69 appearances with the Reds, including 55 starts at third base...ML debut came on June 24 at Cleveland...hit .232 (49x211) with 9 home runs and 31 RBI with the Reds...made his Triple-A debut at Louisville, where he was the organization's Minor League Hitter of the Year, International League Mid-Season and Postseason All-Star, a Baseball America Triple-A All-Star and a member of the World Team at the All-Star Futures Game.

ENCARNACIÓN (continued)

- 2006: Was the Reds primary third baseman...led the club with 33 doubles...on 15-day DL (sprained left ankle), June 9-July 5, including a rehab assignment with Triple-A Louisville.
- 2007: Led the Reds in batting (.289/145x502)...on option to Triple-A Louisville for 11 games, May 10-22...following recall, hit .307 with 15 home runs over the remainder of the year.
- 2008: In 146 games with the Reds, hit 26 home runs, 2nd-most on the club (Adam Dunn, 32).
 2009: Made two trips to the disabled list and appeared for two big league clubs after a midseason trade...began the year with Cincinnati...placed on the 15-day DL (fractured left wrist) on April 28 before being transferred to the 60-day DL on June 20...after a rehab assignment with Triple-A Louisville, reinstated from the DL on July 2...on July 31, acquired by the Blue Jays in a four-player swap that sent Scott Rolen (3b) to the Reds... hit .240 in 42 games for Toronto...on 15-day DL (strained left hamstring, Aug. 24-Sept. 5.
- 2010: Began year with Toronto...100th career home run on Oct. 3 at Minnesota...two DL stints: April 22-May 18 (strained right shoulder) and Aug. 29-Sept. 12 (sprained left wrist); included rehab assignments with High-A Dunedin and Triple-A Las Vegas...claimed off waivers by Oakland in Nov.; returned to Toronto prior to 2011 after the A's waived him.
- 2011: In 134 games with the Blue Jays, led the club with 36 doubles.
- 2012: One of six Major Leaguers with 40 home runs, his 42 homers were 4th in the AL.
- 2013: 5th in the AL with a .534 slugging mark...finished with more walks (82) than strikeouts (62).
- 2014: Slugged 16 home runs and had 33 RBI in the month of May...only Barry Bonds (17, 2001) has hit more home runs in May in ML history...on 15-day DL (strained right quad), July 7-Aug. 15, including rehab assignments with High-A Dunedin and Triple-A Buffalo.
- 2015: His 111 RBI were 4th-most in the AL, while his 39 home runs were 7th-most...reached base safely in a Blue Jays record 44 straight games, June 1-Sept. 17, including a career-high 26-game hitting streak, July 26-Aug. 31 (.412/40x97).
- 2016: Tied for the AL lead in RBI with 127 (also: David Ortiz-BOS)...matched his career-high with 42 home runs (also: 2012 w/TOR)...300th career homer on Aug. 12 vs. Houston.
- 2017: Collected a career-high 104 walks and led the Indians with 38 home runs and 107 RBI...reached base safely via hit or walk in 32 straight games, Aug. 6-Sept. 9.
- POSTSEASON EXPERIENCE: Has appeared in 26 career postseason games over each of the last 4 years...in the 2016 ALDS vs. Texas, went 5-for-12 with 2 home runs and 4 RBI for the Blue Jays...in the 2016 AL Wild Card Game vs. Baltimore, hit a walk-off, 3-run home run in the 11th inning off Ubaldo Jimenez.

ENCARNACIÓN'S CAREER TRANSACTIONS

- Selected by the Texas in the 9th round of the 2000 MLB First-Year Player Draft ...signed by Rangers scout Sammy Melendez.
- Acquired by Cincinnati from Texas along with Ruben Mateo (of) in exchange for Rob Bell (rhp) on June 15, 2001.
- On 15-day disabled list, June 9-July 5, 2006, with a sprained left ankle...included a rehab assignment with Louisville.
- On 15-day disabled list, April 28-July 2, 2009, with a fractured left wrist...transferred to the 60-day disabled list June 20...included rehab assignment with Louisville.
- Acquired by Toronto from Cincinnati along with Josh Roenicke (rhp) and Zach Stewart (rhp) in exchange for Scott Rolen (3b) on July 31, 2009.
- On 15-day disabled list, Aug. 24-Sept. 5, 2009, with a strained left hamstring.
- On 15-day disabled list, April 22-May 18, 2010, with a strained right shoulder...included rehab assignment with Dunedin.
- On 15-day disabled list, Aug. 29-Sept. 12, 2010, with a sprained left wrist...included rehab assignment with Las Vegas.
- Claimed off waivers by Oakland from Toronto on Nov. 12, 2010...granted free agency on Dec. 2, 2010.
- Signed as a free agent with Toronto on Dec. 16, 2010.
- On 15-day disabled list, Sept. 16-end of season, with a sprained left wrist.
- On 15-day disabled list, July 7-Aug. 15, with a strained right quadriceps...included rehab assignments with Dunedin and Buffalo.
- Signed as a free agent with Cleveland on Jan. 5, 2017.
- On 10-day disabled list, Aug. 11-21, with a right hand contusion.
- Acquired by Seattle from Cleveland along with a compensatory Round B 2019 draft pick in exchange for Carlos Santana (1b) on Dec. 13, 2018.

ENCARNACIÓN'S PLAYING RECORD

YEAR	CLUB	AVG	G	AB	R	Н	TB	2B	3B	HR	RBI	SH	SF	НВ	BB	S0	SB	CS	SLG	OBP
2000	GCL Rangers	.311	51	177	31	55	67	6	3	0	36	3	3	1	21	27	3	1	.379	.381
2001	Savannah	.306	45	170	23	52	77	9	2	4	25	1	2	2	12	34	3	3	.453	.355
	Dayton	.162	9	37	2	6	11	2	0	1	6	0	0	0	1	5	0	1	.297	.184
	Billings	.261	52	211	27	55	82	8	2	5	26	0	2	0	15	29	8	1	.389	.307
2002	Dayton	.282	136	518	80	146	237	32	4	17	73	0	6	7	40	108	25	7	.458	.338
2003	Potomac	.321	58	215	40	69	104	15	1	6	29	1	3	1	24	32	7	1	.484	.387
	Chattanooga	.272	67	254	40	69	99	13	1	5	36	0	5	3	22	44	8	3	.390	.331
2004	Chattanooga	.281	120	469	73	132	208	35	1	13	76	1	3	0	53	79	17	3	.443	.352
2005	Louisville	.314	78	290	44	91	159	23	0	15	54	0	3	4	33	53	7	2	.548	.388
	CINCINNATI	.232	69	211	25	49	92	16	0	9	31	0	0	3	20	60	3	0	.436	.308
2006	CINCINNATI	.276	117	406	60	112	192	33	1	15	72	0	3	13	41	78	6	3	.473	.359
	Louisville #	.306	10	36	6	11	17	3	0	1	1	0	0	0	2	11	0	0	.472	.342
2007	CINCINNATI	.289	139	502	66	145	220	25	1	16	76	0	1	14	39	86	8	1	.438	.356
	Louisville	.413	11	46	12	19	31	3	0	3	7	0	0	0	1	4	1	0	.674	.426
2008	CINCINNATI	.251	146	506	75	127	236	29	1	26	68	0	5	10	61	102	1	0	.466	.340
2009	CINCINNATI	.209	43	139	10	29	52	6	1	5	16	0	0	2	24	38	1	1	.374	.333
	Louisville #	.270	11	37	5	10	17	1	0	2	8	0	0	0	8	6	0	0	.459	.400
	TORONTO	.240	42	154	25	37	68	5	1	8	23	0	3	3	13	29	1	0	.442	.306
2010	TORONTO	.244	96	332	47	81	160	16	0	21	51	0	4	2	29	60	1	0	.482	.305
	Dunedin #	.100	3	10	2	1	4	0	0	1	1	0	0	1	2	3	0	0	.400	.308
	Las Vegas #	.438	7	32	9	14	25	2	0	3	13	0	0	1	2	2	0	0	.781	.486
2011	TORONTO	.272	134	481	70	131	218	36	0	17	55	0	3	3	43	77	8	2	.453	.334
2012	TORONTO	.280	151	542	93	152	302	24	0	42	110	0	7	11	84	94	13	3	.557	.384
2013	TORONTO	.272	142	530	90	144	283	29	1	36	104	0	5	4	82	62	7	1	.534	.370
2014	TORONTO	.268	128	477	75	128	261	27	2	34	98	0	1	2	62	82	2	0	.547	.354
	Dunedin #	.250	2	4	0	1	1	0	0	0	0	0	0	0	0	1	0	0	.250	.250
	Buffalo #	.250	2	8	1	2	5	0	0	1	4	0	0	0	0	0	0	0	.625	.250
2015	TORONTO	.277	146	528	94	146	294	31	0	39	111	0	10	9	77	98	3	2	.557	.372
2016	TORONTO	.263	160	601	99	158	318	34	0	42	127	0	8	5	87	138	2	0	.529	.357
2017	CLEVELAND	.258	157	554	96	143	279	20	1	38	107	0	5	5	104	133	2	0	.504	.377
2018	CLEVELAND	.246	137	500	74	123	237	16	_1	32	107	0	7	8	63	132	3	0	.474	.336
Minor	Lg Totals	.292	662	2514	395	733	1144	152	14	77	395	6	27	20	236	438	79	22	.455	.354
ML To	tals	.264	1807	6463	999	1705	3212	347	10	380	1156	0	62	94	829	1269	61	13	.497	.353

WILD CARD

YEAR CLUB, OP	P AVG	G	AB	R	Н	TB	2B	3B	HR	RBI	SH	SF	HB	BB	SO	SB	CS	SLG	OBP
2016 TOR, BAL	.250	1	4	1	1	4	0	0	1	3	0	0	0	1	1	0	0	1.000	.400

DIVISION SERIES

YEAR CLUB, OPP	AVG	G	AB	R	Н	TB	2B	3B	HR	RBI	SH	SF	HB	BB	S0	SB	CS	SLG	OBP
2015 TOR, TEX	.333	5	18	3	6	10	1	0	1	3	0	0	0	5	1	0	0	.556	.478
2016 TOR, TEX	.417	3	12	4	5	11	0	0	2	4	0	0	0	2	0	0	0	.917	.500
2017 CLE, NYY	.000	3	7	1	0	0	0	0	0	0	0	0	1	1	3	0	0	.000	.222
2018 CLE, HOU	.100	3	10	1	1	1	0	0	0	0	0	0	0	2	4	0	0	.100	.250
DS Totals	.255	14	47	9	12	22	1	0	3	7	0	0	1	10	8	0	0	.468	.397

LEAGUE CHAMPIONSHIP SERIES

YEAR CLUB, OPP	AVG	G	AB	R	Н	TB	2B	3B	HR	RBI	SH	SF	HB	BB	S0	SB	CS	SLG	OBP
2015 TOR, KC	.227	6	22	2	5	6	1	0	0	2	0	0	0	2	7	0	0	.273	.292
2016 TOR, CLE	.211	5	19	0	4	5	1	0	0	2	0	0	0	1	4	0	0	.263	.250
LCS Totals	.220	11	41	2	9	11	2	0	0	4	0	0	0	3	11	0	0	.268	.273

ALL-STAR GAME

YEAR CLUB, SITE	AVG	G	AB	R	Н	TB	2B	3B	HR	RBI	SH	SF	HB	BB	S0	SB	CS	SLG	OBP
2013 TOR, NYM	.000	1	2	0	0	0	0	0	0	0	0	0	0	0	0	0	0	.000	.000
2014 TOR, MIN								-	-DID I	NOT PL	AY								
2016 TOR, SD	.000	1	1	1	0	0	0	0	0	0	0	0	0	1	0	0	0	.000	.500
ASG Totals	.000	2	3	1	0	0	0	0	0	0	0	0	0	1	0	0	0	.000	.250

WORLD BASEBALL CLASSIC

YEAR CLUB	AVG	G	AB	R	Н	TB	2B	3B	HR	RBI	SH	SF	HB	BB	S0	SB	CS	SLG	OBP
2013 Dom. Republic	.250	8	28	3	7	8	1	0	0	6	0	0	0	3	8	0	0	.286	.323



MATT FESTA (67)

POSITION: Right-Handed Pitcher

AGE: 25, turns 26 March 11
BATS: Right THROWS: Right HEIGHT: 6-1 WEIGHT: 205

ML SERVICE: 24 days

CONTRACT STATUS: Signed through 2019

ACQUIRED: Mariners 7th round selection in the 2016 MLB First-Year

Player Draft; signed by Mariners scout Ross Vecchio.

2018:

- The Totals In 8 games (1 start) with the Mariners, compiled a 2.16 ERA (2 ER, 8.1 IP) with 4 strikeouts and 2 walks.
- No Runs for You Held opponents scoreless in 6 of 8 Major League appearances.
- Start Me Up Made first career start Sept. 19 at Houston (1.0 ShO IP).

FESTA's CAREER HIGHS

MOST STRIKEOUTS: 2 — 9/23/18 at TEX LOW-HIT GAME: None LONGEST WINNING STREAK: None LONGEST LOSING STREAK: None MOST INNINGS:

2.0 - 2 times, last: 9/15/18 at LAA

- Welcome to the Show Made his Major League debut July 14 at Colorado (0.2,2,0,0,0,0).
- What a Year Named the Jamie Moyer Minor League Pitcher of the Year by the Mariners after going 5-2 with 20 saves and a 2.76 ERA (15 ER, 49.0 IP) in 44 games with Double-A Arkansas...struck out 67, walked 12 and limited opponents to a .263 (50x190) average.
- Award Season Named to the Texas League Postseason All-Star team.
- Leader in the Clubhouse Led all Texas League relievers in saves (20) and save opportunities (22), while ranking T1st with 44 relief appearances.
- Lots of K's Struck out at least 1 batter in 34 of 44 games with the Travelers, including a season-high 3 strikeouts 7 times...averaged 12.31 strikeouts-per-9.0-innings (67 SO, 49.0 IP).
- Save Me Converted a league-best 20 saves in 22 save opportunities, including converting his first 18 save opportunities to start the season (4/17-8/16)...overall, was 1-0 with 20 saves and a 2.13 ERA (6 ER, 25.1 IP) in 22 save opportunities...was the first Traveler to save 20 games in a season since Joel Peralta in 2003 and the first to lead the league in saves since Steve Montgomery (36) in 1995.
- What a Stretch From June 10-Sept. 2, went 3-0 with 14 saves and a 1.88 ERA (6 ER, 28.2 IP) in final 26 games of the Double-A season...struck out 40, walked 7 and limited opponents to a .210 (22x105) average...during this stretch, lowered his ERA from 3.98 to 2.76.
- **PERSONAL:** Matthew Joseph Festa...resides in Staten Island, NY...graduated from St. Joseph By the Sea (NY) High School in 2011...attended Dominican (NY) College in 2012 before transferring to East Stroudsburg in 2013...highest draft pick in East Stroudsburg history.
- 2016: With Short-A Everett was among Northwest League leaders in wins (T2nd/6) and strikeouts (T5th/58)...went 4-1 with 2.55 ERA (10 ER, 35.1 IP) in 8 games as starter and 2-1 with 5.40 ERA (15 ER, 25.0 IP) in 6 games as reliever.
- 2017: Went 4-2 with 3.23 ERA (25 ER, 69.2 IP) in 42 games (1 start) with High-A Modesto... North Division California League All-Star...among Cal League pitchers, ranked T13th in saves (6), T15th in strikeouts (99) and T16th in holds (5)...led Cal League relievers with 13.10 strikeouts per 9.0 innings...had 12.8 strikeouts per 9.0 innings...tossed a seasonhigh 17.1 scoreless innings, May 23-June 16...played with Peoria in Arizona Fall League.

POSTSEASON EXPERIENCE: None.

FESTA's PLAYING RECORD

YEAR	CLUB	W-L	ERA	G	GS	CG	SH0	SV	IP	Н	R	ER	HR	HB	BB	S0	WP	BK
2016	Everett	6-2	3.73	14	8	0	0	0	60.1	60	29	25	3	2	14	58	2	2
2017	Modesto	4-2	3.23	42	1	0	0	6	69.2	61	30	25	7	1	19	99	4	0
2018	Arkansas	5-2	2.76	44	0	0	0	20	49.0	50	18	15	6	2	12	67	1	0
	SEATTLE	0-0	2.16	8	1	0	0	0	8.1	13	2	2	0	1	2	4	2	0
Minor	Lg Totals	15-6	3.27	100	9	0	0	26	179.0	171	77	65	16	5	45	224	7	2
ML To	tals	0-0	2.16	8	1	0	0	0	8.1	13	2	2	0	1	2	4	2	0

FESTA's CAREER TRANSACTIONS

 Selected by Seattle in the 7th round of the 2016 MLB First-Year Player Draft...signed by Mariners scout Ross Vecchio.



DAVID FREITAS (36)

POSITION: Catcher

AGE: 29, turns 30 March 18 BORN: 3-18-1989 in Wilton, CA BATS: Right THROWS: Right HEIGHT: 6-2 WEIGHT: 247

ML SERVICE: 159 days

CONTRACT STATUS: Signed through 2019

ACQUIRED: Claimed off waivers from Atlanta on October 27, 2017.

PRONUNCIATION: Freitas (fray-tus)

2018:

 The Totals - Hit .218 (24x110) with 11 runs, 8 doubles, 1 home run, 5 RBI and 8 walks in 36 games with Seattle.

 Back and Forth - Appeared in 4 stints with the Mariners: March 30-May 27, May 30-June 18, July 5-22 and Sept. 1 - end of season.

High Five - Hit safely in a career-high
 5 consecutive games, April 11-19,

FREITAS' CAREER HIGHS

MOST HITS: 2 — 5 times, last: 9/4/18 vs. BAL MOST HOME RUNS: 1 — 7/11/18 at LAA MOST RBI: 1 — 7 times, last: 9/30/18 vs. TEX MOST STOLEN BASES: None LONGEST HITTING STREAK:

5 — 4/11-19/18

CAREER GRAND SLAMS: None

- going 6-for-16 (.375) with 3 runs, 3 doubles and 1 RBI. **Memorable** Belted his 1st career home run and reached base safely 3 times for the 1st time in his career on July 11 at Los Angeles-AL.
- For Starters Reached base safely via hit or walk in 20 of his 32 starts.
- Tacoma Time In 39 games over 3 stints with AAA Tacoma, hit .349 (51x146) with 15 runs, 12 doubles, 1 triple, 4 home runs, 23 RBI and 17 walks.
- PERSONAL: David Joseph Freitas...resides in Wilton, CA, with wife, Kacee and son, Owen... graduated from Elk Grove (CA) HS in 2007...played 2 seasons (2007-08) at Cosumnes River College (Sacramento, CA), where he was a junior college All-American...finished his collegiate career with one season (2010) at the University of Hawaii Manoa.
- CAREER: Selected by Washington in the 15th round of the 2010 MLB First-Year Player Draft...made his Major League debut with Atlanta on Aug. 30, 2017 (#2) at Philadelphia... in parts of 8 minor league seasons, is a career .277 (683x2467) hitter in 711 career games.
- 2010: Began his pro career with Short-A Vermont, batting .307 (67x218) with 32 runs, 19 doubles, 4 home runs and 40 RBI in 62 games...New York-Penn League Mid-Season All-Star.
- 2011: Appeared in 123 games with Single-A Hagerstown, batting .288 (123x427) with 67 runs, 30 doubles, 13 home runs and 73 RBI...named a South Atlantic League mid-season All-Star.
- 2012: Split the season between the Nationals and Athletics organizations...began the year with High-A Potomac (Washington), where he hit .271 (74x273) with 37 runs, 22 doubles, 5 home runs and 46 RBI in 78 games...Carolina League Mid-Season All-Star...on Aug. 3, was acquired by Oakland from Washington in exchange for Kurt Suzuki (c)...in 20 games with Double-A Midland (Oakland), hit .333 (21x63) with 12 runs, 6 doubles, 2 home runs and 11 RBI.
- 2013: Spent the year with Triple-A Sacramento and Double-A Midland...in 29 games with Sacramento, hit .268 (26x97) with 13 runs, 8 doubles, 1 home run and 9 RBI...after joining Midland, batted .214 (48x224) with 34 runs, 6 doubles, 9 home runs and 21 RBI in 61 games...appeared in 9 games with the Mesa Solar Sox of the Arizona Fall League...on Dec. 12, was acquired by Baltimore as the player to be named later along with Jemile Weeks (inf) from Oakland to complete the trade for Jim Johnson (rhp), which transpired on Dec. 3.
- 2014: In his first season in the Baltimore organization, played with Double-A Bowie and Triple-A Norfolk...began the season with Bowie, where he hit .250 (42x168) with 22 runs, 11 doubles, 5 home runs and 25 RBI in 53 games...in 8 games with Norfolk, batted .364 (8x22) with 2 runs, 1 double, 1 home run and 4 RBI.
- 2015: For the second year in a row, split time between Double-A Bowie and Triple-A Norfolk...appeared in 71 games with Bowie, batting .242 (60x248) with 28 runs, 12 doubles, 8 home runs and 33 RBI...went 3-for-13 (.231) with 1 run and 2 doubles in 4 games with Norfolk...hit .305 (25x82) vs. lefties and .212 (38x179) vs. right-handers... posted a .995 (377x379) fielding percentage behind the plate.

2016: Joined the Cubs organization after being selected by Chicago-NL in the Triple-A phase of the 2015 Rule 5 Draft...began the season with Double-A Tennessee before being transferred to Triple-A lowa on May 27...returned to Tennessee on July 13 where he finished the season...split time defensively at catcher (43 games) and 1st base (33 games).
2017: Made his Major League debut with Atlanta...in 6 games with the Braves, hit .235

2017: Made his Major League debut with Atlanta...in 6 games with the Braves, hit .235 (4x17) with 2 runs, 2 doubles and 2 RBI...big league debut with Atlanta in the 2nd game of a doubleheader on Aug. 30, 2017 at the Phillies...appeared in 72 games with Triple-A Gwinnett, batting .263 (62x236) with 28 runs, 13 doubles, 3 home runs and 21 RBI.

POSTSEASON EXPERIENCE: None.


FREITAS' PLAYING RECORD

YEAR	CLUB	AVG	G	AB	R	Н	TB	2B	3B	HR	RBI	SH	SF	HB	BB	S0	SB	CS	SLG	OBP
2010	Vermont	.307	62	218	32	67	98	19	0	4	40	1	3	5	34	47	2	0	.450	.408
2011	Hagerstown	.288	123	427	67	123	192	30	0	13	73	0	1	6	82	87	2	1	.450	.409
2012	Potomac	.271	78	273	37	74	111	22	0	5	46	0	2	7	39	52	0	0	.407	.374
	Midland	.333	20	63	12	21	33	6	0	2	11	0	3	2	6	15	0	0	.524	.392
2013	Sacramento	.268	29	97	13	26	37	8	0	1	9	0	0	2	11	14	0	0	.381	.355
	Midland	.214	61	224	34	48	81	6	0	9	21	0	0	2	20	39	0	0	.362	.285
2014	Bowie	.250	53	168	22	42	68	11	0	5	25	1	1	1	19	24	0	0	.405	.328
	Norfolk	.364	8	22	2	8	12	1	0	1	4	0	0	0	6	3	0	0	.545	.500
2015	Bowie	.242	71	248	28	60	96	12	0	8	33	1	4	6	17	37	1	0	.387	.302
	Norfolk	.231	4	13	1	3	5	2	0	0	0	0	0	0	0	0	0	0	.385	.231
2016	Tennessee	.286	66	248	37	71	105	20	1	4	38	0	0	1	21	47	0	0	.423	.344
	lowa	.321	25	84	7	27	40	7	0	2	15	1	3	0	7	20	3	0	.476	.362
2017	Gwinnett	.263	72	236	28	62	84	13	0	3	21	0	4	4	25	35	0	0	.356	.338
	ATLANTA	.235	6	17	2	4	6	2	0	0	2	0	0	0	0	4	0	0	.353	.235
2018	Tacoma	.349	39	146	15	51	77	12	1	4	23	0	0	3	17	27	0	0	.527	.428
	SEATTLE	.215	36	93	9	20	29	6	0	1	5	1	0	0	8	25	0	0	.312	.277
Minor	Lg Totals	.277	711	2467	335	683	1039	169	2	61	359	4	21	39	304	447	8	1	.421	.362
ML To	tals	.218	42	110	11	24	35	8	0	1	7	1	0	0	8	29	0	0	.318	.271

FREITAS' CAREER TRANSACTIONS

- Selected by Washington in the 15th round of the 2010 MLB First-Year Player Draft...
 signed by Nationals scout Johnny Martinez.
- Acquired by Oakland from Washington in exchange for Kurt Suzuki (c) on Aug. 3, 2012.
- Acquired by Baltimore as the player to be named later along with Jemile Weeks (inf) from Oakland in exchange for Jim Johnson (rhp) on Dec. 12, 2013.
- Signed by Atlanta as a minor league free agent on Nov. 16, 2016.
- Claimed off waivers by Seattle from Atlanta on Oct. 27, 2017.

MARINERS 100 RBI SEASONS Ken Griffey Jr. 147 (1997) Raul Ibañez 110 (2008) Ken Griffey Jr. 146 (1998) Mike Cameron 110 (2001) Edgar Martinez 145 (2000) Jay Buhner 109 (1997) Bret Boone 141 (2001) Ken Griffey Jr. 109 (1993) Ken Griffey Jr. 140 (1996) Edgar Martinez 108 (1997) Jay Buhner 138 (1996) Richie Sexson 107 (2006) Ken Griffey Jr. 134 (1999) Jim Presley 107 (1986) Alex Rodriguez 132 (2000) Bret Boone 107 (2002) Alex Rodriguez 124 (1998) Willie Horton 106 (1979) Raul Ibañez 123 (2006) Nelson Cruz 105 (2007) Richie Sexson 121 (2005) Robinson Canó 103 (2016) Jay Buhner 121 (2005) Robinson Canó 103 (2016) Jay Buhner 121 (1995) Ken Griffey Jr. 103 (1996) Bret Boone 117 (2003) John Olerud 103 (2000) Alvin Davis 116 (1984)		,		
Ken Griffey Jr. 146 (1998) Mike Cameron 110 (2001) Edgar Martinez 145 (2000) Jay Buhner 109 (1997) Bret Boone 141 (2001) Ken Griffey Jr. 109 (1993) Ken Griffey Jr. 140 (1996) Edgar Martinez 108 (1997) Jay Buhner 138 (1996) Richie Sexson 107 (2006) Ken Griffey Jr. 134 (1999) Jim Presley 107 (1986) Alex Rodriguez 132 (2000) Bret Boone 107 (2002) Alex Rodriguez 124 (1998) Willie Horton 106 (1979) Raul Ibañez 123 (2006) Nelson Cruz 105 (2016) Alex Rodriguez 123 (1996) Raul Ibañez 105 (2007) Richie Sexson 121 (2005) Robinson Canó 103 (2016) Jay Buhner 121 (1995) Ken Griffey Jr. 103 (1996) Nelson Cruz 119 (2017) Edgar Martinez 103 (1996) Bret Boone 117 (2003) John Olerud 103 (2000) Alvin Davis 116 (1984) Edgar Martinez 102 (1998) <		MARINERS 100	RBI SEASONS	
Ken Griffey Jr. 146 (1998) Mike Cameron 110 (2001) Edgar Martinez 145 (2000) Jay Buhner 109 (1997) Bret Boone 141 (2001) Ken Griffey Jr. 109 (1993) Ken Griffey Jr. 140 (1996) Edgar Martinez 108 (1997) Jay Buhner 138 (1996) Richie Sexson 107 (2006) Ken Griffey Jr. 134 (1999) Jim Presley 107 (1986) Alex Rodriguez 132 (2000) Bret Boone 107 (2002) Alex Rodriguez 124 (1998) Willie Horton 106 (1979) Raul Ibañez 123 (2006) Nelson Cruz 105 (2016) Alex Rodriguez 123 (1996) Raul Ibañez 105 (2007) Richie Sexson 121 (2005) Robinson Canó 103 (2016) Jay Buhner 121 (1995) Ken Griffey Jr. 103 (1996) Nelson Cruz 119 (2017) Edgar Martinez 103 (1996) Bret Boone 117 (2003) John Olerud 103 (2000) Alvin Davis 116 (1984) Edgar Martinez 102 (1998) <	Ken Griffey Jr	147 (1997)	Raul Ibañez	110 (2008)
Edgar Martinez 145 (2000) Jay Buhner 109 (1997) Bret Boone 141 (2001) Ken Griffey Jr. 109 (1993) Ken Griffey Jr. 140 (1996) Edgar Martinez 108 (1997) Jay Buhner 138 (1996) Richie Sexson 107 (2006) Ken Griffey Jr. 134 (1999) Jim Presley 107 (1986) Alex Rodriguez 132 (2000) Bret Boone 107 (2002) Alex Rodriguez 124 (1998) Willie Horton 106 (1979) Raul Ibañez 123 (2006) Nelson Cruz 105 (2016) Alex Rodriguez 123 (1996) Raul Ibañez 105 (2007) Richie Sexson 121 (2005) Robinson Canó 103 (2016) Jay Buhner 121 (1995) Ken Griffey Jr. 103 (1992) Nelson Cruz 119 (2017) Edgar Martinez 103 (1996) Bret Boone 117 (2003) John Olerud 103 (2000) Alvin Davis 116 (1984) Edgar Martinez 102 (1998) Edgar Martinez 116 (2001) John Olerud 102 (2002) Edgar Martinez 113 (1995) Bruce Bochte 100 (1979) <td></td> <td></td> <td></td> <td></td>				
Ken Griffey Jr. 140 (1996) Edgar Martinez 108 (1997) Jay Buhner 138 (1996) Richie Sexson 107 (2006) Ken Griffey Jr. 134 (1999) Jim Presley 107 (1986) Alex Rodriguez 132 (2000) Bret Boone 107 (2002) Alex Rodriguez 124 (1998) Willie Horton 106 (1979) Raul Ibañez 123 (2006) Nelson Cruz 105 (2016) Alex Rodriguez 123 (1996) Raul Ibañez 105 (2007) Richie Sexson 121 (2005) Robinson Canó 103 (2016) Jay Buhner 121 (1995) Ken Griffey Jr. 103 (1992) Nelson Cruz 119 (2017) Edgar Martinez 103 (1996) Bret Boone 117 (2003) John Olerud 103 (2000) Alvin Davis 116 (1984) Edgar Martinez 102 (1998) Edgar Martinez 116 (2001) John Olerud 102 (2002) Edgar Martinez 113 (1995) Bruce Bochte 100 (1979) Alex Rodriguez 111 (1999) Alvin Davis 100 (1987)				
Ken Griffey Jr. 140 (1996) Edgar Martinez 108 (1997) Jay Buhner 138 (1996) Richie Sexson 107 (2006) Ken Griffey Jr. 134 (1999) Jim Presley 107 (1986) Alex Rodriguez 132 (2000) Bret Boone 107 (2002) Alex Rodriguez 123 (2006) Nelson Cruz 105 (2016) Alex Rodriguez 123 (1996) Raul Ibañez 105 (2007) Richie Sexson 121 (2005) Robinson Canó 103 (2016) Jay Buhner 121 (1995) Ken Griffey Jr. 103 (1992) Nelson Cruz 119 (2017) Edgar Martinez 103 (1996) Bret Boone 117 (2003) John Olerud 103 (2000) Alvin Davis 116 (1984) Edgar Martinez 102 (1998) Edgar Martinez 116 (2001) John Olerud 102 (2002) Edgar Martinez 113 (1995) Bruce Bochte 100 (1979) Alex Rodriguez 111 (1999) Alvin Davis 100 (1987)	Bret Boone	141 (2001)	Ken Griffey Jr	109 (1993)
Jay Buhner 138 (1996) Richie Sexson 107 (2006) Ken Griffey Jr. 134 (1999) Jim Presley 107 (1986) Alex Rodriguez 132 (2000) Bret Boone 107 (2002) Alex Rodriguez 124 (1998) Willie Horton 106 (1979) Raul Ibañez 123 (2006) Nelson Cruz 105 (2016) Alex Rodriguez 123 (1996) Raul Ibañez 105 (2007) Richie Sexson 121 (2005) Robinson Canó 103 (2016) Jay Buhner 121 (1995) Ken Griffey Jr. 103 (1992) Nelson Cruz 119 (2017) Edgar Martinez 103 (1996) Bret Boone 117 (2003) John Olerud 103 (2000) Alvin Davis 116 (1984) Edgar Martinez 102 (1998) Edgar Martinez 116 (2001) John Olerud 102 (2002) Edgar Martinez 113 (1995) Bruce Bochte 100 (1979) Alex Rodriguez 111 (1999) Alvin Davis 100 (1987)	Ken Griffey Jr	140 (1996)		
Alex Rodriguez 132 (2000) Bret Boone 107 (2002) Alex Rodriguez 124 (1998) Willie Horton 106 (1979) Raul Ibañez 123 (2006) Nelson Cruz 105 (2016) Alex Rodriguez 123 (1996) Raul Ibañez 105 (2007) Richie Sexson 121 (2005) Robinson Canó 103 (2016) Jay Buhner 121 (1995) Ken Griffey Jr 103 (1992) Nelson Cruz 119 (2017) Edgar Martinez 103 (1996) Bret Boone 117 (2003) John Olerud 103 (2000) Alvin Davis 116 (1984) Edgar Martinez 102 (1998) Edgar Martinez 116 (2001) John Olerud 102 (2002) Edgar Martinez 113 (1995) Bruce Bochte 100 (1979) Alex Rodriguez 111 (1999) Alvin Davis 100 (1987)	Jay Buhner	138 (1996)		
Alex Rodriguez 124 (1998) Willie Horton 106 (1979) Raul Ibañez 123 (2006) Nelson Cruz 105 (2016) Alex Rodriguez 123 (1996) Raul Ibañez 105 (2007) Richie Sexson 121 (2005) Robinson Canó 103 (2016) Jay Buhner 121 (1995) Ken Griffey Jr 103 (1992) Nelson Cruz 119 (2017) Edgar Martinez 103 (1996) Bret Boone 117 (2003) John Olerud 103 (2000) Alvin Davis 116 (1984) Edgar Martinez 102 (1998) Edgar Martinez 116 (2001) John Olerud 102 (2002) Edgar Martinez 113 (1995) Bruce Bochte 100 (1979) Alex Rodriguez 111 (1999) Alvin Davis 100 (1987)	Ken Griffey Jr	134 (1999)	Jim Presley	107 (1986)
Raul Ibañez 123 (2006) Nelson Cruz 105 (2016) Alex Rodriguez 123 (1996) Raul Ibañez 105 (2007) Richie Sexson 121 (2005) Robinson Canó 103 (2016) Jay Buhner 121 (1995) Ken Griffey Jr. 103 (1992) Nelson Cruz 119 (2017) Edgar Martinez 103 (1996) Bret Boone 117 (2003) John Olerud 103 (2000) Alvin Davis 116 (1984) Edgar Martinez 102 (1998) Edgar Martinez 116 (2001) John Olerud 102 (2002) Edgar Martinez 113 (1995) Bruce Bochte 100 (1979) Alex Rodriguez 111 (1999) Alvin Davis 100 (1987)	Alex Rodriguez		Bret Boone	107 (2002)
Alex Rodriguez 123 (1996) Raul Ibañez 105 (2007) Richie Sexson 121 (2005) Robinson Canó 103 (2016) Jay Buhner 121 (1995) Ken Griffey Jr. 103 (1992) Nelson Cruz 119 (2017) Edgar Martinez 103 (1996) Bret Boone 117 (2003) John Olerud 103 (2000) Alvin Davis 116 (1984) Edgar Martinez 102 (1998) Edgar Martinez 116 (2001) John Olerud 102 (2002) Edgar Martinez 113 (1995) Bruce Bochte 100 (1979) Alex Rodriguez 111 (1999) Alvin Davis 100 (1987)	Alex Rodriguez	124 (1998)	Willie Horton	106 (1979)
Richie Sexson 121 (2005) Robinson Canó 103 (2016) Jay Buhner 121 (1995) Ken Griffey Jr 103 (1992) Nelson Cruz 119 (2017) Edgar Martinez 103 (1996) Bret Boone 117 (2003) John Olerud 103 (2000) Alvin Davis 116 (1984) Edgar Martinez 102 (1998) Edgar Martinez 116 (2001) John Olerud 102 (2002) Edgar Martinez 113 (1995) Bruce Bochte 100 (1979) Alex Rodriguez 111 (1999) Alvin Davis 100 (1987)	Raul Ibañez	123 (2006)	Nelson Cruz	105 (2016)
Jay Buhner 121 (1995) Ken Griffey Jr. 103 (1992) Nelson Cruz 119 (2017) Edgar Martinez 103 (1996) Bret Boone 117 (2003) John Olerud 103 (2000) Alvin Davis 116 (1984) Edgar Martinez 102 (1998) Edgar Martinez 116 (2001) John Olerud 102 (2002) Edgar Martinez 113 (1995) Bruce Bochte 100 (1979) Alex Rodriguez 111 (1999) Alvin Davis 100 (1987)	Alex Rodriguez	123 (1996)	Raul Ibañez	105 (2007)
Nelson Cruz 119 (2017) Edgar Martinez 103 (1996) Bret Boone 117 (2003) John Olerud 103 (2000) Alvin Davis 116 (1984) Edgar Martinez 102 (1998) Edgar Martinez 116 (2001) John Olerud 102 (2002) Edgar Martinez 113 (1995) Bruce Bochte 100 (1979) Alex Rodriguez 111 (1999) Alvin Davis 100 (1987)	Richie Sexson	121 (2005)	Robinson Canó	103 (2016)
Bret Boone 117 (2003) John Olerud 103 (2000) Alvin Davis 116 (1984) Edgar Martinez 102 (1998) Edgar Martinez 116 (2001) John Olerud 102 (2002) Edgar Martinez 113 (1995) Bruce Bochte 100 (1979) Alex Rodriguez 111 (1999) Alvin Davis 100 (1987)			Ken Griffey Jr	103 (1992)
Alvin Davis 116 (1984) Edgar Martinez 102 (1998) Edgar Martinez 116 (2001) John Olerud 102 (2002) Edgar Martinez 113 (1995) Bruce Bochte 100 (1979) Alex Rodriguez 111 (1999) Alvin Davis 100 (1987)				
Edgar Martinez 116 (2001) John Olerud 102 (2002) Edgar Martinez 113 (1995) Bruce Bochte 100 (1979) Alex Rodriguez 111 (1999) Alvin Davis 100 (1987)				` ,
Edgar Martinez 113 (1995) Bruce Bochte 100 (1979) Alex Rodriguez 111 (1999) Alvin Davis 100 (1987)				
Alex Rodriguez		` '		` ,
				` ,
Ino Martinez111 (1995) Ken Griffey Jr100 (1991)				
	Tino Martinez	111 (1995)	Ken Griffey Jr	100 (1991)



CORY GEARRIN (35)

POSITION: Right-Handed Pitcher AGE: 32, turns 33 on April 14 BATS: Right THROWS: Right

BATS: Right **THROWS:** Right **HEIGHT:** 6-1 **ML SERVICE:** 5 Years, 136 Days

CONTRACT STATUS: Signed through 2019

ACQUIRED: Signed as a free agent on Jan. 10, 2019.

PRONUNCIATION: Gearrin (GEAR-in)

2018:

- The Totals Combined to go 2-1 with 1 save and a 3.77 ERA (24 ER, 57.1 IP) with 53 strikeouts and 21 walks in 62 games with San Francisco, Texas and Oakland.
- On the Move Began the season with the Giants...acquired by the Rangers on July 8...joined the Athletics as the result of a 3-player deal on Aug. 31.

GEARRIN'S CAREER HIGHS

BORN: 4-14-86 in Chattanooga, TN

WEIGHT: 205

MOST STRIKEOUTS: 5 — 9/18/16 vs. STL w/SF LOW-HIT GAME: None LONGEST WINNING STREAK: 4 — 5/28/13-6/26/16 w/ATL & SF LONGEST LOSING STREAK: 3 — 7/5/16-4/27/17 w/SF

MOST INNINGS: 3.0 - 6/27/17 vs. COL w/SF

- Giant Report Made 35 relief appearances with the Giants and was 1-1 with a 4.20 ERA (14 ER, 30.0 IP) with 31 strikeouts and 13 walks…held opponents scoreless in 26 of 35 outings.
- Texas Two-Step In 21 games with the Rangers, was 1-0 with a 2.53 ERA (6 ER, 21.1 IP) with 20 strikeouts and 6 walks...earned 7 holds...held opponents to a .176 (13x74) average against and a 0.89 WHIP (6 BB, 13 H, 21.1 IP).
- Back to the Bay With Oakland, allowed 4 earned runs in 6.0 innings (6.00 ERA) across 6 appearances.
- PERSONAL: Cory Nathanial Gearrin...resides in Nashville, TN, with wife, Maddie... converted from a position player to a pitcher during the summer between his senior year at Rhea County (Evensville, TN) High School and Young Harris Junior College (Young Harris, GA)...Young Harris, which averages fewer than 2,000 undergraduate students, has also produced Major Leaguers Charlie Blackmon and Nick Markakis...Gearrin spent 1 season at Mercer University before being drafted by Atlanta.
- CAREER: Selected by Atlanta in the 4th round of the 2007 June Draft and made his Major League debut with the Braves on April 25, 2011 at San Diego (2.0 ShO IP)...has appeared in parts of 7 Major League seasons with the Braves (2011-13), Giants (2015-18), Rangers (2018) and Athletics (2018).
- 2007: In his first professional season, went 1-1 with a 4.44 ERA (13 ER, 26.1 IP) with 37 strikeouts and 16 walks in 18 games with Rookie League Danville.
- 2008: Split the season between Single-A Rome and High-A Myrtle Beach...in 19 appearances with Rome, was 3-2 with 1 save and a 2.82 ERA (7 ER, 22.1 IP) with 36 strikeouts and 15 walks...made 17 appearances with Myrtle Beach, where he was 3-1 with a 5.32 ERA (14 ER, 23.2 IP) with 36 strikeouts and 21 walks...allowed 3 home runs in 46.0 innings.
- 2009: Ranked 4th in the Carolina League with 17 saves...named MVP of the club for High-A Myrtle Beach...started the year with Myrtle Beach before advancing to Double-A Mississippi...in 27 relief appearances at Myrtle Beach, was 0-2 with 17 saves and a 1.84 ERA (6 ER, 29.1 IP) with 32 strikeouts and 3 walks...went 1-2 with 2 saves and 2.84 ERA (8 ER, 25.1 IP) with 20 strikeouts and 8 walks in 20 appearances with Mississippi.
- **2010:** Spent the season with Triple-A Gwinnett, where he compiled a record of 3-5 with a 3.36 ERA (30 ER, 80.1 IP) while striking out 66 and walking 32 in 52 appearances.
- 2011: Made his Major League debut with the Braves on April 25 at San Diego, striking out 2 in 2.0 scoreless innings...in 18 relief appearances with Atlanta, was 1-1 with a 7.85 ERA (16 ER, 18.1 IP) with 25 strikeouts and 12 walks...in 35 games with Triple-A Gwinnett, went 4-1 with 4 saves and a 1.80 ERA (10 ER, 50.0 IP) with 60 strikeouts and 20 walks.
- 2012: Was selected as Triple-A Gwinnett's Most Outstanding Pitcher...led the club with 9 saves...named to the Triple-A All-Star Game but did not pitch...began the season with Gwinnett, going 3-3 with 9 saves and a 2.30 ERA (14 ER, 54.2 IP), while striking out 66 and walking 22...in 22 games with the Braves, went 0-1 with a 1.80 ERA (4 ER, 20.0 IP) with 20 strikeouts and 5 walks.

- 2013: Earned a spot on his first career Opening Day roster...with Atlanta, was 2-1 with 1 save and a 3.77 ERA (13 ER, 31.0 IP) with 23 strikeouts and 16 walks in 37 relief appearances... earned his first career save on May 20 vs. Minnesota...optioned to Triple-A Gwinnett on July 5 and did not pitch for the remainder of the season due to a strained right shoulder.
- 2014: Missed the entire season after undergoing "Tommy John" surgery on April 16... surgery was performed by Dr. David Altchek in New York.
- 2015: Joined the Giants organization on a minor league deal...was selected by the Giants from Triple-A Sacramento on Sept. 8...in 7 appearances with San Francisco, allowed 2 earned runs in 3.2 innings of work (4.91 ERA) with 5 strikeouts and 1 walk...went 2-2 with a 2.72 ERA (13 ER, 43.0 IP) with 46 strikeouts and 14 walks in 33 games with Sacramento... missed the first month of the season while recovering from "Tommy John" surgery.
- 2016: Named to the Giants Opening Day roster...compiled a record of 3-2 with 3 saves and a 4.28 ERA (23 ER, 48.1 IP) with 45 strikeouts and 14 walks in 56 appearances with the Giants...on the 15-day disabled list, July 6-Aug. 18, 2016, with a strained right shoulder... made 8 appearances on a rehab assignment with Triple-A Sacramento...in his first 36 appearances of the season (4/4-6/26), was 3-0 with 2 saves and a 2.16 ERA (8 ER, 33.1 IP) with 26 strikeouts and 8 walks...on Sept. 9 at Arizona, became the 3rd pitcher in Major League history to record a save and play in the outfield in the same game.
- 2017: Ranked 7th among NL relievers with a 1.99 ERA...in 68 games with the Giants, was 4-3 with a 1.99 ERA (15 ER, 68.0 IP) with 64 strikeouts and 35 walks...his 68.0 innings were a career-high and led Giants relievers...over his last 15 outings (8/30-10/1), posted a 0.73 ERA (1 ER, 12.1 IP) with 15 strikeouts and 6 walks while limiting opposing batters to a .053 (2x38) average against...opponents were hitless in their last 23 at-bats.

POSTSEASON EXPERIENCE: None.

GEARRIN'S PLAYING RECORD

YEAR	CLUB	W-L	ERA	G	GS	CG	SH0	SV	IP	Н	R	ER	HR	НВ	BB	S0	WP	BK
2007	Danville	1-1	4.44	18	0	0	0	0	26.1	21	14	13	1	6	16	37	7	0
2008	Rome	3-2	2.82	19	0	0	0	1	22.1	19	11	7	1	0	15	36	4	0
	Myrtle Beach	3-1	5.32	17	0	0	0	0	23.2	19	14	14	2	4	21	36	2	0
2009	Myrtle Beach	0-2	1.84	27	0	0	0	17	29.1	22	6	6	2	1	3	32	0	0
	Mississippi	1-2	2.84	20	0	0	0	2	25.1	19	9	8	2	3	8	20	1	0
2010	Gwinnett	3-5	3.36	52	0	0	0	0	80.1	72	32	30	6	9	32	66	12	0
2011	Gwinnett	4-1	1.80	35	0	0	0	4	50.0	42	11	10	0	3	20	60	4	0
	ATLANTA	1-1	7.85	18	0	0	0	0	18.1	17	16	16	0	2	12	25	1	0
2012	Gwinnett	3-3	2.30	39	0	0	0	9	54.2	43	21	14	0	2	22	66	3	0
	ATLANTA	0-1	1.80	22	0	0	0	0	20.0	17	4	4	1	2	5	20	2	0
2013	ATLANTA	2-1	3.77	37	0	0	0	1	31.0	30	13	13	2	4	16	23	3	0
2014								II.	NJURED -	- DID N	OT PITO	H						
2015	Sacramento	2-2	2.72	33	0	0	0	0	43.0	38	15	13	4	3	14	46	2	1
	SAN FRANCISCO	0-0	4.91	7	0	0	0	0	3.2	1	2	2	0	0	1	5	0	0
2016	SAN FRANCISCO	0 3-2	4.28	56	0	0	0	3	48.1	42	24	23	4	1	14	45	1	0
	Sacramento #	0-0	1.13	8	0	0	0	0	8.0	5	1	1	0	0	2	9	1	0
2017	SAN FRANCISCO	0 4-3	1.99	68	0	0	0	0	68.0	50	16	15	4	7	35	64	3	0
2018	SAN FRANCISCO	0 1-1	4.20	35	0	0	0	1	30.0	33	14	14	5	3	13	31	0	0
	TEXAS	1-0	2.53	21	0	0	0	0	21.1	13	6	6	2	2	6	20	1	0
	OAKLAND	0-0	6.00	6	0	0	0	0	6.0	10	4	4	0	1	2	2	3	0
Minor	Lg Totals	20-19	2.88	268	0	0	0	33	363.0	300	134	116	18	31	153	408	36	1
ML To	tals	12-9	3.54	270	0	0	0	5	246.2	213	99	97	18	22	104	235	14	0

GEARRIN'S CAREER TRANSACTIONS

- Selected by Atlanta in the 4th round of the 2007 MLB First-Year Player Draft...signed by Braves scout Al Goetz.
- On 60-day disabled list, March 29-Oct. 31, 2014, with a strained right elbow.
- Released by Atlanta on Nov. 10, 2014.
- Signed by San Francisco as a minor league free agent on Nov. 26, 2014.
- On 15-day disabled list, July 6-Aug. 18, 2016, with a strained right shoulder...included a rehab assignment with Sacramento.
- Acquired by Texas from San Francisco along with Austin Jackson (of) and Jason Bahr (rhp) in exchange for a player to be named later or cash considerations on July 8, 2018.
- Acquired by Oakland from Texas in exchange for Abdiel Mendoza (rhp) and Teodoro Ortega (rhp) on Aug. 31, 2018.
- Signed by Seattle as a free agent on Jan. 10, 2019.



MARCO GONZALES (7)

POSITION: Left-Handed Pitcher

AGE: 27 BORN: 2-16-92 in Fort Collins, CO

BATS: Left THROWS: Left HEIGHT: 6-1 WEIGHT: 199

ML SERVICE: 1 year, 102 days

CONTRACT STATUS: Signed through 2020

ACQUIRED: In trade from St. Louis in exchange for Tyler O'Neill (of),

July 21, 2017.

2018:

- Totals Went 13-9 with a 4.00 ERA (74 ER, 166.2 IP) with 145 strikeouts and 32 walks in 29 starts with the Mariners.
- Leaderboard Among AL leaders, ranked 4th in walksper-9-innings (1.73/32 BB, 66.2 IP), 18th in ERA (4.00) and WHIP (1.22/32 BB, 172 H, 166.2 IP) and 25th in innings (166.2).
- On a Roll From May 23 July 29, went 9-2 with a 2.61 ERA (23 ER, 79.1 IP) with 68 strikeouts and 16 walks in 12 starts...his

GONZALES' CAREER HIGHS

MOST STRIKEOUTS:

STARTER: 9 – 9/14/14 vs. COL w/STL RELIEVER: 5 – 9/2/17 vs. OAK LOW-HIT GAME: 6 — 6/29/18 vs. KC LONGEST WINNING STREAK:

5 - 6/29-7/29/18

LONGEST LOSING STREAK:

4 — 8/3-9/16/18

MOST INNINGS PITCHED: STARTER: 9.0 - 6/29/18 vs. KC

RELIEVER: 4.0 - 9/2/17 vs. OAK

12 starts over this span included 9 quality starts...worked at least 6.0 innings in 11 of those 12 starts, including 4 outings of 7.0+ innings...allowed 2-or-fewer runs in 9 of those 12 starts, including 2 scoreless outings...surrendered 5-or-fewer hits in 7 of 12 starts.

- Strong September In 4 starts in the month of September, went 1-0 with a 1.71 ERA (4 ER, 21.0 IP) with 17 strikeouts and 4 walks...among pitchers with at least 20.0 innings pitched in September, his 1.71 ERA was 7th-best in the American League/12th-best in the Major Leagues...worked at least 5.0 innings in each of his 4 starts.
- Tough on Lefties In 121 plate appearances vs. left-handed batters, issued only 3 walks...
 among pitchers with at least 150.0 innings pitched, his 3 walks to lefties tied for 2nd-fewest
 in the Majors (also: Chris Sale-BOS and Alex Wood-LAD), behind Mike Minor-TEX (2).
- Complete Effort Recorded his first career complete game on June 29 vs. Kansas City...was 1 out away from his first career shutout, but allowed a two-out, RBI-single to Mike Moustakas...after Whit Merrifield's single to lead off the game, retired 22-of-26 batters faced through the end of the 8th inning...scattered 6 hits and struck out 7 while allowing 1 run in 9.0 innings of work.
- Home Sweet Home In 14 home starts, went 5-3 with a 3.63 ERA (32 ER, 79.1 IP).
- No Free Passes Issued 1-or-fewer walks in 20 of his 29 starts, ranking T8th in the Majors.
- Control the Zone Among Mariners pitchers with at least 150.0 innings pitched in singleseason club history, ranks T3rd for fewest walks allowed with 32 (also: Doug Fister, 2010, and Carlos Silva, 2008).
- It Just Takes One Four of his 13 wins came in one-run games, ranking T8th-most among Major League starters...made the start in two 1-0 Mariners victories, tossing 6.0 scoreless innings on April 24 at Chicago-AL and working 7.0 scoreless innings on May 23 at Oakland...became 1 of only 4 pitchers in club history (done 5x) to start multiple 1-0 wins in the same season...joins Wade LeBlanc (2018), Félix Hernández (2009, 2, and 2012, 4) and Ryan Franklin (2004, 2).
- Pick Your Poison Ranked 2nd in the Major Leagues/1st in the American League with 7 pickoffs, trailing only Eric Lauer-SD (10) for the Major League lead.
- July Success In 4 starts in the month of July, went 4-0 with a 1.78 ERA (5 ER, 25.1 IP) with 24 strikeouts and 5 walks...limited opposing batters to a .196 (18x92) average against while recording a 0.91 WHIP (5 BB, 18 H, 25.1 IP).
- An Even 10 Became the 10th pitcher in club history (done 16x) to record at least 10 wins prior to the All-Star Break (last: Félix Hernández, 2015).
- Finding a Rhythm Did not complete 5.0 innings in 3 of his first 4 starts to begin the year... from April 24 through the end of the season, worked at least 5.0 innings in 24 of 25 starts.

PERSONAL: Marco Elias Gonzales...lives with wife, Monica, in Seattle...played 3 seasons (2011-13) at Gonzaga University, compiling a record of 26–7 with a 2.34 ERA...is highest draft pick (19th overall) in Gonzaga baseball program history...two-time West Coast Conference Co-Player of the Year; earned the honors as a freshman (2011) and as a junior (2013), sharing with Kris Bryant (Univ. of San Diego) both years...as a junior in 2013, earned John Olerud Two-Way Player of the Year honors...pitched for the USA

2018 AL LEADERS FEWEST BB/9.0 IP

_	
Rk.	Name BB/9.0 IP
1.	Corey Kluber 1.42
2.	Justin Verlander 1.56
3.	Mike Leake 1.65
4.	Marco Gonzales 1.73
5.	Mike Fiers 1.94

Baseball Collegiate National Team in 2012, winning a Bronze medal...won four Colorado 5A State Championships while in high school at Rocky Mountain High School...father, Frank, played collegiately and was a 16th round draft pick of Detroit in 1989.

- 2013: Made pro debut with GCL Cardinals...promoted to High-A Palm Beach in August, where he recorded a 1.62 ERA (3 ER, 16.2 IP) wih 13 strikeouts in 4 starts...ranked by Baseball America as No. 5 prospect in Cardinals organization and as having the "Best Changeup" in the Cardinals organization in Baseball America's "Best Tools" survey.
- 2014: Named Cardinals Minor League Pitcher of the Year...appeared at four levels (High-A Palm Beach, Double-A Springfield, St. Louis & Triple-A Memphis)...in 10 games (5 starts) with St. Louis, was 4-2 with 4.15 ERA (16 ER, 34.2 IP) with 31 strikeouts...made MLB debut on June 25 at Colorado, taking a no decision (5 R, 5.0 IP)...first MLB win in game two of doubleheader Aug. 30 vs. Chicago-NL (1 R, 6.0 IP)...in 21 minor league starts, went 9-5 with 2.43 ERA (33 ER, 122.0 IP) with 117 strikeouts...at Palm Beach, made 6 starts, going 2-2 with 1.43 ERA (6 ER, 37.2 IP) with 32 strikeouts...in 7 starts with Springfield, was 3-2 with 2.33 ERA (10 ER, 38.2 IP) with 46 strikeouts...went 4-1 with 3.35 ERA (17 ER, 45.2 IP) with 39 strikeouts in 8 starts with Memphis... Cardinals Minor League Pitcher of the Month for August (2-0, 2.67 ERA) with 23 strikeouts and in 5 starts with Memphis... ranked by Baseball America as No. 1 prospect in Cardinals organization and has having "Best Changeup" in system according to Baseball America's "Best Tools" survey.
- 2015: Appeared in games with Triple-A Memphis, High-A Palm Beach, Double-A Springfield and St. Louis...missed significant time with left pectoral muscle injury...made 3 starts with Memphis before being placed on DL on April 21...activated from DL on May 9 and made 3 more starts before landing on DL again on May 21...activated from DL on July 10, made 2 starts each with Palm Beach and Springfield...made only start of the season with St. Louis on Sept. 1 vs. Washington...finished season with Memphis, where he combined to go 1-5 with a 5.45 ERA (42 ER, 69.1 IP) with 51 strikeouts in 14 games (13 starts).
- 2016: Missed the 2016 season while recovering from ligament replacement surgery on his left elbow...the surgery was performed on April 15 by Dr. Neal ElAttrache.
- 2017: Was 1-1 with 6.08 ERA (27 ER, 40.0 IP) in 11 games, including 8 starts with St. Louis (1 G) and Seattle (10 G)...was 1-0 with 2.81 ERA (5 ER, 16.0 IP) and 17 strikeouts in 5 games, including 2 starts in September...in first 6 appearances, all starts, he was 0-1 with an 8.25 ERA (22 ER, 24.0 IP) with 15 strikeouts...made Mariners debut on Aug. 6 at Kansas City, getting a no-decision despite leaving with a 7-2 lead but did not complete 5.0 innings... acquired from St. Louis in exchange for minor leaguer Tyler O'Neill (of) on July 21...made 2 starts with Triple-A Tacoma, going 2-0 with 4.50 ERA (6 ER, 12.0 IP) while striking out 9... both of his starts were quality starts...combined with Triple-A Memphis (11) and Triple-A Tacoma (2), was 8-4 with a 3.14 ERA (28 ER, 80.1 IP) with 66 strikeouts in 13 combined starts...was 6-4 with 2.90 ERA (22 ER, 68.1 IP) with 57 strikeouts with Memphis...was 2-0 with 4.50 ERA (6 ER, 12.0 IP) with 9 strikeouts in 2 starts with Tacoma...made one start for St. Louis in second game of doubleheader on June 13 vs. Milwaukee.
- POSTSEASON EXPERIENCE: Added to the Cardinals playoff roster for their 2014 postseason run, making 6 total appearances between the NLDS and the NLCS...went 2-0 while combining for 3.0 scoreless innings of relief in 3 outings in the NLDS vs. Los Angeles-NL...earned the wins in Game 1 and Game 4...became the 23rd pitcher in Major League history to pick up 2 wins in a Division Series...he is just the 4th rookie pitcher to accomplish that feat, joining Dave Righetti-NYY (1981), Jaret Wright-CLE (1997) and Francisco Rodriguez-LAA (2002)...made 2 appearances in the NLCS vs. San Francisco, going 0-1 with a 9.00 ERA (3 ER, 3.0 IP) with 2 strikeouts and 1 walk...took the loss in Game 4, allowing 3 runs on 1 hit and 1 walk in 0.1 innings of work.

GONZALES' PLAYING RECORD

YEAR	CLUB	W-L	ERA	G	GS	CG	SH0	SV	IP	Н	R	ER	HR	НВ	BB	S0	WP	BK
2013	GCL Cardinals	0-0	5.40	4	2	0	0	0	6.2	8	5	4	0	0	3	10	2	0
	Palm Beach	0-0	1.62	4	4	0	0	0	16.2	10	3	3	1	0	5	13	0	0
2014	Palm Beach	2-2	1.43	6	6	0	0	0	37.2	34	8	6	1	0	8	32	0	0
	Springfield	3-2	2.33	7	7	0	0	0	38.2	33	14	10	2	0	10	46	2	0
	ST. LOUIS	4-2	4.15	10	5	0	0	0	34.2	32	16	16	4	1	21	31	0	0
	Memphis	4-1	3.35	8	8	0	0	0	45.2	43	18	17	7	3	9	39	2	0
2015	Memphis	1-5	5.45	14	14	0	0	0	69.1	91	43	42	10	1	24	51	1	0
	Palm Beach	0-0	0.00	2	2	0	0	0	4.2	5	2	0	0	0	0	4	0	0
	Springfield	0-0	0.00	2	2	0	0	0	6.2	6	0	0	0	1	0	6	0	0
	ST. LOUIS	0-0	13.50	1	1	0	0	0	2.2	7	4	4	1	0	1	1	0	0
2016							11	NJURE	D - DID	NOT PIT	ГСН							
2017	Palm Beach	0-0	1.50	1	1	0	0	0	6.0	2	1	1	1	0	0	7	0	0
	Memphis	6-4	2.90	11	11	0	0	0	68.1	54	25	22	6	4	17	57	0	0
	ST. LOUIS	0-0	13.50	1	1	0	0	0	3.1	6	5	5	3	0	0	2	0	0
	Tacoma	2-0	4.50	2	2	0	0	0	12.0	8	8	6	0	1	5	9	1	0
	SEATTLE	1-1	5.40	10	7	0	0	0	36.2	53	22	22	5	1	11	30	2	0
2018	SEATTLE	13-9	4.00	29	29	1	0	0	166.2	172	76	74	17	6	32	145	2	0
Minor	Lg. Totals	18-14	3.20	61	59	0	0	0	312.1	294	127	111	28	10	81	274	8	0
AL Tota	als	14-10	4.25	39	36	1	0	0	203.1	225	98	96	22	7	43	175	4	0
NL Tot	als	4-2	5.53	12	7	0	0	0	40.2	45	25	25	8	1	22	34	0	0
ML To	tals	18-12	4.46	51	43	1_	0	0	244.0	270	123	121	30	8	65	209	4	0

DIVISION SERIES

YEAR	CLUB, OPP	W-L	ERA	G	GS	CG	SHO	SV	IP	Н	R	ER	HR	HB	BB	S0	WP	BK
2014	STL, LAD	2-0	0.00	3	0	0	0	0	3.0	2	0	0	0	0	1	2	0	0

CHAMPIONSHIP SERIES

YEAR CI	LUB, OPP	W-L	ERA	G	GS	CG	SH0	SV	IP	Н	R	ER	HR	HB	BB	S0	WP	BK
2014 ST	TL, SF	0-1	9.00	3	0	0	0	0	3.0	2	3	3	0	0	1	2	0	0

GONZALES' CAREER TRANSACTIONS

- Selected by Colorado in the 29th round of the 2010 MLB First-Year Player Draft...did not sign.
- Selected by St. Louis in the 1st round of the 2013 First-Year Player Draft.
- Acquired by Seattle from St. Louis in exchange for Tyler O'Neill (of), July 21, 2017.
- On 10-day disabled list, Aug. 27-Sept. 11, 2018, with a cervical neck muscle strain.

MARINERS SINGLE-SEASON SAVES LEADERS

Rk.	Name (Year)	SV
1	Edwin Díaz (2018)	*57
2	Fernando Rodney (2014)	48
3	Kazuhiro Sasaki (2001)	45
4	J.J. Putz (2007)	40
5	David Aardsma (2009)	38
*Tied for	r 2nd-most in ML history	

MOST WINS IN FIRST SEASON WITH MARINERS

FINOT SEASON WITH MANI	NLNS
Name (Year)	Wins
Freddy Garcia (1999)	17
Mark Langston (1984)	
Aaron Sele (2000)	17
Jeff Fassero (1997)	16
Miguel Batista (2007)	

OPPONENT NO-HITTERS VS. MARINERS

There have been three no-hitters thrown against the Mariners, two individual (Dwight Gooden & Philip Humber), and one combined no-hitter:

Pitcher(s)	Date	Opp.	Score	IP	Н	R	ER	BB	SO
Langston, Witt	4/11/90	at CAL	0-1	9.0	0	0	0	4	5
Dwight Gooden	5/14/96	at NYY	0-2	9.0	0	0	0	6	5
Philip Humber*	4/21/12	vs. CWS	0-4	9.0	0	0	0	0	9
* Porfoot Como									

Perfect Game



DEE GORDON (9)

POSITION: Outfielder
AGE: 30, turns 31 April 22
BATS: Left THROWS: Right
ML SERVICE: 6 years, 154 days

BORN: 4-22-88 in Avon Park, FL HEIGHT: 5-11 WEIGHT: 166

CONTRACT STATUS: Signed thru 2020 with club option for 2021 ACQUIRED: In trade with Miami along with International Slot Money in exchange for Robert Dugger (rhp), Nick Neidert (rhp) and Christopher Torres (inf) on Dec. 7, 2017.

2018:

- The Totals Hit .268 (149x556) with 62 runs, 17 doubles, 8 triples, 4 home runs, 30 stolen bases and 36 RBI in 141 games with the Mariners.
- Tablesetter When he recorded at least 1 hit, the Mariners were 59-39 (.602), compared to a team record of 18-25 (.419) when he went hitless.
- Leaderboard Tied for the Major League lead with 36 infield hits (also: Jean Segura)...ranked T2nd in the Majors with 8 bunt hits...was T3rd in MLB with 9 sacrifice hits...ranked T5hi

GORDON'S CAREER HIGHS

MOST HITS:

5 — 3 times; last: 5/1/18 vs. OAK

MOST HOME RUNS: 1 — 15 times;
last: 9/24/18 vs. OAK

MOST RBI: 3 — 3 times;
last: 6/30/15 vs. SF w/MIA

MOST STOLEN BASES: 4 — 3 times:

last: 8/25/15 vs. PIT w/MIA LONGEST HITTING STREAK: 17 — 8/27 – 9/14/17 w/MIA CAREER GRAND SLAMS: None

- in the American League/T9th in the Majors with 30 stolen bases.
- Speed Racer Recorded his 300th career stolen base on July 3 vs. Los Angeles-AL...
 is 1 of 5 active players with at least 300 career steals, joining José Reyes (517), Ichiro
 Suzuki (509), Rajai Davis (415) and Jacoby Ellsbury (343).
- Good Start Began the season with a 12-game hitting streak, spanning March 29 April 14...hit .346 (18x52) with 8 runs, 1 double, 1 home run, 4 RBI and 7 stolen bases over that span.
- Multi-Hit Madness Recorded 5 consecutive multi-hit games, April 28 May 3, going 16-for-23 (.696) with 7 runs, 3 doubles and 1 RBI...finished the season with 35 multi-hit games, tied with Nelson Cruz for 3rd-most on the club.
- High Five Went 5-for-5 on May 1 vs. Oakland, becoming the first Mariner with 5 hits in a game since Mitch Haniger (9/20/17 at LAA)...also had 4 hits on April 29 at Cleveland, becoming one of three players in club history with 4+ hits in back-to-back games (also: Kendrys Morales and Ichiro Suzuki).
- Hot In the month of July, hit .323 (30x93) with 10 runs, 1 double, 2 triples, 2 RBI and 4 steals in 23 games...his 30 hits tied for 7th-most in the AL in July.
- Gone Homered in back-to-back games for the 1st time in his career, Sept. 22-24...
 overall, his 4 home runs equaled his career-high (also: 2015 w/MIA).
- On a Roll Hit safely in 11 straight games, June 12 23, batting .367 (18x49).
- DL On 10-day disabled list (fractured right great toe), May 22 (retro to 5/21) May 31.

PERSONAL: Devaris Strange-Gordon...resides in Windermere, FL...son of former Major League pitcher Tom Gordon...grew up playing basketball and did not start playing baseball until his senior year at Avon Park (FL) HS...named NCCAA II National All-Tournament MVP and batted .378 with 45 stolen bases in 59 games for NAIA Southeastern (FL) University... transferred to Seminole State (FL) College in 2008, but did not play before being drafted.

CAREER: Two-time National League All-Star (2014-15), 2015 NL Silver Slugger recipient (2B) and 2015 NL Gold Glove Award winner (2B)...has led the NL in batting (2015, .333), hits (2015, 205), triples (2014, 12) and stolen bases (2014, 64; 2015, 58 and 2017, 60)... ranks 5th among active players in career stolen bases with 278...spent the first 7 seasons of his pro career in the Dodgers organization after being originally selected in the 4th round of the 2008 MLB Draft out of Seminole State College...made his MLB debut with the Dodgers on June 6 at Philadelphia...after parts of 4 ML seasons with the Dodgers, was acquired by Miami in a 7-player trade on Dec. 10, 2014...in 10 professional seasons, has led his respective league in stolen bases 6 times: 2009 Midwest League, 73 SB; 2010 Southern League, 53 SB; 2013 Pacific Coast League, 49 SB; 2014 National League, 64 SB; 2015 National League. 58 SB and 2017 National League. 60 SB.

GORDON (continued)

- 2008: Made his professional debut with rookie level Ogden in the Dodgers organization... hit .331 (83x251) with 45 runs, 13 doubles, 3 triples, 2 home runs, 27 RBI and 18 stolen bases in 60 games...his .331 batting average ranked 4th among Pioneer League leaders.
- 2009: Named the Dodgers Branch Rickey Minor League Player of the Year...hit .301 (162x538) with 96 runs, 17 doubles, 12 triples, 3 home runs, 35 RBI and 73 stolen bases in 131 games with Single-A Great Lakes in the Midwest League...his 73 steals ranked 2nd in all of the minor leagues (Anthony Gose, Lakewood, 76 SB)...also ranked T8th in triples, 11th in hits and 15th in runs among all minor leaguers...named Midwest League Co-MVP...selected as a Midwest League All-Star at the half-way point of the season and at year's end...tabbed as *Topps*' Midwest League Minor League Player of the Year... named to *Baseball America*'s Mid-Season All-Star team for all of the minor leagues.
- 2010: Led the Southern League in steals (53) and at-bats (555) while also ranking 4th in hits (154) and triples (10) and T5th in runs (86)...overall, batted .277 (154x555) with 86 runs, 17 doubles, 10 triples, 2 home runs, 39 RBI and 53 steals in 133 games with Double-A Chattanooga.
- 2011: Appeared at three different levels in the Dodgers organization, including making his Major League debut...in 56 games with the Dodgers, hit .304 (68x224) with 34 runs, 9 doubles. 2 triples, 11 RBI and 24 steals...among Los Angeles Dodgers with at least 200 at-bats in their rookie season, his .304 average is 8th-best...selected from Triple-A Albuquerque on June 6...made his Major League debut with Los Angeles-NL as a pinch runner on June 6 at Philadelphia...made his first start (at shortstop) on June 7 at Philadelphia and went 3-for-5 with 1 run; collected his first Major League hit (a single) off Roy Oswalt...on July 1 at the Angels, stole 2nd base, 3rd base and home plate in the 7th inning, became the first Dodger to do so since Harvey Hendrick on June 12, 1928 vs. Chicago-NL...in September, hit .372 (42x113) with 21 runs, 7 doubles, 1 triple, 6 RBI and 12 stolen bases in 26 games; among National League leaders for the month of September, ranked 1st in hits, 2nd in runs and stolen bases and 5th in batting...began the season with Triple-A Albuquerque, where he hit .333 (96x288) with 51 runs, 10 doubles, 6 triples, 24 RBI and 30 stolen bases in 70 games...placed on the 15-day disabled list with a bruised right shoulder on Aug. 11; activated on Sept. 1...appeared in 3 games on a rehab assignment with High-A Rancho Cucamonga, batting .273 (3x11) with 4 runs and 2 steals.
- 2012: Made the Dodgers Opening Day roster, the first of his career...in 87 games with the Dodgers, hit .228 (69x303) with 38 runs, 9 doubles, 2 triples, 1 home run, 17 RBI and 32 stolen bases...ranked 8th in the National League in stolen bases, despite missing 58 games while on the disabled list...sustained a UCL tear in his right thumb while stealing 3rd base on July 4 vs. Cincinnati...missed 58 games while on the 60-day DL from July 5 Sept. 10...in 8 games on a rehab assignment with Triple-A Albuquerque, hit .267 (8x30) with 3 runs, 1 triple, 1 RBI and 2 steals...reinstated from the DL on Sept. 11...belted his first career Major League home run off Jhoulys Chacin leading off the game on May 1 at Colorado...on April 15, recorded his first career walk-off hit, a single, off San Diego's Brad Brach in the bottom of the 9th...on June 17, notched his second walk-off hit, a single, against the White Sox Matt Thornton in the bottom of the 10th.
- 2013: Began the season with Triple-A Albuquerque, where he appeared in 92 games, batting .297 (111x374) with 65 runs, 17 doubles, 9 triples, 33 RBI and 49 stolen bases...led the Pacific Coast League in stolen bases...appeared in 38 games over 3 stints with the Dodgers (5/4-27, 8/5-16 and 9/1-end of season)...hit .234 (22x94) with 9 runs, 1 double, 1 triple, 1 home run, 6 RBI and 10 stolen bases with the Dodgers...during his final call-up, from Sept. 1 end of the season, hit .353 (6x17) with 2 runs, 1 double and 4 steals in 13 games...selected to the Dodgers roster for both the NLDS vs. Atlanta and the NLCS vs. St. Louis...appeared in 2 games as a pinch-runner.
- 2014: In his first full Major League season, hit .289 (176x609) with 92 runs, 24 doubles, 12 triples, 2 home runs, 34 RBI and 64 steals in 148 games with the Dodgers...earned his first All-Star Game appearance; went 0-for-1 with 1 run at the Midsummer Classic in Minnesota...led the Major Leagues in steals, triples and infield hits (55)...among National League leaders, ranked T5th in hits and T8th in runs...recorded career-bests in steals, triples and walks (31)...tallied 19 games of at least 3 hits, most in the NL and 2nd-most in the Majors (Jose Altuve-HOU, 24)...recorded his first of three career games with 5 hits on May 3 at Miami...tallied 4 steals for the first time in his career on April 13 at Arizona... started all four games of the NLDS vs. St. Louis at 2nd base; went 0-for-5 in Game 1 before going 1-for-4 in Games 2, 3 and 4...on Dec. 10, was dealt to Miami in a 7-player deal.

GORDON (continued)

2015: Posted a career year with Miami, garnering the National League batting title while earning an NL Gold Glove (2nd base), an NL Silver Slugger and his 2nd career trip to the All-Star Game...led the NL with a .333 (205x615) average, the 4th-highest average in Marlins history...led the Major Leagues in hits (205) and stolen bases (58)...according to the Elias Sports Bureau, became the second player since 1900 to lead the National League in hits, average and stolen bases, joining Honus Wagner (1908)...also from Elias, became the first player to lead the National League in average and stolen bases since Jackie

OFF TO THE RACES

Since his debut season of 2011, **Dee** leads the Major Leagues in stolen bases with 308:

Rk.	Name	SB
1.	Dee Gordon	308
2.	Billy Hamilton	277
3.	Rajai Davis	272
4.	José Altuve	248
5.	Starling Marté	214

Robinson in 1949...overall, hit .333 with 88 runs, 24 doubles, 8 triples, 4 home runs, 46 RBI and 58 stolen bases in 145 games...set career-highs in hits, doubles, home runs, RBI, batting, on-base percentage (.359), slugging (.418) and OPS (.776)...led the Majors with 25 games of at least 3 hits...his 59 multi-hit games were 2nd-most in the Majors (lan Kinsler-DET, 61) and tops in the NL...hit .350 (56x160) vs. left-handed pitchers, which ranked 2nd-best in the NL and 6th-best in MLB...hit .333 (101x303) on the road, tied with Ben Revere for the top road batting average in the Majors...equaled his career-high with 5 hits on April 18 at New York-NL...matched his single-game career-high with 4 stolen bases twice: May 22 vs. Baltimore and Aug. 25 vs. Pittsburgh...reached the 100-hit plateau in his 65th game on June 19 at Cincinnati, becoming the fastest player in Marlins history to reach 100 hits (previous: Luis Castillo, 70 G, 2000)...on June 30 at San Francisco, hit his first career inside-the-park home run...did not play in the All-Star Game after dislocating his left thumb...placed on the 15-day disabled list on July 17 before being activated on July 28...appeared in 1 game on a rehab assignment with High-A Jupiter, going 1-for-4.

2016: In 79 games with Miami, hit .268 (87x325) with 47 runs, 7 doubles, 6 triples, 1 home run, 14 RBI and 30 stolen bases...missed 80 games after violating MLB's Joint Drug Prevention and Treatment Program; placed on the restricted list on April 29 and reinstated on July 28...made 9 appearances on a rehab assignment with Triple-A New Orleans, batting .257 (9x35) with 7 runs, 1 double, 1 triple, 2 RBI and 3 stolen bases...from Aug. 3-9, scored a run in a career-best 6 consecutive games...notched his 200th career stolen base on Aug. 10 vs. San Francisco...led the Major Leagues in stolen bases in the month of September with 14...on Sept. 26, hit his only home run of the season leading off against the Mets Bartolo Colon in the Marlins first game following the death of José Fernández; finished 4-for-5 with 2 RBI...over his last 21 games (9/7-10/2), hit .318 (28x88) with 12 runs, 1 double, 2 triples, 1 home run, 4 RBI and 15 stolen bases.

2017: Hit .308 (201x653) with 114 runs, 20 doubles, 9 triples, 2 home runs, 33 RBI and 60 stolen bases in 158 games with Miami...led the Major Leagues in stolen bases and singles (170)...among National League leaders, also ranked 2nd in at-bats. T2nd in hits. T3rd in triples, 4th in runs and 9th in batting and games...Matched a career-high with 59 multi-hit games (also: 2015)...ranked T3rd in the Majors in multi-hit games (also: Jose Altuve-HOU) in 2017...Became the first player to record at least 200 hits and at least 60 stolen bases in a season since Juan Pierre-FLA (204 H, 65 SB) in 2003...on Sept. 30 vs. Atlanta, went 3-for-4 to reach the 200-hit plateau for the second time (also: 2015, 205 H)...joins Ichiro Suzuki (10), Jose Altuve (4), Robinson Canó (2) and Dustin Pedroia (2) as the only active players with multiple 200-hit seasons...Recorded a career-high 17-game hitting streak, Aug. 27 - Sept. 14...during the streak, hit .392 (29x74) with 11 runs, 2 triples, 1 home run, 3 RBI and 7 stolen bases...was one of 8 players in the Majors to post at least 3 separate hitting streaks of 10-or-more games apiece (also: Ben Gamel, Charlie Blackmon, Brett Gardner, Odubel Herrera, Francisco Lindor, Mike Moustakas and Joey Votto)...from May 19 through the end of the season, hit .328 (162x494), the 6th-highest average in the Major Leagues during that span...set career-bests in games (158), at-bats (653), runs (114) and HBP (10)...named Miami's nominee for the 2017 Robert Clemente Award.

POSTSEASON EXPERIENCE: Has appeared in 6 career postseason games, all with Los Angeles-NL...made 1 appearance apiece for the Dodgers in the 2013 NLDS vs. Atlanta and the 2013 NLCS vs. St. Louis, both as a pinch-runner...in the 2014 NLDS against the Cardinals, made 4 starts at 2nd base, going 3-for-17 (.176) with 2 RBI and 1 stolen base.

AWARDS: NL All-Star: 2014, 2015...NL Gold Glove (2B): 2015...NL Silver Slugger (2B): 2015...NL Rookie of the Month: Sept. 2011...Wilson Major League Defensive Player of the Year (2B): 2015...named the Marlins MVP by the South Florida Chapter of the BBWAA in 2015...MLBPAA Heart and Hustle Award: 2015 (Marlins) and 2014 (Dodgers)...*Topps* Major League Rookie All-Star: 2011...Southern League Mid-Season All-Star: 2010... Dodgers Branch Rickey Minor League Player of the Year: 2009...Midwest League Co-MVP: 2009...Midwest League Mid-Season and Postseason All-Star: 2009...*Topps* Midwest League Player of the Year: 2009.

GORDON'S PLAYING RECORD

YEAR	CLUB	AVG	G	AB	R	Н	TB	2B	3B	HR	RBI	SH	SF	HB	BB	S0	SB	CS	SLG	0BP
2008	Ogden	.331	60	251	45	83	108	13	3	2	27	2	3	2	16	29	18	5	.430	.371
2009	Great Lakes	.301	131	538	96	162	212	17	12	3	35	7	3	10	43	90	73	25	.394	.362
2010	Chattanooga	.277	133	555	86	154	197	17	10	2	39	9	3	7	40	89	53	20	.355	.332
2011	Albuquerque	.333	70	288	51	96	118	10	6	0	24	2	3	2	18	40	30	4	.410	.373
	LOS ANGELES-NL	.304	56	224	34	68	81	9	2	0	11	2	0	0	7	27	24	7	.362	.325
	Rancho Cucamonga	# .273	3	11	4	3	3	0	0	0	0	0	0	0	1	1	2	1	.273	.333
2012	LOS ANGELES-NL	.228	87	303	38	69	85	9	2	1	17	2	2	3	20	62	32	10	.281	.280
	Albuquerque #	.267	8	30	3	8	10	0	1	0	1	0	0	0	2	3	2	1	.333	.313
2013	Albuquerque	.297	92	374	65	111	146	17	9	0	33	4	1	3	51	70	49	11	.390	.385
	LOS ANGELES-NL	.234	38	94	9	22	28	1	1	1	6	1	0	1	10	21	10	2	.298	.314
2014	LOS ANGELES-NL *	.289	148	609	92	176	230	24	*12	2	34	3	3	4	31	107	*64	19	.378	.326
2015	MIAMI ★	*.333	145	615	88	*205	257	24	8	4	46	6	5	2	25	91	*58	*20	.418	.359
	Jupiter #	.250	1	4	0	1	1	0	0	0	0	0	0	0	0	1	0	0	.250	.250
2016	MIAMI	.268	79	325	47	87	109	7	6	1	14	1	1	0	18	55	30	7	.335	.305
	New Orleans #	.257	9	35	7	9	12	1	1	0	2	0	0	0	1	5	3	0	.343	.278
2017	MIAMI	.308	158	653	114	201	245	20	9	2	33	2	4	10	25	93	*60	*16	.375	.341
2018	SEATTLE	.268	141	556	62	149	194	17	8	4	36	9	5	9	9	80	30	12	.349	.288
Minor	Lg Totals	.301	507	2086	357	627	807	75	42	7	161	24	13	24	172	328	230	67	.387	.359
ML To	tals	.289	852	3379	484	977	1229	111	48	15	197	26	20	29	145	536	308	93	.364	.322

[★] All-Star * Led League # MLB Rehab Assignment

DIVISION SERIES

YEAR CLUB, OPP	AVG	G	AB	R	Н	TB	2B	3B	HR	RBI	SH	SF	HB	BB	S0	SB	CS	SLG	OBP
2013 LAD, ATL	.000	1	0	0	0	0	0	0	0	0	0	0	0	0	0	0	1	.000	.000
2014 LAD, STL	.176	4	17	0	3	3	0	0	0	2	0	0	0	2	6	1	0	.176	.263
DS Totals	.176	5	17	0	3	3	0	0	0	2	0	0	0	2	6	1	1	.176	.263

LEAGUE CHAMPIONSHIP SERIES

YEAR CLUB, OPP	AVG	G	AB	R	Н	TB	2B	3B	HR	RBI	SH	SF	HB	BB	S0	SB	CS	SLG	0BP
2013 LAD, STL	.000	1	0	0	0	0	0	0	0	0	0	0	0	0	0	0	0	.000	.000

ALL-STAR GAME

YEAR CLUB, SITE	AVG	G	AB	R	Н	TB	2B	3B	HR	RBI	SH	SF	HB	BB	S0	SB	CS	SLG	OBP
2014 NL, Minnesota	.000	1	1	1	0	0	0	0	0	0	0	0	0	0	0	0	0	.000	.000
2015 NI Cincinnati	DID NOT PLAY - IN ILIRY																		

GORDON'S CAREER TRANSACTIONS

- Selected by Los Angeles-NL in the 4th round of the 2008 MLB First-Year Player Draft...
 signed by Dodgers scout Scott Hennessey.
- On the 15-day disabled list, Aug. 11 Sept. 1, 2011, with a bruised right shoulder...
 included a rehab assignment with Rancho Cucamonga.
- On the 60-day disabled list, July 5 Sept. 11, 2012, with a torn UCL in his right thumb...
 included a rehab assignment with Albuquerque.
- Acquired by Miami along with Dan Haren (rhp), Miguel Rojas (inf) and cash considerations from Los Angeles-NL in exchange for Andrew Heaney (lhp), Chris Hatcher (rhp), Enrique Hernandez (inf/of) and Austin Barnes (c) on Dec. 10, 2014.
- On the 15-day disabled list, July 17-28, 2015, with a dislocated left thumb.
- Signed to a 5-year contract through 2020 with a club option for 2021 on Jan. 18, 2016.
- On MLB Restricted List, April 29 July 28, 2016.
- Acquired by Seattle along with international slot money in exchange for Robert Dugger (rhp), Nick Neidert (rhp) and Christopher Torres (inf) on Dec. 7, 2017.
- On the 10-day disabled list, May 22 (retroactive to May 21) May 31, with a fractured right great toe.



MITCH HANIGER (17)

POSITION: Outfielder

AGE: 28 BORN: 12-23-90 in Mountain View, CA

BATS: Right THROWS: Right HEIGHT: 6-2 WEIGHT: 203

ML SERVICE: 2 years, 48 days

CONTRACT STATUS: Signed through 2019

ACQUIRED: In trade from Arizona along with Jean Segura (inf) and Zac Curtis (Ihp) in exchange for Taijuan Walker (rhp) and Ketel Marte

(inf) on Nov. 23, 2016.

PRONUNCIATION: Haniger (HAN-ih-ger)

2018:

- The Totals Hit .285 (170x596) with 90 runs, 38 doubles, 4 triples, 26 home runs, 93 RBI, 70 walks, a .366 on-base percentage, a .493 slugging percentage and an .859 OPS in 157 games with the Mariners.
- All-Star Named to his 1st career All-Star Game...went 0-for-2 as a defensive replacement at the Midsummer Classic in Washington, D.C.
- Leader Ranked among the top-20 American League leaders in batting (19th), runs (T14th), hits (T8th), doubles (13th), RBI (10th), walks (T13th), on-base

HANIGER'S CAREER HIGHS

MOST HITS: 5 — 9/30/17 at LAA **MOST HOME RUNS:**

2 — 2x, last: 6/12/18 vs. LAA **MOST RBI:**

4 - 4x, last: 4/13/18 vs. OAK

MOST STOLEN BASES: 1 — 13 times, last: 9/9/18 vs. NYY

LONGEST HITTING STREAK:

17 — 8/18-9/5/18 **CAREER GRAND SLAMS:**

1 - 8/19/17 at TB

percentage (11th), slugging percentage (16th), OPS (10th) and extra-base hits (T12th, 68).

- Voting Season Finished 11th in American League MVP balloting with 16 votes.
- Good Company Became 1 of 7 Mariners outfielders in club history (done 16x) with at least 25 home runs and 90 RBI in a season...is the first Mariners outfielder to do so since Raúl Ibañez in 2006 and, at 27 years of age, is the youngest since Ken Griffey Jr.'s MVP campaign of 1997.
- Full 90 Became 1 of 13 players in club history with 90+ runs and 90+ RBI in a season (last: Nelson Cruz, 2017).
- Leading the Way Moved into the leadoff spot in the batting order on Aug. 9 and went on to hit safely in 39 of 45 games batting leadoff, including 17 multi-hit games...overall, hit .330 (62x188) with 35 runs, 19 doubles, 2 triples, 8 home runs, 21 RBI, 2 HBP, 17 walks, a .388 on-base percentage and a .580 slugging percentage (.967 OPS) in 45 games batting leadoff...among all leadoff hitters in 2018, ranked 3rd in batting, 3rd in slugging, 3rd in OPS and 5th in on-base percentage...became the 4th Mariners leadoff hitter in club history (done 7x) to hit at least .330 in a season and the first since Ichiro Suzuki (.352) in 2009.
- Irreplaceable Ranked 9th among American League position players with a WAR of 6.1 (Baseball-Reference)...was the highest bWAR of any Mariners outfielder since Franklin Gutierrez in 2009 (6.6)...became the 4th Mariners outfielder in club history (done 10x) with a bWAR of at least 6.1; Ken Griffey Jr. had 6 seasons of 6.1+ bWAR, followed by Ichiro Suzuki (2), Gutierrez (1) and Haniger (1).
- Exist to Assist Tied for the Major League lead in outfield assists with 12 (also Andrew Benintendi-BOS and Billy Hamilton-CIN)...his 12 outfield assists were most by a Mariner since Ichiro Suzuki also had 12 in 2004.
- Starter Made 156 outfield starts, tops in the AL and 2nd-most in MLB (Nick Markakis-ATL, 160).
- Gamer Ranked 5th in the American League with 1376.2 innings played...trailed only Marcus Semien-OAK (1423.2), Alex Bregman-HOU (1404.0), Matt Olson-OAK (1403.1) and Francisco Lindor-CLE (1386.1).
- Living On Base Had 9 games in which he reached base at least 4 times, tied for 5th-most in the American League (also: José Ramírez-CLE and Shin-Soo Choo-TEX)...trailed Mookie Betts-BOS (20), Mike Trout-LAA (17), Jose Altuve-HOU (12) and Francisco Lindor-CLE (11).
- Do the Splits Hit .314 (54x172) vs. left-handers, compared to .274 (116x424) against right-handers, but had 22 of his 26 home runs and 69 of his 93 RBI against right-handers... his .314 average against lefties was 10th-best in the American League.
- On It From April 20–30, homered in 6 of 10 games, including 4 consecutive games, April 20–23.
- Daily Double Tallied 21 doubles following the All-Star break, tied for 5th-most in the Major Leagues (also: Randal Grichuk-TOR).

HANIGER (continued)

- Extra, Extra! Tallied 68 extra-base hits (38 doubles, 4 triples, 26 home runs), tied with Stephen Piscotty-OAK for 12th-most in the American League...his 68 extra-base hits were the most by a Mariners player since 2016 when Robinson Canó, Nelson Cruz and Kyle Seager each eclipsed that mark...had 2 games with 3 extra-base hits; only 6 American Leaguers had more games with 3+ XBH in 2018: Mookie Betts-BOS (7), Alex Bregman-HOU (3), Matt Chapman-OAK (3), Francisco Lindor-CLE (3), Giancarlo Stanton-NYY (3) and Mike Trout-LAA (3)...on Aug. 9 at Houston, became the 8th Mariners leadoff hitter in club history with 3 extra-base hits, including a home run, in a game and the first since Jean Segura (9/2/17 vs. OAK).
- Double Up His 38 doubles were most by a Mariner since José López in 2009 (42)... ranked T12th in the American League (also: José Ramírez-CLE).
- Off and Running In March/April, hit .309 (30x97) with 17 runs, 6 doubles, 1 triple, 10 home runs, 27 RBI, 1 HBP, 12 walks, a .384 on-base percentage and a .701 slugging mark (1.085 OPS) in 27 games...became the 3rd Mariners player (done 4x) to hit at least 10 home runs in March/April, joining Ken Griffey Jr. (13 HR, 1997 and 11 HR, 1998) and Nelson Cruz (10 HR, 2015)...joined Ken Griffey Jr. as the only Mariners in club history to record at least 27 RBI in March/April; Griffey had 30 RBI in March/April, 1997, and 27 RBI in March/April, 1998.
- It's a Walk-Off Winner Was 1 of 4 American Leaguers with multiple walk-off home runs in 2018, joining Jeimer Candelario-DET, Khris Davis-OAK and Justin Smoak-TOR...hit walk-off home runs on June 1 vs. Tampa Bay and on June 13 vs. Los Angeles-AL...is the 15th player in club history with 2 walk-off home runs in a single season (last: Adam Lind and Leonys Martín, 2016).
- On a Roll Had a career-high 17-game hitting streak, Aug. 18-Sept. 5...tied for the 5th-longest hitting streak in MLB in 2018 (also: 4 others)...during the streak, hit .306 (22x72) with 13 runs, 4 doubles, 1 triple, 5 home runs, 7 RBI, 9 walks, a .398 on-base percentage and a .597 slugging mark (.995 OPS).
- He's a Winner Ranked 6th in the Majors with 15 game-winning RBI.
- Ouch Missed games July 5 vs. Los Angeles-AL and July 6 vs. Colorado with a bruised right knee.
 PERSONAL: Mitchell Evan Haniger...married to Amanda...graduated from Archbishop Mitty HS (CA)...attended Cal Poly San Luis Obispo for three years...earned Big West Freshman of the Year honors in 2010...named Big West Conference Player of the Year as a junior in

2012...his brother, Jason, was the Pirates 19th-round pick in 2008 draft out of Georgia Tech.

- **CAREER:** Selected by New York-NL in the 31st round of the 2009 MLB First-Year Player Draft but did not sign...selected by Milwaukee in the 1st round (38th overall) of the 2012 Draft; signed by Brewers scout Dan Huston...made his Major League debut with Arizona on Aug. 16, 2016 vs. New York-NL.
- **2012:** Began his pro career with Single-A Wisconsin, batting .286 (14x49) with 9 runs, 4 doubles, 1 home run and 8 RBI in 14 games...sustained a partial tear to the posterior cruciate ligament (PCL) in his right knee on July 5 and missed the remainder of the season.
- 2013: Entered the season as the 10th-best prospect and best outfield arm in the Brewers organization (*Baseball America*)...hit .297 (43x145) with 5 home runs and 25 RBI in 41 games with Single-A Wisconsin before being promoted to High-A Brevard County... batted .250 (82x328) with 6 home runs and 43 RBI in 88 games with Brevard County.
- 2014: Tabbed as the No. 3 prospect in Milwaukee organization by Baseball America before the season...started the year with Double-A Huntsville, where he hit .255 (62x243) with 10 home runs and 34 RBI in 67 games...after being acquired by Arizona from Milwaukee on July 31, appeared in 4 games with the AZL Diamondbacks, batting .200 (3x15) with 1 home run and 4 RBI... in 8 games with Double-A Mobile, hit .333 (8x24) with 3 doubles and 5 RBI.
- 2015: In 55 games with Double-A Mobile, hit .281 (43x153) with 10 doubles, 1 triple, 1 home run and 19 RBI...finished the season with High-A Visalia, batting .332 (67x202) with 40 runs, 16 doubles, 3 triples, 12 home runs and 36 RBI in 49 games.
- 2016: Hit .229 (25x109) with 9 runs, 2 doubles, 1 triple, 5 home runs and 17 RBI in 34 games with Arizona...made his Major League debut with the Diamondbacks on Aug. 16 vs. New York-NL; went 2-for-4 with 1 run, 1 double, 1 triple and 3 RBI, the most XBH and RBI by a D-backs player in his ML debut...recorded his first Major League hit with a triple off Noah Syndergaard in the bottom of the 6th inning...named the Diamondbacks Minor League Player of the Year after batting .321 (147x458) with 79 runs, 34 doubles, 5 triples, 25 home runs, 94 RBI and 12 stolen bases in 129 games with Double-A Mobile and Triple-A Reno...named to the Southern League midseason All-Star Team.

2017: Hit .282 (104x369) with 58 runs, 25 doubles, 2 triples, 16 home runs, 47 RBI, 31 walks, a .352 OBP and a .491 slugging mark in 96 games with Seattle...recorded a 13game hitting streak, April 6-19, batting .380...his 13-game hitting streak is tied for the 6th-longest hitting streak by a rookie in club history (also: Ichiro Suzuki, 9/21 - 10/7/01)... despite missing 60 games due to two stints on the DL, made 95 starts in the outfield, 8th-most in club history by a rookie...hit .545 (6x11) with 2 doubles, 1 home run and 14 RBI with the bases loaded...his .545 average with the bases loaded ranked T3rd-best in the AL...after the All-Star Break, hit .290 (56x193) with 23 runs, 13 doubles, 1 triple, 9 home runs, 24 RBI, 8 walks, a .328 OBP and a .508 slugging mark in 49 games...hit .365 (42x115) with 17 runs, 8 doubles, 1 triple, 7 home runs, 14 RBI, a .387 OBP and a .635 slugging mark in 27 games in September...among AL leaders in September, ranked T1st in hits, 4th in batting, T5th in extra-base hits (16), T6th in doubles and 8th in slugging and OPS...tallied 42 hits in September, becoming 1 of 3 Mariners rookies in club history (done 4x) to record at least 40 hits in a calendar month...joins Ichiro (47 H, May, 2001; 51 H, August, 2001) and Ben Gamel (42 H, June, 2017)...went 5-for-5 with 1 run and 3 doubles on September 30 at Los Angeles-AL, becoming the 4th Mariners rookie all-time with 5 hits in a game (last: Mike Carp, 9/20/11 at MIN)...after going 5-for-5 with 3 doubles on Sept. 30 at Los Angeles-AL, became the 14th rookie in MLB history (since 1901) to collect 5 hits and 3 doubles in a game and the first since Montreal's Warren Cromartie on July 4, 1977 (Game 1) at Chicago-NL...on the 10-day DL, April 26 - June 11 with a strained right oblique; included a rehab assingment with Triple-A Tacoma...on the 10-day DL, July 30 -Aug. 18 with a facial laceration; included a rehab assignment with Tacoma.

POSTSEASON EXPERIENCE: None.

AWARDS: Diamondbacks Minor League Player of the Year (2016).

HANIGER'S PLAYING RECORD

YEAR	CLUB	AVG	G	AB	R	Н	TB	2B	3B	HR	RBI	SH	SF	HB	BB	S0	SB	CS	SLG	OBP
2012	Wisconsin	.286	14	49	9	14	21	4	0	1	8	0	1	1	7	13	1	0	.429	.379
2013	Wisconsin	.297	41	145	24	43	74	12	2	5	25	0	5	3	25	24	7	0	.510	.399
	Brevard County	.250	88	328	52	82	130	24	3	6	43	0	1	4	32	68	2	2	.396	.323
2014	Huntsville	.255	67	243	41	62	101	7	1	10	34	2	3	4	19	41	4	0	.416	.316
	AZL D-Backs	.200	4	15	4	3	7	1	0	1	4	0	0	0	1	6	0	0	.467	.250
	Mobile	.333	8	24	5	8	11	3	0	0	5	0	1	2	3	4	0	0	.458	.433
2015	Mobile	.281	55	153	23	43	58	10	1	1	19	0	3	2	16	32	4	4	.379	.351
	Visalia	.332	49	202	40	67	125	16	3	12	36	0	5	2	17	39	8	2	.619	.381
2016	Mobile	.294	55	197	21	58	91	14	2	5	30	0	1	8	30	37	4	3	.462	.407
	Reno	.341	74	261	58	89	175	20	3	20	64	1	6	5	39	62	8	1	.670	.428
	ARIZONA	.229	34	109	9	25	44	2	1	5	17	0	1	1	12	27	0	0	.404	.309
2017	SEATTLE	.282	96	369	58	104	181	25	2	16	47	1	0	9	31	93	5	4	.491	.352
	Tacoma #	.256	11	39	6	10	21	2	0	3	6	0	1	1	7	5	0	0	.538	.375
2018	SEATTLE	.285	157	596	90	170	294	38	4	26	93	0	7	10	70	148	8	2	.493	.366
Minor	Lg Totals	.289	466	1656	283	479	814	113	15	64	274	3	27	32	196	331	38	12	.492	.370
AL Tot	als	.284	253	965	148	274	475	63	6	42	140	1	7	19	101	241	13	6	.492	.361
NL Tot	als	.229	34	109	9	25	44	2	1	5	17	0	1	1	12	27	0	0	.404	.309
ML To	tals	.278	287	1074	157	299	519	47	7	47	157	1_	8	20	113	268	13	6	.483	.356

Rehab Assignment

ALL-STAR GAME

YEAR CLUB, SITE	AVG	G	AB	R	Н	TB	2B	3B	HR	RBI	SH	SF	HB	BB	S0	SB	CS	SLG	OBP
2018 AL. Washington	1 .000	1	2	0	0	0	0	0	0	0	0	0	0	0	1	0	0	.000	.000

HANIGER'S CAREER TRANSACTIONS

- Selected by New York-NL in the 31st round of the 2009 MLB First-Year Player Draft but did not sign.
- Selected by Milwaukee in the 1st round (38th overall) of the 2012 MLB First-Year Player Draft...signed by Brewers scout Dan Huston.
- Acquired by Arizona from Milwaukee along with Anthony Banda (lhp) in exchange for Gerardo Parra (of), July 31, 2014.
- Acquired by Seattle from Arizona along with Jean Segura (inf) and Zac Curtis (lhp) in exchange for Taijuan Walker (rhp) and Ketel Marte (inf), Nov. 23, 2016.
- On 10-day disabled list, April 26 June 11, 2017, with a strained right oblique...
 included a rehab assignment with AAA Tacoma.
- On 10-day disabled list, July 30 August 18, 2017, with a facial laceration...included a rehab assignment with AAA Tacoma.



RYON HEALY (27)

POSITION: Infielder

AGE: 27 BORN: 1-10-1992 in West Hills, CA

BATS: Right THROWS: Right HEIGHT: 6-4 WEIGHT: 234

ML SERVICE: 2 Years, 80 days

CONTRACT STATUS: Signed through 2019

ACQUIRED: In a trade with Oakland in exchange for Emilio Pagán

(rhp) and Alexander Campos (inf) on Nov. 15, 2017.

2018:

- The Totals Hit .235 (116x493) with 51 runs, 15 doubles, 24 home runs, 73 RBI and 27 walks in 133 games with the Mariners.
- Ribbies Hit 2 home runs and had a career-high 6 RBI on July 22 vs. the White Sox...became the 5th Mariner in club history—the 2nd in 2018—with a pair of 3-run home runs in a game, joining Edgar Martinez (5/26/97 at MIN), Bret Boone (6/4/01

HEALY'S CAREER HIGHS

MOST HITS: 4 — 6/30/18 vs. KCR
MOST HOME RUNS: 2 — 7 times,
last: 7/22/18 vs. CWS w/SEA
MOST RBI: 5 — 6/5/17 vs. TOR w/OAK
MOST STOLEN BASES: None
LONGEST HITTING STREAK:
14 — 8/13-28/16 w/OAK
CAREER GRAND SLAMS:
1 — 6/27/17 at HOU w/OAK

- vs. TEX), Justin Smoak (5/30/12 at TEX) and Nelson Cruz (6/22/18 at BOS).
- Dingers Hit a home run in 12 of his 16 multi-RBI games this season, including 3 games with multiple home runs (4/29 at CLE, 6/12 vs. LAA, 7/22 vs. CWS)...his 3 multi-home run games were 2nd-most on the club, trailing only Nelson Cruz (4).
- He's Clutch Hit a 2-out, 2-strike, game-tying solo home run in the top of the 9th inning at Houston on Aug. 12...the Mariners went on to win in 10 innings...hit 4 game-tying home runs this season, tied for 7th-most in the American League (8 others) and trailing only Nelson Cruz (5) for the club lead.
- No Friend to the Angels Hit 6 home runs vs. the Angels this season, 2nd-most of any
 player in the Majors, trailing Nelson Cruz (8), and tied for 3rd most by a Mariners player
 in a single season...tied with Bret Boone (2003), while trailing Cruz (10, 2016 & 8, 2018)
 and Alex Rodriguez (7, 2000).
- Tic-Tac-Toe Homered in 3 straight games, June 11-13...was the 2nd time in his career to homer in 3 straight games (also: May 4-7, 2017 w/OAK).
- When He's Hot Recorded 8 multi-hit games in the span of 15 games, April 29 May 15, batting .367 (22x60) with 17 runs, 5 doubles, 7 home runs, 14 RBI and 4 walks over that span...in 17 games from Aug. 11 Sept. 3, batted .377 (23x61) with 7 runs, 2 doubles, 3 home runs, 12 RBI and 4 walks.
- Walk It Off Hit a walk-off double in the 11th inning on May 5 vs. Los Angeles-AL... marked the 3rd walk-off hit of his career.
- Big Day Equaled his career-high with 4 hits on June 30 vs. Kansas City.
- **DL Time** On the 10-day disabled list with a sprained right ankle April 9 (retroactive to April 8) April 26...appeared in 4 games on a rehab assignment with Double-A Arkansas, where he hit .333 (5x15) with 3 runs, 1 home run, 6 RBI and 3 walks.
- PERSONAL: Ryon Christopher Healy...resides in West Hills, CA...graduated from Crespi Carmelite (CA) HS...played three seasons at the University of Oregon...named All-Pac-12 First-Team as a junior in 2013 after batting .333 with 11 home runs and a single-season program-record 56 RBI...ranks 2nd all-time in school history with 118 career RBI.
- CAREER: Selected by Oakland in the 3rd round of the 2013 MLB First-Year Player Draft out of the University of Oregon...made his Major League debut with the Athletics on July 15, 2016 vs. Toronto...in parts of 3 Major League seasons with Oakland (2016-17) and Seattle (2018), is a career .265 (354x1338) hitter with 62 home runs and 188 RBI in 354 career games...named the Athletics Organizational Hitter of the Year in 2016.
- 2013: Began his pro career with the AZL Athletics, where he hit .214 (6x28) with 4 runs, 1 triple, 2 home runs and 8 RBI in 11 games...transferred to Short-A Vermont on July 25, batting .233 (34x146) with 12 runs, 10 doubles, 4 home runs and 21 RBI in 36 games.
- 2014: Appeared in 136 games with High-A Stockton, posting a .285 (160x561) average with 73 runs, 28 doubles, 2 triples, 16 home runs and 83 RBI.

2015: Spent the season with Double-A Midland, batting .302 (153x507) with 63 runs, 31 doubles, 1 triple, 10 home runs and 62 RBI in 124 games...named to the Texas League Postseason All-Star Team as well as the Texas League Mid-Season All-Star Team.

2016: Appeared at three levels in the Athletics organization...in 72 games with the Athletics, hit .305 (82x269) with 36 runs, 20 doubles, 13 home runs and 37 RBI...made his Major League debut with Oakland on July 15 vs. Toronto...his first Major League hit was a three-run home run off R.A. Dickey on July 16 vs. Toronto...among American League rookies following the All-Star Break, ranked 1st in batting (.305), hits (82), doubles (20) and 2nd in runs (36), home runs (13) and RBI (37)...named American League Rookie of the Month for September after batting .355 (38x107) with 19 runs, 9 doubles, 7 home runs and 19 RBI in 27 games...began the season with Double-A Midland, where he hit .338 (49x145) with 27 runs, 12 doubles, 3 triples, 8 home runs, 34 RBI and a .409 on-base percentage in 36 games...promoted to Triple-A Nashville on May 17 and went on to hit .318 (61x192) with 33 runs, 16 doubles, 1 triple, 6 home runs and 30 RBI in 49 games...played on Team USA at the Futures Game in San Diego and went 2-for-3 with a double and a walk...named the Athletics Organizational Hitter of the Year...selected by Baseball America to the Major League All-Rookie Team and the Minor League All-Star Team.

2017: Hit .271 (156x576) with 66 runs, 29 doubles, 25 home runs and 78 RBI in 149 games with Oakland...among AL leaders, ranked T6th in RBI, T7th in home runs and 10th in batting...against left-handed pitchers, hit .314 (43x137) with 8 doubles, 7 home runs and 22 RBI...vs. right-handers, hit .257 (113x439) with 21 doubles, 18 home runs and 56 RBI...his .314 average vs. southpaws ranked 14th-best in the AL...when leading off an inning, hit .330 (35x106), the 8th-highest average in the AL...belted 19 of his 25 home runs in his first 77 games (4/3-6/28)...but hit just 6 home runs over his final 72 games (6/29-10/1)...made his first career Opening Day roster.

POSTSEASON EXPERIENCE: None.

HEALY'S PLAYING RECORD

YEAR	CLUB	AVG	G	AB	R	Н	TB	2B	3B	HR	RBI	SH	SF	HB	BB	S0	SB	CS	SLG	OBP
2013	AZL Athletics	.214	11	28	4	6	14	0	1	2	8	0	2	0	3	4	0	0	.500	.273
	Vermont	.233	36	146	12	34	56	10	0	4	21	0	1	2	2	24	2	1	.384	.252
2014	Stockton	.285	136	561	73	160	240	28	2	16	83	0	8	3	28	79	0	0	.428	.318
2015	Midland	.302	124	507	63	153	216	31	1	10	62	1	4	1	30	82	0	1	.426	.339
2016	Midland	.338	36	145	27	49	91	12	3	8	34	0	1	0	18	35	1	0	.628	.409
	Nashville	.318	49	192	33	61	97	16	1	6	30	0	3	2	13	40	0	1	.505	.362
	OAKLAND	.305	72	269	36	82	141	20	0	13	37	1	0	1	12	60	0	0	.524	.337
2017	OAKLAND	.271	149	576	66	156	260	29	0	25	78	0	2	4	23	142	0	1	.451	.302
2018	SEATTLE	.235	133	493	51	116	203	15	0	24	73	0	2	2	27	113	0	0	.412	.277
	Arkansas #	.333	4	15	3	5	8	0	0	1	6	0	0	0	3	0	0	0	.533	.444
Minor	Lg Totals	.294	396	1594	215	468	722	97	8	47	244	1	19	8	97	264	3	3	.453	.334
ML To	tals	.265	354	1338	153	354	604	64	0	62	188	1	4	7	62	315	0	1	.451	.300

HEALY'S CAREER TRANSACTIONS

- Selected by Oakland in the 3rd round of the 2013 MLB First-Year Player Draft...signed by Athletics scout Jim Coffman.
- Acquired by Seattle from Oakland in exchange for Emilio Pagán (rhp) and Alexander Campos (inf) on Nov. 15, 2017.
- On the 10-day disabled list April 9 (retro to April 8)-April 26, 2018 with a sprained right ankle...included rehab assignment with AA Arkansas.

MA	RINERS W	/ITH 4 E	XTR	A B	ASE	НП	S IN	A G	AME	
Player	Date	Opp.	AB	R	Н	2B	3B	HR	RBI	XBH
Mike Blowers	5/24/1995	BOS	5	2	4	2	1	1	8	4
Ken Griffey Jr.	7/1/1998	COL	5	2	4	3	0	1	2	4
Mike Cameron	5/2/2002	at CWS	5	4	4	0	0	4	4	4
Adrián Beltré	5/28/2007	at LAA	5	3	4	2	0	2	3	4
Raúl Ibañez	6/11/2007	at CLE	5	2	4	1	1	2	5	4
Adrián Beltré	7/6/2007	at OAK	5	2	5	2	0	2	3	4
Kyle Seager	6/2/2014	at NYY	5	3	4	1	2	1	3	4



FÉLIX HERNÁNDEZ (34)

POSITION: Right-Handed Pitcher

AGE: 32, turns 33 April 8 BORN: 4-8-86 in Valencia, Venezuela BATS: Right THROWS: Right HEIGHT: 6-3 WEIGHT: 217

ML SERVICE: 13 years, 60 days

CONTRACT STATUS: Signed through 2019

ACQUIRED: Signed as a non-drafted free agent July 4, 2002 by Mariners scouts Bob Engle, Pedro Avila and Emilio Carrasquel.

2018:

- Totals Went 8-14 with a 5.55 ERA (96 ER, 155.2 IP) with 125 strikeouts and 59 walks in 29 games (28 starts) with Seattle.
- Ring 'Em Up With 125 strikeouts, brought his career total to 2,467 strikeouts... recorded his 2,465th career strikeout on Sept. 26 vs. Oakland, surpassing Mark Langston for

HERNÁNDEZ'S CAREER HIGHS

MOST STRIKEOUTS: 15 – 6/8/14 at TB LOW-HIT GAME: 0 - 8/15/12 vs. TB (Perfect Game) LONGEST WINNING STREAK:

> 9 — 2 times, last 6/23-8/27/12 **LONGEST LOSING STREAK:** 8 — 7/6/18-active

MOST INNINGS PITCHED:

9.0 - 23 times, last 5/27/15 vs. TB

the 37th-most career strikeouts all-time...since the beginning of the season, climbed from 48th on the all-time strikeouts leaderboard to 37th, surpassing Hall of Famer Robin Roberts, Charlie Hough, Hall of Famer Sandy Koufax, Kevin Brown, Hall of Famer Dennis Eckersley, Luis Tiant, Jamie Moyer, Andy Pettitte, Sam McDowell, Jim Kaat and Langston.

- One-Run Madness Of the 21 decisions he received <u>as a starter</u>, 7 came in one-run games...those 7 decisions in one-run games tied for 3rd-most <u>by a starter</u> in the Majors in 2018 (also: Blake Snell-TB and Tanner Roark-WAS), behind Jameson Taillon-PIT (10) and James Paxton (8)...Hernández was 3-4 in one-run decisions <u>as a starter</u>.
- **Length** Worked at least 5.0 innings in 23 of his 28 <u>starts</u>, including 16 starts of at least 5.0 innings pitched and 3 or fewer <u>earned</u> runs allowed.
- In Relief Made his 1st career relief appearance on Aug. 14 at Oakland, tossing 5.2 innings while allowing 2 runs on 5 hits (1 home run) with 2 strikeouts and 2 walks...his relief appearance came after 398 consecutive Major League starts; only Mike Mussina made more career starts (498) before his 1st relief appearance (ESPN Stats & Info).
- 2nd Half Struggles Made 10 appearances (9 starts) in the 2nd half, going 0-7 with a 6.44 ERA (36 ER, 50.1 IP).
- **DL Stint** Placed on the 10-day disabled list with lower back stiffness on July 10 (retroactive to July 8)...activated on July 21.
- Catching Rays On June 3 vs. Tampa Bay, worked 8.0 innings while allowing 1 run on 5 hits and 1 walk while striking out 7...marked his 66th career start of at least 8.0 innings pitched and 1 or fewer runs allowed...since 1990, his 66 such starts rank T9th-most (also: Mike Mussina), behind Randy Johnson (94), Greg Maddux (91), Roger Clemens (83), Curt Schilling (72). Pedro Martínez (70). Roy Halladay (69) and Keyin Brown (68).
- Opening Day Tidbits Tossed 5.1 scoreless innings in the Mariners 2-1 Opening Day win vs. Cleveland on March 29, allowing just 2 hits and 2 walks while striking out 4...improved to 7-2 with a 1.52 ERA (13 ER, 76.2 IP) with 78 strikeouts in 11 career Opening Day starts... marked Hernández's 6th career Opening Day start allowing 1 or fewer runs, tied for 2nd-most all-time (also: Juan Marichal and Tom Seaver); trails only Walter Johnson (8)... lowered his career Opening Day ERA to 1.52 (13 ER, 76.2 IP), 2nd-lowest all-time among pitchers with at least 70.0 innings pitched on Opening Day (Walter Johnson, 1.31/18 ER, 124.0 IP)...now ranks 4th all-time in the Majors with 78 strikeouts on Opening Day (most: Randy Johnson, 107)...became the 7th pitcher in Major League history to record 10 consecutive Opening Day starts, the longest active streak in the Majors...is one of 14 pitchers in Major League history to make 11 Opening Day starts (most: Tom Seaver, 16).

PERSONAL: Félix Abraham Hernández...resides during the off-season in Miami, FL and Bellevue, WA with wife Sandra, daughter, Mia, and son, Jeremy...older brother, Moises, is a minor league pitching coach in Mariners organization...graduated from Unidad Educativa Jose Austre in July 2002...named to the provisional roster for Venezuela for the World Baseball Classic in 2006, 2009, 2013 and 2017.

HERNÁNDEZ (continued)

CAREER: Is 160-114 with a 3.20 ERA in 375 career starts since making debut on Aug. 4, 2005...ERA is 3rd-lowest among active starters (Kershaw, 2.36; Bumgarner, 3.01)...6-time All-Star (2009, 2011-2015)...2-time AL ERA champ (2010, 2.27; 2014, 2.14)...since debut season in 2005, ranks 2nd with 2,342 strikeouts...is 121-78 with a 2.99 ERA and 1,749 strikeouts in 271 starts since 2009, rankings 4th in innings, 3rd in ERA and 5th in strikeouts...became Mariners all-time leader in strikeouts on April 23, 2016 at Los Angeles-AL (previous: Randy Johnson, 2,162)...became club's all-time winningest pitcher on May 9, 2016 vs. Tampa Bay (previous: Jamie Moyer, 145)...holds club Opening Day records for starts (10), consecutive starts (9), wins (6) and strikeouts (74)...is only pitcher in MLB history (since 1900) with 9 Opening Day starts before turning 30.

2002: Pitched with Aguirre in the Venezuelan Summer League.

2003: Started season with Everett...finished 5th in Northwest League with 73 strikeouts in 55.0 IP...made 2 starts with Wisconsin to end the season...Northwest League All-Star.

- **2004:** With Single-A Inland Empire and Double-A San Antonio finishing a combined 14-4, 2.95 with 172 strikeouts...Cal League All Star...promoted to San Antonio June 30...played for World Team in 2004 All-Star Futures Game...Mariners Minor League Pitcher of the Year.
- 2005: Recorded 10 quality starts in first 12 MLB outings...did not allow an extra-base hit until fifth MLB start (Aug. 30, 30.0 IP, 112 BF)...first pitcher to begin ML career with such a streak since Kip Gross (121 BF, 4/21/90-7/4/91)...recalled from Triple-A Tacoma and made ML debut Aug. 4 at Detroit at age 19.118...just the third 19-year-old to debut as a starting pitcher since 1984 (also: Dwight Gooden, 4/7/84, and Todd Van Poppel, 9/11/91)... youngest player to appear in Majors in 2005...youngest player to make ML debut as starting pitcher since Britt Burns (CWS) on Aug. 5, 1978...first ML win in second start Aug. 9 vs. MIN, tossing 8.0 ShO IP...struck out 11 Aug. 15 vs. KC becoming first teenager to fan 10 or more in game since Dwight Gooden (1984)...PCL Rookie of the Year and PCL Pitcher of the Year with Tacoma...did not pitch June 14-July 10 due to right shoulder bursitis.
- 2006: Began season as only teenager on Opening Day roster at 19 years, 360 days...T6th in AL with 176 strikeouts...was 3rd in AL with 8.29 K/9.0 IP...first career shutout Aug. 28 vs. LAA (2-0); at 1 hour, 51 minutes was shortest game in T-Mobile Park history.
- 2007: Led team in strikeouts (165), 2nd in wins (14) and 3rd in innings (190.1) despite spending time on 15-day DL with a strained right elbow...recorded 12 strikeouts April 2, Opening Day vs. OAK...was Majors first Opening Day pitcher to strike out at least 12 batters without allowing a run since Bob Gibson (STL) in 1967...4th pitcher since 1900 to start and win an Opening Day game before his 21st birthday...ecorded 9th one-hitter in club history April 11 at BOS...left game April 18 vs. MIN with tightness in his right elbow... was 2-1, 1.56 ERA prior to DL stint; was 12-6, 4.09 in 26 starts following return from DL.
- 2008: Led Seattle in wins (9), starts (31), innings (200.2), strikeouts (175), & ERA (3.45)... among AL pitchers, T8th in ERA (3.45), 9th in strikeouts (175)...had 2nd-lowest run support average (3.86) in AL...500th career strikeout June 11 at TOR...among pitchers who debuted since 1900, at 22 years, 64 days, was 6th-youngest to reach 500 career K's and youngest since Dwight Gooden (20 years, 294 days) in 1985...first Mariners pitcher to hit home run with grand slam off Johan Santana June 23 at Shea Stadium; first pitcher to hit slam off Cy Young winner since Steve Carlton off Dodgers Fernando Valenzuela on May 16, 1984...tied club record with 3 straight starts with 0 earned runs (5/31 vs. DET, 6/6 at BOS & 6/11 at TOR).
- 2009: Finished 2nd in AL Cy Young race (Z. Greinke)...2009 Seattle Sports Pro Star of the Year award...winner of Luis Aparicio Award as best Venezuelan in MLB...led AL with .792 winning percentage...among AL leaders in wins (T1st), ERA (2nd), starts (T2nd), innings pitched (3rd), strikeouts (4th) and K/9.0 IP (7th)...joined Roy Halladay as only AL pitchers to rank in top 5 in each of three pitching Triple Crown categories (W-ERA-K)...recorded quality starts in 24 of his last 25 starts, going 15-2, 1.98 ERA (40 ER, 182.0 IP) from May 24-end of season...followed a Mariners loss in 23 of 34 starts, going 15-4, 2.46 ERA (44 ER, 161.0 IP) in those games...set Mariners record for wins by RHP...AL Pitcher of the Month for June (3-0, 0.94) and Sept. (6-0, 1.52)...first pitcher in club history to earn two honors in same season...tied for ML lead and set club record with 1.99 ERA (28 ER, 126.2 IP) in 18 road starts...selected to first All-Star Game...was 23 years, 97 days on All-Star Tuesday, becoming 5th-youngest Mariners All-Star and youngest player in 2009 ASG... tossed 22.0 straight scoreless innings April 17-May 4...went 2-0 with a 0.00 ERA (0 ER, 8.2 IP) in 2 G/1 GS for Venezuela in 2009 WBC.

HERNÁNDEZ (continued)

2010: Won AL Cy Young Award, garnering 21 of 28 first-place votes...joined Randy Johnson (1995) as only Mariners to win Cy Young...went 13-12 with 2.27 ERA (63 ER, 249.2 IP), 232 strikeouts and 30 quality starts...Sporting News AL Pitcher of the Year...set then-club record for ERA (2.27), bettering the previous mark of 2.28 by Randy Johnson in 1997, and recorded the most strikeouts by a RHP in club history...2nd pitcher in club history to lead AL in ERA (Randy Johnson, 1995)...led AL in ERA (2.27), IP (249.2), quality starts (30), opponent batting average (.212), T1st in starts (34), 2nd in strikeouts (232), 3rd in complete games (6), T3rd in shutouts (1), 7th in K/BB ratio (3.31), 7th in K/9.0 IP (8.36) and T4th in opponent GIDP (25)...threw 209 scoreless "frames" (inning in which he appeared and was not charged with any runs); was most in Majors and most since Randy Johnson posted 252 in 1999...finished season with single-season club record 25 consecutive starts pitching into at least the 7th inning...had 232 strikeouts, 8th-most in club history...had lowest run support average in AL at 3.10...in 12 losses, received 7 total runs of support (when he was in game)...had 1.53 ERA (19 ER, 112.0 IP) in 15 starts following All-Star break...recorded a quality start in 30 of 34 starts, setting club record...led AL with 15 starts in which he allowed 1 or fewer runs in at least 7.0 innings, most by AL pitcher since Pedro Martinez (15 in 2000)...1,000th career strikeout Aug. 25 at BOS (6th inning, D. Ortiz)...at 24 years, 139 days old, was 4th-youngest pitcher in MLB history to reach 1,000 career K's...threw 9.0 innings in 3 consecutive starts (6/19 vs. CIN, 6/24 vs. CHI, 6/30 at NYY), 2 complete games...3rd straight complete game against NYY (9/18/09, 6/30/10, 7/10/10), becoming first pitcher to do this since Jaime Navarro (1990-91 w/MIL)...4 strikeouts in 8th inning June 3 vs. MIN; became 3rd Mariners pitcher to do so (last: Kaz Sasaki, 4/4/03 at TEX).

2011: Among AL leaders in complete games (5, T2nd), strikeouts (222, 4th), IP (233.2, 6th), starts (33, T6th), K/9.0 IP (8.55, 7th), quality starts (22, T7th)...3rd consecutive 200-strikeout season, becoming one of 2 pitchers over previous 20 seasons with a trio of 200-strikeout seasons at 25 years or younger (Kerry Wood — 1998, 2001, 2002)...string of 30 straight starts of at least 6.0 IP (since 5/13/10) snapped April 16 at KC...left final start Sept. 24 at TEX after being hit by line drive on right forearm (3.1 IP); snapped streak of 23 straight 6.0+ IP starts, May 17-Sept. 18...recorded three starts with 10+ strikeouts and 0 walks (5/22 at SD - 13 K, 7/5 at OAK - 10 K, 8/7 at LAA - 12 K) to tie single-season club record (Randy Johnson, 1995)...CG victory Opening Day April 1 at OAK...first OD CG since Ben Sheets in 2007 and 9.0 IP CG by AL pitcher since Bartolo Colon in 2002...first AL OD performance since Rick Rhoden to record a CG win (9.0 IP) with 0 walks (4/5/88 NYY vs. MIN)...recorded career W#77 June 2 vs. Tampa Bay, setting club record for wins by RHP (Freddy Garcia)...since 1900, 1 of 9 pitchers with 172+ starts prior to turning 25; joined Bert Blyleven, Christy Mathewson, Walter Johnson, Larry Dierker, Catfish Hunter, Dwight Gooden, Bob Feller and Hal Newhouser.

2012: Led AL in shutouts (5), 2nd in innings (232.0) and complete games (5), 3rd in strikeouts (223) and strikeout-to-walk ratio (3.98), 5th in ERA (3.06), T5th in quality starts (21), 9th with 8.65 K/9.0 IP...23rd perfect game in MLB history Aug. 15 vs. Tampa Bay in a 1-0 victory... 7th 1-0 perfect game in MLB history, and first in AL since 1984...Mariners recipient for Roberto Clemente Award and Marvin Miller Man of the Year...1 of 10 finalists for Hutch Award...led Majors and set club record with 5 shutouts...4th straight season with 200.0 innings, 200 strikeouts, 30 starts and sub 3.50 ERA...first pitcher since Roger Clemens (1986-89) with 4 consecutive 200-strikeout seasons through age-26 season...first since Dwight Gooden to record 230+ GS through age 26 season...9-0 with 1.40 ERA (17 ER, 109.0 IP) with 5 shutouts over 14-starts June 17-Aug. 27...AL Pitcher of the Month (4-0, 1.08 ERA, 3 ShO)...all three shutouts by 1-0 score, becoming third pitcher in MLB history with three in calendar month: Carl Hubbell (July 1933) and Dick Rudolph (Aug. 1916)... had four 1-0 shutouts; third pitcher during divisional era (since 1969) to have four 1-0 wins in single season (all shutouts), joining Hall of Famers Fergie Jenkins (1974) and Bert Blyleven (1976)...led Majors with 17 starts allowing 1 or fewer runs...7.0+ innings in 22 of 33 starts, 2nd in AL (David Price, 23)...allowed 2 or fewer runs in 21 of 33 starts, T2ndmost among AL starters (David Price, 22)...2nd-lowest run support average in AL (3.65)... had 12 starts allowing 1 or fewer runs in 8.0+ innings (8-0, 0.45 ERA, 4 ND)...retired 32 consecutive batters from Aug. 10-15, one off John Montague's club record...tied for AL lead with 11 no-decisions, posting 2.45 ERA (21 ER, 77.0 IP)...had MLB-leading four nodecisions allowing 1 or fewer runs in 8.0+ IP, tied for most in single season dating back to 1918...5th career Opening Day start March 28 vs. Oakland in Japan (4th consecutive).

2013: Among AL starters, ranked 3rd in strikeout-to-walk ratio (4.70), 5th in strikeouts (216), 5th in K/9.0 IP (9.51), 6th in ERA (3.04), 7th in WHIP (1.131) and 7th in opponent OPS (.644) and T9th in quality starts (22)...5th straight season with 200+ IP and 200+ strikeouts...T2nd in AL. with 20 starts allowing 2 or fewer runs...career-high 24.0 inning scoreless streak July 8-26, T5th-longest in club history...10 strikeouts in 4.0 innings Sept. 22 at LAA; first pitcher in 100+ years to post 10+ strikeouts in 4.0 IP or less (last: Smoky Joe Wood, Boston-AL, 10 K, 4.0 IP at CLE 7/17/1909)...did not pitch from Sept. 3-21 (strained oblique)...tied for AL lead with 15 Ultra Quality Starts (7.0 IP, 2 or fewer runs)...100th career victory April 22 at HOU; 6th-youngest pitcher to earn 100 wins among players who began career since divisional play began in 1969...only 5 pitchers reached 100 wins at younger age than Hernandez (27.014): Dwight Gooden (24.215), Bert Blyleven (25.076), Fernando Valenzuela (26.162), Don Gullett (26.199), Vida Blue (26.361)...sixth career Opening Day start April 1 at Oakland; tied R. Johnson for most career (6) and consecutive (5) OD starts among Mariners.

2014: 15-6, 2.14 ERA (56 ER, 236.0 IP) with 248 strikeouts in 34 starts (27 quality starts)... second AL ERA title...starter for AL in All-Star game in Minneapolis (1.0 ShO IP, 2 K)... second pitcher in club history to be named AL starting pitcher (Randy Johnson, 1995 & 1997)...first Venezuelan pitcher to start All-Star game...2.14 ERA was lowest by AL pitcher since Pedro Martinez (1.74 in 2000)...set single-season ERA club record (also had 2.27 mark set in 2010)...MLBPA Players Choice Award (AL Most Outstanding Pitcher)... Sporting News American League All-Star (Starting Pitcher of the Year)...Rawlings® Gold Glove Finalist...Roberto Clemente Award (Seattle nominee)...Fred Hutch Award Nominee...finished 2nd in Cy Young voting (76% of votes) and 10th in MVP...led AL in WHIP at 0.915, lowest in AL since Pedro Martinez (0.737 in 2000)...set Mariners singleseason WHIP record...amongst AL leaders in ERA (1st, 2.14), opponent batting average (1st, .200), innings (2nd, 236.0), starts (T1st, 34), strikeouts (4th, 248), wins (T8th, 15), strikeout-to-walk ratio (4th, 5.39), strikeouts-per-9.0-IP (5th, 9.46)...set MLB record with 16 consecutive starts allowing 2 or fewer runs in 7.0+ innings May 18-August 11 (old mark, 13 by Tom Seaver in 1971); led Majors with 22 such starts...6th straight season with 200+ strikeouts and 200.0 IP; tied for 3rd-longest streak in MLB history behind Tom Seaver (9, 1968-76), Roger Clemens (7, 19867-92), Walter Johnson (7, 1910-16)...posted 4th-lowest ERA for AL pitcher in a season of 230.0 or more innings since the advent of designated hitter in 1973, behind Ron Guidry (1.74 in 1978), Roger Clemens (2.05 in 1997) and Jim Palmer (2.09 in 1975)...first pitcher with 215+ strikeouts in 6+ consecutive seasons since Randy Johnson (1997-2002)...only pitcher in baseball history with 200+ strikeouts with 75 or fewer walks in at least 6 consecutive seasons...AL Pitcher of the Month (June)...allowed 2 or fewer runs in AL leading 25 starts...Seattle was 22-12 when Felix started...posted an 8-4 record and 2.10 ERA in 19 starts following a Mariners team loss...had 1.88 ERA in 13 no-decisions (2.09 run support average)...6th in AL in overall WAR (2nd among pitchers) at 6.2...selected to play in 5th All-Star Game, tying Randy Johnson for most All-Star Game appearances by Seattle pitcher...struck out career-high 15 batters June 8 at TB...12th time in club history that a pitcher had 15+ strikeouts, first since Randy Johnson had 15 on July 11, 1998 vs. LAA; Johnson (17), Mark Langston (2x) and Mike Moore (1)...made 300th career start (all with the Mariners) Sept. 13 vs. OAK...ejected for first time in career May 12 vs. TB (Mark Ripperger)...had 1,951 strikeouts, tied for 4thmost by a pitcher before turning 29 (Sam McDowell-2,156, Walter Johnson-2,117, Bert Blyleven-2,082, Amos Rusie-1,951)...7th career Opening Day start March 31 at LA Angels; 6th time in club history starter recorded 10+ strikeouts on Opening Day (2nd time by Félix).

N	OST S	EASONS IN A	MARINERS	UNIFOR	RM
Player	Seasons	Years	Player	Seasons	Years
Edgar Martinez	18	1987-2004	Jamie Moyer	11	1996-2006
Félix Hernández	14	2005-с	Raul Ibañez	11	1996-2000, 2004-08, 2013
Jay Buhner	14	1988-2001	Randy Johnson	10	1989-1998
Ichiro Suzuki	13	2001-12, 2018-c	Dave Valle	10	1984-1993
Ken Griffey Jr.	13	1989-1999, 2009-10	Harold Reynolds	10	1983-1992
Dan Wilson	12	1994-2005	·		

HERNÁNDEZ (continued)

- 2015: Went 18-9 with 3.53 ERA (79 ER, 201.2 IP) with 191 strikeouts in 31 starts...among AL leaders in wins (T3rd), shutouts (2, T1st), quality starts (20, T8th), strikeouts (191, 8th), K/9.0 IP (8.52, 9th)...third Mariners pitcher to post multiple 18-win seasons, joining Randy Johnson (3) and Jamie Moyer (2)...tied for MLB lead with 2 shutouts...7th straight season with 10+ wins and ninth 10+ win season in career...eighth 200.0 inning season, the most in club history...selected to play in 6th All-Star game, a club record for All-Star Game appearances by a pitcher (Randy Johnson, 5)...2,000th career strikeout May 10 vs. Oakland, the 4th-youngest to reach milestone...set Mariners career record for innings pitched April 29 at Texas, passing Jamie Moyer (2,093 innings with Seattle)...became Venezuelan strikeout king, passed Johan Santana (1,988), May 4 at LAA...struck out 8 straight batters over two starts April 18 vs. Texas (last 4 batters) & April 24 vs. Minnesota (first 4)...first time by Mariners pitcher since Arthur Rhodes (8, May 4-8, 2002) and by starter since Mark Langston (8, Sept. 22-28, 1986)...was 5-0 with 1.83 ERA in 5 starts against Texas...first AL pitcher to start 5 or more games against an opponent in one season and win all of them with ERA below 2.00 since 1985 (Bert Blyleven, 5-0 in 5 starts vs. Texas)...3rd career OD start with 10+ strikeouts...joins Hall of Famers Randy Johnson (4), Pedro Martinez (3) and Bob Gibson (3) as only pitchers with 3+ OD starts with 10+ strikeouts...131st career win May 10 vs. OAK, moving ahead of J. Moyer for 2nd in Mariners history...had 5 starts with 7.0+ scoreless frames; 3rd-most in AL behind Dallas Keuchel (7) & Scott Kazmir (6)...8th career Opening Day start April 6 vs. LA Angels (win).
- 2016: Went 11-8, 3.82 (65 ER, 153.1 IP) with 122 strikeouts in 25 starts...made his 9th career Opening Day start April 4 at Texas...became the Mariners all-time leader in strikeouts (4/23 at LAA) and wins (5/9 vs. TB)...recorded 10th win of the season on Sept. 5 vs. TEX...8th consecutive season with 10+ wins; the longest such streak in club history, ahead of Jamie Moyer (7) and Randy Johnson (6)...tossed 6.0 innings on Opening Day on April 4 at Texas to give him 2,268.1 IP in his MLB career, the most by a Venezuelan-born pitcher, passing Freddy Garcia (2,264.0)...with a 1.38 ERA in April, recorded the 2nd-lowest April ERA in club history (Floyd Bannister, 1.21, 1980)...struck out 10 batters April 10 vs. Oakland, his 35th career double-digit strikeout game, 2nd-most in club history (R. Johnson, 94)... struck out 6 consecutive batters Aug. 15 at Los Angeles-AL...six consecutive strikeouts are T2nd-most in club history, trailing Mark Langston (7)...on 15-day disabled list on June 1 (retro to May 28) with a right calf strain...reinstated on July 20...first trip to the DL since 2008...made rehab appearances with Short-A Everett and Triple-A Tacoma.
- 2017: Was 6-5 with a 4.36 ERA (42 ER, 86.2 IP) with 78 strikeouts in 16 starts...his 6 wins, 16 starts, 86.2 innings and 78 strikeouts were his fewest since his rookie season in 2005... in first 6 starts after return from first stint on DL, was 3-2 with a 3.25 ERA (13 ER, 36.0 IP) with 38 strikeouts...he made two more starts before going back on the DL...was 1-1 with a 4.85 ERA (7 ER, 13.0 IP) with 9 strikeouts in his final three starts after his second stint on the disabled list...had two stints on 10-day DL with right shoulder inflammation April 26-June 23), making 3 rehab starts with Triple-A Tacoma, and with right shoulder bursitis Aug. 5 (retro to 8/2)-Sept. 13 before starting on Sept. 14 without rehab outing (sim game on Sept. 8)...left start April 25 at Detroit after just 2.0 innings with right shoulder inflammation...recorded his 2,500th career inning Sept. 25 at Oakland...recorded 157th career win on June 23 vs. Houston, surpassing Freddy Garcia for the most career wins by a Venezuelan-born pitcher...now holds record for most starts, innings and strikeouts among his countrymen...made his 10th career Opening Day start on April 3 at Houston, extending his club record for OD starts and becoming the 9th pitcher in Major League history to make at least 10 Opening Day starts with one franchise.

POSTSEASON EXPERIENCE: None.

WORLD BASEBALL CLASSIC: Played with Venezuela in 2009 World Baseball Classic... went 2-0 with 0.00 ERA (0 ER, 8.1 IP) and 11 strikeouts in 2 G/1 GS...struck out 7 in 4.2 IP in start vs. Puerto Rico...on Venezuelan provisional roster for 2013 and 2017 WBC.

AWARDS: AL All-Star: 2009, 2011, 2012, 2013, 2014 (starter), 2015...Cy Young: 2010... Sporting News AL Pitcher of the Year: 2010, 2014...AL Pitcher of the Month: June 2009, September 2009, August 2012, June 2014...AL Player of the Week: Aug. 20, 2012, June 2-8, 2014...Mariners MVP Pitcher by the Seattle Chapter of the BBWAA (2008, 2009, 2010, 2011, 2012, 2014, 2015)...PCL Rookie of the Year (2005)...PCL Pitcher of the Year (2005)... Mariners Minor League Pitcher of the Year (2005)...Luis Aparicio Award (2009)...Seattle Pro Sports Star of the Year (2009) and Sports Story of the Year (2010, 2012).

HERNÁNDEZ'S PLAYING RECORD

YEAR	CLUB	W-L	ERA	G	GS	CG	SH0	SV	IP	Н	R	ER	HR	HB	BB	S0	WP	BK
2003	Everett	7-2	2.29	11	7	0	0	0	55.0	43	17	14	2	8	24	73	7	0
	Wisconsin	0-0	1.93	2	2	0	0	0	14.0	9	4	3	1	0	3	18	0	0
2004	Inland Empir	e 9-3	2.74	16	15	0	0	0	92.0	85	31	28	5	8	26	114	6	0
	San Antonio	5-1	3.30	10	10	1	1	0	57.1	47	23	21	3	4	21	58	2	2
2005	Tacoma	9-4	2.25	19	14	1	0	0	88.0	62	24	22	3	3	48	100	2	2
	SEATTLE	4-4	2.67	12	12	0	0	0	84.1	61	26	25	5	2	23	77	3	0
2006	SEATTLE	12-14	4.52	31	31	2	1	0	191.0	195	105	96	23	6	60	176	11	0
2007	SEATTLE	14-7	3.92	30	30	1	1	0	190.1	209	88	83	20	3	53	165	7	1
2008	SEATTLE	9-11	3.45	31	31	2	0	0	200.2	198	85	77	17	8	80	175	8	1
2009	SEATTLE ★	+19-5	2.49	34	34	2	1	0	238.2	200	81	66	15	8	71	217	*17	1
2010	SEATTLE	13-12	*2.27	34	+34	6	1	0	*249.2	194	80	63	17	8	70	232	14	1
2011	SEATTLE ★	14-14	3.47	33	33	5	0	0	233.2	218	99	90	19	7	67	222	12	1
2012	SEATTLE ★	13-9	3.06	33	33	5	*5	0	232.0	209	84	79	14	12	56	223	13	2
2013	SEATTLE ★	12-10	3.04	31	31	0	0	0	204.1	185	74	69	15	3	46	216	13	0
2014	SEATTLE ★	15-6	*2.14	34	+34	0	0	0	236.0	170	68	56	16	5	46	248	18	0
2015	SEATTLE ★	18-9	3.53	31	31	2	2	0	201.2	180	80	79	23	9	58	191	10	0
2016	SEATTLE	11-8	3.82	25	25	0	0	0	153.1	138	76	65	19	10	65	122	6	0
	Everett #	0-0	7.36	1	1	0	0	0	3.2	6	3	3	0	0	2	6	0	0
	Tacoma #	1-0	1.59	1	1	0	0	0	5.2	5	1	1	1	0	1	7	0	0
2017	SEATTLE	6-5	4.36	16	16	0	0	0	86.2	86	46	42	17	6	26	78	8	0
0010	Tacoma #	2-0	4.15	3	3	0	0	0	13.0	9	6	6	1	0	3	16	0	0
2018	SEATTLE	8-14	5.55	29	28	0	0	0	155.2	159	107	96	27	12	59	125	11	0
	Lg Totals	33-10	2.68	63	53	2	1	0	328.2	266	109	98	16	23	128	392	17	4
ML Tot	tais	168-128	3.34	404	403	25	11	0	2658.0	2402	1099	986	247	99	780	2467	151	7

★ All-Star * Led League + Tied for League Lead

BATTING	AVG	AB	R	Н	TB	2B	3B	HR	RBI	SH	SF	HB	BB	S0	SB	CS SLG	OBP	
Career	.093	43	3	4	8	1	0	1	7	7	0	0	2	20	0	0 .186	.133	

Last Hit - 6/23/12 at SD

Last Home Run - 6/23/2008 at NYM (Grand Slam off Johan Santana)

ALL-STAR GAME

YEAR	CLUB, SITE	W-L	ERA	G	GS	CG	SH0	SV	IP	Н	R	ER	HR	HB	BB	S0	WP	BK
2009	AL, St. Louis	0-0	0	1	0	0	0	0	1	0	0	0	0	0	0	0	0	0
2011	AL, Arizona					D	id Not F	itch										
2012	AL, Kansas City					D	id Not F	itch										
2013	AL, New York (NL)	0-0	0	1	0	0	0	0	1	1	0	0	0	0	0	0	0	0
2014	AL, Minnesota	0-0	0	1	1	0	0	0	1	1	0	0	0	0	0	2	1	0
2015	AL, Cincinnati	0-0	0	1	0	0	0	0	1	0	0	0	0	0	0	1	0	0
ASG T	otals	0-0	0	4	1	0	0	0	4	2	0	0	0	0	0	3	1	0

WORLD BASEBALL CLASSIC

YEAR CLUB	W-L	ERA	G	GS	CG	SH0	SV	IP	Н	R	ER	HR	HB	BB	S0	WP	BK
2009 Venezuela	2-0	0.00	2	1	0	0	0	8.2	5	0	0	0	0	6	11	0	0

HERNÁNDEZ'S CAREER TRANSACTIONS

- Signed as a non-drafted free agent July 4, 2002 by Mariners scouts Bob Engle, Pedro Avila and Emilio Carrasquel.
- On 15-day disabled list April 23 (retro to April 19)-May 15, 2007 with a strained right elbow.
- On 15-day disabled list July 1 (retro to June 23)-July 11, 2008 with a sprained left ankle.
- Signed 5-year contract extension through 2014, Jan. 22, 2010.
- Signed 7-year contract extension through 2019, Feb. 13, 2013.
- On 15-day disabled list June 1 (retro to May 28)-July 20, 2016 with a right calf strain...
 included rehab assignment to short-A Everett and AAA Tacoma.
- On 10-day DL with right shoulder inflammation April 26-June 23, 2017...included rehab assignment with AAA Tacoma.
- On 10-day DL with right shoulder bursitis Aug. 5 (retro to Aug. 2)-Sept. 13, 2017.
- On 10-day DL with lower back stiffness July 10-21, 2018.



YUSEI KIKUCHI (18)

POSITION: Left-Handed Pitcher

AGE: 27, turns 28 June 17
BATS: Left THROWS: Left HEIGHT: 6-0 WEIGHT: 220

ML SERVICE: None

CONTRACT STATUS: Signed through 2021 with options through 2025 ACQUIRED: Signed by Seattle as a free agent on Jan. 2, 2019.

PRONUNCIATION: Yusei (you-say) Kikuchi (key-koo-chee)

2018:

- The Totals Went 14-4 with a 3.08 ERA (56 ER, 163.2 IP) with 153 strikeouts and 45 walks in 23 starts with the Seibu Lions.
- Sky Full of Stars Named to the NPB All-Star Team for the 3rd time in his career (also: 2013 and 2017).
- Winning Ways Earned double-digit wins (14) for the 3rd consecutive season, following 12 wins in 2016 and a league-best 16 wins in 2017.
- You Complete Me Tossed 1 complete game.
- **PERSONAL:** Yusei Kikuchi...resides in Tokyo, Japan with wife, Rumi...Rumi previously worked as a broadcaster for NHK TV...pitched for Hanamaki Higashi High School in Japan, where he led the team to to a runner-up finish at the national high school invitational in April 2009 and to the semifinals in the national championship in August 2009 before being the top pick in the 2009 NPB Draft...made his pro debut for Seibu's minor league team in 2011 and also pitched with Melbourne in the Australian Winter League that year.
- CAREER: Was a 3-time NPB All-Star (2013, 2017 and 2018)...in 2017, led the Pacific League in ERA (1.97) and wins (16)...posted a 69-45 mark with a 2.69 ERA (286 ER, 956.1 IP) over 7 seasons with the Saitama Seibu Lions in Japan's Pacific League.
- 2011: Made his pro debut with Seibu's minor league team, going 4-1 with a 4.14 ERA (25 ER, 54.1 IP) with 24 strikeouts and 8 walks in 10 games (9 starts)...made 5 starts with Melbourne in the Australian Winter League, where he was 1-2 with a 4.38 ERA (12 ER, 24.2 IP) with 22 strikeouts and 10 walks.
- 2012: In his first season with Seibu, compiled a record of 4-3 with a 3.10 ERA (28 ER, 81.1 IP) with 57 strikeouts and 25 walks in 14 games (12 starts)...earned 1 save.
- 2013: Recorded 3 shutouts with the Lions...overall, went 9-4 in 17 starts while posting a 1.92 ERA (23 ER, 108.0 IP)...struck out 92 and walked 44...allowed only 5 home runs.
- **2014:** In 23 starts with Seibu, was 5-11 with a 3.54 ERA (55 ER, 139.2 IP) with 111 strikeouts and 78 walks.
- 2015: Made 23 appearances, including 21 starts, with Seibu...posted a record of 9-10 with a 2.84 ERA (42 ER, 133.0 IP) with 122 strikeouts and 55 walks.
- 2016: Reached double-digits in wins for the first time in his career...in 22 starts with Seibu, went 12-7 with a 2.58 ERA (41 ER, 143.0 IP) with 127 strikeouts and 67 walks...worked 2 complete games.
- 2017: Led the Pacific League in wins (16) and ERA (1.97)...tossed a career-high 187.2 innings...overall, was 16-6 with a 1.97 ERA (41 ER, 187.2 IP) with 217 strikeouts and 49 walks in 26 starts with Seibu...recorded 6 complete games, including 4 shutouts.

POSTSEASON EXPERIENCE: None.

KIKUCHI'S PLAYING RECORD

YEAR	CLUB	W-L	ERA	G	GS	CG	SH0	SV	IP	Н	R	ER	HR	HB	BB	S0	WP	BK
2011	Seibu	4-1	4.14	10	9	2	0	0	54.1	63	26	25	6	3	8	24	1	0
2012	SEIBU	4-3	3.10	14	12	0	0	1	81.1	75	34	28	5	1	25	57	3	0
2013	SEIBU	9-4	1.92	17	17	3	3	0	108.0	79	28	23	5	3	44	92	2	0
2014	SEIBU	5-11	3.54	23	23	1	0	0	139.2	133	61	55	9	5	78	111	7	1
2015	SEIBU	9-10	2.84	23	21	0	0	0	133.0	97	48	42	9	2	55	122	5	1
2016	SEIBU	12-7	2.58	22	22	2	0	0	143.0	117	51	41	7	2	67	127	3	0
2017	SEIBU	16-6	1.97	26	26	6	4	0	187.2	122	49	41	16	6	49	217	6	0
2018	SEIBU	14-4	3.08	23	23	1	0	0	163.2	124	59	56	16	4	45	153	7	0
NPB M	linors	4-1	4.14	10	9	2	0	0	54.1	63	26	25	6	3	8	24	1	0
NPB To	otals	69-45	2.69	148	144	13	7	1	956.1	747	330	286	67	23	363	879	33	2

KIKUCHI'S CAREER TRANSACTIONS

- Signed by Seattle as a free agent on Jan. 2, 2019.



MIKE LEAKE (8)

POSITION: Right-Handed Pitcher

AGE: 31 BORN: 11-12-87 in San Diego, CA **THROWS:** Right

ML SERVICE: 9 years

BATS: Right

CONTRACT STATUS: Signed through 2020 with option for 2021 ACQUIRED: In trade from St. Louis along with cash considerations and international slot money in exchange for Rayder Ascanio (inf) on Aug. 30, 2017.

- The Totals Went 10-10 with a 4.36 ERA (90 ER, 185.2 IP) with 119 strikeouts and 34 walks in 31 starts with the Mariners.
- 7th Heaven Recorded his 7th straight season of at least 30 starts and 50-or-fewer walks in 2018 (31 GS, 34)...joined Greg Maddux (13, 1996-2008) as the only pitchers in the live ball era with 7+ consecutive seasons of 30 starts and 50-or-fewer walks.

LEAKE's CAREER HIGHS

HEIGHT: 5-11

WEIGHT: 166

MOST STRIKEOUTS: 12 - 6/26/14 at SF w/CIN LOW-HIT GAME: 2 - 9/30/15 vs. LAD w/SF

LONGEST WINNING STREAK: 5 - 4/22-6/5/10 w/CIN

LONGEST LOSING STREAK: 5 - 7/4 - 8/31/18

MOST INNINGS PITCHED: 9.0 - 4 times, last: 9/30/15 vs. LAD w/SF

- Workhorse Ranked 13th in the American League with 185.2 innings pitched...also ranked T14th in the AL with 31 starts.
- No Free Passes Ranked 3rd in the American League, averaging 1.65 walks per 9.0 innings (34 BB, 185.2 IP).
- Painting the Corners Recorded the 2nd-longest streak in 2018 of consecutive batters faced without issuing a walk...from May 10 - June 7, faced 140 consecutive batters without a walk...trailed only Corey Kluber-CLE (179, 5/8 – 6/15) for the longest such streak in the Majors this season (STATS LLC).
- Gotta Earn It Among Mariners pitchers with at least 150.0 innings pitched in singleseason club history, ranks 6th for fewest walks allowed with 34.
- Start It Up Had 9 starts of at least 7.0 innings pitched and 2 or fewer runs allowed, tied with Trevor Bauer-CLE and Sean Manaea-OAK for 6th-most such outings in the AL.
- Going for Distance Logged 42.0 innings pitched in the month of June, tied with Jacob deGrom-NYM for the Major League lead...only deGrom (43.2 IP, August) and James Paxton (43.0 IP, May) tossed more innings in a calendar month in 2018.
- Pick Six Worked into at least the 6th inning in 26 of his 31 starts, including 23 outings of at least 6.0 complete innings, 9 of 7.0+ innings and 4 of 8.0 innings of work.
- Beast vs. the East In 8 starts against AL East opponents, was 4-1 with a 2.59 ERA (16 ER, 55.2 IP) with 38 strikeouts and 6 walks...had 7 quality starts vs. the AL East...among pitchers with 50.0+ innings pitched vs. the AL East in 2018, his 2.59 ERA was 5th-best.
- Give 'Em a Chance Exited 20 of his 31 starts with a lead (14) or tied (6).
- Hitting His Stride From May 22 June 12, went 3-0 with a 1.77 ERA (7 ER, 35.2 IP) with 20 strikeouts and 4 walks in 5 starts...the Mariners went 5-0 in those 5 starts...each of his 5 starts were quality starts, including 3 outings of 7.0+ innings and 2 or fewer runs allowed.
- Milestone Recorded his 1,000th career strikeout on April 18 vs. Houston.
- Outliers Gave up more than one-half (55.6%/50x90) of his earned runs in 9 starts: April 18 vs. Houston (5 ER), April 23 at Chicago-AL (8 ER), May 15 vs. Texas (5 ER), June 17 vs. Boston (5 ER), July 10 at Los Angeles-AL (5 ER), Aug. 26 at Arizona (5 ER), Aug. 31 at Oakland (6 ER), Sept. 18 at Houston (5 ER) and Sept. 25 vs. Oakland (6 ER)...subtracting those 9 starts, had a 2.52 ERA (40 ER, 143.0 IP) in 22 starts.

PERSONAL: Michael Raymond Leake...resides in Paradise Valley, AZ, with his wife, Catherine, their son, Jackson, and daughter, Scotlyn...graduated from Fallbrook (CA) High School, where he earned 4 varsity letters...led team to 3 league titles in 4 seasons... 4-time All-Avocado League selection...played 3 seasons (2007-09) at Arizona State University...as a junior (2009), earned Baseball America First-Team All-America, Pac-10 Pitcher of the Year and First-Team All-Pac-10...in 2009, led NCAA D-I pitchers in wins (16) and led Pac-10 in wins (16), ERA (1.71), innings pitched (142.0) and strikeouts (162).

LEAKE (continued)

- CAREER: Has made at least 30 starts while issuing 50-or-fewer walks in each of the last 7 seasons, joining Greg Maddux (13, 1996-2008) as the only pitchers in the live ball era with at least 7 such consecutive seasons...has appeared in 9 Major League seasons with Cincinnati (2010-15), San Francisco (2015), St. Louis (2016-17) and Seattle (2017-c)... recorded his 1,000th career strikeout on April 18, 2018 vs. Houston...made his Major League debut in a start on April 11, 2010 vs. Chicago-NL with Cincinnati...selected and signed by Cincinnati in the 1st round (8th overall pick) of the 2009 MLB Draft out of Arizona State University...became the 21st player (13th pitcher) since the MLB Draft began in 1965 to appear in the Major Leagues before playing in a minor league game.
- 2009: Made his pro debut in Arizona Fall League for Peoria, going 1-2 with a 1.37 ERA (3 ER, 19.2 IP) with 15 strikeouts in 6 games (5 GS)...rated as having the "Best Curveball" in the Reds organization by Baseball America's "Best Tools" survey.
- 2010: Became 21st player since MLB Draft began in 1965 to play in Majors without appearing in minors (last: Xavier Nady, San Diego, 2000)... went 8-4 with 4.23 ERA (65 ER, 138.1 IP) with 91 strikeouts in 24 games (22 starts)...in 22 starts, was 8-4 with 3.78 ERA (57 ER, 135.2 IP) with 86 strikeouts...among NL rookies, ranked 3rd in starts (22) and innings (138.1), T5th in wins (8), 7th in strikeouts (91) and 9th in ERA (4.23)...on the DL, Aug. 27 Sept. 9, with a fatigued right shoulder...made first professional start vs. Chicago-NL on April 11 and allowed one run in 6.2 innings but received a no decision in the 3-1 victory...his first career strikeout was Marlon Byrd (1st inning)...following that game, donated his cap to the National Baseball Hall of Fame and Museum in Cooperstown...led all National League pitchers in batting (.356/16x45)...hit safely in 11 of his 22 starts...in his Major League debut, singled twice off Tom Gorzelanny...entered his first professional season rated by Baseball America as the 3rd-best prospect in the organization behind Todd Frazier and Yonder Alonso.
- 2011: Led Cincinnati in pitching Triple Crown categories of wins (12), ERA (3.86) and strikeouts (118)...tied Johnny Cueto for the staff lead with 18 quality starts...went 12-9 with a 3.86 ERA (72 ER, 167.2 IP) with 118 strikeouts in 29 games (26 starts)...threw at least 8.0 innings 4 times and threw at least 7.0 innings 8 times...began season in starting rotation before joining bullpen in early May when Homer Bailey and Cueto came off DL within 3 days of each other...from April 5-May 3, went 3-1 with a 5.77 ERA (22 ER, 34.1 IP) with 31 strikeouts in 6 starts...made 3 relief appearances before being optioned to Triple-A Louisville on May 14...after 2 appearances (1 start) with Louisville, was recalled by Cincinnati on May 27...spent rest of the season in rotation...in final 20 starts of the season, went 9-7 with a 3.36 ERA (49 ER, 131.1 IP) with 86 strikeouts...did not pitch after Sept. 13 after reaching 175.0 combined innings between Cincinnati and Louisville...on June 11 at San Francisco, threw 8.0 scoreless innings and had 2 hits off Tim Lincecum... became 3rd pitcher in last 20 years to throw at least 8.0 scoreless innings and record 2 hits off a Cy Young Award winner in the same game (also: Doug Drabek-HOU vs. Tom Glavine, 1994, and Jeff Karstens-PIT vs. Randy Johnson, 2008)...led club with 10 sacrifice bunts.
- 2012: Went 8-9 with a 4.58 ERA (91 ER, 179.0 IP) with 116 strikeouts in 30 starts with Cincinnati...one of 16 National League pitchers to throw multiple complete games...in 13 starts from May 16-July 29, went 4-1 with a 3.02 ERA (29 ER, 86.1 IP) with 62 strikeouts... on June 29 at San Francisco, threw a complete game, the first of his career, while also recording 2 hits at the plate, including a home run off Matt Cain; became first Cincinnati pitcher to homer while throwing complete game since Pete Harnisch did so on Aug. 9, 2000 vs. Atlanta...as a batter, led all pitchers in batting (.305/18x59) and hits (18) and tied for the lead in extra-base hits (5)...hit first career home run on May 21 off Atlanta's Mike Minor.
- 2013: Made 31 starts for Cincinnati, going 14-7 with a 3.37 ERA (72 ER, 192.1 IP) with 122 strikeouts...among National League leaders, ranked T5th in winning percentage (.667/14-7) and 7th in road ERA (2.81/32 ER, 102.1 IP)...over 19 starts from April 17-July 29, went 10-4 with a 2.18 ERA (30 ER, 123.2 IP) with 77 strikeouts; his 2.18 ERA was 2nd-best in Majors (min. 120.0 IP) in that span...on April 17 vs. Philadelphia, became first Cincinnati pitcher to score 3 runs in game since Danny Jackson (4 on Sept. 4, 1988 vs. Chicago-NL).
- 2014: Among National League leaders, ranked T4th in starts (33) and 6th in innings (214.1)... went 11-13 with a 3.70 ERA (88 ER, 214.1 IP) with 164 strikeouts in 33 starts with Cincinnati...on June 26 at San Francisco, had a career-high 12 strikeouts...hit 2 home runs (4/15 vs. PIT off Gerrit Cole and 8/13 vs. BOS off Anthony Ranaudo)...his 7 extra-base hits (5 2B, 2 HR) tied the Dodgers Zack Greinke for the most by any pitcher in the Majors.

LEAKE (continued)

2015: Made 30 starts, splitting season between Cincinnati (21 GS) and San Francisco (9 GS)...made 5 starts of 8.0+ scoreless innings, 2nd-most in the Majors (Kershaw, 7)... went 9-5 with 3.56 ERA (54 ER, 136.2 IP) with 90 strikeouts with Cincinnati...surpassed the 1,000 career inning mark in a start on July 10 at Miami...acquired by San Francisco from Cincinnati on July 30 in exchange for Adam Duvall (inf) and Keury Mella (rhp)...in 9 starts with San Francisco, was 2-5 with 4.07 ERA (25 ER, 55.1 IP) with 29 strikeouts...on 15-day disabled list, Aug. 3-21, with left hamstring strain...threw his first career shutout in his final start of the season, Sept. 30 vs. Los Angeles-NL.

2016: Went 9-12 with 4.69 ERA (92 ER, 176.2 IP) with 125 strikeouts in 30 starts for St. Louis...3rd in NL in ground ball percentage (54.1%)...averaged 1.53 BB/9.0 IP (30 BB, 176.2 IP), the 2nd-lowest mark in the NL...issued 1-or-fewer walks in 24 of his 30 outings, T2nd-most among all starters...did not walk a batter in the month of July (30.0 IP) as part of a career-best streak of 36.0 innings pitched without issuing a walk (6/30-8/4)...was on the 15-day disabled list, Aug. 22 - Sept. 6, with shingles.

2017: Was 10-13 with a 3.92 ERA (81 ER, 186.0 IP) with 130 strikeouts in 31 combined starts with St. Louis and Seattle...in 5 starts for the Mariners, was 3-1 with a 2.53 ERA (9 ER, 32.0 IP) with 27 strikeouts...acquired by Seattle with cash and International Slot money from St. Louis for Rayder Ascanio on Aug. 30...6th consecutive season with 30+ starts... went 7-12 with 4.21 ERA (72 ER, 154.0 IP) with 103 strikeouts in 26 starts for St. Louis... ranked 4th in MLB with a ground ball rate of 54.3%...tossed 186.0 innings, his 4th season of 185.0+ innings...started for St. Louis vs. Pittsburgh in Little League Classic at BB&T Ballpark in Williamsport, PA on Aug. 20; was 3rd career pro appearance in a minor league ballpark: 2 appearances (1 start) with Triple-A Louisville (Cincinnati) in 2011...had 3 starts of 8.0+ innings and 1-or-fewer runs allowed, tied for 7th-most such starts in the Majors.

POSTSEASON EXPERIENCE: Made his postseason debut as Cincinnati's starting pitcher in Game 4 of the 2012 NLDS vs. San Francisco...took the loss, allowing 5 runs on 6 hits (2 home runs) and 2 walks while striking out 1 in 4.1 innings pitched...was also on the Reds postseason roster for the 2013 Wild Card game at Pittsburgh but did not appear.

LEAKE'S PLAYING RECORD

YEAR	CLUB	W-L	ERA	G	GS	CG	SH0	SV	IP	Н	R	ER	HR	HB	BB	S0	WP	BK
2010	CINCINNATI	8-4	4.23	24	22	0	0	0	138.1	158	77	65	19	3	49	91	2	0
2011	CINCINNATI	12-9	3.86	29	26	0	0	0	167.2	159	74	72	23	8	38	118	2	1
	Louisville	0-1	9.82	2	1	0	0	0	7.1	12	8	8	3	0	0	5	0	0
2012	CINCINNATI	8-9	4.58	30	30	2	0	0	179.0	201	97	91	26	3	41	116	3	0
2013	CINCINNATI	14-7	3.37	31	31	0	0	0	192.1	193	78	72	21	6	48	122	2	0
2014	CINCINNATI	11-13	3.70	33	33	0	0	0	214.1	217	93	88	23	13	50	164	4	0
2015	CINCINNATI	9-5	3.56	21	21	1	0	0	136.2	123	55	54	14	2	34	90	3	1
	SAN FRANCIS	CO 2-5	4.07	9	9	1	1	0	55.1	51	25	25	8	1	15	29	3	1
2016	ST. LOUIS	9-12	4.69	30	30	0	0	0	176.2	203	101	92	20	7	30	125	7	0
2017	ST. LOUIS	7-12	4.21	26	26	0	0	0	154.0	169	83	72	19	7	35	103	2	0
	SEATTLE	3-1	2.53	5	5	0	0	0	32.0	32	10	9	1	2	2	27	1	0
2018	SEATTLE	10-10	4.36	31	31	0	0	0	185.2	207	98	90	23	6	34	119	2	0
Minor	Lg. Totals	0-1	9.82	2	1	0	0	0	7.1	12	8	8	3	0	0	5	0	0
ML To	tals	93-87	4.03	269	264	4	1	0	1632	1713	791	730	197	58	376	1104	31	3

DIVISION SERIES RECORD

YEAR	CLUB, OPP	W-L	ERA	G	GS	CG	SH0	SV	IP	Н	R	ER	HR	HB	BB	S0	WP	BK
2012	CIN, SF	0-1	10.38	1	1	0	0	0	4.1	6	5	5	2	0	2	1	0	0

LEAKE'S CAREER TRANSACTIONS

- Selected by Oakland in the 7th round of the 2006 MLB First-Year Player Draft...did not sign.
- Selected by Cincinnati in the 1st round (8th overall) of the 2008 MLB First-Year Player Draft...signed by Reds scout Clark Crist.
- On the 15-day disabled list, Aug. 27 Sept. 9, 2010, with right shoulder fatigue.
- Acquired by San Francisco from Cincinnati in exchange for Adam Duvall (inf) and Keury Mella (rhp), July 30, 2015.
- On the 15-day disabled list, Aug. 3-21, 2015, with a left hamstring strain.
- Signed by St. Louis to a five-year contract through 2020 with an option for 2021 on Dec. 22, 2015.
- On the 15-day disabled list, Aug. 22 Sept. 6, 2016, with shingles.
- Acquired by the Mariners from St. Louis along with cash considerations and international slot money in exchange for Rayder Ascanio (inf), Aug. 30, 2017.



WADE LEBLANC (49)

POSITION: Left-Handed Pitcher

AGE: 34 BORN: 8-7-84 in Lake Charles, LA

BATS: Left THROWS: Left HEIGHT: 6-3 WEIGHT: 214

ML SERVICE: 5 years, 131 days

CONTRACT STATUS: Signed through 2019 with club options

through 2022.

ACQUIRED: Signed as free agent on March 25, 2018.

2018:

- The Totals Went 9-5 with a 3.72 ERA (67 ER, 162.0 IP) with 130 strikeouts and 40 walks in 32 games (27 starts) with the Mariners.
- Make Yourself at Home Signed to a contract extension through the 2019 season with annual club options through 2022 on July 3.
- For Starters Moved into the Mariners starting rotation on May 3 after Erasmo Ramírez went on the dis-

Leblanc's Career Highs

MOST STRIKEOUTS: 10 -7/20/18 vs. CHW

LOW-HIT GAME: None LONGEST WINNING STREAK: 8 —9/23/14-5/21/17 w/NYY-SEA-PIT

LONGEST LOSING STREAK: 5 — 4/4/13-5/6/13 w/MIA

MOST INNINGS: 8.0 -4/24/11 vs. PHI w/SD

- abled list...after May 3, went 9-5 with a 3.64 ERA (60 ER, 148.1 IP) with 118 strikeouts and 37 walks in 27 starts...Seattle was 17-10 in his 27 starts...his 3.64 ERA was 10th-best in the AL after May 3.
- Career Year Established career-bests in wins with 9 (previous: 8, 2010 w/SD), starts with 27 (previous: 25, 2010 w/SD), innings pitched with 162.0 (previous: 146.0, 2010 w/SD) and strikeouts with 130 (previous: 110, 2010 w/SD).
- Quality You Can Count On 10 of his 27 starts were quality starts.
- Don't Walk Among Mariners pitchers with at least 150.0 innings pitched in single-season club history, ranks T7th for fewest walks allowed with 40 (also: Taijuan Walker, 2015).
- Scoreless Streak Posted a streak of 19.0 consecutive innings pitched, spanning Aug. 25-Sept. 12...marked the longest scoreless inning streak by a Mariners starter in 2018 and 2nd-longest by any Mariners pitcher (Alex Colomé, 20.0)...was the 2nd-longest single-season scoreless inning streak of LeBlanc's career (20.1 IP, 4/18–5/4/10 w/SD).
- Strong Finish Over his last 7 starts of the season, went 2-2 with a 2.75 ERA (12 ER, 39.1 IP) with 32 strikeouts and 13 walks...3 of his last 7 outings were quality starts.
- May to Remember In 6 starts in the month of May, went 1-0 with a 1.72 ERA (6 ER, 31.1 IP) with 23 strikeouts and 6 walks...among AL leaders for the month of May, ranked 4th in ERA and 9th in WHIP (0.99/6 BB, 25 H, 31.1 IP)...the Mariners went 5-1 in those 6 starts.
- That's Neat! Turned in one of the best starts of his career on June 16 vs. the Red Sox, tossing 7.2 scoreless innings while allowing 2 hits and striking out 9...allowed 2 hits but faced just 1 over the minimum thanks to a 1st inning double play...retired 22 consecutive batters, spanning the 1st through the 8th innings...his 7.2 innings were his most since April 24, 2011 vs. Philadelphia with San Diego.
- Ring 'Em Up Equaled his career-high with 10 strikeouts on July 20 vs. Chicago-AL (also: 9/23/11 vs. LAD w/SD).
- In Relief Began the season in the Mariners bullpen, where he posted a 4.61 ERA (7 ER, 13.2 IP) with 12 strikeouts and 3 walks in 5 relief appearances...worked multiple innings in each of his 5 relief appearances, including a season-high (as a reliever) 4.2 innings of work on April 23 at Chicago...allowed 1 or fewer runs in 3 of his 5 relief appearances, including 2 scoreless outings.

PERSONAL: Wade Matthew LeBlanc ...resides in Lake Charles, LA, with wife, Natalie, and sons, Jackson and Eli...graduated from Alfred M. Barbe High School (LA); was selected by Tampa Bay in 36th round of 2003 First Year Player Draft but did not sign...played college baseball at the University of Alabama...was named the SEC Freshman of the Year in 2004 and earned 2004 National Freshman of the Year honors from Baseball America and Collegiate Baseball...is the all-time strikeout leader (334) for the Crimson Tide and his 46 starts rank second.

- CAREER: Has spent parts of 10 Major League seasons with San Diego (2008-11), Miami (2012-13), Los Angeles-AL (2014), New York-AL (2014), Seattle (2016, '18-c) and Pittsburgh (2016-17) as well as spending the 2015 season in Japan (Seibu).
- 2006: Selected by the Padres in the 2nd round of the June Draft out of the University of Alabama...began season with Short-A Eugene posting a 1-0 record with a 4.29 ERA (10 ER, 21.0 IP) in 7 games (3 starts)...earned the win in his pro debut, June 29 at Vancouver... finished season with Single-A Fort Wayne...went 4-1 with a 2.20 ERA (8 ER, 32.2 IP).
- 2007: Began season with Single-A Lake Elsinore going 6-5 with a 2.64 ERA (27 ER, 92.0 IP) in 16 starts...was named Padres' Minor League Pitcher of the Month (August) after finishing august with a 3-1 record and a 2.67 ERA (8ER, 27.0 IP) in 5 starts for Double-A San Antonio...during the month, he struck out 29 batters and walked 8, holding opponents to a .198 batting average (19-for-96)...promoted to Double-A San Antonio July 4...went 7-3 with a 3.45 ERA (22 ER, 57.1 IP) in 12 games (11 starts)...led all Padres minor leaguers with 145 strikeouts...was the winning pitcher of the Texas League Division Series game on Sept. 7, tossing 6.0 scoreless innings and striking out 10.
- 2008: Spent majority of season with Triple-A Portland, pitching in 26 games (25 starts) with an 11-9 record and a 5.32 ERA (82 ER, 138.2 IP) ...ranked 2nd in the Pacific Coast League in strikeouts (139) and T3rd in wins (11)...named the PCL Pitcher of the week two times (5/26-6/1 and 7/28-8/3)...Made Major League debut with San Diego on Sept. 3 at Los Angeles-NL...overall went 1-3 with an 8.02 ERA (19 ER, 21.1 IP) with 14 strikeouts and 15 walks...recorded first Major League win on Sept. 15 at Colorado, allowing 4 runs over 6.0 innings with a career high 6 strikeouts.
- 2009: Split the season between Triple-A Portland and San Diego, making three stints with Padres...went 4-9 with a 3.87 ERA (52 ER, 121.0 IP) in 24 games (20 starts) with Portland and 3-1 with a 3.69 ERA (19 ER, 46.1 IP) in 9 starts with San Diego...worked a career-high 7.0 IP two times, including a shutout, two-hit game on Oct. 3 vs. San Francisco.
- 2010: Began season with Triple-A Portland, making 2 starts before being recalled by San Diego on April 18...made a career-high 25 starts going 8-12 with a 4.25 ERA (69 ER, 146.0 IP) in 26 games...made one relief appearance ...posted a career-best 20.1-inning scoreless streak from 4/18-5/4, marking the longest streak by a a Padres lefty since 1990 (Bruce Hurst 27 IP)...went 2-0 with a 1.61 ERA (5 ER, 28.0 IP) in his first 5 starts for San Diego...picked off 8 base runners, tied for the second-most in the Majors.
- 2011: Split the season between Triple-A Tucson and San Diego...posted a 9-1 record with a 4.30 ERA (51 ER, 106.2 IP) in 17 games with Tucson and a 5-6 record with a 4.63 ERA (41ER, 79.2 IP) in 14 games with San Diego...worked a career-high 8.0 innings with San Diego on April 24...finished the season tied for the team lead in Tucson with 9 wins... named the Pacific Coast League Pitcher of the week for 6/27-7/3.
- 2012: Began season with Triple-A New Orleans posting a 5-5 record with a 4.63 ERA (41 ER, 98.2 IP) in 16 starts...named Pacific Coast League Pitcher of the Week for May 14-20... allowed more than 2 runs in just 4 of 16 starts...promoted to Miami on July 1, split time between bullpen and starting rotation...made 16 relief appearances, going 1-1 with a 2.53 ERA...as a starter, went 2-5 with a 3.67 ERA.
- 2013: Started the season with Miami...went 1-5 with a 5.18 ERA (28 ER, 48.2 IP) recording 31 strikeouts and 15 walks in 13 games (7 starts)...was claimed off waivers by Houston on June 9...split rest of season between Houston and Triple-A Oklahoma City...posted a 0-0 record with a 7.11 ERA (5 ER, 6.1 IP) in 4 games with Houston...finished the season with a 3-1 record with a 4.71 ERA (26 ER, 49.2 IP) in 19 games (7 starts) with OKC.
- 2014: Finished the 2014 season with a 1-1 record and 3.94 ERA (13 ER, 29.2 IP) in 11 games (3 starts) with the Angels and Yankees.
- 2015: Was 2-5 with a 4.23 ERA (21 ER, 44.2 IP) in 8 starts with Seibu in the Japan Pacific League.
 2016: Combined to go 4-0 with 2 saves and a 3.77 ERA (62.0 IP, 26 ER) in 19 games (8 GS) with Seattle and Pittsburgh...started year with Toronto organization and was 7-2, 1.71 in 14 GS with Triple-A Buffalo...traded to Seattle June 22, and was 3-0, with 1 save and a 4.50 ERA in 11 games (8 GS)...recorded first MLB save July 23 at Toronto...traded to Pittsburgh on Sept. 13 and made 8 relief appearances (1-0, 0.75 with 1 save).
- **2017:** Was 5-2 with 1 save and a 4.50 ERA (34 ER, 68.0 IP) in 50 games with the Pirates...his 50 relief appearances were a career high...notched 3rd career save May 2 at Cincinnati... placed on disabled list for first time in his career Aug. 18-31 with a left quad strain.
- **POSTSEASON EXPERIENCE: None.**

LEBLANC'S PLAYING RECORD

YEAR	CLUB	W-L	ERA	G	GS	CG	SH0	SV	IP	Н	R	ER	HR	HBP	BB	S0	WP	BK
2006	Eugene	1-0	4.29	7	3	0	0	0	21.0	19	10	10	0	0	6	20	1	0
	Fort Wayne	4-1	2.20	7	7	0	0	0	32.2	31	8	8	1	1	10	27	0	0
2007	Lake Elsinore	6-5	2.64	16	16	0	0	0	92.0	72	32	27	5	1	17	90	7	0
	San Antonio	7-3	3.45	12	11	0	0	0	57.1	48	22	22	8	0	19	55	1	0
2008	Portland	11-9	5.32	26	25	0	0	0	138.2	136	85	82	21	7	42	139	2	0
	SAN DIEGO	1-3	8.02	5	4	0	0	0	21.1	29	19	19	7	0	15	14	0	0
2009	Portland	4-9	3.87	24	20	0	0	0	121.0	109	54	52	15	2	31	95	9	0
	SAN DIEGO	3-1	3.69	9	9	0	0	0	46.1	35	19	19	6	4	19	30	0	0
2010	Portland	0-1	7.20	2	2	0	0	0	10.0	13	8	8	1	0	1	15	0	0
	SAN DIEGO	8-12	4.25	26	25	0	0	0	146.0	157	69	69	24	2	51	110	2	0
2011	Tucson	9-1	4.30	17	17	0	0	0	106.2	108	54	51	8	1	28	92	1	0
	SAN DIEGO	5-6	4.63	14	14	0	0	0	79.2	84	42	41	7	1	28	51	1	1
2012	New Orleans	5-5	3.74	16	16	0	0	0	98.2	91	43	41	10	1	20	91	5	0
	MIAMI	2-5	3.67	25	9	0	0	0	68.2	71	30	28	7	1	19	43	1	0
2013	Oklahoma City	3-1	4.71	19	7	0	0	1	49.2	55	26	26	5	0	16	47	5	0
	MIAMI	1-5	5.18	13	7	0	0	0	48.2	63	30	28	6	2	15	31	0	0
	HOUSTON	0-0	7.11	4	0	0	0	0	6.1	9	10	5	1	1	5	2	0	0
2014	Salt Lake	10-4	4.43	22	22	1	0	0	128.0	143	68	63	11	4	42	119	1	0
	NEW YORK-AL	0-0	18.00	1	0	0	0	0	1.0	2	2	2	0	1	1	0	0	0
	LOS ANGELES-	AL 1-1	3.45	10	3	0	0	0	28.6	25	11	11	2	1	6	21	1	0
2015	Seibu	2-5	4.23	8	8	1	0	0	44.2	43	26	21	6	2	18	26	3	0
2016	Buffalo	7-2	1.71	14	14	0	0	0	89.2	84	20	17	3	3	21	85	2	1
	SEATTLE	3-0	4.50	11	8	0	0	1	50.0	52	27	25	14	0	9	41	0	0
	PITTSBURGH	1-0	0.75	8	0	0	0	1	12.0	7	3	1	0	0	2	10	0	0
2017	PITTSBURGH	5-2	4.50	50	0	0	0	1	68.0	64	35	34	10	1	17	54	2	0
2018	SEATTLE	9-5	3.72	32	27	0	0	0	162.0	151	74	67	24	3	40	130	1_	0
Minor	Lg. Totals	67-41	3.87	182	160	1	0	1	945.1	909	430	407	88	20	253	875	34	11
Japan	Totals	2-5	4.23	8	8	1_	0	0	44.2	43	26	21	6	2	18	26	3	0
AL Tota	als	13-6	3.99	58	38	0	0	1	248.0	239	124	110	41	6	61	194	2	0
NL Tota		26-34	4.38	150	68	0	0	2	490.2	510	247	239	67	11	166	343	6	1_
ML To	tals	39-40	4.25	208	106	0	0	3	738.2	749	371	349	108	17	227	537	8	1

LEBLANC'S CAREER TRANSACTIONS

- Selected by Tampa Bay in 36th round of the 2003 First Year Player draft, but did not sign.
- —Selected by San Diego in the 2nd round of the 2006 First Year Player draft; signed by San Diego Scout Bob Filotei.
- -Acquired by Florida from San Diego, in exchange for John Baker (c), Nov. 22, 2011.
- -Claimed off waivers by Houston from Miami, June 8, 2013.
- -Declined outright assignment and became free agent, Oct. 1, 2013.
- -Signed as a minor league free agent with Los Angeles-AL, Nov. 11, 2013.
- -Claimed off waivers by New York-AL from Los Angeles-AL, June 3, 2014.
- -Declined outright assignment and became free agent, June 15, 2014.
- -Signed by Los Angeles-AL as a minor league free agent. June 17, 2014.
- -Signed by Seibu Lions (Japan) as free agent, Dec. 12, 2014.
- -Signed by Toronto as minor league free agent, Dec. 18, 2015.
- -Acquired by Seattle from Toronto for a PTBNL, June 22, 2016.
- -Acquired by Pittsburgh from Seattle for a PTBNL, Sept. 13, 2016.
- -Signed as a minor league free agent by New York-AL, Jan. 17, 2018.
- -Released by New York-AL, March 22, 2018.
- -Signed as a free agent by Seattle, March 25, 2018.

MARINERS NO-HITTERS

During the 42 years of Mariners baseball, there have been five individual no-hitters (1 perfect game) and 1 combined no-hitter (6/8/12 vs. LAD)...listed below is the information on the Mariners five individual no-hitters:

Pitcher Randy Johnson Chris Bosio Félix Hernández* Hisashi Iwakuma	Date 6/2/90 4/22/93 8/15/12 8/12/15	Opp. vs. DET vs. BOS vs. TB vs. BAL	Score 2-0 7-0 1-0 3-0	9.0 9.0 9.0 9.0	H 0 0 0 0 0	R 0 0 0 0	ER 0 0 0 0	BB 6 2 0 3	SO 8 4 12 7
Hisashi Iwakuma James Paxton * Perfect Game	8/12/15 5/8/18	vs. BAL at TOR	3-0 5-0	9.0 9.0	0	0	0	3	7 7



SHED LONG (39)

POSITION: Second Baseman

AGE: 23, turns 24 on Aug. 22

BATS: Left THROWS: Right HEIGHT: 5-8 WEIGHT: 184

ML SERVICE: None

CONTRACT STATUS: Signed through 2019

ACQUIRED: In trade with New York-AL in exchange for Josh

Stowers (of) on Jan. 21, 2019.

2018:

- Totals Hit .261 (118x452) with 75 runs, 22 doubles, 5 triples, 12 home runs, 56 RBI, 57 walks, 19 stolen bases and a .353 on-base percentage in 126 games with Double-A Pensacola.
- **Hey Now** Named to the Mid-Season Southern League All-Star team...also named to the Arizona Fall League Fall Star team after appearing in 19 games with Scottsdale.
- Leader Was T4th in the Southern League in runs scored...led Pensacola in games, atbats, runs, hits, doubles, triples, total bases and walks while tying for the club lead in steals.
- He Can Pick It Led Southern League second basemen in fielding percentage (.971).
- Ranking Enters the 2019 season ranked by MLB.com as the Mariners 8th-best prospect.
 PERSONAL: Shedric Bernard Long...resides in Talladega, AL...graduated from Jacksonville (AL) High School in 2013.
- 2013: After being selected by the Reds in the 12th round of the June Draft out of Jacksonville (AL) High School, made his pro debut in 24 appearances with the AZL Reds...made 14 starts at catcher.
- **2014:** With Rookie League Billings, made 22 starts at catcher...hit .172 (15x87) in 29 games. **2015:** Converted to a second baseman with Single-A Dayton, where he hit .283 (43x152) with 15 extra-base hits (7 2B, 2 3B, 6 HR) in 42 games...also appeared in 1 game at shortstop.
- 2016: Appeared with both Single-A Dayton and High-A Daytona, combining to bat .293 (140x478) with 30 doubles, 15 home runs, 75 RBI and 21 stolen bases...was the Reds Minor League Hitter of the Year and an MiLB.com Organization All-Star...among Reds minor leaguers, ranked 2nd in RBI, 3rd in home runs and 9th in batting...named Reds Minor League Player of the Month for August...Florida State League Batter of the Week for Aug. 1-6...while with Dayton, from June 15-July 11, reached base safely in 22 consecutive games, batting .354 (28x79) with a .457 on-base percentage...following the season, was ranked by Baseball America as the 16th-best prospect in the Reds minor league system.
- 2017: Split the season between High-A Daytona and Double-A Pensacola, batting a combined .281 (109x388) with 22 doubles, 16 home runs, 50 RBI and 9 stolen bases in 104 games...following the year, rated by the managers as the best defensive second baseman in the Florida State League...began the season with Daytona, where he was a Florida State League All-Star, Minor League Baseball's FSL Player of the Month for May and FSL Player of the Week for May 22-28...promoted to Pensacola on June 22...on the DL Aug. 6-28, with a bone bruise in his right wrist...added to the 40-man roster Nov. 20. POSTSEASON EXPERIENCE: None.

LONG'S PLAYING RECORD

YEAR	CLUB	AVG	G	AB	R	Н	TB	2B	3B	HR	RBI	SH	SF	HB	BB	S0	SB	CS	SLG	OBP
2013	AZL Reds	.256	24	78	9	20	25	2	0	1	8	1	0	1	8	17	1	1	.321	.333
2014	Billings	.172	29	87	6	15	18	3	0	0	6	1	0	0	5	18	2	1	.207	.217
2015	Dayton	.283	42	152	22	43	72	7	2	6	16	2	0	1	18	31	2	3	.474	.363
2016	Dayton	.281	94	335	47	94	153	24	1	11	45	4	1	5	44	85	16	3	.457	.371
	Daytona	.322	38	143	22	46	72	6	4	4	30	0	3	3	10	35	5	1	.503	.371
2017	Daytona	.312	62	247	37	77	134	16	1	13	36	0	3	2	27	63	6	3	.543	.380
	Pensacola	.227	42	141	13	32	51	6	2	3	14	0	0	0	19	31	3	1	.362	.319
2018	Pensacola	.261	126	452	75	118	167	22	5	12	56	4	1	8	57	123	19	6	.412	.353
Minor	Lg Totals	.272	457	1635	231	445	0	86	15	50	211	12	8	20	188	403	54	19	.435	.353

LONG'S CAREER TRANSACTIONS

- Selected by Cincinnati in the 12th round of the 2013 MLB First-Year Player Draft...signed by Reds scout Ben Jones.
- Acquired by Seattle from New York-AL in exchange for Josh Stowers (of) on Jan. 21, 2019.



DYLAN MOORE (25)

POSITION: Infielder

AGE: 26, turns 27 on Aug. 2 BORN: 8-2-92 in Yorba Linda, CA BATS: Right THROWS: Right HEIGHT: 6-0 WEIGHT: 185

ML SERVICE: None

CONTRACT STATUS: Signed through 2019

ACQUIRED: Selected as a free agent on Nov. 9, 2018.

2018:

- The Totals Split the season between Double-A Biloxi (24 G) and Triple-A Colorado Springs (97 G), combining to hit .299 (122x408) with 70 runs, 31 doubles, 9 triples, 14 home runs, 58 RBI, 35 walks and 23 stolen bases in 121 games.
- Movin' Released by Atlanta, March 30...signed a minor league contract with Milwaukee, April 2.
- Fast Start Opened the season with Biloxi and reached base safely in 22 of 24 games, batting .373 (31x83) with 12 runs, 7 doubles, 3 triples, 3 home runs, 18 RBI and 6 steals.
- Moving On Up Promoted to Triple-A Colorado Springs on May 10 and spent the remainder of the season with the Sky Sox...in 97 games, hit .280 (91x325) with 58 runs, 24 doubles, 6 triples, 11 home runs, 40 RBI, 28 walks and 17 stolen bases.
- Starring Role Named to the PCL All-Star team...went 0-for-1 with 1 run and 1 walk.
- Leaderboard Among PCL leaders, ranked T12th in triples and T14th in stolen bases.
- PERSONAL: Dylan Moore...resides in Yorba Linda, CA...graduated from El Dorado (CA) High School, where he hit .446 as a senior...after leading Cypress College (CA) to the CCCAA State Championship as a sophomore, transferred to the University of Central Florida...posted a .323/.401/.471 slash line in 112 career games over 2 seasons at UCF.
- 2015: Northwest League All-Star...spent most of the year with Short-Season-A Spokane, where he hit .254 (58x228) with 27 extra-base hits (19 2B, 1 3B, 7 HR), 35 RBI and a .364 on-base percentage...appeared defensively at each infield position...promoted to Single-A Hickory on Sept. 4 and appeared in all 6 Crawdads postseason games.
- 2016: Split the season across 2 organizations and 3 clubs after being acquired by Atlanta from Texas in a 3-team deal on Aug. 24...combined to hit .269 (121x449) with 29 doubles, 14 home runs and 63 RBI between Single-A Hickory and High-A High Desert (TEX) and High-A Carolina (ATL)...posted a .304/.384/.539 slash line in 62 games across three levels in the 2nd half...had back-to-back 4-hit games, Aug. 6-7, incuding going 4-for-5 with 2 homer and 5 RBI on Aug. 7 vs. Rancho Cucamonga...appeared in 11 games with Salt River in the Arizona Fall League, and hit .317 (13x41) with 3 doubles, 2 homers and 6 RBI.

2017: In 122 games with Double-A Mississippi, collected 22 extra-base hits (15 2B, 7 HR)... his 45 walks were 7th-most among Braves minor leaguers.

POSTSEASON EXPERIENCE: None.

MOORE'S PLAYING RECORD

YEAR	CLUB	AVG	G	AB	R	Н	TB	2B	3B	HR	RBI	SH	SF	HB	BB	S0	SB	CS	SLG	OBP
2015	Spokane	.254	65	228	38	58	100	19	1	7	35	0	1	9	31	65	13	1	.439	.364
	Hickory	.538	4	12	1	7	9	2	0	0	2	0	0	0	1	0	2	0	.750	.615
2016	Hickory	.244	101	340	55	83	134	18	3	9	45	0	3	17	54	77	37	9	.394	.372
	High Desert	.351	17	74	18	26	48	7	0	5	14	0	0	1	5	12	3	2	.649	.400
	Carolina	.343	10	35	4	12	16	4	0	0	4	0	1	1	4	6	2	0	.457	.415
2017	Mississippi	.207	122	421	49	87	123	15	0	7	42	5	4	7	45	96	10	8	.292	.291
2018	Biloxi	.373	24	83	12	31	53	7	3	3	18	0	0	1	7	16	6	1	.639	.429
	Colorado Spring	s .280	97	325	58	91	160	24	6	11	40	1	2	6	28	52	17	6	.492	.346
Minor	Lg Totals	.260	440	1518	235	395	643	96	13	42	200	6	11	42	175	324	90	27	.424	.351

MOORE'S CAREER TRANSACTIONS

- Selected by Texas in the 7th round of the 2015 MLB First-Year Player Draft...signed by Rangers scout Brett Campbell.
- Acquired by Atlanta from Texas as part of a 3-team trade on Aug. 24, 2016...the Braves also received Matt Foley (c) from Miami...the Marlins acquired Jeff Francoeur (of) and cash considerations from Atlanta...Texas acquired International Slot Money from Atlanta and International Slot Money from Miami.
- Signed by Milwaukee as a minor league free agent on April 2, 2018.
- Signed by Seattle as a free agent on Nov. 9, 2018.



OMAR NARVÁEZ (22)

POSITION: Catcher

AGE: 27 BORN: 2-10-92 in Maracay, Venezuela

BATS: Left THROWS: Right HEIGHT: 5-11 WEIGHT: 220

ML SERVICE: 2 years, 89 days

CONTRACT STATUS: Signed through 2019

ACQUIRED: In trade from Chicago-AL in exchange for Alex Colomé

(rhp) on Nov. 30, 2018.

PRONUNCIATION: Narváez (nar-VIE-ez)

THOROTORIA TON: Narvacz (nar VIE c.

2018:

- The Totals Hit .275 (77x280) with 30 runs, 14 doubles, 1 triple, 9 home runs, 30 RBI, 38 walks and a .366 onbase percentage in 97 games with the White Sox.
- The Details Spent his 2nd consecutive full season with the White Sox...
 named to his 2nd career Opening Day roster...made his season debut in Chicago-AL's home opener, April 5 vs. Detroit.

NARVÁEZ'S CAREER HIGHS

MOST HITS: 3 — 4 times, last: 7/29/18 vs. TOR w/CWS MOST HOME RUNS:

1 — 12 times, last: 9/20/18 at CLE w/CWS

MOST RBI: 3 — 3 times,
last: 7/13/18 vs. KC w/CWS

MOST STOLEN BASES: None

LONGEST HITTING STREAK:
8 — 3 times, last: 7/5-24/18 w/CWS

CAREER GRAND SLAMS: None

- Heating Up From June 7 through the end of the regular season, hit .323 (62x192)...his .323 average over this span was 3rd-best in the American League/9th-best in the Majors (min. 200 PA), trailing only Mookie Betts-BOS (.339/114x336) and J.D. Martinez-BOS (.339/116x342) in the AL.
- Summer Wind In June and July, combined to hit .379 (36x95), the top average in the Majors among players with at least 100 plate appearances over that span.
- All Right Hit .297 (70x236) with all 9 of his home runs coming vs. right-handed pitchers.
- Streaking Matched his career-high with an 8-game hitting streak, July 5-24...over this span, hit .481 (13x27) with 2 home runs and 7 RBI...had 5 multi-hit games in this stretch.
- Heroics Connected on a game-tying, solo home run in the 4th inning and a gamewinning, RBI-single in the 5th inning of the White Sox 7-6 win on Aug. 19 vs. Kansas City.
- Multi-Hit Madness Had two mulit-hit game streaks of at least 3 games each: June 7-15 (4 G) and Aug. 24-27 (3 G).
- Homer Happy Homered 3 times in a span of 4 games, Sept. 14-20.
- PERSONAL: Omar David Narváez Beltrán...resides in Doral, FL, with wife, Yisa, and son, Omar Jesus...graduated from Instituto Escuela (Maracay, VZ) in 2008.
- CAREER: Since making his Major League debut in 2016, has a .366 on-base percentage, which ranks 3rd among primary catchers over than span (min. 700 PA), behind Buster Posey (.374) and Francisco Cervelli (.368)...signed by Tampa Bay as a non-drafted free agent on July 4, 2008...made his Major League debut on July 17 at Los Angeles-AL and doubled off Jered Weaver in the 3rd inning for his first big league hit.
- 2009: Appeared in 47 games with the VSL Rays, batting .315 (52x165), which ranked 10th-best in the league...threw out 51.6% (16x31) of attempted basestealers.
- 2010: For the 2nd season in a row, hit at least .300 for the VSL Rays...in 46 games, hit .308 (44x143) with a .420 on-base percentage...threw out 52.5% (21x40) of attempted basestealers...committed only 1 error.
- 2011: Spent the season with the GCL Rays, where he hit .221 (31x140) with 11 runs, 4 doubles and 15 RBI in 47 games...appeared defensively at catcher (29 G), 1st base (15 G) and left field (1 G)...threw out 60.0% (15x25) of attempted basestealers...had a .997 fielding percentage (1 error, 324 total chances).
- 2012: In 43 games with Rookie Princeton, hit .305 (46x151) with 24 runs, 7 doubles, 1 triple, 1 home run and 16 RBI...committed only 2 errors and threw out 45.5% (10x22) of attempted basestealers.
- 2013: Earned his first invite to Major League Spring Training...hit .267 (40x150) in 39 games with Single-A Hudson Valley...had a .992 fielding percentage (2 errors, 239 total chances)... threw out 50.0% (10x20) of would-be basestealers...10-game hitting streak, June 24-July 19, including 5 straight multi-hit games.

NARVÁEZ (continued)

- 2014: After being selected by the White Sox in the minor league phase of the Rule 5 Draft, split the season between Single-A Kannapolis and High-A Winston-Salem...combined to bat .285 (76x267) with 2 home runs and 36 RBI...started the season with Kannapolis, where he hit .291 (37x127) in 38 games...promoted to Winston-Salem on June 19 and went on to hit .279 (39x140) with 2 home runs in 47 games with the Dash.
- 2015: Named to the Carolina League Mid-Season and Postseason All-Star Teams...spent the entire season with High-A Winston-Salem, leading the club in batting (.274) and on-base percentage (.352)...compiled a .299/.361/.353 slash line in 52 1st-half games...hit .349 (22x63) in June...had hitting streaks of 9, 7 and 6 games...collected 4 hits twice... appeared in 13 games with Margarita of the Venezuelan Winter League.
- 2016: Earned his first action in the Major Leagues with the White Sox...hit .267 (27x101) with 13 runs, 4 doubles, 1 home run and 10 RBI in 34 games with Chicago-AL...selected from Triple-A Charlotte on July 6...made his Major League debut as the starting catcher on July 17 at Los Angeles-AL; doubled off Jered Weaver in the 3rd inning for his first Major League hit...hit safely in each of his first 8 career games, the 2nd-longest streak to open a career in White Sox history since at least 1913 (STATS LLC)...belted his first Major League home run on Sept. 30 vs. Minnesota, a solo homer off Pat Dean...made 30 starts at catcher for the White Sox...posted a 3.71 catcher ERA (111 ER, 269.0 IP)...opened the season with Double-A Birmingham, appearing in 13 games...promoted to Triple-A Charlotte on April 26 and hit safely in 7 of his last 8 games with the Knights before being selected by Chicago-AL.
- 2017: Spent the entire season with the White Sox, making 90 appearances and 75 starts at catcher...named to his first Opening Day roster and made the start on Opening Day, April 4 vs. Detroit...in the 1st half, posted a slash line of .257/.344/.279, compared to .299/.406/.410 following the All-Star Break...hit .333 (12x36) in July and .317 (13x41) in September...over his last 17 games, spanning Aug. 26-Sept. 27, hit .340 (16x47) with 3 doubles, 1 home run, 1 RBI, 7 walks and a .436 on-base percentage...drew a walk in a career-high 6 consecutive games, Aug. 10-18 (later matched)...recorded a career-best 3 hits on June 3 at Detroit (later matched).

POSTSEASON EXPERIENCE: None.

NARVÁEZ'S PLAYING RECORD

YEAR	CLUB	AVG	G	AB	R	Н	TB	2B	3B	HR	RBI	SH	SF H	IB	ВВ	S0	SB	CS	SLG	OBP
2009	VSL Rays	.315	47	165	23	52	65	7	3	0	27	2	1	2	19	13	4	4	.394	.390
2010	VSL Rays	.308	46	143	29	44	53	4	1	1	20	1	2	2	27	11	3	0	.371	.420
2011	GCL Rays	.221	47	140	11	31	35	4	0	0	15	1	1	1	16	16	1	1	.250	.304
2012	Princeton	.305	43	151	24	46	58	7	1	1	16	2	1	2	17	19	4	2	.384	.380
2013	Hudson Valley	.267	39	150	13	40	50	6	2	0	13	1	1	2	8	21	0	2	.333	.311
2014	Kannapolis	.291	38	127	7	37	40	3	0	0	20	0	5	1	9	11	0	0	.315	.331
	Winston-Salem	.279	47	140	18	39	53	8	0	2	16	1	4	2	27	21	3	2	.379	.393
2015	Winston-Salem	.274	98	339	38	93	106	10	0	1	27	1	3	2	40	31	1	0	.313	.352
2016	Birmingham	.222	13	45	4	10	12	2	0	0	5	0	0	0	4	8	0	0	.267	.286
	Charlotte	.245	41	143	14	35	47	6	0	2	11	2	1	1	9	17	0	0	.329	.292
	CHICAGO-AL	.267	34	101	13	27	34	4	0	1	10	0	2	0	14	14	0	0	.337	.350
2017	CHICAGO-AL	.277	90	253	23	70	86	10	0	2	14	3	0	1	38	45	0	0	.340	.373
2018	CHICAGO-AL	.275	97	280	30	77	120	14	1	9	30	2	0	2	38	65	0	2	.429	.366
Minor	Lg Totals	.277	459	1543	181	427	519	57	7	7	170	11	19	15	176	168	16	11	.336	.353
ML To	tals	.274	221	634	66	174	240	28	1	12	54	5	2	3	90	124	0	2	.379	.366

NARVÁEZ'S CAREER TRANSACTIONS

- Signed by Tampa Bay as a non-drafted free agent on July 4, 2008...signed by Rays scout Ronnie Blanco.
- Selected by Chicago-AL in the minor league phase of the Rule 5 Draft on Dec. 12, 2013.
- Acquired by Seattle from Chicago-AL in exchange for Alex Colomé on Nov. 30, 2018.

MARINERS CARE

Mariners Care, the Seattle Mariners non-profit foundation, and its corporate partners, helped provide \$1.4 million for a variety of charitable programs throughout the Northwest in 2018. Since 1991, when Mariners Care was established, the nonprofit has helped raise over \$26 million to benefit primarily youth-oriented community service programs.



KRISTOPHER NEGRÓN (45)

POSITION: Infielder/Outfielder

AGE: 33 BORN: 2-1-86 in Willingboro, NJ

BATS: Right THROWS: Right HEIGHT: 6-0 WEIGHT: 182

ML SERVICE: 1 year, 96 days

CONTRACT STATUS: Signed thru 2019

ACQUIRED: Acquired from Arizona Aug. 30, 2018 in exchange for

cash considerations.

PRONUNCIATION: Negrón (nay-GROWN)

2018:

- The Totals Hit .219 (7x32) with 6 runs, 1 home run, 4 RBI, 1 walk and 2 stolen bases in 20 games with the Diamondbacks (2 G) and Mariners (18 G).
- Mariners Totals Appeared in 18 games with the Mariners, batting .207 (6x29) with 6 runs, 1 home run, 3 RBI, 1 walk and 2 stolen bases.
- Join the Club Acquired by Seattle from Arizona in exchange for cash considerations on Aug. 30.

NEGRÓN'S CAREER HIGHS

MOST HITS: 4 — 8/15/14 at COL w/CIN MOST HOME RUNS: 1 — 7 times; last: 9/15/18 at LAA

MOST RBI: 3 — 7/13/14 vs. PIT w/CIN MOST STOLEN BASES:

1 — 9 times; last: 9/30/18 vs. TEX LONGEST HITTING STREAK: 3 — 9/26 – 9/28/14 w/CIN CAREER GRAND SLAMS: None

- **Getting Defensive** Appeared defensively at 5 different positions: 3rd base (4 GS), left field, (4 G, 2 GS), right field (2 GS), 2nd base (2 G, 1 GS) and shortstop (2 G).
- Big Night Went 3-for-4 with 2 runs, 1 home run and 2 RBI on Sept. 15 at the Angels.
- Minor Details Spent most of the season with Triple-A Reno (ARI), batting .283 (105x371) with 71 runs, 17 doubles, 5 triples, 15 home runs, 45 RBI, 43 walks and 10 steals in 118 games.

PERSONAL: Kristopher David Negrón...married to Allison...resides in Napa, CA...graduated from Vanden HS (CA)...during his college career with Consumnes River College, was named the California Community College Baseball Conference MVP in 2007.

CAREER: Selected by Boston in 7th round of the 2006 June Draft...made his Major League debut with the Reds on June 7, 2012 vs. Pittsburgh...has appeared in parts of 5 Major League seasons with Cincinnati (2012, 2014-15), Arizona (2017-18) and Seattle (2018-c), ...has started in the Majors at every position except pitcher and catcher.

2006: Began his pro career with the GCL Red Sox, where he appeared in 41 games... transferred to Single-A Lowell on Aug. 26, going 11-for-28 (.393) in 9 games.

2007: Started the season in Single-A Greenville, batting .226 (91x403) with 61 runs, 11 doubles, 4 triples and 3 home runs in 112 games...appeared in 3 games with Single-A Lancaster...finished the season with 31 steals, 2nd-most among Red Sox minor leaguers.

2008: Appeared with three clubs in the Red Sox organization: Single-A Greenville (92 G), AA Portland (4 G) and Single-A Lancaster (33 G)...ranked among Red Sox minor league leaders in games (129, 2nd), triples (8, T2nd), steals (31, 3rd) and runs (73, 10th).

2009: Began the season in the Boston organization before being traded to Cincinnati on Aug. 14...between Single-A Salem (BOS), Single-A Sarasota (CIN) and Double-A Carolina (CIN), hit a combined .259 (126x560) with 19 doubles, 4 triples, 6 home runs and 41 RBI.

2010: Spent the majority of the season with Double-A Carolina, but made 7 appearances in two stints with Triple-A Louisville...combined to hit. 269 (132x491) with 20 doubles, 6 triples, 11 home runs, 41 RBI and 35 stolen bases (2nd among all Reds minor leaguers).

2011: Spent season at Triple-A Louisville, batting .216 (90x417) with 16 doubles, 4 triples, 9 home runs, 45 RBI and 11 steals in 123 games...ranked 2nd on the club in games played.

- 2012: Made his big league debut with Cincinnati on June 7 vs. Pittsburgh as a pinch-runner, appearing in 4 games from June 6-17 and hitting .250 (1x4) with 2 runs...spent rest of the season with Triple-A Louisville, where he hit .218 (62x284) with 13 doubles, 2 triples, 6 home runs, 20 RBI in 74 games before suffering a season-ending knee injury on July 5.
- 2013: Spent season at Triple-A Louisville, appearing at shortstop, third base, left field, right field, second base, first base and center field...hit .225 (75x334) with 14 doubles, 1 triple, 5 home runs, 30 RBI and 11 stolen bases in 116 games.

NEGRÓN (continued)

- 2014: Appeared in a career-high 49 games at the Major League level after being recalled from Triple-A Louisville July 10...hit .271 (39x144) with 10 doubles, 1 triple, 6 home runs and 17 RBI with Cincinnati...began the season in Louisville, appearing in 75 games and batting .269 (59x219) with 15 doubles, 3 triples, 3 home runs and 25 RBI...made his only pro pitching appearance May 27 vs. Triple-A Scranton/W-B, tossing a scoreless inning.
- 2015: Made the Reds Opening Day roster...split time between Triple-A Louisville and the Reds, appearing in 102 games with the two teams...made starts at every position for the Reds except for pitcher and catcher...hit .140 (13x93) with the Reds...at Triple-A Louisville, hit .216 (44x204) with 5 doubles, 1 triple, 4 home runs and 15 RBI in 59 games.
- 2016: Signed by Chicago-NL as a minor league free agent on Jan. 15...non-roster invitee to Spring Training...spent the entire season with Triple-A lowa, hitting .256 (96x375) with 20 doubles, 4 triples, 9 home runs, 46 RBI and 23 steals in 117 games.
- 2017: Hit .160 with 1 double and 1 RBI in 14 games with Arizona...selected from Triple-A Reno on Sept. 1...in 120 games with Triple-A Reno, hit .300 (116x387) with 17 doubles, 11 triples. 13 homers and 64 RBI.
- POSTSEASON EXPERIENCE: Named to Arizona's 2017 Wild Card and NLDS roster but did not play.

NEGRÓN'S PLAYING RECORD

YEAR	CLUB	AVG	G	AB	R	Н	TB	2B	3B	HR	RBI	SH	SF	НВ	ВВ	S0	SB	CS	SLG	OBP
2006	Lowell	.393	9	28	8	11	15	2	1	0	5	2	0	1	4	2	5	1	.536	.485
	GCL Red Sox	.261	41	142	19	37	53	6	2	2	16	3	0	5	12	20	10	0	.373	.340
2007	Lancaster	.182	3	11	3	2	2	0	0	0	0	0	0	2	0	2	2	0	.182	.308
	Greenville	.226	112	403	61	91	119	11	4	3	29	5	0	13	46	97	29	7	.295	.325
2008	Portland	.143	4	7	0	1	2	1	0	0	0	1	0	0	1	2	0	0	.286	.250
	Lancaster	.328	33	116	23	38	73	8	3	7	19	1	3	6	5	25	6	1	.629	.377
	Greenville	.244	92	311	50	76	104	15	5	1	27	6	4	10	31	48	25	5	.334	.329
2009	Carolina	.241	15	54	11	13	21	2	0	2	5	1	0	4	8	7	4	1	.389	.379
	Salem	.264	111	409	69	108	142	17	4	3	34	6	2	8	39	83	20	3	.347	.338
	Sarasota	.208	8	24	6	5	8	0	0	1	2	0	0	0	5	8	3	1	.333	.345
2010	Louisville	.190	7	21	1	4	5	1	0	0	0	0	0	0	0	6	1	0	.238	.190
	Carolina	.272	120	470	79	128	192	19	6	11	41	7	3	16	51	97	34	9	.409	.361
2011	Louisville	.216	123	417	54	90	141	16	4	9	45	11	5	10	22	102	11	1	.338	.269
2012	CINCINNATI	.250	4	4	2	1	1	0	0	0	0	0	0	0	1	2	0	0	.250	.400
	Louisville	.218	74	284	34	62	97	13	2	6	20	5	2	6	22	77	17	3	.342	.287
2013	Louisville	.225	116	334	31	75	106	14	1	5	30	6	4	9	26	93	11	3	.317	.295
2014	CINCINNATI	.271	49	144	19	39	69	10	1	6	17	1	0	1	12	40	5	0	.479	.331
	Louisville	.269	75	219	33	59	89	15	3	3	25	2	0	5	14	54	9	2	.406	.328
2015	CINCINNATI	.140	43	93	5	13	15	2	0	0	2	2	0	3	9	23	2	0	.161	.238
	Louisville	.216	59	204	13	44	63	5	1	4	15	5	2	4	15	47	3	1	.309	.280
2016	lowa	.256	117	375	47	96	151	20	4	9	46	7	6	11	20	90	23	6	.403	.308
2017	ARIZONA	.160	14	25	3	4	5	1	0	0	1	1	0	1	4	7	0	0	.200	.300
	Reno	.300	120	387	70	116	194	17	11	13	64	5	3	7	35	88	13	3	.501	.366
2018	ARIZONA	.333	2	3	0	1	1	0	0	0	.1	0	0	0	0	0	0	0	.333	.333
	Reno	.283	118	371	71	105	177	17	5	15	45		2	8	43	121	10	3	.477	.368
	SEATTLE	.207	18	29	6	6	9	0	0	1	3	0	0	0	1	9	2	0	.310	.233
	Lg Totals	.253	1357		683	1161	1754	199	56	94	468	74	36	125	399	1069	236	50	.382	.327
ML To	tais	.215	130	298	35	64	100	13	1_	7	24	4	0	5	27	81	9	0	.336	.291

MLB Rehab Assignment

NEGRÓN'S CAREER TRANSACTIONS

- Selected by Boston in 7th round of 2006 MLB First-Year Player Draft on June 9, 2006.
- Acquired by Cincinnati from Boston for Álex González (inf) and cash considerations on Aug. 14, 2009.
- On 15-day disabled list, July 10-Aug. 31, 2012 with torn right ACL...transferred to 60-day disabled list on Aug. 31, 2012 end of season.
- On the 7-day disabled list, July 24-31, 2015 with a strained left shoulder.
- On the 60-day disabled list, Sept.14, 2015-end of season, with a torn labrum and fractured scapula in left shoulder.
- Signed with Chicago-NL as a minor league free agent on Jan. 15, 2016.
- Signed by Arizona as a minor league free agent on Nov. 14, 2016.
- Re-signed by Arizona as a minor league free agent on Nov. 1, 2017.
- -Acquired by Seattle from Arizona in exchange for cash considerations, Aug. 30, 2018.



ZAC ROSSCUP (59)

POSITION: Left-Handed Pitcher AGE: 30, turns 31 on June 9 BATS: Right THROWS: Left

ML SERVICE: 3 years, 164 days

CONTRACT STATUS: Signed through 2019

ACQUIRED: Signed as a free agent on Dec. 20, 2018.

2018:

- The Totals In 17 relief appearances with the Dodgers, struck out 20 and walked only 4 while allowing 6 earned runs over 11.1 innings pitched (4.76 ERA).
- Tough On Lefties Held opposing batters to a .209 (9x43) average, including limiting left-handed batters to a slash line of .143/.280/.429.
- On a Roll In 10 appearances from Aug. 17-Sept. 25, struck out 14 in 7.1 scoreless innings while allowing 3 hits and issuing 2 walks.

ROSSCUP's CAREER HIGHS

HEIGHT: 6-2

BORN: 6-9-88 in Clackamas, OR

WEIGHT: 225

MOST STRIKEOUTS: 3 — 10 times, last: 9/10/18 at CIN w/LAD LOW-HIT GAME: None LONGEST WINNING STREAK: 2 — 9/23/14-4/18/15 w/CHC LONGEST LOSING STREAK: 1 — 2 times, last: 8/10/18-active MOST INNINGS: 2.0 — 3 times, last: 8/17/18 at SEA w/LAD

- On the Move Claimed off waivers by the Dodgers from the Rockies on July 11.
- On the Shelf Made three trips to the DL: March 29-July 11 (blister on left middle finger), July 25-Aug. 4 (left middle finger inflammation) and Aug. 20-Sept. 1 (left calf strain).
- On the Mend Made rehab appearances with Triple-A Albuquerque (COL), High-A Rancho Cucamonga (LAD) and Triple-A Oklahoma City (LAD).
- PERSONAL: Zachary M. Rosscup...resides in Scottsdale, AZ, with wife, Mindyann, and son, Zaden...attended Chemeketa Community College (Salem, OR) for 2 years before being drafted.
- CAREER: Selected by Tampa Bay in the 28th round of the 2009 MLB Draft out of Chemeketa Community College (Salem, OR)...acquired by the Cubs from the Rays in an 8-player deal on Jan. 8, 2011...dealt from the Cubs to the Rockies on June 26, 2017...has appeared in parts of 5 Major League seasons with the Cubs (2013-15, 2017), Rockies (2017) and Dodgers (2018)...made his big league debut with the Cubs on Sept. 3, 2013 vs. Miami.
- 2009: Made his pro debut with Rookie League Princeton, going 3-4 with a 2.68 ERA (12 ER, 40.1 IP) with 27 strikeouts and 6 walks in 10 games (9 starts)...did not allow a home run.
- 2010: Began the year with the GCL Rays, logging a 1.04 ERA (1 ER, 8.2 IP) in 3 games (1 start)...promoted to Single-A Hudson Valley on July 17 and compiled a record of 3-1 with 1 save and a 3.03 ERA (12 ER, 35.2 IP) with 35 strikeouts and 7 walks in 9 games (7 starts).
- 2011: Joined the Cubs after being acquired from the Rays in an 8-player deal on Jan. 8... was 4-2 with a 2.54 ERA (14 ER, 49.2 IP) with 50 strikeouts and 19 walks in 11 games (9 starts) with Single-A Daytona...on the DL, June 23-Sept. 12, with a left shoulder sprain.
- 2012: On minor league DL (left elbow tendinitis) for first 2 months of the season...had 4 scoreless outings (9.0 IP) between AZL Cubs and Rookie League Peoria...with Double-A Tennessee, was 0-1 with a 4.84 ERA (12 ER, 22.1 IP) with 29 strikeouts and 19 walks in 11 games (1 start).
- 2013: Saw his first Major League action as a September call-up with the Cubs...did not allow a run in 9 of 10 relief appearances with the Cubs, posting a 1.35 ERA (1 ER, 6.2 IP) with 7 strikeouts and 7 walks...made his big league debut on Sept. 3 vs. Miami...began the season with Double-A Tennessee, going 2-1 with 3 saves and a 2.49 ERA (12 ER, 43.1 IP) with 66 strikeouts and 19 walks...promoted to Triple-A lowa on Aug. 9 and did not give up an earned run in 9 games while striking out 17 and walking only 6.
- 2014: Over seven stints with the Cubs, went 1-0 with a 9.45 ERA (14 ER, 13.1 IP) with 21 strikeouts and 12 walks in 18 games...earned first Major League win on Sept. 23 vs. St. Louis...recalled for the final time on Sept. 2 and posted a 3.60 ERA (2 ER, 5.0 IP) over his last 7 games...placed on the 15-day DL with left shoulder soreness on May 14 (retro to 5/10)...after a rehab assignment with Triple-A lowa, was reinstated and optioned back to lowa on June 14...spent most of the season with lowa, compiling a record of 2-0 with 4 saves and 2.10 ERA (7 ER, 30.0 IP) with 38 strikeouts and 15 walks in 29 appearances.

ROSSCUP (continued)

2015: Appeared in three stints with the Cubs, posting a record of 2-1 with a 4.39 ERA (13 ER, 26.2 IP) with 29 strikeouts and 13 walks in 33 games...did not allow a run in 23 of his 33 outings...had 6 holds...held lefties to a .158 (6x38) average against...on the 15-day DL with left shoulder inflammation, June 17-Aug. 13, when he was optioned to Triple-A lowa...including rehab outings, posted a 4.76 ERA (6 ER, 11.1 IP) with 20 strikeouts and 4 walks at lowa...also made rehab appearances with AZL Cubs and Double-A Tennessee.

2016: Missed the entire season after undergoing left shoulder debridement surgery on May 13...placed on the DL on Feb. 26 and reinstated on Nov. 7...became a free agent on Dec. 2...signed a minor league deal with an invite to Spring Training with the Cubs on Dec. 9.

2017: Began the year with Triple-A lowa, going 2-2 with a 2.60 ERA (8 ER, 27.2 IP) with 39 strikeouts and 8 walks in 17 games (1 start)...his only outing with the Cubs came on May 22 (0.2 ShO IP)...acquired by Colorado from Chicago-NL on June 26 and made 9 appearances over three stints with the Rockies, posting a 5.14 ERA (4 ER, 7.0 IP) with 10 strikeouts...did not allow a hit to a left-handed batter in the Majors (0-for-15)...in 12 games at Triple-A Albuquerque, had a 2.13 ERA (3 ER, 12.2 IP) with 15 strikeouts and 4 walks.

POSTSEASON EXPERIENCE: None.

ROSSCUP'S PLAYING RECORD

YEAR	CLUB	W-L	ERA	G	GS	CG	SH0	SV	IP	Н	R	ER	HR	НВ	BB	S0	WP	BK
2009	Princeton	3-4	2.68	10	9	0	0	0	40.1	41	20	12	0	1	6	27	4	0
2010	GCL Rays	0-0	1.04	3	1	0	0	0	8.2	5	3	1	0	1	2	6	0	0
	Hudson Valley	3-1	3.03	9	7	0	0	1	35.2	27	16	12	0	0	7	35	2	0
2011	Daytona	4-2	2.54	11	9	0	0	0	49.2	43	17	14	4	2	19	50	0	0
2012	AZL Cubs	0-0	0.00	1	0	0	0	0	1.2	0	0	0	0	0	0	4	0	0
	Peoria	2-0	0.00	3	0	0	0	0	7.1	3	0	0	0	0	0	12	0	0
	Tennessee	0-1	4.84	11	1	0	0	0	22.1	14	12	12	1	1	19	29	3	0
2013	Tennessee	2-1	2.49	37	0	0	0	3	43.1	31	12	12	2	0	19	66	3	0
	Iowa	0-1	0.00	9	0	0	0	0	7.2	5	5	0	0	0	6	17	0	0
	CHICAGO-NL	0-0	1.35	10	0	0	0	0	6.2	3	1	1	1	0	7	7	0	0
2014	Iowa	2-0	2.10	29	0	0	0	4	30.0	18	7	7	0	0	15	38	2	0
	CHICAGO-NL	1-0	9.45	18	0	0	0	0	13.1	14	14	14	2	0	12	21	0	0
2015	Iowa	0-0	4.76	11	0	0	0	0	11.1	8	7	6	1	1	4	20	2	0
	CHICAGO-NL	2-1	4.39	33	0	0	0	0	26.2	26	13	13	5	0	13	29	1	0
	AZL Cubs #	0-0	0.00	2	1	0	0	0	2.0	0	0	0	0	0	0	5	0	0
	Tennessee #	0-0	3.86	3	0	0	0	1	2.1	2	1	1	0	0	2	7	1	0
2016								11	IJURED -	- DID N	OT PITC	Н						
2017	Iowa	2-2	2.60	17	1	0	0	1	27.2	21	9	8	3	2	8	39	0	0
	CHICAGO-NL	0-0	0.00	1	0	0	0	0	0.2	0	0	0	0	0	0	0	0	0
	Albuquerque	0-0	2.13	12	0	0	0	1	12.2	8	3	3	1	0	4	15	3	0
	COLORADO	0-0	5.14	9	0	0	0	0	7.0	9	4	4	2	0	0	10	0	0
2018	Albuquerque #	0-0	1.08	10	0	0	0	0	8.1	4	2	1	0	0	3	9	1	0
	LOS ANGELES-N	VL 0-1	4.76	17	0	0	0	0	11.1	9	6	6	3	0	4	20	0	0
	Rancho Cucamong	a # 0-0	0.00	1	0	0	0	0	1.0	0	0	0	0	0	0	1	0	0
	Oklahoma City a	# 0-0	0.00	1	0	0	0	0	0.2	0	0	0	0	0	1	1	0	0
Minor	Lg Totals	18-12	2.56	180	29	0	0	11	312.2	230	114	89	12	8	115	381	21	0
ML To	tals	3-2	5.21	88	0	0	0	0	65.2	61	38	38	13	0	36	87	1_	0

MLB Rehab Assignment

ROSSCUP'S CAREER TRANSACTIONS

- Selected by Tampa Bay in the 28th round of the 2009 MLB First-Year Player Draft...
 signed by Rays scout Paul Kirsch.
- Acquired by Chicago-NL from Tampa Bay along with Matt Garza (rhp) and Fernando Perez (of) in exchange for Chris Archer (rhp), Robinson Chirinos (c), Hak-Ju Lee (inf), Sam Fuld (of) and Brandon Guyer (of) on Jan. 8, 2011.
- On 15-day disabled list, May 14 (retro to 5/10)-June 14, 2014, with left shoulder soreness...included rehab assignment with lowa.
- On 15-day disabled list, June 17-Aug. 13, 2015, with left shoulder inflammation...
 included rehab assignments with AZL Cubs, Tennessee and Iowa.
- On 60-day disabled list, Feb. 26-Nov. 7, 2016, while recovering from left shoulder debridement surgery.
- Signed with Chicago-NL as a minor league free agent on Dec. 9, 2016.
- Acquired by Colorado from Chicago-NL in exchange for Matt Carasiti (rhp) on June 26, 2017.
- Claimed off waivers by Los Angeles-NL from Colorado on July 11, 2018.
- Signed by Seattle as a free agent on Dec. 20, 2018.



NICK RUMBELOW (52)

POSITION: Right-Handed Pitcher

AGE: 27, turns 28 on Sept. 6 BORN: 9-6-91 in Bullard, TX **THROWS:** Right **BATS:** Right **HEIGHT:** 6-0

ML SERVICE: 0 years, 149 days

CONTRACT STATUS: Signed through 2019

ACQUIRED: In trade with New York-AL in exchange for minor leaguers

JP Sears (lhp) and Juan Then (rhp) on Nov. 18, 2017.

- The Totals Had a 6.11 ERA (12 ER. 17.2 IP) with 16 strikeouts and 6 walks in 13 games with Seattle.
- **Length** Tossed a career-high 3.0 innings on Aug. 22 vs. Houston.
- First Impression Fanned 1 in Mariners debut on June 14 vs. Boston.
- Riding the Shuttle Appeared in 5 stints with the Mariners: June 14-22, July 4-12, Aug. 9-11, Aug. 22-28 and Sept. 11 - end of season.

POSTSEASON EXPERIENCE: None.

RUMBELOW's CAREER HIGHS

WEIGHT: 177

MOST STRIKEOUTS:

3 - 6/19/18 at NYY LOW-HIT GAME: None

LONGEST WINNING STREAK:

1 - 8/18/15-active

LONGEST LOSING STREAK:

1 - 9/15/15

MOST INNINGS: 3.0 - 8/22/18 vs. HOU

 Minor League Report – Was 1-0 with 2 saves and a 2.04 ERA (4 ER, 17.2 IP) with 25 strikeouts in 13 games with Triple-A Tacoma...made 2 appearances with Double-A Arkansas (2.0 ShO IP)...began the season on the Tacoma DL with a brachial plexus injury; reinstated June 5.

PERSONAL: Nicholas Bruno Rumbelow...resides in Bullard, TX...played 3 seasons at LSU (2011-13)...on SEC Academic Honor Roll in 2012 & 2013...represented Wareham Gatemen in 2012 Cape Cod League All-Star Game.

2013: Pro debut with Short-A Staten Island, going 2-2 with a 2.35 ERA (6 ER, 23.0 IP) in 19 games. 2014: Between Short-A Charleston, Single-A Tampa, Double-A Trenton and Triple-A Scranton/ W-B, was 5-2 with 8 saves and a 2.62 ERA (17 ER, 58.1 IP) with 81 strikeouts in 44 games.

2015: Was 1-1 with a 4.02 ERA (7 ER. 15.2 IP) with 15 strikeouts in 17 games with the Yankees... with Triple-A Scranton/Wilkes-Barre, was 2-3 with 8 saves and a 4.27 ERA (25 ER, 52.2 IP) with 57 strikeouts...MLB debut June 23 vs. Philadelphia...first Major League win Aug. 18 vs. Minnesota.

2016: Made 1 appearance at Scranton/Wilkes-Barre prior to being placed on minor league disabled list on April 11, and undergoing "Tommy John" surgery on April 19.

2017: Was 5-1 with 6 saves and a 1.12 ERA (5 ER. 40.1 IP) in 25 relief appearances between Double-A Trenton and Triple-A Scranton/W-B...struck out 10.04 hitters per 9.0 innings (45 K, 40.1 IP)...opposing batters hit just .150 (21x140) and did not record a home run.

RUMBELOW'S PLAYING RECORD

YEAR	CLUB	W-L	ERA	G	GS	CG	SHO	SV	IP	H	R	ER	HR	HB	BB	SO	WP	BK
2013	Staten Island	2-2	2.35	19	0	0	0	7	23.0	12	13	6	1	1	5	20	2	0
2014	Charleston	0-0	0.00	8	0	0	0	5	9.0	4	0	0	0	0	4	18	6	0
	Tampa	5-1	2.39	19	0	0	0	1	26.1	20	7	7	0	1	8	29	4	0
	Trenton	0-0	3.68	7	0	0	0	1	7.1	4	4	3	0	0	1	15	1	0
	Scranton/W-Barre	e 0-1	4.11	10	0	0	0	1	15.1	17	7	7	2	0	5	19	1	0
2015	Scranton/W-Barre	2-3	4.27	37	0	0	0	8	52.2	47	28	25	4	0	13	57	6	0
	NEW YORK-AL	1-1	4.02	17	0	0	0	0	15.2	16	8	7	2	0	5	15	2	1
2016	Scranton/W-Barro	e 0-0	0.00	1	0	0	0	0	1.0	2	0	0	0	0	0	0	1	0
2017	Trenton	0-0	2.38	8	0	0	0	1	11.1	5	3	3	0	0	3	15	1	0
	Scranton/W-Barre	e 5-1	0.62	17	0	0	0	5	29.0	16	4	2	0	0	8	30	3	0
2018	Tacoma	1-0	2.04	13	0	0	0	2	17.2	13	4	4	1	0	8	25	3	0
	SEATTLE	0-0	6.11	13	0	0	0	0	17.2	19	12	12	6	1	6	16	2	0
	Arkansas	0-0	0.00	2	0	0	0	0	2.0	2	0	0	0	0	0	1	0	0
Minor	Lg Totals	15-8	2.63	141	0	0	0	31	195.0	142	70	57	8	2	55	229	28	0
ML To	tals	1-1	5.13	30	0	0	0	0	33.1	35	20	19	8	1	11	31	4	1

RUMBELOW'S CAREER TRANSACTIONS

- Selected by New York-AL in the 7th round of the 2013 MLB First-Year Player Draft.
- Acquired by Seattle from New York-AL for minor leaguers JP Sears (lhp) and Juan Then (rhp) on Nov. 18, 2017.



RICARDO SÁNCHEZ (47)

POSITION: Left-Handed Pitcher AGE: 21, turns 22 on April 11

BORN: 4-11-97 in Puerto Cabello, VZ

BATS: Left THROWS: Left HEIGHT: 5-11 WEIGHT: 215

ML SERVICE: None

CONTRACT STATUS: Signed through 2019

ACQUIRED: In trade with Atlanta in exchange for cash considerations

on Nov. 29, 2018.

2018:

- The Totals Made 13 starts with Double-A Mississippi, going 2-5 with a 4.06 ERA (26 ER, 57.2 IP) with 44 strikeouts and 24 walks.
- Hurting On the minor league disabled list with a left shoulder strain, April 18-July 4, including making 3 combined rehab starts with Rookie Danville and Rookie GCL Braves.
- Ranking Entering the season, was listed by Baseball America as the Braves No. 19 prospect and by MLB.com as the club's 27th-best prospect.

PERSONAL: Ricardo José Sánchez...resides in Valencia, VZ.

- **CAREER:** Has appeared in parts of 5 minor league seasons in the Angels (2014) and Braves (2015-18) organizations...originally signed with the Angels as a non-drafted free agent on July 2, 2013.
- 2014: Spent season with AZL Angels, appearing in 12 games (9 starts), going 2-2 with a 3.49 ERA (15 ER, 38.2 IP)...rated by Baseball America as the Angels 2nd-best prospect at the time of his trade to Atlanta and as the 16th-best prospect in the Arizona League at the season's end.
- 2015: Made 10 starts with Single-A Rome, going 1-6 with a 5.45 ERA (24 ER/39.2 IP) and 31 strikeouts...made a pair of trips to the disabled list, first from April 30-June 7 and again from July 10-end of the season...entered the season as Atlanta's eighth-best prospect according to Baseball America.
- 2016: Played his second consecutive campaign with the organization and his third as a professional with Single-A Rome, where he established new career highs in wins (seven), games (24), starts (23), innings (119.1) and strikeouts (103)...pitched to a 3-5 record and a 5.80 ERA (32 ER, 49.2 IP) in 11 starts prior to the All-Star break but rebounded to go 4-5 with a 4.00 ERA (31 ER, 69.2 IP) in 13 games (12 starts) after the break...fanned a career-best 11 batters over 7.0 one-hit innings on 7/1 at Lexington.
- 2017: Spent the season in Single-A Florida's starting rotation...was more than three full years younger than the average pitcher in the Florida State League and was the second youngest player in the FSL at the beginning of the year (only teammate Ronald Acuña Jr. was younger)...his season ended early due to a left rotator cuff strain...made his final start of the year on Aug. 13...went to the disabled list on Aug. 14 and did not return for the remainder of the season...compiled a 3.42 ERA (19 ER/50.0 IP) in his first 10 starts of the season through the end of May...ended the season as the 22nd-best prospect in the organization, according to MLB.com...added to the Braves 40-man roster on Nov. 20.

POSTSEASON EXPERIENCE: None.

SÁNCHEZ'S PLAYING RECORD

YEAR	CLUB	W-L	ERA	G	GS	CG	SH0	SV	IP	Н	R	ER	HR	HB	BB	S0	WP	BK
2014	AZL Angels	2-2	3.49	12	9	0	0	0	38.2	40	22	15	0	5	22	43	5	3
2015	Rome	1-6	5.45	10	10	0	0	0	39.2	37	28	24	3	6	21	31	2	5
2016	Rome	7-10	4.75	24	23	0	0	0	119.1	119	72	63	14	5	54	103	7	3
2017	Florida	4-12	4.95	22	21	0	0	0	100.0	117	65	55	10	3	46	101	6	7
2018	Mississippi	2-5	4.06	13	13	1	1	0	57.2	65	32	26	3	2	24	44	4	0
	GCL Braves	0-0	2.08	1	1	0	0	0	4.1	3	1	1	0	1	1	4	0	1
	Danville	1-0	3.09	2	2	0	0	0	11.2	11	5	4	1	2	3	9	1	0
Minor	Lg Totals	17-35	4.56	84	79	1	1	0	371.1	392	225	188	31	24	171	335	25	19

SÁNCHEZ'S CAREER TRANSACTIONS

- Signed by Los Angeles-AL as a non-drafted free agent on July 2, 2013.
- Acquired by Atlanta from Los Angeles-AL in exchange for Nate Hyatt (rhp) and Kyle Kubitza (inf) on Jan. 8, 2015.
- Acquired by Seattle from Atlanta in exchange for cash considerations on Nov. 29, 2018.



DOMINGO SANTANA (16)

POSITION: Outfielder

AGE: 26, turns 27 on Aug. 5

BORN: 8-5-92 in Santo Domingo, DR
BATS: Right

THROWS: Right

HEIGHT: 6-5

WEIGHT: 229

ML SERVICE: 3 years, 24 days

CONTRACT STATUS: Signed through 2019

ACQUIRED: In trade with Milwaukee in exchange for Ben Gamel (of)

and Noah Zavolas (rhp) on Dec. 21, 2018.

2018

- The Totals Hit .265 (56x211) with 21 runs, 14 doubles, 5 home runs and 20 RBI in 85 games with the Brewers.
- In a Pinch As a pinch-hitter, hit .414 (12x29) with 5 doubles, 2 home runs and 5 RBI...his .414 average is tops among Brewers pinch-hitters in club history and ranked 2nd in the Majors in 2018 (Colin Moran-PIT, .423/11x26).
- Goodbye Baseball Belted pinch-hit home runs on Sept. 16 vs. Pittsburgh and Sept. 17 vs. Cincinnati...was 1 of 2 players in the Majors last season to

SANTANA'S CAREER HIGHS

MOST HITS: 4 — 7/6/17 at CHC w/MIL MOST HOME RUNS:

2 — 3 times, last: 9/3/17 vs. WAS w/MIL MOST RBI: 5 — 9/19/15 vs. CIN w/MIL MOST STOLEN BASES:

- 1 22 times, last: 4/26/18 at CHC w/MIL LONGEST HITTING STREAK:
 - 9 2 times, last: 9/9-21/17 w/MIL CAREER GRAND SLAMS:

1 - 5/28/17 vs. ARI w/MIL

- 2 players in the Majors last season to record pinch-hit home runs in back-to-back team games (also: José Briceño-LAA).
- A Minor Thing Optioned to Triple-A Colorado Springs on June 23, where he hit .283 (53x187) with 30 runs, 10 doubles, 2 triples, 8 home runs and 35 RBI in 55 games.
- Welcome Back Recalled by Milwaukee on Sept. 1...hit .409 (9x22) with 3 doubles, 1 triple, 2 home runs and 3 RBI over his last 23 games...of his last 23 appearances, 21 came as a pinch-hitter; hit .444 (8x18) with 2 home runs and 3 RBI in that role from Sept. 1 on.
- Postseason Report Appeared in all 10 of the Brewers postseason games: 3 in the NLDS vs. Colorado and 7 in the NLCS vs. Los Angeles-NL...was used exclusively as a pinch-hitter and went 2-for-8 with 1 double, 3 RBI and 2 walks.
- **PERSONAL:** Domingo Alberto Santana...resides in Santo Domingo, Dominican Republic... grew up and learned to speak English in St. Thomas of the U.S. Virgin Islands...his father, also named Domingo, was an outfielder/pitcher in the Astros minor league system.
- **CAREER:** Made his Major League debut with the Astros on July 1, 2014 vs. Seattle...signed by the Phillies as a non-drafted free agent on March 23, 2009...has appeared in parts of 5 Major League seasons with the Astros (2014-15) and Brewers (2015-18).
- 2009: Made his professional debut with the GCL Phillies, batting .288 (34x118) with 17 runs, 6 doubles, 6 home runs and 28 RBI in 37 games...was named the 10th-best prospect in the Phillies organization by Baseball America following the season.
- 2010: Ranked by Baseball America as the 12th-best prospect in the New York-Penn League...split the season between Single-A Lakewood and Short-A Williamsport... finished the year with Williamsport, where he hit .237 (44x186) with 28 runs, 9 doubles, 5 home runs and 20 RBI in 54 games...after the season, was tabbed by Baseball America as the 9th-best prospect in the Phillies minor league system.
- 2011: Split the season between the Phillies and Astros organizations...in 96 games with Single-A Lakewood, hit .269 (94x350) with 45 runs, 29 doubles, 4 triples, 7 home runs and 32 RBI...on July 29, the Astros acquired 3 players, in addition to a player to be named later, from the Phillies in exchange for Hunter Pence...Santana named on Aug. 15 and was assigned to Single-A Lexington...went on to hit .382 (26x68) with 13 runs, 4 doubles, 5 home runs and 21 RBI in 17 games with Lexington...named the 18th-best prospect in the South Atlantic League by Baseball America...after the season, was ranked the 6th-best prospect in the Astros organization by Baseball America.
- 2012: Named Most Valuable Player at High-A Lancaster after batting .302 (138x457) with 87 runs, 26 doubles, 6 triples, 23 home runs and 97 RBI in 119 games...entered the season as the youngest player in the Cal League...his .921 OPS was 7th-best in the league...was named by Baseball America as the 14th-best prospect in the Cal League...following the season, Baseball America tabbed him as the 11th-best prospect in the Astros system.

SANTANA (continued)

- 2013: Spent the season with Double-A Corpus Christi, where he hit .252 (105x416) with 72 runs, 23 doubles, 2 triples, 25 home runs and 64 RBI in 112 games...named to the Texas League All-Star Team...among league leaders, ranked 3rd in home runs, T3rd in extra-base hits (50) and 4th in OPS (.842)...was selected by Baseball America as the 6th-best prospect in the Texas League...was ranked the 8th-best prospect in the Astros organization by Baseball America following the season.
- 2014: Broke into the Major Leagues making his debut on July 1 vs. Seattle...had a pair of stints with the Astros: July 1-5 and Aug. 3-12, appearing in 6 games...played for Team World in the All-Star Futures Game in Minnesota...spent most of the season with Triple-A Oklahoma City, batting .296 (131x443) with 63 runs, 27 doubles, 2 triples, 16 home runs and 81 RBI in 120 games...named team Most Valuable Player after leading the club in doubles, home runs, RBI, walks (64) and extra-base hits (45).
- 2015: Was traded mid-season for the 2nd time in his career...made appearances with two Major League clubs and two Triple-A clubs...began the season with Triple-A Fresno (HOU), where he hit .320 (88x275) with 62 runs, 18 doubles, 3 triples, 16 home runs and 59 RBI in 75 games...recalled by Houston on June 16 and went on to hit .256 (10x39) with 6 runs, 2 doubles, 2 home runs and 8 RBI in 14 games with the Astros...recorded his first Major League hit an RBI-single off Chris Rusin on June 16 vs. Colorado... belted his first career home run a pinch-hit, 3-run homer off Scott Oberg on June 18 at the Rockies...acquired by the Brewers from the Astros in a 6-player deal on July 30... assigned to Triple-A Colorado Springs, where he hit .380 (30x79) with 13 runs, 5 doubles, 1 triple, 2 home runs and 18 RBI in 20 games...recalled by the Brewers on Aug. 21 and went on to hit .231 (28x121) with 14 runs, 5 doubles, 6 home runs and 18 RBI in 38 games...had a career-high 5 RBI on Sept. 19 vs. Cincinnati...named to the All-PCL team after combining to bat .333 with 18 home runs and 77 RBI over 95 games between Fresno and Colorado Springs...named the 13th-best prospect in the PCL by Baseball America.
- 2016: Named to his first career Opening Day roster...in 77 games with the Brewers, hit .256 (63x246) with 34 runs, 14 doubles, 11 home runs and 32 RBI...from Sept. 4 through the end of the season, hit .301 (28x93) with 12 runs, 5 doubles, 7 home runs and 17 RBI in 24 games...made two trips to the 15-day disabled list: May 20-June 2 (right shoulder soreness), including a rehab assignment with Double-A Biloxi (3 G) and June 10-Aug. 18 (right elbow soreness), including rehab assignments with Single-A Wisconsin (8 G) and Triple-A Colorado Springs (3 G)...recorded his first of 3 career multi-homer games on Sept. 4 at Pittsburgh...on April 13 at St. Louis, hit a two-out, go-ahead, two-run home run in the 9th inning off Trevor Rosenthal for a 6-4 win...on May 1 vs. Miami, hit his first career leadoff home run (off Tom Koehler).
- 2017: Was one of the most productive right fielders in the National League...in 151 games with the Brewers, hit .278 (146x525) with 88 runs, 29 doubles, 30 home runs, 85 RBI, 73 walks, a .371 on-base percentage and a .505 slugging mark...among NL right fielders, ranked T1st in stolen bases (15), 2nd in walks (73), on-base percentage (.372) and total bases (259), T2nd in home runs (29) and extra-base hits (57), 3rd in batting (.279), runs (87), hits (144), RBI (83) and OPS (.873)...led the club in batting, runs and on-base percentage while ranking 2nd in hits, doubles, RBI, walks, OPS and total bases...belted his first career grand slam on May 28 vs. Arizona (off Patrick Corbin)...had a pair of career-high 9-game hitting streaks: June 1-9 and Sept. 9-21...in the month of September, hit .301 (25x83) with 17 runs, 6 doubles, 8 home runs and 19 RBI in 24 games...on Aug. 6 at Tampa Bay, made the start but never took the field; was hit by a pitch in the top of the 1st and removed from the game.
- POSTSEASON EXPERIENCE: Made his postseason debut with the Brewers in 2018... appeared in 10 postseason games with Milwaukee all as a pinch-hitter as the Brewers swept the Rockies in the NLDS before falling to the Dodgers in 7 games in the NLCS...in Game 1 of the NLCS, had a pinch-hit, 2-run single in the 4th inning...in Game 4, recorded a pinch-hit, RBI-double in the 5th inning...overall, went 2-for-8 with 1 double, 3 RBI and 2 walks during the 2018 postseason.

SANTANA'S PLAYING RECORD

YEAR	CLUB	AVG	G	AB	R	Н	TB	2B	3B	HR	RBI	SH	SF	HB	BB	S0	SB	CS	SLG	OBP
2009	GCL Phillies	.288	37	118	17	34	60	6	1	6	28	0	1	5	15	44	3	1	.508	.388
2010	Lakewood	.182	49	165	27	30	49	10	0	3	16	0	2	6	29	76	5	6	.297	.322
	Williamsport	.237	54	186	28	44	68	9	0	5	20	0	0	5	23	73	4	4	.366	.336
2011	Lakewood	.269	96	350	45	94	152	29	4	7	32	0	0	15	26	120	4	1	.434	.345
	Lexington	.382	17	68	13	26	45	4	0	5	21	0	0	2	6	15	1	0	.662	.447
2012	Lancaster	.302	119	457	87	138	245	26	6	23	97	0	4	9	55	148	7	1	.536	.385
2013	Corpus Christi	.252	112	416	72	105	207	23	2	25	64	0	1	13	46	139	12	5	.498	.345
2014	Oklahoma City	.296	120	443	63	131	210	27	2	16	81	0	4	2	64	149	6	4	.474	.384
	HOUSTON	.000	6	17	1	0	0	0	0	0	0	0	0	0	1	14	0	0	.000	.056
2015	Fresno	.320	75	275	62	88	160	18	3	16	59	0	0	3	48	91	1	4	.582	.426
	HOUSTON	.256	14	39	6	10	18	2	0	2	8	0	0	1	2	17	2	1	.462	.310
	Colorado Spring	s .380	20	79	13	30	43	5	1	2	18	0	0	0	6	17	1	1	.544	.424
	MILWAUKEE	.231	38	121	14	28	51	5	0	6	18	0	2	4	18	46	2	0	.421	.345
2016	MILWAUKEE	.256	77	246	34	63	110	14	0	11	32	0	1	2	32	91	2	3	.447	.345
	Biloxi #	.333	3	6	2	2	5	0	0	1	1	0	0	0	4	1	1	0	.833	.600
	Wisconsin #	.174	8	23	4	4	7	0	0	1	3	0	0	1	4	5	0	0	.304	.321
	Colorado Springs	#.556	3	9	5	5	7	2	0	0	5	0	0	0	5	3	0	0	.778	.714
2017	MILWAUKEE	.278	151	525	88	146	265	29	0	30	85	0	3	6	73	178	15	4	.505	.371
2018	MILWAUKEE	.265	85	211	21	56	87	14	1	5	20	0	3	1	20	77	1	1	.412	.328
	Colorado Spring	s .283	55	187	30	53	91	10	2	8	35	0	2	2	36	75	2	0	.487	.401
Minor	Lg Totals	.282	768	2782	468	784	1349	169	21	118	480	0	14	63	367	956	47	27	.485	.376
ML To	tals	.261	371	1159	164	303	531	64	1	54	163	0	9	14	146	423	22	9	.458	.349

DIVISION SERIES

YEAR CLUB, OPP	AVG	G	AB	R	Н	TB	2B	3B	HR	RBI	SH	SF	HB	BB	S0	SB	CS	SLG	OBP
2018 MII COI	nnn	3	2	n	Λ	n	n	n	Λ	Ω	Ω	Ω	n	1	1	n	n	000	333

LEAGUE CHAMPIONSHIP SERIES

YEAR CLUB, OPP	AVG	G	AB	R	Н	TB	2B	3B	HR	RBI	SH	SF	HB	BB	S0	SB	CS	SLG	OBP
2018 MIL. LAD	.333	7	6	1	2	3	1	0	0	3	0	0	0	1	4	1	0	.500	.429

SANTANA'S CAREER TRANSACTIONS

- Signed by Philadelphia as a non-drafted free agent on March 23, 2009...signed by Phillies scout Sal Agostinelli.
- Acquired by Houston from Philadelphia as a player to be named later, along with Jarred Cosart (rhp), Joe Singleton (inf) and Josh Zeid (rhp) in exchange for Hunter Pence (of) on July 29, 2011...Santana was named on Aug. 15, 2011.
- Acquired by Milwaukee from Houston along with Josh Hader (lhp), Adrian Houser (rhp) and Brett Phillips (of) in exchange for Carlos Gómez (of), Mike Fiers (rhp) and International Slot Money on July 30, 2015.
- On 15-day disabled list, May 20 (retroactive to 5/19)-June 2, 2016, with right shoulder soreness...included rehab assignment with Biloxi.
- On 15-day disabled list, June 10 (retroactive to 6/8)-Aug. 18, 2016, with right elbow soreness...included rehab assignments with Wisconsin and Colorado Springs.
- Acquired by Seattle from Milwaukee in exchange for Ben Gamel (of) and Noah Zavolas (rhp) on Dec. 21, 2018.

MARINERS FIRSTS...

GAME: 4/6/77 vs. California, 7-0 loss BATTER: Dave Collins, 4/6/77 HIT: Jose Baez, 4/6/77 RUN: Dave Collins, 4/8/77

WIN: 7-6 vs. California, 4/8/77, Kingdome WINNING PITCHER: Bill Laxton, 4/8/77 SAVE: John Montague, 4/8/77

GAME-WINNING HIT: Larry Milbourne, 4/8/77 HOME RUN: Juan Bernhardt, 4/10/77, off Frank Tanana (Cal.), Kingdome

RBI: Dan Meyer, 4/8/77

.500 MONTH: August, 1978, 13-13 WINNING SEASON: 1991, 83-79 DIVISION CHAMPIONSHIP: 1995, 79-66

THE MARINER MOOSE

On Opening Night, 1990, the Mariner Moose became the first mascot in team history. The Moose was selected from over 2,500 entries submitted by children 14 and under across the Pacific Northwest. It was the idea of Ammon Spiller, a fifth grader from Central Elementary School in Ferndale, WA. The Mariner Moose is available for some public appearances. Call the Mariners office at (206) 346-4000 for details.



KYLE SEAGER (15)

POSITION: Third Baseman **AGE:** 31

BATS: Left **THROWS:** Right

ML SERVICE: 7 years, 85 days

CONTRACT STATUS: Signed thru 2021 with club option for 2022 **ACQUIRED:** Mariners 3rd round selection in the 2009 June draft; signed by Mariners scout Rob Mummau.

PRONUNCIATION: Seager (SEE-guhr)

2018:

- Totals Hit .221 (129x583) with 62 runs, 36 doubles, 22 home runs, 78 RBI and 38 walks in 155 games with Seattle.
- Moving On Up Notched his 1,078th career hit on July 8 vs. the Rockies. passing Raúl Ibañez (1,077) for 6thmost hits in club history...earlier this season, surpassed Harold Reynolds (now 9th all-time, 1,063) and Dan Wilson (now 8th all-time, 1.071) on the Mariners all-time leaderboard for career hits...finished the 2018 season with 1.124 hits (next: 5. Alvin Davis. 1.163).
- SEAGER'S CAREER HIGHS **MOST HITS:**

HEIGHT: 6-0

BORN: 11-3-87 in Charlotte, NC

WEIGHT: 216

4 — 8 times: last 6/30/17 at LAA **MOST HOME RUNS:** 2 — 8 times. last: 8/5/18 vs. TOR **MOST RBI:** 6 - 5/26/15 at TB MOST STOLEN BASES: 1 - 43 times.

last: 8/4/17 at KC LONGEST HITTING STREAK: 16 - 4/11 - 27/13**CAREER GRAND SLAMS:** 4 - last: 5/10/18 at TOR

- 1,000 Recorded his 1,000th career hit, a
- single, on April 7 at Minnesota, becoming the 9th player in club history to reach that milestone.
- Milestone Notched his 1,100th career hit with a 3-run home run on Aug. 18 vs. Los Angeles-NL...is 1 of 6 Mariners with at least 1,100 career hits: Ichiro Suzuki, Ken Griffey Jr., Edgar Martinez, Jay Buhner, Alvin Davis.
- Double Double Entered season with 213 career doubles...with 36 in 2018, surpassed Raúl Ibañez (216 2B) and Jay Buhner (231 2B) to rank 4th in club history with 249 doubles.
- Double Trouble Notched his 4th season with at least 35 doubles...his 4 seasons of 35+ doubles are 2nd-most in club history, trailing Edgar Martinez (8) while ranking ahead of Adrián Beltré (3), Ken Griffey Jr. (3), John Oleurd (3) and Alex Rodriguez (3).
- Double Down Since 2012, has recorded at least 30 doubles in 6 of 7 seasons, tied with José Altuve, Asdrúbal Cabrera, Robinson Canó, Matt Carpenter, Brian Dozier and Daniel Murphy for 2nd-most 30+ double seasons over that span.
- Hawt Corner Made 150 starts at 3rd base, tops in the American League and 2nd-most in the Majors (Nolan Arenado-COL, 152)...led all 3rd basemen in double plays turned with 49, ahead of Arenado (44) and Matt Chapman-OAK (37)...ranked 2nd among American League 3rd basemen in fielding percentage with a mark of .968 (Jeimer Candelario-DET, .973)...also finished 2nd among AL 3rd basemen in assists with 325 (Chapman, 331).
- · Left is Right Led the American League with 37 RBI vs. left-handed pitchers and was T2nd in the Major Leagues (also: Nolan Arenado-COL and Freddie Freeman-ATL)...since 2012, leads all players with 216 RBI against southpaws, while also ranking T4th (also: Paul Goldschmidt) with 59 home runs vs. lefties.
- For Openers Made 6th career Opening Day start at 3rd base March 29 vs. Cleveland, surpassing Edgar Martinez (5) and Adrián Beltré (5) for most OD starts at 3rd base in club history... marked his 6th consecutive OD start, tying Harold Reynolds for 5th-most in club history.
- Good Day Belted 2 home runs, including a grand slam, and had 5 RBI on May 10 at Toronto...marked his 7th career 2-home run game (last: 7/7/15 at NYY) and his 5th career 5-RBI game (last: 6/2/16 at SD)...his career-high is 6 RBI, set on May 26, 2015 at Tampa Bay...has 4 career grand slam home runs, T9th-most in club history (also: Bret Boone, Mike Cameron, Paul Sorrento and Ichiro Suzuki).
- Boom Slugged a game-tying 2-run home run in the 9th inning off Zach Britton on June 27 at Baltimore...was just the 2nd home run Britton had allowed to a left-handed batter since the start of the 2014 season...the Mariners went on to win 8-7 in 11 innings.
- Fireworks Was a part of back-to-back home runs 3 times: July 4 vs. Los Angeles-AL (Ryon Healy), Aug. 5 vs. Toronto (Nelson Cruz) and Aug. 7 at Texas (Nelson Cruz).

- PERSONAL: Kyle Duerr Seager...resides in Salisbury, NC with wife Julie, son, Crue and daughters, Audrey and Emelyn...has two brothers, Justin and Corey...Justin was a 12th round selection by the Mariners in the 2013 Draft, and Corey was a first-round pick by the Los Angeles Dodgers in 2012 (18th overall)...father, Jeff, played college baseball at Fairleigh Dickinson...graduated from Northwest Cabarrus (NC) High School in 2006... first-team High School All-American and Impact Baseball co-North Carolina Player of the Year...earned all-state and All-Charlotte Observer honors...played three seasons at the University of North Carolina, 2007-09 playing second and third base...named first-team All-ACC in 2009 and 2nd-team All-America from the NCBWA...won the Walter Rabb Award as the Tar Heels most improved position player during his sophomore season... helped lead UNC to 3 consecutive trips to the College World Series.
- CAREER: Has spent entire career in Mariners organization after being selected in the 3rd round of the 2009 June Draft (82nd overall); signed by Mariners scout Rob Mummau...in parts of 7 Major League seasons with the Mariners, is a career .263 (995x3779) hitter with 480 runs, 213 doubles, 11 triples, 153 home runs and 525 RBI in 1,000 career games... made his Major League debut on July 7, 2011 at Los Angeles-AL...recorded his first ML hit (a single) off of Dan Haren on July 10, 2011 at the Angels...belted his first Major League home run off of Wade Davis on Aug. 19, 2011 at Tampa Bay.
- **2009:** Appeared in 41 games with Clinton and with AZL Mariners (July 17) and High Desert (Sept. 6-7)...made professional debut July 17 with the AZL Mariners.
- 2010: Appeared in 135 games with High Desert...led all minor leaguers in hits (192) and runs (126)...won California League batting title with a .345 average, and ranked 2nd in on-base percentage (.419) and doubles (40)...most hits in the minors since Joe Thurston recorded 196 in 2002...named to the CL midseason and postseason All-Star teams...recorded 32-game hitting streak, June 19-July 27 (.428/59x138, 37 R, 12 2B, 2 3B, 5 HR, 26 RBI), the 2nd-longest in MiLB...reached base safely in 40 straight games, June 17-Aug. 3.
- 2011: Split season between Double-A Jackson, Triple-A Tacoma, and had a pair of stints with Mariners, July 7-21 and Aug. 2-end of season...appeared in 53 games for Seattle at 3 positions: 3B 42 G/38 GS, SS 10 G/8 GS, 2B 3 G/GS...tied Mariners record with 3 doubles Aug. 24 at Cleveland (22nd player, 24th time) while going 4-for-4...only rookie in club history to go 4-for-4 or better with 3+ extra-base hits in a game...went 6-for-9 with 2 doubles, home run and 2 runs in Aug. 23 doubleheader at Cleveland; tied Mariners doubleheader record with 6 hits...tied club record with thee consecutive 3-hit games Aug. 23 (G#1&2)-24...selected to Majors July 6 from Tacoma (post-game)...made MLB debut July 7 at LAA (started at 3B)...first hit July 10 at LAA (off D. Haren)...first ML home run Aug. 19 at Tampa Bay (off W. Davis)...opened season with Jackson...Southern League All-Star.
- 2012: Appeared in 155 games, making 153 starts (3B-137, 2B-14, DH-2)...Mariners nominee for Hank Aaron Award...led team in games (155), hits (154), doubles (35), home runs (20), RBI (86), extra-base hits (56) and multi-hit games (42)...named Mariners MVP by Seattle chapter of the BBWAA...12th player in club history (24th time) to record a season with 20+ HR, 35+ 2B and 85+ RBI...led team with 20 home runs and 86 RBI, joining Alvin Davis as only Mariners with a 20 HR-85 RBI season in either of first two MLB seasons...among AL third basemen (while playing 3B) ranked 3rd in RBI (81), hits (139), doubles (30), slugging (.425), 5th in home runs (18)...2nd in A.L. and 5th in Majors in road RBI (60)...86 RBI were the most by AL player in his age-25 season or younger in 2012 (ranked 7th in MLB)... ranked 2nd in AL with 44 2-out RBI...led AL batting .667 (8x12) with bases loaded.
- 2013: Appeared in team-high 160 games, tied for 4th-most in the AL...named the Mariners MVP by the Seattle chapter of the BBWAA for the second consecutive season...hit 22 home runs, his second consecutive season with 20+ homers (20 in '12)...first Mariners player since Raúl Ibañez (2005-08) with consecutive 20+ homer seasons...led all Major League third basemen in games played (160), starts (158) and innings played (1425.0)... started 106 consecutive team games May 24-Sept. 19, the longest streak in club history by a Mariners third baseman...7th time in club history a player started at least 100 straight team games in a season at the same position (first since Griffey-CF & Rodriguez-SS in 1998)...hit first career grand slam in the 14th inning June 5 vs. Chicago-AL to tie the game at 5-5...first game-tying grand slam in extra innings in MLB history...recorded pair of hitting streaks of 15+ games, including career-high 16-game streak April 11-27 (.390/23x59), the longest April hitting streak in club history.

2014: Appeared in 159 games, making 158 starts (3B-157, DH-1), hitting .268 (158x590) with 71 runs, 27 doubles, 4 triples, 25 home runs and 96 RBI...led club in games (159), home runs (25), RBI (96), extra-base hits (56), T1st in slugging (.454), 2nd in at-bats (590), runs (71), hits (158), walks (52), T2nd in doubles (27) and triples (4)... named Rawlings® Gold Glove winner for AL at third base; second 3B in club history to win Gold Glove (Adrián Beltré)...selected to AL All-Star team (replaced Toronto's Edwin Encarnación)...

IRON HORSE

Since 2012, **Kyle** leads the Major Leagues in games at third base:

Rk.	Name	G
1.	Kyle Seager	1079
2.	Evan Longoria	917
3.	Todd Frazier	890
4.	Nolan Arenado	867
5.	Mike Moustakas	848

two-time AL Player of the Week; April 21-27 (.409/9x22, 8 R, 5 HR, 11 RBI) and June 23-29 (.583/14x24, 5 R, 3 2B, 2 HR, 8 RBI)...first Mariners player since Ken Griffey Jr. in 1998 to earn multiple Player of the Week honors in same season...among AL third basemen. ranked 2nd in games (159), home runs (25), RBI (96), T2nd in hits (158), 3rd in slugging (.454), 4th in runs (71), 7th in doubles (27)...his 96 RBI were 3rd-most in club history by third baseman: Jim Presley, 109 in 1986 & Adrián Beltré, 98 in 2007...joined Presley in 1986 as only primary 3B to lead club in RBI...his .788 OPS was 6th-highest among MLB third baseman, 3rd-best in A.L. behind Adrian Beltre and Josh Donaldson...15th Mariners player to record a 25 double, 25 home run, 90 RBI season...played final 126 games of season (May 11-end of season)...led all third basemen with .981 fielding percentage, the best single-season fielding percentage by 3B in club history, and 10th-best in AL history since 1948...recorded 3rd-highest SABR Defensive Index Rating in AL at 17.9...hit 16 homers at T-Mobile Park, T7th-most in ballpark history and 53 RBI ranked T11th...overall at home hit .300 (83x277) with 34 runs, 12 doubles, 1 triple, 16 home runs, 53 RBI, .370 on-base percentage and a .523 slugging mark...tied club record with 4 extra-base hits and 2 triples June 2 at New York-AL; went 4-for-5 with 3 runs, double, 2 triples, home run and 3 RBI...became the first player to hit 2 triples and at least one homer and one double since Hal Breeden for Montreal in 1973...last AL player to do it was Hoot Evers for Detroit in 1950...recorded 5 home runs and 11 RBI over 4-game stretch April 23-27 (.533/8x15); only other Mariners player with as many hits, RBI and home runs over 4-game stretch was Ken Griffey Jr. (May 21-24, 1996: 10x18, 5 HR, 12 RBI)...walk-off 3-run home run April 23 vs. Houston's Josh Fields to give Seattle a 5-3 win...had pair of multi-HR games: April 23 vs. Houston (including walk-off) and April 27 vs. Texas (including go-ahead 3-run HR in 8th)...Mariners nominee for Heart and Hustle Award.

2015: Hit .266 (166x623) with 85 runs, 37 doubles, 26 home runs and 74 RBI in 161 games... set career-bests in games (161), hits (166) and doubles (37)...appeared in 161 games, 2nd-most in MLB behind Manny Machado-BAL...hit .313 (42x134) with 24 runs, 10 doubles, 8 home runs, 25 RBI, 15 walks, a .392 on-base percentage, .567 slugging & .959 OPS (Aug. 28-end of season)...hit 9 home runs in final 36 games including 5 in 9-game span Aug. 26-Sept. 4...recorded 63 extra-base hits, 2nd on team (Nelson Cruz, 67) and 14th in AL...hit 13 home runs against left-handed pitching, the most by left-handed hitter in Majors (Chris Davis & Mike Moustakas, 10)...Ken Griffey Jr. is only Mariners lefty hitter with more in a season (21 in 1998 & 1996, 16 in 1994, 14 in 1997 & 13 in 1993)...hit a career-best 26 home runs, becoming the first Mariners player with consecutive 25+ home run seasons since Adrián Beltré (2006-08)...his 26 home runs as a third baseman was 3rd in the AL...hit .297 (68x229) with 10 doubles, 13 home runs, 35 RBI and an .835 OPS against left-handers; .249 (98x394) with 27 doubles, 13 home runs, 39 RBI and a .747 OPS against right-handers...ranked 8th in the ALwith 49 road RBI...Mariners nominee for the Heart and Hustle Award for second straight year...became the 7th player with at least four 20-homer seasons in a Mariners uniform (Griffey Jr. - 9, E. Martinez - 8, Buhner - 8, Ibanez - 5, A. Rodriguez - 5, Boone - 4...became the 7th Mariners player with at least 4 consecutive 20-HR seasons, joining Boone - 4, 2001-04, Rodriguez - 5, 1996-2000, Ibañez - 4, 2005-08, Buhner - 7, 1991-97, Martinez - 7, 1995-01, Griffey Jr. - 5, 1990-94 & 4 - 1996-99)...had two season-best 12-game hitting streaks: May 14-26 and Aug. 28-Sept. 9...did not play on June 18, snapping a streak of 192 consecutive games played (191 starts) from May 11, 2014-June 17, 2015...hit two grand slams: May 26 at Tampa Bay (Jake McGee) and June 10 at Cleveland (Trevor Bauer).

2016: Hit .278 (166x597) with 89 runs, 36 doubles, 3 triples, 30 home runs, 99 RBI, a .359 OBP and a .499 slugging percentage in 158 games with Seattle...set career-highs in home runs (30), RBI (99), batting (.278), runs (89), OBP (.359), slugging % (.499) and walks (69); finished with 36 doubles, 1 shy of matching his career-best (37, 2015)...posted a 6.9 WAR (Baseball Reference), the highest of any Mariners 3rd baseman (previous: Edgar Martinez, 6.5, 1992)...ranks 13th-best in single-season club history among position players...also 7th-highest by a position player in MLB last season...among American League 3rd basemen, ranked T2nd in RBI (99), 3rd in OBP (.359), T3rd in runs (89), 4th in doubles (36), 4th in extra-base hits (69), 4th in OPS (.859), 5th in hits (166), 5th in slugging percentage (.499) and 6th in home runs (30)...became the first 3rd baseman in club history to post at least 35 doubles, 30 home runs and 90 RBI in a season...hit his 100th career home run on April 25 vs. Houston, becoming the 12th player to hit 100+ home runs with the Mariners and the 7th player in club history to hit his first 100 career home runs with Seattle...ranked T1st among AL 3rd basemen (also: Adrián Beltré-TEX) in "Defensive Runs Saved" with 15, according to The Fielding Bible...also led AL 3rd basemen in double plays started (43)...finished 3rd among Junior Circuit 3rd basemen with 41 "Good Fielding Plays" (Baseball Info Solutions)...increased his home run total for the 6th consecutive season (2011: 3, 2012: 20, 2013: 22, 2014: 25, 2015: 26 & 2016: 30)... first player in MLB to do so since Matt Kemp (2006-11)...the only other Mariners player to accomplish this feat is Tino Martinez (1990-95)...led the AL in starts at 3rd base (156)... led MLB in innings played at 3rd base (1399.2)...tied for the ML lead in 3-run home runs with 9 (also: Nolan Arenado and Justin Upton)...nine 3-run homers are T3rd-most in club history (also: Jay Buhner, 3x, last: 2000), trailing Ken Griffey Jr.'s 13 3-run HR in 1996 and Buhner's 11 3-run HR in 1996...recorded his 202nd multi-hit game as a 3rd baseman on July 7 at Kansas City, surpassing Adrián Beltré for most multi-hit games as a Mariners 3rd baseman...ranked T1st in the Majors among left-handed hitters (also: Robinson Canó) in home runs vs. left-handed pitchers with 11...ranked T4th in MLB with 43 two-out RBI (also: Mookie Betts, Kendrys Morales, Mike Napoli and Justin Upton).

2017: Hit .249 (144x578) with 72 runs, 33 doubles, 1 triple, 27 home runs, 88 RBI and 58 walks in 154 games with the Mariners...tallied his 500th career RBI on Aug. 18 at Tampa Bay...is the 10th player to reach that milestone with the Mariners, joining Edgar Martinez (1,261), Ken Griffey Jr. (1,216), Jay Buhner (951), Alvin Davis (667), Ichiro Suzuki (633), Raul Ibañez (612), Alex Rodriguez (595), Bret Boone (535) and Dan Wilson (508)...hit his 200th career double on July 18 at Houston, becoming 1 of 9 players to collect at least 200 career doubles with the Mariners...appeared in his 1.000th career game, all with the Mariners, on October 1 at Los Angeles-AL...became the 9th player to appear in 1,000 games with Seattle, joining Edgar Martinez (2,055), Ichiro Suzuki (1,844), Ken Griffey Jr. (1,685), Jay Buhner (1,440), Dan Wilson (1,251), Alvin Davis (1,166), Harold Reynolds (1,155) and Raul Ibañez (1,110)...hit 25 home runs, marking his 6th consecutive season with at least 20 home runs...Seager's 6 seasons with at least 20 home runs are 4th-most overall in club history (Ken Griffey Jr., 9; Edgar Martinez, 8 and Jay Buhner, 8)...collected his 5th season with 30+ doubles...1 of 4 Mariners with at least 5 seasons of 30+ doubles (also: Edgar Martinez, 8, Ken Griffey Jr., 5, and Raúl Ibañez, 5)...ranked 3rd among Major League 3rd basemen with 153 starts at the hot corner, trailing only Nolan Arenado (156) and Manny Machado (156)...since 2012, leads MLB with 920 starts at 3rd base, ahead of Evan Longoria (789) and Chase Headley (788)...in 20 games in Interleague play, hit .359 (28x78) with 11 runs, 9 doubles, 3 home runs, 19 RBI, 9 walks, a .420 on-base percentage and a .590 slugging mark...among American Leaguers in Interleague play, ranked 4th in doubles (9), 6th in hits (28), T6th in extra-base hits (12), 13th in batting (.359) and 15th in OPS (1.010)...belted 8 home runs vs. left-handed pitchers. 2nd-most among left-handed batters in the American League (Mike Moustakas, 9)...matched his career-high by homering in 3 straight games twice: July 15-17 and Sept. 4-6...also homered in 3 straight games, Aug. 28-30, 2015...hit safely in 19-of-his-first-23 games following the All-Star Break (7/14-8/6), batting .295 (26x88) with 14 runs, 10 doubles, 6 home runs, 10 RBI, 8 walks, a .374 onbase percentage, a .614 slugging mark and a .987 OPS.

POSTSEASON EXPERIENCE: None.

AWARDS: AL All-Star: 2014...AL Gold Glove (3B): 2014...AL Player of the Week: April 21-27, 2014 (co), June 23-29, 2014...Mariners MVP by Seattle Chapter of BBWAA: 2012, 2013...Southern League All-Star: 2011...California League All-Star: 2010.

SEAGER'S PLAYING RECORD

		G	AB	R	Н	TB	2B	3B	HR	RBI	SH	SF	HB	BB	S0	SB	CS	SLG	OBP
AZL Mariners	.000	1	3	0	0	0	0	0	0	0	0	0	0	0	1	0	0	.000	.000
Clinton	.275	41	153	17	42	53	8	0	1	22	0	3	0	22	20	4	2	.346	.360
High Desert	.000	2	5	1	0	0	0	0	0	0	0	0	0	0	0	0	0	.000	.000
High Desert	*.345	135	*557	*126	*192	280	40	3	14	74	3	7	5	71	94	13	12	.503	.419
Jackson	.312	66	266	33	83	122	25	1	4	37	0	2	5	26	38	8	5	.459	.381
Tacoma	.387	24	106	24	41	62	8	2	3	17	0	0	0	11	12	3	1	.585	.444
SEATTLE	.258	53	182	22	47	69	13	0	3	13	2	2	2	13	36	3	1	.379	.312
SEATTLE	.259	155	594	62	154	251	35	1	20	86	2	4	5	46	110	13	5	.423	.316
SEATTLE	.260	160	615	79	160	262	32	2	22	69	0	5	7	68	122	9	3	.426	.338
SEATTLE ★	.268	159	590	71	158	268	27	4	25	96	1	3	8	52	118	7	5	.454	.334
SEATTLE	.266	161	623	85	166	281	37	0	26	74	0	4	5	54	98	6	6	.451	.328
SEATTLE	.278	158	597	89	166	298	36	3	30	99	0	2	8	69	108	3	1	.499	.359
SEATTLE	.249	154	578	72	144	260	33	1	27	88	0	6	8	58	110	2	1	.450	.323
SEATTLE	.221	155	583	62	129	233	36	1	22	78	0	4	5	38	138	2	2	.400	.273
g Totals	.328	269	1090	201	358	517	81	6	22	150	3	12	10	130	165	28	20	.474	.401
als	.258	1155	4362	542	1124	1922	249	12	175	603	5	30	48	398	840	45	24	.441	.325
	Elinton ligh Desert ligh Desert ackson accoma EATTLE EATTLE	Hinton .275 ligh Desert .000 ligh Desert *3.45 ackson .312 accoma .387 EATTLE .258 EATTLE .260 EATTLE .260 EATTLE .260 EATTLE .278 EATTLE .278 EATTLE .278 EATTLE .278 EATTLE .278 EATTLE .279 EATTLE .249 EATTLE .221 I Totals .328	Hinton .275 41 ligh Desert .000 2 ligh Desert *.345 135 eackson .312 66 eacoma .387 24 EATTLE .258 53 EATTLE .260 160 EATTLE ± .268 159 EATTLE .266 161 EATTLE .278 158 EATTLE .278 158 EATTLE .278 158 EATTLE .221 155 LTotals .328 269	Alinton 2.75 41 153 ligh Desert .000 2 5 ligh Desert *3.45 135 55 ligh Desert *3.45 135 6 56 ackson .312 66 256 accoma 387 24 106 Acatrile .258 53 182 182 182 EATTILE .259 155 594 EATTILE .260 160 615 615 615 620 161 623 624 154 623 624 164 623 624 154 578 587 647	Ilinton .275 41 153 17 ligh Desert .000 2 5 1 ligh Desert *.345 135 *557 *126 ackson .312 66 266 33 accoma .387 24 106 24 EATTLE .258 53 182 22 EATTLE .259 155 594 62 EATTLE .260 160 615 79 EATTLE .266 161 623 85 EATTLE .266 161 623 85 EATTLE .278 158 597 89 EATTLE .249 154 578 72 EATTLE .221 155 583 62 LATTLE .221 155 583 62 LATTLE .283 269 109 201	Alinton 275 41 153 17 42 ligh Desert .000 2 5 1 0 ligh Desert *.345 135 *557 *126 *10 ackson .312 66 266 .33 83 accoma .387 24 106 24 41 IEATTLE .258 53 182 22 47 IEATTLE .259 155 594 62 154 IEATTLE .260 160 615 79 160 IEATTLE .268 159 590 71 158 IEATTLE .266 161 623 85 166 IEATTLE .268 159 590 71 158 IEATTLE .268 154 578 72 144 IEATTLE .249 154 578 72 144 IEATTLE .251 155 583 62	Siminon 1975 241 153 17 42 53 31 32 32 32 34 34 34 34 34	Minton 2.75	Minton 275 41 153 17 42 53 8 0 0 0 0 0 0 0 0 0	Similar Simi	Siminon 1975 275	Minton 2.75	Minton 275 41 153 17 42 53 8 0 1 22 0 3 3 3 3 4 2 5 3 3 4 3 3 3 3 3 3 3	Similar Simi	Strict S	Strict S	Minimon	dilinton .275 41 153 17 42 53 8 0 1 22 0 3 0 22 20 4 2 ligh Desert .000 2 5 1 0 13 12 2 14 10 2 4 14 12 2 2 13 17 0 0 0 11 12 3 1 12 14 13 12 2	Minimor 1.275 41 153 17 42 53 8 0 1 22 0 3 0 22 20 4 2 3.46 Migh Desert 0.00 2 5 1 0 0 0 0 0 0 0 0 0

[★] All-Star * Led League

ALL-STAR GAME

YEAR CLUB, SITE	AVG	G	AB	R	Н	TB	2B	3B	HR	RBI	SH	SF	HB	BB	S0	SB	CS	SLG	OBP
2014 AL. Minnesota	.000	1	2	0	0	0	0	0	0	0	0	0	0	0	0	0	0	.000	.000

SEAGER'S CAREER TRANSACTIONS

- Selected by Seattle in the 3rd round (82nd overall) of the 2009 First-Year Player Draft... signed by Mariners scout Rob Mummau.
- Signed to a 7-year contract through 2021 with a club option for 2022, Dec. 3, 2014.
- Placed on Paternity Leave List, July 30-Aug. 2, 2018.

	, , , , , , , , , , , , , , , , , , , ,	IERS HITTING ST	REAKS	
# 0	of		# of	
Player Game			Games	Year
Ichiro Suzuki 2	27 200	9 Logan Morrison	16	2015
Ichiro Suzuki 2	200		16	2013
Joey Cora 2	4 199		16	2008
Ichiro Suzuki 2	200		16	2006
Nelson Cruz 2	1 201		16	2004
Ichiro Suzuki 2	21 200		16	2004
Ichiro Suzuki 2			16	2002
Richie Zisk 2	198		16	2001
Dan Meyer 2			16	1999
	200		16	1998
	200	~ ·	16	1998
	200		16	1997
	201			1989
3	20 199		16	1978
	9 200	·	15	2017
	9 200		15	2017
	9 200		15	2013
	9 198		15	2006
	8 200		15	2003
	8 199		15	2002
	7 201		15	2001
	7 201		15	2008
	7 200	0 David Segui	15	1999 1991
9	7 199	· . ~	15 15	1985
	7 199		15	1985
	7 200		15	1981
	6 201	,	15	1979
Robinson Canó 1	6 201	5		



JUSTUS SHEFFIELD (33)

POSITION: Left-Handed Pitcher

AGE: 22, turns 23 May 13

BORN: 5-13-96 in Tullahoma, TN

BATS: Left THROWS: Left HEIGHT: 5-10 WEIGHT: 195

ML SERVICE: 0 years, 13 days

CONTRACT STATUS: Signed through 2019

ACQUIRED: In trade from New York-AL along with Erik Swanson (rhp) and Dom Thompson-Williams (cf) in exchange for James Paxton (lhp) on Nov. 19, 2018.

PRONUNCIATION: Justus ("justice")

2018:

- The Totals Made 3 relief appearances with the Yankees, allowing 3 runs in 2.2 innings of work (10.13 ERA)...all 3 runs scored via 1 home run...walked 3.
- Ranking Following the season, named the No. 1 prospect in the Mariners organization by Baseball

SHEFFIELD's CAREER HIGHS

MOST STRIKEOUTS: None LOW-HIT GAME: None LONGEST WINNING STREAK: None LONGEST LOSING STREAK: None MOST INNINGS: 1.0 — 2 times, last: 9/30/18 at BOS w/NYY

America and MLB.com...overall, ranks No. 43 by MLB.com, No. 27 by Baseball America.

- Debut Made his Major League debut with the Yankees on Sept. 19 vs. Boston, tossing a scoreless 9th inning...made his debut at 22 years, 129 days of age...selected from Triple-A Scranton/Wilkes-Barre on Sept. 18.
- Youth Movement Was the 6th-youngest player in the American League in 2018, including the 2nd-youngest pitcher.
- Minor Details Began the year with Double-A Trenton, going 1-2 with a 2.25 ERA (7 ER, 28.0 IP) with 39 strikeouts and 14 walks in 5 starts...promoted to Triple-A Scranton/Wilkes-Barre on May 4, where he went 6-4 with a 2.56 ERA (25 ER, 88.0 IP) with 84 strikeouts and 36 walks in 20 games (15 starts)...made 3 postseason relief appearances with Scranton/W-B, going 1-0 with a 3.60 ERA (2 ER, 5.0 IP) with 5 strikeouts.
- Bright Future Named to the U.S. Team for the All-Star Futures Game...tossed 1.1 innings, allowing 2 runs on 2 hits (1 home run) while striking out 1.
- Honors Selected by Baseball America to the 2018 Minor League All-Star Team.
- PERSONAL: Justus Kane Sheffield...resides in Tullahoma, TN... went 10-0 with a 0.43 ERA (3 ER, 61.2 IP) and 131 strikeouts in his senior season at Tullahoma (TN) High School... named the 2014 "Gatorade National Player of the Year"...was a Perfect Game USA First Team All-American and First Team All-State selection by the Tennessee Baseball Coaches Association.
- CAREER: Has been a top-10 organizational prospect according to *Baseball America* since making his professional debut in 2014...made his Major League debut with the Yankees on Sept. 19, 2018 vs. Boston...has spent 5 minor league seasons in the Indians (2014-16) and Yankees (2016-18) organizations...over his minor league career, has a strikeout-to-walk ratio of 2.76 (507 K, 184 BB), while averaging 9.36 strikeouts-per-9.0-innings (507 K, 487.2 IP) and allowing only 0.59 home-runs-per-9.0-innings (32 HR, 487.2 IP).
- 2014: After being selected by Cleveland with the 31st overall pick in the 2014 MLB Draft out of Tullahoma (TN) High School, made his pro debut with the AZL Indians...went 3-1 with a 4.79 ERA (11 ER, 20.2 IP) while striking out 29 and walking only 9...following the season, named Cleveland's No. 4 prospect by Baseball America.
- 2015: Named a Midwest League Mid-Season All-Star...went 9-4 with a 3.31 ERA (47 ER, 127.2 IP) in 26 starts with Single-A Lake County...led Midwest League starters with 9.73 strikeouts-per-9.0-innings and ranked 2nd among all league pitchers in strikeouts...once again, ranked the No. 4 prospect in the Indians organization by Baseball America after the season.
- 2016: Acquired by New York-AL from Cleveland on July 31...made stops with High-A Lynchburg (CLE), High-A Tampa (NYY) and Double-A Trenton (NYY), combining to go 10-6 with a 3.09 ERA (43 ER, 125.1 IP) with 129 strikeouts and 53 walks in 25 starts...went 7-5 with a 3.59 ERA (38 ER, 95.1 IP) with 93 strikeouts and 40 walks in 19 starts with Lynchburg, where he was named a Carolina League Mid-Season All-Star...after being acquired by the Yankees, was assigned to Tampa...promoted to Trenton on Sept. 2...entered the 2017 season as the No. 7 prospect in the Yankees system according to Baseball America.

SHEFFIELD (continued)

2017: Eastern League Mid-Season All-Star...appeared primarily with Double-A Trenton, going 7-6 with a 3.18 ERA (33 ER, 93.1 IP) with 82 strikeouts and 33 walks in 17 starts... at 20 years, 11 months of age, was the 4th-youngest player to make a 2017 Opening Day roster in the Eastern League...Eastern League Pitcher of the Week for May 22-28 after going 2-0 with a 0.69 ERA (1 ER, 13.0 IP) with 10 strikeouts and 3 walks in 2 starts... tossed his 1st career complete game and shutout in Game 1 on June 18 vs. Erie...made 2 starts in the Eastern League playoffs, tossing 4.0 hitless, scoreless innings in Game 1 of the semifinals and taking the loss in Game 2 of the Championship Series...also made 2 starts with the GCL Yankees...following the season, he ascended to the No. 3 prospect in the Yankees organization by Baseball America, as well as the No. 41 overall prospect in baseball...pitched for Scottsdale in the Arizona Fall League...earned a spot on the AFL All-Prospect Team.

POSTSEASON EXPERIENCE: None.

SHEFFIELD'S PLAYING RECORD

YEAR	CLUB	W-L	ERA	G	GS	CG	SH0	SV	IP	Н	R	ER	HR	HB	BB	S0	WP	BK
2014	AZL Indians	3-1	4.79	8	4	0	0	0	20.2	24	16	11	0	1	9	29	4	0
2015	Lake County	9-4	3.31	26	26	0	0	0	127.2	135	60	47	8	2	38	138	12	2
2016	Lynchburg	7-5	3.59	19	19	0	0	0	95.1	91	40	38	6	4	40	93	9	1
	Tampa	3-1	1.73	5	5	0	0	0	26.0	14	6	5	0	0	10	27	3	0
	Trenton	0-0	0.00	1	1	0	0	0	4.0	2	1	0	0	0	3	9	0	0
2017	Trenton	7-6	3.18	17	17	1	1	0	93.1	94	43	33	14	3	33	82	8	0
	GCL Yankees	0-1	1.93	2	2	0	0	0	4.2	4	1	1	0	0	1	6	0	0
2018	Trenton	1-2	2.25	5	5	0	0	0	28.0	16	9	7	1	0	14	39	1	0
	Scranton/W-B	6-4	2.56	20	15	0	0	0	88.0	66	28	25	3	1	36	84	2	0
	NEW YORK-AL	0-0	10.13	3	0	0	0	0	2.2	4	3	3	1	0	3	0	1	0
Minor	Lg Totals	36-24	3.08	103	94	1	1	0	487.2	446	204	167	32	11	184	507	39	3
ML To	tals	0-0	10.13	3	0	0	0	0	2.2	4	3	3	1	0	3	0	1	0

SHEFFIELD'S CAREER TRANSACTIONS

- Selected by Cleveland in the 1st round (31st overall) of the 2014 MLB First-Year Player Draft...signed by Indians scout Chuck Bartlett.
- Acquired by New York-AL from Cleveland along with J.P. Feyereisen (rhp), Clint Frazier (of) and Ben Heller (rhp) in exchange for Andrew Miller (lhp) on July 31, 2016.
- Acquired by Seattle from New York-AL along with Erik Swanson (rhp) and Dom Thompson-Williams (cf) in exchange for James Paxton (lhp) on Nov. 19, 2018.

MARINERS PITCHERS WHO HAVE BATTED

Joe Saunders flew out to center field to end game in the 11th inning on June 29, 2013 vs. Chicago (NL)...he was the first Mariners pitcher to get an at-bat in a non-NL city game since Mike Schooler batted in the 13th inning at Boston on Aug. 11, 1990:

			OPPOSING		
DATE	PITCHER	OPP.	PITCHER	INN.	RESULT OF AB
4/24/87	Moore	at OAK	Rodriguez	9	Reached on FC
4/20/90	Holman	at OAK	Otto	9	Reached on Error
8/11/90	Schooler	vs. BOS	Irvine	13	Grounded Out
6/29/13	Saunders	vs. CHI	Parker	11	Flied out to CF

MARINERS PLAYERS WHO HAVE PITCHED

Date	Player	Орр.	Score	IP	Н	R	ER	HR	BB	SO				
6/26/83	Castillo	vs. TOR	9-17	2.2	8	7	7	3	3	2				
5/28/00	Mabry	at TB	4-14	0.2	3	2	2	0	1	0				
7/6/08	Burke (L)	vs. DET	1-2	1.0	1	1	1	0	0	0				
6/12/15 Sucre at HOU 0-10 1.0 1 0 0 0 0 8/15/15 Sucre at BOS 10-22 1.0 5 3 3 1 0 0 0 0 0 0 0 0 0 0 0 0 0 0 0 0 0														
8/15/15	Sucre	at BOS	10-22	1.0	5	3	3	1	0	0				
7/29/16	Sardinas	at CHC	1-12	1.0	0	0	0	0	0	0				
5/20/17	Freeman	vs. CWS	1-16	1.0	3	1	1	0	0	0				
6/13/17	Ruiz	at MIN	7-20	1.0	2	1	1	1	2	1				
4/9/18	Motter	at KC	0-10	1.0	1	1	1	1	1	1				
7/12/18	Romine	at LAA	2-11	1.0	2	2	2	0	1	0				
8/17/18	Romine	vs. LAD	1-11	1.0	0	0	0	0	1	0				
8/19/18	Romine	vs. LAD	1-12	1.0	3	3	3	1	0	0				
*Does no	t include Inte	erleague pla	<i>y.</i>											



MALLEX SMITH (0)

POSITION: Outfielder AGE: 25, turns 26 May 6

BORN: 5-6-93 in Tallahassee, FL **THROWS:** Right **BATS:** Left **HEIGHT:** 5-10 ML SERVICE: 2 Years, 125 days

CONTRACT STATUS: Signed through 2019

ACQUIRED: In trade from Tampa Bay along with Jake Fraley (of) in exchange for Mike Zunino (c), Guillermo Heredia (of) and Michael Plassmeyer (lhp) on Nov. 8, 2018.

PRONUNCIATION: Mallex (rhymes with "Alex")

2018:

- The Totals Hit .296 (142x480) with 65 runs, 27 doubles, 10 triples, 2 home runs, 40 RBI, 47 walks, 40 stolen bases and a .367 on-base percentage in 141 games with the Rays.
- Triple Threat Tied for the AL lead with 10 triples (also: Yolmer Sánchez-CWS)...trailed only Ketel Marte-ARI (12) for the Major League lead.
- Hey Batter, Batter His batting average was 11th-best in the American League...among players 25-or-younger, his .296 mark was 4thbest in the Majors, trailing only Mooke

SMITH's CAREER HIGHS **MOST HITS:**

4 - 4x, last: 8/5/18 vs. CWS w/TB **MOST HOME RUNS:** 2 — 5/17/16 at PIT w/ATL

WEIGHT: 180

MOST RBI:

4 - 5/17/16 at PIT w/ATL **MOST STOLEN BASES:**

3 — 6/9/17 vs. OAK w/TB **LONGEST HITTING STREAK:**

12 - 6/9-21/17 w/TB **CAREER GRAND SLAMS: None**

Betts-BOS (.346), Miguel Andújar-NYY (.297) and Manny Machado-BAL/LAD (.297).

- Off to the Races Ranked 3rd in the Majors with 40 stolen bases, trailing only Whit Merrifield-KC (45) and Trea Turner-WAS (43).
- Start it Up Made 127 outfield starts: 62 in center field, 42 in right field and 23 in left field.
- Get On Had 4 bunts hits, tied with 9 other players for 8th-most in the AL.
- Home Sweet Home Recorded his 1st career steal of home on Sept. 9 vs. Baltimore... went 1-for-4 in attempting to steal home.
- Frozen Rope According to Fangraphs, posted a 24.9 percent line drive rate on batted balls, 7th-best in the American League.
- Home and Away In 70 home games, posted a .347/.415/.471 slash line...in 71 games on the road, had a .244/.317/.340 slash line...his .347 (84x242) home average was 3rdbest in the Majors.
- Play the Hits Equaled his career-high with 4 hits 3 times: April 9 at Chicago-AL, April 16 vs. Texas and Aug. 5 vs. Chicago-AL.
- Leading the Way Moved into the leadoff spot on Aug. 5 and from that point through season's end, hit .304 (52x171) with 9 doubles, 2 triples, 1 home run, 14 RBI, 16 walks, 18 steals, a .374 on-base percentage and a 398 slugging mark in 41 games.
- Community All-Star Won the club's Paul C. Smith Champion Award, given to the player who best exemplifies the spirit of true professionalism on and off the field...was selected as the Rays nominee for the Roberto Clemente Award.
- On the Shelf Missed 8 games while on the 10-day disabled list, Aug. 25-Sept. 2, with a viral infection...appeared in 1 game on a rehab assignment with High-A Charlotte.
- For Openers Made his 2nd career Opening Day roster.
- PERSONAL: Mallex Lydell Smith...resides in Tallahassee, FL...graduated from Rickards High School (Tallahassee, FL) in 2011...All-Conference in baseball and football at Rickards HS... offered a football scholarshop by Florida A&M...attended Santa Fe Community College (Gainesville, FL) for one season, batting .380 (62x163) with 9 doubles, 7 triples, 1 home run, 17 RBI and 31 stolen bases.
- CAREER: Is 1 of 16 players with at least 70 stolen bases over the last 3 seasons; joins Jarrod Dyson as the only players with at least 70 stolen bases in fewer than 300 games since 2016...selected by Milwaukee in the 13th round of the 2011 MLB First-Year Player Draft but did not sign...selected by San Diego in the 5th round of the 2012 MLB Draft; signed by Padres scout Willie Bosque...made his Major League debut with Atlanta on April 11, 2016 at Washington; recorded his 1st Major League hit - a single off Max Scherzer - in his debut.

SMITH (continued)

- **2012:** Began his pro career with the AZL Padres, where he hit .344 (33x96) with 13 stolen bases in 25 games...also appeared in 10 games with Short-A Eugene, batting .188 (6x32).
- 2013: Led the Midwest League with 64 steals...spent the entire season with Single-A Fort Wayne, batting .262 (111x424) with 81 runs, 17 doubles, 2 triples, 4 home runs, 29 RBI, 59 walks and 64 stolen bases in 110 games...his 64 steals were T6th-most in the minors.
- 2014: Selected to the Midwest League Mid-Season All-Star team...led the minors with 88 stolen bases, splitting the season between Single-A Fort Wayne and High-A Lake Elsinore... began the year with Fort Wayne, appearing in 65 games and batting .295 (75x254) with 56 runs, 13 doubles, 6 triples, 15 RBI, 38 walks and 48 steals...in 55 games with Lake Elsinore, hit .327 (73x223) with 43 runs, 16 doubles, 1 triple, 5 home runs, 16 RBI, 31 walks and 40 stolen bases...in 15 games with Surprise in the Arizona Fall League, batted .305 (18x59) with 4 steals...acquired by Atlanta in a 6-player deal on Dec. 19.
- 2015: Named the Braves Minor League Player of the Year...selected to the Southern League Mid-Season All-Star team...combined to bat .306 (148x484) with 84 runs, 17 doubles, 8 triples, 2 home runs, 35 RBI, 51 walks and 57 stolen bases in 126 games between Double-A Mississippi and Triple-A Gwinnett...his 57 steals were 5th-most in the minors... named International Player of the Month for August afer batting .336 (41x122) with 24 runs and 13 steals in 29 games...made his Triple-A debut on on June 24 but appeared in a suspended game from May 31 that resumed on Aug. 14; therefore, statistically, his official Triple-A debut date is May 31...following the season, ranked the No. 8 prospect in the Braves organization by Baseball America.
- 2016: Made his Major League debut with Atlanta on April 11, 2016 at Washington; recorded his 1st Major League hit a single off Max Scherzer in his debut...began the season with Triple-A Gwinnett, but was called up by the Braves on April 11 after Ender Inciarte suffered a hamstring injury...stayed on the Major League roster through the end of the season, but spent 3 months (6/21–9/16) on the disabled list with a fractured left thumb... in 72 games with the Braves, hit .238 (45x189) with 28 runs, 7 doubles, 4 triples, 3 home runs, 22 RBI, 20 walks and 16 stolen bases...after batting .136 (6x44) in the first 15 games of his career, hit .269 (39x145) over his last 57 games of the season...appeared in 3 games with Gwinnett, batting .400 (6x15) with 5 runs, 2 doubles, 1 triple and 1 steal... in 5 games on a rehab assignment with Double-A Mississippi, went 7-for-16 (.438) with 4 runs, 1 triple, 4 RBI and 3 steals.
- 2017: Appeared in 81 games over 4 stints with the Rays, batting .270 (69x256) with 33 runs, 8 doubles, 4 triples, 2 home runs, 12 RBI, 23 walks and 16 stolen bases...made starts at each position in the outfield: center field (47 GS), left field (14 GS) and right field (7 GS)... combined for 37 stolen bases between the Majors and minors...led Triple-A Durham with 21 stolen bases in only 45 games...recorded 5 bunt hits, tied with Jose Altuve-HOU and Jorge Polanco-MIN for 4th-most in the AL...made his 1st career Opening Day roster and started that day in left field...on April 8 at Toronto, reached base a career-high 5 times, including a career-best 3 walks; also had 2 steals...removed from the game on April 13 at New York-AL in the 3rd inning and placed on the disabled list the next day with a strained right hamstring...reinstated from the DL on April 27 and optioned to Durham, where he hit .306 (33x108) with 12 stolen bases in 24 games...recalled by the Rays for a 1-day stint on May 31...recalled again on June 9 when Kevin Kiermaier sustained a fractured right hip... during Kiermaier's 61-game stay on the DL from June 9-Aug 17, Smith made 51 starts in the outfield, including 45 in center field...began that stretch with a 12-game hitting streak from June 9-21, a career-best...hit .354 (34x96) in 25 games from June 9-July 8, but hit .210 (21x100) in 33 games from July 9-Aug 17 and was optioned to Durham when Kiermaier was reinstated on Aug 18...on June 9 vs. Oakland, had a home run and 3 stolen bases, becoming the 2nd player in club history to accomplish that feat (also: Carl Crawford, 5/24/06 at TOR) and the 1st center fielder since Mike Cameron-SEA on May 16, 2002 at Toronto; the 3 stolen bases were a career-high...on July 5 at Chicago-NL, tallied a career-high with 4 hits (later matched) and equaled his career-high with 3 runs (later matched again)...traded twice within a span of 90 minutes on Jan. 11, 2017; sent by the Braves to Mariners, then from Mariners to Rays.

POSTSEASON EXPERIENCE: None.

AWARDS: Braves Minor League Player of the Year (2015).

SMITH's PLAYING RECORD

YEAR	CLUB	AVG	G	AB	R	Н	TB	2B	3B	HR	RBI	SH	SF	HB	BB	S0	SB	CS	SLG	OBP
2012	AZL Padres	.344	25	96	23	33	40	2	1	1	10	2	1	1	5	19	13	3	.417	.379
	Eugene	.188	10	32	6	6	9	0	0	1	5	2	0	1	6	8	4	1	.281	.333
2013	Fort Wayne	.262	110	424	81	111	144	17	2	4	29	11	1	12	59	84	64	16	.340	.367
2014	Fort Wayne	.295	65	254	56	75	100	13	6	0	15	5	2	4	38	55	48	16	.394	.393
	Lake Elsinore	.327	55	223	43	73	106	16	1	5	16	5	0	2	31	48	40	10	.475	.414
2015	Mississippi	.333	56	201	33	67	79	5	2	1	20	3	2	2	27	39	22	6	.393	.414
	Gwinnett	.281	69	278	49	78	102	12	6	0	13	3	1	1	24	44	34	7	.367	.339
2016	Gwinnett	.400	3	15	5	6	10	2	1	0	0	0	0	1	0	3	1	0	.667	.438
	ATLANTA	.238	72	189	28	45	69	7	4	3	22	3	1	2	20	48	16	8	.365	.316
	Mississippi #	.438	5	16	4	7	9	0	1	0	4	0	0	0	4	5	3	1	.563	.550
2017	Tampa bay	.270	81	256	33	69	91	8	4	2	12	2	1	0	23	62	16	5	.355	.329
	Charlotte #	.286	2	7	1	2	4	0	1	0	0	0	0	0	0	0	0	1	.571	.286
	Durham	.263	45	186	26	49	73	7	4	3	10	2	0	0	17	45	21	8	.392	.325
2018	Tampa bay	.296	141	480	65	142	195	27	10	2	40	7	2	8	47	98	40	12	.406	.367
	Charlotte #	.000	1	4	0	0	0	0	0	0	0	0	0	0	1	1	0	0	.000	.200
Minor	Lg Totals	.293	447	1741	329	510	682	74	25	16	124	33	7	24	212	353	251	69	.392	.376
ML To	tals	.277	294	925	126	256	355	42	18	7	74	12	4	10	90	208	72	25	.384	.346

Rehab Assignment

SMITH'S CAREER TRANSACTIONS

- Selected by San Diego in the 5th round of the 2012 MLB First-Year Player Draft...signed by Padres scout Willie Bosque.
- Acquired by Atlanta from San Diego along with Max Fried (lhp), Dustin Peterson (inf/of) and Jace Peterson (inf/of) in exchange for Aaron Northcraft (rhp) and Justin Upton (of), Dec. 19, 2014.
- On 60-day disabled list, June 21-Sept. 16, 2016, with a fractured left thumb...included a rehab assignment with Mississippi.
- Acquired by Seattle from Atlanta along with Shae Simmons (rhp) in exchange for Thomas Burrows (lhp) and Luiz Gohara (lhp), Jan. 11, 2017.
- Acquired by Tampa Bay from Seattle along with Carlos Vargas (inf) and Ryan Yarbrough (lhp) in exchange for Drew Smyly (lhp), Jan. 11, 2017.
- On 10-day disabled list, April 14-27, 2017, with a strained right hamstring...included a rehab assignment with Charlotte.
- On 10-day disabled list, Aug. 25-Sept. 2, 2018, with a viral infection ...included a rehab assignment with Charlotte.
- Acquired by Seattle from Tampa Bay along with Jake Fraley (of) in exchange for Mike Zunino (c), Guillermo Heredia (of) and Michael Plassmeyer (lhp), Nov. 8, 2018.

TWO-TIME MARINERS

In club history, a total of **44** players have spent at least two different stints with the Mariners. Mike Blowers, Raul Ibañez, Norm Charlton & Jeff Nelson are the only players with three separate stints:

Joe Beimel (2014, 2015)
Mike Blowers (1992-95, 1997, 1999)
Bret Boone (1992-93, 2001-2005)
Willie Bloomquist (2002-08, 2014-15)
Russell Branyan (2009, 2010)
Norm Charlton (1993, 1995-97, 2001)
Endy Chavez (2009, 2013)
Bryan Clark (1981-83, 1990)
Darnell Coles (1983-85, 1988-90)
Larry Cox (1977, 1979-80)
Roenis Elias (2014-15, 2018-)
Bob Galasso (1977, 1981)
Ken Griffey Jr. (1989-1999, 2009-10)
Lee Guetterman (1984-87, 1995-96)
Franklin Gutierrez (2009-13, 15-16)

Raul Ibañez (1996-00, 2004-08, 2013)
Mike Jackson (1988-91, 1996)
Bill Krueger (1991, 1995)
Wade LeBlanc (2016, 2018-)
Mark Lowe (2006-10, 2015)
John Mabry (1999-2000, 2003)
Larry Milbourne (1977-80, 1984-85)
Kendrys Morales (2013, 2014)
Michael Morse (2005-08, 2013)
John Moses (1982-87, 1992)
Jerry Narron (1980-81, 1987)
Jeff Nelson (1992-95, 2001-03, 2005)
Joe Oliver (1998, 2000)
Miguel Olivo (2004-05, 2011-12)
Clay Parker (1987, 1992)

Dennis Powell (1987-90, 1992-93)
Guillermo Quiroz (2006, 2009-10)
Erasmo Ramírez (2012-14, 2017-18)
Arthur Rhodes (2000-03, 2008)
George Sherrill (2004-07, 2012)
Denny Stark (1999-2001, 2009)
Ichiro Suzuki (2001-12, 2018-)
Brian Sweeney (2003, 2010)
Bill Swift (1985-91, 1998)
Lee Tinsley (1993, 1997)
Ron Villone (1995, 2004-2005)
Chris Widger (1995-96, 2000)
Tom Wilhelmsen (2011-15, 2016)
Matt Young (1983-86, 1990)



HUNTER STRICKLAND (43)

POSITION: Right-Handed Pitcher AGE: 30, turns 31 on Sept. 24 BATS: Right THROWS: Right

BORN: 9-24-88 in Thomaston, GA HEIGHT: 6-3 WEIGHT: 225

ML SERVICE: 3 years, 163 Days

CONTRACT STATUS: Signed through 2019

ACQUIRED: Signed as a free agent on Jan. 27, 2019.

2018:

- The Totals Went 3-5 with 14 saves and a 3.97 ERA (20 ER, 45.1 IP) with 37 strikeouts and 21 walks in 49 games with San Francisco.
- Tough on Lefties Limited opposing left-handed batters to a .186 (16x86) average against and struck out 21 of 98 lefties faced...overall, held opposing batters to a .247 (43x174) average against.

STRICKLAND'S CAREER HIGHS

MOST STRIKEOUTS: 3 — 11 times,
last: 5/20/17 at STL w/SF
LOW-HIT GAME: None
LONGEST WINNING STREAK: 4 — 2 times,
last: 8/23/17-4/18/18 w/SF
LONGEST LOSING STREAK:
4 — 7/2/16-5/11/17 w/SF
MOST INNINGS: 2.1 — 5/25/15 at MIL w/SF

- On the Mend On the 10-day disabled list, June 19-Aug. 18 (transferred to the 60-day DL on July 7), with a fractured right hand...combined for 6 appearances on rehab assignments with the AZL Giants (1 G), High-A San Jose (1 G) and Triple-A Sacramento (4 G).
- **PERSONAL:** Hunter Drew Strickland...resides in Griffin, GA, with wife, Shelley, and daughter, Kinsey Rae...graduated from Pike County (GA) High School in 2007...father, Ken, pitched in the minor leagues with Detroit.
- CAREER: Has appeared in 5 Major League seasons with the Giants (2014-18)...selected by the Red Sox in the 18th round of the 2007 MLB Draft out of Pike County (GA) High School...made his Major League debut with the Giants on Sept. 1, 2014 at Colorado.
- 2007: Made his pro debut with the GCL Red Sox, making 9 appearances (6 starts).
- 2008: Was 5th among Red Sox minor leaguers with a 3.18 ERA (25 ER, 70.2 IP), which he compiled over 15 games (10 starts) with Short-Season-A Lowell...led Lowell in innings. 2009: Split the season between Single-A Greenville (BOS) and Single-A West Virginia (PIT) after being dealt from the Red Sox to the Pirates in a 3-player swap on July 22.
- 2010: Appeared in 12 games (10 starts) between Single-A West Virginia and High-A Bradenton...ended the season on the disabled list with a right elbow strain.
- 2011: Missed the year with shoulder problems...underwent right rotator cuff surgery in August.
 2012: Between High-A Bradenton and Double-A Altoona, made 33 appearances (9 starts)...
 with Bradenton, was 2-2 with a 2.98 ERA (15 ER, 45.1 IP) in 10 games (9 starts).
- 2013: Joined the Giants organization after being claimed off waivers from the Pirates on April 2...converted to a full-time relief role and had the best minor league season of his career... with High-A San Jose, was 9-for-9 in save opportunities while posting a record of 1-0 with a 0.86 ERA (2 ER, 21.0 IP) with 23 strikeouts and 5 walks in 20 outings...sustained a right elbow injury in late-May, which required season-ending Tommy John surgery.
- 2014: Made his Major League debut with the Giants Sept. 1 at Colorado and went 1-0 with 9 strikeouts in 9 games...did not walk a batter or allow a run in 7.0 innings...first Major League save on Sept. 22 at Los Angeles-NL...first big league win on Sept. 27 vs. San Diego...with Double-A Richmond, had 11 saves and a 2.02 ERA (8 ER, 35.2 IP) with 48 strikeouts and 4 walks in 38 outings...missed the first month-plus of the season while recovering from Tommy John surgery.
- 2015: Spent the last 4-plus months of the season with the Giants...recalled on May 23 to serve as the Giants 26th man for a doubleheader at Colorado...optioned after the game but was recalled the next day (5/24) when the club DFA Casey McGehee (inf)... with the Giants, was 3-3 with a 2.45 ERA (14 ER, 51.1 IP) with 50 strikeouts and 10 walks in 55 games...his 2.45 ERA ranked T19th-best among NL relievers...stranded 27-of-31 inherited runners (87.1%), the top mark among all relievers...limited opposing left-handed batters to a .185 (12x65) average against...made his Triple-A debut with Sacramento to begin the campaign, going 1-1 with 5 saves and a 1.66 ERA in 15 games.

2016: Named to his first career Opening Day roster...had a 3.10 ERA (21 ER, 61.0 IP) in 72 games...his 72 outings were a career-high, led the Giants and ranked T15th-most in the NL.

2017: Ranked T9th in the National League with 21 holds...his 2.64 ERA (18 ER, 61.1 IP) was 15th-best among NL relievers...was 4-3 with 1 save and a 2.64 ERA while striking out 58 and walking 29 in 68 outings with the Giants...named to his 2nd career Opening Day roster...served a 6-game suspension, June 19-25.

POSTSEASON EXPERIENCE: Has made 11 career postseason appearances with the Giants, including winning the 2014 World Series...in the 2014 NLDS vs. the Nationals, had the save in Game 2 (scoreless 18th inning) and the win in Game 4...was on the Giants roster for the 2014 NL Wild Card Game (at PIT) and the 2016 NL Wild Card Game (at NYM) but did not appear.

STRICKLAND'S PLAYING RECORD

								_										
YEAR	CLUB	W-L	ERA	G	GS	CG	SH0	SV	IP	н_	R	ER	HR	HB	BB	S0	WP	BK
2007	GCL Red Sox	0-2	6.04	9	6	0	0	0	25.1	40	21	17	3	1	4	22	2	0
2008	Lowell	5-3	3.18	15	10	0	0	0	70.2	67	32	25	5	1	17	59	2	0
2009	Greenville	5-4	3.35	18	12	0	0	1	83.1	85	39	31	11	5	13	51	1	0
	West Virginia	4-2	3.77	8	8	0	0	0	43.0	42	23	18	3	5	6	23	3	1
2010	West Virginia	0-4	5.86	8	8	0	0	0	43.0	58	30	28	6	5	8	15	1	0
	Bradenton	2-1	4.50	4	2	0	0	0	14.0	16	11	7	1	1	6	10	0	0
2011								II.	NJURED -	- DID N	OT PITC	H						
2012	Bradenton	2-2	2.98	10	9	0	0	0	45.1	47	16	15	5	6	8	25	1	0
	Altoona	2-2	4.46	23	0	0	0	2	42.1	50	23	21	5	3	15	33	1	0
2013	San Jose	1-0	0.86	20	0	0	0	9	21.0	10	2	2	1	1	5	23	0	0
2014	San Jose	0-0	3.00	3	0	0	0	0	3.0	2	1	1	0	0	0	7	0	0
	Richmond	1-1	2.02	38	0	0	0	11	35.2	25	10	8	3	0	4	48	1	0
	SAN FRANCISCO	1-0	0.00	9	0	0	0	1	7.0	5	0	0	0	0	0	9	0	0
2015	Sacramento	1-1	1.66	15	0	0	0	5	21.2	14	5	4	0	1	3	25	1	0
	SAN FRANCISCO	3-3	2.45	55	0	0	0	0	51.1	34	14	14	4	2	10	50	1	0
2016	SAN FRANCISCO	3-3	3.10	72	0	0	0	3	61.0	50	21	21	4	2	19	57	3	0
2017	SAN FRANCISCO	4-3	2.64	68	0	0	0	1	61.1	59	20	18	4	2	29	58	3	1
2018	SAN FRANCISCO	3-5	3.97	49	0	0	0	14	45.1	43	25	20	5	1	21	37	4	0
	AZL Giants #	0-0	0.00	1	1	0	0	0	1.0	2	1	0	0	0	0	2	0	0
	San Jose #	0-0	13.50	1	0	0	0	0	0.2	1	1	1	1	0	1	1	0	0
	Sacramento #	0-0	0.00	4	0	0	0	0	4.0	0	0	0	0	0	0	7	0	0
Minor	Lg Totals	23-22	3.53	177	56	0	0	28	454.0	459	215	178	44	29	90	351	13	1
ML To	tals	14-14	2.91	253	0	0	0	19	226.0	191	80	73	17	7	79	211	11	1

DIVISION SERIES

YEAR	CLUB, OPP	W-L	ERA	G	GS	CG	SHO	SV	IP	Н	R	ER	HR	HB	BB	S0	WP	BK
2014	SF, WAS	1-0	9.00	3	0	0	0	1	3.0	4	3	3	3	0	1	4	0	0
2016	SF, CHC	0-0	0.00	3	0	0	0	0	2.2	1	0	0	0	0	1	3	0	0
DS Tota	als	1-0	4.76	6	0	0	0	1	5.2	5	3	3	3	0	2	7	0	0

LEAGUE CHAMPIONSHIP SERIES

YEAR CLUB, OPP	W-L	ERA	G	GS	CG	SH0	SV	IP	Н	R	ER	HR	HB	BB	S0	WP	BK
2014 SF STI	0-0	6.75	1	0	0	0	0	11	1	1	1	1	0	0	1	0	0

WORLD SERIES

YEAR CLUB, OPP	W-L	ERA	G	GS	CG	SH0	SV	IP	Н	R	ER	HR	HB	BB	S0	WP	BK
2014 SF, KC	0-0	6.75	4	0	0	0	0	4.0	4	3	3	2	0	1	3	1	0

STRICKLAND'S CAREER TRANSACTIONS

- Selected by Boston in the 18th round of the 2007 MLB First-Year Player Draft...signed by Red Sox scout Rob English.
- Acquired by Pittsburgh from Boston along with Argenis Díaz (inf) in exchange for Adam LaRoche (1b) on July 22, 2009.
- Claimed off waivers by San Francisco from Pittsburgh on April 2, 2013.
- On paternity list, April 7-10, 2017.
- On suspended list, June 19-25, 2017.
- On 10-day disabled list, June 19-Aug. 18, 2018, with a fractured right hand...transferred to the 60-day DL on July 7...included rehab assignments with AZL Giants, San Jose and Sacramento.
- Signed by Seattle as a free agent on Jan. 27, 2019.



ERIK SWANSON (50)

POSITION: Right-handed pitcher

AGE: 25, turns 26 September 4
BATS: Right THROWS: Right HEIGHT: 6-3 WEIGHT: 220

ML SERVICE: None

CONTRACT STATUS: Signed through 2019

ACQUIRED: In trade from New York-AL along with Justus Sheffield (lhp) and Dom Thompson-Williams (cf) in exchange for James Paxton (lhp) on Nov. 19, 2018.

2018:

- Totals Split the season between Double-A Trenton and Triple-A Scranton/W-B, going 8-2 with a 2.58 ERA (33 ER, 115.0 IP) with 133 strikeouts and 29 walks in 22 games (20 starts).
- Whiff Posted 10.41 K/9.0 IP (133 K, 115.0 IP)...held opponents to a .204 (85x416) average.
- Cruising Allowed 3-or-fewer runs in 17 of 20 starts, including 7 straight starts allowing 1-or-fewer run, April 10-May 15...during these 7 games, was 4-0 with a 0.46 ERA (2 ER, 39.0 IP).
- DL Time Spent two stints on the disabled list with a right groin strain: June 13-July 14 and Sept. 8-24...made 2 rehab starts with Short-A Staten Island, July 5-12
- **PERSONAL:** Erik Swanson...resides in Terrace Park, OH...attended Mariemont (OH) High School...earned Outstanding Pitcher honors while leading Iowa Western CC to the NJCAA Division I title in 2014...signed with the University of Pittsburgh before being drafted.
- CAREER: Selected by the Rangers in the 8th round of the 2014 MLB First-Year Player Draft out of Iowa Western Community College...acquired by the Yankees from the Rangers along with Dillon Tate (rhp) and Nick Green (rhp) for Carlos Beltrán (of) on Aug. 1, 2016
- 2014: Made his professional debut with Short-A Spokane, going 1-2 with a 4.63 ERA (12 ER, 32.1 IP) with 24 strikeouts and 7 walks in 15 relief appearances.
- 2015: Combined with Triple-A Round Rock (1 G), Double-A Frisco (1 G), Single-A Hickory (7 G) and AZL Rangers (1 G) to go 1-0 with 1 save and a 2.35 ERA (4ER, 15.1 IP) with 14 strikeouts and 7 walks in 10 relief outings...spent most of the year with Hickory, where he was 1-0, 2.19 (3 ER, 12.1 IP) with 1 save with 10 strikeouts and 4 walks in 7 games.
- 2016: Split the season with Single-A Hickory (TEX) and Single-A Charleston (NYY), going 6-5 with 1 save and a 3.46 ERA (37 ER, 96.1 IP) with 93 strikeouts and 30 walks in 24 games (17 starts)...was a South Atlantic League Mid-Season All-Star with Hickory, where he made 19 appearances (15 starts)...acquired by the Yankees on Aug. 1 and assigned to Charleston, where he made 5 appearances (2 starts).
- 2017: Was 7-3 with a 3.95 ERA (44 ER, 100.1 IP) with 84 strikeouts and 14 walks in 20 starts with Single-A Tampa...gave up 2-or-fewer runs in 12 of 20 starts, including 8 scoreless...ranked 10th among minor leaguers (min. 100.0 IP) with a 1.26 BB/9.0 IP ratio (14 BB, 100.1 IP).
 POSTSEASON EXPERIENCE: None.

SWANSON'S PLAYING RECORD

YEAR	CLUB	W-L	ERA	G	GS	CG	SH0	SV	IP	Н	R	ER	HR	HB	BB	S0	WP	BK
2014	Spokane	1-2	4.63	15	0	0	0	0	23.1	19	12	12	0	2	7	24	2	0
2015	Round Rock	0-0	0.00	1	0	0	0	0	1.0	1	0	0	0	0	0	2	0	0
	Frisco	0-0	9.00	1	0	0	0	0	1.0	2	1	1	0	0	2	1	1	0
	Hickory	1-0	2.19	7	0	0	0	1	12.1	7	3	3	1	0	4	10	1	0
	AZL Rangers	0-0	0.00	1	0	0	0	0	1.0	0	0	0	0	0	1	1	0	0
2016	Hickory	6-4	3.43	19	15	0	0	1	81.1	77	37	31	4	4	25	78	4	0
	Charleston	0-1	3.60	5	2	0	0	0	15.0	14	7	6	0	0	5	15	1	0
2017	Tampa	7-3	3.95	20	20	0	0	0	100.1	115	46	44	10	3	14	84	1	0
2018	Trenton	5-0	0.42	8	7	0	0	0	42.2	22	3	2	0	1	15	55	0	1
	Scranton/W-B	3-2	3.86	14	13	1	0	0	72.1	63	32	31	10	2	14	78	1	0
	Staten Island	0-0	4.05	2	2	0	0	0	6.2	8	3	3	0	0	0	6	0	1
Minor	Lg Totals	23-12	3.35	93	59	1	0	2	357.0	328	144	133	25	12	87	354	11	2

SWANSON'S CAREER TRANSACTIONS

- Selected by Texas in the 8th round of the 2014 MLB First-Year Player Draft...signed by Rangers scout Dustin Smith.
- Acquired by New York-AL from Texas along with Dillon Tate (rhp) and Nick Green (rhp) in exchange for Carlos Beltran (of) on Aug. 1, 2016.
- Acquired by Seattle from New York-AL along with Justus Sheffield (lhp) and Dom Thompson-Williams (cf) in exchange for James Paxton (lhp) on Nov. 19, 2018.



ANTHONY SWARZAK (30)

POSITION: Right-Handed Pitcher

AGE: 33, turns 34 Sept. 10 BORN: 9-10-85 in Fort Lauderdale, FL BATS: Right THROWS: Right HEIGHT: 6-4 WEIGHT: 215

ML SERVICE: 7 years, 24 days

CONTRACT STATUS: Signed through 2019

ACQUIRED: In trade with New York-NL along with Jay Bruce (of), Gerson Bautista (rhp), Jarred Kelenic (cf) and Justin Dunn (rhp) in exchange for Robinson Canó (inf), Edwin Díaz (rhp) and cash considerations on Dec. 3, 2018.

2018:

- The Totals Made 29 relief appearances with the Mets, going 0-2 with 4 saves and a 6.15 ERA (18 ER, 26.1 IP)...recorded 31 strikeouts and 14 walks.
- DL Stints Had two stints on 10-day disabled list: April 2 (retro to 4/1)-June 4 with a strained left oblique and Aug. 5 (retro to 8/4)-Sept. 8 with right shoulder inflammation.
- PERSONAL: Anthony Ray Swarzak... resides in Fort Lauderdale, FL, with wife, Elizabeth, and daughter, Evelyn...Louisville Slugger preseason High School All-America as a senior at Nova High School (FL) in 2004.

SWARZAK's CAREER HIGHS

MOST STRIKEOUTS:

STARTER: 6 — 3 times, last: 9/27/11 at KC w/MIN RELIEVER: 5 — 3 times, last: 9/2/13 at HOU w/MIN LOW-HIT GAME: None LONGEST WINNING STREAK:

4 — 9/10/13-7/23/14 w/MIN LONGEST LOSING STREAK:

6 — 8/1/09-5/23/11 w/MIN MOST INNINGS PITCHED:

STARTER: 8.0 – 2 times, last: 9/5/11 (#1) vs. CWS w/MIN

RELIEVER: 6.0 — 6/10/11 vs. TEX w/MIN

- CARÉER: Has appeared in 9 Major League seasons with the Twins (2009, 2011-14), Indians (2015), Yankees (2016), White Sox (2017), Brewers (2017) and Mets (2018)...made the start and earned the win in his big league debut with the Twins on May 23, 2009 vs. Milwaukee... selected by the Twins in the 2nd round of the 2004 Draft out of Nova High School (Davie, FL).
- **2004:** Began his pro career with the GCL Twins and led the club in wins (5) and starts (9)... after the year, was named the Twins 7th-best prospect by *Baseball America*.
- 2005: Split the season between Single-A Beloit and High-A Fort Myers, combining to rank 2nd in strikeouts (156) and 3rd in wins (12) among Twins minor leaguers...Midwest League All-Star...ranked the 5th-best prospect in the Twins minor league system following the year.
- **2006:** Led the Florida State League in strikeouts...ranked the 5th-best prospect in the Twins minor leagues after the season (*Baseball America*).
- 2007: Started the year with Double-A New Britain...suspended 50 games for violation of the Minor League Drug Prevention and Treatment Program...reinstated on June 11...named the 5th-best prospect in the Twins organization by Baseball America after the year.
- **2008:** Made 20 starts with Double-A New Britain...promoted to Triple-A Rochester on July 28...named the Twins 6th-best prospect by *Baseball America* following the season.
- 2009: Made his big league debut in a start with the Twins on May 23 vs. Milwaukee and earned the win after tossing 7.0 scoreless innings...became the first starting pitcher in Twins history to throw at least 7.0 scoreless frames in his ML debut...selected to the Triple-A All-Star Game but did not play due to his promotion.
- **2010:** Spent the entire season with Triple-A Rochester...on the disabled list, April 14-May 23, with a broken bone in his right foot after being struck by a batted ball.
- 2011: Carried a no-hitter into the 8th inning on May 28 vs. Los Angeles-AL (1-out double to Peter Bourjos); took a no-decision after working 8.0 scoreless frames in the Twins 10-inning, 1-0 win...began the season with Triple-A Rochester, where he was the Red Wings Opening Day starter for the second year in a row.
- 2012: Made his first career Opening Day roster with Minnesota...began the season in the Twins starting rotation before being moved to the bullpen on April 22 for the remainder of the season...on 15-day disabled list, July 26-Aug. 15, with a mild right rotator cuff strain.
- 2013: Led all relievers with 96.0 innings pitched...spent the entire season with Minnesota after earning a spot on his 2nd career Opening Day roster...led the Majors in relief appearances of 2.0+ innings (26) and 3.0+ innings (10).

SWARZAK (continued)

- 2014: Appeared in 50 games with the Twins, including 4 starts...worked at least 2.0 innings in relief on 13 occasions, including 6 outings of 3.0+ innings.
- 2015: Signed with Cleveland as a minor league free agent on Jan. 15 and earned a spot on the Indians Opening Day roster...made 6 appearances with Triple-A Columbus...signed with Doosan of the Korea Baseball Organization, where he appeared in 20 games (17 starts).
- 2016: Signed with the Yankees as a free agent on Jan. 14...started the season with Triple-A Scranton/Wilkes-Barre, where he had 7 saves in 15 games (6 starts)...appeared in 26 games out of the bullpen with the Yankees.
- 2017: On Jan. 20, signed a minor league deal with the White Sox...earned a spot on the White Sox Opening Day roster and opened the season with 19.2 scoreless innings (15 games)...was acquired by Milwaukee on July 26...between the two clubs, posted a 2.33 ERA (20 ER, 77.1 IP) and averaged a career-best 10.6 K/9.0 IP (91 K, 77.1 IP).

POSTSEASON EXPERIENCE: None.

SWARZAK's PLAYING RECORD

							_											
YEAR	CLUB	W-L	ERA	G	GS	CG	SH0	SV	IP	Н	R	ER	HR	HB	BB	S0	WP	BK
2004	GCL Twins	5-3	2.63	11	9	0	0	1	48.0	46	20	14	1	1	6	42	2	1
2005	Beloit	9-5	4.04	18	18	0	0	0	91.1	81	48	41	7	7	32	101	3	1
	Fort Myers	3-4	3.66	10	10	0	0	0	59.0	72	25	24	3	1	11	55	1	1
2006	Fort Myers	11-7	3.27	27	27	2	1	0	145.2	131	56	53	8	1	60	131	4	3
2007	New Britain	5-4	3.23	15	14	1	0	0	86.1	78	34	31	6	5	23	76	2	0
	Fort Myers	0-0	2.30	3	3	0	0	0	15.2	14	6	4	0	1	5	18	0	0
2008	New Britain	3-8	5.67	20	20	0	0	0	101.2	126	71	64	12	3	37	76	1	0
	Rochester	5-0	1.80	7	7	0	0	0	45.0	41	14	9	4	4	14	26	1	0
2009	Rochester	4-5	3.28	13	13	0	0	0	79.2	79	31	29	4	3	21	45	2	0
	MINNESOTA	3-7	6.25	12	12	0	0	0	59.0	76	43	41	12	2	20	34	0	0
2010	Rochester	5-12	6.21	22	22	0	0	0	111.2	143	87	77	14	5	38	69	2	0
2011	Rochester	2-1	3.90	6	6	1	0	0	32.1	35	14	14	3	0	7	25	0	0
	MINNESOTA	4-7	4.32	27	11	0	0	0	102.0	111	53	49	9	6	26	55	3	1
2012	MINNESOTA	3-6	5.03	44	5	0	0	0	96.2	106	57	54	15	0	31	62	3	0
2013	MINNESOTA	3-2	2.91	48	0	0	0	0	96.0	89	33	31	7	1	22	69	1	0
2014	MINNESOTA	3-2	4.60	50	4	0	0	0	86.0	100	48	44	5	0	28	47	0	2
2015	CLEVELAND	0-0	3.38	10	0	0	0	0	13.1	18	9	5	1	0	4	13	0	0
	Columbus	0-1	3.60	6	0	0	0	0	5.0	6	2	2	0	0	1	5	1	1
	Doosan	5-7	5.26	20	17	0	0	0	92.1	110	57	54	9	4	30	72	4	1
2016	Scranton/W-B	1-4	3.86	15	6	1	0	7	46.2	47	20	20	4	0	8	43	1	0
	NEW YORK-AL	1-2	5.52	26	0	0	0	0	31.0	28	19	19	10	1	7	31	1	0
2017	CHICAGO-AL	4-3	2.23	41	0	0	0	1	48.1	37	12	12	2	0	13	52	2	0
	MILWAUKEE	2-1	2.48	29	0	0	0	1	29.0	21	9	8	4	2	9	39	0	0
2018	NEW YORK-NL	0-2	6.15	29	0	0	0	4	26.1	28	18	18	6	1	14	31	2	0
	Las Vegas #	2-0	10.13	3	0	0	0	0	2.2	4	3	3	0	0	2	3	3	0
	Brooklyn #	0-0	0.00	1	0	0	0	0	1.0	0	0	0	0	0	0	2	0	0
	Lg Totals	55-54	3.98	177	155	5	1	8	871.2	903	431	385	66	31	265	717	23	7
Korear	n Lg. Totals	5-7	5.26	20	17	0	0	0	92.1	110	57	54	9	4	30	72	4	1
ML To	tals	23-32	4.30	316	32	0	0	6	587.2	614	301	281	71	13	174	433	12	3

SWARZAK's CAREER TRANSACTIONS

- Selected by Minnesota in the 2nd round of the 2004 MLB First-Year Player Draft...signed by Twins scout Brad Weitzel.
- On 15-day disabled list, July 26-Aug. 15, 2012, with a mild right rotator cuff strain.
- Signed by Cleveland as a minor league free agent on Jan. 15, 2015.
- Signed by Doosan (Korea) as a free agent on June 16, 2015.
- Signed by New York-AL as a free agent on January 14, 2016.
- On 15-day disabled list, Aug. 23-Sept. 18, 2016, with right rotator cuff inflammation.
- Signed by Chicago-AL as a minor league free agent on January 20, 2017.
- Acquired by Milwaukee from Chicago-AL in exchange for Ryan Cordell (of) on July 26, 2017.
- Signed by New York-NL to a 2-year contract through 2019 on Dec. 15, 2017.
- On 10-day disabled list, April 2 (retroactive to 4/1)-June 4, 2018, with a strained left oblique...included rehab assignment with Las Vegas.
- On 10-day disabled list, Aug. 5 (retroactive to 8/4)-Sept. 8, 2018, with right shoulder inflammation...included rehab assignment with Brooklyn.
- Acquired by Seattle from New York-NL along with Jay Bruce (of), Gerson Bautista (rhp), Jarred Kelenic (cf) and Justin Dunn (rhp) in exchange for Robinson Canó (inf), Edwin Díaz (rhp) and cash considerations on Dec. 3, 2018.



SAM TUIVAILALA (26)

POSITION: Right-Handed Pitcher

AGE: 26 **BORN:** 10-19-92 in San Mateo, CA

BATS: Right THROWS: Right HEIGHT: 6-3 WEIGHT: 225

ML SERVICE: 2 years, 82 days

CONTRACT STATUS: Signed through 2019

ACQUIRED: In trade with St. Louis Cardinals in exchange for Seth

Elledge (rhp) on July 27, 2018.

PRONUNCIATION: Tuivailala (too-ee-vai-LULL-lah)

2018:

- The Totals In 36 appearances between St. Louis and Seattle, was 4-3 with 4 holds and a 3.41 ERA (14 ER, 37.0 IP) with 30 strikeouts and 12 walks.
- Seattle Totals In 5 games with the Mariners, was 1-0 with a 1.69 ERA (1 ER, 5.1 IP) with 4 strikeouts and 1 walk.
- Bird Land Went 3-3 with 4 holds and a 3.69 ERA (13 ER, 31.2 IP) with 26 strikeouts and 11 walks in 31 relief appearances with St. Louis.
- Going for Distance Logged 9 outings of at least 5 outs...in those 9 games, had a 1.72 ERA (3 ER, 15.2

IP) with 11 strikeouts, 2 walks and a .203 (12x59) average against.

TUIVAILALA'S CAREER HIGHS

MOST STRIKEOUTS:

3 – 4 times, last: 6/1/18 vs. PIT w/STL LOW-HIT GAME: None

LONGEST WINNING STREAK:

3 – 7/21-8/6/18

LONGEST LOSING STREAK:

3 – 5/30-6/20/18 **MOST INNINGS:**

3.0 – 8/20/17 at Pittsburgh w/STL last: 7/1/15 vs. CLE w/TB RELIEVER: 4.0 – 5/26/14 at TOR w/TB

2×E0) avorago against

- Rough on Right Held opposing right-handed batters to a .225 (20x89) average against
 with just 3 extra-base hits, while opposing lefties hit .356 (21x59) with 9 extra-base hits.
- Trade Acquired by Seattle from St. Louis for minor leaguer Seth Elledge (rhp) on July 27.
- Sidelined Exited the game on Aug. 8 at Texas in the 6th inning with a ruptured right Achilles tendon...placed on the 10-day disabled list on Aug. 9...underwent surgery on Aug. 15 in San Francisco; orthopedic surgeon Dr. Ken Akizuki — the Giants' team surgeon — performed the procedure...transferred to the 60-day DL on Aug. 1.
- PERSONAL: Samuel Johnathan Tuivailala...resides in San Mateo, CA...was a 3-sport athlete at Aragon High School in San Mateo, CA, garnering 1st-team All-Conference selections in baseball, basketball and football...pitched and played shortstop in high school posting marks of a 6-0 record,1.28 ERA and 77 strikeouts in 60.1 innings on the mound his senior season while batting .324 with 5 home runs and 21 RBI playing shortstop...threw a nohitter with 17 strikeouts...committed to Fresno State before signing with the Cardinals.
- **2010:** Appeared in 24 games at shortstop and 15 games in the outfield for the GCL Cardinals...hit his first pro home run off Juan Urbina vs. GCL Mets on Aug. 12.
- 2011: Started 43 games at shortstop and ranked 2nd on the team with 40 hits for the GCL Cardinals.
 2012: Struck out batters in 24 of 28 games...converted from shortstop to pitcher...began the season in Rookie-League Johnson City, made one appearance at DH vs. Greeneville (6/20) and hit a home run in his first at-bat...made 11 relief appearances and struck out 23 batters in 13.0 innings...made one appearance in the Appalachian League playoffs.
- **2013:** Struck out 32% of all batters faced (306 K/956 TBF) in the minor leagues with a 12.4 strikeout/9 IP ratio...ranked 3rd among Cardinals minor league pitchers with a 12.74 SO/9 IP and 6th in toughest to homer off with zero home runs in 159 total batters faced.
- 2014: Began the season in Single-A Palm Beach and advanced to St. Louis by the end of the season, making appearances in Double-A Springfield and Triple-A Memphis along the way...led all of the minor leagues with 14.55 K/9 IP...his 97 minor league strikeouts ranked 4th among all relief pitchers who did not record a start...made his Major League debut on Sept. 9 at Cincinnati...posted combined marks of 2-2 with a 3.15 ERA in 48 minor league appearances...allowed only one home run to 256 total batters faced...promoted to Triple-A Memphis on Aug. 31 and made 2 appearances with 1 save...pitched in one game in the PCL playoffs...played for Peoria in the Arizona Fall League...selected to the AFL All-Star Game...recognized as having the "Best Fastball" in both the Florida State and Texas Leagues by Baseball America...also recognized as a High-A All-Star at Relief Pitcher by Baseball America after the season.

TUIVAILALA (continued)

2015: Split season between St. Louis and Triple-A Memphis, making 43 appearances with Memphis and 14 with the Cardinals...recorded 9 straight scoreless appearances in St. Louis (5/19-8/29)...struck out 11 over his last four ML appearances...named a PCL Mid-Season All-Star but did not play due to promotion to St. Louis...of his 43 appearances in Memphis, 35 were scoreless...was 17-for-17 in save opportunities to rank 4th in the PCL...named "Best Reliever" in the PCL by Baseball America following the season.

2016: Split the season between St. Louis and Triple-A Memphis, making 42 appearances in Triple-A and 12 with the Cardinals over four stints...named a PCL Mid-Season All-Star but did not pitch due to promotion to St. Louis...ranked 4th in the PCL in games finished (33) and 5th in saves (17)...fanned 72 batters in 46.2 IP, 7th-most among non-starters in the PCL...recorded 13.88 K/9.0 IP, which would have ranked 2nd in the PCL if qualified...led all Cardinals minor leagues in saves and strikeouts-per-9.0-innings...nine of 12 appearances with St. Louis were scoreless.

2017: Divided his season between Triple-A Memphis and the Major Leagues, with five recalls to St. Louis...appeared in a career-high 37 big league games...led NL rookie relievers with 1.06 GIDP/9 IP...ranked 3rd among NL rookie relief pitchers with a 1.09 WHIP...his 37 games (42.1 IP) with no inherited runners were the most in Cardinals history and the most since the Padres Joaquin Benoit had 67 games (65.1 IP) in 2015...made 7 appearances of 2.0 or more innings, tied for the team lead with Tyler Lyons...had 19 games finished, 2nd on the club behind Seung Hwan Oh (38)...held opposing batters to a .111 (3x27) average against with runners in scoring position...struck out a batter in 25 of 37 appearances... earned his first Major League win on May 7 at Atlanta...pitched on consecutive days four times...finished the season with four straight scoreless appearances of 1.0 inning each... threw a season-high 3.0 scoreless innings on Aug. 20 at Pittsburgh during the MLB Little League Classic in Williamsport, PA.

POSTSEASON EXPERIENCE: None.

TUIVAILALA'S PITCHING RECORD

YEAR	CLUB	W-L	ERA	G	GS	CG	SH0	SV	IP	Н	R	ER	HR	HB	BB	S0	WP	BK
2012	Johnson City	0-0	4.15	11	0	0	0	0	13.0	12	6	6	1	0	13	23	1	0
2013	Peoria	0-3	5.35	28	0	0	0	1	35.1	31	22	21	0	4	20	50	4	0
2014	Palm Beach	0-1	3.58	29	0	0	0	3	37.2	29	16	15	1	2	18	64	4	0
	Springfield	2-1	2.57	17	0	0	0	1	21.0	18	8	6	0	1	9	30	2	0
	Memphis	0-0	0.00	2	0	0	0	1	1.1	1	0	0	0	1	0	3	1	0
	ST LOUIS	0-0	36.00	2	0	0	0	0	1.0	5	4	4	2	0	2	1	0	0
	AZL Cardinals	1-0	1.29	12	0	0	0	5	14.0	10	3	2	0	0	8	13	3	0
2015	Memphis	3-1	1.60	43	0	0	0	17	45.0	28	9	8	2	3	26	43	6	0
	ST LOUIS	0-1	3.07	14	0	0	0	0	14.2	13	5	5	2	0	8	20	3	0
2016	Memphis	3-2	5.21	42	0	0	0	17	46.2	47	27	27	3	1	22	72	3	0
	ST LOUIS	0-0	6.00	12	0	0	0	0	9.0	12	6	6	0	2	6	7	1	0
2017	ST LOUIS	3-3	2.55	37	0	0	0	0	42.1	35	12	12	4	2	11	34	2	0
	Memphis	1-0	1.27	18	0	0	0	6	21.1	13	3	3	2	2	3	21	0	0
2018	ST LOUIS	3-3	3.69	31	0	0	0	0	31.2	35	14	13	3	2	11	26	4	0
	Memphis #	0-0	2.25	3	1	0	0	1	4.0	3	1	1	0	0	1	3	0	0
	SEATTLE	1-0	1.69	5	0	0	0	0	5.1	6	1	1	0	0	1	4	1	0
Minor	Lg Totals	9-8	3.47	193	1	0	0	47	225.1	182	92	87	9	14	112	309	21	0
ML To	tals	7-7	3.55	101	0	0	0	0	104.0	106	42	41	11	6	39	92	11	0

MLB Rehab Assignment

TUIVAILALA'S PLAYING RECORD

YEAR CLUB	AVG	G	AB	R	Н	TB	2B	3B	HR	RBI	SH	SF	HB	BB	S0	SB	CS	SLG	OBP
2010 GCL Cardinals	.178	42	129	23	23	33	4	0	2	9	1	1	2	29	35	0	4	.256	.335
2011 GCL Cardinals	.253	44	158	19	40	52	9	0	1	15	1	1	7	12	39	2	2	.329	.331
Minor Lg Totals	.218	279	293	43	64	89	13	0	4	25	2	2	9	41	77	2	6	.304	.330

TUIVAILALA'S CAREER TRANSACTIONS

- Selected by St. Louis in the 3rd round of the 2010 June draft...signed June 15, 2010.
- On 10-day disabled list, April 12 May 3, 2018, with left knee strain...included a rehab assignment with Memphis.
- Acquired by Seattle from St. Louis in exchange for Seth Elledge (rhp) on July 27, 2018.
- On 10-day disabled list, Aug. 9 end of 2018 season, with strained right Achilles (transferred to 60-day Aug. 14).



DANIEL VOGELBACH (20)

POSITION: Infielder

AGE: 26 BORN: 12-17-1992 in Orlando, FL

BATS: Left THROWS: Right HEIGHT: 6-0 WEIGHT: 263

ML SERVICE: 138 days

CONTRACT STATUS: Signed through 2019

ACQUIRED: In trade with Chicago-NL with Paul Blackburn (rhp) in exchange for Mike Montgomery (lhp), Jordan Pries (rhp), on July 20, 2016.

PRONUNCIATION: Vogelbach (VOE-gull-back)

2018

- The Totals Hit .207 (18x87) with 9 runs, 2 doubles, 4 home runs, 13 RBI, 2 HBP, 13 walks and a .324 on-base percentage in 37 games with Seattle.
- In a Pinch Belted a pinch-hit grand slam home run with 2 outs in top of the 8th on Sept. 17 at Houston in the Mariners 4-1 win...became the 3rd Mariners player in club history with a pinch-hit grand slam home run, joining Franklin Gutierrez (7/21/15 at DET) and Ben Broussard (4/21/07 at LAA).

VOGELBACH'S CAREER HIGHS

MOST HITS: 2 - 4 times, last: 4/14/18 vs. OAK

MOST HOME RUNS:

1 — 4 times, last: 9/17/18 at HOU MOST RBI: 4 — 9/17/18 at HOU MOST STOLEN BASES: None LONGEST HITTING STREAK: 2 — 9/27-29/18

CAREER GRAND SLAMS: 1 — 9/17/18 at HOU

- Roster Notes Named to his first career Opening Day roster...appeared in 5 stints with the Mariners: Opening Day – April 25, May 22-27, June 8-14, July 20-30 and Sept. 4 – end of season.
- Goodbye Baseball Belted his first career Major League home run a 2-out, 2-run shot –
 off Chris Hatcher in 7th inning on April 13 vs. Oakland.
- Hit It (Over) Here Crushed a 433-foot home run over the Hit It Here Cafe off Emilio Pagán in the 7th inning on April 14 vs. Oakland.
- Off and Running Recorded his first hit and first RBI of 2018 on April 4 at San Francisco...
 went 2-for-4 with 1 double and 1 RBI.
- Rainiers Report In 84 games with Triple-A Tacoma, hit .290 (86x297) with 54 runs, 16 doubles, 20 home runs, 60 RBI, 77 walks, a .434 on-base percentage and a .545 slugging percentage (.979 OPS).
- Leaderboard Led the Pacific Coast League in on-base percentage, while ranking 2nd in walks, 3rd in OPS, 6th in slugging and T14th in home runs.
- PERSONAL: Daniel Vogelbach...graduated from Bishop Verot High School in Fort Myers, FL...led Bishop Verot High School to the Florida 3-A Baseball State Championship in 2011...selected by the Cubs in the 2nd round of the 2011 MLB First-Year Player Draft; signed by Cubs scout Lukas McKnight...represented the United States in the Pan American Games in Ajax, Ontario, July 10-19, 2015.
- **CAREER:** Spent most of his minor league career in the Cubs organization (2011-16) before making his ML debut with Seattle in 2016...in parts of three Major League seasons with the Mariners, is a career .197 (25x127) hitter with 4 home runs and 15 RBI in 61 career games...enters 2019 with a career .395 minor league on-base mark.
- 2011: Batted .292 (7x24) with 3 doubles, 1 home run and 6 RBI in 6 games with the AZL Cubs...first-career home run on Aug. 25 vs. AZL Giants (3x5 with 1 home run and 3 RBI).
- **2012:** Split season with AZL Cubs and Single-A Boise, hitting a combined .322 (79x245) with 39 runs, 21 doubles, 3 triples, 17 home runs and 62 RBI in 61 games...selected to 2012 Topps/Minor League Baseball short-season All-Star Team...began season with AZL Cubs and hit .324 (33x102) with 7 home runs and 31 RBI in 24 games...promoted to Boise on July 24 and hit .322 (46x143) with 10 home runs and 31 RBI...homered in 5 straight games, Aug. 5-10, going 8-for-21 with 7 home runs and 11 RBI during the stretch.
- 2013: Split season between Single-A Kane County and Single-A Daytona, hitting a combined .284 (137x483) with 23 doubles, 19 home runs and 76 RBI...hit .284 (123x433) with 55 runs, 21 doubles, 17 home runs and 71 RBI in 114 games with Kane County...Midwest league West Division All-Star...promoted to Daytona in August, where he appeared in 17 games, hitting .280 (14x50) with 2 doubles, 2 home runs and 5 RBI...named 7th best Cubs prospect heading into the season by Baseball America.

VOGELBACH (continued)

- 2014: Spent most of season with Single-A Dayton, hitting .268 (129x482) with 71 runs, 28 doubles, 16 home runs and 76 RBI in 132 games...was organization's 9th best prospect by Baseball America entering season.
- 2015: Hit .272 (69x254) with 41 runs, 16 doubles, 7 home runs and 39 RBI in 76 games with Double-A Tennessee...named to the Southern League Mid-Season All-Star Team and belted a 3-run home run in the All-Star Game...represented the United States in the Pan American games in Ajax, Ontario, July 10-19...had 2 stints on the disabled list, May 26-June 9 with a right hamstring strain and July 4-Aug. 20 with a right oblique strain.
- 2016: Acquired by the Mariners along with Paul Blackburn (rhp) from Chicago-NL in exchange for Mike Montgomery (lhp) and Jordan Pries (rhp) on July 20...in 8 games with the Mariners, went 1-for-12 (.083)...made his Major League debut on Sept. 12 at Los Angeles-AL...recorded his first Major League hit (a single) on Sept. 13 at the Angels... in 44 games with Triple-A Tacoma, hit .240 (37x154) with 26 runs, 7 doubles, 7 home runs, 32 RBI, a .404 OBP and a .422 slugging percentage...prior to joining the Mariners organization, hit .318 (97x305) with 53 runs, 18 doubles, 2 triples, 16 home runs, 64 RBI, a .425 OBP and a .548 slugging percentage in 89 games with Triple-A lowa (CHC)...led the Pacific Coast League in walks (97) while also ranking 2nd in on-base percentage (.417), 3rd in RBI (96), 4th in OPS (.923), 5th in total bases (232), T6th in home runs (23) and 8th in runs (79)...recorded his 4th minor league season with at least 15 home runs, while setting career-highs in runs, home runs, RBI, walks and on-base percentage.
- 2017: Went 6-for-28 (.214) with 1 double, 2 RBI and 3 walks in 16 games over 3 stints (4/23-5/2, 5/21-22 and 9/5-end of season) with Seattle...spent most of the season with Triple-A Tacoma, where he hit .290 (133x459) with 65 runs, 25 doubles, 17 home runs, 83 RBI, 76 walks, a .388 on-base percentage and a .455 slugging mark in 125 games...led the Pacific Coast League in walks...also ranked 10th in OBP and 12th in RBI.

POSTSEASON EXPERIENCE: None.

VOGELBACH'S PLAYING RECORD

YEAR	CLUB	AVG	G	AB	R	Н	ТВ	2B	3B	HR	RBI	SH	SF	НВ	ВВ	S0	SB	CS	SLG	OBP
2011	AZL Cubs	.292	6	24	4	7	13	3	0	1	6	0	0	1	2	2	1	0	.542	.370
2012	AZL Cubs	.324	24	102	16	33	70	12	2	7	31	0	1	0	12	14	1	0	.686	.391
	Boise	.322	37	143	23	46	87	9	1	10	31	0	0	2	23	34	0	1	.608	.423
2013	Kane County	.284	114	433	55	123	195	21	0	17	71	0	8	2	57	76	4	4	.450	.364
	Daytona	.280	17	50	13	14	22	2	0	2	5	0	0	0	16	13	1	0	.440	.455
2014	Daytona	.268	132	482	71	129	207	28	1	16	76	0	7	5	66	91	4	4	.429	.357
2015	Tennessee	.272	76	254	41	69	108	16	1	7	39	0	2	0	57	61	1	1	.425	.403
	AZL Cubs	.455	5	11	4	5	7	2	0	0	0	0	0	0	6	1	0	0	.636	.647
2016	lowa	.318	89	305	53	97	167	18	2	16	64	0	2	3	55	67	0	0	.548	.425
	Tacoma	.240	44	154	26	37	65	7	0	7	32	0	1	1	42	34	0	0	.422	.404
	SEATTLE	.083	8	12	0	1	1	0	0	0	0	0	0	0	1	6	0	0	.083	.154
2017	Tacoma	.290	125	459	65	133	209	25	0	17	83	0	5	1	76	98	3	1	.455	.388
	SEATTLE	.214	16	28	0	6	7	1	0	0	2	0	0	0	3	9	0	0	.250	.290
2018	SEATTLE	.207	37	87	9	18	32	2	0	4	13	0	0	2	13	26	0	0	.368	.324
	Tacoma	.290	84	297	54	86	162	16	0	20	60	0	3	1	77	59	0	1	.545	.434
Minor	Lg Totals	.287	753	2714	425	779	1312	159	7	120	498	0	29	16	489	550	15	12	.483	.395
ML To	tals	.197	61	127	9	25	40	3	0	4	15	0	0	2	17	41	0	0	.315	.301

VOGELBACH'S CAREER TRANSACTIONS

- Selected by Chicago-NL in the 2nd round of the 2011 MLB First-Year Player Draft.
- Acquired by Seattle in a trade with Chicago-NL with Paul Blackburn (rhp), in exchange for Mike Montgomery (lhp) and Jordan Pries (rhp) on July 20, 2016.

4-S	TRIKEOU	T INNING		
Pitcher	Date	Opp.	Inning	
Matt Young	9/9/90	at BOS	1st	
Kazuhiro Sasaki	4/4/03	at TEX	9th	
Félix Hernández	6/3/10	vs. MIN	8th	
James Paxton	9/6/16	vs. TEX	1st	

THE INVITED PLAYERS

DUSTIN ACKLEY (4)

POSITION: Outfielder

AGE: 30, turns 31 on Feb. 26

BATS: Left

THROWS: Right

BORN: 2-26-1988 in Winston-Salem, NC
HEIGHT: 6-1

WEIGHT: 205

ML SERVICE: 5 years, 87 days

ACQUIRED: Signed as a free agent on Jan. 10, 2019.

2018: Hit .286 (69x241) in 72 games with Triple-A Salt Lake (LAA).

PERSONAL: Dustin Michael Ackley...resides in Lapeer, MI, with wife, Justine, and son, Parson...father, John, played in the Red Sox organization...ended his college career as the top hitter in UNC history (.412/346x840) mark...helped UNC to three straight CWS trips. 2009: 2nd overall pick by Seattle in the 2009 June Draft...signed to a 5-year ML contract on Aug. 17 and added to 40-man roster...played in the Arizona Fall League, including the AFL Rising Stars Showcase...2010: Split season between Double-A West Tenn and Triple-A Tacoma...combined to bat .267 (134x501) with 33 doubles, 8 triples, 7 home runs and 51 RBI...promoted to Tacoma on July 14 and made Triple-A debut on July 15 at Reno...homered in first Triple-A plate appearance...made switch to second base prior to spring training...named MVP of Arizona Fall League...won the AFL batting title with a .424 (28x66) mark...played in AFL Rising Stars Showcase...listed by Baseball America as the No. 2 (Southern League), No. 2 (Arizona Fall League) and No. 5 (Pacific Coast League) prospect...2011: Hit .273 (91x333) with 16 doubles, 7 triples, 6 home runs and 36 RBI in 90 games during rookie campaign...named Mariners MVP by the Seattle chapter of the BBWAA... Baseball America All-Rookie team... ML debut June 17 vs. Philadelphia; singled in first career plate appearance (off Roy Oswalt)...hit first ML home run June 18 vs. Philadelphia; 5th career plate appearance...began season with Tacoma, batting .303 (82x271) in 66 games...2012: Appeared in 153 games with the Mariners, batting .226 (137x607) with 84 runs, 22 doubles, 2 triples, 12 home runs, 50 RBI and 59 walks...2013: Hit .253 (97x384) with 18 doubles, 2 triples, 4 home runs and 31 RBI in 113 games...made his first Major League appearance in the outfield (cf) June 28 vs. Chicago-NL...optioned to Triple-A Tacoma on May 26 and made transition to the outfield...recalled to Seattle on June 25...hit .365 (38x104) in 25 games with the Rainiers...2014: Hit .245 (123x502) with 64 runs, 27 doubles, 4 triples, 14 home runs and 65 RBI in 143 games with the Mariners... established career-highs in doubles (27), home runs (14) and RBI (65), first career multihomer game May 11 vs. Kansas City...homered in three consecutive plate appearances May 10-11...2015: Split the season between Seattle and New York-AL after being acquired by the Yankees on July 30...in 85 games with the Mariners, hit .215 (40x186)...after joining the Yankees, hit .288 (15x52) with 9 extra-base hits (3 2B, 2 3B, 4 HR) and 11 RBI in 23 games...on 15-day DL, Aug. 4-Sept. 1 with a right lumbar strain...2016: Made 5th career Opening Day roster, 1st with the Yankees...appeared in 28 games during injuryplagued campaign, batting .148 (9x61)...placed on 15-day disabled list May 30 with a right shoulder dislocation; transferred to 60-day DL June 4...underwent right shoulder labral repair surgery June 3...2017: Signed a minor league deal with the Angels on Feb. 4...spent the season with Triple-A Salt Lake, where he hit .261 (115x441) in 116 games.

ACKLEY'S PLAYING RECORD

YEAR	CLUB	AVG	G	AB	R	Н	TB	2B	3B	HR	RBI	SH	SF	HB	BB	S0	SB	CS	SLG	OBP
2010	West Tenn	.263	82	289	42	76	111	21	4	2	28	0	1	5	55	41	8	2	.384	.389
	Tacoma	.274	52	212	37	58	93	12	4	5	23	0	3	2	20	38	2	1	.439	.338
2011	Tacoma	.303	66	271	57	82	132	17	3	9	35	3	1	1	55	38	7	3	.487	.421
	SEATTLE	.273	90	333	39	91	139	16	7	6	36	0	3	0	40	79	6	0	.417	.348
2012	SEATTLE	.226	153	607	84	137	199	22	2	12	50	1	1	0	59	124	13	3	.328	.294
2013	SEATTLE	.253	113	384	40	97	131	18	2	4	31	4	1	1	37	72	2	3	.341	.319
	Tacoma	.365	25	104	21	38	52	8	0	2	14	1	0	2	19	14	0	0	.500	.472
2014	SEATTLE	.245	143	502	64	123	200	27	4	14	65	3	2	3	32	90	8	4	.398	.293
2015	SEATTLE	.215	85	186	22	40	68	8	1	6	19	3	3	1	14	38	2	2	.366	.270
	NEW YORK-AL	.288	23	52	6	15	34	3	2	4	11	0	1	0	4	7	0	0	.654	.333
	Scranton/Wilkes-Bar	re .471	5	17	4	8	15	1	0	2	4	0	0	1	1	3	1	0	.882	.526
2016	NEW YORK-AL	.148	28	61	6	9	9	0	0	0	4	0	1	0	8	9	0	0	.148	.243
2017	Salt Lake	.261	116	441	66	115	166	27	3	6	59	2	6	2	54	71	3	2	.376	.340
2018	Salt Lake	.286	72	241	32	69	96	13	1	4	39	1	4	1	37	32	1	0	.398	.378
Minor	Lg Totals	.283	418	1575	259	446	665	99	15	30	202	7	15	14	241	237	22	8	.422	.380
ML To	tals	.241	635	2125	261	512	780	94	18	46	216	11	12	5	194	419	31	12	.367	.304

JACK ANDERSON (79)

POSITION: Right-Handed Pitcher

AGE: 25 BORN: 1-10-94 in Chicago, IL BATS: Right THROWS: Right HEIGHT: 6-3 WEIGHT: 210

ML SERVICE: None

ACQUIRED: Selected by Seattle in the 23rd round of the 2016 MLB First-Year Player Draft; signed by Mariners scout Ross Vecchio.

2018: Received the "60 ft., 6 in. Club Award" from the Mariners, recognizing the pitcher in the organization who best embodied the Control the Zone philiopsophy...in 44 games with High-A Modesto, was 2-4, 2.68 (16 ER, 53.2 IP) with 2 saves...struck out 57 strikeouts and walked 14...led Modesto and ranked 3rd in the Cal League with 9 holds...did not allow an earned run in 19 of his last 24 games, lowering his season ERA from 4.09 to 2.68.

PERSONAL: Jack Donald Anderson...resides in Evanston, IL...graduated Evanston Township (IL) High School in 2012...graduated Penn State University in 2016.

2016: Spent most of the season with the Rookie AZL Mariners, but made season debut and final appearance of the season with Short-A Everett...his 6 saves ranked T2nd in the AZL...2017: Made 43 relief appearances combined between Single-A Clinton and High-A Modesto...limited opponents to a .238 (64x269) average, while walking 22 and striking out 75...promoted to Modesto on July 21...ranked 11th in the Cal League with 6 holds.

ANDERSON'S PLAYING RECORD

YEAR	CLUB	W-L	ERA	G	GS	CG	SH0	SV	IP	Н	R	ER	HR	HB	BB	S0	WP	BK
2016	Everett	0-0	0.00	2	0	0	0	0	2.0	2	0	0	0	0	1	0	0	0
	AZL Mariners	3-1	1.89	16	0	0	0	6	19.0	19	10	4	0	2	6	18	3	0
2017	Clinton	3-2	1.75	27	0	0	0	3	51.1	42	18	10	0	4	13	54	1	0
	Modesto	0-3	4.43	16	0	0	0	1	20.1	22	10	10	0	1	9	21	2	0
2018	Modesto	2-4	2.68	44	0	0	0	2	53.2	54	25	16	0	4	14	57	2	1
Minor	Lg Totals	8-10	2.46	105	0	0	0	12	146.1	139	63	40	0	-11	43	150	8	1

ORLANDO CALIXTE (41)

POSITION: Infielder/Outfielder

AGE: 27 BORN: 2-3-92 in Santo Domingo, Dominican Republic BATS: Right THROWS: Right HEIGHT: 6-0 WEIGHT: 183

ML SERVICE: 0 years, 72 days

ACQUIRED: Signed as a free agent on Nov. 16, 2018.

PRONUNCIATION: Calixte (Cah-LEEKS-tay)

2018: Hit .270 (108x400) with 52 runs, 15 doubles, 3 triples, 11 home runs, 48 RBI and 14 stolen bases in 125 games with Triple-A Sacramento...appeared defensively at 6 positions: shortstop, third base, right field, left field, second base and center field.

PERSONAL: Orlando Calixte...resides in Distrito Nacional, Dominican Republic.

CAREER: Originally signed with Kansas City as a non-drafted free agent on Aug. 28, 2010... ML debut with the Royals on April 19, 2015 vs. Oakland...signed with San Francisco prior to 2017 season...has appeared in parts of 2 seasons with the Royals (2015) and Giants (2017).
2010: Made his pro debut with the DSL Royals, appearing in 20 games...2011: In 81 games with Single-A Kane County, hit .208 (60x289)...2012: Entered the season as the 10th-best prospect in the Carolina League according to Baseball America...split the year between Single-A Kane County and High-A Wilmington...hit .281 (72x256) with 10 home runs in

prospect in the Carolina League according to *Baseball America*...split the year between Single-A Kane County and High-A Wilmington...hit .281 (72x256) with 10 home runs in 62 games at Wilmington...2013: Named the 18th-best prospect in the Texas League by *Baseball America* heading into the year...Texas League All-Star...*MiLB.com* Organization All-Star...in 123 games with Double-A Northwest Arkansas, hit .250 (121x484)...2014: Tabbed the Royals 9th-best prospect entering the season by *MLB.com*...Texas League All-Star...spent the season with Double-A Northwest Arkansas for the second year in a row, batting .241 (90x374) in 96 games...2015: Made his ML debut April 19 vs. Oakland, filling in for an injured Alcides Escobar...also pinch-hit on May 6 vs. Cleveland...spent most of the season with Triple-A Omaha, where he hit .229 (81x354)...his 22 steals were 12th-most in the PCL...2016: Split the season between Double-A Northwest Arkansas (38 G) and Triple-A Omaha (88 G), combining to bat .274 in 126 games...non-tendered by the Royals following the season...signed a minor league deal with the Giants in November...2017: Appeared in 29 games over five stints with the Giants, batting .143 (7x49) with 1 double and 6 RBI...in 97 games with Triple-A Sacramento, hit .243 (92x378).

CALIXTE'S PLAYING RECORD

YEAR	CLUB	AVG	G	AB	R	H	TB	2B	3B	HR	RBI	SH	SF	HB	BB	S0	SB	CS	SLG	OBP
2010	DSL Royals	.227	20	66	10	15	21	6	0	0	12	0	1	0	13	13	3	1	.318	.350
2011	Kane County	.208	81	289	19	60	76	5	1	3	31	4	4	0	20	70	11	4	.263	.256
2012	Kane County	.241	62	228	31	55	106	13	4	10	34	3	2	0	21	44	2	5	.465	.303
	Wilmington	.281	63	256	38	72	109	17	4	4	28	2	2	3	15	65	8	3	.426	.326
2013	NW Arkansas	.250	123	484	59	121	178	25	4	8	36	4	3	3	42	131	14	11	.368	.312
2014	NW Arkansas	.241	96	374	43	90	140	15	1	11	37	6	5	0	27	92	9	5	.374	.288
2015	Omaha	.229	107	354	38	81	120	11	2	8	27	11	0	2	27	84	22	3	.339	.287
	KANSAS CITY	.000	2	3	1	0	0	0	0	0	0	0	0	0	0	0	0	0	.000	.000
2016	NW Arkansas	.295	38	139	26	41	56	9	0	2	14	2	2	0	9	31	14	3	.403	.333
	Omaha	.265	88	332	48	88	142	17	5	9	29	5	2	0	28	68	5	6	.428	.320
2017	Sacramento	.243	97	378	48	92	159	15	5	14	43	2	0	0	21	84	19	4	.421	.283
	SAN FRANCISCO	.143	29	49	5	7	8	1	0	0	6	1	2	0	3	16	1	0	.163	.185
2018	Sacramento	.270	125	400	52	108	162	15	3	11	48	0	4	1	32	96	14	1	.405	.323
Minor	Lg Totals	.249	900	3300	412	823	1269	148	29	80	339	39	25	9	255	778	121	46	.385	.303
ML To	itals	.135	31	52	6	7	8	1_	0	0	6	_1_	2	0	3	16	1_	0	.154	.175

JORGAN CAVANERIO (64)

POSITION: Right-Handed Pitcher

AGE: 24, turns 25 on Aug. 18

BORN: 8-18-94 in Cagua, Venezuela

BATS: Right

THROWS: Right

HEIGHT: 6-1

WEIGHT: 155

ML SERVICE: None

ACQUIRED: Signed as a free agent on Dec. 18, 2018.

2018: Worked exclusively out of the bullpen for the first time in his career...began the season with Double-A Jacksonville (13 G)...spent most of the year with High-A Jupiter (28 G)...at Jupiter, was 6-2 with 3 saves and a 2.54 ERA (13 ER, 46.0 IP) with 42 strikeouts and 5 walks.
PERSONAL: Jorgan Argenis Cavanerio...signed with Miami as an international free agent

on Feb. 16, 2011.

2011: Made pro debut with the DSL Marlins...2012: Made 11 appearances (9 starts) with the GCL Marlins...2013: Went 4-1, 2.74 (13 ER, 42.2 IP) in 9 games (8 starts) with the GCL Marlins...2014: At Short-A Batavia, made 14 starts...2015: Appeared at Single-A Greensboro, High-A Jupiter and Double-A Jacksonville, combining to go 4-11, 4.55 (63 ER, 124.2 IP) in 22 starts...2016: At High-A Jupiter, was 8-12, 4.70 (67 ER, 128.1 IP) in 26 games (22 starts)...2017: With High-A Jupiter, went 4-3, 2.33 (19 ER, 73.1 IP) in 29 games (7 starts).

CAVANERIO'S PLAYING RECORD

YEAR	CLUB	W-L	ERA	G	GS	CG	SH0	SV	IP	Н	R	ER	HR	HB	BB	S0	WP	BK
2011	DSL Marlins	0-3	3.10	12	4	0	0	1	29.0	28	18	10	3	3	6	29	1	2
2012	GCL Marlins	3-2	5.13	11	9	0	0	0	47.1	61	33	27	4	5	13	35	5	0
2013	GCL Marlins	4-1	2.74	9	8	0	0	0	42.2	43	16	13	1	3	10	29	2	0
2014	Batavia	4-6	4.56	14	14	0	0	0	79.0	98	47	40	9	4	14	55	5	1
2015	Greensboro	4-7	4.41	18	18	0	0	0	102.0	116	54	50	9	6	11	73	2	0
	Jupiter	0-3	4.08	3	3	0	0	0	17.2	18	9	8	0	0	1	9	1	0
	Jacksonville	0-1	9.00	1	1	0	0	0	5.0	11	6	5	2	0	2	2	0	0
2016	Jupiter	8-12	4.70	26	22	0	0	0	128.1	156	76	67	12	10	21	73	3	0
2017	Jupiter	4-3	2.33	29	7	0	0	0	73.1	61	27	19	3	9	17	55	4	0
2018	Jacksonville	0-1	4.97	13	0	0	0	0	25.1	32	14	14	3	1	8	26	0	0
	Jupiter	6-2	2.54	28	0	0	0	3	46.0	48	22	13	2	0	5	42	1	0
Minor	Lg Totals	33-41	4.02	164	86	0	0	4	595.2	672	322	266	48	41	108	428	24	3

NABIL CRISMATT (68)

POSITION: Right-Handed Pitcher

AGE: 24 BORN: 12-25-94 in Barranquilla, Colombia

BATS: Right THROWS: Right HEIGHT: 6-1 WEIGHT: 192

ML SERVICE: None

ACQUIRED: Signed as a free agent on Nov. 27, 2018.

2018: Combined for 27 starts between Double-A Binghamton and Triple-A Las Vegas, going

11-10 with a 5.00 ERA (80 ER, 144.0 IP) with 140 strikeouts and 56 walks.

PERSONAL: Nabil Antonio Crismatt...resides in Barranquilla, Colombia.

CRISMATT (continued)

2012: Signed with the Mets as a non-drafted free agent on Aug. 3...made his pro debut with the DSL Mets, going 4-0 in 19 outings...2013: His 8 saves were tied for 12th-most in the DSL...2014: In 19 games with the GCL Mets, was 1-1 with 2 saves and a 2.25 ERA (7 ER, 28.0 IP)...2015: Among Appalachian League leaders, ranked 3rd in strikeouts, 5th in innings and 7th in ERA...in 12 games (8 starts) with Rookie League Kingsport, was 6-1, 2.90 (20 ER, 62.0 IP)...2016: Made stops with Short-Season-A Brooklyn, Single-A Columbia and Double-A Binghamton...combined for a record of 1-4, 2.47 (18 ER, 65.2 IP) with 74 strikeouts and 7 walks...2017: Led Florida State League with 142 strikeouts, while ranking 3rd in innings (145.2 IP) and 11th in ERA (3.95)...in 26 games (25 GS) with High-A St. Lucie, was 6-13, 3.95 (64 ER, 145.2 IP)...made 1 start for Colombia in the WBC.

CRISMATT'S PLAYING RECORD

YEAR	CLUB	W-L	ERA	G	GS	CG	SH0	SV	IP	Н	R	ER	HR	HB	BB	S0	WP	BK
2012	DSL Mets	4-0	4.26	19	0	0	0	0	25.1	21	12	12	1	6	8	23	3	1
2013	DSL Mets	4-2	1.33	24	0	0	0	8	40.2	23	8	6	0	5	13	46	2	0
2014	GCL Mets	1-1	2.25	19	0	0	0	2	28.0	15	8	7	1	0	10	33	0	1
2015	Kingsport	6-1	2.90	12	8	0	0	0	62.0	52	23	20	6	5	12	63	3	1
2016	Brooklyn	0-1	3.19	8	3	0	0	1	31.0	26	11	11	4	0	4	35	5	0
	Columbia	1-2	1.88	4	3	0	0	0	28.2	20	8	6	1	2	2	32	1	0
	Binghamton	0-1	1.50	1	1	0	0	0	6.0	5	1	1	1	0	1	7	0	0
2017	St. Lucie	6-13	3.95	26	25	1	0	0	145.2	161	82	64	17	12	36	142	5	0
2018	Binghamton	8-6	3.59	18	18	1	0	0	105.1	95	49	42	8	7	37	105	6	1
	Las Vegas	3-4	8.84	9	9	0	0	0	38.2	61	40	38	8	4	19	35	0	1
Minor	Lg Totals	33-31	3.64	140	67	2	0	11	511.1	479	242	207	47	41	142	521	25	5

TYLER DANISH (61)

POSITION: Right-Handed Pitcher

AGE: 24, turns 25 on Sept. 12

BATS: Right

THROWS: Right

BORN: 9-12-94 in Brandon, FL
HEIGHT: 6-0
WEIGHT: 200

ML SERVICE: 52 days

ACQUIRED: Signed as a free agent on Dec. 18, 2018.

2018: Made 7 appearances with the White Sox, but spent most of the year with Triple-A Charlotte, going 2-3, 3.01 (24 ER, 71.1 IP) in 33 games (2 GS)...of his 31 relief outings, 20 were of at least 2.0 innings.

PERSONAL: Tyler Michael Danish...resides in Riverview, FL...graduated from Durant (FL) HS in 2013, when he was Louisville Slugger National HS Player of the Year, Florida's "Mr. Baseball" and Class 8A Player of the Year after going 15-1, 0.00 ERA (0 ER, 94.0 IP) in 17 games.

CAREER: Selected by Chicago-AL in the 2nd round (55th overall) of the 2013 Draft...ML debut June 11, 2016 vs. the Royals...has played in 3 big league seasons with Chicago-AL (2016-18). 2013: Made his pro debut with Rookie League Bristol, posting a 1.38 ERA (4 ER, 26.0 IP) in 13 games (1 GS)...promoted to Single-A Kannapolis, where he fanned 6 in 4.0 scoreless frames...cited by Baseball America as "Closest to the Majors" and having the "Best Secondary Pitch" in the White Sox draft class...2014: Went 8-3, 2.08 (30 ER, 129.2 IP) in 25 starts with Single-A Kannapolis and High-A Winston-Salem...led White Sox minor leaguers in ERA...promoted to Winston-Salem on May 15...sidelined with shoulder inflammtion, June 23-July 2...2015: Spent the year with Double-A Birmingham...entered the year ranked by Baseball America as the White Sox No. 7 prospect...2016: Broke into the big leagues, making his debut on June 11 vs. Kansas City...made 3 relief appearances with the White Sox...entered the season tabbed by Baseball America as the No. 6 prospect and as having the best changeup in the White Sox organization... also ranked by MLB.com as Chicago's 5th-best prospect...opened the year at Double-A Birmingham, going 3-7, 4.42 (37 ER, 75.1 IP) in 12 starts...optioned to Triple-A Charlotte for the remainder of the season following his last ML appearance of the year and was 1-3, 5.83 ERA (19 ER, 29.1 IP) in 7 games (5 GS)...made his final start on July 29 before season-ending surgery on his right knee on Aug. 18...2017: Spent the season with Triple-A Charlotte, save for 1 start with the White Sox...added to the White Sox active roster as the 26th man for a doubleheader on May 26...started Game 1 vs. Detroit and earned his first ML win after allowing 3 hits while striking out 6 in 5.0 scoreless frames...returned to Charlotte following the game...entered the season rated by Baseball America as having the best changeup in the White Sox system...in 26 games (25 starts) with Charlotte, was

DANISH's PLAYING RECORD

CLUB	W-L	ERA	G	GS	CG	SHO	SV	IP	Н	R	ER	HR	HB	BB	SO	WP	BK
Bristol	1-0	1.38	13	1	0	0	0	26.0	15	6	4	1	0	5	22	0	0
Kannapolis	0-0	0.00	2	0	0	0	0	4.0	2	0	0	0	0	0	6	0	0
Kannapolis	3-0	0.71	7	7	0	0	0	38.0	28	8	3	0	0	10	25	1	0
Winston-Salem	5-3	2.65	18	18	0	0	0	91.2	87	35	27	7	4	23	78	2	1
Birmingham	8-12	4.50	26	26	2	0	0	142.0	175	82	71	13	5	60	90	3	0
Birmingham	3-7	4.42	12	12	1	1	0	75.1	71	38	37	3	0	16	47	2	0
CHICAGO-AL	0-0	10.80	3	0	0	0	0	1.2	6	2	2	0	0	3	0	0	0
Charlotte	1-3	5.83	7	5	0	0	0	29.1	39	21	19	0	1	10	21	2	0
Charlotte	4-14	5.47	26	25	1	0	0	138.1	175	107	84	18	5	47	71	7	0
CHICAGO-AL	1-0	0.00	1	1	0	0	0	5.0	3	0	0	0	0	6	6	0	0
Charlotte	2-3	3.01	33	2	0	0	0	71.2	63	27	24	6	1	28	53	4	1
CHICAGO-AL	1-0	7.11	7	0	0	0	0	6.1	8	5	5	2	1	4	5	0	0
Lg Totals	27-42	3.93	144	96	4	1	0	616.1	655	324	269	48	16	199	413	21	2
tals	2-0	4.85	11	1	0	0	0	13.0	17	7	7	2	1	13	11	0	0
	Bristol Kannapolis Kannapolis Winston-Salem Birmingham Birmingham CHICAGO-AL Charlotte CHICAGO-AL CHICAGO-AL CHICAGO-AL CHICAGO-AL	Bristol	Bristol	Bristol 1-0 1.38 13 Kannapolis 3-0 0.00 2 Kannapolis 3-0 0.71 7 Kannapolis 3-0 0.71 7 Winston-Salem 5-3 2.65 18 Birmingham 3-7 4.42 12 CHICAGO-AL 0-0 10.80 3 7 Charlotte 4-14 5.47 26 CHICAGO-AL 1-0 0.00 1 26 CHICAGO-AL 1-0 0.00 1 3 3 3 CHICAGO-AL 1-0 7.11 7 3 4	Bristol 1-0 1.38 13 1 Kannapolis 3-0 0.00 2 0 Kannapolis 3-0 0.71 7 0 Kannapolis 5-3 2.65 18 18 Birmingham 8-12 4.50 26 26 Birmingham 3-7 4.42 12 21 CHICAGO-AL 0-0 10.80 3 0 Charlotte 1-3 5.83 7 5 CHICAGO-AL 1-0 0.00 1 1 Charlotte 2-3 3.01 33 2 CHICAGO-AL 1-0 0.00 1 1 CHICAGO-AL 1-0 7.11 7 2 CHICAGO-AL 1-0 7.11 7 2 CHICAGO-AL 1-0 7.11 7 2 CHICAGO-AL 3.93 144 96	Bristol 1-0 1.38 13 1 0 Kannapolis 3-0 0.00 2 0 0 Kannapolis 3-0 0.71 7 7 0 Winston-Salem 5-3 2.65 18 18 0 Birmingham 3-7 4.42 12 12 1 Birmingham 3-7 4.42 12 12 1 CHICAGO-AL 0-0 10.80 3 0 0 Charlotte 4-14 5.47 26 25 1 CHICAGO-AL 1-0 0.00 1 1 0 CHICAGO-AL 1-0 0.00 1 1 0 CHICAGO-AL 1-0 7.11 7 0 0 CHICAGO-AL 1-0 7.11 7 0 0	Bristol 1-0 1.38 13 1 0 0 Kannapolis 3-0 0.01 2 0 0 0 Kannapolis 3-0 0.71 7 7 0 0 Winston-Salem 5-3 2.65 18 18 0 0 Birmingham 3-7 4.42 12 12 1 1 CHICAGO-AL 0-0 10.80 3 0 0 0 Charlotte 1-3 5.83 7 5 0 0 CHICAGO-AL 1-0 0.00 1 1 0 0 CHICAGO-AL 1-0 0.00 1 1 0 0 CHICAGO-AL 1-0 7.11 7 0 0 0 CHICAGO-AL 1-0 7.11 7 0 0 0 CHICAGO-AL 1-0 7.11 7 0 0 0 CHICAGO-AL <t< td=""><td> Bristol</td><td>Bristol 1-0 1.38 13 1 0 0 0 26.0 Kannapolis 3-0 0.00 2 0 0 0 4.0 Kannapolis 3-0 0.71 7 7 0 0 34.0 Winston-Salem 5-3 2.65 18 18 0 0 0 91.2 Birmingham 3-7 4.2 12 1 1 0 70 12.0 CHICAGO-AL 0-0 10.80 3 0 0 0 1.2 Charlotte 1-3 5.83 7 5 0 0 29.1 CHICAGO-AL 1-0 0.00 1 1 0 0 138.1 CHICAGO-AL 1-0 0.00 1 1 0 0 5.0 CHICAGO-AL 1-0 0.00 1 1 0 0 5.0 CHarlotte 2-3 3.01 33 2</td><td> Bristol</td><td> Bristol</td><td> Bristol</td><td> Bristol</td><td> Bristol</td><td> Bristol</td><td> Bristol</td><td> Bristol</td></t<>	Bristol	Bristol 1-0 1.38 13 1 0 0 0 26.0 Kannapolis 3-0 0.00 2 0 0 0 4.0 Kannapolis 3-0 0.71 7 7 0 0 34.0 Winston-Salem 5-3 2.65 18 18 0 0 0 91.2 Birmingham 3-7 4.2 12 1 1 0 70 12.0 CHICAGO-AL 0-0 10.80 3 0 0 0 1.2 Charlotte 1-3 5.83 7 5 0 0 29.1 CHICAGO-AL 1-0 0.00 1 1 0 0 138.1 CHICAGO-AL 1-0 0.00 1 1 0 0 5.0 CHICAGO-AL 1-0 0.00 1 1 0 0 5.0 CHarlotte 2-3 3.01 33 2	Bristol							

JOE DECARLO (54)

POSITION: Catcher

AGE: 25, turns 26 on Sept. 13

BORN: 9-13-93 in Newark, DE
BATS: Right

THROWS: Right

HEIGHT: 6-0

WEIGHT: 205

ML SERVICE: None

ACQUIRED: Selected by Seattle in the 2nd round of the 2012 MLB First-Year Player Draft;

signed by Mariners scout Mike Moriarty.

2018: Limited to only 58 games with Double-A Arkansas due to injury...hit .246 (51x207) with 39 runs, 16 doubles, 8 home runs, 30 RBI, 7 HBP and 22 walks in 58 games... appeared in games at catcher, third base and designated hitter...on the disabled list, July 20-end of season with a right wrist contusion...recorded his 4th career multi-homer game on April 29 at Springfield...had a season-high 7-game hitting streak, May 23-June 1 (.419/13x31)...played with Peoria in the Arizona Fall League.

PERSONAL: Joseph Thomas DeCarlo...resides in Glen Mills, PA...graduated from Garnet Valley (PA) High School in 2012.

2012: With AZL Mariners, 19 of 43 hits went for extra bases (12 2B, 3 3B, 4 HR)...participated in the Mariners Instructional League...2013: Limited to 27 games with Pulaski due to injury...placed on DL on July 31 with sprained left wrist...participated in Mariners Instructional League...2014: Spent season with Single-A Clinton...on DL with a fractured 5th digit on left hand, June 13-Aug. 5...appeared in 4 games on rehab assignment with the AZL Mariners and Short-A Everett...season-high 15 game hit streak, Aug. 10-26 (.357/20x56)...2015: Appeared in team-high 115 games with Clinton...finished T1st in Midwest League with 78 hits while also ranking 3rd in the league with 18 HBP...reached base safely via hit, walk or HBP in 94 of 115 games...2016: Spent season with High-A Bakersfield...among Cal League leaders, ranked T5th in walks (59), T8th in on-base percentage (.389) and 10th in OPS (.833)...hit safely in a season-high 14 games, May 30-June 14 (.380/19x50)...hit .322 (29x90) with 16 runs, 6 doubles, 5 home runs, 15 RBI, 20 walks and 1 steal in 26 games in August...2017: Hit .240 (78x325) with 45 runs, 14 doubles, 2 triples, 13 home runs, 46 RBI, 42 walks and 1 stolen base in 96 games with High-A Modesto...transitioned from an infielder to catcher throughout the season... appeared defensively at 1st base and 3rd base...among Cal League leaders, ranked 15th in on-base percentage (.346), T17th in home runs (13), T18th in OPS (.762) and T19th in walks (42)...hit .333 (9x27) in 6 postseason games with Modesto.

DECARLO'S PLAYING RECORD

YEAR	CLUB	AVG	G	AB	R	Н	TB	2B	3B	HR	RBI	SH	SF	HB	BB	S0	SB	CS	SLG	OBP
2012	AZL Mariners	.236	53	182	29	43	73	12	3	4	31	0	2	8	31	47	0	2	.401	.368
2013	Pulaski	.250	27	96	18	24	40	4	0	4	15	0	0	1	17	42	0	1	.417	.368
2014	Clinton	.246	80	268	29	66	102	19	1	5	42	1	3	9	36	84	0	1	.381	.351
	AZL Mariners	.500	1	2	1	1	1	0	0	0	0	0	0	0	0	0	0	0	.500	.500
	Everett	.222	3	9	2	2	3	1	0	0	1	0	0	1	1	5	0	0	.333	.364
2015	Clinton	.203	115	384	47	78	128	16	2	10	37	0	5	18	70	123	2	1	.333	.348
2016	Bakersfield	.265	105	377	58	100	171	21	4	14	54	0	1	11	59	110	1	0	.454	.379
2017	Modesto	.240	96	325	45	78	135	14	2	13	46	0	2	12	42	99	1	2	.415	.346
2018	Arkansas	.246	58	207	39	51	91	16	0	8	30	0	0	7	22	53	0	0	.440	.339
Minor	Lg Totals	.239	538	1850	268	443	744	103	12	58	256	1	13	67	278	563	4	7	.402	.357

JUSTIN DUNN (62)

POSITION: Right-Handed Pitcher

AGE: 23, turns 24 on Sept. 22

BORN: 9-22-95 in Freeport, NY
BATS: Right

THROWS: Right

HEIGHT: 6-2

WEIGHT: 185

ML SERVICE: None

ACQUIRED: In trade with New York-NL along with Jay Bruce (of), Anthony Swarzak (rhp), Gerson Bautista (rhp) and Jarred Kelenic (cf) in exchange for Robinson Canó (inf), Edwin Díaz (rhp) and cash considerations on Dec. 3, 2018.

2018: Named the Mets Sterling Organizational Pitcher of the Year...after the season, ranked as the club's 4th-best (MLB.com) and 5th-best prospect (Baseball America)...split the season with High-A St. Lucie and Double-A Binghamton, going 8-8, 3.59 (54 ER, 135.1 IP) with 156 strikeouts and 52 walks in 24 starts...promoted to Binghamton on June 10.

PERSONAL: Justin Warren Dunn...graduated from The Gunnery (CT)...selected by Los Angeles-NL in the 37th round of the 2013 Draft but did not sign...played 3 seasons at Boston College, where he was third-team All-America (*Baseball America*) following his junior season...selected by the Mets with the 19th overall pick in the 2016 Draft.

2016: Made pro debut with Short-Season-A Brooklyn, where he posted a 1.50 ERA (5 ER, 30.0 IP)...2017: In 20 games (16 starts) with High-A St. Lucie, struck out 75 in 95.1 innings.

DUNN'S PLAYING RECORD

YEAR	CLUB	W-L	ERA	G	GS	CG	SHO	SV	IP	Н	R	ER	HR	НВ	BB	S0	WP	BK
2016	Brooklyn	1-1	1.50	11	8	0	0	0	30.0	25	11	5	1	5	10	35	2	0
2017	St. Lucie	5-6	5.00	20	16	0	0	0	95.1	101	66	53	5	7	48	75	13	0
2018	St. Lucie	2-3	2.36	9	9	0	0	0	45.2	43	17	12	2	3	15	51	2	0
	Binghamton	6-5	4.22	15	15	0	0	0	89.2	85	49	42	7	4	37	105	6	0
Minor	Lg Totals	14-15	3.87	55	48	0	0	0	260.2	254	143	112	15	19	110	266	23	0

ERIC FILIA (72)

POSITION: Outfielder

AGE: 26, turns 27 on July 6

BATS: Left

THROWS: Right

BORN: 7-6-92 in Carlsbad, CA

HEIGHT: 6-0

WEIGHT: 189

ML SERVICE: None

ACQUIRED: Selected by Seattle in the 20th round of the 2016 MLB First-Year Player Draft; signed by Mariners scout Ryan Holmes.

2018: In 79 games with Double-A Arkansas, hit .274 (81x296) with 44 runs, 14 doubles, 1 triple, 2 home runs, 38 RBI and 44 walks...began season on May 30 after serving a 50-game suspension following a second positive test for a drug of abuse violation of the Minor League Drug Prevention and Treatment Program...hit .414 (24x58) over a 14-game hit streak, May 30-June 16...reached base safely in 21 straight games, May 30-June 29... hit .355 (27x76) with 35 RBI with RISP and .406 (13x32) with 17 RBI with RISP and 2 outs.

PERSONAL: Eric Robert Filia...resides in Huntington Beach, CA...graduated from Edison (CA) High School in 2011...attended UCLA from 2012-16...missed the 2014 season due to injury and missed the 2015 season...All-Pac-12 in 2016.

2016: Reached base safely in 58 of 68 games, including 48 games with at least 1 hit in first pro season with Short-A Everett...claimed Northwest League batting title (.362/89x246)... named to the Postseason All-Star Team as the league's MVP...led the Northwest League in batting (.362), hits (89), total bases (122) and on-base percentage (.450), while also ranking among league leaders in slugging (2nd/.496), OPS (2nd/.946), doubles (T2nd/19), walks (4th/39) and runs (T8th/43)...2017: Appeared in 128 games with High-A Modesto... led the California League in on-base percentage (.407) and walks (65), while also ranking T2nd in average (.326), 5th in games (128) and hits (160) and 10th in OPS (.841)...hit .333 (9x27) in postseason 6 games for Modesto...played with Peoria in the Arizona Fall League...suspended for 50 games following a second positive test for a drug of abuse in violation of the Minor League Drug Prevention and Treatment Program on Jan. 12, 2018.

FILIA'S PLAYING RECORD

YEAR	CLUB	AVG	G	AB	R	Н	TB	2B	3B	HR	RBI	SH	SF	HB	BB	S0	SB	CS	SLG	OBP
2016	Everett	.362	68	246	43	89	122	19	1	4	46	1	3	3	39	19	10	5	.496	.450
	Tacoma	.000	1	1	1	0	0	0	0	0	0	0	0	0	1	0	0	0	.000	.500
2017	Modesto	.326	128	491	63	160	213	28	5	5	59	0	5	6	65	45	9	6	.434	.407
2018	Arkansas	.274	79	296	44	81	103	14	1	2	38	0	2	3	44	30	1	0	.348	.371
Minor	Lg Totals	.319	276	1034	151	330	438	61	7	11	143	1	10	12	149	94	20	11	.424	.407

JAKE FRALEY (73)

POSITION: Outfielder

AGE: 23, turns 24 on May 25

BORN: 5-25-95 in Fredrick, MD

HEIGHT: 6-0

WEIGHT: 195

ML SERVICE: None

ACQUIRED: In trade with Tampa Bay along with Mallex Smith (of) in exchange for Mike Zunino (c), Guillermo Heredia (of) and Michael Plassmeyer (lhp) on Nov. 8, 2018.

2018: Hit .347 (78x225) with 39 runs, 30 extra-base hits (19 2B, 7 3B, 4 HR), 41 RBI, and a .962 OPS (.415 OBP/.547 SLG) in 66 games with High-A Charlotte...ended the year on a 14-game hit streak, Aug. 21-Sept. 2 (.447/21x47)...on DL, April 2-June 7, with "turf toe."

PERSONAL: Jake Arnold Fraley...resides in Miami, FL...graduated from Caravel (DE) Academy in 2013...as a high school senior, was first-team Lousiville Slugger All-America and a Preseason Gatorade Player of the Year...played 3 seasons at LSU (2014-16)... selected by Tampa Bay in the Competitive Balance Round B (77th overall) of the 2016 Draft. 2016: In pro debut with Short-A Hudson Valley, tallied 17 extra-base hits (9 2B, 7 3B, 1 HR)

2016: In pro debut with Short-A Hudson Valley, tallied 17 extra-base hits (9 2B, 7 3B, 1 HR) in 55 games...2017: Sidelined most of the year by two trips to the DL...appeared in 26 games with High-A Charlotte and 4 games on a rehab assignment with GCL Rays.

FRALEY'S PLAYING RECORD

YEAR	CLUB	AVG	G	AB	R	Н	TB	2B	3B	HR	RBI	SH	SF	HB	BB	S0	SB	CS	SLG	OBP
2016	Hudson Valley	.238	55	206	34	49	75	9	7	1	18	0	1	6	26	34	33	9	.364	.339
2017	Charlotte	.170	26	94	6	16	24	3	1	1	12	0	2	2	7	24	1	3	.255	.238
	GCL Rays	.467	4	15	6	7	13	3	0	1	2	0	0	0	2	3	3	1	.867	.529
2018	Charlotte	.347	66	225	39	78	123	19	7	4	41	0	5	4	26	44	11	8	.547	.415
Minor	Lg Totals	.278	151	540	85	150	235	34	15	7	73	0	8	12	61	105	48	21	.435	.359

RYAN GARTON (58)

POSITION: Right-Handed Pitcher

AGE: 29
BATS: Right THROWS: Right HEIGHT: 5-10 WEIGHT: 190

ML SERVICE: 0 years, 153 days

ACQUIRED: In trade from Tampa Bay along with Mike Marjama (c) in exchange for Anthony Misiewicz (lhp), Luis Rengifo (inf) and a PTBNL on Aug. 6, 2017...re-signed Oct. 21, 2018. **2018**: In 35 games with Triple-A Tacoma, was 1-0 with 4 saves and 3.16 ERA (15 ER, 42.2

IP) with 43 strikeouts and 24 walks...held opponents to a .182 (27x148) average...had at least 1 strikeout in 26 of 35 outings...from June 22-Aug. 3, posted a 0.95 ERA (2 ER, 19.0 IP) in 15 games...on the minor league DL, April 26-May 27, with right elbow tendinitis.

PERSONAL: Ryan Patrick Garton...resides in Trinity, FL...father, Ed, appeared with the Little Falls Mets of the New York-Penn League in 1981...his grandfather, Ed Garton Sr., pitched for two seasons in the Pirates organization...played 4 seasons (2009-12) at Florida Atlantic.

2012: Made pro debut with Short-A Hudson Valley, going 4-0, 2.00 (6 ER, 27.0 IP) with 7 saves in 21 games...2013: In 40 games with Single-A Bowling Green, went 4-3, 2.44 ERA (19 ER, 70.0 IP) with 8 saves...2014: With High-A Charlotte, was 6-2, 3.09 (23 ER, 67.0 IP) with 4 saves in 40 outings...2015: Went 6-1, 2.95 (20 ER, 61.0 IP) in 41 games with Double-A Montgomery...2016: Went 1-2, 4.35 (19 ER, 39.1 IP) with 1 save in 37 games with Tampa Bay...ML debut on May 26 vs. Miami...first win on June 14 vs. Seattle...first save on July 4 vs. Los Angeles-AL...in 22 games with Triple-A Durham, went 4-0, 3.09 (11 ER, 32.0 IP) with 2 saves...2017: Had surgery to repair his right hip labrum on Oct. 24... was 0-1, 4.91 (12 ER, 22.0 IP) in 20 games with Tampa Bay and Seattle...acquired from Tampa Bay in 5-player trade Aug. 6.

GARTON'S PLAYING RECORD

YEAR	CLUB	W-L	ERA	G	GS	CG	SHO	SV	IP	Н	R	ER	HR	НВ	BB	S0	WP	BK
2012	Hudson Valley	4-0	2.00	21	0	0	0	7	27.0	19	9	6	0	0	8	31	1	1
2013	Bowling Green	4-3	2.44	40	0	0	0	8	70.0	54	19	19	3	5	34	62	4	0
2014	Charlotte	6-2	3.09	40	0	0	0	4	67.0	61	29	23	3	1	28	44	5	0
2015	Montgomery	6-1	2.95	41	0	0	0	0	61.0	44	22	20	2	2	32	70	3	0
2016	Durham	4-0	3.09	22	0	0	0	2	32.0	31	14	11	1	1	10	39	2	0
	Tampa Bay	1-2	4.35	37	0	0	0	1	39.1	44	20	19	5	0	11	33	2	0
2017	Tacoma	0-2	6.00	7	0	0	0	0	12.0	11	11	8	0	8	15	2	1	2
	SEATTLE	0-0	1.54	13	0	0	0	0	11.2	5	2	2	1	1	7	0	0	0
2018	Tacoma	1-0	3.16	35	0	0	0	4	42.2	27	15	15	1	2	24	43	1	0
Minor	Lg Totals	27-8	2.82	230	1	0	0	29	345.0	265	125	108	12	13	160	350	19	2
ML To	tals	1-3	4.55	57	0	0	0	1	61.1	62	32	31	9	17	49	0	0	4

KYLE LEWIS (75)

POSITION: Outfielder

AGE: 23, turns 24 on July 13

BORN: 7-13-95 in Snellville, GA

BATS: Right

THROWS: Right

HEIGHT: 6-4

WEIGHT: 205

ML SERVICE: None

ACQUIRED: Selected by Seattle in the 1st round (11th overall) of the 2016 MLB First-Year

Player Draft; signed by Mariners scout John Wiedenbauer.

2018: Split the year with High-A Modesto and Double-A Arkansas, batting a combined .244 (80x328) with 39 runs, 26 doubles, 9 home runs and 52 RBI in 86 games...on Team USA at the All-Star Futures Game on July 15 at Nationals Park...Cal League North Division All-Star...on May 28 at Stockton, had one of the best games of his career: season-high 4 hits, first career multi-homer game and a career-high (tied) 5 RBI...promoted to Arkansas on July 21...began season on DL, April 5-May 12, with a bone spur in right knee.

PERSONAL: Kyle Alexander Lewis...resides in Palm Coast, FL...graduated from Shiloh (GA) High School in 2013...named a 2013 Rawlings/Perfect Game High School Senior Preseason All-America honorable mention and selected as an All-State selection... attended Mercer University from 2013-16...2-time Southern Conference Player of the Year (2015 & 2016)...2016 Golden Spikes Award...Baseball America's 2016 College Player of the Year and First Team All-America...named to six All-America teams in 2016.

2016: Reached base safely in 26 of 30 games in first pro season with Short-A Everett... Northwest League All-Star (DNP, injury)...injured in a collision at home plate on July 19 vs. Tri-City; did not play the remainder of the year...placed on the DL with a torn anterior cruciate ligament (ACL) as well as a torn medial & lateral meniscus in his right knee...2017: Limited to 46 games with High-A Modesto due to injury...on the DL, April 6-June 11 and June 15-July 13, with patella tendinitis in right knee...played in the Arizona Fall League.

LEWIS' PLAYING RECORD

YEAR	CLUB	AVG	G	AB	R	Н	TB	2B	3B	HR	RBI	SH	SF	HB	BB	S0	SB	CS	SLG	OBP
2016	Everett	.299	30	117	26	35	62	8	5	3	26	0	1	1	16	22	3	0	.530	.385
2017	Modesto	.255	38	149	20	38	60	4	0	6	24	0	2	1	15	38	2	1	.403	.323
	AZL Mariners	.263	11	38	9	10	17	2	1	1	7	0	2	2	4	14	1	0	.447	.348
2018	Modesto	.260	49	196	21	51	84	18	0	5	32	0	2	2	11	55	0	0	.429	.303
	Arkansas	.220	37	132	18	29	49	8	0	4	20	0	2	1	17	32	1	0	.371	.309
Minor	Lg Totals	.258	165	632	94	163	272	40	6	19	109	0	9	7	63	161	7	1	.430	.328

ROBIN LEYER (81)

POSITION: Right-Handed Pitcher

AGE: 25, turns 26 on March 13 BORN: 3-13-93 in El Seibo, Dominican Republic

BATS: Right THROWS: Right HEIGHT: 6-2 WEIGHT: 175

ML SERVICE: None

ACQUIRED: Signed as a free agent on Nov. 20, 2018.

2018: Joined the Reds organization in a minor league trade during Spring Training...in 42 games with Double-A Pensacola, was 6-3 with 2 saves and a 2.59 ERA (17 ER, 59.0 IP).

PERSONAL: Robinson Leyer...resides in El Seibo, Dominican Republic.

2012: Made 13 starts in his pro debut with DSL White Sox...2013: Made 13 starts for Rookie League Bristol...2014: 25 starts with Single-A Kannapolis...2015: Made 28 appearances (22 GS) with High-A Winston Salem and Double-A Birmingham...AFL West Division All-Star Team...2016: Entered the year having the "Best Fastball" in the White Sox system (Baseball America)...split the year with Double-A Birmingham and High-A Winston Salem...2017: Earned 4 saves in 38 games with Double-A Birmingham.

LEYER'S PLAYING RECORD

YEAR	CLUB	W-L	ERA	G	GS	CG	SH0	SV	IP	Н	R	ER	HR	HB	BB	S0	WP	BK
2012	DSL White Sox	1-4	3.12	13	13	0	0	0	52.0	62	35	18	0	1	17	31	6	1
2013	Bristol	2-7	6.35	13	13	0	0	0	56.2	74	45	40	5	7	30	38	1	2
2014	Kannapolis	5-9	3.81	25	25	1	0	0	134.2	144	73	57	9	5	43	86	7	1
2015	Winston-Salem	3-6	4.30	16	16	1	0	0	83.2	79	47	40	7	2	26	64	1	1
	Birmingham	3-1	4.93	12	6	0	0	0	38.1	42	26	21	3	1	17	30	2	1
2016	Birmingham	1-2	5.79	24	0	0	0	0	32.2	40	23	21	1	1	20	33	3	0
	Winston-Salem	3-4	4.21	13	10	1	0	0	51.1	57	27	24	4	3	29	42	10	0
2017	Birmingham	2-4	3.55	38	0	0	0	4	58.1	49	29	23	2	2	33	62	6	0
2018	Pensacola	6-3	2.59	42	0	0	0	2	59.0	43	19	17	4	4	28	65	7	0
Minor	La Totals	26-40	4.15	196	83	3	0	6	566.2	590	324	261	35	26	243	451	43	6

JOSE LOBATON (31)

POSITION: Catcher

AGE: 34 BORN: 10-21-84 in Acarigua, Venezuela

BATS: Switch THROWS: Right HEIGHT: 6-1 WEIGHT: 212

ML SERVICE: 7 years, 41 days

ACQUIRED: Signed as a free agent on Dec. 7, 2018.

PRONUNCIATION: Lobaton ("LO-bah-TONE")

2018: Began the season with Triple-A Las Vegas before being selected by the Mets on April 13...appeared in 22 games over 3 stints with the Mets, batting .143 (7x49) with 2 doubles, 1 triple and 4 RBI...in 39 games with Las Vegas, hit .348 (46x132) with 9 doubles, 8 home runs and 27 RBI...on the minor league disabled list, June 28-July 21.

PERSONAL: Jose Manuel Lobaton...resides in Acarigua, VZ...married his wife, Nina, on July 2, 2012 at Tropicana Field...brother, Tomas, played 7 minor league seasons with New York-AL, Miami and Milwaukee.

CAREER: Originally signed by San Diego as a free agent on May 13, 2002...ML debut with the Padres on July 5, 2009 vs. the Dodgers in his only pro appearance at a defensive position other than catcher (second base)...has appeared in parts of 9 Major League seasons with the Padres (2009), Rays (2011-13), Nationals (2014-17) and Mets (2018).

2003: After signing with the Padres as a free agent on May 13, 2012, made his pro debut with Rookie League Idaho Falls...2004: Belted 7 home runs in 44 games with Short-A Eugene...2005: Split time with the AZL Padres (5 G), Single-A Fort Wayne (9 G) and Short-A Eugene (11 G)...2006: Hit a combined .235 (43x183) in 62 games between High-A Lake Elsinore and Single-A Fort Wayne...2007: Spent the season with High-A Lake Elsinore, where he hit a career-high 10 home runs...2008: Earned his first invite to Major League Spring Training...appeared in 92 games with Double-A San Antonio, batting .259 (76x294) with 9 home runs and 45 RBI...2009: ML debut with the Padres on July 5 vs. the Dodgers; entered the game at second base in the 13th inning after David Eckstein left with a right hamstring strain...remains his only professional defensive appearance at any position other than catcher...overall, appeared in 7 games with the Padres...entered the season tabbed by Baseball America as the best defensive catcher in the Padres minor league system...started the season with Triple-A Portland, where he hit .241 (32x133) in 39 games...claimed off waivers by Tampa Bay from San Diego on July 30 and assigned to Double-A Montgomery, where he he hit .262 (22x84) in 26 games...2010: Assigned to Double-A Montgomery out of Spring Training and played 7 games there before being promoted to Triple-A Durham on April 16...overall, hit .261 (63x241) with 7 home runs and 33 RBI in 72 games...did not appear in a game for the Rays, but had a brief stint on the active roster, April 27-28...recalled on Aug. 31 and transferred to the 15-day DL, where he spent the rest of the season...initially placed on Durham's DL with a right foot contusion on Aug. 26...2011: Split the season between Triple-A Durham and the Majors...in 54 games with Durham, hit .293 (54x184) with 8 home runs and 31 RBI... recalled by the Rays on July 15 and spent the rest of the season with the big league club but sustained a left knee sprain on July 17 and missed the next 43 games while on the DL...reinstated from the DL on Sept. 2...appeared in 15 games with the Rays...2012: Named to first Opening Day roster...completed his first full season in the Majors, batting .222 (37x167) with 10 doubles, 2 home runs and 20 RBI in 69 games...spent 41 games on the DL with right shoulder soreness...placed on the DL on April 15 (retro to 4/13)...2013: Appeared in a career-high 100 games with the Rays...hit .249 (69x277) with 15 doubles, 2 triples, 7 home runs and 32 RBI...2014: Acquired by Washington from Tampa Bay on Feb. 13 in a 4-player deal...hit .234 (50x214) with 9 doubles, 2 home runs and 12 RBI in 66 games...2015: In 44 games with the Nationals, hit .199 (27x136) with 4 doubles, 3 home runs and 20 RBI...2016: Appeared in 39 games with Washington, batting .232 (23x99) with 3 home runs and 8 RBI...2017: In 51 games with the Nationals, batted .170 (24x141) with 4 home runs and 11 RBI.

POSTSEASON EXPERIENCE: Named to Tampa Bay's active roster for the 2011 ALDS vs. Texas but did not play...on the Rays active roster for the 2013 AL Wild Card Game vs. the Indians but did not appear...started 3 of the Rays 4 games in the 2013 ALDS vs. Boston...in Game 3, belted a walk-off home run off Koji Uehara in the 9th inning...in the 2016 NLDS vs. the Dodgers, appeared in 4 of the 5 games, including 3 starts...in Game 2, belted a go-ahead, three-run home run off Rich Hill in the bottom of the 4th inning to carry the Nationals to a 5-2 win...in the 2017 NLDS vs. the Cubs, appeared in 1 game.

LOBATON'S PLAYING RECORD

YEAR	CLUB	AVG	G	AB	R	Н	TB	2B	3B	HR	RBI	SH	SF	HB	BB	S0	SB	CS	SLG	OBP
2003	Idaho Falls	.272	56	191	22	52	70	15	0	1	32	1	1	2	22	50	0	1	.366	.352
2004	Eugene	.219	44	151	13	33	66	12	0	7	23	1	0	0	17	35	0	0	.437	.298
2005	AZL Padres	.357	5	14	2	5	7	2	0	0	2	0	0	0	6	4	1	0	.500	.550
	Fort Wayne	.176	9	34	2	6	7	1	0	0	1	1	0	0	2	5	0	0	.206	.222
	Eugene	.281	11	32	4	9	11	2	0	0	3	3	0	1	6	8	0	0	.344	.410
2006	Lake Elsinore	.213	42	122	12	26	45	7	0	4	15	1	1	1	20	42	0	2	.369	.326
	Fort Wayne	.279	20	61	15	17	25	3	1	1	11	1	1	2	12	12	0	0	.410	.408
2007	Lake Elsinore	.260	90	304	50	79	130	15	3	10	47	2	7	3	41	79	0	0	.428	.346
2008	San Antonio	.259	92	294	35	76	124	21	0	9	45	2	7	0	39	75	1	1	.422	.338
2009	Portland	.241	39	133	14	32	47	6	0	3	8	4	1	0	10	35	0	0	.353	.292
	SAN DIEGO	.176	7	17	0	3	3	0	0	0	0	0	0	0	0	5	0	0	.176	.176
	Montgomery	.262	26	84	13	22	38	7	0	3	11	1	1	1	15	19	0	0	.452	.376
2010	Montgomery	.250	7	24	3	6	7	1	0	0	2	0	0	0	4	5	0	0	.292	.357
	Durham	.261	72	241	26	63	95	11	0	7	33	1	1	1	27	52	1	0	.394	.337
2011	Durham	.293	54	184	24	54	90	10	1	8	31	2	1	0	37	50	0	0	.489	.410
	Tampa bay	.118	15	34	2	4	5	1	0	0	0	0	0	1	4	8	0	0	.147	.231
	Charlotte #	.444	6	18	0	8	12	4	0	0	2	0	0	0	2	5	0	0	.667	.500
2012	Tampa bay	.222	69	167	16	37	53	10	0	2	20	2	2	2	24	46	0	1	.317	.323
	Charlotte #	.000	2	5	0	0	0	0	0	0	0	0	0	0	1	1	0	0	.000	.167
	Montgomery #	.154	4	13	1	2	3	1	0	0	1	0	0	0	3	3	0	0	.231	.313
	Durham #	.067	4	15	0	1	2	1	0	0	0	0	0	0	0	5	0	0	.133	.067
2013	Tampa bay	.249	100	277	38	69	109	15	2	7	32	2	2	0	30	65	0	1	.394	.320
2014	WASHINGTON	.234	66	214	18	50	65	9	0	2	12	0	0	1	15	61	0	0	.304	.287
2015	WASHINGTON	.199	44	136	11	27	40	4	0	3	20	1	2	1	15	40	0	0	.294	.279
2016	WASHINGTON	.232	39	99	10	23	37	3	1	3	8	1	1	1	12	18	0	0	.374	.319
	Syracuse #	.385	3	13	1	5	5	0	0	0	1	0	0	0	1	6	1	0	.385	.429
2017	WASHINGTON	.170	51	141	11	24	39	3	0	4	11	1	1	1	14	35	0	0	.277	.248
2018	Las Vegas	.348	39	132	22	46	79	9	0	8	27	0	0	1	18	31	1	0	.598	.430
	NEW YORK-NL	.143	22	49	3	7	11	2	1	0	4	0	1	0	7	15	0	0	.224	.246
_	Lg Totals	.262	625	2065	259	542	863	128	5	61	295	20	21	12	283	522	5	4	.418	.352
ML To	tals	.215	413	1134	109	244	362	47	4	21	107	7	9	7	121	293	0	2	.319	.293

DIVISION SERIES RECORD

YEAR CLUB, OPP	AVG	G	AB	R	Н	TB	2B	3B	HR	RBI	SH	SF	HB	BB	S0	SB	CS	SLG	OBP
2013 TB, BOS	.286	4	7	1	2	5	0	0	1	1	0	0	0	0	2	0	0	.714	.286
2016 WAS, LAD	.222	4	9	1	2	5	0	0	1	3	0	0	0	0	2	0	0	.556	.222
2017 WAS, CHC	.500	1	2	0	1	1	0	0	0	0	0	0	0	0	0	0	0	.500	.500
DS Totals	.278	9	18	2	5	11	0	0	2	4	0	0	0	0	4	0	0	.611	.278

TIM LOPES (70)

POSITION: Infielder

AGE: 24, turns 25 on June 24

BATS: Right

THROWS: Right

BORN: 6-24-94 in Los Angeles, CA

HEIGHT: 5-11

WEIGHT: 180

ML SERVICE: None

ACQUIRED: Signed as a free agent on Nov. 14, 2018.

2018: In 104 games with Triple-A Buffalo, hit .277 (98x354)...collected 25 multi-hit games. PERSONAL: Timothy Aaron Lopes...resides in Eastvale, CA...graduated from Edison (CA) High School in 2012...selected by Seattle in the 6th round of the 2012 Draft.

2012: Led the Arizona League in triples (12) and ranked T1st in hits (68)...2013: Spent season with Clinton...placed on the DL on Aug. 23 (right rotator cuff strain)...2014: Made a careerhigh 114 appearances with High Desert...2015: Led the Cal League with 35 steals...2016: Hit .284 (145x510) in 131 games with Double-A Jackson...2017: Hit .271 (127x469) in 128 games with Double-A New Hampshire...MiLB.com Organizational All-Star.

LOPES' PLAYING RECORD

YEAR	CLUB	AVG	G	AB	R	Н	ТВ	2B	3B	HR	RBI	SH	SF	НВ	BB	S0	SB	CS	SLG	OBP
2012	AZL Mariners	.316	53	215	42	68	103	11	12	0	32	0	4	1	24	29	7	3	.479	.381
	High Desert	.250	4	12	2	3	5	0	1	0	1	0	0	0	0	1	0	0	.417	.250
2013	Clinton	.272	92	334	40	91	115	15	3	1	36	6	3	2	20	46	10	7	.344	.315
2014	High Desert	.238	114	421	54	100	142	16	7	4	44	5	1	6	37	81	18	7	.337	.308
2015	Bakersfield	.276	123	478	69	132	173	27	4	2	49	14	6	8	41	96	35	18	.362	.340
2016	Jackson	.284	131	510	74	145	181	23	5	1	49	5	5	7	54	88	26	6	.355	.358
2017	New Hampshire	.271	128	469	49	127	183	27	4	7	50	0	6	2	49	86	19	9	.390	.338
2018	Buffalo	.277	104	354	41	98	129	19	3	2	29	0	4	1	26	58	18	8	.364	.325
Minor	Lg Totals	.274	749	2793	371	764	1031	138	39	17	290	30	29	27	251	485	133	58	.369	.336

DAVID McKAY (80)

POSITION: Right-Handed Pitcher

AGE: 23, turns 24 on March 31

BORN: 3-31-95 in Melbourne, FL
BATS: Right

THROWS: Right

HEIGHT: 6-3

WEIGHT: 205

ML SERVICE: None

ACQUIRED: In minor league trade with Kansas City along with Ashton Goudeau (rhp), Matt Tenuta (lhp) and Colin Rodgers (lhp) on March 20, 2018.

2018: Made stops with High-A Modesto, Triple-A Tacoma and Double-A Arkansas...in 35 relief appearances with Arkansas, was 5-1 with 1 save and a 2.49 ERA (14 ER, 50.2 IP) with 71 strikeouts and 21 walks...limited opposing batters to a .199 (36x181) average against...fanned at least 1 batter in 32 of 35 games...averaged 12.61 strikeouts-per-9.0-innings (71 SO, 50.2 IP)...worked at least 2.0 innings in 10 of 35 outings with Arkansas...in 8 outings in the month of May, was 1-0 with a 1.35 ERA (2 ER, 13.1 IP) with 19 strikeouts and 4 walks...appeared in 1 game with Tacoma...made 6 appearances over two stints with Modesto, striking out 14 in 7.2 innings of work...played for Peoria in the AFL.

PERSONAL: David Armstrong McKay...resides in Satellite Beach, FL...2013 graduate of Viera (FL) High School...selected by the Mets in the 30th round of the 2013 Draft; did not sign...played at Florida Atlantic from 2014-16...selected by the Royals in the 14th round of the 2016 Draft.

2016: Made 12 appearances (5 GS) in pro debut with Rookie League Burlington...2017: Combined for 20 games (14 GS) with Single-A Lexington and Rookie League Idaho Falls.

McKAY's PLAYING RECORD

YEAR	CLUB	W-L	ERA	G	GS	CG	SH0	SV	IP	Н	R	ER	HR	HB	BB	S0	WP	BK
2016	Burlington	3-3	2.64	12	5	0	0	0	44.1	38	14	13	3	4	15	41	4	0
2017	Lexington	0-0	13.03	6	0	0	0	0	9.2	19	14	14	4	0	5	11	1	0
	Idaho Falls	6-5	6.49	14	14	0	0	0	79.0	104	62	57	13	7	18	68	3	0
2018	Modesto	1-1	3.52	6	0	0	0	0	7.2	11	4	3	0	0	1	14	0	0
	Tacoma	0-0	0.00	1	0	0	0	0	1.0	0	0	0	0	0	0	0	0	0
	Arkansas	5-1	2.49	35	0	0	0	1	50.2	36	18	14	3	4	21	71	5	0
Minor	La Totals	15-10	4.73	74	19	0	0	1	192.1	208	112	101	23	15	60	205	13	0

TOMMY MILONE (57)

POSITION: Left-Handed Pitcher

AGE: 32 BORN: 2-16-87 in Granada Hills, CA

BATS: Left THROWS: Left HEIGHT: 6-0 WEIGHT: 215

ML SERVICE: 5 years, 153 days

ACQUIRED: Signed by Seattle as a free agent on Dec. 4, 2018.

2018: Non-roster invitee to Nationals Spring Training...assigned to Triple-A Syracuse out of camp, where he was 7-4, 4.19 (51 ER, 109.2 IP) in 20 starts...selected by the Nationals on July 26...made 5 appearances (4 starts) with the Nationals, going 1-1, 5.81 (17 ER, 26.1 IP) with 23 strikeouts and 1 walk...on 10-day DL, Aug. 21-Sept. 3, with left shoulder soreness...reinstated from the DL and outrighted to Syracuse on Sept. 3.

PERSONAL: Tomaso Anthony Milone...resides in Santa Clarita, CA, with wife, Tina, and daughter, Mia...graduated from Saugus (CA) High School in 2005...played at USC for three seasons (2006-08)...pitched for Chatham in the Cape Cod League, where he received the 2007 BFC Whitehouse Award as the league's top pitcher.

CAREER: Selected by Washington in the 10th round of the 2008 Draft...ML debut on Sept. 3, 2011 vs. New York-NL...has appeared in parts of 8 big league seasons with the Nationals (2011, 2018), Athletics (2012-14), Twins (2014-16), Brewers (2017) and Mets (2017).

2008: Made pro debut with 13 games (10 GS) between Short-Season-A Vermont and Single-A Hagerstown...2009: Led Nationals minor leaguers and Carolina League with 12 wins...in 27 games (25 GS) with High-A Potomac, was 12-5, 2.91 (49 ER, 151.1 IP) with 106 strikeouts...2010: Washington's Minor League Pitcher of the Year...Eastern League Mid-Season All-Star...*MiLB.com* Organization All-Star...in 27 starts with Double-A Harrisburg, was 12-5, 2.85 (50 ER, 158.0 IP)...led the Eastern League in strikeouts...2011: Was 12-6, 3.22 (53 ER, 148.1 IP) in 24 starts at Triple-A Syracuse...in his Major League debut on Sept. 3 vs. the Mets, belted a 3-run home run in his first plate appearance...in 5 starts for the Nationals, was 1-0, 3.81 ERA (11 ER, 26.0 IP)...his first ML win came on Sept. 15 at the Mets...International League All-Star...2012: Acquired by Oakland from Washington on Dec. 23, 2011 in a 6-player deal...was 13-10, 3.74 (79 ER, 190.0 IP) with 137 strikeouts in 31 starts for the Athletics...2013: Spent most of the season with Oakland, going 12-9, 4.14 (72 ER, 156.1 IP) with 126 strikeouts in 28 games (26 GS)...

MILONE (continued)

2014: Started the season by making 16 starts with the Athletics, posting a record of 6-3 with a 3.55 ERA (38 ER, 96.1 IP) with 61 strikeouts...optioned to Triple-A Sacramento on July 5, where he made 4 starts...acquired by Minnesota from Oakland on July 31 in exchange for Sam Fuld (of)...made 1 start with Triple-A Rochester before joining the Twins...went 0-1, 7.06 ERA (17 ER, 21.2 IP) with 14 strikeouts in 6 games (5 GS) with the Twins...2015: Made 24 appearances (23 GS) with the Twins, going 9-5, 3.92 (56 ER, 128.2 IP) with 1 save with 91 strikeouts...on the 15-day DL, Aug. 1-15, with a left elbow strain...2016: Split the year with the Twins and Triple-A Rochester...in 19 games (12 GS) for Minnesota, was 3-5, 5.71 (44 ER, 69.1 IP)...on the 15-day DL, Aug. 12-Sept. 8, with left biceps tendinitis...2017: Signed a free agent deal with the Brewers on Dec. 14, 2016 and went 1-0, 6.43 (15 ER, 21.0 IP) with 1 save in 6 games (3 GS)...DFA by the Brewers on May 1; claimed by the Mets on May 7...made 3 starts for the Mets before being placed on the DL (5/24-8/19) with a sprained left knee.

POSTSEASON EXPERIENCE: Game 2 (at DET) starter for Oakland in the 2012 ALDS.

MILONE'S PLAYING RECORD

YEAR	CLUB	W-L	ERA	G	GS	CG	SHO	SV	IP	Н	R	ER	HR	HB	BB	S0	WP	BK
2008	Vermont	1-3	4.57	6	3	0	0	0	21.2	27	12	11	4	0	3	22	0	0
	Hagerstown	0-3	2.89	7	7	0	0	0	37.1	36	16	12	0	0	6	27	0	0
2009	Potomac	12-5	2.91	27	25	0	0	0	151.1	144	57	49	9	5	36	106	8	1
2010	Harrisburg	12-5	2.85	27	27	2	0	0	158.0	161	57	50	10	4	23	155	7	2
2011	Syracuse	12-6	3.22	24	24	0	0	0	148.1	137	55	53	9	1	16	155	3	2
	WASHINGTON	1-0	3.81	5	5	0	0	0	26.0	28	11	11	2	2	4	15	0	0
2012	OAKLAND	13-10	3.74	31	31	1	0	0	190.0	207	90	79	24	4	36	137	2	0
2013	OAKLAND	12-9	4.14	28	26	1	0	0	156.1	160	83	72	25	2	39	126	1	0
	Sacramento	0-0	1.74	2	2	0	0	0	10.1	16	5	2	0	0	1	15	0	0
2014	OAKLAND	6-3	3.55	16	16	0	0	0	96.1	91	42	38	12	4	26	61	0	0
	Sacramento	1-1	6.43	4	4	0	0	0	21.0	28	16	15	5	0	9	17	1	0
	Rochester	0-1	1.29	1	1	0	0	0	7.0	6	1	1	0	0	2	3	1	0
	MINNESOTA	0-1	7.06	6	5	0	0	0	21.2	37	21	17	4	1	11	14	0	0
2015	MINNESOTA	9-5	3.92	24	23	0	0	1	128.2	128	64	56	17	1	36	91	3	0
	Rochester	4-0	0.70	5	5	1	1	0	38.2	25	3	3	2	0	3	47	1	0
2016	MINNESOTA	3-5	5.71	19	12	0	0	0	69.1	84	53	44	15	1	22	49	3	1
	Rochester	4-0	1.66	7	7	0	0	0	48.2	41	11	9	4	1	4	41	1	0
2017	MILWAUKEE	1-0	6.43	6	3	0	0	1	21.0	29	15	15	6	0	2	16	0	0
	NEW YORK-NL	0-3	8.56	11	5	0	0	0	27.1	36	28	26	9	0	12	22	0	0
	GCL Mets	0-1	10.80	1	1	0	0	0	1.2	2	2	2	0	0	1	3	0	0
	Binghamton	1-0	4.95	4	4	0	0	0	20.0	26	11	11	8	0	2	11	0	0
2018	Syracuse	7-4	4.19	20	20	1	0	0	109.2	101	52	51	11	3	24	113	2	1
	WASHINGTON	1-1	5.81	5	4	0	0	0	26.1	37	17	17	7	1	1	23	0	0
	Harrisburg #	0-0	0.00	1	1	0	0	0	2.0	2	0	0	0	0	1	2	0	0
	Lg Totals	54-29	3.12	136	131	4	1	0	775.2	752	298	269	62	14	131	717	24	6
ML To	tals	46-37	4.42	151	130	2	0	2	763.0	837	424	375	121	16	189	554	9	1

DIVISION SERIES RECORD

YEAR	CLUB, OPP	W-L	ERA	G	GS	CG	SHO	SV	IP	Н	R	ER	HR	НВ	BB	S0	WP	BK
2012	OAK DET	0-0	1.50	1	1	0	0	0	6.0	5	1	1	0	1	1	6	1	0

DEAN NEVAREZ (71)

POSITION: Catcher

AGE: 22 BORN: 1-4-97 in Tijuana, Mexico

BATS: Right THROWS: Right HEIGHT: 6-0 WEIGHT: 220

ML SERVICE: None

ACQUIRED: Selected by Seattle in the 19th round of the 2018 MLB First-Year Player Draft;

signed by Mariners scout Gary Patchett.

2018: Received the Edgar Martinez PTPA (Productive Team Plate Appearance) Award after being recognized as the hitter in the Mariners organization that best embodied the Control the Zone philosophy...in 41 games with Rookie AZL Mariners, hit .237 (31x131) with 12 runs, 4 doubles, 3 home runs, 15 RBI and 20 walks...had 7 multi-hit contests.

PERSONAL: Dean Martin Nevarez...graduated from Eastlake (CA) High School in 2013... played 3 seasons at San Diego State University.

NEVAREZ'S PLAYING RECORD

YEAR CLUB	AVG	G	AB	R	Н	TB	2B	3B	HR	RBI	SH	SF	HB	BB	S0	SB	CS	SLG	OBP	
2018 AZL Mariners	237	41	131	12	31	44	4	0	3	15	0	3	5	20	34	1	0	336	.352	

AUSTIN NOLA (77)

POSITION: Catcher

AGE: 29 BORN: 12-28-89 in Baton Rouge, LA

BATS: Right THROWS: Right HEIGHT: 6-0 WEIGHT: 205

ML SERVICE: None

ACQUIRED: Signed as a free agent on Nov. 8, 2018.

2018: In 69 games with Triple-A New Orleans, hit .279 (63x226) with 26 runs, 16 doubles, 2 homer and 32 RBI...vs. lefties, hit .367 (18x49), compared to .254 (45x177) vs. right-handers.

PERSONAL: Austin Kyle Nola...played 4 seasons at LSU (2009-12), where he was teammates with brother, Aaron, as a senior in 2012...attended Catholic (LA) High School...2008 Gatorade State Player of the Year.

2012: Made pro debut with Short-Season-A Jamestown...2013: Spent the year with Single-A Jupiter...2014: Tied for Southern League lead in walks (77)...2015: Split the year between Double-A Jacksonville (69 G) and Triple-A New Orleans (61 G)...2016: Hit a career-best 6 homers in 113 games with Triple-A New Orleans...began converting from infielder to catcher in AFL...2017: In first season as a catcher, split time between Double-A Jacksonville and Triple-A New Orleans...promoted to New Orleans on June 30.

NOLA'S PLAYING RECORD

YEAR	CLUB	AVG	G	AB	R	Н	TB	2B	3B	HR	RBI	SH	SF	HB	BB	S0	SB	CS	SLG	OBP
2012	Jamestown	.189	15	53	2	10	10	0	0	0	2	1	1	0	7	3	0	1	.189	.279
	Greensboro	.217	50	175	20	38	51	10	0	1	16	4	1	1	24	26	5	2	.291	.313
2013	Jupiter	.232	124	413	39	96	127	22	3	1	40	12	2	8	54	92	6	3	.308	.331
2014	Jacksonville	.259	134	499	68	129	163	21	5	1	53	2	5	12	77	94	8	5	.327	.368
2015	Jacksonville	.211	69	256	26	54	72	13	1	1	26	2	8	3	27	50	0	0	.281	.286
	New Orleans	.280	61	207	18	58	71	11	1	0	18	4	2	3	22	40	0	1	.343	.355
2016	New Orleans	.261	113	372	34	97	140	23	1	6	44	8	1	2	24	56	4	1	.376	.308
2017	Jacksonville	.250	54	168	21	42	55	7	0	2	25	1	1	2	25	26	3	2	.327	.352
	New Orleans	.202	29	89	7	18	25	4	0	1	6	4	1	1	10	16	0	0	.281	.287
2018	New Orleans	.279	69	226	26	63	85	16	0	2	32	0	2	7	27	43	2	0	.376	.370
Minor	Lg Totals	.246	718	2458	261	605	799	127	11	15	262	38	24	39	297	446	28	15	.325	.334

TITO POLO (76)

POSITION: Outfielder

AGE: 24, turns 25 on Aug. 23 BORN: 8-23-94 in San Andrés Islas, Colombia

BATS: Right THROWS: Right HEIGHT: 5-9 WEIGHT: 190

ML SERVICE: None

ACQUIRED: Signed as a free agent on Nov. 28, 2018.

2018: Sidelined by trips to the minor league DL...in 46 games with Double-A Birmingham, .245 (40x163) with 22 runs, 6 doubles, 3 triples, 1 home run and 8 RBI...hit safely in 21 of his first 32 games...appeared in 7 games on rehab assignment with AZL White Sox.

PERSONAL: Tito Luis Polo...resides in San Andrés Islas, Colombia.

2012: Made pro debut at the age of 17 with DSL Pirates...2013: DSL Mid-Season All-Star...2014: Hit .291 (46x158) in 44 games with GCL Pirates...2015: T4th in South Atlanic League with 46 steals...2016: South Atlantic League Mid-Season All-Star...acquired by the Yankees on Aug. 30 as a PTBNL in an Aug. 1 deal that sent Ivan Nova (rhp) to the Pirates...assigned to High-A Tampa...2017: In 60 games with High-A Tampa, stole 20 bases...Florida State League Mid-Season All-Star...hit .382 (21x55) in 14 games with Double-A Trenton...on July 18, acquired by the White Sox in 7-player deal.

POLO's PLAYING RECORD

YEAR	CLUB	AVG	G	AB	R	Н	TB	2B	3B	HR	RBI	SH	SF	HB	BB	S0	SB	CS	SLG	OBP
2012	DSL Pirates	.280	55	132	27	37	52	7	1	2	26	4	1	12	16	32	17	7	.394	.404
2013	DSL Pirates	.275	45	160	29	44	59	3	3	2	16	5	0	4	15	41	22	5	.369	.352
2014	GCL Pirates	.291	44	158	30	46	75	8	6	3	25	4	2	5	17	34	8	4	.475	.374
2015	West Virginia	.236	102	360	51	85	118	20	2	3	26	12	1	13	28	77	46	13	.328	.313
2016	West Virginia	.302	54	225	46	68	124	14	3	12	37	1	1	11	13	47	20	10	.551	.368
	Bradenton	.276	55	214	40	59	74	3	0	4	28	5	2	5	21	47	17	7	.346	.351
	Tampa	.250	2	8	2	2	2	0	0	0	1	0	0	0	1	0	0	0	.250	.333
2017	Tampa	.289	60	235	42	68	102	10	6	4	20	2	1	5	16	62	20	6	.434	.346
	Trenton	.382	14	55	14	21	30	4	1	1	17	1	0	2	6	8	7	1	.545	.460
	Birmingham	.278	21	72	10	20	28	4	2	0	7	0	0	2	5	15	7	3	.389	.342
2018	Birmingham	.245	46	163	22	40	55	6	3	1	8	2	0	4	12	34	15	4	.337	.313
	AZL White Sox	.318	7	22	7	7	16	0	0	3	7	0	1	1	5	4	5	1	.727	.448
Minor	Lg Totals	.275	505	1804	320	497	735	79	27	35	218	36	9	64	155	401	184	61	.407	.352

MAX POVSE (44)

POSITION: Right-Handed Pitcher

AGE: 25, turns 26 Aug. 23

BORN: 8-23-93 in Raleigh, NC
BATS: Right

THROWS: Right

HEIGHT: 6-8

WEIGHT: 239

ML SERVICE: 0 years, 16 days

ACQUIRED: In trade with Atlanta along with Rob Whalen (rhp) for Alex Jackson (of) and PTBNL (Tyler Pike, lhp) on Nov. 28, 2016.

PRONUNCIATION: Povse (POVE-see)

2018: Was 5-9 with a 5.46 ERA (59 ER, 97.1 IP) with 105 strikeouts and 47 walks in 18 starts with Double-A Arkansas and Triple-A Tacoma...was 1-6, 8.84 (36 ER, 36.2 IP) with 45 strikeouts and 28 walks in 8 starts with Tacoma...averaged 11.05 strikeouts per 9.0 innings (45 SO, 36.2 IP) with Tacoma...went 4-3 with a 3.41 ERA (23 ER, 60.2 IP) with 60 strikeouts and 19 walks in 10 starts with Arkansas...struck out a season-high 10 batters on May 31 at Midland...tied his career-high with 8.0 innings on June 11 vs. Northwest Arkansas...on the minor league DL, July 15-end of season, with a right shoulder strain.

PERSONAL: Max Povse...resides in Cary, NC...played baseball at the UNC - Greensboro. 2014: With R-Danville had a 3.42 ERA (18 ER, 47.1 IP)...in Top-10 among Atlanta starting farmhands in average against (3rd, .235), WHIP (3rd, 1.12) and ERA (6th, 3.42)...2015: Split season with Single-A Rome and High-A Carolina, going 5-5, 4.15 (36 ER, 78.0 IP) in 17 starts...promoted to Carolina on June 25...ranked in Top-10 among Atlanta minor league starters in opponents average (T5th) and WHIP (8th)...on Carolina DL (right shoulder strain), July 21-end of season...on Rome DL (right shoulder tendinitis), April 23-May 8...2016: Went 9-6 with 3.36 ERA (59 ER, 158.0 IP) in 26 starts with High-A Carolina and Double-A Mississippi...career-high 139 strikeouts...began season with Carolina and was named to Carolina League All-Star team...promoted to Mississippi on July 9, where he was 4-1 with 2.93 ERA (23 ER, 70.2 IP) in 11 starts...2017: Allowed 3 earned runs in 3.2 innings (7.36 ERA) in 3 games with Seattle...made Major League debut on June 22 vs. Detroit...selected from AA Arkansas June 18...was 4-6 with a 5.22 ERA (41 ER, 70.2 IP) in 22 games (13 starts) combined with Double-A Arkansas and Triple-A Tacoma...on minor league DL (right hamstring strain), May 21-June 14.

POVSE's PLAYING RECORD

YEAR	CLUB	W-L	ERA	G	GS	CG	SH0	SV	IP	Н	R	ER	HR	HB	BB	S0	WP	BK
2014	Danville	4-2	3.42	12	11	0	0	0	47.1	42	19	18	1	2	11	37	2	0
2015	Rome	4-2	2.56	12	12	0	0	0	59.2	50	23	17	2	3	16	50	0	3
	Carolina	1-3	9.33	5	5	0	0	0	18.1	24	20	19	0	3	7	10	3	0
2016	Carolina	5-5	3.71	15	15	0	0	0	87.1	89	44	36	5	2	17	91	3	4
	Mississippi	4-1	2.93	11	11	0	0	0	70.2	61	25	23	4	6	12	48	6	0
2017	Arkansas	3-2	3.46	9	8	0	0	0	39.0	34	17	15	1	2	14	32	0	0
	SEATTLE	0-0	7.36	3	0	0	0	0	3.2	9	5	3	1	0	1	2	0	0
	Tacoma	1-4	7.39	13	5	0	0	0	31.2	41	28	26	3	2	12	29	0	0
2018	Tacoma	1-6	8.84	8	8	0	0	0	36.2	40	37	36	6	2	28	45	4	1
	Arkansas	4-3	3.41	10	10	0	0	0	60.2	62	24	23	2	5	19	60	5	0
Minor	Lg Totals	27-28	4.25	95	85	0	0	0	451.1	443	237	213	24	27	136	402	23	8
ML To	tals	0-0	7.36	3	0	0	0	0	3.2	9	5	3	1	0	1	2	0	0

CAL RALEIGH (78)

POSITION: Catcher

AGE: 22 BORN: 11-26-96 in Cullowhee, NC BATS: Switch THROWS: Right HEIGHT: 6-3 WEIGHT: 215

ML SERVICE: None

ACQUIRED: Selected by Seattle in the 3rd round of the 2018 MLB First-Year Player Draft; signed by Mariners scout Rob Mummau.

2018: In pro debut with Short-Season-A Everett, hit .288 (42x146) with 25 runs, 10 doubles, 1 triple, 8 home runs, 29 RBI and 18 walks in 38 games...led the AquaSox in home runs...11 multi-hit contests...had two season-high 7-game hitting streaks...in 24 games in the month of August, hit .301 (28x93) with 6 homers and 21 RBI...Northwest League's 13th-best prospect by Baseball America following the season.

PERSONAL: Caleb John Raleigh...graduated from Smoky Mountain (NC) High School in 2015...first-team Louisville Slugger All-America in 2015...played 3 seasons at FSU (2016-18).

RALEIGH'S PLAYING RECORD

YEAR CLUB	AVG	G	AB	R	Н	TB	2B	3B	HR	RBI	SH	SF	HB	BB	SO	SB	CS	SLG	OBP
2018 Everett	.288	38	146	25	42	78	10	1	8	29	0	1	1	18	29	1	1	.534	.367

TAYLER SCOTT (82)

POSITION: Right-Handed Pitcher

AGE: 26, turns 27 on June 1 BORN: 6-1-92 in Johannesburg, South Africa

BATS: Right THROWS: Right HEIGHT: 6-3 WEIGHT: 188

ML SERVICE: None

ACQUIRED: Signed as a free agent on Nov. 27, 2018.

2018: Spent the year with Triple-A Round Rock, going 5-5, 3.26 (22 ER, 60.2 IP) with 1 save with 52 strikeouts and 25 walks in 44 games...first invite to Major League Spring Training.
PERSONAL: Tayler James Scott...resides in Johannesburg, South Africa...selected by the Cubs in the 5th round of the 2011 Draft...attended Notre Dame Prep (AZ) High School... grew up playing soccer and did not discover baseball until age 8.

2011: After 5th round selection by the Cubs in the June Draft, made pro debut with AZL Cubs...2012: Named 17th-best prospect in the Northwest League by Baseball America after posting a 2.52 ERA (20 ER, 71.1 IP) with Short-Season-A Boise... 2013: Led Single-A Kane County with 24 starts...2014: Made a career-high 26 starts with High-A Dayton in his last full season as a starter...2015: Worked primarily out of the 'pen with High-A Myrtle Beach and Double-A Tennessee, going 6-3, 3.83 (23 ER, 54.0 IP) over 26 games (1 GS) between the two clubs...on the minor league DL, July 20-Aug. 18, with right shoulder inflammation...2016: Finished the year in the Brewers organization after spending time with the Sioux City Explorers of the Independent American Association...released by the Cubs on March 29...signed with Sioux City on April 21, where he was 0-1, 1.88 ERA (6 ER, 28.2 IP) with 32 strikeouts and 6 walks in 17 games...signed by Milwaukee as a minor league free agent on July 4 and logged 24 relief appearances with Double-A Biloxi over the remainder of the season...posted a 1.88 ERA (3 ER, 14.1 IP) in 9 relief appearances with Salt River in the Arizona Fall League...2017: Split the season between the Milwaukee and Texas organizations, combining for a career-high in innings pitched as a reliever (74.2 IP)...began the season with Double-A Biloxi (MIL), where he had a 2.34 ERA (16 ER. 61.2 IP) with 63 strikeouts in 42 relief appearances...acquired by the Rangers from the Brewers in exchange for Jeremy Jeffress on July 31...assigned to Triple-A Round Rock (TEX) and allowed runs in 6 of 12 outings but fanned 13 in 13.0 innings.

SCOTT's PLAYING RECORD

YEAR	CLUB	W-L	ERA	G	GS	CG	SH0	SV	IP	Н	R	ER	HR	HB	BB	S0	WP	BK
2011	AZL Cubs	0-0	7.36	2	0	0	0	0	3.2	4	3	3	0	0	1	2	0	0
2012	Boise	5-1	2.52	15	15	0	0	0	71.1	66	30	20	0	4	29	43	9	3
2013	Kane County	6-8	4.22	24	24	0	0	0	130.0	144	78	61	6	4	54	67	9	2
2014	Daytona	8-8	4.34	26	26	0	0	0	134.2	142	79	65	14	7	52	79	15	3
2015	Myrtle Beach	2-2	1.96	11	1	0	0	2	23.0	18	6	5	1	2	6	27	2	0
	Tennessee	4-1	5.23	15	0	0	0	1	31.0	32	19	18	3	0	20	21	2	0
2016	Biloxi	3-2	4.39	24	0	0	0	1	26.2	21	15	13	3	0	14	21	4	0
2017	Biloxi	4-6	2.34	42	0	0	0	2	61.2	57	21	16	3	1	35	63	13	1
	Round Rock	0-1	7.62	12	0	0	0	1	13.0	17	12	11	3	0	5	13	3	1
2018	Round Rock	5-5	3.26	44	0	0	0	1	60.2	60	25	22	4	0	25	52	6	0
Minor	Lg Totals	37-34	3.79	215	66	0	0	8	555.2	561	288	234	37	18	241	388	63	10

ICHIRO SUZUKI (51)

POSITION: Outfielder

AGE: 45 BORN: 10-22-73 in Kasugai, Aichi prefecture, Japan BATS: Left THROWS: Right HEIGHT: 5-11 WEIGHT: 175

ML SERVICE: 17 years, 36 days

ACQUIRED: Signed as a free agent on Jan. 24, 2019.

PRONUNCIATION: Ichiro ("ee-chee-row") Suzuki ("soo-zoo-kee")

2018: Signed by Seattle as a free agent March 7...made his 12th career Opening Day start for the Mariners on March 29 vs. Cleveland...collected 2 hits March 31 vs. Cleveland, marking his 3,801st and 3,082nd career hits in the Majors, surpassing Hall of Famer Cap Anson (3,081) for 21st-most hits in Major League history (Elias)...had 3 multi-hit games to rank 11th all-time with 909 games with 2+ hits...was 9-for-44 (.205) with 5 runs and 3 walks in 15 games...named to the role of Special Assistant to the Chairman on May 3.

PERSONAL: Ichiro Suzuki...resides in Kobe, Japan with wife, Yumiko...graduated from Aikoudai Meiden High School in March 1992...was first Japanese position player to sign with a ML club...was third Japanese player to sign with Mariners: Kazuhiro Sasaki and Mac Suzuki...helped Japan to back-to-back World Baseball Classic titles (2006, 2009).

JAPAN: Played 9 years with the Orix Blue Wave in Japan's Pacific League...led the Pacific League in batting for a Japanese-record seven straight seasons...was a 3-time league MVP and was named to the Pacific League's "Best Nine" for seven consecutive years... won seven consecutive Gold Gloves for his solid defense and strong arm in right field.

CAREER: Owns 4,367 hits between career in Japan and the Majors (1,278 in Japan; 3,089 in the Majors)...finished 2018 season ranked 21st on all-time hits list...recorded 4,257th career hit combined between Japan and MLB on June 15, 2016 at San Diego, unofficially breaking tie with Pete Rose for most career professional hits...recorded 3,000th career hit in MLB on August 7, 2016 at Colorado...had 500th career stolen base on April 29, 2016 at Milwaukee...recorded 4,000th career hit on August 21, 2013 vs. Toronto, becoming third player to reach 4,000-hit plateau when considering hits from the highest levels in U.S. and Japan, joining Pete Rose and Ty Cobb...on April 25, 2015 vs. Washington, scored 1,968th run of career between Japan (658) and MLB (1,310), passing Sadaharu Oh for most runs by a Japanese player...owns 3 of top 17 single-season hit totals in the Modern Era: 262 in 2004, 242 in 2001 and 238 in 2007...owns eight seasons with at least 200 hits and 100 runs (2001-08), joining Lou Gehrig as only players in Modern Era to accomplish this feat.

1991: Selected by Orix in the 4th round of the Japanese Draft in November...1992: Hit .366 in 58 minor league games...hit .253 in 40 games with the Orix...1993: Split time between the two clubs...hit .371 with 8 home runs in 48 games in the minors...hit .188 with 1 home run in 64 at-bats with the Blue Wave...hit 1st pro home run June 12 off Kintetsu's Hideo Nomo...1994: Pacific League MVP...won 1st league batting title...hit .385 with 13 home runs and 54 RBI...set Japanese baseball record with 210 hits in 130 games...led the league with a .445 on-base percentage...1995: Led Pacific League with a career-high 49 steals...League MVP for the 2nd consecutive year...led league in RBI (80) and batting (.342)...career-high 25 home runs...1996: League MVP for 3rd consecutive year...his .356 average and .422 on-base percentage led the league for 3rd straight year...1997: Led league in batting (.345) for 4th straight season...earned 4th consecutive All-Star appearance and Gold Glove Award...1998: Batted .358 to lead the league for the 5th time in his Japanese career...won 5th Gold Glove Award...named to 5th All-Star Team...1999: Led the league in batting (.343) for 6th straight season...his .412 on base percentage was tops in the league for the 4th time...named to 6th All-Star team and won his 6th Gold Glove Award...collected his 1,000th hit on April 20 against Nippon in the Tokyo Dome... hit his 100th home run on July 6 against Seibu...2000: Notched his Japanese-record 7th consecutive batting title, hitting a career-best .387 with the Orix Blue Wave...led the league in on-base percentage for the 5th time in his career with a .460 mark...named to the Pacific League "Best Nine" end-of-season All-Star Team for the 7th consecutive year...won his 7th consecutive Gold Glove Award...2001: Became the first Japaneseborn position player to play in the Majors and was voted AL MVP and Rookie of the Year by the BBWAA, becoming just the second player ever to win both awards in the same season (Fred Lynn, 1975)...led the Majors in batting and steals, the first player to do so since Jackie Robinson (1949)...became just second rookie ever to lead either league in batting, joining Tony Oliva (1964)...set ML rookie record for singles...set AL rookie mark for hits and at-bats...became third rookie since 1964 to collect 200 hits (Nomar Garciaparra, 1997; Kevin Seitzer, 1987)...his 242 hits were the most in the Majors since 1930...also set club records for most games hit safely (135, tying the ML mark), multi-hit games and infield singles...56 stolen bases led the AL and were 3rd-most in club history... AL Rookie of the Month for April, May, August and September...23-game hit streak April 22-May 18 (44x114/.386) tied for longest in the Majors (Moises Alou)...made ML debut April 2, starting in right field and going 2-for-5...voted to start All-Star Game; led Majors w/3,373,035 votes; just 6th rookie ever voted to start an All-Star Game and first rookie outfielder to start an All-Star Game since Tony Oliva in 1964...started in center field and was 1-for-3 including an infield single off Randy Johnson in the first inning...collected 200th hit Aug. 28 in team game #132; matching Darin Erstad (2000) as fastest in the Majors to 200 hits since Joe Medwick in 1935 (131 games) and the fastest in the AL since Al Simmons in 1925 (125 games)...2002: Finished 2nd in the AL in hits...recorded clubrecord 27 intentional walks...became first Mariner ever with two 200+ hit seasons, and just the 6th player in ML history with 200+ hits in first two ML seasons...set record for most hits in first two ML season with 450...led Majors in All-Star ballotting (2,516,016 votes) for second straight season...2003: Led Majors with 66 multi-hit games...among AL leaders, was 2nd in hits and 7th in batting...led Majors in All-Star balloting for 3rd consecutive season with 2,130,708 votes...hit first career grand slam July 18 at Kansas City...2004: Established all-time ML single-season hit record with 262 hits, passing George Sisler's mark of 257 hits (1920)...also established the all-time ML mark for most hits over any four-year span, with 924...led the Majors, and established a club record with .372 batting average...5th Mariner to win a batting title, and second Mariner to win two batting titles (Edgar Martinez: 1992, 1995)...set club record with 80 multi-hit games, the most in the Majors during the Division Play era (1969)...set ML record for most singles with 225...led Majors with 57 infield hits...had a career-high 5 hits four times...had 50 hits in a month three times (50 in May, 51 in July, 56 in August), becoming the first player with consecutive 50-hit months since Joe Medwick in 1936...collected 2,000th hit of pro career (US & Japan) with single in 5th inning May 21 vs. Detroit...recorded 200th hit of the season, a home run, on Aug. 26 vs. Kansas City, becoming the fastest player, by date, to reach 200 hits in the Division Play era...200th hit came in team-game #126, the fastest to 200 hits in team games since 1930: Bill Terry (#119) and Chuck Klein (#125)...recorded hit #257 & #258 Oct. 1 vs. Texas, tying and passing George Sisler...final hit, #262, came Oct. 3 vs. Texas...2005: Led the AL in at-bats (679), while ranking 2nd in hits (206), triples (12), and intentional walks (23)...set club record with 12 triples...collected career hit #1000 on June 14 vs. PHI to become the third player since 1900 with 1,000 hits in less than 700 games (696)...plated 500th run June 25 at San Diego in his 707th game...was 1-for-2 with 2 RBI in All-Star Game in Detroit; played center and right field...2006: Recorded his 6th consecutive 200-hit season, named to his 6th consecutive All-Star Game and scored 100 runs for the 6th straight year...led Majors with 224 hits...led ML with 71 multi-hit games... collected hit #200 on Sept. 16 at KC...2007: Finished 2nd in the AL batting race at .351 (238x678)...MVP of All-Star Game in San Francisco...went 3-for-3 with the first insidethe-park home run in ASG history...2nd Mariner to win ASG MVP honors (Ken Griffey Jr. - 1992)...became the first player in the modern era (since 1900) to record three seasons of 230-or-more hits...signed 5-year contract extension (thru 2012) on July 13...2008: Tied for the Major League lead with Dustin Pedroia with 213 hits...became the first player to lead the Majors in hits (either outright or tied) in each of three consecutive seasons...tied Lou Gehrig's modern ML record by recording at least 200 hits and 100 runs in 8 seasons in a career...made 8th consecutive trip to the All-Star Game...recorded his 300th career stolen base June 11 at Toronto...reached 3,000 hits for his career (Japan + Mariners) July 29 at Texas...2009: Recorded his record-breaking 9th consecutive 200-hit season... named to 9th consecutive All-Star Game (8th as a starter) and won 9th straight Gold Glove...added 3rd career Silver Slugger Award...earned Fielding Bible Award as top fielding right fielder in baseball...set ML record with 5th season of at least 220 hits... named to Sporting News AL All-Star team...led the AL in hits (225), multi-hit games (73), infield hits (59) and intentional walks (15)...recorded hit #200 in G#2 Sept. 13 at Texas... first player in MLB history to record 9 consecutive 200-hit seasons...tied the AL record for 200-hit seasons in a career with Ty Cobb...tallied career hit #2,000 on Sept. 6 at Oakland... club-record 27-game hitting streak, May 6-June 3 (.398/47x118)...on the DL March 31-April 15, with severe fatigue (stomach ulcer)...missed first Opening Day...tied (4/15 vs.

SUZUKI (continued)

LAA) and broke (4/16 vs. LAA) the all-time Japanese hits record with 3,086 career hits, passing Isao Harimoto...helped Japan to the World Baseball Classic title for the second time (also 2006)...batted .273 (12x44) with 7 runs, 2 doubles, one triple and 5 RBI in 9 games...recorded GWRBI with 2-run single in the 10th inning vs. Korea in the Championship...2010: Recorded his 10th consecutive 200-hit season...named to 10th consecutive All-Star Game (9th as starter)...won 10th consecutive Gold Glove...tied the AL record with Ken Griffey Jr. and Al Kaline...6th OF and 16th position player with 10 GG in a career...led the Majors in hits (214) for the 5th consecutive season, and 7th time in his career...led the AL in hits (214), multi-hit games (69), games (162), infield hits (59), singles (175) and at-bats (680)...AL Player of the Week for Sept. 20-26...scored 1,000th career run June 5 vs. LAA...2011: Set Mariners all-time hits record on the 10th anniversary of his Major League debut April 2 at Oakland...passed Edgar Martinez with career hit 2,248 on a 9th-inning infield single...recorded pair of stolen bases June 15 vs. LAA, #400 & #401 in MLB, #600 in pro career (199 SB in Japan)...2012: Opened the season with Seattle, batting .261 in 95 games...collected 2,500th MLB hit on June 19 at Arizona... made Yankees debut on July 23 at Seattle...notched 100th career home run July 30 vs. Baltimore...hit 300th career double Aug. 16 vs. Texas...AL Player of the Week for period ending Sept. 23...2013: Played in 2,000th career MLB game on July 14 vs. Minnesota... recorded 4,000th career hit (2,722 in MLB and 1,278 in Japan) on Aug. 21 vs. Toronto, became third player to reach 4,000-hit plateau when considering hits from the highest levels in U.S. and Japan, joining Pete Rose and Ty Cobb...2014: Hit .284 with in 143 games with the Yankees...played in 3,018th professional game (2,067 in MLB; 951 in Japan) on April 9 vs. Baltimore, most by any player who has appeared in a professional game in Japan (previous: Katsuya Nomura, 3,017 games, all in Japan)...2015: Was 1 of 7 qualifying ML outfielders to post a 1.000 fielding percentage...made first career pitching appearance on October 4 at Philadelphia; only two other players have ever pitched in an MLB game after producing as many career MLB hits as Ichiro (2,935); Ty Cobb and Wade Boggs...recorded 10,000th PA on August 25...2016: Became 30th player to reach 3,000 hits on August 7 at Colorado; his 3,000th hit was 7th-inning triple...recorded 4,257th combined career hit between MLB and Japan on June 15 at San Diego, unofficially surpassing Pete Rose's career hit total...recorded 500th career steal April 29 at Milwaukee...just seventh player in MLB history with 3,000 hits and 500 steals (per Elias); joined Ty Cobb, Honus Wagner, Paul Molitor, Eddie Collins, Rickey Henderson and Lou Brock...triple on August 7 was 116th of career between MLB and Japan, breaking tie with Yutaka Fukumoto for career mark by a Japanese player...2017: In 136 games with Miami, had 109 pinch-hit plate appearances and 100 pinch-hit at-bats, both ML records...his 27 pinch hits led ML; fell one hit shy of ML mark (28, John Vander Wal, 1995)...with 2 hits July 6 at St. Louis, passed Rod Carew to become all-time MLB hits leader among players born outside of United States (Elias)...hit his first home run of the season on April 19 at Seattle, his first career home run against the Mariners.

POSTSEASON EXPERIENCE: Started all 10 games in 2001 postseason with Seattle... set AL Division Series five-game series record with a .600 (12x20) batting average...tied Edgar Martinez' ALDS 5-game series record with 12 hits...played in 9 games in 2012 postseason with New York-AL, including hitting .353 (6x17) in 4 ALCS games...appeared in 2 Japan Series with Orix Blue Wave, won title in 1996.

AWARDS: BBWAA MVP: 2001...BBWAA AL Rookie of the Year & Sporting News AL Rookie of the Year in 2001...All-Star Game: 2001 (starter), 2002 (starter), 2003 (starter), 2004 (starter), 2005, 2006 (starter), 2007 (starter, MVP), 2008 (starter), 2009 (starter)... Silver Slugger: 2001, 2007, 2009...Gold Gloves: 2001, 2002, 2003, 2004, 2005, 2006, 2007, 2008, 2009, 2010...Sporting News AL All-Star: 2001, 2004, 2007, 2009...voted the Mariners Co-MVP in 2001 and MVP in 2004, 2007 & 2009 by Seattle chapter of BBWAA...voted 2001 Seattle P-I Sports Star of the Year...won the Buck Leonard Legacy Award (2001, 2004), the James "Cool Papa" Bell Legacy Award (2001) and the Larry Doby Legend Award (2001) from the Negro League Baseball Museum...voted Players' Choice AL Most Outstanding Player in 2004...finalist for the 2007 Hank Aaron Award...Mariners nominee for the Heart and Hustle Award in 2008...The Sporting News All-Decade team (2000's)...Fielding Bible Award: 2006, 2009, 2010...Player of the Week: AL 4 - Aug. 8, 2004; June 4, 2006; Sept. 27, 2010; Sept. 23, 2012; NL 1 - Aug. 7, 2016.

ICHIRO's PLAYING RECORD

YEAR	CLUB	AVG	G	AB	R	Н	TB	2B	3B	HR	RBI	SH	SF	HB	BB	S0	SB	CS	SLG	OBP
1992	Orix	.366	58	238	42	87	110	6	4	3	16	0	0	0	23	16	10	4	.462	.421
	ORIX	.253	40	95	4	24	29	5	0	0	5	0	0	0	3	11	3	2	.305	.276
1993	Orix	.371	48	186	38	69	119	14	6	8	23	0	0	1	25	14	11	9	.640	.448
	ORIX	.188	43	64	4	12	17	2	0	1	3	0	0	0	2	7	0	2	.266	.212
1994	ORIX	.385	130	546	111	210	300	41	5	13	54	0	0	10	51	53	29	7	.549	.446
1995	ORIX	.342	130	524	104	179	285	23	4	25	80	0	0	18	68	52	49	9	.544	.434
1996	ORIX	.356	130	542	104	193	273	24	4	16	84	0	0	9	56	57	35	3	.504	.425
1997	ORIX	.345	135	536	94	185	275	31	4	17	91	0	0	4	62	36	39	4	.513	.417
1998	ORIX	.358	135	506	79	181	262	36	3	13	71	0	0	7	43	35	11	4	.518	.415
1999	ORIX	.343	103	411	80	141	235	27	2	21	68	0	0	7	45	46	12	1	.572	.417
2000	ORIX	.387	105	395	73	153	213	22	1	12	73	0	0	4	54	36	21	_ 1	.539	.466
2001	SEATTLE	*.350	157	*692	127	*242	316	34	8	8	69	4	4	8	30	53	*56	14	.457	.381
2002	SEATTLE	.321	157	647	111	208	275	27	8	8	51	3	5	5	68	62	31	*15	.425	.388
2003	SEATTLE	.312	159	679	111	212	296	29	8	13	62	3	1	6	36	69	34	8	.436	.352
2004	SEATTLE	*.372	161	*704	101	*262	320	24	5	. 8	60	2	3	4	49	63	36	11	.455	.414
2005	SEATTLE	.303		*679	111	206	296	21	12	15	68	2	6	4	48	66	33	8	.436	.350
2006	SEATTLE	.322	161	*695	110	*224	289	20	9	9	49	1	2	5	49	71	45	2	.416	.370
2007	SEATTLE	.351	161	*678	111	*238	292	22	7	6	68	4	2	3	49	77	37	8	.431	.396
2008	SEATTLE	.310	*162	*686		+213	265	20	7	6	42	3	4	5	51	65	43	4	.386	.361
2009	SEATTLE SEATTLE	.352	146 *162	639 *680	88	*225	297 268	31	4	11	46	2	- !	4	32 45	71	26	9	.465	.386
2010		.315			74			30	3	6	43	3	1	3		86	42	9	.394	.359
2011	SEATTLE		+161	*677	80	184	227	22	3	5	47	1	4	0	39	69	40	7	.335	.310
2012	SEATTLE NEW YORK-AL	.261	95 67	402 227	49 28	105 73	142 103	15 13	5 1	4	28 27	0 5	4	0	17	4 21	15	2	.353	.288
0010										5		-			5		14	5		.340
2013	NEW YORK-AL NEW YORK-AL	.262	150 143	520 359	57 42	136 102	178 122	15 13	3	1	35 22	6	2	1	26 21	63 68	20 15	4	.342 .340	.297
2014	MIAMI	.204	153	398	42	91	111	5	6	1	21	5	4	0	31	51	11	5 5	.340	.282
2015	MIAMI	.229	143	327	48	95	123	15	5	1	22	3	2	3	30	42	10	2	.376	.354
2010	MIAMI	.255	136	196	19	50	65	6	0	3	20	3 1	0	ა 1	17	35	10	1	.376	.318
2017		.205	150	44	5	9	9	0	0	0	0	0	0	0	3	7	0	0	.205	.255
Japan		.353	951	3619	653	1278	1889	211	23	118	529	0	0	59	384	333	199	33	.522	.424
	e Totals	.322	1859	7902	_	2542	3292	295	79	99	633	28	37	47	516	799	438	97	.417	.365
AL Tot		.317	2219	9008		2853	3695	336	85	112	717	41	42	51	568	951	487	109	.410	.359
NL Tot		.256	432	921	112	236	299	26	11	5	63	9	6	4_	78	128	22	8	.325	.315
ML To	tais	.311	2651	9929	1420	3089	3994	362	96	117	780	50	48	55	646	1079	509	117	.402	.355

^{*} led league + tied for league lead

YEAR	CLUB	W-L	ERA	G	GS	CG	SH0	SV	IP	Н	R	ER	HR	HB	BB	S0	WP	BK
2015	MALANAI	0.0	0.00	- 1	Λ	0	0	Λ	1.0	2	- 1	- 1	0	0	0	Λ	0	

ALL-STAR GAME

YEAR CLUB, SITE	AVG	G	AB	R	Н	TB	2B	3B	HR	RBI	SH	SF	HB	BB	S0	SB	CS	SLG	OBP
2001 AL, Seattle	.333	1	3	0	1	1	0	0	0	0	0	0	0	0	0	0	0	.333	.333
2002 AL, Milwauke	e .000	1	2	0	0	0	0	0	0	0	0	0	0	0	0	0	0	.000	.000
2003 AL, Chicago	.000	1	1	1	0	0	0	0	0	0	0	0	0	2	0	0	0	.000	.667
2004 AL, Houston	.250	1	4	1	1	2	1	0	0	0	0	0	0	0	0	0	0	.500	.250
2005 AL, Detroit	.500	1	2	0	1	1	0	0	0	2	0	0	0	0	0	0	0	.500	.500
2006 AL, Pittsburgh	.000	1	3	0	0	0	0	0	0	0	0	0	0	0	1	0	0	.000	.000
2007 AL, San Fran.	1.000	1	3	1	3	6	0	0	1	2	0	0	0	0	0	0	0	2.000	1.000
2008 AL, New York	.333	1	3	0	1	1	0	0	0	0	0	0	0	0	1	0	0	.333	.333
2009 NL, St. Louis	.333	1	3	0	1	1	0	0	0	0	0	0	0	0	0	0	0	.333	.333
2010 AL, Anaheim	.000	1	2	0	0	0	0	0	0	0	0	0	0	0	1	0	0	.000	.000
ASG Totals	.308	10	26	3	8	11	1	0	1	4	0	0	0	2	3	0	0	.423	.357

DIVISION SERIES

YEAR CLUB, OPP	AVG	G	AB	K	н	IR	28	3B	HK	KRI	SH	SF	HR	RR	SU	SB	US	SLG	ORL
2001 SEA vs. CLE	.600	5	20	4	12	13	1	0	0	2	0	0	0	1	0	1	2	.650	.619
2012 NYY vs. BAL	.217	5	23	2	5	7	2	0	0	3	- 1	0	0	1	3	1	1	.304	.250
DS TOTALS	.395	10	43	6	17	20	3	0	0	5	1	0	0	2	3	2	3	.465	.422

LEAGUE CHAMPIONSHIP SERIES

YEAR CLUB, OPP	AVG	G	AB	K	Н	IR	28	3B	HK	KRI	SH	SF	HR	RR	SU	SB	เร	SLG	ORL
2001 SEA vs. NYY	.222	5	18	3	4	5	1	0	0	1	0	0	0	4	4	2	0	.278	.364
2012 NYY vs. DET	.353	4	17	1	6	9	0	0	- 1	2	0	0	0	1	2	0	0	.529	.389
ALCS TOTALS	.286	9	35	4	10	14	1	0	1	3	0	0	0	5	6	2	0	.400	.375

WORLD BASEBALL CLASSIC

YEAR CLUB	AVG	G	AB	R	Н	TB	2B	3B	HR	RBI	SH	SF	HB	BB	S0	SB	CS	SLG	OBP
2006 Japan	.364	8	33	7	12	16	1	0	1	5	2	2	1	4	1	4	0	.485	.425
2009 Japan	.273	9	44	7	12	16	2	1	0	5	0	0	0	0	2	1	0	.364	.273
WBC Totals	.312	17	77	14	24	32	3	1	1	10	2	2	1	4	3	5	0	.416	.345

MATT TENUTA (69)

POSITION: Left-Handed Pitcher

AGE: 25 BORN: 12-16-93 in Dallas, TX BATS: Left THROWS: Left HEIGHT: 6-4 WEIGHT: 205

ML SERVICE: None

ACQUIRED: In minor league trade with Kansas City along with Ashton Goudeau (rhp), David McKay (rhp) and Colin Rodgers (lhp) on March 20, 2018...re-signed by Seattle on Sept. 19, 2018. 2018: Spent most of the year with Double-A Arkansas, going 1-3 with 1 save and a 2.98 ERA (15 ER, 45.1 IP) with 52 strikeouts in 28 games...ranked 3rd among Texas League relievers with 8 holds...in 10 games with Triple-A Tacoma, was 2-0 with a 3.21 ERA (5 ER,

relievers with 8 holds...in 10 games with Triple-A Tacoma, was 2-0 with a 3.21 ERA (5 ER, 14.0 IP) with 10 strikeouts and 9 walks...acquired by the Mariners in a minor league trade on March 20...signed to a minor league contract on April 4 and assigned to Arkansas.

PERSONAL: Matthew Nathan Tenuta...resides in Cary, NC...graduated from Apex (NC) High School in 2012...selected by Kansas City in the 25th round of the 2012 Draft...had a chance to play at North Carolina State but signed with the Royals...father, Jon, is the safeties coach at the University of Cincinnati...father played football at Virginia...mother, Lori, played basketball at Virginia...brother, Zach, played football at Marshall and Akron.

2012: Named Surprise Pitcher of the Year in his pro debut...2013: Split the year between Rookie League Burlington and Rookie League Idaho Falls...2014: Made 26 appearances (20 starts) with Single-A Lexington in the South Atlantic League...2015: Sidelined part of the season on the minor league DL...made 13 appearances (12 starts) at Single-A Lexington...also made appearances with the AZL Royals (1 G) and Rookie League Burlington (7 GS)...2016: With High-A Wilmington, led the club in innings pitched while tying for the team lead in starts...2017: Split the year with Double-A Northwest Arkansas and High-A Wilmington...pitched for Surprise in the Arizona Fall League.

TENUTA'S PLAYING RECORD

YEAR	CLUB	W-L	ERA	G	GS	CG	SH0	SV	IP	Н	R	ER	HR	HB	BB	S0	WP	BK
2012	AZL Royals	3-5	4.58	13	1	0	0	1	39.1	51	29	20	1	5	21	30	3	0
2013	Burlington	2-4	2.81	10	10	0	0	0	51.1	42	22	16	4	3	14	39	1	0
	Idaho Falls	1-1	6.43	3	3	0	0	0	14.0	19	12	10	1	1	4	11	1	0
2014	Lexington	6-10	5.43	26	20	0	0	1	126.0	147	82	76	9	7	33	84	7	1
2015	Lexington	2-6	4.25	13	12	0	0	0	59.1	62	30	28	7	4	22	39	3	0
	AZL Royals	0-0	0.00	1	0	0	0	0	1.0	1	0	0	0	0	0	1	1	0
	Burlington	1-1	3.33	7	7	1	0	0	24.1	24	10	9	2	3	7	21	0	0
2016	Wilmington	7-11	5.43	26	23	0	0	0	131.0	140	82	79	15	5	43	90	8	1
2017	NW Arkansas	4-2	5.74	17	8	0	0	0	53.1	74	38	34	9	0	17	38	0	0
	Wilmington	2-2	1.57	13	0	0	0	3	34.1	28	6	6	2	0	13	40	2	1
2018	Arkansas	1-3	2.98	28	0	0	0	1	45.1	43	18	15	0	3	14	52	5	1
	Tacoma	2-0	3.21	10	0	0	0	0	14.0	16	5	5	1	0	9	10	2	0
Minor	Lg Totals	31-45	4.52	167	84	1	0	6	593.1	647	334	298	51	31	197	455	33	4

DOM THOMPSON-WILLIAMS (74)

POSITION: Outfielder

AGE: 23, turns 24 on April 21

BORN: 4-21-95 in Sioux City, IA

BATS: Left

THROWS: Left

HEIGHT: 6-0

WEIGHT: 190

ML SERVICE: None

ACQUIRED: In trade from New York-AL along with Justus Sheffield (lhp) and Erik Swanson (rhp) in exchange for James Paxton (lhp) on Nov. 19, 2018.

2018: Spent most of the season with High-A Tampa, batting .290 (96x331) with 56 runs, 16 doubles, 4 triples, 17 home runs, 65 RBI and 17 stolen bases in 90 games...also appeared in 10 games with Single-A Charleston, batting .378 (14x37) with 7 runs, 1 double, 5 home runs and 9 RBI...named Florida State League Player of the Month for August after leading the league in extra-base hits (16), total bases (71), RBI (30) and OPS (1.121).

PERSONAL: Dominique Danton Thompson-Williams...resides in Sioux City, IA...attended Sioux City East (IA) High School, where he was a three-time All-State selection and the 2013 Gatorade lowa Player of the Year...selected by St. Louis in the 19th round of the 2014 Draft but did not sign...began his collegiate career at lowa Western CC, where played two seasons (2014-15)...during his time at lowa Western CC, hit .408 (146x358) in 109 games...attended South Carolina for one season (2016), posting a .321/.418/.517 slash line to go along with 58 runs, 17 doubles, 3 triples, 8 home runs, 41 RBI and 18 steals in 64 games...led SC in runs, doubles, triples, total bases (124), slugging and steals.

THOMPSON-WILLIAMS (continued)

2016: Made his professional debut with Short-A Staten Island, where he hit .246 (48x195) with 30 runs, 8 doubles, 1 triple, 3 home runs, 16 RBI, 28 walks and 15 stolen bases in 56 games...2017: Split the campaign between Short-Season-A Staten Island (41 G) and Single-A Charleston (23 G), batting a combined .244 (54x221) with 23 runs, 9 doubles, 3 home runs, 28 RBI and 27 walks in 64 games...began the year with Staten Island before being promoted to Charleston on Aug. 8.

THOMPSON-WILLIAMS' PLAYING RECORD

YEAR	CLUB	AVG	G	AB	R	Н	TB	2B	3B	HR	RBI	SH	SF	HB	BB	S0	SB	CS	SLG	OBP
2016	Staten Island	.246	56	195	30	48	67	8	1	3	16	0	3	4	28	43	15	5	.344	.348
2017	Staten Island	.277	41	141	17	39	55	7	0	3	22	1	0	2	18	30	7	6	.390	.366
	Charleston	.188	23	80	6	15	17	2	0	0	6	1	0	0	9	15	2	2	.213	.270
2018	Charleston	.378	10	37	7	14	30	1	0	5	9	0	0	1	2	7	3	2	.811	.425
	Tampa	.290	90	331	56	96	171	16	4	17	65	0	4	5	31	95	17	7	.517	.356
Minor	Lg Totals	.270	220	784	116	212	340	34	5	28	118	2	7	12	88	190	44	22	.434	.350

EVAN WHITE (63)

POSITION: Infielder

AGE: 22, turns 23 on April 26
BATS: Right THROWS: Left BORN: 4-26-96 in Columbus, OH HEIGHT: 6-3 WEIGHT: 180

ML SERVICE: None

ACQUIRED: Selected by Seattle in the 1st round (17th overall) of the 2017 MLB First-Year Player Draft...signed by Mariners scout Jackson Laumann.

2018: In 120 games with High-A Modesto, hit .300 (148x494) with 72 runs, 29 doubles, 7 triples, 11 home runs, 66 RBI and 52 walks...also appeared in 4 games with Triple-A Tacoma...his 66 RBI were 4th-most among all Mariners farmhands...named the California League's 14th-best prospect by Baseball America following the 2018 season...received the Alvin Davis "Mr. Mariner" Award for his exemplary play and leadership skills both on and off the field...among Cal League leaders, ranked 5th in batting (.303) and hits (144), 7th in on-base percentage (.375), 9th in runs (72) and OPS (.833), T9th in walks (52) and T11th in RBI (66) and slugging percentage (.458)...named to the Cal League North Division All-Star team, going 2-for-4 with a home run and 3 RBI...Cal League Player of the Week, Aug. 20-26, batting .588 (10x17) with 7 extra-base hits (3 2B, 2 3B, 2 HR) and 11 RBI...named to the Cal League Postseason All-Star team as the league's top first baseman...1 of 9 players to receive a Gold Glove presented by Rawling and Minor League Baseball as the best first baseman in the minor leagues; posted a .996 fielding percentage in 972 total chances over 110 games at first base...collected 40 multi-hit games...had a season-high 13-game hitting streak, May 17-31, batting .358 (19x53)... recorded a season-high 5 RBI on Aug. 24 vs. San Jose...in 24 games in the month of August, hit .363 (33x91) with 18 extra-base hits (10 2B, 3 3B, 5 HR) and 25 RBI...reached base safely in 26 of his final 28 games of the season (7/31-9/3), batting .374 (40x107)... played for Peoria in the Arizona Fall League.

PERSONAL: Evan McKee White...resides in Gahanna, OH...graduated from Gahanna (OH) High School in 2014...2014 All-Ohio Baseball Player of the Year...spent 3 seasons at the University of Kentucky (2015-17)...in 2017 was a USA Baseball Golden Spikes Award Semifinalist...during the summer of 2016, was as a member of USA Baseball's Collegiate National Team.

2017: Began his professional career with Short-Season-A Everett...on the minor league disabled list, July 15-Sept. 29, with a left quadriceps strain.

WHITE'S PLAYING RECORD

YEAR	CLUB	AVG	G	AB	R	Н	TB	2B	3B	HR	RBI	SH	SF	HB	BB	S0	SB	CS	SLG	OBP
2017	Everett	.277	14	47	6	13	25	1	1	3	12	0	2	0	6	6	1	1	.532	.345
2018	Modesto	.303	120	476	72	144	218	27	7	11	66	0	4	6	52	103	4	3	.458	.375
	Tacoma	.222	4	18	0	4	6	2	0	0	0	0	0	0	0	5	0	0	.333	.222
Minor	Lg Totals	.298	138	541	78	161	249	30	8	14	78	0	6	6	58	114	5	4	.460	.368

The Side of Mariners Baseball You Don't Always See

















P.O. Box 4100 • Seattle, WA 98194 • (206) 346-4000 Mariners.com/Community

2019 SEATTLE MARINERS 40-MAN ROSTER

										2	,									
NO.	NO. PITCHERS (22)	B-T	토	M	D0B	BIRTHPLACE	RESIDENCE	2018 CLUB	CLASS	N-L	ERA	9 9	S CG SV	>	<u> </u>	E E	æ	88	SO	MLS
26	ALANIZ, Ruben (RJ)	R-R	6-4	219	06/14/1991	McAllen, TX	McAllen, TX	Montgomery GCI Bave	¥ _B	2-1	2.84	6 -	00		2.0	7 5	40	7	13	0.000
								Charlotte	High-A	0 0 0	0.00	8		300	2.0	0 0 2	0 6	- 00	- 4 5	
23	ALTAVILLA, Dan	R-R	5-11	200	09/08/1992	McKeesport, PA	McKeesport, PA	SEATTLE Tacoma	MLB	3-2	2.61	9 22	00	000	1.5	1 7 6	9 /	15	7	1.129
37	ARMSTRONG, Shawn	R-R	6-2	225	09/11/1990	New Bern, NC	Greenville, NC	Arkansas # Tacoma	₹	0-0 2-5	0.00	1 4	0 0	. 56	.0.3	0 8 17	°=	0 56	85 2	1.028
46	BAUTISTA, Gerson	R-R	6-3	200	05/31/1995	San Juan, DR	San Juan, DR	SEATTLE Binghamton	WE AA	- 4	5.14	37	000	- 80	14.2 g 49.0 66	9 32 5	282	es ⊕ 9	69	0.018
09	BRADFORD, Chasen	R-R	6-1	225	08/05/1989	Las Vegas, NV	Henderson, NV	Las Vegas NEW YORK-NL SEATTLE	AAA MLB MLB	5-0-3	5.22 12.46 3.69	46 5 31	000	% ⁷ %		8 4 40 2 9 9 40	Z e Z	£ 5 €	3 ε 8	1.084
65	BRENNAN, Brandon	R-R	6-4	220		Mission Viejo, CA	San Juan Capistrano, CA	Tacoma Birmingham	A AA	0-0	3.10	40	0 0		6.2 5 69.2 54	5 4 28	24	21	70 4	0.000
22	ELÍAS, Roenis	굴	5-11	197	08/01/1988	Guantanamo, Cuba	Austin, TX	Charlotte Pawtucket	A AA	구우;	1.23	44	000	0-0	_	823	w a i	m 01	o o ;	3.069
29	FESTA, Matt	R-R	1-9	190	03/11/1993	Brooklyn, NY	Staten Island, NY	SEATTLE Arkansas	AMB ABB	3-1	2.65 2.76	584	0 0 0	200	53.2 51.0 49.0 56.0		- to to c	565	37 67	0.024
35	GEARRIN, Cory	R-R	6-1	205	04/14/1986	Chattanooga, TN	Nashville, TN	SEALTILE SAN FRANCISCO	E WE	3-5	4.20	33.0	-00	~ × ×	20.0	240	740	720	31 4	5.136
- 14	GONZALES. Marco	3	6-1			Fort Collins. CO	Seattle. WA	IEXAS OAKLAND SEATTLE	W W W	300-0	6.00 4.00 6.00	21 26 26 27	00-	0 0 0		3 0 7 7 7	9 4 4	3226	2 2 5	1.102
. ≱ ≈ .	HERNÁNDEZ, Félix KIKUCHI, Yusei	127	6-0	200		Valencia, VZ Iwate, Japan	Bellevue, WA Iwate, Japan	SEATTLE		8-14	3.08	333	0-0	00	55.2 159 63.2 124	9 107	28 98	59	123	13.060
8 4 g	LEAKE, Mike LEBLANC, Wade ROSSCIIP Zac	# Z =	6-3 6-3		11/12/1987 08/07/1984 06/09/1988	San Diego, CA Lake Charles, LA Clackamas OR	Paradise Valley, AZ Lake Charles, LA Scottsdale A7	SEATTLE SEATTLE I OS ANGEI ES-NI	E B B	0-10 9-5	4.36 4.72 4.76	32 25	000	000		7 98	67	4 6 %	130	9.000 5.131 3.164
3		:	1			0000		Albuquerque # Rancho Cucamonga	AAA High-A	- 0 0 0	80.1	:00	000			400	-00	.00	90-	5
52	RUMBELOW, Nick	R-R	0-9	190	09/06/1991	Bullard, TX	Bullard, TX	Oklanoma City Tacoma SEATTLE	WLB AAA	3-0	2.04	0 25 25 0	000	2-0	7,7,7	0 8 6 0	045	- 8 9	25 16	0.149
47	SÁNCHEZ, Ricardo	I	5-11	215	04/11/1997	Puerto Cabello, VZ	Valencia, VZ	Arkansas Mississippi GCL Braves	28 Z	0-2-0	0.00 7.00 7.08	132	0 - 0	000	2.0 57.2 4.1	32 32	26 0	24 ₁	-44	0.000
33	SHEFFIELD, Justus	궄	0-9	200	05/13/1996	Tullahoma, TN	Tullahoma, TN	Danville Trenton Scranton-WB	A&&	1-0 6-4 6-4	3.09 2.25 2.56	20 1	000	000	11.2 11 28.0 16 88.0 66	1 5 9 6 9 5	25 7 4	36 4 3	33 a	0.013
43	STRICKLAND, Hunter	R-R	6-4	220	09/24/1988	Thomaston, GA	Griffin, GA	NEW YORK-AL SAN FRANCISCO AZL Giants #	MLB R MLB	0 % 0	3.97 0.00	49 - +	0000	040	21.0.0	23 25 4	.080	213	37 0	3.163
20	SWANSON, Erik	R-R	6-3	220	09/04/1193	Terrace Park, OH	Fargo, ND	Sari Jose # Sacramento Trenton Scranton-WB Staten Island	AAA AAA AAA Short-A	3-2-0-0-0-0-0-0-0-0-0-0-0-0-0-0-0-0-0-0-	0.00 0.42 3.86 4.05	- 4 8 4 2	23700	20000	4.0 0 42.2 22 72.1 63 6.2 8	3230-	3320	-0540	7 78 78 6	0.000
30	SWARZAK, Anthony	R-R	6-4	215	09/10/1985	Fort Lauderdale, FL	Fort Lauderdale, FL	NEW YORK-NL Las Vegas #	MLB	0-2	6.15	33	0 0	20,	3.1 28	8 18	8 6	4 2	33	7.024
26	TUIVAILALA, Sam	R-R	1-9	230	10/19/1992	San Mateo, CA	San Mateo, CA	Brooklyn ST. LOUIS SEATTLE	Short-A MLB MLB	- % C	0.00 3.69 1.69	310	000		7.0 0 31.2 35 5.1 6	0 2 4 0	0 2 -	-10	7 5 5 7 4 4 4 4 4 4 4 4 4 4 4 4 4 4 4 4	2.082

9). CATCHERS (2)	B-T	토	W	D0B	BIRTHPLACE	RESIDENCE	2018 CLUB	CLASS	AVG	5	AB	~	Н 2	2B 3B	壬	BB	88	S	SB	MLS
36	FREITAS, David	R-R	6-2	240	03/18/1989	Wilton, CA	Wilton, CA	SEATTLE	MLB	.215		93		50	0 9	_	S	00	22	0	0.159
								Tacoma	AAA	.349	39	146	15	51 1	2	4	23	17	27	0	
22	NARVÁEZ, Omar	L-R	0-9	220	02/10/1992	Maracay, VZ	Doral, FL	CHICAGO-AL	MLB	.275		580			14	6	30	38	65	0	2.089
8). INFIELDERS (11)	B-T	토	M	D0B	BIRTHPLACE	RESIDENCE	2018 CLUB	CLASS	AVG	5	AB	~	Н 2	2B 3B	뚶	BB	88	SO	SB	MLS
-	BECKHAM, Tim	R-R	1-9	210	01/27/1990	Griffin, GA	Atlanta, GA	BALTIMORE	MLB	.230	96	698	45 8	85 1	1 0	12	35	27	100	-	4.134
က	CRAWFORD, J.P.	L-R	6-2	180	01/11/1995	Long Beach, CA	Lakewood, CA	PHILADELPHIA	MLB	.214	49	117	17 2	25	6 3	3	12	13	37	2	1.020
							Clearwater #	High-A	.143	12	42	00	9	_	0	4	7	14	0		
							Lehigh #	AAA	.259	16	28	9	15	2	_	7	2	17	-		
							GCL Phillies #	~	000	-	-	2	0	0	0	.3	4	-	0		
23	CURLETTA, Joey	R-R	6-4	225	03/08/1994	Phoenix, AZ	Phoenix, AZ	Arkansas	A	.282	129 4	165	70 13	131 2	24 0	23	94	81	130	-	0.000
10	ENCARNACION, Edwin	R-R	6-1	230	01/07/1983	La Romana, DR	Orlando, FL	CLEVELAND	MLB	.246				123	1 9	32	107	63	132	က	13.085
6	GORDON, Dee	L-R	5-11	168	04/22/1988	Avon Park, FL	Windermere, FL	SEATTLE	MLB	.268				149 1	17 8	4	36	6	8	30	6154
27		R-R	6-4	232	01/10/1992	West Hills, CA	West Hills, CA	SEATTLE	MLB	.235			51 11	116 1	5 0	24	73	27	113	0	2.080
39		L-B	2-8	184	08/22/1995	Birmingham, AL	Talladega, AL	Pensacola	A	.261	-	452	•	118 2	22 5	12	26	22	123	19	0.000
25	MOORE, Dylan	R-R	0-9	185	08/02/1992	Yorba Linda, CA	Yorba Linda, CA	Biloxi	Ą	.373	24			<u>=</u>	7 3	3	18	7	16	9	0.000
								Colorado Springs	AAA	.280	.,	325			24 6	Ξ	40	28	25	17	
45	NEGRÓN, Kristopher	R-R	0-9	190	02/01/1986	Willingboro, NJ	Napa, CA	Reno	AAA	.283	•	371	71 10	105 1	17 5	15	45	43	121	10	1.132
								ARIZONA	MLB	.333	2	က	_	0	0 0	0	-	0	0	0	
								SEATTLE	MLB	.207		53	9	9	0 0	_	က	-	6	2	
15	SEAGER, Kyle	L-R	0-9	210	11/03/1987	Charlotte, NC	Salisbury, NC	SEATTLE	MLB	.221			62 12	129 3	36 1	22	78	38	138	2	7.085
გ 1 4	VOGELBACH, Daniel	L-R	0-9	250	12/17/1992	Orlando, FL	Fort Myers, FL	Tacoma	AAA	.290	84	297			0 9	20	90	77	29	0	0.138
13								SEATTLE	MLB	.207	37	87	6	<u>@</u>	2 0	4	13	13	56	0	
9). OUTFIELDERS (5)	B-T	토	M	D0B	BIRTHPLACE	RESIDENCE	2018 CLUB	CLASS	AVG	5	AB	~	Н 2	2B 3B	뚶	BBI	BB	SO	SB	MLS
2	BISHOP, Braden	R-R	9-1	190	08/22/1993	Woodland, CA	San Carlos, CA	Arkansas	¥	.284		345			20 0	∞	33	37	89	2	0.000
32	BRUCE, Jay	I	6-3	230	04/03/1987	Beaumont, TX	Beaumont, TX	NEW YORK-NL	MLB	.223	94	319	31 7	7	8	6	37	4	75	2	10.125
								St. Lucie #	High-A	.460	7	25	က	6	1	_	2	2	9	0	
17	HANIGER, Mitch	R-R	6-2	204	12/23/1990	Mountain View, CA	Santa Clara, CA	SEATTLE	MLB	.285			_		38 4	. 26	93	70	148	œ	1.048
16	SANTANA, Domingo	R-R	9-2	228	08/05/1992	Santo Domingo, DR	Santo Domingo, DR	MILWAUKEE	MLB	.265					14 1	5	20	20	11	-	3.024
								Colorado Springs	AAA	.283	22	187	30	53	10 2		32	36	75	5	
0	SMITH, Mallex	≟	2-10	180	05/60/1993	Tallahassee, FL	Tallahassee, FL	TAMPA BAY	MLB	.296			_		27 10	- 5	40	47	86	40	2.125
								Charlotte #	AAA	000	-	4	0	0	0	0	0	-	-	0	

MANAGER: Scott Servais (29), COACHES: Bench: Manny Acta (14), Hiting: Tim Laker (21), Pitching: Paul Davis (28), 3B Coach: Chris Prieto (13), 1B / Infield Coach: Perry Hill (6), Bullpen Coach: Jim Brower (38), Major League Flield Coordinator: Jared Sandberg (48), Batting Practice Pitcher: Nasusel Cabrera (89), Bullpen Catcher: Fleming Báez (66)
HOME CLUBHOUSE MANAGER: Ryan Stiles ATHLETIC TRAINERS: Rob Nodine, Matt Toth, Yoshihiro Nakazawa ATHLETIC TRAINER EMERITUS: Rick Griffin

2019 SEATTLE MARINERS NON-ROSTER INVITEES (26)

			4										י	2							
NO.	. PITCHERS (11)	B-T	H	WT DOB	В	BIRTHPLACE	RESIDENCE	2018 CLUB	CLASS	M-L	ERA	9 9	GS CG	SV	Ы	Ŧ	RE	ER BB	SO		MLS
79	ANDERSON, Jack	H-H	6-3	210 01/10/1994		Evanston, IL	Evanston, IL	Modesto	High-A	2-4	53.2	44 5	0 0	2 0	53.2	54		6 14	57		0.000
\$		<u>.</u>	-0				ayua, vz	Jupiter	High-A	6-2	2.54	28 2	0	o m	46.0	48 8	22	13 5	42		3
99	CRISMATT, Nabil	R-R	6-1	200 12/25/1994		Barranquilla, Colombia	Barranquilla, Colombia	Binghamton	¥	9-8	3.59	28	8	0	105.1	92			105		0.000
9		B-B	6-1				Siverview FI	Las Vegas Charlotte	AAA AAA	2.4	8.8	တင့	00	0 0	38.2			8 4 7 2 8	2 83		051
62	DUNN, Justin	R-R	6-2	185 09-22/1955		Freeport, NY	Lauderhill, FL	St. Lucie	High-A	2-3	2.36		0	0	45.2	43			5		0.000
								Binghamton	¥	8-8	3.59		24 0	0	135.1	128			120		
28	GARTON, Ryan	e a	5-11	190 12/05/1989		Clearwater, FL	Trinity, FL El Saibo De	Tacoma	A &	Q c	3.16	33	0 0	4 0	42.2	27			£ 43		0.153
- S	McKAY David		2 6				Satellite Reach Fl	Modesto	High-A	3 -	3.52	7 4		4 C	7.0	7 =			14		800
3		:)				1 ' ' ' ' ' ' ' ' ' ' ' ' ' ' ' ' ' ' '	Tacoma	¥.	0-0	0.00		0	0	0.	0		0	-		3
								Arkansas	₩	5-1	2.49		0 0	-	50.2	36			7		
22	MILONE, Tommy	⇉	6-1	215 02/16/1987		Saugus, CA	Santa Clarita, CA	Syracuse	AAA	7-4	4.19		0 1	0	109.2	101			113		5.153
8			0				!	Harrisburg	¥:	0-0	0.00	-:	-0	0 ,	2.0	2 5			~ 1		0
2 69	TENITA Matt	¥	6-4 6-4	225 12/16/1993		Jonannesburg, SA Cary, NC	Scottsdale, AZ Cincinnali, OH	Arkansas	A A	ဂို ကို	3.20 2.80 2.80	\$ %			45.1	90 84		22 23	2 2		0.000
3		:						Tacoma	AAA	2-0	3.21	12	0 0	0	14.0	16			12		
CAI	CATCHERS (5)	B-T	노	WT DOB	8	BIRTHPLACE	RESIDENCE	2018 CLUB	CLASS	AVG	5	AB	~	Н 28	38	뚶	BB	88	S	88	MLS
7	DeCABLO Los	0-0	0-8	205 00/13/1003		owerk DE	Slon Mille DA	Arkaneae	~	246	g				٠	o	30	20	23	0	000
		S-R	0-9	215 10/21/1		Acarigua.VZ	Orlando. FL	Las Vegas	*	348	0 00	132	52	46 9		0 00	27	7 8	3 5	1 0	7.041
. ⊏ 1⊿		H-R	0-9	220 01/04/1997		0	Chula Vista, CA	AZL Mariners	<u>~</u>	.237	41				0	က	12	20	34	0	000
		R-R	0-9			¥	Scottsdale, AZ	New Orleans	AA	.279	69				9	2	32	27	43	2 0	000
78	RALEIGH, Cal	S-R	6-3	215 11/26/1996		Cullowhee, NC	Cullowhee, NC	Everett	Short-A	.288	88				-	œ	59	18	59	-0	000
9	. INFIELDERS (4)	B-T	Ħ	WT DOB	B	BIRTHPLACE	RESIDENCE	2018 CLUB	CLASS	AVG	9	AB	~	Н 28	3B	뚶	RBI	88	SO 8	æ	MLS
4	ACKLEY, Dustin	L-R	6-1			/inston-Salem, NC	Lapeer, MI	Salt Lake	AAA	.286					1	4	33	37			087
41		R-R	0-9	185 02/03/1992		Santo Domingo, DR	Santo Domingo, DR	Sacramento	AA	.270			_		5	Ξ	48	32		14 0	0.072
2 2		- H	5-11	_		Los Angeles, CA	Eastvale, CA	Buffalo	AA:	.277			•		13	۲۶;	62 53	56			000
50	WHIIE, EVAN	Ž	5-0	180 04/26/1996	_	Columbus, UH	запаппа, ОН	Modesto Tacoma	AAA A	.303	4	18	0 0	44 2/	0	- 0	g 0	0 25	2 2	0 0	99
N	. OUTFIELDERS (6)	B-T	토	WT DOB	8	BIRTHPLACE	RESIDENCE	2018 CLUB	CLASS	AVG	5	AB	<u>~</u>	Н 28	38	뚶	88	88	SO	88	MLS
72		L-R	0-9	_		arlsbad, CA	Huntington Beach, CA	Arkansas	A	.274	79				-	2	38	44	30	1 0	000
13	FRALEY, Jake	글:	0-9	195 05/25/1995		Frederick, MD	Miami, FL	Charlotte	High-A	.347	99				_	41	41	56	4 !	11	0.000
3		¥ ¥	6-4	205 07/13/1995		neliville, GA	alm Coast, FL	Modesto	Hign-A AA	220	37				o c	ი 4	3 2	= 1	3 2	o -	000
9/	POLO, Tito	R-R	5-11	190 08/23/1994		San Andreas Islas, Colombia	San Andreas Islas, Colombia	_	(₹	245	46				9 9 9	0	100	12		15 0	0.000
57		4	5-11				Kobe. JAPAN	AZL WIITE SOX # SEATTLE	W E	205	- 5					n 0	\ O	ဂ က			036
74	THOMPSON-WILLIAMS, Dom	: =	0-9	190 04/21/1995		Sioux City, IA	Sioux City, IA	Charleston	A Hinh-A	378	2 0 6	37	. L 9	14 96	0 4	2 2	၁၀ မွ	3 2 5	7 26		0.000
								504	n	1	ò							5	3	:	



2018 MAJOR LEAGUE STANDINGS

AMERICAN LEAGUE

NATIONAL LEAGUE

EAST	WON	LOST	PCT.	GB
BOSTON	108	54	.667	-
NEW YORK *	100	62	.617	8
Tampa bay	90	72	.556	18
TORONTO	73	89	.451	35
BALTIMORE	47	115	.290	61
CENTRAL	WON	LOST	PCT.	GB
CLEVELAND	91	71	.562	-
MINNESOTA	78	84	.481	13
DETROIT	64	98	.395	27
CHICAGO	62	100	.383	29
KANSAS CITY	58	104	.358	33
WEST	WON	LOST	PCT.	GB
HOUSTON	103	59	.636	-
OAKLAND *	97	65	.599	6
SEATTLE	89	73	.549	14
LOS ANGELES	80	82	.494	23
TEXAS	67	95	.414	36
Wild Card Team				

EAST	WON	LOST	PCT.	GB
ATLANTA	90	72	.556	-
WASHINGTON	82	80	.506	8
PHILADELPHIA	80	82	.494	10
NEW YORK	77	85	.475	13
MIAMI	63	98	.391	26.5
CENTRAL	WON	LOST	PCT.	GB
				ub
MILWAUKEE	96	67	.589	-
CHICAGO *	95	68	.583	1
ST. LOUIS	88	74	.543	7.5
PITTSBURGH	82	79	.509	13
CINCINNATI	67	95	.414	28.5
WEST	WON	LOST	PCT.	GB
				uв
LOS ANGELES	92	71	.564	-
COLORADO *	91	72	.558	1
ARIZONA	82	80	.506	9.5
SAN FRANCISCO	73	89	.451	18.5
SAN DIEGO	66	96	.407	25.5

2018 DEPARTMENTAL LEADERS

BATTING

AMERICAN LEAGUE			NATIONAL	LEAGUE
M. Betts, BOS	.346	Batting Average	C. Yelich, MIL	.326
M. Betts, BOS	129	Runs	C. Blackmon, COL	119
F. Lindor, CLE	129			
W. Merrifield, KC	192	Hits	F. Freeman, ATL	191
J. Martinez, BOS	358	Total Bases	C. Yelich, MIL	343
A. Bregman, HOU	51	Doubles	F. Freeman, ATL	44
C. Sánchez, CWS	10	Triples	K. Marte, ARI	12
M. Smith, TB	10	·		
K. Davis, OAK	48	Home Runs	N. Arenado, COL	38
J. Martinez, BOS	130	RBI	J. Báez, CHC	111
W. Merrifield, KC	45	Stolen Bases	T. Turner, WAS	43
M. Betts, BOS	.640	Slugging Pct.	C. Yelich	.598
M. Trout, LAA	.460	On Base Pct.	J. Votto, CIN	.417
M. Trout, LAA	1.088	0PS	C. Yelich, MIL	1.000
W. Merrifield, KC	20	Longest Batting Streak	C. Blackmon, COL	17
		•	S. Marte, PIT	17

PITCHING

AMERICAN LEAGUE	•		NATIONAL L	EAGUE
B. Snell, TB	21	Wins	J. Lester, CHC	18
			M. Mikolas, STL	18
			M. Scherzer, WAS	18
B. Snell, TB	1.89	ERA	J. deGrom, NYM	1.70
J. Berríos, MIN	2	Complete Games	M. Foltynewicz, ATL	2
C. Carrasco, CLE	2		M. Scherzer, WAS	2
C. Kluber, CLE	2		N. Syndergaard, NYM	2
J. Paxton, SEA	2		J. Taillon, PIT	2
11 Players	1	Shutouts	8 Players	1
E. Díaz, SEA	57	Saves	W. Davis, COL	43
C. Kluber, CLE	215.0	Innings Pitched	M. Scherzer, WAS	220.2
J. Verlander, HOU	290	Strikeouts	M. Scherzer, WAS	300
C. Morton, HOU	.833	Winning Percentage	M. Mikolas, STL	.818

AWARD WINNERS

AMERICAN LEAGUE		NATIONAL LEAGUE
B. Melvin, OAK	Manager	B. Snitker, ATL
M. Betts, BOS	MVP	C. Yelich, MIL
B. Snell, TB	Cy Young	J. deGrom, NYM
S. Ohtani, LAA	Rookie of the Year	R. Acuña Jr., ATL

AMERICAN LEAGUE STATISTICS

2018 CLUB BATTING

CLUB	AVG	G	AB	R	Н	TB	2B	3B	HR	RBI	BB	S0	SB	CS
BALTIMORE	.239	162	5507	622	1317	2153	242	15	188	593	422	1412	81	22
BOSTON	.268	162	5623	876	1509	2550	355	31	208	829	569	1253	125	31
CHICAGO	.241	162	5523	656	1332	2217	259	40	182	639	425	1594	98	41
CLEVELAND	.259	162	5595	818	1447	2430	297	19	216	786	554	1189	135	36
DETROIT	.241	162	5494	630	1326	2085	284	35	135	597	428	1341	70	30
HOUSTON	.255	162	5453	797	1390	2319	278	18	205	763	565	1197	71	26
KANSAS CITY	.245	162	5505	638	1350	2156	283	29	155	606	427	1310	117	38
LOS ANGELES	.242	162	5472	721	1323	2260	249	23	214	690	514	1300	89	22
MINNESOTA	.250	162	5526	738	1380	2240	318	22	166	704	534	1328	47	27
NEW YORK	.249	162	5515	851	1374	2490	269	23	267	821	625	1421	63	21
OAKLAND	.252	162	5579	813	1407	2450	322	20	227	778	550	1381	35	21
SEATTLE	.254	162	5513	677	1402	2250	256	32	176	644	430	1221	79	37
Tampa bay	.258	162	5475	716	1415	2225	274	43	150	664	540	1388	128	51
TEXAS	.240	162	5453	737	1308	2204	266	24	194	696	555	1484	74	35
TORONTO	.244	162	5477	709	1336	2339	320	16	217	680	499	1387	47	30
TOTALS	.249	1215	82710	10999	20616	34368	4272	390	2900	10490	7637	20206	1259	468

2018 CLUB PITCHING

CLUB	W	L	ERA	G	CG	SH0	REL	SV	IP	Н	R	ER	HR	BB	S0
BALTIMORE	47	115	5.18	162	2	7	490	28	1431	1552	892	824	234	589	1203
BOSTON	108	54	3.75	162	2	14	535	46	1458.2	1305	647	608	176	512	1558
CHICAGO	62	100	4.84	162	0	8	553	34	1437	1405	848	772	196	653	1259
CLEVELAND	91	71	3.77	162	5	17	509	41	1457.1	1349	648	611	200	407	1544
DETROIT	64	98	4.58	162	0	2	542	37	1425.1	1423	796	726	216	491	1215
HOUSTON	103	59	3.11	162	3	12	510	46	1455	1164	534	503	152	435	1687
KANSAS CITY	58	104	4.94	162	2	8	483	33	1432	1542	833	786	205	549	1157
LOS ANGELES	80	82	4.15	162	1	9	601	35	1437.1	1353	722	662	205	546	1386
MINNESOTA	78	84	4.5	162	2	7	566	37	1443.1	1425	775	721	198	573	1377
NEW YORK	100	62	3.78	162	2	11	508	49	1456.1	1311	669	611	177	494	1634
OAKLAND	97	65	3.81	162	2	14	578	44	1465.2	1303	674	621	184	474	1237
SEATTLE	89	73	4.13	162	3	12	537	60	1448.2	1396	711	664	195	400	1328
Tampa bay	90	72	3.74	162	0	14	553	52	1448.1	1236	646	602	164	501	1421
TEXAS	67	95	4.92	162	1	5	506	42	1431	1516	848	783	222	491	1121
TORONTO	73	89	4.85	162	0	3	590	39	1433.2	1476	832	772	208	551	1298
TOTALS	1207	1223	4.27	1215	25	143	8061	623	21660.2	20756	11075	10266	2932	7666	20425

2018 CLUB FIELDING

CLUB	PCT	G	P0	Α	E	TC	DP	TP	PB
BALTIMORE	.982	162	4293	1537	104	5934	159	0	9
BOSTON	.987	162	4376	1366	77	5819	106	0	25
CHICAGO	.981	162	4311	1431	113	5855	135	0	20
CLEVELAND	.986	162	4372	1353	83	5808	123	0	9
DETROIT	.984	162	4276	1428	95	5799	126	0	8
HOUSTON	.989	162	4365	1369	63	5797	116	0	15
KANSAS CITY	.987	162	4296	1529	77	5902	142	0	10
LOS ANGELES	.987	162	4312	1502	76	5890	173	0	18
MINNESOTA	.984	162	4330	1454	97	5881	127	0	12
NEW YORK	.984	162	4369	1344	94	5807	95	0	25
OAKLAND	.985	162	4397	1594	89	6080	125	0	17
SEATTLE	.985	162	4346	1486	88	5920	152	1	13
Tampa bay	.986	162	4345	1483	85	5913	136	0	17
TEXAS	.980	162	4293	1558	120	5971	168	1	13
TORONTO	.983	162	4301	1447	101	5849	138	0	8
TOTALS	.985	1215	64982	21881	1362	88225	2021	2	219

2018 TEAM BREAKDOWN

		-			—						
CLUB	VS LHS	VS RHS	GRASS	ARTIF	DAY	NIGHT	1-RUN	X-INN	vs.N.L.	HOME	ROAD
BALTIMORE	21-33	26-82	45-98	2-17	18-38	29-77	12-29	4-9	7-13	1,564,192	2,203,583
BOSTON	21-16	87-38	97-46	11-8	36-10	72-44	25-14	8-5	16-4	2,895,575	2,429,422
CHICAGO	15-25	47-75	58-98	4-2	22-44	40-56	15-25	5-5	6-14	1,608,817	2,053,247
CLEVELAND	22-21	69-50	87-66	4-5	36-23	55-48	22-24	4-9	12-8	1,926,701	2,113,170
DETROIT	19-24	45-74	62-93	2-5	30-41	34-57	22-30	5-5	6-14	1,856,970	2,092,634
HOUSTON	37-23	66-36	100-55	3-4	34-17	69-42	24-24	5-6	13-7	2,980,549	2,307,383
KANSAS CITY	19-30	39-74	58-97	0-7	19-38	39-66	19-30	5-8	6-14	1,665,107	1,940,986
LOS ANGELES	22-29	58-53	78-78	2-4	20-24	60-58	26-15	5-7	10-10	3,020,216	2,270,826
MINNESOTA	21-25	57-59	74-80	4-4	30-32	48-52	15-21	5-8	8-12	1,959,197	2,188,388
NEW YORK	30-15	70-47	90-53	10-9	32-20	68-42	23-17	9-5	11-9	3,482,865	2,454,838
OAKLAND	32-25	65-40	92-63	5-2	37-23	60-42	31-14	13-6	12-8	1,527,588	2,299,865
SEATTLE	30-24	59-49	84-71	5-2	25-27	64-46	36-21	14-1	6-14	2,299,489	2,173,995
Tampa bay	27-20	63-52	33-38	57-34	37-26	53-46	28-31	5-7	7-13	1,154,973	2,110,487
TEXAS	22-35	45-60	64-92	3-3	18-28	49-67	12-19	7-7	9-11	2,107,107	2,144,075
TORONTO	15-38	58-51	31-41	42-48	31-33	42-56	23-17	10-6	13-7	2,325,281	2,012,169

2018 MARINERS BATTING

PLAYER	AVG	G	AB	R	Н	ТВ	2B	3B	HR	RBI	SH	SF	НР	ВВ	IBB	SO	SB	CS	GIDP	Е	SLG	OBP
Andreoli,J	.230	26	61	4	14	16	2	0	0	4	0	1	0	5	0	19	2	0	1	0	.262	.284
SEA	.200	3	5	0	1	1	0	0	0	0	0	0	0	1	0	2	0	0	0	0	.200	.333
Beckham,G	.182	22	44	3	8	9	1	0	0	1	2	0	0	4	0	11	1	0	1	0	.205	.250
Bergman,C	.500	3	2	0	1	1	0	0	0	1	0	0	0	0	0	0	0	0	0	0	.500	.500
Cano,R	.303	80	310	44	94	146	22	0	10	50	0	2	4	32	2	47	0	0	9	2	.471	.374
Cruz,N	.256	144	519	70	133	264	18	- 1	37	97	0	3	14	55	5	122	1	0	15	0	.509	.342
Duke,Z	.000	72	1	0	0	0	0	0	0	0	0	0	0	0	0	1	0	0	0	2	.000	.000
SEA	.000	27	0	0	0	0	0	0	0	0	0	0	0	0	0	0	0	0	0	0	.000	.000
Elias,R	.500	23	2	0	1	1	0	0	0	0	0	0	0	0	0	1	0	0	0	0	.500	.500
Freitas.D	.215	36	93	9	20	29	6	0	1	5	1	0	0	8	0	25	0	0	2	2	.312	.277
Gamel.B	.272	101	257	37	70	95	14	4	1	19	0	1	4	31	1	61	7	3	4	3	.370	.358
Gonzales.M	.000	29	2	0	0	0	0	0	0	0	1	0	0	0	0	2	0	0	0	1	.000	.000
Gordon.D	.268	141	556	62	149	194	17	8	4	36	9	5	9	9	0	80	30	12	10	15	.349	.288
Haniger,M	.285	157	596	90	170	294	38	4	26	93	0	7	10	70	4	148	8	2	8	8	.493	.366
Healy,R	.235	133	493	51	116	203	15	0	24	73	0	2	2	27	0	113	0	0	21	8	.412	.277
Heredia.G	.236	125	292	29	69	100	14	1	5	19	7	2	4	32	0	52	2	4	4	0	.342	.318
Hernandez.F	.000	29	4	-0	0	0	0	0	Ō	0	0	0	Ó	0	0	0	0	0	2	2	.000	.000
Herrmann,C	.237	36	76	6	18	32	4	2	2	7	Ō	1	Ō	10	0	24	Ō	Ō	0	1	.421	.322
Leake.M	.000	31	4	0	0	0	0	0	0	0	Ō	0	Ō	0	0	4	Ō	Ō	0	3	.000	.000
LeBlanc.W	.333	32	3	0	1	1	0	0	0	0	1	0	0	0	0	2	0	0	0	0	.333	.333
Marjama,M	.111	10	27	1	3	6	3	Ō	0	Ō	0	Ō	Ō	2	0	6	Ō	1	2	1	.222	.172
Maybin,C	.242	30	91	12	22	29	2	1	1	8	Ō	Ō	Ō	6	0	20	2	0	4	0	.319	.289
Motter.T	.147	17	34	2	-5	-8	0	0	1	2	Ō	Ō	Ō	4	0	-8	1	Ō	0	0	.235	.237
SEA	.267	8	15	2	4	7	Ō	Ō	1	1	Ō	Ō	Ō	2	0	5	0	Ō	0	0	.467	.353
Negron,K	.207	18	29	6	6	9	0	0	1	3	0	0	0	1	0	9	2	0	1	0	.310	.233
Ramirez.E	.000	10	3	0	0	0	Ö	ñ	Ö	0	Ö	0	0	0	Ö	2	0	Õ	Ö	0	.000	.000
Romine.A	.210	75	119	15	25	29	2	1	0	2	4	0	1	7	0	39	1	n	2	2	.244	.260
RIGHT	.233		43		10	10	0	'n	0	ī	Ö	ñ	Ö	•	0	0	14	•	1	-	.233	.233
LEFT	.197		76		15	19	2	1	0	i	4	0	1		7	0	25		- 1		.250	.274
Seager.K	.221	155	583	62	129	233	36	1	22	78	0	4	5	38	3	138	2	2	10	14	.400	.273
Segura,J	.304	144	586	91	178	243	29	3	10	63	4	6	4	32	2	69	20	11	17	17	.415	.341
Span,D	.261	137	437	63	114	183	22	7	11	58	Ö	7	6	51	0	79	9	4	10	4	.419	.341
SEA	.272	94	294	36	80	128	15	6	7	30	Ö	6	5	23	0	55	3	2	5	4	.435	.329
Suzuki.l	.205	15	44	5	9	9	0	0	0	0	0	0	0	3	0	7	0	0	0	0	.205	.255
Vincei.Z	.500	1	4	0	2	2	0	0	0	1	0	0	0	0	0	1	0	0	0	0	.500	.500
Vincej,2 Vogelbach,D	.207	37	87	9	18	32	2	0	4	13	0	0	2	13	0	26	0	0	4	0	.368	.324
Zunino.M	.201	113	373	37	75	153	18	0	20	44	0	2	6	24	0	150	0	0	7	2	.410	.259
PITCHERS	.150	162	20	0	3	3	0	0	0	1	2	0	0	0	0	11	0	0	2	9	.150	.150
SEATTLE	.254	162			1402		256	32	176	644	29	41	70	430	17	1221	79	37	128	88	.408	.314
DH	.245	162	572	80	1402	274	18	1	38	100	0	3	15	59	5	139	1	0	16	00	.479	.330

2018 MARINERS PITCHING

PITCHER	W-L	ERA	G	GS	CG	GF	SH0	SV	IP	Н	R	ER	HR	НВ	ВВ	IBB	S0	WP	ВК	OPP AVG
Altavilla,D	3-2	2.61	22	0	0	3	0	0	20.2	11	7	6	2	2	15	0	23	4	0	.162
Armstrong,S	0-1 0-1	1.23 5.79	14 3	0	0	3	0	1	14.2 14.0	9 12	2 9	2 9	1 4	3	3	1	15 7	0	0	.184 .231
Bergman,C Bradford,C	5-0	3.69	46	0	0	15	0	0	53.2	55	23	22	9	5	14	1	38	1	0	.262
Colome.A	7-5	3.04	70	Ő	ő	24	Ô	12	68.0	59	26	23	7	3	21	2	72	10	1	.230
SEA	5-0	2.53	47	ŏ	ŏ	-3	ŏ	ī	46.1	35	14	13	6	3	13	ī	49	6	- 1	.207
Cook,R	2-1	5.29	19	0	0	5	0	0	17.0	15	10	10	4	3	7	1	23	2	0	.234
Detwiler,R	0-1	4.50	1	0	0	0	0	0	6.0	.8	_3	3	1	0	.2	0	2	0	0	.400
Diaz,E Duke.Z	0-4 5-5	1.96 4.15	73 72	0	0	65 11	0	57 0	73.1 52.0	41 57	17 28	16 24	5	6	17 21	0	124 51	3	1 0	.160 .271
SEA	2-1	5.52	27	0	0	3	0	0	14.2	13	20 9	9	- 1	1	6	0	12	0	0	.241
Elias,R	3-1	2.65	23	4	ő	13	Õ	ő	51.0	46	17	15	i	i	16	ĭ	34	3	ŏ	.242
Festa.M	0-0	2.16	-8	- 1	ŏ	Ö	ŏ	ŏ	8.1	13	2	2	ò	- 1	2	Ó	4	2	ŏ	.351
Goeddel,E	2-0	1.23	5	0	0	4	0	0	7.1	4	- 1	1	0	0	5	1	9	2	0	.167
Gonzales,M	13-9	4.00	29	29	1	Õ	0	0	166.2	172	76	74	17	6	32	Ō	145	2	Õ	.267
Grimm,J SEA	1-3 0-0	10.38	21 5	0	0	5	0	0	17.1 4.2	19 2	20	20	3 1	0	14	1	11	1	0	.297
Hernandez,F	8-14	5.55	29	28	0	0	0	0	155.2	159	107	96	27	12	59	0	125	11	0	.262
Lawrence.C	1-0	7.33	11	20	ő	5	Õ	ő	23.1	28	19	19	2	2	10	ĭ	14	΄ί.	ŏ	.298
Leake,M	10-10	4.36	31	31	ō	Õ	Ō	ō	185.2	207	98	90	23	6	34	3	119	2	ō	.280
LeBlanc,W	9-5	3.72	32	27	0	5	0	0	162.0	151	74	67	24	3	40	1	130	1	0	.246
Miranda,A	0-0	1.80	1	1	0	Ō	0	0	5.0	6	1	1	0	0	4	Q	5	0	0	.300
Morin,M Motter.T	0-0 0-0	6.75 9.00	3	0	0	1	0	0	4.0 1.0	6	3	3	1	0	- 1	0	6	0	0	.375 .250
Nicasio,J	1-6	6.00	46	Ő	ő	6	ő	1	42.0	53	30	28	6	2	5	ñ	53	ő	ñ	.308
Paxton,J	11-6	3.76	28	28	2	ŏ	ĭ	ò	160.1	134	67	67	23	1	42	ŏ	208	8	ŏ	.224
Pazos,Ĵ	4-1	2.88	60	0	0	4	0	0	50.0	47	19	16	4	5	15	1	45	2	0	.249
Ramirez,E	2-4	6.50	10	10	0	0	0	0	45.2	52	35	33	14	3	12	0	33	Ō	Õ	.284
Romine,A	0-0 0-0	15.00 6.11	3 13	0	0	3 6	0	0	3.0	5	5 12	5 12	1	1	2 6	0	0 16	1	0	.357
Rumbelow,N Rzepczynsk,M	0-0	6.97	23	0	0	1	0	0	17.2 10.1	19 16	11	8	6 2	ó	10	1	11	2	0	.340
SEA	0-1	9.39	18	Ő	ő	ó	Ô	ő	7.2	13	- 11	8	2	ő	9	2	10	i	ñ	.342
Tuivailala.S	1-0	1.69	5	ŏ	ŏ	ŏ	ŏ	ŏ	5.1	6	- 1	1	ō	ŏ	ĭ	ō	4	i	ŏ	.300
Vincent,N	4-4	3.99	62	Ĭ	Ō	8	Õ	Ŏ	56.1	50	28	25	7	3	15	4	56	Ó	Ĩ	.229
Warren,A	3-2	3.14	47	0	0	10	0	0	51.2	48	18	18	6	2	20	1	52	3	0	.240
SEA Whalan B	3-1	3.74	23	0	0	4	0	0	21.2	22	9	9	3	1	8	1	15	2	0	.256
Whalen,R SEATTLE	0-0 89-73	0.00 4.13	162	0 162	<u>0</u>	159	0 12	<u>0</u>	4.0 1448.2	1396		664	195	72	400	0	0 1328	<u>0</u>	<u>0</u>	.077 .252
OPPONENTS	73-89	3.94	162	162	3	159	7	34	1448.2		711 677	632	176	70	430		1328	62	7	.252
OFFUNENTS	13-09	3.94	102	102	<u> </u>	139		54	1442.0	1402	0//	UJZ	1/0	70	430	17	1441	UZ		.234

2018 MARINERS FIELDING

PITCHER (32)

		. •			10	_,				
PLAYER	PCT	G	GS	P0	Α	Ε	TC	DP	TP	
Altavilla	1.000	22	0	0	1	0	1	0	0	
Armstrong	1.000	14	0	0	4	0	4	0	0	
Bergman	1.000	3	2	1	1	0	2	0	0	
Bradford	.778	46	0	3	4	2	9	0	0	
Colome	1.000	70	0	5	5	0	10	0	0	
Cook	1.000	19	0	1	1	0	2	0	0	
Detwiler	.000	1	0	0	0	0	0	0	0	
Diaz	1.000	73	0	1	6	0	7	0	0	
Duke	.833	72	0	6	4	2	12	0	0	
Elias	1.000	23	4	3	4	0	7	0	0	
Festa	1.000	8	1	1	1	0	2	0	0	
Goeddel	.000	5	0	0	0	0	0	0	0	
Gonzales	.958	29	29	4	19	1	24	0	0	
Grimm	.667	21	0	0	2	1	3	0	0	
Hernandez	.923	29	28	10	14	2	26	1	0	
Lawrence	1.000	11	0	- 1	3	0	4	1	0	
Leake	.925	31	31	20	17	3	40	4	0	
LeBlanc	1.000	32	27	7	13	0	20	1	0	
Miranda	.000	1	1	0	0	0	0	0	0	
Morin	.000	3	0	0	0	0	0	0	0	
Motter	.000	1	0	0	0	0	0	0	0	
Nicasio	1.000	46	0	0	2	0	2	0	0	
Paxton	1.000	28	28	1	7	0	8	0	0	
Pazos	1.000	60	0	2	2	0	4	0	0	
Ramirez	1.000	10	10	2	2	0	4	0	0	
Romine	.000	3	0	0	0	0	0	0	0	
Rumbelow	1.000	13	0	1	1	0	2	0	0	
Rzepczynsk	1.000	23	0	1	1	0	2	2	0	
Tuivailala	1.000	5	0	0	1	0	1	0	0	
Vincent	.889	62	1	4	4	1	9	0	0	
Warren	1.000	47	0	2	7	0	9	0	0	
Whalen	.000	1	0	0	0	0	0	0	0	

CATCHER (4)

PLAYER	PCT	G	GS	P0	Α	Ε	TC	DP	PB
Freitas	.993	35	32	267	10	2	279	2	3
Herrmann	.993	28	21	126	7	1	134	1	0
Marjama	.985	10	8	61	4	1	66	0	0
Zunino	.998	111	101	880	43	2	925	5	10

FIRST BASE (8)

PLAYER	PCT	G	GS	P0	Α	Е	TC	DP	TP
Cano	.989	14	10	87	3	1	91	9	0
Freitas	1.000	1	0	1	2	0	3	0	0
Gamel	1.000	1	0	1	1	0	2	0	0

Healy	.993	131	128	1007	63	8	1078	114	0
Herrmann	1.000	1	0	2	0	0	2	0	0
Motter	1.000	5	4	20	0	0	20	2	0
Romine	1.000	16	2	29	0	0	29	3	0
Vogelbach	1.000	20	18	121	11	0	132	13	- 1

SECOND BASE (6)

PLAYER	PCT	G	GS	P0	Α	Е	TC	DP	TP
Beckham	1.000	13	10	18	38	0	56	5	0
Cano	.996	69	65	111	146	1	258	44	1
Gordon	.974	81	76	170	200	10	380	63	0
Negron	1.000	2	1	3	3	0	6	0	0
Romine	1.000	18	10	20	27	0	47	10	0
Seager	000	1	Ω	0	0	Ω	0	0	0

THIRD BASE (7)

PLAYER	PCT	G	GS	P0	Α	Е	TC	DP	TP
Beckham	1.000	6	1	0	6	0	6	0	0
Cano	1.000	2	2	2	2	0	4	1	0
Healy	1.000	2	0	0	2	0	2	0	0
Negron	1.000	4	4	2	3	0	5	0	0
Romine	.917	6	4	4	7	1	12	0	0
Seager	.968	154	150	98	325	14	437	49	1
Vincej	1.000	1	1	0	1	0	1	0	0

SHORTSTOP (5)

PLAYER	PCT	G	GS	P0	Α	Е	TC	DP	TP
Beckham	1.000	2	1	3	8	0	11	1	0
Gordon	1.000	8	7	10	20	0	30	3	0
Negron	1.000	2	0	2	4	0	6	- 1	0
Romine	.978	18	10	18	27	1	46	7	0
Segura	.969	144	144	141	387	17	545	68	0

OUTFIELD (12)

PLAYER	PCT	G	GS	P0	Α	Ε	TC	DP	TP
Andreoli	1.000	21	18	37	0	0	37	0	0
Cruz	1.000	4	4	6	0	0	6	0	0
Gamel	.979	87	69	133	4	3	140	- 1	0
Gordon	.963	53	50	129	2	5	136	0	0
Haniger	.978	156	156	338	12	8	358	1	0
Heredia	1.000	120	88	219	3	0	222	2	0
Maybin	1.000	30	24	60	0	0	60	0	0
Motter	1.000	6	3	7	0	0	7	0	0
Negron	1.000	5	3	9	1	0	10	0	0
Romine	1.000	5	3	11	1	0	12	0	0
Span	.981	121	104	203	3	4	210	1	0
Suzuki	1.000	12	12	21	0	0	21	0	0

BATTER	В	AVG	PA	AB	R	Н	TB	2B	3B	HR	RBI	BB	S0	SLG	OBF
Beckham	R	1.000	1	1	0	1	1	0	0	0	0	0	0	1.000	1.00
Cano	L	.000	2	2	0	0	0	0	0	0	0	0	0	.000	.00
Cruz	R	.333	4	3	0	1	1	0	0	0	0	1	2	.333	.50
Freitas	R		1	0	0	0	0	0	0	0	0	1	0		1.00
Gamel	L	.240	29	25	3	6	8	2	0	0	2	3	9	.320	.34
Gordon	L	.333	6	6	1	2	2	0	0	0	0	0	0	.333	.33
Healy	R	.000	5	5	0	0	0	0	0	0	0	0	2	.000	.00
Heredia	R	.429	12	7	2	3	3	0	0	0	0	4	- 1	.429	.63
Herrmann	L	.125	9	8	1	1	4	0	0	1	3	0	4	.500	.11
Marjama	R	.000	1	1	0	0	0	0	0	0	0	0	- 1	.000	.00
Maybin	R	.333	4	3	1	1	2	1	0	0	0	1	0	.667	.50
Motter	R	.000	2	2	0	0	0	0	0	0	0	0	2	.000	.00
Negron	R	.000	1	1	0	0	0	0	0	0	0	0	1	.000	.00
Romine	S	.000	6	6	0	0	0	0	0	0	0	0	3	.000	.00
Seager	L	.250	5	4	0	1	1	0	0	0	1	1	1	.250	.40
Span	L	.421	22	19	4	8	16	5	0	1	5	3	3	.842	.50
Suzuki	L	.000	1	1	0	0	0	0	0	0	0	0	0	.000	.00
Vogelbach	L	.111	10	9	1	1	4	0	0	1	4	1	2	.444	.20
Zunino	R	.273	12	11	0	3	3	0	0	0	0	1	6	.273	.33
TOTALS		.214	133	114	13	28	45	8	0	3	15	16	37	.300	.30

SEATTLE MARINERS 2018 TEAM HIGHLIGHTS

THE RECORD...completed the 2018 season 89-73 (.549), finishing 3rd in the American League West (14.0 games behind division-winner Houston)...finished 8.0 games back of the American League Wild Card... went 45-36 (.556) at home and 44-37 (.543) on the road...were 58-39 (.598) prior to the All-Star break and 31-34 (.477) following the break...posted a 25-20-8 record in series, including 7 sweeps...went 9-10 in rubber games to decide the outcome of a 3-game series...were 64-46 (.582) in night games and 25-27 (.481) during the day...when scoring first went 59-30 (.663)...were 65-4 (.942) when leading after 7 innings and 77-0 (1.000) when leading after 8 innings...recorded 39 come-from-behind wins and suffered a loss in 32 games after holding a lead...season-high winning streak was 8 games, June 25-July 3...had 2 season-high 5-game losing streaks, June 17-22 and July 31-August 4.

A TALE OF TWO SEASONS...the Mariners went 56-32 (.636) in their first 88 games through July 5...at that point, they had the 4th-best record in the Major Leagues and had matched their season-high at 24 games over .500 (also: 55-31)...from July 6 through the end of the regular season, the Mariners went 33-41 (.446), the 12th-worst record in baseball over that span.

GETTING SERIES... the Mariners compiled a series record of 25-20-8 in 2018, including 7 sweeps and 4 times being swept...Seattle's series record ranked 7th in the AL/11th in the Majors...in 26 series at T-Mobile Park, the Mariners went 12-10-4, including 4 sweeps and 1 time being swept...in 27 series on the road, the Mariners were 13-10-4, including 3 sweeps and 3 times being swept...the Mariners won or tied 24 of their first 29 series, going 18-5-6 in series from the beginning of the season through July 5...from July 6 – Aug. 29, the Mariners were 2-10-1 in series...over their last 11 series, the Mariners were 5-5-1, including winning 3 of the last 5...the Mariners went 8-1-3 in their first 12 road series, spanning April 3 – June 10.

CALL IT A COMEBACK...of the Mariners 89 wins, 39 came in comeback fashion...Seattle's 39 comeback wins ranked 6th-most in the AL/9th-most in the Major Leagues, trailing the Cubs (48), Red Sox (47), Rockies (46), Twins (44), Athletics (42), Blue Jays (42), Brewers (42) and Astros (41)...the Mariners scored the gamewinning run in the 7th inning or later in 25 of their 39 comeback wins, including 8 times in extra innings.

THAT'S A LOT OF WINS... the Mariners went 89-73 in 2018, marking their 2nd season with at least 85 wins since 2016... the Mariners are 1 of 5 American League teams with multiple 85-win seasons over the last 3 seasons... they join Boston (3), Cleveland (3), Houston (2) and New York-AL (2).

FOR STARTERS...three Mariners pitchers recorded at least 10 wins in 2018: Marco Gonzales (13), James Paxton (11) and Mike Leake (10)...marks the 20th time in club history that at least 3 pitchers had 10 wins apiece and the first time since 2014 (Roenis Elías, Félix Hernández, Hisashi Iwakuma, Chris Young)...the Mariners were 1 of 10 clubs this season with 3-or-more pitchers with 10 wins each, joining Arizona, Boston, Chicago-NL, Cleveland, Colorado, Houston, New York-AL, New York-NL and Philadelphia.

FOUR SCORE...the Mariners went 65-19 (.774) when scoring at least 4 runs in 2018...their .768 winning percentage was 9th-best in the Majors when scoring 4-plus runs...the Mariners were held to 3-or-fewer runs in 78 games, going 24-54 (.308)...their .308 winning percentage when scoring 3-or-fewer runs was 3rd-best in the Majors, behind Oakland (.344/21-40) and Colorado (.323/21-44)...Seattle's 78 games with 3-or-fewer runs were tied for 8th-most in the Majors (also: Kansas City).

PLAYING IT CLOSE... of the Mariners 162 games, 82 were decided by 2-or-fewer runs with the club going 54-28 (.659) in those contests...the Mariners led the Majors in wins decided by 2-or-fewer runs, while ranking 3rd in winning percentage and 4th in games played...Seattle's 54 wins in games decided by 2-or-fewer runs were a single-season club record (previous: 51, 2009).

ONE IS THE LONELIEST NUMBER...the Mariners went 36-21 (.632) in one-run games, leading the Majors in one-run wins while ranking 7th in winning percentage...trailed only Oakland (.689/31-14), Atlanta (.657/23-12), Boston (.641/25-14), Milwaukee (.635/33-19), Colorado (.634/26-15) and Los Angeles-AL (.634/26-15) in winning percentage in one-run games...the Mariners 36 one-run wins were a single-season club record (previous: 35, 2009)...the Mariners .632 winning percentage in one-run games was 4th-best in club history, trailing Seattle's clubs of 2001 (.684/26-12), 2009 (.636/35-20) and 2017 (.634/26-15).

WORKHORSES...five Mariners pitchers made at least 25 starts in 2018...Mike Leake led the club with 31 starts, followed by Marco Gonzales (29), Félix Hernández (28), James Paxton (28) and Wade LeBlanc

(27)...the Mariners were the only team in the Majors in 2018 with 5 pitchers with at least 25 starts each... Seattle became the first American League club to have 5 pitchers make at least 25 starts apiece since 2016 when both Cleveland and Toronto accomplished this feat...marked only the 4th time in club history to have 5 pitchers make 25-plus starts apiece, joining the Mariners clubs of 1991 (Rich DeLucia, Erik Hanson, Brian Holman, Randy Johnson, Bill Krueger), 2003 (Ryan Franklin, Freddy García, Gil Meche, Jamie Moyer, Joel Piñeiro) and 2006 (Félix Hernández, Gil Meche, Jamie Moyer, Joel Piñeiro, Jarrrod Washburn).

2018 Opening Day Roster:

Pitchers (12): RH Dan Altavilla, RH Edwin Díaz, LH Marco Gonzales, RH Félix Hernández, RH Casey Lawrence, RH Mike Leake, LH Wade LeBlanc, RH Juan Nicasio, LH James Paxton, LH James Pazos, LH Marc Rzepczynski, RH Nick Vincent.

Catchers (2): Mike Marjama, Mike Zunino.

Infielders (6): Robinson Canó, Ryon Healy, Andrew Romine, Kyle Seager, Jean Segura, Daniel Vogelbach.

Outfielders (5): Nelson Cruz, Dee Gordon, Mitch Haniger, Guillermo Heredia, Ichiro Suzuki.

Disabled List (3): OF Ben Gamel (10), RH David Phelps (10), RH Erasmo Ramírez (10).

2018 TEAM HIGHLIGHTS (Continued)

THE HITTING...the Mariners hit .254 (1402x5513) with 256 doubles, 32 triples, 176 home runs, 644 RBI, 430 walks, 79 stolen bases, a .314 on-base percentage and a .408 slugging percentage (.722 OPS)... averaged 4.18 runs-per-game (677 R, 162 G)...ranked 5th in the American League/8th in the Majors in batting...led the Majors with a .265 (760x2869) average on the road, compared to .243 (642x2644) at home, which ranked 21st in the Majors...ranked 8th-best in the Majors with 4.67 runs-per-game (378 R, 81 G) on the road, compared to 3.69 runs-per-game (299 R, 81 G) at home, which ranked 28th in the Majors.

THE PITCHING...the Mariners went 89-73 with 60 saves and a 4.13 ERA (664 ER, 1,448.2 IP)... combined for 12 shutouts...recorded 1,328 strikeouts, averaging 8.25 strikeouts-per-9.0-innings (1,328 K, 1,448.2 IP)...issued 400 walks and allowed 195 home runs...held opponents to a .252 (1396x5545) average against while recording a 1.24 WHIP (400 BB, 1396 H, 1,448.2 IP)...led the Major Leagues in fewest walks allowed, ranking ahead of Cleveland (407) and Los Angeles-NL (422)...Mariners starters went 54-49 with a 4.35 ERA (431 ER, 891.1 IP) with 772 strikeouts and 226 walks; recorded 3 complete games...Mariners relievers were 35-24 with 60 saves, 109 holds and a 3.76 ERA (233 ER, 557.1 IP) with 556 strikeouts and 174 walks.

THE FIELDING...the Mariners combined for a .985 fielding percentage, successfully converting 5,832-of-5,920 total chances (4,346 putouts, 1,486 assists, 88 errors)...tallied 152 double plays...committed 88 errors...ranked 4th in the American League in total chances, behind Oakland (6,080), Texas (5,971) and Baltimore (5,934)...Guillermo Heredia was 1 of 5 qualifying outfielders in the Major Leagues to compile a 1.000 fielding percentage (also: Mark Canha-OAK, Jon Jay-KC/ARI, Josh Reddick-HOU and Mike Trout-LAA)...Heredia successfully converted 222 total chances (219 PO, 3 A)...joins Franklin Gutierrez (2010) as the only Mariners outfielders in club history with a 1.000 fielding percentage in a season...Mitch Haniger tied for the Major League lead in outfield assists with 12 (also Andrew Benintendi-BOS and Billy Hamilton-CIN)...Mike Zunino ranked 3rd in the AL/5th in the Majors among qualifying catchers with a .998 fielding percentage (925 TC, 880 PO, 43 A, 2 E)...ranks 3rd among catchers in single-season club history, behind Dan Wilson in 2001 (.999) and 2003 (.998).

INNINGS EATERS...five Mariners pitchers worked at least 150.0 innings in 2018...Mike Leake led the club with 185.2 innings, followed by Marco Gonzales (166.2), Wade LeBlanc (162.0), James Paxton (160.1) and Félix Hernández (155.2)...the Mariners were the only club in the Major Leagues this season to have 5 pitchers work at least 150.0 innings...marked only the 5th time in club history to accomplish this feat as the 2018 squad joined the Mariners clubs of 1991 (Rich DeLucia, Erik Hanson, Brian Holman, Randy Johnson, Bill Krueger), 1993 (Chris Bosio, Dave Fleming, Erik Hanson, Randy Johnson, Tim Leary), 2003 (Ryan Franklin, Freddy García, Gil Meche, Jamie Moyer, Joel Piñeiro) and 2006 (Félix Hernández, Gil Meche, Jamie Moyer, Joel Piñeiro, Jarrod Washburn).

TURN TWO...the Mariners turned 152 double plays in 2018, 4th-most in the AL and tied for 7th-most in the Majors (also: Arizona)...two Mariners ranked among the top-3 American League pitchers for most opponents grounded into double plays: Mike Leake led the AL with 24 GIDP, while Marco Gonzales tied for 2nd-most with 23 (also: Kyle Gibson-MIN)...Kyle Seager led all 3rd basemen with 49 double plays, ranking ahead of Nolan Arenado-COL (44) and Matt Chapman-OAK (37)...the Mariners turned a club record 6 double plays on Aug. 21 vs. Houston (previous: 5, 2x, last: 9/3/81 at BOS).

WALK IT OFF...the Mariners recorded 8 walk-off wins in 2018: May 5 vs. Los Angeles-AL (Ryon Healy, RBI-double), May 15 vs. Texas (Guillermo Heredia, RBI-single), May 20 vs. Detroit (Jean Segura, RBI-single), May 26 vs. Minnesota (Mike Zunino, HR), June 1 vs. Tampa Bay (Mitch Haniger, HR), June 13 vs. Los Angeles-AL (Mitch Haniger, 2-run HR), Aug. 18 vs. Los Angeles-NL (balk) and Sept. 25 vs. Oakland (Chris Herrmann, pinch-hit, 2-run HR)...five of the Mariners 8 walk-off wins came in a span of 16 home games, from May 5- June 1...the Mariners 8 walk-off wins were tied for 4th-most in the American League/8th-most in the Major Leagues (also: Chicago-NL, Colorado, New York-AL and New York-NL).

EXTRA, EXTRA!...the Mariners went 14-1 (.933) in extra-inning games this season, leading the Majors in extra-inning wins and winning percentage while ranking tied for 10th in the Majors in extra-inning games played (also: Los Angeles-NL and Miami)...according to Baseball-Reference, there have been 1,168 seasons since 1908 in which a team played at least 15 extra-inning games; of those 1,168 seasons, the Mariners .933 winning percentage is 2nd-best, trailing only the 1949 Cleveland Indians (.947/18-1)...the Mariners won each of their first 8 extra-inning games in 2018...joined the 1995 Cleveland Indians (13-0) and the 2002 San Francisco Giants (8-0) as the only clubs since 1995 to begin the season with an 8-game winning streak in extra-inning games...suffered their first extra-inning loss on July 27 at Los Angeles-AL.

IN THE BLACK...the 2018 season was only the 3rd time in club history that the Mariners never took the field with a record under .500...the Mariners were exactly .500 3 times in 2018 (at 1-1, 3-3 & 4-4) but never fell under .500...the only other seasons the Mariners have been .500 or better on every day of the season were 1996 and 2001.

ALL HANDS ON DECK... the Mariners used a total of 53 different players in 2018, 3rd-most in single-season club history, trailing only the 61 players used in 2017 and the 54 used in 2016... Seattle used 32 different pitchers (including 2 position players: Andrew Romine and Taylor Motter) this season, tied for 2nd-most in club history (also: 2016), behind only the 2017 club (40).

2018 TEAM HIGHLIGHTS (Continued)

				SC	OKE	RA II	NIN	IGS						
	1	2	3		4	5	(3	7	8		9	Х	Total
Mariners	111	70	66	8	0	70	63	3	74	86		38	19	677
Opponent	101	61	83	7	8	91	92	2	88	58		56	3	711
HOME RUN BREAKDOWN														
RECORD BY	HOME RI	JN	0		1	2		3	4	5		6	7	8
	25-33 33-25 14-11 12-4 5-0 0-0 0-0 0-0 0-0													
HOME RUNS	HOME RUNS BY POSITION Total C 1B 2B 3B SS LF CF RF DH PH P													
			176	22	28	9	24	10	12	9	22	38	2	0

Grand Slams (2): Kyle Seager, 5/10 at TOR; Daniel Vogelbach, 9/17 at HOU

Back-to-Back (6): Kyle Seager & Ryon Healy, 7/4 vs. LAA; Nelson Cruz & Kyle Seager, 2x: 8/5 vs. TOR & 8/7 at TEX; Denard Span & Jean Segura, 8/9 at HOU; Robinson Canó & Nelson Cruz, 8/31 at OAK; Nelson Cruz & Denard Span, 9/5 vs. BAL Inside-the-Park (0): None

Pinch-Hit (2): Daniel Vogelbach, 9/17 at HOU; Chris Herrmann, 9/25 vs. OAK

Leadoff (2): Mitch Haniger, 2x: 8/9 at HOU & 8/25 at ARI

Game-Ending (4): Mike Zunino, 5/26 vs. MIN; Mitch Haniger, 2x: 6/1 vs. TB & 6/13 vs. LAA;

Chris Herrmann, 9/25 vs. OAK

Game-Winning in Last AB on Road (2): Dee Gordon, 8/15 at OAK; Denard Span, 8/25 at ARI Multi (11): Nelson Cruz, 4x: 6/11 vs. LAA (2), 6/22 at BOS (2), 7/28 at LAA (2), 8/2 vs. TOR (2);

Ryon Healy, 3x: 4/29 at CLE (2), 6/12 vs. LAA (2), 7/22 vs. CWS (2);

Kyle Seager, 2x: 5/10 at TOR (2) & 8/5 vs. TOR (2);

Mitch Haniger, 6/12 vs. LAA (2); Mike Zunino, 8/8 at TEX (2)

MULTI-HIT	GAMES:					MULTI-RBI	GAMES:				
Player	2	3	4	5	Total	Player	2	3	4	5+	Total
Andreoli					0	Andreoli					0
Beckham	1				1	Beckham	1				1
Canó	17	7	1		25	Canó	17	7	1		25
Cruz	27	6	2		35	Cruz	27	6	2		35
Freitas	4				4	Freitas	4				4
Gamel	8	5			13	Gamel	8	5			13
Gordon	23	9	2	1	35	Gordon	23	9	2	1	35
Haniger	34	11	1		46	Haniger	34	11	1		46
Healy	22	7	1		30	Healy	22	7	1		30
Heredia	12	2			14	Heredia	12	2			14
Herrmann	2				2	Herrmann	2				2
Ichiro	3				3	Ichiro	3				3
Marjama					0	Marjama					0
Maybin	3	1			4	Maybin	3	1			4
Motter	1				1	Motter	1				1
Negrón		1			1	Negrón		1			1
Romine		2			2	Romine		2			2
Seager	29	5			34	Seager	29	5			34
Segura	32	17	3		52	Segura	32	17	3		52
Span	17	4			21	Span	17	4			21
Vincej	1				1	Vincej	1				1
Vogelbach	3				3	Vogelbach	3				3
Zunino	17	1			18	Zunino	17	1			18
Team	255	78	10	1	345	Team	255	78	10	1	345

	DISABLED LIST										
Name	TYPE	DL Dates	Injury N	lissed (Record)							
Juan Nicasio-rhp	60-Day	Aug. 3 - Oct. 2	Right knee inflammation	53 (26-27)							
Sam Tuivailala-rhp	60-Day	Aug. 9 - Oct. 2	Strained right Achilles Tendon	47 (24-23)							
David Phelps-rhp	60-Day	March 28 (retro to 3/26) - Oct. 2	"Tommy John" surgery on right arm	162 (89-73)							
Nelson Cruz-dh	10-Day	April 3 (retro to 4/1)-April 13	Sprained right ankle	9 (6-3)							
Ben Gamel-of	10-Day	March 28 (retro to 3/26)-April 17	Strained right oblique	15 (9-6)							
Mike Zunino-c	10-Day	March 30 (retro to 3/27)-April 19	Strained left oblique	17 (9-8)							
Erasmo Ramírez-rhp	10-Day	March 28 (retro to 3/26)-April 21	Strained right latissimus dorsi	19 (11-8)							
Ryon Healy-inf	10-Day	April 8 (retro to 4/8)-April 25	Sprained right ankle	16 (9-7)							
Dan Altavilla-rhp	10-Day	May 1 (retro to 4/30)-May 12 (#2)	Right AC joint inflammation	10 (5-5)							
Robinson Canó-inf	10-Day	May 14	Fractured fifth metacarpal bone in right	hand 1 (1-0)							
Dee Gordon-inf	10-Day	May 22 (retro to 4/21)-May 31	Fractured right great toe	9 (6-3)							
Juan Nicasio-rhp	10-Day	June 8 (retro to 6/7)-June 17	Right knee effusion	10 (7-3)							
Chris Herrmann-c	10-Day	May 30-June 17	Strained right oblique	18 (13-5)							
Nick Vincent-rhp	10-Day	May 27-June 21	Strained right groin	24 (15-9)							
Félix Hernández-rhp	10-Day	July 10 (retro to 7/8)-July 20	Lower back stiffness	7 (2-5)							
Mike Zunino-c	10-Day	July 5-July 21	Left ankle bone bruise	12 (4-8)							
James Paxton-Ihp	10-Day	July 13-July 29	Lower back inflammation	11 (4-7)							
Erasmo Ramírez-rhp	10-Day	May 1-Aug. 11	Strained right Teres Major	91 (52-39)							
Roenis Elías-lhp	10-Day	July 31 (retro to 7/29)-Aug. 18	Left triceps strain	17 (7-10)							
James Paxton-Ihp	10-Day	Aug.15-Aug. 31	Left forearm contusion	14 (6-8)							
Dan Altavilla-rhp	60-Day	June 8 (retro to 6/7)-Aug. 28	Right elbow UCL sprain	71 (36-35)							
Marco Gonzales-Ihp	10-Day	Aug. 27 (retro to 8/24)-Sept. 10	Cervical (neck) muscle strain	15 (7-8)							

2018 TEAM HIGHLIGHTS (Continued)

	1B	N (Team Re 2B	SS	3B	LF	CF	RF	С	DH
Andreoli					0-1		1-0		
Beckham		7-3	0-1	1-0					
Canó	3-7	36-29		0-2					1-1
Oruz							2-2		76-60
reitas								15-17	
Gamel					26-13	0-3	12-15		
Gordon		41-35	3-4		20-13	30-20			0-1
Haniger					1-1	10-16	74-54		1-0
							74-34		1-0
Healy Heredia	75-53				12-7	45-24			
Herrmann								8-13	
chiro					6-5		0-1		0-1
∕larjama								4-4	
∕laybin					7-3	4-10			
∕lotter	3-1								
Vegrón		1-0		4-0	0-2		0-1		
Romine	1-1	4-6	5-5	3-1	3-0				
Seager				81-69					1-0
Segura			81-63						
Span					34-41				1-0
/incej				0-1					
/ogelbach	7-11								6-2
Zunino								62-39	0-1
			_						
SIARISBI	BALTING	ORDER (To 2	eam Recor	a): 4	5	6	7	8	9
Andreoli	<u> </u>						0-1	1-0	
							0-1	1-0	
							1_1	2_0	5.3
Beckham			 26.20				1-1	2-0	5-3
Beckham Canó		4-9	36-30						
Beckham Canó Cruz		4-9 	36-30 4-8	 74-54					
Beckham Canó Cruz Freitas	 	4-9 	36-30 4-8 	 74-54 	 	 	 0-2	 5-4	 10-11
Beckham Canó Cruz Freitas Gamel	 	4-9 1-0	36-30 4-8 	 74-54 	 1-0	 4-2	0-2 20-18	 5-4 9-8	 10-11 3-3
Beckham Canó Cruz Freitas Gamel Gordon	 56-43	4-9 1-0 	36-30 4-8 	 74-54 	 1-0	 4-2	0-2 20-18 0-1	5-4 9-8 6-3	 10-11 3-3 12-13
Beckham Canó Cruz Freitas Gamel Gordon Haniger	 56-43 23-22	4-9 1-0 4-7	36-30 4-8 37-23	 74-54 6-4	 1-0 4-5	 4-2 12-10	0-2 20-18 0-1	5-4 9-8 6-3	10-11 3-3 12-13
Beckham Canó Cruz Freitas Gamel Gordon Haniger Healy	 56-43 23-22	4-9 1-0 4-7	36-30 4-8 	 74-54 6-4 2-4	 1-0 4-5 13-9	 4-2 12-10 40-25	0-2 20-18 0-1 17-13	5-4 9-8 6-3 0-1	 10-11 3-3 12-13 3-1
Beckham Canó Cruz Freitas Gamel Gordon Haniger Healy Heredia	 56-43 23-22 3-0	4-9 1-0 4-7 4-2	36-30 4-8 37-23	 74-54 6-4	 1-0 4-5 13-9	 4-2 12-10 40-25 3-2	0-2 20-18 0-1 17-13 8-7	 5-4 9-8 6-3 0-1 17-8	10-11 3-3 12-13 3-1 22-12
Beckham Canó Cruz Freitas Bamel Bordon Haniger Healy Heredia Herrmann	 56-43 23-22	4-9 1-0 4-7	36-30 4-8 37-23	 74-54 6-4 2-4	 1-0 4-5 13-9	 4-2 12-10 40-25 3-2 1-1	0-2 20-18 0-1 17-13	5-4 9-8 6-3 0-1 17-8 4-7	10-11 3-3 12-13 3-1 22-12 0-2
Beckham Canó Cruz Freitas Bamel Bordon Haniger Healy Heredia Herrmann	 56-43 23-22 3-0	4-9 1-0 4-7 4-2	36-30 4-8 37-23 	 74-54 6-4 2-4 	 1-0 4-5 13-9	 4-2 12-10 40-25 3-2	0-2 20-18 0-1 17-13 8-7	 5-4 9-8 6-3 0-1 17-8	10-11 3-3 12-13 3-1 22-12
Beckham Canó Cruz Freitas Gamel Gordon Haniger Healy Heredia Herrmann chiro Marjama	 56-43 23-22 3-0	4-9 1-0 4-7 4-2	36-30 4-8 37-23 	74-54 6-4 2-4 	 1-0 4-5 13-9 	 4-2 12-10 40-25 3-2 1-1	0-2 20-18 0-1 17-13 8-7 3-3	5-4 9-8 6-3 0-1 17-8 4-7	10-11 3-3 12-13 3-1 22-12 0-2
Beckham Canó Cruz Freitas Gamel Gordon Haniger Healy Heredia Herrmann chiro	 56-43 23-22 3-0 	4-9 1-0 4-7 4-2 	36-30 4-8 37-23 	74-54 6-4 2-4 	 1-0 4-5 13-9 	 4-2 12-10 40-25 3-2 1-1 0-1	0-2 20-18 0-1 17-13 8-7 3-3	 5-4 9-8 6-3 0-1 17-8 4-7 5-4	10-11 3-3 12-13 3-1 22-12 0-2 1-2
Seckham Canó Cruz Freitas Gamel Gordon Haniger Healy Heredia Herrmann chiro Marjama Maybin	 56-43 23-22 3-0 	4-9 1-0 4-7 4-2	36-30 4-8 37-23 	74-54 6-4 2-4 	 1-0 4-5 13-9 	 4-2 12-10 40-25 3-2 1-1 0-1	0-2 20-18 0-1 17-13 8-7 3-3 1-1	 5-4 9-8 6-3 0-1 17-8 4-7 5-4 2-1	10-11 3-3 12-13 3-1 22-12 0-2 1-2 1-2
Beckham Canó Cruz Freitas Gamel Gordon Haniger Healy Heredia Herrmann chiro Marjama Maybin Motter	 56-43 23-22 3-0 	4-9 1-0 4-7 4-2 2-1	36-30 4-8 37-23 	74-54 6-4 2-4 	 1-0 4-5 13-9 	 4-2 12-10 40-25 3-2 1-1 0-1 3-2	0-2 20-18 0-1 17-13 8-7 3-3 1-1 3-2	 5-4 9-8 6-3 0-1 17-8 4-7 5-4 2-1 3-5	10-11 3-3 12-13 3-1 22-12 0-2 1-2 1-2 0-2
Beckham Canó Cruz Freitas Gamel Gordon Haniger Healy Heredia Herrmann chiro Marjama	 56-43 23-22 3-0 	4-9 1-0 4-7 4-2 2-1	36-30 4-8 37-23 	74-54 6-4 2-4 	 1-0 4-5 13-9 0-1	 4-2 12-10 40-25 3-2 1-1 0-1 3-2	 0-2 20-18 0-1 17-13 8-7 3-3 1-1 3-2 1-0	 5-4 9-8 6-3 0-1 17-8 4-7 5-4 2-1 3-5	 10-11 3-3 12-13 3-1 22-12 0-2 1-2 1-2 0-2 1-0
Beckham Canó Cruz Freitas Gamel Gordon Haniger Healy Heredia Herrmann chiro Marjama Maybin Motter Negrón Romine	 56-43 23-22 3-0 	4-9 1-0 4-7 4-2 2-1	36-30 4-8 37-23 	74-54 6-4 2-4 	 1-0 4-5 13-9 0-1	 4-2 12-10 40-25 3-2 1-1 3-2 1-1	17-13 8-7 3-3 1-1 3-2 1-0 2-1	 5-4 9-8 6-3 0-1 17-8 4-7 5-4 2-1 3-5 1-1 1-0 1-3	10-11 3-3 12-13 3-1 22-12 0-2 1-2 0-2 1-0 1-1
Beckham Danó Cruz Freitas Gamel Gordon Haniger Healy Heredia Hermann Chiro Marjama Maybin Motter Negrón Romine Seager	 56-43 23-22 3-0 	4-9 1-0 4-7 4-2 2-1	36-30 4-8 37-23 1-0	74-54 6-4 2-4 6-8	 1-0 4-5 13-9 0-1 62-46	 4-2 12-10 40-25 3-2 1-1 0-1 3-2 1-1	0-2 20-18 0-1 17-13 8-7 3-3 1-1 3-2 1-0 2-1	 5-4 9-8 6-3 0-1 17-8 4-7 5-4 2-1 3-5 1-1 1-0 1-3	 10-11 3-3 12-13 3-1 22-12 0-2 1-2 1-2 0-2 1-1 15-10
Beckham Canó Cruz Freitas Gamel Gordon Haniger Healy Heredia Herrmann chiro Marjama Maybin Motter Negrón Romine Seager	 56-43 23-22 3-0 6-8	4-9 1-0 4-7 4-2 2-1 67-49	36-30 4-8 37-23 1-0 8-6	74-54 6-4 2-4 6-8	 1-0 4-5 13-9 0-1 62-46	 4-2 12-10 40-25 3-2 1-1 0-1 3-2 1-1	0-2 20-18 0-1 17-13 8-7 3-3 1-1 3-2 1-0 2-1	 5-4 9-8 6-3 0-1 17-8 4-7 5-4 2-1 3-5 1-1 1-0 1-3	10-11 3-3 12-13 12-13 3-1 22-12 0-2 1-2 0-2 1-0 1-1 15-10
Beckham Janó Zanó Zanó Zruz Freitas Jamel Jordon Janiger Jealy Jeredia Jerrmann Chiro Marjama Maybin Motter Jegrón Jomine Jeager Jeagur	 56-43 23-22 3-0 6-8 1-0	4-9 1-0 4-7 4-2 2-1 67-49	36-30 4-8 37-23 1-0 8-6 3-6	74-54 6-4 2-4 -	 1-0 4-5 13-9 0-1 62-46	 4-2 12-10 40-25 3-2 1-1 0-1 3-2 11-13 5-7		 5-4 9-8 6-3 0-1 17-8 4-7 5-4 2-1 3-5 1-1 1-0 1-3 3-3	 10-11 3-3 12-13 3-1 22-12 0-2 1-2 1-2 0-2 1-0 1-1 15-10
Beckham Danó Danó Danó Freitas Bamel Beordon Haniger Healy Heredia Herrmann Chiro Marjama Maybin Motter Hegrón Romine Beager Begura Bopan Kincej	 56-43 23-22 3-0 6-8 1-0	4-9 1-0 4-7 4-2 2-1 67-49	36-30 4-8 37-23 1-0 8-6 3-6	74-54 6-4 2-4 6-8 1-3	 1-0 4-5 13-9 0-1 62-46 8-12	 4-2 12-10 40-25 3-2 1-1 0-1 3-2 1-1 1-1 5-7		 5-4 9-8 6-3 0-1 17-8 4-7 5-4 2-1 3-5 1-1 1-0 1-3 3-3	 10-111 3-3 12-13 3-1 22-12 0-2 1-2 1-2 0-2 1-1 15-10 0-1
Beckham Janó Truz Freitas Jamel Jordon Janiger Jealy Jeredia Jeredia Jeremann Jeredia Jermann Jeredia Jermann Jeredia Jermann Jeredia	 56-43 23-22 3-0 6-8 1-0	4-9 1-0 4-7 4-2 2-1 67-49	36-30 4-8 37-23 1-0 8-6 3-6	74-54 6-4 2-4 -	 1-0 4-5 13-9 0-1 62-46	 4-2 12-10 40-25 3-2 1-1 0-1 3-2 11-13 5-7		 5-4 9-8 6-3 0-1 17-8 4-7 5-4 2-1 3-5 1-1 1-0 1-3 3-3	 10-11 3-3 12-13 3-1 22-12 0-2 1-2 1-2 0-2 1-0 1-1 15-10

2018 Mariners Highs & Lows

CLUB

LONGEST WINNING STREAKLONGEST LOSING STREAK	
MOST RUNS, GAME:	
Mariners	13, Sept. 22 at TEX
Opponent	14, June 22 at BOS
MOST RUNS, INNING:	
Mariners	7. 2x. last: Sept. 28 vs. TEX. 2nd inning
Opponent	6 3x last Sept 26 vs OAK 5th inning
MOST HITS, 9-INNING GAME:	o, ox, laot. copt. 20 vo. o/ax, our mining
Mariners	17 Ov. loot: May 10 at TOP
Opponent	
	20, Julie 22 at 503
FEWEST HITS, 9-INNING GAME:	0.4.1.1.1.040110
Mariners	2, 4x, last: July 21 vs. CWS
Opponent	0, May 8 at 10R ^
MOST HITS, INNING:	
Mariners	
Opponent	
MOST DOUBLES, GAME:	
Mariners	
Opponent	
MOST TRIPLES, GAME:	
Mariners	2 Av Cont 2 ve BAI
Opponent	2 2v Jact July 6 ve COI
	2, 3x, last. July 0 vs. GOL
MOST HOME RUNS, GAME: Mariners	4 5 11 1 10 104
Opponent	5, 2x, last: Aug. 17 vs. LAD
MOST STOLEN BASES, GAME:	
Mariners	
Opponent	5, Aug. 19 vs. LAD
MOST ERRORS, GAME:	
Mariners	3, 2x, last: Sept. 12 vs. SD
Opponent	
MOST DOUBLE PLAYS TURNED GAME:	
Mariners	6 Aug 21 vs HOLL#
Opponent	
MOST STRIKEOUTS, 9-INNING GAME:	
Mariners hitters	16 June 2 vo TD
Opponent hitters	10, Julie 3 VS. 1D
Opponent hitters	10, Sept. 1 at UAK
MOST WALKS, 9-INNING GAME:	40.1.05.1841
Mariners hitters	10, June 25 at BAL
Opponent hitters	8, 2x, last: May 29 vs. TEX
MOST LEFT ON BASE, 9-INNING GAME:	
Mariners	
Opponent	
LARGEST DEFICIT OVERCOME IN WIN	4, 2x, last: trailed 0-4, won 6-5, Sept. 15 at LAA
LARGEST LEAD GIVEN UP IN LOSS	5. 2x. last; led 10-5. lost 10-14. June 22 at BOS
LARGEST WINNING MARGIN	13. (13-0). Sept. 22 at TEX
LARGEST LOSING MARGIN	
LONGEST GAME, INNINGS, HOME	
LONGEST GAME, INNINGS, ROAD	
SHORTEST GAME, 9-INNINGS, HOME	
SHORTEST GAME, 9-INNINGS, ROAD	
LONGEST GAME, 9-INNINGS, HOME	
LONGEST GAME, 9-INNINGS, ROAD	
LONGEST GAME, EXTRA-INNINGS, HOME	4:29 (11 innings), May 5 vs. LAA
LONGEST GAME, EXTRA-INNINGS, ROAD	4:11 (10 innings), Aug. 25 at ARI
LARGEST CROWD, HOME	
SMALLEST CROWD, HOME	11,278, Sept. 4 vs. BAL
LARGEST CROWD, ROAD	46,658, June 21 at NYY
SMALLEST CROWD, ROAD	
0.1.7 1.2.2.2.3.7 0.1.0.7.2.7 1.0.7.2.7 1.0.7.2.7 1.0.7.2.7 1.0.7.2.7 1.0.7.2.7 1.0.7.2.7 1.0.7.2.7 1.0.7.2.7 1.0.7.2.7 1.0.7.2.7 1.0.7.2.7 1.0.7.2.7 1.0.7.2.7 1.0.7.2.7 1.0.7.2.7 1.0.7.2.7 1.0.7.2.7 1.0.7	

INDIVIDUAL BATTING

LONGEST HITTING STREAK	17, Mitch Haniger, Aug. 18-Sept. 7
MOST HITS, GAME	
MOST RUNS, GAME	3, 12x, last: Guillermo Heredia, Sept. 28 vs. TEX
MOST DOUBLES, GAME	2, 17x, last: Denard Span & Mike Zunino, Sept. 25 vs. OAK
MOST TRIPLES, GAME	
MOST HOME RUNS, GAME	2, 11x, last: Mike Zunino, Aug. 8 at TEX
MOST EXTRA-BASE HITS, GAME	3, 4x, last: Robinson Canó, Aug. 20 vs. HOU
MOST RBI, 9-INNING GAME	7, Nelson Cruz, June 22 at BOS
MOST RBI, EXTRA-INNING GAME	
MOST STOLEN BASES, GAME	4, Jean Segura, May 15 vs. TEX
GRAND SLAMS, GAME	1, 2x, last: Daniel Vogelbach, Sept. 17 at HOU
	Kyle Seager, May 10 at TOR

INDIVIDUAL PITCHING

FEWEST HITS ALLOWED (CG):	
Mariners	0, James Paxton, May 8 at TOR^
Opponents	
MOST STRIKEOUTS, GAME (Starter):	
	16, James Paxton, May 2 vs. OAK
	13, Chris Sale, June 25 at BOS
MOST STRIKEOUTS, GAME (Reliever):	
Mariners	6, Wade LeBlanc, April 23 at CWS
Opponents	
MOST WALKS, GAME:	
• •	5, 4x, last: Edwin Jackson, Sept. 26 vs. OAK
MOST INNINGS, GAME, STARTER:	
	9.0, 3x, last: Marco Gonzales, June 29 vs. KC
MOST INNINGS, GAME, RELIEVER	
MOST CONSECUTIVE SCORELESS INNINGS:	
Kellever	20.0, Alex Colomé (June 30-Aug. 15)
# Club Record ^Ties Club Record	*T-Mobile Park Record

	2018 Designated Hitters														
BATTER	В	AVG	G	AB	R	Н	TB	2B	3B	HR	RBI	BB	S0	SLG	OBP
Andreoli	R	-	1	0	0	0	0	0	0	0	0	0	0	-	-
Beckham	R	1.000	1	1	0	1	1	0	0	0	0	0	0	1.000	1.000
Cano	L	.250	2	8	1	2	2	0	0	0	0	1	2	.250	.333
Cruz	R	.255	136	501	68	128	256	18	1	36	95	54	116	.511	.343
Gamel	L	.000	6	4	4	0	0	0	0	0	0	1	2	.000	.200
Gordon	L	.000	2	5	0	0	0	0	0	0	0	0	2	.000	.000
Haniger	R	.500	1	6	1	3	3	0	0	0	0	0	0	.500	.500
Heredia	R	.000	2	1	0	0	0	0	0	0	0	0	0	.000	.000
Motter	R	.000	1	2	0	0	0	0	0	0	0	0	2	.000	.000
Negron	R	-	3	0	1	0	0	0	0	0	0	0	0	-	-
Seager	L	.000	1	4	0	0	0	0	0	0	0	0	1	.000	.000
Span	L	.000	4	5	0	0	0	0	0	0	0	0	3	.000	.000
Suzuki	L	.000	2	3	1	0	0	0	0	0	0	0	0	.000	.000
Vogelbach	L	.172	9	29	4	5	11	0	0	2	5	3	11	.379	.273
Zunino	R	.333	1	3	0	1	1	0	0	0	0	0	0	.333	.333
TOTALS		.193	172	572	80	140	274	18	1	38	100	59	139	.229	.229

2018 WON-LOST BREAKDOWN

	HOME W-L	ROAD W-L	TOTAL W-L
SEASON	45-36	44-37	89-73
SHUTOUTS	3-4	9-3	12-7
SHO INDIVIDUAL	0-0	1-0	1-0
EXTRA INNINGS	7-0	7-1	14-1
ONE-RUN DECISIONS	19-10	17-11	36-21
TWO-RUN DECISIONS	11-3	7-4	18-7
VS. LH STARTERS	15-12	15-12	30-24
VS. RH STARTERS	30-24	29-25	59-49
GRASS FIELDS	45-36	39-35	84-71
ARTIFICIAL FIELDS	0-0	5-2	5-2
DAY GAMES	13-12	12-15	25-27
NIGHT GAMES	32-24	32-22	64-46
MARCH/APRIL	5-5	11-6	16-11
MAY	12-7	6-4	18-11
JUNE	10-2	9-7	19-9
JULY	8-6	2-7	10-13
AUGUST	3-8	9-8	12-16
SEPTEMBER	7-8	7-5	14-13
PRE ALL-STAR GAME	31-7	27-22	58-39
POST ALL-STAR GAME	14-19	17-15	31-34

	HOME	ROAD	TOTAL
	W-L	W-L	W-L
VS. AL WEST	20-18	21-17	41-35
VS. HOUSTON	3-7	7-2	10-9
VS. LOS ANGELES	6-3	5-5	11-8
VS. OAKLAND	5-4	5-5	10-9
VS. TEXAS	6-4	4-5	10-9
VS. AL CENTRAL	13-3	10-6	23-9
VS. CLEVELAND	2-1	3-1	5-2
VS. CHICAGO	2-1	2-1	4-2
VS. DETROIT	3-1	1-2	4-3
VS. KANSAS CITY	3-0	2-1	5-1
VS. MINNESOTA	3-0	2-1	5-1
VS. AL EAST	9-8	10-7	19-15
VS. BALTIMORE	2-1	4-0	6-1
VS. BOSTON	2-2	1-2	3-4
VS. NEW	1-2	0-3	1-5
VS. TAMPA	3-0	3-1	6-1
VS. TORONTO	1-3	2-1	3-4
VS. NATIONAL LEAGUE	3-7	3-7	6-14
VS. ARIZONA	0-0	2-1	2-1
VS. COLORADO	1-2	0-3	1-5
VS. LOS ANGELES	1-2	0-0	1-2
VS. SAN DIEGO	0-2	0-2	0-4
VS. SAN FRANCISCO	1-1	1-1	2-2

OWNERSHIP AND MANAGEMENT

Feb. 6, 1976 — Partners Stanley Golub, Danny Kaye, Walter Schoenfeld, Lester Smith, James Stillwell Jr. and James A. Walsh enter into a formal agreement with the AL Dick Vertlieb is later named the club's first Executive Director and Lou Gorman is named Director of Baseball Operations.

May 18, 1978 — Lou Gorman is promoted to General Manager.

Jan. 17, 1979 — Daniel F. O'Brien is named President and Chief Executive Officer.

Nov. 6, 1980 — Lou Gorman resigns to accept a position with the New York Mets. President Dan O'Brien assumes responsibility for baseball operations.

Jan. 14, 1981 — George Argyros becomes principal owner of the Mariners, purchasing majority interest in the club. The sale became official by the League on January 29.

Oct. 7, 1983 — Hal Keller is promoted from Director of Player Development to Vice President, Baseball Operations and General Manager.

Oct. 19, 1983 — Chuck Armstrong is named President.

Oct. 8, 1985 — Dick Balderson is named Vice President, Baseball Operations.

July 27, 1988 — Woody Woodward is named Vice President, Baseball Operations.

Oct. 5, 1989 — The Mariners are purchased by a partnership of Jeff Smulyan, Emmis Broadcasting, Michael Browning and the Morgan Stanley Group, Inc. Smulyan assumes the role of Chairman.

Oct. 24, 1989 — Gary Kaseff is named President.

July 1, 1992 — The Baseball Club of Seattle, L.P., assumes control of the Mariners. The Board of Directors includes John Ellis (Chairman), Minoru Arakawa, Chris Larson, Howard Lincoln, John McCaw, Frank Shrontz and Craig Watjen. Chuck Armstrong is named President.

Sept. 27, 1999 — Howard Lincoln selected Chairman and CEO. John Ellis appointed chairman emeritus.

Oct. 25, 1999 — Pat Gillick named Executive Vice President and General Manager of Baseball Operations. Nov. 7, 2003 — Bill Bavasi named Executive Vice President and General Manager of Baseball Operations.

June 16, 2008 — Bill Bayasi relieved of GM duties...Lee Pelekoudas named interim General Manager.

Oct. 22, 2008 — Jack Zduriencik named Executive VP and General Manager of Baseball Operations.

Feb. 1. 2014 — Kevin Mather named President & Chief Operating Officer.

Sept. 28, 2015 — Jerry Dipoto named Executive VP and General Manager of Baseball Operations.

Aug. 19, 2016 — Nintendo of America sold of a majority of its interest in the Seattle Mariners to the other members of the ownership group. John Stanton succeeded Howard Lincoln as Chairman and CEO.

2018 MARINERS DAY-BY-DAY

	G	DT	D/N	OPP	W/L	SCORE	WINNER/LOSER/SAVE	REC.	POS	GA/GB	CLUBS	TIME	ATT
1		3/29	N	CLE	W	2-1	Hernández (1-0)/KLUBER/Díaz (1)	1-0	T1st			2:35	47,149
		3/30		01.5			OFF DAY		1st	+0.5	HOU/LAA/		
3		3/31 4/1	D D	CLE CLE	L W	5-6 5-4	Carrasco/Paxton (0-1)/Allen	1-1 2-1	3rd 3rd	-0.5 -0.5	HOU/LAA HOU/LAA		35,837 24,512
3)	4/1	D	ULE	VV	3-4	Leake (1-0)/Otero/Díaz (2) OFF DAY	2-1	Siu	-0.5	T2nd	-1.0	HOU
4	ļ	4/3	D	at SF	W	6-4	Gonzales (1-0)/Blach/Díaz (3)	3-1	T2nd	-1.0	HOU	3:02	40,901
5		4/4	D	at SF	Ļ	1-10	Cueto/Hernández (1-1)	3-2	3rd	-2.0	HOU	2:52	42,582
6)	4/5 4/6	D	at MIN	L	2-4	Duke/Rodney/Altavilla (0-1) OFF DAY	3-3	3rd 3rd	-2.5 -2.0	HOU	3:09	39,214
7	,	4/7	D	at MIN	W	11-4	Leake (2-0)/Berríos	4-3	3rd	-2.0	HOU	3:36	18,416
		4/8	D	at MIN			PPD - Inclement Weather. Rescheduled for May 1	14. 4-3	3rd	-2.5	HOU		-,
8		4/9	N	at KC	L	0-10	Junis/Gonzales (1-1)	4-4	3rd	-3.5	HOU		12,324
9		4/10 4/11	N D	at KC at KC	W	8-3 4-2	Hernández (2-1)/Skoglund Vincent (1-0)/Grimm/Díaz (4)	5-4 6-4	3rd 3rd	-2.5 -2.5	HOU/LAA LAA	2:58 2:48	14,850 14,314
	U	4/12	D	αι πο	**	7.2	OFF DAY	0 4	3rd	-3.0	LAA	2.40	14,514
	1	4/13	N	OAK	W	7-4	Altavilla (1-1)/Coulombe/Díaz (5)	7-4	3rd	-3.0	LAA	3:08	25,362
	2	4/14	N	OAK	W	10-8 1-2	Bradford (1-0)/Graveman/Díaz (6)	8-4	3rd	-3.0	Laa Laa	3:32	
	3 4	4/15 4/16	D N	OAK HOU	L W	2-1	Manaea/Hernández (2-2)/Treinen Paxton (1-1)/KEUCHEL/Díaz (7)	8-5 9-5	3rd 2nd	-3.5 -3.0	LAA	2:40 2:21	25,889 12,923
	5	4/17	N	HOU	ï	1-4	McCullers/Altavilla (1-2)/Devenski	9-6	3rd	-3.0	LAA	2:48	15,384
	6	4/18	N	HOU	L	1-7	Cole/Leake (2-1)	9-7	3rd	-3.0	LAA	2:45	14,651
	7 8	4/19 4/20	N N	HOU of TEX	L W	2-9	Morton/Gonzales (1-2)	9-8 10-8	3rd 3rd	-3.0 -2.5	Laa Hou	3:02	16,964 27,811
	9	4/21	N	at TEX at TEX	W	6-2 9-7	Nicasio(1-0)/Kela Bradford (2-0)/Claudio/Díaz (8)	11-8	3rd	-2.5 -2.5	HOU	3:20 3:29	39.016
	20	4/22	D	at TEX	Ë	4-7	Pérez/Ramírez (0-1)/Kela	11-9	3rd	-3.5	HOU	2:55	33,661
	21	4/23	N	at CWS	L	4-10	Fulmer/Leake (2-2)/Beck	11-10	3rd	-3.5	HOU	2:56	13,614
	22	4/24	D D	at CWS	W	1-0 4-3	Gonzales (2-2)/Volstad/Díaz (9)	12-10 13-10	3rd	-3.0 -2.5	HOU HOU	2:52	10,761
	23 24	4/25 4/26	N	at CWS at CLE	W	4-3 5-4	Hernández (3-2)/Shields/Díaz (10) Altavilla (2-2)/Goody/Díaz (11)	14-10	3rd 3rd	-2.5 -2.0	HOU	2:57 2:46	11,417 12,133
	25	4/27	N	at CLE	Ë	5-6	Kluber/Ramírez (0-2)	14-11	3rd	-2.0	HOU	2:36	16,335
	26	4/28	D	at CLE	W	12-4	Leake (3-2)/Carrasco	15-11	3rd	-2.0	HOU	3:00	19,172
2	27	4/29 4/30	D	at CLE	W	10-4	Gonzales (3-2)/Tomlin OFF DAY	16-11 16-11	2nd 2nd	-2.0 -2.5	HOU HOU	3:01	17,878
2	28	5/1	N	OAK	W	6-3	Hernández (4-2)/Triggs/Díaz (12)	17-11	2nd	-1.5	HOU	3:06	12.465
	29	5/2	N	OAK	Ë	2-3	Treinen/Díaz (0-1)	17-12	3rd	-1.5	HOU		11,614
	80	5/3	N	OAK	W	4-1	Bradford (3-0)/Manaea/Díaz (13)	18-12	2nd	-0.5	HOU/LAA		12,915
	31 32	5/4 5/5	N N	Laa Laa	L W	0-5 9-8 (11)	Richards/Leake (3-3) Goeddel (1-0)/Johnson	18-13 19-13	3rd 3rd	-1.5 -0.5	Laa Hou/Laa	3:10 4:29	41,728 36,984
	33	5/6	D	LAA	Ľ	2-8	Ohtani/Hernández (4-3)	19-14	3rd	-1.5	LAA	3:11	40,171
		5/7					OFF DAY	19-14	3rd	-1.5	LAA		
	34	5/8	N	at TOR	W	5-0	PAXTON (2-1)/Stroman	20-14	3rd	-1.0	HOU	2:19	20,513
	35 36	5/9 5/10	N N	at TOR at TOR	L W	2-5 9-3	Tepera/Nicasio (1-1)/Clippard Leake (4-3)/Happ	20-15 21-15	3rd 3rd	-2.0 -1.5	HOU/LAA	3:08	20,290 22,315
	,,,	5/11	N	at DET	**	3-3	PPD - Rain. Rescheduled for Game #2 May 12.		3rd	-1.0	HOU/LAA	2.00	22,010
	37	5/12		t DET #1	L	3-4	Boyd/Gonzales (3-3)/Greene	21-16	3rd	-1.5	HOU/LAA		
	88	E/40	N a	t DET #2	W	9-5	Hernández (5-3)/Fulmer	22-16	3rd	-1.5	HOU	3:35	25,506
	19 10	5/13 5/14	N	at DET at MIN	L W	4-5 1-0	Greene/Nicasio (1-2) Pazos (1-0)/Hildenberger/Díaz (14)	22-17 23-17	3rd 3rd	-2.5 -1.5	HOU/LAA	2:57	24,718 16,581
	1	5/15	N	TEX	W	9-8 (11)	Goeddel (2-0)/Claudio	24-17	3rd	-1.5	HOU	4:26	14,673
		5/16	D	TEX	Ļ	1-5	Colon/Pazos (1-1)	24-18	3rd	-2.5	HOU	2:52	20,637
		5/17 5/18	N N	DET DET	L W	2-3 5-4	Saupold/Vincent (1-1)/Greene Altavilla (3-2)/Farmer/Díaz (15)	24-19 25-19	3rd 2nd	-3.0 -3.0	HOU HOU	3:08 2:48	15,193 34,954
		5/19	N	DET	W	7-2	PAXTON (3-1)/Fiers	26-19	2nd	-2.0	HOU	2:34	35,761
		5/20	D	DET	W	3-2 (11)	Vincent (2-1)/Farmer	27-19	2nd	-2.0	HOU	3:21	34,268
	17	5/21	M	at OAK	14/	2.0 (10)	OFF DAY	27-19	2nd	-2.0	HOU	0.50	0.400
	17 18	5/22 5/23	N N	at OAK at OAK	W	3-2 (10) 1-0	Vincent (3-1)/Petit/Díaz (16) Gonzales (4-3)/Gossett/Díaz (17)	28-19 29-19	2nd 2nd	-2.0 -2.0	HOU HOU	2:50 2:43	9,408 6,991
		5/24	D	at OAK	Ĺ	3-4	Petit/Hernández (5-4)/Treinen	29-20	2nd	-3.0	HOU	2:44	12,633
	0	5/25	N	MIN	W	2-1	Paxton (4-1)/Romero/Díaz (18)	30-20	2nd	-3.0	HOU		19,975
	51 52	5/26 5/27	N D	MIN	W	4-3 (12) 3-1	Bradford (4-0)/Magill Leake (5-3)/Berríos/Colomé (12)	31-20 32-20	2nd 2nd	-2.0 -1.0	HOU HOU	3:40 2:18	23,998 31,353
	3	5/28	Ď	TEX	W	2-1	Gonzales (5-3)/Fister/Díaz (19)	33-20	2nd	-1.0	HOU	2:32	26,244
5	54	5/29	N	TEX	L	5-9	Claudio/Díaz (0-2)	33-21	2nd	-1.0	HOU	3:40	13,259
	5	5/30	N	TEX	L	6-7	Barnette/Rzepczynski (0-1)/Kela	33-22	2nd	-1.0	HOU	3:17	13,077
	6 7	5/31 6/1	N N	TEX TB	W	6-1 4-3 (13)	LeBlanc (1-0)/Minor Elías (1-0)/Andriese	34-22 35-22	2nd 2nd	-1.0 -1.0	HOU HOU	2:53 4:16	15,634 22,640
	8	6/2	N	TB	W	3-1	Gonzales (6-3)/Díaz (20)	36-22	T1st			2:57	
5	9	6/3	D	TB	W	2-1	Hernández (6-4)/Alvarado/Díaz (21)	37-22	1st	+1.0		2:40	26,574
	.0	6/4	M	o# 11011	14/	7.1	OFF DAY	37-22	1st	+1.0		0.00	25.040
	60 61	6/5 6/6	N N	at HOU at HOU	W L	7-1 5-7	Paxton (5-1)/Keuchel Devenski/Nicasio (1-3)/Rondón	38-22 38-23	1st 1st	+2.0 +1.0		2:29 3:14	35,646 30,361
	52	6/7	N	at TB	w	5-4	Leake (6-3)/Pruitt	39-23	1st	+1.0			10,342
	3	6/8	N	at TB	W	4-3	Gonzales (7-3)/Font/Díaz (22)	40-23	1st	+1.0		2:50	12,435
	64 65	6/9 6/10	D D	at TB at TB	L W	3-7 5-4	Snell/Hernández (6-5)/Roe Paxton/Alvarado/Díaz (23)	40-24 41-24	T1st T1st			2:52 2:50	12,258 10,512
		6/11	N	LAA	W	5-3	LeBlanc (2-0)/Heaney/Díaz (24)	42-24	1st	+0.5		2:35	20,083
6	7	6/12	N	LAA	W	6-3	Leake (7-3)/Barria/Díaz (25)	43-24	1st	+0.5		3:01	20,395
		6/13	D	LAA	W	8-6	Elías (2-0)/Drake (0-1) Price/Hernández (6-6)/Kimbrel	44-24	1st	+0.5	 UOII	3:35	28,237 30,479
		6/14 6/15	N N	BOS BOS	L W	1-2 7-6	Cook (1-0)/Barnes/Díaz (26)	44-25 45-25	2nd 2nd	-0.5 -0.5	HOU HOU	2:56 3:09	30,479 44,464
		6/16	N	BOS	W	1-0	LeBlanc (3-0)/Wright/Díaz (27)	46-25	2nd	-0.5	HOU	2:22	44,151

2018 MARINERS DAY BY DAY (Continued)

-	_0	101	VI/\I	IIVLIIO	ואט	ואט וט	(oontinaca)						
7		6/17	D	BOS	L	3-9	Rodríguez/Leake (7-4)	46-26	2nd	-1.5	HOU	3:15	46,465
7		6/18	M	ot NIVV		0.7	OFF DAY	46-26	2nd	-2.0	HOU	0.00	4F 100
		6/19 6/20	N N	at NYY at NYY	L L	2-7 5-7	Germán/Gonzales (7-4) Chapman/Cook (1-1)	46-27 46-28	2nd 2nd	-2.0 -3.0	HOU HOU	2:28 3:28	45,122 46,047
		6/21	D	at NYY	Ĺ	3-4	Severino/Paxton (6-2)/Chapman	46-29	2nd	-3.5	HOU	2:51	46,658
		6/22	N	at BOS	L	10-14	Barnes/Nicasio (1-4)	46-30	2nd	-3.5	HOU	3:34	37,342
		6/23	N	at BOS	W	7-2	Leake (8-4)/Rodríguez	47-30	2nd	-3.5	HOU	3:01	36,051
		6/24 6/25	D N	at BOS at BAL	L W	0-5 5-3	Sale/Gonzales (7-5) Hernández (7-6)/Castro/Díaz (28)	47-31 48-31	2nd 2nd	-4.5 -3.5	HOU HOU	2:29	36,274 21,202
		6/26	N	at BAL	W	3-2	Paxton (7-2)/0'Day/Díaz (29)	49-31	2nd	-3.5	HOU	2:41	16,327
8	1	6/27	N	at BAL	W	8-7 (11)	Bradford (5-0)/Givens/Díaz (30)	50-31	2nd	-3.5	HOU	3:39	15,502
		6/28	D	at BAL	W	4-2 (10)	Pazos (2-1)/Castro/Nicasio (1)	51-31	2nd	-3.5	HOU	3:04	14,263
		6/29 6/30	N N	KC KC	W	4-1 6-4	GONZALES (8-5)/Kennedy Hernández (8-6)/Hammel/Díaz (31)	52-31 53-31	2nd 2nd	-2.5 -1.5	HOU HOU	2:26 2:38	25,565 33,406
	5	7/1	D	KC	W	1-0	Paxton (8-2)/KELLER/Díaz (32)	54-31	2nd	-0.5	HOU	2:00	38,348
-	_	7/2	_				OFF DAY	54-31	2nd	-0.5	HOU		,
	6	7/3	N	LAA	W	4-1	LeBlanc (4-0)/Heaney/Díaz (33)	55-31	2nd	-0.5	HOU	2:27	38,626
	7 8	7/4 7/5	D N	LAA LAA	L W	4-7 4-1	Richards/Leake (8-5)/Parker Gonzales (9-5)/Barria/Díaz (34)	55-32 56-32	2nd 2nd	-1.5 -1.5	HOU HOU	3:33 3:22	39,571 32,084
	9	7/6	N	COL	L	1-7	Márquez/Hernández (8-7)	56-33	2nd	-2.5	HOU	3:11	26.556
	0	7/7	D	COL	Ĺ	1-5	Oberg/Paxton (8-3)	56-34	2nd	-3.5	HOU	2:52	36,117
9	11	7/8	D	COL	W	6-4	LeBlanc (5-0)/Senzatela/Díaz (35)	57-34	2nd	-3.5	HOU	2:28	34,457
		7/9		-4144		0.0	OFF DAY	57-34	2nd	-3.0	HOU	0.40	00.000
		7/10 7/11	N N	at LAA at LAA	L W	3-9 3-0	Ramírez/Leake (8-6) Gonzales (10-5)/Barria/Díaz (36)	57-35 58-35	2nd 2nd	-4.0 -3.0	HOU HOU	3:10 2:40	33,092 35,591
		7/12	N	at LAA	Ľ	2-11	Skaggs/Paxton (8-4)	58-36	2nd	-3.0	HOU	3:02	44,027
9	15	7/13	N	at COL	Ĺ	7-10	Musgrave/Bergman (0-1)/Davis	58-37	2nd	-4.0	HOU	3:19	38,126
		7/14	N	at COL	L	1-4	Gray/LeBlanc (5-1)/Davis	58-38	2nd	-5.0	HOU	2:50	47,789
9		7/15	D	at COL	L	3-4	Oberg/Vincent (3-2)	58-39	2nd	-5.0	HOU	3:11	35,630
		7/16 7/17	All :	Star Game	(Washi	naton)							
		7/18	7	otal Gallio	(***	g.co,							
		7/19											
		7/20	N	CWS	W	3-1	LeBlanc (6-1)/Shields/Díaz (37)	59-39	2nd	-5.0	HOU	2:37	43,328
		7/21 7/22	N D	CWS	L W	0-5 8-2	Covey/Hernández (8-8) Gonzales (11-5)/ López	59-40 60-40	2nd 2nd	-6.0 -5.0	HOU HOU	2:28 2:53	38,188 38,206
	00	7/23	D	OWO	**	0.2	OFF DAY	60-40	2nd	-5.0	HOU	2.00	30,200
		7/24	N	SF	L	3-4	Watson/Díaz (0-3)/Smith	60-41	2nd	-6.0	HOU	2:58	40,272
1	02	7/25	D	SF	W	3-2	Colomé (3-5)/Watson/Díaz (38)	61-41	2nd	-5.0	HOU	2:38	45,561
4	00	7/26	M	o+ I A A		3-4 (10)	OFF DAY Johnson/Nicasio (1-5)	61-41	2nd	-5.0	HOU	0.54	42.336
		7/27 7/28	N N	at LAA at LAA	L	5-11	Barria/Hernández (8-9)	61-42 61-43	2nd 2nd	-5.0 -5.0	HOU HOU	2:54 2:41	42,336
		7/29	D	at LAA	W	8-5	Gonzales (12-5)/Peña/Díaz (39)	62-43	2nd	-4.0	HOU	3:32	35,396
		7/30	N	HOU	W	2-0	Paxton (9-4)/Cole/Díaz (40)	63-43	2nd	-3.0	HOU	2:19	35,211
		7/31	N	HOU	Ļ	2-5	Morton/Leake (8-7)/Rondón	63-44	2nd	-4.0	HOU	3:09	28,479
	08 09	8/1 8/2	D N	HOU TOR	L L	3-8 3-7	Keuchel/LeBlanc (6-2) Hauschild/Nicasio (1-6)	63-45 63-46	2nd 3rd	-5.0 -5.5	HOU HOU	3:02 3:02	34,578 26,112
	10	8/3	N	TOR	Ĺ	3-7 2-7	Borucki/Gonzales (12-6)	63-46	3rd	-6.5	HOU	2:22	30,715
	11	8/4	N	TOR	Ĺ	1-5	Estrada/Paxton (9-5)	63-48	3rd	-7.5	HOU	2:34	41,252
	12	8/5	D	TOR	W	6-3	Duke (4-4)/Biagini/Díaz (41)	64-48	3rd	-6.5	HOU	2:37	40,549
	13	8/6	N	at TEX	W	4-3 (12)	Tuivailala (1-0)/Butler/Díaz (42)	65-48	3rd	-6.5	HOU	3:54	17,759
	14 15	8/7 8/8	N D	at TEX at TEX	L L	4-11 7-11	Colon/Hernández (8-10) Gonzales (12-7)/Gallardo	65-49 65-50	3rd 3rd	-7.5 -8.0	HOU HOU	2:26 3:13	17,575 20,116
	16	8/9	N	at HOU	W	8-6	Paxton (10-5)/Verlander/Díaz (43)	66-50	3rd	-7.0	HOU	3:36	34,976
		8/10	N	at HOU	W	5-2	Warren (1-1)/Cole/Díaz (44)	67-50	3rd	-6.0	HOU	2:48	41,236
		8/11	N	at HOU	W	3-2	LeBlanc (7-2)/Morton/Díaz (44)	68-50	3rd	-5.0	HOU	2:56	38,888
		8/12 8/13	D N	at HOU	W L	4-3 (10) 6-7	Duke (5-4)/Osuna/Díaz (46)	69-50 69-51	3rd 3rd	-4.0 -4.5	HOU HOU	3:10	40,048
		8/14	N	at OAK at OAK	Ĺ	2-3	Manaea/Gonzales (12-8)/Treinen Fiers/Hernández (8-10)/Treinen	69-52	3rd	-4.5	HOU	3:09 2:28	10,400 17.419
		8/15	D	at OAK	W	2-0 (12)	Pazos (3-1)/Petit/Díaz (47)	70-52	3rd	-4.5	HOU	3:13	17,078
		8/16					OFF DAY	70-52	3rd	-4.5	HOU		
		8/17	N	LAD	L	1-11	Buehler/LeBlanc (7-3)	70-53	3rd	-4.5	HOU	2:44	46,801
		8/18 8/19	N D	LAD LAD	W	5-4 (10) 1-12	Warren (2-1)/Ferguson Kershaw/Elías (2-1)	71-53 71-54	3rd 3rd	-3.5 -4.5	HOU/OAK HOU	3:36 3:12	43,268 45,430
		8/20	N	HOU	W	7-4	Colomé (4-5)/McHugh/Díaz (48)	72-54	3rd	-3.5	HOU/OAK	3:05	27,085
- 1	27	8/21	N	HOU	L	2-3	Valdez/Detwiler (0-1)/Rondón	72-55	3rd	-4.5	HOU/OAK	2:56	25,403
1	28	8/22	D	HOU	L	7-10	Morton/Gonzales (12-9)/0suna	72-56	3rd	-5.5	HOU	3:13	31,062
1	20	8/23 8/24	N	at ARI	W	6-3	OFF DAY Ramírez (1-2)/Godley/Díaz (49)	72-56 73-56	3rd 3rd	-5.5 -5.5	HOU HOU	2:47	43.867
		8/25	N	at ARI	W	4-3 (10)	Colomé (5-5)/Diekman/Díaz (50)	74-56	3rd	-5.5 -5.5	HOU	4:11	34,968
		8/26	D	at ARI	Ĺ	2-5	Greinke/Leake (8-8)/Boxberger	74-57	3rd	-6.5	HOU		37,175
		8/27					OFF DAY	74-57	3rd	-7.0	HOU		
		8/28	N	at SD	L	1-2	Nix/Hernández (8-11)/Yates	74-58	3rd	-7.0	HOU	2:13	25,168
		8/29 8/30	D N	at SD at OAK	L W	3-8 7-1	Lucchesi/Ramírez (1-3) LeBlanc (8-3)/Montas	74-59 75-59	3rd 3rd	-8.0 -7.0	HOU HOU	3:16 2:40	20,266 10,844
		8/31	N	at OAK	L	5-7	Petit/Leake (8-9)/Treinen	75-60	3rd	-7.0	HOU	3:07	17,492
1	36	9/1	N	at OAK	W	8-7	Paxton (11-5)/Hendriks/Díaz (51)	76-60	3rd	-7.0	HOU	3:33	28,760
	37	9/2	D	at OAK	L	2-8	Jackson/Hernández (8-12)/Treinen	76-61	3rd	-8.0	HOU	2:53	21,497
	38 39	9/3 9/4	N	BAL BAL	W	2-1 3-5	Ramírez(2-3)/Rogers/Díaz (52) Cobb/Warren (2-2)/Givens (6)	77-61 77-62	3rd 3rd	-8.0 -9.0	HOU HOU	2:33	20,625
	39 40	9/4	N N	BAL	L W	3-3 5-2	Leake (9-9)/Cashner/Díaz (53)	77-62 78-62	3rd	-9.0 -9.0	HOU	3:04	11,278 15,029
		9/6		<i>31</i> 12		3 2	OFF DAY	78-62	3rd	-9.0	HOU	5.54	.0,020

2018 MARINERS DAY BY DAY (Continued)

141	9/7	N	NYY	L	0-4	Tanaka/Paxton (11-6)	78-63	3rd	-10.0	HOU	2:32	32,198
142	9/8	N	NYY	L	2-4	Lynn/Vincent (3-3)/Betances	78-64	3rd	-11.0	HOU	2:49	38,742
143	9/9	D	NYY	W	3-2	Colomé (6-5)/Betances/Díaz (54)	79-64	3rd	-10.0	HOU	3:05	34,923
ć	9/10					OFF DAY	79-64	3rd	-10.5	HOU		
144 9		N	SD	L	1-2	Stammen/Díaz (0-4)/Yates	79-65	3rd	-11.5	HOU	2:49	13,846
145 9		D	SD	L	4-5	Lucchesi/LeBlanc (8-4)/Yates	79-66	3rd	-12.5	HOU	3:07	17,180
146 9	9/13	N	at LAA	W	8-2	Leake (10-9)/Despaigne	80-66	3rd	-12.0	HOU	3:19	33,328
147 9		N	at LAA	W	5-0	Warren (3-2)/Shoemaker	81-66	3rd	-11.0	HOU	3:22	39,872
148 9		N	at LAA	W	6-5	Pazos (4-1)/Alvarez/Díaz (55)	82-66	3rd	-11.0	HOU	3:06	42,292
149 9		D	at LAA	L	3-4	Cole/Vincent (3-4)/Buttrey	82-67	3rd	-12.0	HOU	2:55	35,578
150 9		N	at H0U	W	4-1	Cook (2-1)/Rondon/Díaz (56)	83-67	3rd	-11.0	HOU	3:02	43,144
	9/18	N	at H0U	L	0-7	James/Leake (10-10)	83-68	3rd	-12.0	HOU	2:55	35,715
152 9	<i>9</i> /19	N	at H0U	W	9-0	Lawrence (1-0)/Keuchel	84-68	3rd	-11.0	HOU	2:47	31,229
	9/20					OFF DAY	84-68	3rd	-11.0	HOU		
	9/21	N	at TEX	L	3-8 (7)	Jurado/Ramírez (2-4)	84-69	3rd	-12.0	HOU	2:17	29,420
	9/22	N	at TEX	W	13-0	Gonzales (13-9)/Minor	85-69	3rd	-12.0	HOU	3:07	31,158
155 9		D	at TEX	L	1-6	Springs/LeBlanc (8-5)	85-70	3rd	-13.0	HOU	2:56	31,269
156 9		N	OAK	L	3-7	Buchter/Armstrong (0-1)	85-71	3rd	-14.0	HOU	3:03	16,498
	9/25	N	OAK	W	()	Colomé (7-5)/Pagán	86-71	3rd	-14.0	HOU	3:57	12,792
	9/26	N	OAK	L	9-3	Buchter/Hernández (8-14)	86-72	3rd	-14.0	HOU	3:13	13,727
	9/27	N	TEX	L	0-2	Jurado/Duke (5-5)/Leclerc	86-73	3rd	-14.5	HOU	2:36	15,803
	9/28	N	TEX	W	12-6	LeBlanc (9-5)/ Pérez	87-73	3rd	-14.5	HOU	3:47	23,628
	9/29	N	TEX	W	4-1	Vincent (4-4)/Sampson/Díaz (57)	88-73	3rd	-15.0	HOU	2:37	31,783
162 9	9/30	N	TEX	W	3-1	Elías (3-1)/Gallardo/Armstrong (1)	89-73	3rd	-14.0	HOU	2:14	21,177

FINAL RECORD: 89-73 PRE ASG: 58-39 POST ASG: 31-34

Mariners 2018 Transactions

	Wallie 3 20 IC	, man	Sactions
Jan. 19	Chasen Bradford, RHP, claimed off waivers from New	May 1	Dan Altavilla, RHP, placed on 10-day DL, retro to April 30 (right
Jan. 15	York-NL.	iviay i	AC joint inflammation).
March 7	Ichiro Suzuki, OF, signed as free agent.		Erasmo Ramirez, RHP, placed on 10-day DL (right Teres Major
March 8	Shawn Armstrong, RHP, designated for assignment. Shawn Armstrong, RHP, outrighted to AAA Tacoma.		strain). Guillermo Heredia , OF, recalled from AAA Tacoma.
March 9	Chase DeJong, RAP, optioned to AAA Tacoma.		Casey Lawrence, RHP, recalled from AAA Tacoma.
March 10	Andrew Moore, RHP, optioned to AAA Tacoma.	May 3	Erik Goeddel, RHP, selected from AAA Tacoma.
	Nick Rumbelow, RHP, optioned to AAA Tacoma. Tony Zych, RHP, released.	May 12	Ichiro Suzuki, OF, moves to Special Assistant role. Dan Altavilla, RHP, returned from rehab assignment at
March 11	Cameron Perkins, OF, optioned to AAA Tacoma.	y 12	AA Arkansas and activated from 10-day DL (game #2).
	Max Povse, RHP, optioned to AAA Tacoma.		Casey Lawrence, RHP, optioned to AAA Tacoma (postgame).
March 14	Sam Moll, LHP, optioned to AAA Tacoma. Mike Morin, RHP, outrighted to AAA Tacoma.	May 14	Robinson Canó , INF, placed on 10-day DL, with fracture fifth metacarpal in right hand.
March 17	Sam Moll, LHP, claimed off waivers by Toronto.		Gordon Beckham, INF, selected from AAA Tacoma.
March 18	David Freitas, C, optioned to AAA Tacoma.	May 15	Robinson Canó, INF, suspended for 80 games by MLB.
March 19 March 21	Rob Whalen, RHP, optioned to AAA Tacoma. Dario Alvarez, LHP, claimed off waivers from Chicago-NL.	May 16	Christian Bergman, RHP, selected from AAA Tacoma. Erik Goeddel, RHP, designated for assignment.
Widi Gii Z i	Dario Alvarez, LHP, optioned to AAA Tacoma.	May 17	Ryan Cook, RHP, selected from AAA Tacoma.
March 24	Chasen Bradford, RHP, optioned to AAA Tacoma.		Christian Bergman, RHP, optioned to AAA Tacoma.
March 25	Mike Ford, INF, returned to New York-AL (rule 5 selection). Wade LeBlanc, LHP, signed as Major League free agent.	May 18 May 22	Erik Goeddel, RHP, claimed off waivers by Los Angeles-NL. Dee Gordon, OF, placed on 10-day DL, retro to May 21
Walter 25	Ariel Miranda, LHP, optioned to AAA Tacoma.	Way ZZ	with fractured right great toe.
March 28	Casey Lawrence, RHP, selected from AAA Tacoma.		Daniel Vogelbach, INF, recalled from AAA Tacoma.
	Taylor Motter, INF/OF, optioned to AAA Tacoma. Ben Gamel, OF, placed on 10-day DL, retro to March 26	May 23	John Andreoli, OF, selected from AAA Tacoma. Dan Altavilla, RHP, optioned to AAA Tacoma.
	(strained right oblique).	May 25	Alex Colomé, RHP, and Denard Span, OF, and cash con-
	David Phelps, RHP, placed on 10-day DL, retro to March	.,	siderations, acquired from TB in exchange for Andrew
	26 (UCL reconstruction surgery).		Moore (RHP) and MiLB Tommy Romero (rhp). David Phelps , RHP, transfered to 60-day DL.
	Erasmo Ramirez, RHP, placed on 10-day DL, retro to March 26 (right shoulder-latissimus dorsi strain).	May 27	Alex Colomé, RHP, reports.
March 30	Mike Zunino, C, placed on 10-day DL, retro to March 27	.,	Dan Altavilla, RHP, recalled from AAA Tacoma.
	(strained left oblique).		Chris Herrmann, C, selected from AAA Tacoma.
April 2	David Freitas, C, recalled from AAA Tacoma. Cameron Perkins, OF, outrighted to AAA Tacoma.		David Freitas, C, optioned to AAA Tacoma. Nick Vincent, RHP, placed on 10-day disabled list with
April 3	Nelson Cruz, DH, placed on 10-day DL, retro to April 1		strained right groin.
	(sprained right ankle). Taylor Motter , INF/OF, recalled from AAA Tacoma.		Daniel Vogelbach, INF, optioned to AAA Tacoma. Taylor Motter, INF, designated for assignment.
April 9	Ryon Healy, INF, placed on 10-day DL, retro to April 8	May 28	Denard Span , OF, reports to club.
	(sprained right ankle).	,	John Andreoli, OF, optioned to AAA Tacoma.
April 1.4	Chasen Bradford, RHP, recalled from AAA Tacoma. Nelson Cruz, DH, reinstated from 10-day DL.	May 30	Taylor Motter, INF, claimed off waivers by MIN. David Freitas, C, recalled from AAA Tacoma.
April 14	Casey Lawrence, RHP, optioned to AAA Tacoma.	iviay 30	Chris Herrmann, C, placed on 10-day DL, retro to May
April 17	Ariel Miranda, LHP, recalled from AAA Tacoma.		28, with strained right oblique.
April 18	Taylor Motter, INF, optioned to AAA Tacoma. Ben Gamel, OF, recalled from rehab assignment at AAA Tacoma	May 31	Dee Gordon, INF, activated from 10-day DL. Gordon Beckham, INF, optioned to AAA Tacoma.
Арії 10	and activated from 10-day DL.	June 1	Roenis Elías, LHP, recalled from AAA Tacoma.
	Ariel Miranda, LHP, optioned to AAA Tacoma.		Marc Rzepczynski, LHP, designated for assignment.
April 19	Mike Marjama, C, optioned to AAA Tacoma.	June 6 June 8	Marc Rzepczynski, LHP, released.
April 20	Mike Zunino, C, recalled from rehab assignment at A Modesto and activated from 10-day DL.	Julie o	Juan Nicasio, RHP, placed on 10-day DL, retro to June 7, with right knee effusion.
April 22	Erasmo Ramirez, RHP, recalled from rehab assignment at AAA		Dan Altavilla, RHP, placed on the 10-day DL, retro to
	Tacoma and activated from 10-day DL. Guillermo Heredia , OF, optioned to AAA Tacoma.		June 7, with right elbow UCL sprain.
April 23	Roenis Elias, LHP, acquired from BOS in exchange for a PTBNL		Daniel Vogelbach, INF, recalled from AAA Tacoma. Mike Morin, RHP, selected from AAA Tacoma.
	or cash considerations.	June 12	Eric Filia (MiLB inf) traded to BOS as PTBNL from 4/23
April 24	Roenis Elias, LHP, optioned to AAA Tacoma. Dario Alvarez, LHP, outrighted to AAA Tacoma.	June 14	trade for Roenis Elias. Nick Rumbelow, RHP, recalled from AAA Tacoma.
April 24 April 25	Daniel Vogelbach, INF, optioned to AAA Tacoma. (postgame)	JUITO 14	Rob Whalen, RHP, recalled from AAA Tacoma.
April 26	Ryon Healy, INF, recalled from rehab assignment at AA Arkan-		Daniel Vogelbach, INF, optioned to AAA Tacoma.
	sas and activated from 10-day DL.	June 15	Mike Morin, RHP, designated for assignment.
		Julie 13	Eric Filia (MiLB inf) returned by Boston (see June 12); cash sent to Red Sox to complete 4/23 trade for Roenis Elias.

MARINERS 2018 TRANSACTIONS (Continued)

June 1	16	Mike Morin, RHP, outrighted to AAA Tacoma.	Aug. 19	Gordon Beckham, INF, optioned to AAA Tacoma.
June 1		David Freitas , C, optioned to AAA Tacoma (postgame).	riag. 10	Chasen Bradford, RHP, recalled from AAA Tacoma.
ound		Rob Whalen , RHP, optioned to AAA Tacoma (postgame).		Roenis Elías, LHP, recalled from rehab assignment at AAA
June 1	9	Juan Nicasio, RHP, activated from 10-day DL.		Tacoma and reinstated from the 10-day disabled list.
Julio	10	Chric Harrmann C recalled from robab accignment at		Guillermo Heredia, OF, optioned to AAA Tacoma (post-
		Chris Herrmann, C, recalled from rehab assignment at		game).
luno 3	10	AAA Tacoma and activated from 10-day DL.		
June 2	. 2	Nick Vincent, RHP, recalled from rehab assignment at AA	A 00	Matt Festa, RHP, optioned to AA Arkansas (post-game).
		Arkansas and activated from 10-day DL.	Aug. 20	Ben Gamel, OF, recalled from AAA Tacoma.
		Ryan Cook, RHP, optioned to AAA Tacoma.		Jean Segura, SS, reinstated from paternity list.
July 3		Wade LeBlanc, LHP, signs 2019 contract extension with 3	Aug. 21	Ross Detwiler, LHP, selected from AAA Tacoma.
		club options (2020-2022).		Chasen Bradford, RHP, optioned to AAA Tacoma.
July 5		David Freitas, C, recalled from AAA Tacoma.		Zach Vincej, INF, designated for assignment.
-		Mike Zunino, C, placed on 10-day DL (left ankle bone	Aug. 22	Nick Rumbelow, RHP, recalled from AAA Tacoma.
		bruise).	•	Ross Detwiler, LHP, designated for assignment.
		Ariel Miranda, LHP, released (player wishes to play in Japan).	Aug. 24	Ross Detwiler, LHP, outrighted to AAA Tacoma from Seattle.
July 6		Jerry Dipoto, GM, signs multi-year contract extension.		Zach Vincej, INF, outrighted to AAA Tacoma from Seattle.
oui, o		Mike Mariama C. retires (was assigned to AAA Tacoma)	Aug. 27	Marco Gonzales, LHP, placed on 10-day DL, retro to 8/24)
July 7		Mike Marjama, C, retires (was assigned to AAA Tacoma). John Andreoli, OF, recalled from AAA Tacoma.	riug. Zr	with cervical (neck) muscle strain.
outy 7		Nick Rumbelow, RHP, optioned to AAA Tacoma.		Guillermo Heredia, OF, recalled from AAA Tacoma.
July 9		John Andreoli, OF, optioned to AAA Tacoma.	Aug. 28	Shawn Armstrong, RHP, selected from AAA Tacoma.
July 10	1	Félix Hernández, RHP, placed on 10-day DL (lower back	Aug. 20	Nick Rumbelow, RHP, optioned to AA Arkansas.
July 10	,		Aug. 20	
		Stiffness).	Aug. 29	Dan Altavilla, RHP, recalled from rehab assignment with
		Gordon Beckham, INF, recalled from AAA Tacoma.		AAA Tacoma, reinstated from 60-day disabled list and
Judy 44		Nick Rumbelow, RHP, recalled from AAA Tacoma.		optioned to AAA Tacoma.
July 13	3	James Paxton, LHP, placed on 10-day DL (lower back in-	0	Juan Nicasio, RHP, transferred to 60-day disabled list.
		flammation).	Sept. 1	James Paxton, LHP, reinstated from 10-day disabled list.
		Christian Bergman, RHP, recalled from AAA Tacoma.		Chasen Bradford, RHP, recalled from AAA Tacoma.
		Casey Lawrence, RHP, recalled from AAA Tacoma.		Ryan Cook, RHP, recalled from AAA Tacoma.
		Mike Morin, RHP, selected from AAA Tacoma.		David Freitas, C, recalled from AAA Tacoma.
		Gordon Beckham, INF, optioned to AAA Tacoma.		James Pazos, LHP, recalled from AAA Tacoma.
		Nick Rumbelow, RHP, optioned to AAA Tacoma.		David Freitas, C, recalled from AAA Tacoma. James Pazos, LHP, recalled from AAA Tacoma. Justin Grimm, RHP, selected from AAA Tacoma.
July 14	1	Matt Festa, RHP, selected from AA Arkansas.		Kristopher Negron, INF/UF, selected from AAA Tacoma.
		Christian Bergman, RHP, optioned to AAA Tacoma.		Christian Bergman, RHP, outrighted to AAA Tacoma.
July 15		Matt Festa, RHP, optioned to AA Arkansas (post-game).		Rob Whalen, RHP, designated for assignment.
July 20		Scott Servais, MGR, signs multi-year contract extension.	Sept. 4	Gordon Beckham, INF, recalled from AAA Tacoma. Casey Lawrence, RHP, recalled from AAA Tacoma. Daniel Vogelbach, INF, recalled from AAA Tacoma.
,-		John Andreoli, OF, recalled from AAA Tacoma.	F -	Casey Lawrence, RHP, recalled from AAA Tacoma.
		Daniel Vogelbach, INF, recalled from AAA Tacoma.		Daniel Vogelbach, INF, recalled from AAA Tacoma.
		Mike Morin, RHP, outrighted to AAA Tacoma.	Sept. 11	Marco Gonzales, LHP, resinstated from 10-day disabled list.
		John Andreoli , OF, optioned to AAA Tacoma (post-game).	oopu II	Matt Festa, RHP, recalled from AA Arkansas.
July 2	1	Félix Hernández, RHP, reinstated from 10-day DL.		Nick Rumbelow, RHP, recalled from AA Arkansas.
July 22	5	Mike Zuning C activated from 10-day DI : includes rehab	Oct. 1	Max Povse, RHP, recalled from AA Arkansas (not to report).
July 22	-	assignment to AAA Tacoma (July 20-22)	001. 1	Dan Altavilla, RHP, recalled from AAA Tacoma (not to report).
		Mike Zunino, C, activated from 10-day DL; includes rehab assignment to AAA Tacoma (July 20-22). David Freitas, C, optioned to AAA Tacoma.	Oct. 29	
luly 2	7	Com Tuivoilele DUD ocquired from Ct. Loug in evolunge	061. 25	Gordon Beckham, INF, elects free agency.
July 27	,	Sam Tuivailala, RHP, acquired from St. Lous in exchange for MiLB rhp Seth Elledge.		Nelson Cruz, DH, elects free agency.
July 20	1			Zach Duke, LHP, elects free agency.
July 29	9	Sam Tuivailala, RHP, reports to club.		Cameron Maybin, OF, elects free agency.
lulu 0		Casey Lawrence, RHP, optioned to AAA Tacoma. Zach Duke, LHP, & cash considerations acquired from		David Phelps, RHP, reinstated from 60-day DL; Phelps
July 30	J	Zach Duke, LHP, & cash considerations acquired from		elects free agency.
		MIN in exchange for RHP Chase De Jong & MiLB Ryan		Andrew Romine, INF, elects free agency.
		Costello (inf).	0 1 00	Adam Warren, RHP, elects free agency.
		Adam Warren, RHP, acquired from NYY in exchange for	Oct. 30	Denard Span, OF, elects free agency.
		international slot money.	Oct. 31	Sam Tuivailala, RHP, reinstated from 60-day DL.
		James Paxton, LHP, reinstated from 10-day disabled list.		Juan Nicasio, RHP, reinstated from 60-day DL.
		Zach Vincej, INF, selected from AAA Tacoma.		Joey Curletta, OF, selected from AA Arkansas.
		Daniel Vogelbach, INF, optioned to Tacoma.		John Andreoli, OF, claimed from BAL.
		Kyle Seager, INF, placed on paternity list.		Ryan Cook, RHP, outrighted to AAA Tacoma.
		Gordon Beckham, INF, designated for assignment.		Justin Grimm, RHP, outrighted to AAA Tacoma; Grimm
July 3	1	Cameron Maybin, OF, acquired from Miami in exchange		elects free agency.
,		for MiLB Bryson Brigman (inf) & International Slot Money.	Nov. 1	Ryan Cook, RHP, elects free agency.
		Chasen Bradford, rhp, optioned to AAA Tacoma (post-	Nov. 2	Chris Herrmann, C. claimed off waivers by HOU.
		game).		Chris Herrmann, C, claimed off waivers by HOU. Erasmo Ramirez, RHP, outrighted to AAA Tacoma;
		Ben Gamel, OF, optioned to AAA Tacoma (postgame).		Ramirez elects free agency.
Aug. 1		Cameron Maybin, OF, reports to club.		Nick Vincent, RHP, outrighted to AAA Tacoma; Vincent
rag		Adam Warren, RHP, reports to club.		elects free agency
		Zach Vincej, INF, optioned to AAA Tacoma (postgame).	Nov. 5	Paul Davis named nitching coach
Aug. 2		Kyle Seager, INF, reinstated from paternity list.	Nov. 8	Paul Davis named pitching coach. Mallex Smith, OF, & MiLB Jake Fraley (of) acquired from TR in exchange for C Mike 7 mino. OF Guillermo Heredia &
nuy. Z		Gordon Beckham, INF, outrighted to AAA Tacoma.	. 101. 0	TB in exchange for C Mike Zunino, OF Guillermo Heredia &
Aug. 3		Chasen Bradford, RHP, recalled from AAA Tacoma.		MiLB Michael Plassmeyer (lhp).
Aug. 3		Juan Nicasio, RHP, placed on 10-day DL (right knee in-	Nov. 9	Dylan Moore, RHP, signed as Major League free agent.
A C		tlammation).	Nov. 15	Ruben Alaniz, RHP, signed as Major League free agent.
Aug. 6		Robinson Canó, INF, began rehabilitation assignment with	Nov. 16	Braden Bishop, OF, selected from AAA Tacoma. Justus Sheffield, LHP, MiLB Erik Swanson (rhp) and
Aa 0		AAA Tacoma. Pohincon Cané INE rehabilitation assignment transferred	Nov. 19	Dom Thompson-Williams (of) cognized from M/ Al in
Aug. 8		Robinson Canó, INF, rehabilitation assignment transferred		Dom Thompson-Williams (of) acquired from NY-AL in
A ^		to Short -A Everett.	New OC	exchange for James Paxton, LHP.
Aug. 9		Sam Tuivailala, placed on 10-day DL (strained right Achil-	Nov. 20	Erik Swanson, RHP, selected from AAA Tacoma.
		les Tendon).	Nov. 29	Ricardo Sanchez, LHP, acquired from ATL in exchange for
		Chasen Bradford, RHP, optioned to AAA Tacoma.		cash considerations.
		Casey Lawrence, RHP, reacalled from AAA Tacoma.		Casey Lawrence, RHP, released (player wishes to play in
		Nick Rumbelow, RHP, recalled from AAA Tacoma.		Japan).
		Roenis Elías, LHP, placed on rehabilitation assignment at	Nov. 30	Omar Narvaez, C, acquired from Chicago-AL in exchange
		AAA Tacoma.		for Alex Colome, RHP.
Aug. 1	3	Erasmo Ramírez, RHP, activated from 10-day DL.	Dec. 3	Jay Bruce, OF, Anthony Swarzak, RHP, Gerson Bau-
-		Nick Rumbelow, RHP, optioned to AAA Tacoma. Casey Lawrence, RHP, optioned to AAA Tacoma (post		tista, RHP, Jarred Kelenic, OF, and Justin Dunn, RHP
		Casey Lawrence, RHP, optioned to AAA Tacoma (post		acquired from NYM in exchange for Robinson Cano, INF,
		game).		Edwin Diaz, RHP, and cash considerations.
Aug. 1	4	Robinson Canó, INF, reinstated from restricted list.		J.P Crawford, INF, and Carlos Santana, INF, acquired
-5.		Sam Tuivailala, transferred to 60-day DL (strained right		from PHI in exchnage for Jean Segura, INF, Juan Nicasio,
		Achilles Tendon).		RHP, and James Pazos, LHP.
Aug. 1	5	James Paxton, LHP, placed on 10-day DL (left forearm	Dec. 10	Kaleb Cowart, INF/RHP, claimed off waivers from LAA.
ruy. I	~	contusion).	Dec. 13	Edwin Encarnacion, 1B/DH, and a compensatory Round
		Christian Bergman, RHP, recalled from AAA Tacoma.	200. 10	B draft pick acquired from Cleveland in exchange for
A 1	6	Jean Segura, SS, placed on paternity list.		Carlos Santana, 1B.
Aug. 1	U			Brandon Brennan, RHP, selected from COL in Major
		Gordon Beckham, INF, selected from AAA Tacoma.		
۸ 4	0	John Andreoli, OF, designated for assignment.	Dog 20	League portion of Rule 5 Draft.
Aug. 1	0	Matt Festa, RHP, recalled from AA Arkansas.	Dec. 20	Zac Rosscup, LHP, signed as a Major League free agent. Domingo Santana, OF, acquired from MIL in exchange
		Christian Bergman, RHP, optioned to AAA Tacoma.	Dec. 21	for Pon Compl. OF and Mil P. Nach Zeveles (sha)
				for Ben Gamel, OF, and MiLB Noah Zavolas (rhp).

2018 MARINERS HOME ATTENDANCE

GAME					GAME	SERIES	SEASON
NO	DATE	DAY	D/N	OPPONENT	ATTENDANCE	TOTAL	TOTAL
1	3/29	Thu	N	CLE	47,149 *		47,149
2	3/31	Sat	D	CLE	35,837	107 400	82,986
3 4	4/1 4/13	Sun	D	CLE	24,512	107,498	107,498
5	4/13 4/14	Fri Sat	N N	OAK OAK	25,362 29,027		132,860 161,887
6	4/15	Sun	D	0AK 0AK	25,889	80,278	187,776
7	4/16	Mon	N	HOU	12,923	00,270	200,699
8	4/17	Tue	N	HOU	15,384		216,083
9	4/18	Wed	N	HOU	14,651		230,734
10	4/19	Thu	D	HOU	16,964	59,922	247,698
11	5/1	Tue	N	OAK	12,465	,	247,698
12	5/2	Wed	N	OAK	11,614		260,163
13	5/3	Thu	N	OAK	12,915	24,079	271,777
14	5/4	Fri	N	LAA	41,728		326,420
15	5/5	Sat	N	LAA	36,984		363,404
16	5/6	Sun	D	LAA	40,171	118,883	403,575
17	5/15	Tue	N	TEX	14,673		418,248
18	5/16	Wed	D	TEX	20,637	35,310	438,885
19	5/17	Thu	N	DET	15,193		454,078
20	5/18	Fri	N	DET	34,954		489,032
21	5/19	Sat	N	DET	35,761	100 170	524,793
22	5/20	Sun	D	DET	34,268	120,176	559,061
23	5/25	Fri	N	MIN	19,975		579,036
24 25	5/26 5/27	Sat Sun	N D	MIN MIN	23,998 31,353	75 226	603,034
26	5/28	Mon	D	TEX	26,244	75,326	634,387 660,631
27	5/29	Tue	N	TEX	13,259		673,890
28	5/30	Wed	N	TEX	13,077		686,967
29	5/31	Thu	N	TEX	15,634	68,214	702,601
30	6/1	Fri	N	TB	22,640	,	725,241
31	6/2	Sat	N	TB	28,619		753,860
32	6/3	Sun	D	TB	26,574	77,833	780,434
33	6/11	Mon	N	LAA	20,083		800,517
34	6/12	Tue	N	LAA	20,395		820,912
35	6/13	Wed	D	LAA	28,237	68,715	849,149
36	6/14	Thu	N	BOS	30,479		879,628
37	6/15	Fri	N	BOS	44,464		924,092
38	6/16	Sat	N	BOS	44,151	405 550	968,243
39	6/17	Sun	D	BOS	46,465 *	165,559	1,014,708
40 41	6/29 6/30	Fri Sat	N N	KC KC	25,565		1,040,273
42	7/1	Sun	D	KC	33,406 38,348	97,319	1,073,679 1,112,027
43	7/3	Tue	N	LAA	38,626	31,313	1,112,027
44	7/4	Wed	D	LAA	39,571		1,190,224
45	7/5	Thu	N	LAA	32,084	110,281	1,222,308
46	7/6	Fri	N	COL	26,556	,20.	1,248,864
47	7/7	Sat	D	COL	36,117		1,284,981
48	7/8	Sun	D	COL	34,457	97,130	1,319,438
49	7/20	Fri	N	CWS	43,328		1,362,766
50	7/21	Sat	N	CWS	38,188		1,400,954
51	7/22	Sun	D	CWS	38,206	119,722	1,439,160
52	7/24	Tue	N	SF	40,272		1,479,432
53	7/25	Wed	D	SF	45,561 *	85,833	1,524,993
54	7/30	Mon	N	HOU	35,211		1,560,204
55	7/31	Tue	N	HOU	28,479	00.000	1,588,683
56	8/1	Wed	D	HOU	34,578	98,268	1,623,261
57 50	8/2	Thu	N	TOR	26,122		1,649,383
58 50	8/3 8/4	Fri Sat	N N	TOR TOR	30,715		1,680,098
59	8/4	Sat	N	TOR	41,252		1,721,350

2018 MARINERS HOME ATTENDANCE (Continued)

GAME NO	DATE	DAY	D/N	OPPONENT	GAME Attendance	SERIES TOTAL	SEASON TOTAL
60	8/5	Sun	D	TOR	40,549	138,638	1,761,899
61	8/17	Fri	Ň	LAD	46,801 *	.00,000	1,808,700
62	8/18	Sat	N	LAD	43,268		1,851,968
63	8/19	Sun	D	LAD	45,430 *	135,499	1,897,398
64	8/20	Mon	N	HOU	27,085		1,924,483
65	8/21	Tue	N	HOU	25,403		1,949,886
66	8/22	Wed	D	HOU	31,062	83,550	1,980,948
67	9/3	Mon	N	BAL	20,625		2,001,573
68	9/4	Tue	N	BAL	11,278		2,012,851
69	9/5	Wed	N	BAL	15,029	46,932	2,027,880
70	9/7	Fri	N	NYY	32,198		2,060,078
71	9/8	Sat	N	NYY	38,742		2,098,820
72	9/9	Sun	D	NYY	34,923	105,863	2,133,743
73	9/11	Tue	N	SD	13,846		2,147,589
74	9/12	Wed	D	SD	17,180	31,026	2,164,769
75	9/24	Mon	N	OAK	16,498		2,181,267
76	9/25	Tue	N	OAK	12,792		2,194,059
77	9/26	Wed	N	OAK	13,727	43,017	2,207,786
78	9/27	Thu	N	TEX	15,803		2,223,589
79	9/28	Fri	N	TEX	23,628		2,247,217
80	9/29	Sat	N	TEX	31,783		2,279,000
81	9/30	Sun	D	TEX	21,177	92,391	2,300,177

^{*} Sellouts (5) - 3/29 vs. Cleveland (Opening Day), 6/17 vs. Boston, 7/25 vs. San Francisco, 8/17 vs. Los Angeles-NL, 8/19 vs. Los Angeles-NL

2018 Attendance Breakdown at T-Mobile Park:

Day Game High - 46,465, June 17 vs. Boston; Day Game Low - 16,964, April 19 vs. Houston Night Game High - 47,149, March 29 vs. Cleveland; Night Game Low - 11,278, Sept. 4 vs. Baltimore

2018 Monthly Attendance Breakdown at T-Mobile Park:

March/April - 247,698 (24,770 avg); May - 454,903 (23,942 avg); June - 371,078 (30,923 avg); July - 515,004 (36,786 avg); August - 392,265 (35,660 avg); September - 319,229 (21,282 avg)

(36,786 avg); August - 392,265 (35,660 avg); September - 319,229 (21,282 avg)									
2019	2019 Seattle Mariners Birthdays								
January (4) Ryon Healy 1/10/92 Manny Acta 1/11/69 J.P. Crawford 1/21/95 Tim Beckham 1/27/90 February (3) Kristopher Negrón 2/1/86 Omar Narváez 2/10/92 Marco Gonzales 2/16/92	May (4) Mallex Smith	September (6) Erik Swanson							
March (5) Jared Sandberg 3/2/78 Joey Curletta 3/8/94 Matt Festa 3/11/93 David Freitas 3/18/89 Perry Hill 3/19/52 April (5) Jay Bruce 4/3/87 Félix Hernández 4/8/86 Ricardo Sánchez 4/11/97 Cory Gearrin 4/14/86 Dee Gordon 4/22/88	Ruben Alaniz	November (2) Kyle Seager							



BALTIMORE ORIOLES



Oriole Park at Camden Yards 333 W. Camden Street Baltimore, MD 21201 (410) 547-6150

Oriole Park CapacityField Dimensions (L-R)	
Chairman of the Board, CEO Executive VP, Baseball Operation Field Manager	nsMike Elias
TrainersBrian Ebel, Ma	
Director, Public Relations	Kristen Hudak
Manager, Media Relations	Jim Misudek
Director Team Travel	Kevin Buck

Seattle vs. Baltimore All-Time

Year	Home	Road	Totals
1977-79	5-11	1-15	6-26
1980-89	24-33	27-30	51-63
1990-99	33-24	24-34	57-58
2000-09	31-20	18-25	49-45
2010	3-0	3-3	6-3
2011	2-1	0-3	2-4
2012	1-5	0-3	1-8
2013	2-1	2-1	4-2
2014	1-3	1-2	2-5
2015	2-1	1-2	3-3
2016	4-0	2-1	6-1
2017	2-1	0-3	2-4
2018	2-1	4-0	6-1
Total:	112-101	83-122	195-223

Last Seattle Sweep

	or obattio c	,,,oop
	at SEA	at BAL
3-Game:	4/19-21/10	9/7-9/07
4-Game:	6/30-7/3/16	6/25-28/18

Last Baltimore Sweep

	at SEA	at BAL
3-Game:	9/17-19/12	8/28-30/17
4-Game:	never	4/4-7/08

2018 Series Scores Seattle won series, 6-1

Date	Site	W-L	Scr.	Date	Site	W-L	Scr.
6/25	BAL	W	5-3	9/3	SEA	W	2-1
6/26	BAL	W	3-2	9/4	SEA	L	3-5
6/27	BAL	W	8-7	9/5	SEA	W	5-2
6/28	BAL	W	4-2				

vs. Baltimore

At Kingdome – 59-68 At T-Mobile – 53-33 At Memorial Stadium (thru 1991) – 37-48 At Oriole Park at Camden Yards – 46-74 Total – 195-223

Long Streaks vs. Baltimore

HOME WINNING: 15, 6/2/99-5/24/02 HOME LOSING: 8, 5/1/83-8/31/84 ROAD WINNING: 5, 9/3/90-4/30/91 ROAD LOSING: 14, 5/6/77-7/24/79 OVERALL WINNING: 10, 6/22/00-5/31/01 OVERALL LOSING: 8, 4x, last: 7/3/12-9/19/12

NOTE: Seattle is 15-19 over the last 10 seasons at Oriole Park.

BOSTON RED SOX



Fenway Park Four Yawkey Way Boston, MA 02215 (617) 226-6000

Fenway Park Capacity37,305 (d) / 37,755 (n) Field Dimensions (L-R)310-310-390-302	
Principal Owner	
President/CEOSam Kennedy President, Baseball Operations Dave Dombrowski	
Field ManagerAlex Cora	
TrainersBrad Pearson, Masai Takahashi	
Senior Manager, Media Relations Abby Murphy	
Senior Director Team Travel Jack McCormick	

Seattle vs. Boston All-Time

Year	Home	Road	Totals
1977-79	3-13	5-12	8-25
1980-89	28-32	26-34	54-66
1990-99	23-31	23-40	46-71
2000-09	29-19	14-22	43-41
2010	2-5	1-2	3-7
2011	2-1	2-4	4-5
2012	4-3	0-2	4-5
2013	1-3	0-3	1-6
2014	2-1	3-0	5-1
2015	2-2	1-2	3-4
2016	2-2	1-2	3-4
2017	2-1	1-2	3-3
2018	2-2	1-3	3-4
Total:	102-115	78-127	180-242

Last Seattle Sweep

	at SEA	at BOS
3-Game:	6/25-27/07	8/22-24/14
4-Game:	never	never

Last Boston Sweep

	at SEA	at BOS
3-Game:	9/13-15/10	7/30-8/1/13
4-Game:	never	8/22-25/03

2018 Series Scores Seattle lost series, 3-4

Date	Site	W-L	Scr.	Date	Site	W-L	Scr.
6/14	SEA	L	1-2	6/22	BOS	L	10-14
6/15	SEA	W	7-6	6/23	BOS	W	7-2
6/16	SEA	W	1-0	6/24	BOS	L	0-5
6/17	SEA	L	3-9				

vs. Boston

At Kingdome – 53-73 At T-Mobile – 49-42 At Fenway Park – 78-127 Total – 180-242

Long Streaks vs. Boston

HOME WINNING: 9, 7/22/06-8/3/07 HOME LOSING: 8, 5/13/77-6/11/78 ROAD WINNING: 5, 6/29/84-5/15/85 ROAD LOSING: 9, 5/1/11-8/1/13 OVERALL WINNING: 5, 7/22/06-8/27/06 OVERALL LOSING: 15, 5/4/77-6/17/78

NOTE: The home team is 28-7-4 over the last 39 home series...Seattle is 11-5-4 while Boston is 17-2.

CHICAGO WHITE SOX

Guaranteed Rate Field 333 West 35th St. Chicago, IL 60616 (312) 674-1000

Guaranteed Rate Field Capacity40,615 Field Dimensions (L-R)330-400-335	
Chairman Jerry Reinsdor Executive Vice President Ken Williams Senior VP/ General Manager Rick Hahr	3
Field ManagerBrian Ball, Brett Walker, James Kruk Sr. Vice President, CommunicationsScott Reifer	<
Senior Director, Media RelationsBob Beghto Assistant Director, Media RelationsRay Garcia Director of Team TravelEd Cassir	a

Seattle vs. Chicago All-Time

Year	Home	Road	Totals
1977-79	9-12	12-10	21-22
1980-89	30-32	22-39	52-71
1990-99	35-25	27-34	62-59
2000-09	28-16	17-28	45-44
2010	1-2	0-7	1-9
2011	1-5	1-2	2-7
2012	0-3	1-5	1-8
2013	2-1	1-2	3-3
2014	3-1	1-2	4-3
2015	1-2	2-2	3-4
2016	2-1	1-3	3-4
2017	1-3	3-0	4-3
2018	2-1	2-1	4-2
Total:	115-104	90-135	205-239

Last Seattle Sweep

	at SEA	at CWS
3-Game:	8/17-19/07	7/14-16/17
4-Game:	8/21-24/98	8/30-9/1/99

Last Chicago Sweep

	at SEA	at CWS
3-Game:	4/20-22/12	8/24-26/12
4-Game:	6/23-26/94	7/26-29/10

2018 Series Scores Seattle won series, 4-2

Date	Site	W-L	Scr.	Date	Site	W-L	Scr.
4/23	CWS	L	4-10	7/20	SEA	W	3-1
4/24	CWS	W	1-0	7/21	SEA	L	0-5
4/25	CWS	W	4-3	7/22	SEA	2	8-2

vs. Chicago

At Kingdome – 71-69 At T-Mobile – 43-35 At Comiskey (thru 1990) – 37-52 At Guaranteed Rate Field – 54-83 Total – 205-239

Long Streaks vs. Chicago

HOME WINNING: 7, 6/15/92-10/4/92 HOME LOSING: 8, 2x, last: 5/7/11-4/22/12 ROAD WINNING: 5, 10/2/77-9/7/78 ROAD LOSING: 10, 2x, last: 4/29/09-6/7/11 OVERALL WINNING: 7, 2,/9/99-9/1/99 OVERALL LOSING: 9, 2x, last: 5/10/94-7/31/94

NOTE: Seattle has lost 10 of the last 16 (6-9-1) season series.

CLEVELAND INDIANS



Progressive Field 2401 Ontario Street Cleveland, OH 44115 (216) 420-4200

Progressive Field Capacity	35,041
Field Dimensions (L-R)	325-405-325
Owner	Lawrence J. Dolan
Chairman & Chief Executive Office	
President, Baseball Operations	Chris Antonetti
General Manager	Mike Chernoff
Field Manager	Terry Francona
Trainers James Quinlan, Jeff De	esjardins, Chad Wolfe
Director, Baseball Info. & Player Rela	tions Bart Swain
Director, Comm. & Player Relations	Court Berry-Tripp
Director of Team Travel	Mike Seghi

Seattle vs. Cleveland All-Time

Jeattie	vo. Oi	CVCIAIIA F	411 – I III I I
Year	Home	Road	Totals
1977-79	6-10	3-12	9-22
1980-89	27-33	21-39	48-72
1990-99	27-26	25-28	52-54
2000-09	18-24	23-21	41-45
2010	2-2	2-1	4-3
2011	0-3	4-2	4-5
2012	4-2	0-2	4-4
2013	2-1	0-4	2-5
2014	2-1	2-1	4-2
2015	1-3	2-1	3-4
2016	2-2	2-1	4-3
2017	1-2	1-2	2-4
2018	2-1	3-1	5-2
Total:	94-110	88-115	182-225

Last Seattle Sweep

	at SEA	at CLE
3-Game:	8/20-22/12	8/29-31/08
4-Game:	never	never

Last Cleveland Sweep

	at SEA	at CLE
3-Game:	4/8-10/11	8/18-20/00
4-Game:	never	5/17-20/13

2018 Series Scores Seattle won series, 5-2

Date	Site	W-L	Scr.	Date	Site	W-L	Scr.
3/29	SEA	W	2-1	4/26	CLE	W	5-4
3/31	SEA	L	5-6	4/27	CLE	L	5-6
4/1	SEA	W	5-4	4/28	CLE	W	12-4
				4/29	CLE	W	10-4

vs. Cleveland

At Kingdome – 59-66 At T-Mobile – 35-44 At Cleveland Stadium (thru 1993) – 36-63 At Progressive Field – 52-52 Total – 182-225

Long Streaks vs. Cleveland

HOME WINNING: 9, 8/27/92-6/7/94 HOME LOSING: 8, 3/31/98-8/22/99 ROAD WINNING: 6, 7/4/90-7/26/91 ROAD LOSING: 8, 3/27/77-6/16/79 OVERALL WINNING: 8, 7/15/90-7/12/91 OVERALL LOSING: 8, 9/26/86-6/13/87

NOTE: The visiting team is 16-9-3 in series over the last 14 seasons since 2005...Cleveland is 7-4-3, Seattle is 9-5.

DETROIT TIGERS

Comerica Park 2100 Woodward Ave. Detroit, MI 48201 (313) 471-2000

Comerica Park CapacityField Dimensions (L-R)	
President and CEO	GMAl Avila Ron Gardenhire I, Robbie Williams Ron Colangelo Chad Crunk .Michele Wysocki
Director, Team Travel	Brian Britten

Seattle vs. Detroit All-Time

Year	Home	Road	Totals
1977-79	7-10	6-10	13-20
1980-89	31-27	17-39-1	48-66-1
1990-99	30-25	23-33	53-58
2000-09	21-21	21-25	42-46
2010	4-1	1-2	5-3
2011	1-2	5-2	6-4
2012	2-1	3-0	5-1
2013	1-2	1-3	2-5
2014	2-1	2-1	4-2
2015	1-2	2-2	3-4
2016	3-0	0-4	3-4
2017	4-0	2-1	6-1
2018	3-1	1-2	4-3
Total:	110-93	84-124-1	194-217

Last Seattle Sweep

	at SEA	at DET
3-Game:	8/8-10/16	4/24-26/12
4-Game:	6/19-22/17	8/7-9/98

Last Detroit Sweep

	at SEA	at DET
3-Game:	4/21-23/06	5/20-22/08
4-Game:	never	6/20-23/16

2018 Series Scores Seattle won series, 4-3

Date	Site	W-L	Scr.	Date	Site	W-L	Scr.
5/12(1)	DET	L	3-4	5/17	SEA	L	2-3
5/12(2)	DET	W	9-5	5/18	SEA	W	5-4
5/13	DET	L	4-5	5/19	SEA	W	7-2
				5/20	SEA	W	3-2

vs. Detroit

At Kingdome - 66-62 At T-Mobile - 44-31

At Tiger Stadium (thru 1999) - 46-82-1

At Comerica Park – 38-42

Total - 194-217

Long Streaks vs. Detroit

HOME WINNING: 7. 2x. last: 8/8/16-6/22/17 HOME LOSING: 5, 3x, last: 4/21/06-7/8/06 ROAD WINNING: 6, 8/21/02-4/30/04 ROAD LOSING: 10, 8/26/79-5/13/81 OVERALL WINNING: 8, 4/27/03-4/30/04 OVERALL LOSING: 11, 6/3/80-5/1/81

NOTE: Seattle has won 6 of the last 9 season series after losing 6 consecutive season series (2004-2009).

HOUSTON ASTROS



Minute Maid Park 501 Crawford St. Houston, TX 77002 (713) 259-8000

Minute Maid Park Capacity Field Dimensions (L-R)	
Owner & Chairman President, Business Operations President, Baseball Operations & GM	Reid Ryan Jeff Luhnow
Field Manager	
TrainersJeremiah Randall, Lee M Senior VP, Marketing & Comm	Anita Sehgal
Vice President, Communications Senior Manager, Communications	
Senior Manager, Team Operations	

Seattle vs. Houston All-Time

Ocuti	43. 11	ouston A	
Year	Home	Road	Totals
2002		2-1	2-1
2004	1-2		1-2
2007		0-3	0-3
2013	3-6	7-3	10-9
2014	4-6	6-3	10-9
2015	4-5	3-7	7-12
2016	4-5	4-6	8-11
2017	2-7	3-7	5-14
2018	3-7	7-2	10-9
Total:	21-38	32-32	53-70

Last Seattle Sweep

	at SEA	at HOU
3-Game:	never	6/30-7/2/14
4-Game:	never	8/9-12/18

Last Houston Sweep

	at SEA	at HOU
3-Game:	9/4-6/17	9/15-17/17
4-Game:	never	4/30-5/3/15

2018 Series Scores Seattle won series, 10-9

Date	Site	W-L	Scr.	Date	Site	W-L	Scr.
4/16	SEA	W	2-1	8/9	HOU	W	8-6
4/17	SEA	L	1-4	8/10	HOU	W	5-2
4/18	SEA	L	1-7	8/11	HOU	W	3-2
6/5	HOU	W	7-1	8/12	HOU	W	4-3
6/6	HOU	L	5-7	8/20	SEA	W	7-4
7/30	SEA	W	2-0	8/21	SEA	L	2-3
7/31	SEA	L	2-5	8/22	SEA	L	7-10
8/1	SEA	L	3-8	9/17	HOU	W	4-1
				9/18	HOU	L	0-7
				9/19	HOU	W	9-0

vs. Houston

At T-Mobile - 21-38 At Minute Maid Park - 32-32 Total - 53-70

Long Streaks vs. Houston

HOME WINNING: 3, 2x, last: 4/22-6/20/15 HOME LOSING: 6, 6/12/13-4/22/14 ROAD WINNING: 6, 2x, last: 5/3-9/19/14 ROAD LOSING: 7, 9/20/14-6/12/15 OVERALL WINNING: 6, 7/19-8/31/13 OVERALL LOSING: 6, 2x, last: 9/4/17-9/17/17

KANSAS CITY ROYALS

Royala Royala

Kauffman Stadium One Royal Way Kansas City, MO 64129 (816) 921-8000

Kauffman Stadium Capacity 37,903 Field Dimensions (L-R) 330-410-330
Owner/Chief Executive Officer
Trainers Nick Kenney, Kyle Turner, Chris DeLucia VP, Communications & Broadcasting Mike Swanson
Assistant Director, Media RelationsMike Cummings Sr. Director, Team Travel Jeff Davenport

Seattle vs. Kansas City All-Time

Year	Home	Road	Totals
1977-79	5-17	8-13	13-30
1980-89	33-32	26-38	59-70
1990-99	32-27	23-37	55-64
2000-09	26-13	28-23	54-36
2010	2-4	2-1	4-5
2011	2-2	1-3	3-5
2012	4-0	3-1	7-1
2013	2-1	1-3	3-4
2014	2-2	3-0	5-2
2015	1-2	1-2	2-4
2016	2-1	2-2	4-3
2017	0-3	2-2	2-5
2018	3-0	2-1	5-1
Total:	114-104	102-126	216-230

Last Seattle Sweep

	at SEA	at KC
3-Game:	6/29-7/1/18	6/20-22/14
4-Game:	7/26-29/12	5/25-28/01

Last Kansas City Sweep

	at SEA	at KC
3-Game:	7/3-5/17	6/5-7/92
4-Game:	8/17-20/89	9/15-18/08

2018 Series Scores Seattle won series, 5-1

Date	Site	W-L	Scr.	Date	Site	W-L	Scr.
4/9	KC	L	0-10	6/29	SEA	W	4-1
4/10	KC	W	8-3	6/30	SEA	W	6-4
4/11	KC	W	4-2	7/1	SEA	W	1-0

vs. Kansas City

At Kingdome – 71-76 At T-Mobile – 45-30 At Kauffman – 100-124 Total – 216-230

Long Streaks vs. Kansas City HOME WINNING: 9, 8/27/04-6/3/06

HOME LOSING: 7, 5/23/78-5/15/79 ROAD WINNING: 7, 6/22/85-6/9/86 ROAD LOSING: 9, 9/17/77-9/26/78 OVERALL WINNING: 10, 6/14/85-9/24/85 OVERALL LOSING: 12, 5/23/78-9/26/78

NOTE: Seattle is 35-22 at T-Mobile Park over the last 16 seasons vs. Kansas City (2003-2018).

LOS ANGELES ANGELS



Angel Stadium 2000 Gene Autry Way Anaheim, CA 92806 (714) 940-2000

.

Field Dimensions (L-R):	
Owner	
Chairman	Dennis Kuhl
President	John Carpino
General Manager	Billy Eppler
Field Manager	Brad Ausmus
Trainers Adam Nevala, I	
VP, Communications	Tim Mead
Director, Communications	Eric Kay
Traveling Secretary	

Seattle vs. Angels All-Time

Year	Home	Road	Totals
1977-79	8-14	10-11	18-25
1980-89	29-38	19-41	48-79
1990-99	33-27	31-32	64-59
2000-09	43-49	46-46	89-95
2010	2-7	2-8	4-15
2011	5-4	2-8	7-12
2012	3-7	5-4	8-11
2013	6-4	2-7	8-11
2014	6-3	6-4	12-7
2015	5-5	2-7	7-12
2016	4-5	7-3	11-8
2017	4-6	3-6	7-12
2018	6-3	5-5	11-8
Total:	154-172	140-182	294-354

Last Seattle Sweep

	at SEA	at LAA
3-Game:	6/11-13/18	9/12-14/16
4-Game:	4/19-22/01	7/7-10/05

Last Angels Sweep

	al SEA	al LAA
3-Game:	5/13-15/16	4/7-9/17
4-Game:	8/10-13/17	7/7-10/11

2018 Series Scores Seattle won series, 11-8

Date	Site	W-L	Scr.	Date	Site	W-L	Scr.
5/4	SEA	L	0-5	7/10	LAA	L	3-9
5/5	SEA	W	9-8	7/11	LAA	W	3-0
5/6	SEA	L	2-12	7/12	LAA	L	2-11
6/11	SEA	W	5-3	7/27	LAA	L	3-4
6/12	SEA	W	6-3	7/28	LAA	L	5-11
6/13	SEA	W	8-6	7/29	LAA	W	8-5
7/3	SEA	W	4-1	9/13	LAA	W	8-2
7/4	SEA	L	4-7	9/14	LAA	W	5-0
7/5	SEA	W	4-6	9/15	LAA	W	6-5
				9/16	LAA	L	3-4

vs. Angels

At Kingdome – 68-78 At T-Mobile – 86-94 At Angel Stadium – 140-182 Total – 294-354

Long Streaks vs. Angels

HOME WINNING: 5, 5x, last: 4/27-7/14/13 HOME LOSING: 7, 2x, last: 9/1/11-9/1/12 ROAD WINNINC: 12, 4/14/01-4/11/02 ROAD LOSING: 8, 9/10/10-8/5/11 OVERALL WINNING: 8, 10/2/01-4/23/02 OVERALL LOSING: 8, 2x, last: 5/29-7/17/10

MINNESOTA TWINS



Target Field 1 Twins Way Minneapolis, MN 55403 (612) 659-3400

Target Field CapacityField Dimensions (L-R)	
Executive Chair	Jim Pohlad
President & CEO	Dave St. Peter
Executive VP, Chief Baseball Officer	Derek Falvey
Senior VP, General Manager	Thad Levine
Field Manager	Rocco Baldelli
TrainersTony Leo, Masa Abe,	, Matt Biancuzzo
Sr. Director, Communications	Dustin Morse
Sr. Manager, Communications	Mitch Hestad
Director, Team Travel	Mike Herman

Seattle vs. Minnesota All-Time

Year	Home	Road	Totals
1977-79	10-11	10-12	20-23
1980-89	34-27	25-40-1	59-67-1
1990-99	33-24	32-27	65-51
2000-09	28-20	22-24	50-44
2010	4-3	0-3	4-6
2011	1-1	4-2	5-3
2012	5-1	3-1	8-2
2013	2-2	1-2	3-4
2014	1-3	1-2	2-5
2015	1-2	2-2	3-4
2016	0-3	2-1	2-4
2017	2-1	2-2	4-3
2018	3-0	2-1	5-1
Total:	124-98	106-119-1	230-217-1

Last Seattle Sweep

	at SEA	at MIN
3-Game:	5/25-27/18	9/4-6/97
4-Game:	never	5/29-6/1/03

Last Minnesota Sweep

	at SEA	at MIN
3-Game:	5/27-29/16	7/30-8/1/10
4-Game:	never	4/25-28/91

2018 Series Scores Seattle won series, 5-1

Date	Site	W-L	Scr.	Date	Site	W-L	Scr.
4/5	MIN	L	2-4	5/25	SEA	W	2-1
4/6	MIN	W	11-4	5/26	SEA	W	4-3
4/7	MIN	W	1-0	5/27	SEA	W	3-1

vs. Minnesota

At Kingdome – 75-61 At T-Mobile – 49-37 At Metropolitan Stadium (thru 1980) – 18-17-1 At Metrodome (thru 2009) – 71-86 At Target Field – 17-16 Total – 230-217-1

Long Streaks vs. Minnesota

HOME WINNING: 7, 7/15/98-9/18/99 HOME LOSING: 7, 5/7/96-4/19/97 ROAD WINNING: 6, 2x, last: 4/16/98-9/15/98 ROAD LOSING: 8, 2x, last: 10/3/90-8/22/91 OVERALL WINNING: 9, 5/23/01-7/4/02 OVERALL LOSING: 7, 4/13/79-7/3/79

NOTE: Seattle has won back-to-back season series vs. the Twins after losing four straight season series (2013-16). Minnesota has won 11 of the last 15 season series since 2004.

NEW YORK YANKEES



Yankee Stadium One East 161st Street Bronx, NY 10451 (718) 293-4300

Yankee Stadium Capacity	47,309
Field Dimensions (L-R)	318-408-314
Managing General Partner	Hal Steinbrenner
President	Randy Levine, Esq.
COO & General Counsel	Lonn Trost
Senior VP/General Manager	Brian Cashman
Field Manager	Aaron Boone
Trainers Steve Donohue, Mil	ke Schuk, Tim Lentych
VP, Communications & Media Re	elations Jason Žillo
Director, Baseball Info & Public Con	nmMichael Margolis
Director, Team Travel & Player S	ervices Ben Tuliebitz

Seattle vs. New York All-Time

Home	Road	Totals
13-4	2-14	15-18
20-38	25-30	45-68
29-29	27-32	56-61
21-26	20-24	41-50
1-3	3-3	4-6
3-3	1-2	4-5
1-2	2-4	3-6
1-3	2-1	3-4
0-3	3-0	3-3
0-3	1-2	1-5
1-2	2-1	3-3
1-3	1-2	2-5
1-2	0-3	1-5
92-121	89-118	181-239
	13-4 20-38 29-29 21-26 1-3 3-3 1-2 1-3 0-3 0-3 1-2 1-3 1-2	13-4 2-14 20-38 25-30 29-29 27-32 21-26 20-24 1-3 3-3 3-3 1-2 1-2 2-4 1-3 2-1 0-3 3-0 0-3 1-2 1-2 2-1 1-3 1-2 1-2 2-1 1-3 1-2 1-2 0-3

Last Seattle Sweep

at SEA	at NY
8/26-28/96	5/3-5/02
never	never
	8/26-28/96

^{*}went 3-0 at NYY in '14 (2-game sweep, 1-game sweep due to rainout)

Last New York Sweep

	at SEA	at NY
3-Game:	6/1-3/15	6/19-21/18
4-Game:	8/5-8/99	never

2018 Series Scores Seattle lost series, 1-5

Date	Site	W-L	Scr.	Date	Site	W-L	Scr.
6/19	NYY	L	2-11	9/7	SEA	L	0-4
6/20	NYY	L	5-7	9/8	SEA	L	2-4
6/21	NYY	L	3-4	9/9	SEA	W	3-2

vs. New York

At Kingdome – 62-67 At T-Mobile – 30-54 At Old Yankee Stadium (thru 2008) – 73-98 At Yankee Stadium – 16-20 Total – 181-239

Long Streaks vs. New York

HOME WINNING: 7, 8/19/78-7/11/79
HOME LOSING: 8, 6/8/13-6/3/15
ROAD WINNING: 6, 2x, last: 8/18/01-4/29/03
ROAD LOSING: 10, 2x, last: 9/4/07-7/1/09
OVERALL WINNING: 5, 3x, last: 5/29/95-6/10/95
OVERALL LOSING: 8, 2x, last: 9/4/07-5/25/08

NOTE: Seattle has not won a season series since 2002 (0-12-4 since 2003)...went 3-0 at NYY in 2014.

OAKLAND **ATHLETICS**



Oakland Coliseum 7000 Coliseum Way Oakland, CA 94621 (510) 638-4900

Oakland Coliseum Capacity
Managing Partner/Board Member John Fisher President David Kaval
Executive VP, Baseball Operations Billy Beane
General Manager David Forst
Field ManagerBob Melvin
Trainers Nick Paparesta, Jeff Collins, Brian Schulman
Director, Baseball CommunicationsFernando Alcalá
Manager, Baseball CommunicationsMark Ling
Manager, Baseball Information Mike Selleck
Director, Team TravelMickey Morabito

Seattle vs. Oakland All-Time

V	11		
Year	Home	Road	Totals
1977-79	9-13	6-15	15-28
1980-89	27-34	19-44	46-78
1990-99	29-30	21-41	50-71
2000-09	50-42	40-51	90-93
2010	4-6	2-7	6-13
2011	6-4	4-5	10-9
2012	3-6	4-6	7-12
2013	5-4	6-4	11-8
2014	4-5	6-4	10-9
2015	6-3	7-3	13-6
2016	4-6	8-1	12-7
2017	7-3	5-4	12-7
2018	5-4	5-5	10-9
Total:	159-160	133-190	292-350

Last Seattle Sweep

	at SEA	at OAK
3-Game:	9/1-3/17	9/9-11/16
4-Game:	8/12-15/91	never

Last Oakland Sweep				
	at SEA	at OAK		
3-Game:	4/8-10/16	9/28-30/12		
4-Game:	9/30-10/3/10	9/10-13/92		

2018 Series Scores Seattle won series, 10-9

Date	Site	W-L	Scr.	Date	Site	W-L	Scr.
4/13	SEA	W	7-4	8/13	OAK	L	6-7
4/14	SEA	W	10-8	8/14	OAK	L	2-3
4/15	SEA	L	1-2	8/15	OAK	W	2-0
5/1	SEA	W	6-3	8/30	OAK	W	7-1
5/2	SEA	L	2-3	8/31	OAK	L	5-7
5/3	SEA	W	4-1	9/1	OAK	W	8-7
5/22	OAK	W	3-2	9/2	OAK	L	2-8
5/23	OAK	W	1-0	9/24	SEA	L	3-7
5/24	OAK	L	3-4	9/25	SEA	W	10-8
				9/26	SEA	L	3-9

vs. Oakland

At Kingdome - 64-76 At T-Mobile - 95-84 At Oakland Coliseum - 133-190

Total - 292-350

Long Streaks vs. Oakland

HOME WINNING: 7, 3x, last: 5/3/09-10/1/09 HOME LOSING: 6, 2x, last: 4/7/06-8/6/06 ROAD WINNING: 8, 7/6/07-4/17/08 ROAD LOSING: 16, 8/1/90-5/15/93 OVERALL WINNING: 8, 7/9-9/26/17 OVERALL LOSING: 15, 4/7/06-8/16/06

TAMPA BAY **RAYS**



Tropicana Field One Tropicana Drive St. Petersburg, FL 33705 (727) 825-3242

Tropicana Field CapacityField Dimensions (L-R)	
Principal Owner	Erik Neander Chaim Bloom James Click Kevin Cash Mike Sandoval Dave Haller
Manager, Baseball Communications C Director, Team Travel & Logistics Chris	

Seattle vs. Tampa Bay **All-Time**

Year	Home	Road	Totals
1998-99	6-5	8-4	14-9
2000-09	27-20	22-14	49-34
2010	0-3	2-4	2-7
2011	4-3	0-3	4-6
2012	2-1	2-5	4-6
2013	2-1	1-2	3-3
2014	1-2	3-1	4-3
2015	1-3	3-0	4-3
2016	3-0	1-2	4-2
2017	3-0	2-1	5-1
2018	3-0	3-1	6-1
Total:	52-38	47-37	99-75

Last Seattle Sweep

	at SEA	at TB
3-Game:	6/1-3/18	5/25-27/15
4-Game:	never	never

Last Tampa Bay Sweep

	at SEA	at TB
3-Game:	5/4-6/10	8/19-21/11
4-Game:	never	4/30-5/3/12

2018 Series Scores Seattle won series, 6-1

Date	Site	W-L	Scr.	Date	Site	W-L	Scr.
6/1	SEA	W	4-3	6/7	TB	W	5-4
6/2	SEA	W	3-1	6/8	TB	W	4-3
6/3	SEA	W	21	6/9	TB	L	3-7
				6/10	TB	W	5-4

vs. Tampa Bay

At Kingdome - 4-4 At T-Mobile - 48-34 At Tropicana Field - 47-37 Total - 99-75

Long Streaks vs. Tampa Bay

HOME WINNING: 9 last: 5/9/16-active HOME LOSING: 6, 8/27/03-6/3/05 ROAD WINNING: 6, 6/7/14-5/27/15 ROAD LOSING: 8, 8/19/11-7/20/12 OVERALL WINNING: 8, 6/20/00-6/3/01 OVERALL LOSING: 9. 7/31/11-7/20/12

NOTE: Seattle is 6-4-1 over the last 11 season series since 2008.

TEXAS RANGERS



Globe Life Park in Arlington 1000 Ballpark Way Arlington, TX 76011 (817) 273-5222

Rangers Ballpark in Arlington Capacity48,114 Field Dimensions (L-R)332-400-325
President, Baseball Operations & GMJon Daniels Assistant General ManagersJosh Boyd, Mike Daly and Shiraz Rehman
Field Manager
TrainersMatt Lucero, Jacob Newburn
Executive VP, CommunicationsJohn Blake
Sr. Director, Media Relations Rich Rice
Director of TravelJosh Shelton

Seattle vs. Texas All-Time

Year	Home	Road	Totals
1977-79	8-13	10-12	18-25
1980-89	32-33	33-32	65-65
1990-99	34-27	37-27	71-54
2000-09	55-37	38-56	93-93
2010	3-6	4-6	7-12
2011	3-7	1-8	4-15
2012	5-4	4-6	9-10
2013	3-7	4-5	7-12
2014	4-5	5-5	9-10
2015	6-4	6-3	12-7
2016	5-5	2-7	7-12
2017	5-4	6-4	11-8
2018	6-4	4-5	10-9
Total:	169-156	154-166	323-332

Last Seattle Sweep

	at SEA	at TEX
3-Game:	4/14-16/17	4/27-29/15
4-Game:	9/16-19/96	4/12-15/02

Last Texas Sweep

	at SEA	at TEX
3-Game:	9/19-21/17	8/29-31/16
4-Game:	7/14-17/11	7/23-25/07

2018 Series Scores Seattle won series, 10-9

Date	Site	W-L	Scr.	Date	Site	W-L	Scr.	
4/20	TEX	W	6-2	8/6	TEX	W	4-3	
4/21	TEX	W	9-7	8/7	TEX	L	4-11	
4/22	TEX	L	4-7	8/8	TEX	L	7-11	
5/15	SEA	W	9-8	9/21	TEX	L	3-8	
5/16	SEA	L	1-5	9/22	TEX	W	13-0	
5/28	SEA	W	2-1	9/23	TEX	L	1-6	
5/29	SEA	L	5-9	9/27	SEA	L	0-2	
5/30	SEA	L	6-7	9/28	SEA	W	12-6	
5/31	SEA	W	6-1	9/29	SEA	W	4-1	
				9/30	SEA	W	3-1	

vs. Texas

At Kingdome – 74-73 At T-Mobile – 95-83

At Arlington Stadium (thru 1993) – 57- 56 Rangers Ballpark in Arlington – 97-120

Total - 323-332

Long Streaks vs. Texas

HOME WINNING: 6, 5x, last: 6/2/07-3/31/08 HOME LOSING: 13, 9/19/90-8/8/92 ROAD WINNING: 10, 6/14/94-9/29/95 ROAD LOSING: 8, 2x, last: 6/3/16-6/17/17 OVERALL WINNING: 8, 6/14/94-5/3/95 OVERALL LOSING: 10, 5/27/78-10/1/78

TORONTO BLUE JAYS

Pagara Cantra Canacity



10 206

Rogers Centre 1 Blue Jays Way, Suite 3200 Toronto, Ontario M5V 1J1 (416) 341-1000

Field Dimensions (L-R)3	
Chairman, Toronto Blue JaysEd Vice Chairman, Rogers Communications President & CEO, Toronto Blue Jays Exec. VP, Baseball Operations & GM Field Manager	Phil Lind Mark Shapiro Ross Atkins
TrainersNikki Huffman, Jose Ministral,	Voon Chong
Director, Baseball MediaR	lichard Griffin
Manager, Baseball Media	. Ryan Brown
Director Team Travel A	Aichael Shaw

Seattle vs. Toronto All-Time

Jeattic	, vo. i	Ol Olito All	- 1 111116
Year	Home	Road	Totals
1977-79	10-6	10-6	20-12
1980-89	25-32	20-37	45-69
1990-99	23-32	27-22	50-54
2000-09	23-15	22-28	45-43
2010	1-1	1-2	2-3
2011	3-3	0-3	3-6
2012	3-0	3-3	6-3
2013	1-2	2-1	3-3
2014	3-0	1-3	4-3
2015	2-1	2-1	4-2
2016	1-2	2-1	3-3
2017	1-2	0-4	1-6
2018	1-3	2-1	3-4
Total:	97-99	92-112	189-211

Last Seattle Sweep

	at SEA	at TOR
3-Game:	8/11-13/14	5/11-13/01
4-Game:	never	never

Last Toronto Sweep

	at SEA	at TOR
3-Game:	7/5-7/91	7/19-21/11
4-Game:	never	5/11-14/17

2018 Series Scores Seattle lost series, 3-4

Date	Site	W-L	Scr.	Date	Site	W-L	Scr.
5/8	TOR	W	5-0	8/2	SEA	L	3-7
5/9	TOR	L	2-5	8/3	SEA	L	2-7
5/10	TOR	W	9-3	8/4	SEA	L	1-5
				8/5	SFA	W	6-3

vs. Toronto

At Kingdome – 56-70 At T-Mobile – 41-29

At Exhibition Stadium (thru 6/4/89)- 29-41

At Rogers Centre – 63-71 Total – 189-211

Long Streaks vs. Toronto

HOME WINNING: 5, 2x, last: 8/7/13-7/24/15 HOME LOSING: 5, 6/10/17-8/4/18 ROAD WINNING: 7, 8/16/99-9/5/00 ROAD LOSING: 6, 5/10/85-7/24/85 OVERALL WINNING: 8, 8/16/99-4/16/00 OVERALL LOSING: 9, 5/10/85-7/24/85

NATIONAL LEAGUE

CHICAGO CUBS

(UIII)

Wrigley Field 1060 West Addison Street Chicago, IL 60613 773-404-2827

	Field Capacity nensions (L-R):	
Presider Executive Field Ma	n nt, Baseball Operations re VP & General Manager anager	Theo Epstein Jed Hoyer Joe Maddon
Trainers	PJ Mainville, Nick Frangell	 Matt Johnson

Director, Major League Travel Vijay Tekchandani Seattle vs. Chicago-NL All-Time

Director, Media Relations Peter Chase Assistant Director, Media Relations Jason Carr

Year	Home	Road	Totals
2002	1-2		1-2
2007		1-2	1-2
2010	2-1		2-1
2013	1-2		1-2
2016		1-2	1-2
Total:	4-5	2-4	6-9

Last Seattle Sweep

	at SEA	at CHC
3-Game:	never	never
4-Game:	never	never

Last Chicago-NL Sweep

	at SEA	at CH0
3-Game:	never	never
4-Game:	never	never

2016 Series Scores Seattle lost series, 1-2

Date	Site	W-L	Scr.	Date	Site	W-L	Scr.
7/29	CHC	L	1-12	7/31	CHC	L	6-7
7/30	CHC	W	4-1				

vs. Chicago-NL

At T-Mobile – 4-5 At Wrigley Field – 2-4 Total – 6-9

CINCINNATI REDS



Great American Ball Park 100 Joe Nuxhall Way Cincinnati, OH 45202 (513) 765-7800

Great American Ball Park Capacity	42,271
Field Dimensions (L-R):	328-404-325
CEO	Rob Castellini
President, Baseball Operations	
VP, Baseball Operations & GM	Nick Krall
Field Manager	David Bell
VP, Media Relations	Rob Butcher
Director, Media Relations	Larry Herms
Director, Media Relations/Digital Content .	Jamie Ramsey
Senior Director, Team Travel	Gary Wahoff

Seattle vs. Cincinnati All-Time

Year	Home	Road	Totals
2002		3-0	3-0
2007	2-1		2-1
2010	3-0		3-0
2013		2-1	2-1
2016		3-0	3-0
Total:	5-1	8-1	13-2

Last Seattle Sweep

	at SEA	at CIN
3-Game:	6/18-20/10	5/20-22/16

Last Cincinnati Sweep

at SEA at CIN 3-Game: never never

2016 Series Scores Seattle won series, 3-0

Date	Site	W-L	Scr.	Date	Site	W-L	Scr.
5/20	CIN	W	8-3	5/22	CIN	W	5-4
5/21	CIN	W	4-0				

vs. Cincinnati

At T-Mobile – 5-1 At Great American Ball Park – 8-1 Total – 13-2

INTERLEAGUE RECORD

The Mariners recorded 12 consecutive seasons posting at least a .500 record in Interleague play (between 2000-2011), going 124-92 (.574) during that stretch...Seattle is 209-195 all-time in Interleague play, the 9th-best winning percentage in Interleague Play (.517):

Year	W-L	Pct	Year	W-L	Pct
1997	7-9	.438	2008	9-9	.500
1998	7-9	.438	2009	11-7	.611
1999	7-11	.389	2010	9-9	.500
2000	11-7	.611	2011	9-9	.500
2001	12-6	.667	2012	8-10	.444
2002	11-7	.611	2013	8-12	.400
2003	10-8	.556	2014	9-11	.450
2004	9-9	.500	2015	8-12	.400
2005	10-8	.556	2016	13-7	.650
2006	14-4	.778	2017	12-8	.600
2007	9-9	.500	2018	6-14	.300

NATIONAL LEAGUE

MILWAUKEE BREWERS



Miller Park 1 Brewers Way Milwaukee, WI 53214 (414) 902-4400

Miller Park Capacity	
Chairman & Principal Owner President, Business Operations President, Baseball Operations & GM VP & Assistant GM	Rick Schlesinger David Stearns
Field Manager Trainers Scott Barringer, Dave Year Senior Director, Media Relations Senior Manager, Media Relations Coordinator, Media Relations	Craig Counsell ger, Rafael Freitas Mike Vassallo Ken Spindler Matt Stein
Senior Director, Team Travel	Dan Larrea

Seattle vs. Milwaukee All-Time

Year	Home	Road	Totals
1977-96	61-54	51-61	112-115
2004	-	1-2	1-2
2010		1-2	1-2
2013	1-2		1-2
2016	2-1		2-1
Total:	64-57	53-65	117-122

Last Seattle Sweep

	at SEA	at MIL
2-Game:	4/29-30/85	never
3-Game:	8/26-28/91	9/10-12/93
4-Game:	never	never

Last Milwaukee Sweep

	at SEA	at MIL
2-Game:	9/13-14/77	5/5-6/86
3-Game:	9/8-10/89	5/27-29/94
4-Game:	never	7/2-4/84

2016 Series Scores Seattle won series, 2-1

Date	Site	W-L	Scr.	Date	Site	W-L	Scr.
8/19	SEA	W	7-6	8/21	SEA	L	6-7
8/20	SFA	W	8-2				

vs. Milwaukee

At Kingdome – 61-54 At T-Mobile – 3-3 At County Stadium (thru 2000) – 51-61 At Miller Park – 2-4

Total - 117-122

PITTSBURGH PIRATES



PNC Park 115 Federal Street Pittsburgh, PA 15212 412-321-2827

PNC Park Capacity Field Dimensions (L-R)	
Chairman	
Exec. VP & GM	.Neal Huntington
VP & Assistant GM	Kyle Stark
Assistant GM	Kevan Graves
Field Manager	Clint Hurdle
Trainers Bryan Housand	
Director, Baseball Communications	Jim Trdinich
Director, Media Relations	Dan Hart
Traveling Secretary	Greg Johnson

Seattle vs. Pittsburgh All-Time

Year	Home	Road	Totals	
2004		3-0	3-0	
2007	2-1		2-1	
2013	0-2	1-1	1-3	
2016	1-1	1-1	2-2	
Total:	3-4	5-2	8-6	

Last Seattle Sweep

	at SEA	at PIT
2-Game:	never	never
3-Game:	never	6/18-20/04

Last Pittsburgh Sweep

	at SEA	at PH
2-Game:	6/25-26/13	never
3-Game:	never	never

2016 Series Scores Seattle split series, 2-2

Date	Site	W-L	Scr.	Date	Site	W-L	Scr.
6/28	SEA	W	5-2	7/26	PIT	W	7-4
6/29	SEA	L	1-8	7/27	PIT	L	1-10

vs. Pittsburgh

At T-Mobile - 3-4 At PNC Park - 5-2 Total - 8-6

MARINERS ONLINE PRESS BOX

Media are encouraged to visit www.MarinersMedia.com to gain access to daily game notes, statistics, news clippings, minor league reports and various multimedia files. For username and password access to the site, please contact a member of the Mariners Public Relations staff.



NATIONAL LEAGUE

SAN DIEGO PADRES



Petco Park 100 Park Boulevard San Diego, CA 92101 (619) 795-5000

Petco Park Capacity Field Dimensions (L-R)	
Executive Chairman General Partner Exec. VP & General Manager VP, Assistant GM. Assistant GM. Field Manager TrainersMark Rogow, Kevin Pillifant Director, Communications Sr. Manager, Media Relations & Baseball Ir Manager, Media Relations & Baseball	Peter Seidler A.J. Preller Fred Uhlman, Jr. Josh Stein Andy Green t, Michael Salazar Craig Hughner nfo Darren Feeney
Director, Player & Staff Services	TJ Lasita

Seattle vs. San Diego All-Time

Year	Home	Road	Totals
1997	1-1	0-2	1-3
1998	1-1	1-1	2-2
1999	1-2	1-2	2-4
2000	2-1	1-2	3-3
2001	2-1	2-1	4-2
2002	-	1-2	1-2
2003	1-2	1-2	2-4
2004	1-2	-	1-2
2005	2-1	1-2	3-3
2006	3-0	2-1	5-1
2007	1-2	3-0	4-2
2008	2-1	3-0	5-1
2009	2-1	2-1	4-2
2010	1-2	1-2	2-4
2011	2-1	3-0	5-1
2012	0-3	1-2	1-5
2013	1-1	1-1	2-2
2014	2-0	0-2	2-2
2015	1-1	2-0	3-1
2016	2-0	1-1	3-1
2018	0-2	0-2	0-4
Total:	28-25	27-26	55-51

Last Seattle Sweep

	at SEA	at SD
2-Game:	5/30-31/17	6/30-7/1/15
3-Game	5/10-21/06	5/20-22/11

Last San Diego Sweep

	at SEA	at SD
2-Game:	never	9/11-12/18
3-Game:	6/12-14/12	never

2018 Series Scores Seattle lost series, 0-4

Date	Site	W-L	Scr.	Date	Site	W-L	Scr.
8/28	SD	L	1-2	9/11	SEA	L	1-2
8/29	SD	L	3-8	9/12	SEA	L	4-5

vs. San Diego

At Kingdome – 2-2 At T-Mobile – 26-23 At Qualcomm Stadium (thru 2003) – 7-12 At PETCO Park – 20-14 Total – 55-51

ST. LOUIS CARDINALS



Busch Stadium 700 Clark St. St. Louis, MO 63102 (314) 345-9600

Busch Stadium Capacity	44,494
Field Dimensions (L-R):	336-400-335
,	
Chairman & CEOWillian	m O. DeWitt, Jr.
President	Bill DeWitt III
President, Baseball Operations	John Mozeliak
VP & GM	Michael Girsch
Assistant GMMo	oises Rodriguez
Assistant GM & Director of Scouting	Randy Flores
Field Manager	Mike Shildt
Director, Communications	Brian Bartow
Manager, Baseball Communications	. Michael Whitty
Director, Team Travel	Ernie Moore

Seattle vs. St. Louis All-Time

Year	Home	Road	Totals
2002	2-1		2-1
2004		0-3	0-3
2010		1-2	1-2
2013		1-2	1-2
2016	2-1		2-1
Total:	4-2	2-7	6-9

Last Seattle Sweep

	at SEA	at STL
3-Game:	never	never

Last St. Louis Sweep

	at SEA	at STL
3-Game:	never	7/2-4/04

2016 Series Scores Seattle won series, 2-1

Date	Site	W-L	Scr.	Date	Site	W-L	Scr.
6/24	SEA	W	4-3	6/26	SEA	L	6-11
6/25	SFA	W	5-4				

vs. St. Louis

At T-Mobile – 4-2 At Busch Stadium II (thru 2005) – 0-3 At Busch Stadium III – 2-4 Total – 6-9

MOST CAREER HOME RUNS BY VISITING PLAYERS AT T-MOBILE PARK

R
20
9
7
6
5
4
4
4
3
3

SHARE THE GAME WITH THE NEXT GENERATION

GET INVOLVED AT PLAYBALL.org

















































MARINERS IN COOPERSTOWN



KEN GRIFFEY JR. (24)

POSITION: Center Field

BORN: Nov. 21, 1969 in Donora, PA **BATTED:** Left **THREW:** Left

YEARS WITH MARINERS: 1989-1999, 2009-2010

INDUCTED BASEBALL HALL OF FAME: July 24, 2016 NUMBER RETIRED BY MARINERS: Aug. 6, 2016 INDUCTED MARINERS HALL OF FAME: Aug. 10, 2013

PERSONAL: George Kenneth Griffey Jr....resides in Orlando, FL, with his wife, Melissa and their three children: Trey, Taryn and Tevin...graduated from Moeller High School in Cincinnati, OH, in 1987...the Ken Griffey Jr. Family Foundation supports local, regional and national causes, including the Boys and Girls Clubs of America and the Children's Hospital in Seattle, Orlando, Cincinnati and elsewhere...Griffey has served on the National Board of Directors for the Boys and Girls Clubs of America, and has been honored by a variety of causes for his personal support, including the Make-A-Wish Foundation and the Baseball Assistance Team (BAT)...inducted into Reds Hall of Fame in 2014...was first Mariners player to have his number (24) retired, and club retired it at both the Major and minor league level.

HALL OF FAME VOTING: Elected in 1st year on the ballot with 99.3% of vote (437 of 440) in 2016...at the time, was the highest vote percentage ever (now 2nd).

PLAYING CAREER: Played 22 seasons in the Majors...at the time of his retirement ranked among baseball's all-time leaders in home runs (5th/630), multi-homer games (T7th/55), extra base hits (T6th/1,192), total bases (12th/5,271), RBI (14th/1,836), runs scored (31st/1,662), doubles (36th/524), intentional walks (4th/246) and hits (45th/2,781)...on the all-time HR list (through 2018 season), he trails only Barry Bonds (762), Hank Aaron (755), Babe Ruth (714), Alex Rodriguez (687), Willie Mays (660) and Albert Pujols (633); ranks 3rd amongst left-handed hitters....ranks near the top of every offensive category in the Mariners record book...became only 12th player in Major League history to notch double-digits in home runs 20 times in a career (every year but 2002, 2010)...1 of 29 players to play in at least four decades (1980's, 1990's, 2000's, 2010's)...hit 198 home runs in the Kingdome, including 20 into the third deck in RF, and hit 29 homers at T-Mobile Park...was the youngest member (29) of MLB's All-Century Team in 1999...made 8 appearances in the All-Star Game's Home Run Derby, winning 3 times (1994-Pittsburgh, 1998-Colorado, 1999-Boston)...was the 1992 All-Star Game MVP...led the AL in home runs four times (1994, '97-99)... was the youngest player ever at the time to hit 250 homers (28 years, 308 days), 400 homers (30 years, 141 days) and 450 homers (31 years, 261 days)...one of 6 layers to hit 40 home runs in both leagues...one of 7 to hit 40 homers in consecutive seasons for different teams...one of 3 players with at least 140 RBI in at least 3 consecutive seasons, 1996-98 (also: Babe Ruth, 1926-31; Lou Gehrig, 1930-32)...one of only 4 players to hit 50 homers and win a Gold Glove in the same season (1997, 1998)...recorded 55 multi-homer efforts, including 53 two-homer games and 2 three-homer efforts (5/24/96 vs. the Yankees and 4/25/97 at Toronto)...homered against every ML team except Cincinnati and had hit a longball in every existing ballpark (at time of retirement) and in 44 overall...became the first father-son duo to play in the Majors in 1989 (Ken Sr. was with the Reds) and the first to appear in the same lineup on Aug. 31, 1990 vs. Kansas City (with Seattle)...hit back-to-back home runs with his father on Sept. 14, 1990 at California (off Kirk McCaskill).

AWARDS: AL MVP Award (1997); 13th unanimous selection...MLB Commissioner's Historic Achievement Award (2011)...All-Star Games: 1990-2000 (starter), 2004 (starter), 2007 (starter)...Silver Slugger: 1991, 1993, 1994, 1996-1999...Gold Glove: 1990-1999... Sporting News AL All-Star: 1992, 1995, 1997, 2001...AP MLB All-Star: 1991, 1994, 1996-1999...UPI MLB All-Star: 1991, 1993...AL Player of the Week: 9 times, last: July 5, 1998... AL Player of the Month: twice, last: April, 1997...named the Mariners MVP by the Seattle Chapter of the BBWAA in 1990, 1991, 1993, 1997-1999...voted the Seattle P-I Sports Star of the Year in 1989.

GRIFFEY'S MAJOR LEAGUE/MARINERS TOTALS

YEAR CLUB	AVG	G	AB	R	Н	TB	2B	3B	HR	RBI	SH	SF	HB	BB	S0	SB	CS	SLG	OBP
Mariners Totals	.292	1685	6317 11	13 1	1843	3495	341	30	417	1216	6	60	48	819	1081	167	60	.553	.374
ML Totals	.284	2671	9801 16	62 2	2781	5271	524	38	630	1836	8	102	81	1312	1779	184	69	.538	.370

MARINERS IN COOPERSTOWN



EDGAR MARTINEZ (11)

POSITION: Designated hitter BORN: 1-2-63 in New York, NY BATTED: Right THREW: Right YEARS WITH MARINERS: 1987-2004

INDUCTED BASEBALL HALL OF FAME: July 21, 2019 NUMBER RETIRED BY MARINERS: Aug. 12, 2017 INDUCTED MARINERS HALL OF FAME: June 2, 2007

PERSONAL: Edgar Martinez...resides in Bellevue, WA with wife Holli, son Alexander and daughters Tessa and Jacqueline...graduated from high school in Dorado, PR in 1979... attended American College in Puerto Rico...gives generously to the greater Seattle community through The Martinez Foundation, supports research for curing duchenne muscular dystrophy and juvenile diabetes, supports Seattle Children's Hospital and has worked to help Puerto Rico rebuild following hurricane Maria...was second Mariners player to have his number (11) retired, joining Ken Griffey Jr.

HALL OF FAME VOTING: Elected in 10th year on the ballot with 85.4% of vote (363x425) in 2019...(2010 - 36.2%, 2011 - 32.9%, 2012 - 36.5%, 2013 - 35.9%, 2014 - 25.2%, 2015 - 27.0%, 2016 - 43.4%, 2017 - 58.6%, 2018 - 70.4.0%).

PLAYING CAREER: Retired at the end of the 2004 season after playing his entire 18-year Major League career for the Seattle Mariners...over his career made seven All-Star appearances, (1992, 1995, 1996, 1997, 2000, 2001, 2003), won two batting titles (.343, 1992, .356, 1995), five Silver Slugger Awards (1992, 1995, 1997, 2001, 2003) and five Designated Hitter of the Year Awards (1995, 1997, 1998, 2000, 2001)...after retiring, MLB announced that the Designated Hitter of the Year Award would be renamed the Edgar Martinez Award...is the Mariners all-time leader in doubles (514), walks (1,283) and games played (2,055)...also among the top 10 in several other categories including batting average (.312), hits (2,247), at-bats (7,213), runs (1,219), home runs (309), RBI (1,261), total bases (3,718) and extra-base hits (838)...in October 2004, the City of Seattle renamed a section of S. Atlantic St., which abuts the south side of T-Mobile Park, Edgar Martinez Drive...originally signed by the Mariners as a non-drafted free agent on December 19, 1982; signed by Marty Martinez and Coco LaBoy.

CAREER HIGHLIGHTS:

- 2 American League Batting Titles: 1992 (.343) and 1995 (.356)
- 3 American League On-Base Percentage Titles: 1995 (.479), 1998 (.429), 1999 (.447)
 - 5 Silver Slugger Awards: 1992, 1995, 1997, 2001, 2003
- 5 Designated Hitter of the Year Awards: 1995, 1997, 1998, 2000, 2001
- 6 Top-10 finishes in AL in Slugging Percentage: 1992, 1995, 1996, 1997, 2000, 2001
- 7 All-Star Game Appearances: 1992, 1995, 1996, 1997, 2000, 2001, 2003
- 7 Top-10 finishes in AL in Average: 1990, 1992, 1995, 1996, 1997, 1998, 1999
- 11 Top-10 finishes in AL On-Base Pct: 1990-92, 1995-2001, 2003
- .300+ AVG, .400+ OBP, 300+ HR, 500+ 2B, 1,000+ BB: One of only nine players in Major League history to have collected 300+ HR, 500+ doubles, 1000+ walks, boast an average over .300 and an on-base percentage over .400.
- Roberto Clemente Award: 2004

POSTSEASON EXPERIENCE: Appeared in all 34 of Mariners postseason games...hit *The Double* to clinch the 1995 ALDS...had 7 RBI in Game 4 of 1995 ALDS...his .781 career slugging percentage in LDS games is best ever (min: 50 career plate appearances).

AWARDS: Roberto Clemente Award (2004)...World Sports Humanitarian Hall of Fame (2007)...All-Star Games: 1992, 1995 (starter), 1996, 1997 (starter), 2000, 2001 (starter), 2003 (starter)...Silver Slugger: 1992, 1997, 2001, 2003...AL Designated Hitter of the Year: 1995, 1997, 1998, 2000, 2001...Sporting News AL All-Star: 1995, 1995, 1997, 2001...AP MLB All-Star: 1995, 1998...AL Player of the Week: 6 times, last: May 22, 2000...AL Player of the Month: 5 times, last: May, 2003...named the Mariners MVP by the Seattle Chapter of the BBWAA in 1992 and 1995...voted the Seattle P-I Sports Star of the Year in 1992... Edgar Martinez DH of the Year Award: 1995, 1997, 1998, 2000, 2001.

MARTINEZ'S MAJOR LEAGUE/MARINERS TOTALS

<u>YEAR CLUB</u> <u>AVG</u> <u>G</u> <u>AB</u> <u>R</u> <u>H</u> <u>TB</u> <u>2B</u> <u>3B</u> <u>HR</u> <u>RBI</u> <u>SH</u> <u>SF</u> <u>HB</u> <u>BB</u> <u>SO</u> <u>SB</u> <u>CS</u> <u>SLG</u> <u>OBP</u> <u>SEATTLE</u> - ML Totals .312 2055 7213 1219 2247 3718 514 15 309 1261 10 77 89 1283 1202 49 30 .515 .418

MARINERS IN COOPERSTOWN



DAVE NIEHAUS

POSITION: Voice of the Mariners

BORN: 2-19-35 in Princeton, IN DIED: 11-10-10 in Bellevue, WA

YEARS WITH MARINERS: 1977-2010

INDUCTED BASEBALL HALL OF FAME: July 27, 2008 INDUCTED MARINERS HALL OF FAME: June 2, 2007

PERSONAL: Dave was born and raised in Princeton, Ind., and was a graduate of Indiana University...he and his wife, Marilyn, had three children: Andy, Matt and Greta and six grandchildren, Zach, Steven, Madeline, Alexa,

Audrey and Spencer.

HALL OF FAME: In 2008, Niehaus received the Ford C. Frick Award and was included into the broadcasters wing of the National Baseball Hall of Fame. He became the 32nd recipient of the award and was honored during Hall of Fame Weekend 2008. Niehaus was the top vote-getter in the fan balloting for the 2005 Ford C. Frick Award and was also nominated by national vote of the fans for the 2003, 2004, 2006, 2007 and 2008 awards.

BROADCASTING CAREER: Niehaus broadcast Mariners baseball from the club's inception in 1977 through the 2010 season. During his 33 seasons behind the microphone for the Mariners, the "Voice of the Mariners" missed only 101 games, including 21 in 1996 (17 due to medical reasons). From 1977 through the 2010 season, he witnessed 5,284 of the 5.385 games played by the Mariners. He was recognized as one of the best and most exciting broadcasters in the game. He received the 2008 Seattle P-I Publisher's Award. In 2007, Niehaus served as the Grand Marshall in the Seafair Parade. In 2004, he was named Washington State Broadcaster of the Year by the Washington State Association of Broadcasters. Niehaus was also inducted into the Puget Sound Sports Hall of Fame. The Washington Council of the Blind gave him the 2004 One World Award. Niehaus threw out the Ceremonial First Pitch for the Inaugural Game at T-Mobile Park (July 15, 1999). He was named one of Seattle Times' Top 10 Most Influential People of the Century and named the Entertainer of the Century by a local radio station. In 1997, Niehaus was honored by the Washington State House of Representatives for his "contributions to the quality of life in the Pacific Northwest." He was elected Sportscaster of the Year for the state of Washington in 1995,1996 and 1997 by his contemporaries in the National Sportscasters and Sportswriters Association. Niehaus was elected to the Washington State Hall of Fame in 2004. His expressions like "My Oh My" and "It will fly away" (for home runs) were synonymous with Mariners baseball throughout the Northwest. When he was inducted on May 7, 2000, he joined Mariner first baseman Alvin Davis as the first two members of the the Mariners Hall of Fame. He began his career with Armed Forces radio and TV service, calling the action for Dodgers games before moving to New York to handle Yankees baseball as well as basketball and hockey. After leaving the Armed Forces Network, he returned to Los Angeles to broadcast the Dodgers, Rams and Lakers. From 1969-76, he teamed with Dick Enberg and Don Drysdale to call the action for Angels. Dave also broadcast UCLA football and basketball (1973-76).

HALL OF FAMERS WITH MARINERS CONNECTIONS

Ken Griffey Jr., Edgar Martinez and Ford C. Frick Award Winner **Dave Niehaus** are the Hall of Famers with the Seattle Mariners as their primary team...see full list below:

CLASS 2019 2016 2008	HALL OF FAMER Edgar Martinez Ken Griffey Jr. Dave Niehaus*	YEARS IN SEATTLE 1987-2004 1989-1999, 2009-2010 1977-2010					
2015	Randy Johnson	1989-1998					
2011	Pat Gillick (General Manager)	2000-2003					
2009	Rickey Henderson	2000					
2008	Goose Gossage	1994					
2008	Dick Williams (Manager)	1986-1988					
2004	Paul Molitor (Coach)	2004					
2001	Bill Mazeroski (Coach)	1979-80					
1991	Gaylord Perry	1982-1983					
*Ford C. Frick Award winner (presented to a broadcaster for "major contributions to baseball").							



NATIONAL BASEBALL HALL OF FAME AND MUSEUM

25 Main Street, Cooperstown, New York 13326 Phone: (607) 547-7200

Public Relations: (607) 547-0215
E-mail address: info@baseballhall.org
Website: baseballhall.org

Summer Hours: Memorial Day Weekend - Labor Day Weekend: 9 a.m. to 9 p.m.

Regular Hours: 9 a.m. to 5 p.m.

Holiday Closings: Thanksgiving Day, Christmas Day, and New Year's Day.

DIRECTORY: Jane Forbes Clark (Chairman), Joe Morgan (Vice Chairman), Jeff Idelson (President), Jeff Jones (Senior Vice President of Finance and Administration), Sean Gahagan (Vice President, Retail Merchandising & Licensing), Erik Strohl (Vice President, Exhibitions and Collections), Ken Meifert (Vice President, Sponsorship & Development)

RESEARCH AND LIBRARY CONTACTS: Jim Gates (Librarian)

PR CONTACTS: Jon Shestakofsky (Vice President, Communications & Education) and Craig Muder (Comm. Director)

HALL OF FAME WEEKEND 2019: July 19-22

Class of 2019: Harold Baines, Roy Halladay, Edgar Martinez, Mike Mussina, Mariano Rivera and Lee Smith Awards: Sat. July 20, 4:30 p.m. ET Induction: Sun. July 21, 1:30 p.m. ET, Clark Sports Center

MARINERS IN THE HALL OF FAME

2019 electee Edgar Martinez becomes the second Mariners player with a Mariners logo on his Hall of Fame plaque, following Ken Griffey Jr. in 2016. A total of seven players, one manager and one former executive who have been in the Mariners organization have earned enshrinement into the National Baseball Hall of Fame, including 2015 electee Randy Johnson, Goose Gossage, Rickey Henderson, Bill Mazeroski, Gaylord Perry, manager Dick Williams, general manager Pat Gillick, Griffey and Martinez. For more information on Seattle Mariners in the Hall of Fame, visit the "Hall of Famers" team pages at www.baseballhall.org.



Jersey and ball used by Felix Hernandez during his Aug. 15, 2012 perfect game.

NOTABLE MARINERS ARTIFACTS IN COOPERSTOWN

- Jersey worn by Robinson Cano on July 11 when he was named the 2017 All-Star Game MVP.
- Bat used by Robinson Cano on Aug. 4, 2017 when he recorded his 500th career double.
- Batting helmet worn by Robinson Cano for his 30th double of the season on Aug. 25, 2015 and his 2,000th career hit on Sept. 23, 2015.
- Cap worn by Hisashi Iwakuma during his no-hitter on Aug. 12, 2015.
- Jersey worn by Felix Hernandez and a game ball from Hernandez's Aug. 15, 2012 perfect game against the Rays.
- Jersey worn by Ichiro Suzuki to collect his 200th hit of season on Sept. 13, 2009, giving him nine straight 200-hit seasons, breaking Hall of Famer Willie Keeler's consecutive 200-hit seasons record.
- Spikes worn by Ichiro Suzuki on July 29,2008 to record the 3,000th hit of his combined Japanese and Major League careers.
- Bat, batting gloves, spikes, wrist bands, elbow guard & sunglasses from Ichiro Suzuki's 262nd and final hit of the 2004 season; his total surpassed Hall of Famer George Sisler's 1920 mark of 257 hits.
- Bat used by Ichiro Suzuki in 2001, when he won the ROY and MVP Awards.
- Ball from Randy Johnson's 19-strikeout game, June 24, 1997, setting an A.L. lefty record.
- · Bat used by Ken Griffey Jr. during his record-tying streak of eight home runs in eight games from July 20-28, 1993.

A LOOK AHEAD TO 2020

Ballots for the 2020 Hall of Fame/BBWAA election will be distributed following the 2019 season with results from the voting scheduled to be announced in January 2020. A partial list of first-year candidates for election includes: Derek Jeter, Paul Konerko, Cliff Lee and Alfonso Soriano. Historical information on past BBWAA elections and the election process can be accessed at www.baseballhall.org or by contacting the Hall of Fame Communications department.


CONNECT TO COOPERSTOWN

- For up-to-the-minute news from Cooperstown, visit at <u>www.baseballhall.org</u>. Stay up-to-date on all the activity at the
 Hall of Fame's official site and through social networking on Facebook, Instagram, Twitter and YouTube.
- If you would like to receive interesting stories and timely news items direct from the Hall of Fame and get the inside track on the latest happenings in Cooperstown, sign up for *Inside Pitch*. There's no cost to receive our weekly electronic newsletter in your e-mail box at home or work and it's easy to enroll: Just log on to www.baseballhall.org/media/museum-facts.
- If you have an interest in receiving Around The Horn, the Hall's monthly media newsletter, please send an e-mail to info@baseballhall.org. Be sure to include your name, name of organization and e-mail address. Or visit www.baseballhall.org/media-info.

RESEARCH ASSISTANCE

The Hall of Fame is pleased to provide assistance in baseball research and members of the media are encouraged to utilize this valuable baseball resource whenever necessary by calling the Public Relations department at (607) 547-0215, or the Library Reference desk at (607) 547-0330.

MARINERS HALL OF FAME



ALVIN DAVIS

POSITION: First baseman BORN: 9-9-1960 in Riverside. CA BATTED: Left THREW: Right **MARINERS PLAYER: 1984-91**

INDUCTED INTO MARINERS HALL OF FAME: 1997

CAREER HIGHLIGHTS:

The inaugural member of the Mariners Hall of Fame... "Mr. Mariner"... played eight of nine Major League seasons with Seattle...1984 AL

Rookie of the Year...in '84, ranked 2nd in the AL with 97 walks and 4th with 116 RBI...1984 AL All-Star...finished 12th in '84 AL MVP voting...ranks among the Mariners all-time top-10 leaders in every major offensive category.

DAVIS' PLAYING RECORD

	AVG	G	AB	R	Н	TB	2B	3B	HR	RBI	SH	SF	HB	BB	S0	SB	CS	SLG	OBP
Mariners Totals	.281	1166	4136	563	1163	1875	212	10	160	667	2	54	28	672	549	7	16	.453	.381
ML Totals	.280	1206	4240	568	1189	1909	220	10	160	683	2	55	28	685	558	7	16	.450	.380



JAY BUHNER POSITION: Outfielder

BORN: 8-13-1964 in Louisville, KY **BATTED: Right THREW: Right** MARINERS PLAYER: 1988-2001

INDUCTED INTO MARINERS HALL OF FAME: 2004

CAREER HIGHLIGHTS:

A force on the field, a leader in the clubhouse and a positive presence in the community... "Bone"... 1996 AL All-Star and Gold Glove Award

recipient...belted 40 home runs and drove in 100 runs from 1995-97...finished top-20 in AL Most Valuable Player voting from 1995-97, including a 5th-place finish in '95...14 seasons in Seattle...among all-time club leaders, is 3rd in home runs and RBI, as well as several other top-10 rankings.

BUHNER's PLAYING RECORD

	AVG	G	AB	R	Н	TB	2B	3B	HR	RBI	SH	SF	HB	BB	S0	SB	CS	SLG	OBP
Mariners Totals	.255	1440	4922	789	1255	2445	231	19	307	951	12	53	53	788 1	1375	6	24	.497	.360
ML Totals	.254	1472	5013	797	1273	2474	233	19	310	965	12	54	56	792 1	1406	6	24	.494	.359



RANDY JOHNSON

POSITION: Left-Handed Pitcher BORN: 9-10-1963 in Walnut Creek. CA **BATTED:** Right **THREW:** Left **MARINERS PLAYER: 1989-98**

INDUCTED INTO MARINERS HALL OF FAME: 2012

INDUCTED INTO NATIONAL BASEBALL HALL OF FAME: 2015

CAREER HIGHLIGHTS:

Earned 130 of 303 career wins with Seattle... "The Big Unit"...played 10 of 22 big league seasons in Seattle...10-time All-Star, 5 with


Seattle...5 Cy Young Awards, 1 in Seattle... his 4,875 career strikeouts are 2nd-most in baseball history...tossed the first no-hitter in Mariners club history on June 2, 1990 vs. the Tigers...recorded the 17th perfect game ever on May 18, 2004 at Atlanta (with Arizona)...2015 National Baseball Hall of Fame inductee.

JOHNSON'S PLAYING RECORD

YEAR	W-L	ERA	G	GS	CG	SH0	SV	IP	н	R	ER	HR	HB	BB	S0	WP	BK
Mariners Totals	130-74	3.42	274	266	51	19	2	1838.1	1414	782	698	160	89	884	2162	66	17
ML Totals	303-166	3.29	618	603	100	37	2	4135.1	3346	1703	1513	411	190	1497	4875	109	33

MARINERS HALL OF FAME

The Mariners Hall of Fame has nine inductees: Alvin Davis, Jay Buhner, Ken Griffey Jr., Randy Johnson, Edgar Martinez, Jamie Moyer, Dave Niehaus, Lou Piniella and Dan Wilson. For bios on Griffey. Martinez and Niehaus. see pages 292-294.



DAN WILSON

POSITION: Catcher

BORN: 3-25-1969 in Arlington Heights, IL

BATTED: Right THREW: Right MARINERS PLAYER: 1994-2005

INDUCTED INTO MARINERS HALL OF FAME: 2012

CAREER HIGHLIGHTS:

Leader on the field, in the clubhouse and in the community... "Dan the Man"...played 12 of 14 Major League seasons in Seattle...one of nine

players to collect at least 1,000 career hits with the Mariners...1996 American League All-Star...his .995 career fielding percentage is among top marks all-time by a catcher... belted a pair of inside-the-park home runs, including a grand slam...appeared on every Mariners playoff team.

WILSON'S PLAYING RECORD

	AVG	G	AB	R	Н	TB	2B	3B	HR	RBI	SH	SF	HB	BB	S0	SB	CS	SLG	OBP
Mariners Totals	.262	1251	4085	433	1071	1568	207	13	88	508	85	38	24	268	739	23	14	.384	.309
ML Totals	.262	1299	4186	441	1097	1598	211	13	88	519	87	39	24	280	763	23	14	.382	.309



LOU PINIELLA

POSITION: Manager

BORN: 8-28-1943 in Tampa, FL MARINERS MANAGER: 1993-2002

INDUCTED INTO MARINERS HALL OF FAME: 2014

CAREER HIGHLIGHTS:

Skippered 23 big league seasons, 10 in Seattle...ranks 16th all-time with 1,835 career managerial wins, 840 in Seattle...led the Mariners to

116 wins in 2001, an American League record and tied with the 1906 Cubs for the most wins in baseball history...was at the helm for 7 postseason appearances – 4 with the Mariners...3-time Manager of the Year, including 2 with the Mariners.



JAMIE MOYER

POSITION: Left-Handed Pitcher BORN: 11-18-1962 in Sellersville, PA BATTED: Left THREW: Left MARINERS PLAYER: 1996-2006

INDUCTED INTO MARINERS HALL OF FAME: 2015

CAREER HIGHLIGHTS:

Spent 11 years of a 25-year Major League career with the Mariners...

pitched, 3rd in strikeouts... American League All-Star in 2003...is the only two-time 20-game winner in club history...started the Inaugural Game at T-Mobile Park in 1999... in 2003, was honored for his community service with the Roberto Clemente Award, the Hutch Award and the Lou Gehrig Award.

MOYER'S PLAYING RECORD

YEAR	W-L	ERA	G	GS	CG	SH0	SV	IP	Н	R	ER	HR	НВ	BB	S0	WP	BK
Mariners Totals	145-87	3.97	324	323	20	6	0	2093.0	2100	995	924	261	79	524	1239	25	3
ML Totals	269-209	4.25	696	638	33	10	0	4074.0	4231	2076	1926	522	146	1155	2441	57	12



Guidelines for Selection to the Mariners Hall of Fame

The Mariners Hall of Fame was established in 1997 to honor the great players and other individuals who make positive contributions to the history of the Mariners franchise.

- I. Eligible Candidates To be eligible for consideration, uniformed personnel (player, manager or coach) should meet the following requirements:
 - A. Active in a Mariners' uniform for at least five seasons;
 - **B.** Ceased to be active in the Major Leagues at least two seasons preceding the selection, but may be otherwise connected with baseball.

To be eligible for consideration, non-uniformed personnel should meet the following requirements:

- A. Full-time employee of the Mariners for at least five seasons.
- **B.** Made significant contributions to Mariners baseball and the franchise, either on or off the field.
- II. Method of Selection The Mariners governing board, the Board of Directors of Baseball of Seattle, Inc., makes the selections for the Mariners Hall of Fame. Such selections may be made at the initiative of the Board, or at the recommendation of the Chief Executive Officer and the President of the Mariners, the Mariners front office, Mariners players, members of the media or the fans.
- III. Criteria for Selection The primary criterion for inclusion in the Mariners Hall of Fame for players shall be the on-field impact a player had while in a Mariners' uniform. The measure of a player's impact shall primarily be the statistical record created by the player.

The Mariners will consider other factors, such as:

- Statistical impact on the field while in a non-Mariners uniform, whether before or after his tenure with the Mariners;
- A player's positive impact on the Northwest community outside the game of baseball; and
- A player's positive impact in enhancing the image of the Seattle Mariners or Major League Baseball.
- IV. Time of Selection The Board will consider recommendations of eligible candidates at least once each year, typically at its annual business meeting each fall. There may be more than one selection in a given year, and there may be no selection at all.
- V. Retirement of Uniform Number The Mariners plan to retire uniform numbers only very selectively and subject to substantially higher expectations than those applied to the Mariners Hall of Fame. To be eligible to have one's number retired, in addition to the criteria outlined above, the former Mariners should have either a) been elected to the National Baseball Hall of Fame and been in a Mariners uniform for at least five years, or b) come close to such election and spent his entire career or a substantial portion of his career with the Mariners. Eligibility shall not commence until after the former player has been voted on once for the National Baseball Hall of Fame, which for all practical purposes means six years after retirement. In this regard, the Mariners will take into consideration the policy of other American League clubs in retiring uniform numbers. This determination will also be made by the Board.
- VI. Amendments The Seattle Mariners reserve the right to alter and amend these guidelines at any time.



ROOTSPORTS.COM









MARINERS YEAR-BY-YEAR

1977-2018

					7-2010		
YEAR	PLACE	W	L	PCT	GB	CLUB	MANAGER
1977	6th	64	98	.395	38	KC	Darrell Johnson
1978	7th	56	104	.350	35	KC	Darrell Johnson
1979	6th	67	95	.414	21	CAL	Darrell Johnson
1980	7th	59	103	.364	38	KC	Darrell Johnson (39-65)
1300	<i>1</i> UI	39	103	.304	30	NO	, ,
1004 4.1	OH	04	00	000	445	0.41/	Maury Wills (Aug. 4, 20-38)
1981-1st	6th	21	36	.368	14.5	OAK	Maury Wills (6-18)
							Rene Lachemann (May 6, 15-18)
-2nd	5th	23	29	.442	6.5	KC	Rene Lachemann
1982	4th	76	86	.469	17	CAL	Rene Lachemann
1983	7th	60	102	.370	39	CHI	Rene Lachemann (26-47)
							Del Crandall (June 25, 34-55)
1984	5th	74	88	.457	10	KC	Del Crandall (59-76)
							Chuck Cottier (Sept. 1, 15-12)
1985	6th	74	88	.457	17	KC	Chuck Cottier
1986	7th	67	95	.414	25	CAL	Chuck Cottier (9-19)
1000	7 (11	01	00		20	OnL	Marty Martinez (May 8, 0-1)
							Dick Williams (May 9, 58-75)
1007	411-	70	0.4	404	7	MAINI	
1987	4th	78	84	.481	7	MIN	Dick Williams
1988	7th	68	93	.422	35.5	OAK	Dick Williams (23-33)
							Jim Snyder (June 6, 45-60)
1989	6th	73	89	.451	26	OAK	Jim Lefebvre
1990	5th	77	85	.475	26	OAK	Jim Lefebvre
1991	5th	83	79	.512	12	MIN	Jim Lefebvre
1992	7th	64	98	.395	32	OAK	Bill Plummer
1993	4th	82	80	.506	12	CHI	Lou Piniella
1994	3rd	49	63	.438	2	TEX	Lou Piniella
1995	1st	79	66	.545	+1	CAL	Lou Piniella
1996	2nd	85	76	.528	4.5	TEX	Lou Piniella
1997	1st	90	72	.556	+6	ANA	Lou Piniella
1998	3rd	76	85	.472	11.5	TEX	Lou Piniella
1999	3rd	79	83	.488	16	TEX	Lou Piniella
	2nd#	91					
2000			71	.562	.5	0AK	Lou Piniella
2001	1st	116	46	.716	+14	OAK	Lou Piniella
2002	3rd	93	69	.574	10	OAK	Lou Piniella
2003	3rd	93	69	.574	3	OAK	Bob Melvin
2004	4th	63	99	.389	29	ANA	Bob Melvin
2005	4th	69	93	.426	26	LAA	Mike Hargrove
2006	4th	78	84	.481	15	OAK	Mike Hargrove
2007	2nd	88	74	.543	6	LAA	Mike Hargrove (45-33)
							John McLaren (July 2, 43-41)
2008	4th	61	101	.377	39	LAA	John McLaren (25-47)
							Jim Riggleman (June 19, 36-54)
2009	3rd	85	77	.525	12	LAA	Don Wakamatsu
2010	4th	61	101	.377	29	TEX	Don Wakamatsu (42-70)
2010	401	01	101	.311	23	ILA	
2011	411-	67	0.5	44.4	00	TEV	Daren Brown (Aug. 9, 19-31)
2011	4th	67	95	.414	29	TEX	Eric Wedge
2012	4th	75	87	.463	19	OAK	Eric Wedge
2013	4th	71	91	.438	25	OAK	Eric Wedge
2014	3rd	87	75	.537	11	LAA	Lloyd McClendon
2015	4th	76	86	.469	12	TEX	Lloyd McClendon
2016	2nd	86	76	.531	9	TEX	Scott Servais
2017	3rd	78	84	.481	23	HOU	Scott Servais
2018	3rd	89	73	.549	14	HOU	Scott Servais

MAR	INERS RE	CORD B	Y DECAD	E
	W	L	Т	Pct
1970s:	187	297	0	.386
1980s:	673	893	2	.430
1990s:	764	787	0	.493
2000s:	837	783	0	.517
2010s	690	768	0	.473

MARINERS 42 SEASON BATTING TOTALS

			1 /1114		U T/	2 01			וטו		1110	IOIA	LU		
YEAR	AVG	G	AB	R	Н	2B	3B	HR	RBI	BB	S0	SB-CS	GIDP	LOB	SH0
1977	.256	162	5460	624	1398	218	33	133	589	426	769	110-67	114	1081	9
1978	.248	160	5358	614	1327	229	37	97	571	522	702	123-47	112	1097	15
1979	.269	162	5544	711	1490	250	52	132	676	515	725	126-52	*158	1145	7
1980	.248	*163	5489	610	1359	211	35	104	564	483	727	116-62	136	1095	*14
1981	.251	110	3780	426	950	148	13	89	406	329	553	100-50	70	759	9
1982	.254	162	5626	651	1431	259	33	130	614	456	806	131- 82	113	1079	6
1983	.240	162	5336	558	1280	247	31	111	536	460	840	144-80	113	1034	*15
1984	.258	162	5546	682	1429	244	34	129	635	519	871	116-62	100	1184	9
1985	.261	162	5521	719	1410	277	38	171	686	564	*942	94-34	147	1143	8
1986	.253	162	5498	718	1392	243	41	158	681	572	*1148	93-76	125	1104	13
1987	.272	162	5508	760	1499	282	*48	161	717	500	863	174 -73	132	1081	9
1988	.257	161	5436	664	1397	271	27	148	617	461	787	95-61	135	1044	14
1989 1990	.257 .259	162 162	5512 5474	694 640	1417 1419	237 251	29 26	134	653	489 596	838	81-55 105-51	109	1113 1227	9 15
1990	.259	162	5494	702	1419	268	26 29	107 126	610 665	588	749 811	97-44	140 139	1150	10
1992	.263	162	5564	679	1466	278	29	149	638	474	841	100-55	148	1120	14
1993	.260	162	5494	734	1429	272	24	161	681	624	901	91-68	132	1200	9
1994	.269	112	3883	569	1045	211	18	153	549	372	652	48-21	87	784	3
1995	.276	*145	4996	796	1377	276	20	182	767	549	871	110-41	109	1033	2
1996	.287	161	5668	*993	1625	*343	19	245	*954	670	1052	90-39	121	1238	3
1997	.280	162	5614	*925	1574	312	21	*264	*890	626	1110	89-40	126	1148	4
1998	.276	161	5628	859	1553	321	28	*234	822	558	1081	115-39	107	1189	6
1999	.269	162	5572	859	1499	263	21	*244	825	610	1095	130-45	114	1147	9
2000	.269	162	5497	907	1481	300	26	198	869	*775	1073	122-56	129	1247	5
2001	*.288	162	5680	*927	*1637	310	38	169	*881	614	989	* 174 -42	112	*1257	4
2002	.275	162	5569	814	1531	285	31	152	771	629	1003	137-58	123	1239	7
2003	.271	162	5561	795	1509	290	33	139	759	586	989	108-37	130	1202	10
2004	.270	162	5722	698	1544	276	20	136	658	492	1058	110-42	131	1241	12
2005	.256	162	5507	699	1408	289	34	130	657	466	986	102-47	115	1076	5
2006	.272	162	5670	756	1540	266	42	172	703	404	974	106-37	117	1110	15
2007	.287	162	5684	794	1629	284	22	153	754	389	861	81-30	*154	1128	7
2008	.265	162	5643	671	1498	285	20	124	631	417	890	90-32	137	1151	12
2009	.258	162	5543	640	1430	280	19	160	613	421	1093	89-33	124	1109	10
2010	.236	162	5409	513	1274	227	16	101	485	459	1184	142-39	110	1116	15
2011	.233	162	5421	556	1263	253	22	109	534	435	1280	125-40	82	1083	16
2012	.234	162	5494	619	1285	241	27	149	584	466	1259	104-35	72	1052	12
2013	.237	162	5558	624	1318	249	17	188	597	529	1353	49-23	122	1131	11
2014	.244	162	5450	634	1328	247	32	136	600	396	1232	96-42	112	1008	19
2015	.249	162	5544	656	1379	262	22	198	624	478	1336	69-45	123	1080	10
2016	.259	162	5583	768	1446	251	17	223	735	506	1288	56-28	138	1099	6
2017	.259	162	5551	750	1436	281	17	200	714	487	1267	89-35	131	1084	11
2018	.254	162	5513	677	1402	256	32	176	644	430	1221	79-37	128	1084	7
Totals	.260	6681	228600	29685	59504	11043	1168	6575	28159	21342	41070	4406-1983	5121	46701	406

Bold = Club Record * League Leader

SEATTLE MARINERS LOGOS AND COLORS THROUGH THE YEARS



1977-1980 Mariner blue trident forming a capital "M"



1981-1986 Stylized Mariner blue trident, "M" shape bordered in gold on a star background bordered in blue



1987-1992 "M's" bordered in gold on a baseball background



"Nautical
"Nautical
Compass Rose"
in metallic silver
& Northwest
green with
baseball middle,
surrounded by
reversed type
"Seattle Mariners"

OFFICIAL TEAM COLORS

1977-1992: Mariner Blue, Gold & White

1993-2014: Navy Blue, Metallic Silver & Northwest Green

2015-current: Navy Blue, Metallic Silver, NW Green, Mariners Yellow, Cream

MARINERS 42 SEASON PITCHING TOTALS

VEAD		FDA			0110	-01/			AD	41/0		ED	IID.	un			wn
YEAR	W-L	ERA	G	CG	SH0	SV	IP	Н	AB	AVG	R	ER	HR	НВ	BB	S0	WP
1977	64-98	4.83	162	18	1	31	1433.0	1508	5551	.272	*855	*769	*194	*61	578	785	51
1978	56-* 104	4.69	160	28	4	20	1419.0	*1540	5498	.280	*834	*739	*155	*41	567	630	31
1979	67-95	4.58	162	37	7	26	1438.0	1567	5575	.281	820	731	165	33	571	736	43
1980	59-*103-1	4.38	*163	31	7	26		*1565	5639	.278	793	709	*159	27	540	703	31
1981	44-65-1	4.23	110	10	. 5	23	*997.0	*1039	3830	.264	*521	*469	76	16	360	478	40
1982	76-86	3.88	162	23	11	39	*1476.1	1431	5584	.256	712	636	173	25	547	1002	57
1983	60-*102	4.12	162	25	9	39	1418.1	1455	5425	.268	740	649	145	40	544	910	49
1984	74-88	4.31	162	26	4	35	1442.0	1497	5542	.270	774	690	138	40	*619	972	47
1985	74-88	4.68	162	23	6	30	1432.0	1456	5496	.265	818	744	154	41	*637	868	61
1986	67-*95	4.65	162	33	5	27	1439.2	*1590	5626	.283	835	744	171	49	585	944	46
1987	78-84	4.49	162	39	10	33	1430.2	1503	5533	.272	801	713	199	28	497	919	47
1988	68-93	4.15	161	28	11	28	1428.0	1385	5408	.256	744	659	144	36	558	981	50
1989	73-89	4.00	162	15	10	44	1438.0	1422	5480	.259	728	639	114	42	560	897	47
1990	77-85	3.69	162	21	7	41	1443.1	1319	5420	.243	680	592	120	41	606	1064	69
1991	83-79	3.79	162	10	13	48	1464.1	1387	5486	.253	674	616	136	47	628	1003	*82
1992	64-*98	4.55	162	21	9	30	1445.0	1467	5519	.266	*799	730	129	60	*661	894	61
1993	82-80	4.20	162	22	10	41	1453.2	1421	5483	.259	731	678	135	66	605	1083	57
1994	49-63	4.99	112	13	7	21	984.0	1051	3836	.274	616	546	109	28	486	763	41
1995	79-66	4.50	*145	9	8	39	1289.1	1343	5013	.268	708	644	149	47	591	1068	50
1996	85-76	5.21	161	4	4	34	1431.2	1562	5596	.279	895	829	216	60	605	1000	37
1997	90-72	4.78	162	9	8	38	1447.2	1500	5595	.267	833	769	192	66	598	1207	57
1998	76-85	4.93	161	17	7	31	1424.1	1530	5596	.273	855	781	196	60	528	1156	61
1999	79-83	5.24	162	7	6	40	1433.2	1613	5627	.287	905	834	191	71	684	980	63
2000	91-71	4.49	162	4	10	44	1441.2	1442	5503	.262	780	720	167	38	634	998	43
2001	* 116 -46	3.54	162	8	*14	56	*1465.0	1293	5490	.236	627	576	160	64	465	1051	40
2002	93-69	4.07	162	8	12	43	1445.1	1422	5540	.257	699	654	178	49	441	1063	42
2003	93-69	3.76	162	8 7	15 7	38 28	1441.0	1340	5427	.247	637	602	173	54	466	1001	35
2004	63-99	4.76	162				1459.1	1498	5650	.265	823	772	212	72	575	1036	45
2005	69-93	4.49	162	6	7	39	1427.7	1483	5529	.268	751	712	179	57	496	892	36
2006	78-84	4.60	162	6	6	47	1446.2	1500	5611	.267	792	739	183	53	560	1067	47
2007	88-74	4.73	162	6	12	43	1434.1	1578	5606	.281	813	754	147	62	546	1020	59
2008	61-101	4.73	162	4	4	36	1435.1	1544	5587	.276	811	754	161	53	626	1016	60
2009	85-77	*3.87	162	4	10	49	1452.2	1359	5496	.247	692	625	172	43	534	1043	61
2010	61-101	3.93	162	11	10	38	1438.0	1402	5506	.255	698	628	157	40	452	973	73
2011	67-95	3.90	162	12	10	39	1433.0	1369	5455	.251	675	621	145	51	436	1088	68
2012	75-87	3.76	162	8	11	43	1456.2	1359	5484	.248	651	608	166	49	449	1166	61
2013	71-91	4.31	162	4	14	43	1465.0	1467	5658	.259	754	702	174	42	478	1297	74
2014	87-75	*3.17	162	2	9	51	1452.0	1240	5389	*.230	554	512	137	52	463	1317	80
2015	76-86	4.16	162	6	12	45	1463.0	1430	5590	.256	726	677	181	70	491	1283	72
2016	86-76	4.00	162	2	8	49	1457.0	1410	5573	.253	707	647	213	55	460	1318	52
2017	78-84	4.46	162	1	9	39	1440.1	1399	5502	.254	772	713	237	53	490	1244	73
2018	89-73	4.13	162	3	12	*60	1448.2	1396	5545	.252	711	664	195	72	400	1328	57
	3151-3528-2	4.32	6681	579		1594	59569.2	60082		.263	31344	28589	6897	2054	22617	42244	2245

Bold = Club Record * League Leader

MARINERS LONGEST WINNING & LOSING STREAKS Winning Streaks: Losing Streaks: 15 May 23-June 8, 2001 17July 6-26, 2011 10 April 8-17, 2002 14 Sept. 2-18, 1992 10 Sept. 12-21, 1996 12 Sept. 11-22, 2008 9 May 27-June 5, 2003 12 Aug. 16-28, 1989 9 April 19-28, 2001 12July 26-Aug. 6, 1980 8 June 25-July 3, 2018 11 Aug. 10-20, 2006 8 Sept. 7-14, 2016 11 April 13-26, 1979 8July 12-23, 2013 10 Aug. 20-30, 1981 10June 7-17, 1978 8 Aug. 14-22, 2012 8 June 23-July 1, 2007 9 6 times; last Aug. 8-25, 2007 8May 9-17, 2001 8 Sept. 12-20, 2000 8 April 11-18, 1996 8 April 15-23, 1991 8June 20-29, 1985

MARINERS 42 SEASON FIELDING TOTALS

YEAR	PCT	G	P0	Α	E	TC	DP	TP	PB	YEA	R	PCT	G	P0	Α	E	TC	DP	TP	PB
1977	.976	162	4299	1807	147	6253	162	1	13	200	0 .	.984	162	4325	1629	99	6053	176	0	8
1978	.978	160	4258	1882	141	6281	174	0	6	200		.986	162	*4395	1534	*83	6012	137	0	6
1979	.978	162	4314	1879	140	6333	170	0	7	200		.985	162	4336	1515	88	5939	134	0	7
1980	.977	*163	4372	1929	149	6450	189	1	13	200		.989	162	4323	1450	*65	5838	159	0	12
1981	.979	110	*2992	1285	91	4368	122	1	9	200		.983	162	4378	1473	103	5954	140	0	11
1982	.978	162	*4429	1773	139	6341	158	0	10	200		.986	162	4283	1575	*86	5944	144	0	14
1983	.978	162	4255	1858	136	6249	159	0	16	200		.985	162	4340	1630	88	6058	150	0	16
1984	.979	162	4326	1700	128	6154	141	0	17	200	7.	.985	162	4303	1656	90	6049	167	0	8
1985	.980	162	4296	1836	122	6254	154	0	22	200	Β.	.984	162	4306	1654	99	6059	160	0	14
1986	.975	162	4319	1837	156	*6312	*191	*2	17 *4	200	9.	.982	162	4358	1525	105	5988	150	0	16
1987 1988	.980 .980	162 161	4292 4284	1756 1612	122 123	6170 6019	150 168	0	16	201	ο.	.981	162	4314	1657	110	6081	145	1	16
1989	.977	162	4314	1777	143	6234	168	0	10	201	1.	.982	162	4299	1623	108	6030	152	0	11
1990	.979	162	4330	1730	130	6190	152	0	18	201	2.	.988	162	4370	1570	72	6012	155	0	20
1991	.983	162	4393	1783	110	6286	*187	*2	24	201	3.	.986	162	4395	1645	88	6128	149	0	11
1992	.982	162	4335	1763	112	6210	170	1	9	201	4 *.	.986	162	4356	1608	82	6046	139	0	11
1993	*.985	162	4361	1726	*90	6177	173	0	13	201	5.	.985	162	4389	1685	94	6168	155	1	10
1994	.977	112	2952	1167	95	4214	102	0	8	201	ŝ.	.985	162	4371	1575	89	6035	158	0	11
1995	.980	145	3868	1357	104	5329	108	1	13	201		982	162	4321	1422	103	5846	147	0	15
1996	.981	161	4295	1540	110	5945	155	0	8 * 3	201		.985	162	4346	1486	88	5920	152	1	13
1997 1998	.979 .979	162	4343 4273	1572	126 125	6041 5969	143 139	0	11		_	.982		178709			252052	6474	12	505
1998	.981	161 162	4273	1571 1689	113	6103	182	0	8	Tota	15 .	.902	1 000	176709	00/00	4093	202002	04/4	12	505
1999	.901	102	4301	1009	113	0103	102	U	0											

MARINERS OPENING	DAY RE	CORD BOOK
Overall25-17	Most Openi	ng Day Starts (by Position):
Home / Road 17-10 / 8-7	Pitcher	Félix Hernández - 11
T-Mobile Park6-4	С	Dan Wilson - 10
Kingdome11-6	1B	John Olerud - 5
Day / Night 4-7 / 21-10		Alvin Davis - 5
By Opponent:	2B	Harold Reynolds - 6
Boston0-1		Bret Boone, Robinson Canó, Julio Cruz - 5
Cleveland1-2	3B	Kyle Seager - 6
Chicago (AL)1-2		Adrián Beltré, Edgar Martinez - 5
Detroit1-0	SS	Alex Rodriguez - 5
Houston0-1		Yuniesky Betancourt, Omar Vizquel - 4
Los Angeles Angels5-6	LF	Raul Ibañez - 4
Minnesota4-0	CF	Ken Griffey Jr11
New York (AL)2-0 Oakland	RF	Jay Buhner - 9
Texas		Ichiro Suzuki - 9
Toronto	DH	Edgar Martinez - 10
By Day:	Consecutive	e Opening Day Starts (Position Players):
Sunday1-0	11	Ken Griffey Jr. (1989-99)
Monday10-9	10	Edgar Martinez (1995-2004)
Tuesday6-6	9	Jay Buhner (1991-99)
Wednesday5-1	9	Dan Wilson (1994-2002)
Thursday2-1	8	Ichiro Suzuki (2001-08)
Friday1-0		
Extra Innings4-1		e Opening Day Starts (Pitcher):
Shortest Game	10	Félix Hernández (2009-current)
Longest Game (9 inn.)	5	Randy Johnson (1992-96)
Longest Game (Ex. inn)4:07 (1996, 12 inn.)		
Consecutive Wins		
Consecutive Losses 3 - 3x (2002-04)		
Consecutive Openers at Home 8 (1995-2002)		
Consecutive Openers on Road (2009-2014)		

YEAR-BY-YEAR PITCHING LEADERS

YEAR	WINS	ERA (162 IP)	INNINGS	GAMES	STRIKEOUTS	SAVES
1977	Abbott, 12-13	Montague, 4.29	Abbott, 204	Romo, 58	Romo, 105	Romo, 16
1978	Romo, 11-7	Mitchell, 4.23	Mitchell, 168	Romo, 56	McLaughlin, 87	Romo, 10
1979	Parrott, 14-12	Parrott, 3.77	Parrott, 229	Rawley, 48	Parrott, 127	McLaughlin, 14
1980	Abbott, 12-12	Bannister, 3.47	Bannister, 218	Heaverlo, 60	Bannister, 155	Rawley, 13
1981	Bannister, 9-9	Abbott, 3.95	Abbott, 130	Rawley, 48	Bannister, 85	Rawley, 8
1982	Bannister, 12-13	Beattie, 3.34	Bannister, 247.0	Vande Berg, 78*	Bannister, 209*	Caudill, 26
	Caudill, 12-9			•		
1983	Young, 11-15	Young, 3.27	Young, 203.2	Vande Berg, 68	Beattie, 132	Caudill, 26
1984	Langston, 17-10	Langston, 3.40	Langston, 225.0	Stanton, 54	Langston, 204*	Stanton, 8
1985	Moore, 17-10	Moore, 3.46	Moore, 247.0	Vande Berg, 76	Moore, 155	Nunez, 16
1986	Langston, 12-14	Moore, 4.30	Moore, 266.0	Young, 65	Langston, 245*	Young, 13
1987	Langston, 19-13	Langston, 3.84	Langston, 272.0	Wilkinson, 56	Langston, 262*	Nunez, 12
1988	Langston, 15-11	Langston, 3.34	Langston, 261.1	Jackson, 62	Langston, 235	Schooler, 15
1989	Bankhead, 14-6	Bankhead, 3.34	Bankhead, 210.1	Schooler, 67	Bankhead,140	Schooler, 33
1990	Hanson, 18-9	Hanson, 3.24	Hanson, 236.0	Jackson, 63	Hanson, 211	Schooler, 30
1991	Holman, 13-14	Krueger, 3.60	Johnson, 201.1	Jackson, 72	Johnson, 228	Swift, 17
1001	Johnson, 13-10	radogoi, o.oo	0011110011, 201.1	odordon, 72	0011110011, 220	Ownt, 17
1992	Fleming, 17-10	Fleming, 3.39	Fleming, 228.1	Nelson, 66	Johnson, 241*	Schooler, 13
1993	Johnson, 19-8	Johnson, 3.24	Johnson, 255.1	Nelson, 71	Johnson, 308*	Charlton, 18
1994	Johnson, 13-6	Johnson, 3.19	Johnson, 172.0	Ayala, 46	Johnson, 204*	Ayala, 18
1995	Johnson, 18-2	Johnson, 2.48*	Johnson, 214.1	Ayala, 63	Johnson, 294*	Ayala, 19
1996	Hitchcock, 13-9	Hitchcock, 5.35	Hitchcock, 196.2	Jackson, 73	Hitchcock, 132	Charlton, 20
1997	Johnson, 20-4	Johnson, 2.28	Fassero, 234.1	Ayala, Charlton, 71	Johnson, 291	Charlton, 14
1998	Moyer, 15-9	Moyer, 3.53	Moyer, 234.1	Timlin, 70	Johnson, 213	Timlin, 19
1999	Garcia, 17-8	Moyer, 3.87	Moyer 228.0	Mesa, 68	Garcia, 170	Mesa, 33
2000	Sele, 17-10	Abbott, 4.22	Sele, 211.2	Rhodes, 72	Sele, 137	Sasaki, 37
2000	Moyer, 20-6	Garcia, 3.05*	Garcia, 238.2*	Rhodes, 71	Garcia, 163	Sasaki, 45
2001	Garcia, 16-10	Pineiro, 3.24	Moyer, 230.2	Rhodes, 66	Garcia, 181	Sasaki, 37
2002	Moyer, 21-7					
2003		Moyer, 3.27	Moyer, 215.0	Rhodes, 67	Pineiro, 151	Hasegawa, 16 Guardado, 18
2004	Villone, 8-6	Franklin, 4.90	Moyer, 202.0 Moyer, 200.0	Hasegawa, 68 Putz, 64	Moyer, 125	
2005	Moyer, 13-7	Moyer, 4.28			Pineiro, 107	Guardado, 36
	Hernández, 12-14	Meche, 4.48	Hernández, 191.0	Putz, Sherrill, 72	Hernández, 176	Putz, 36
2007	Batista, 16-11	Hernández, 3.92	Washburn, 193.2	Sherrill, 73	Hernández, 165	Putz, 40
2008	Hernández, 9-11	Hernández, 3.45	Hernández, 200.2	Green, 72	Hernández, 175	Putz, 15
2009	Hernández, 19-5*	Hernández, 2.49	Hernández, 238.2	Lowe, 75	Hernández, 217	Aardsma, 38
2010	Hernández, 13-12	Hernández, 2.27*	Hernández, 249.2*	League, 70	Hernández, 232	Aardsma, 31
2011	Hernández, 14-14	Hernández, 3.47	Hernández, 233.2	League, 65	Hernández, 222	League, 37
2012	Vargas, 14-11	Hernández, 3.06	Hernández, 232.0	Wilhelmsen, 73	Hernández, 223	Wilhelmsen, 29
2013	lwakuma, 14-6	lwakuma, 2.66	lwakuma, 219.2	Furbush, 71	Hernández, 216	Wilhelmsen, 24
2014	Hernández, 15-6	Hernández, 2.14	Hernández, 236.0	Rodney, 69	Hernández, 248	Rodney, 48
	lwakuma, 15-9					
2015	Hernández, 18-9	Hernández, 3.53	Hernández, 201.2	Smith, 70	Hernández, 191	Rodney, 16
2016	lwakuma, 16-12	lwakuma, 4.12	lwakuma, 199.0	Cishek, 62	lwakuma, 147	Cishek, 25
2017	Paxton, 12-5	No qualifiers	Miranda, 160.0	Vincent, 69	Paxton, 156	Díaz, 34
2018	Gonzales, 13-9	LeBlanc, 3.72	Leake, 185.2	Díaz, 73	Paxton, 208	Díaz, 57*
* Leag	ue Leader					

Innings	Pitcher	Dates
34.0	Mark Langston	Sept. 14-29, 1988
31.0	Randy Johnson	May 23-June 13, 1997
29.0	Randy Johnson	May 20-June 10, 1994
28.2	Shigetoshi Hasegawa	June 1-Aug. 22, 2003 (relief)
25.0	Hisashi Iwakuma	Sept. 13, 2013-May 3, 2014
24.0	Félix Hernández	July 8-26, 2013
24.0	Tom Wilhelmsen	May 25-July 20, 2012 (relief)
24.0	Edwin Nunez	June 8-July 12, 1988 (relief)
24.0	Jamie Moyer	June 16-July 6, 2002
23.2	Hisashi Iwakuma	May 26-June 10, 2013
23.0	James Paxton	April 5-20, 2017
23.0	Freddy Garcia	Sept. 4-18, 2001
23.0	Mike Moore	June 24-July 4, 1988
22.2	Charlie Furbush	May 15-June 30, 2012 (relief)
22.1	Erik Hanson	April 24-May 3, 1993
22.0	Félix Hernández	April 17-May 4, 2009
22.0	Bill Swift	July 26-Aug. 11, 1990
22.0	J.J. Putz	June 4-July 20, 2007
21.0	Chris Bosio	April 18-June 1, 1993
21.0	Mark Langston	June 23-July 6, 1984

YEAR-BY-YEAR BATTING LEADERS

VEAD	DATTING AND (FOO DA)	HOME BUNG	1 DAI IIII	JITO	DOUBLEO
YEAR 1977	Stanton, .275	HOME RUNS Stanton, 27	RBI Meyer, Stanton, 90	HITS Meyer, 159	R. Jones, Stein, 26
1978	Roberts, .301	Roberts, 22	Roberts, 92	Reynolds, 160	Bochte, 25
1979	Bochte, .316	Horton, 29	Horton, 106	Horton, 180	Bochte, 38
1980	Bochte, .300	Paciorek, 15	Bochte, 78	Bochte, 156	Bochte, 34
1981	Paciorek, .326	Zisk, 16	Paciorek, 66	Paciorek, 132	Paciorek, 28
1982 1983	Bochte, .297 D. Henderson, Putnam, .269	Zisk, 21 Putnam, 19	Cowens, 78 Putnam, 67	Bochte, Cowens, 151 D. Henderson, 136	Cowens, 39 S. Henderson, 32
1984	Perconte, .294	Davis, 27	Davis, 116	Perconte, 180	Cowens, Davis, 34
1985	P. Bradley, .300	G. Thomas, 32	P. Bradley, 88	P. Bradley, 192	P. Bradley, Davis, Presley, 33
1986	P. Bradley, .310	Presley, 27	Presley, 107	P. Bradley, Presley, 163	Presley, 33
1987	P. Bradley, .297	Davis, 29	Davis, 100	P. Bradley, 179	P. Bradley, 38
1988 1989	Davis, .295 Davis, .305	Balboni, 21 Leonard, 24	Davis, 69 Davis, 95	Reynolds, 169 Reynolds, 184	Quinones, 30 Davis, 30
1990	E. Martinez, .302	Griffey Jr., 22	Griffey Jr., 80	Griffey Jr., 179	Reynolds, 36
1991	Griffey Jr., .327	Buhner, 27	Griffey Jr., 100	Griffey Jr., 179	Griffey Jr., 42
1992	E. Martinez, .343*	Griffey Jr., 27	Griffey Jr., 103	E. Martinez, 181	E. Martinez, 46
1993 1994	Griffey Jr., .309	Griffey Jr., 45	Griffey Jr., 109	Griffey Jr., 180	Griffey Jr., 38
1995	Griffey Jr., .323 E. Martinez, .356*	Griffey Jr., 40* Buhner, 40	Griffey Jr., 90 Buhner, 121	Griffey Jr., 140 E. Martinez, 182	Griffey Jr., 24 E. Martinez. 52*
1996	Rodriguez, .358*	Griffey Jr., 49	Griffey Jr., 140	Rodriguez, 215	Rodriguez, 54*
1997	E. Martinez, .330	Griffey Jr., 56*	Griffey Jr., 147*	Griffey Jr., 185	Cora, Rodriguez, 40
1998	E. Martinez, .322	Griffey Jr., 56*	Griffey Jr., 146	Rodriguez, 213*	E. Martinez, 46
1999 2000	E. Martinez, .337	Griffey Jr., 48*	Griffey Jr., 134 E. Martinez, 145*	Griffey Jr., 173 E. Martinez, 180	E. Martinez, 35 Olerud, 45
2001	E. Martinez, .324 Ichiro, .350*	Rodriguez, 41 Boone, 37	Boone, 141*	Ichiro, 242*	E. Martinez, 40
2002	Ichiro, .321	Cameron, 25	Boone, 107	Ichiro, 208	Olerud, 39
2003	Ichiro, .312	Boone, 35	Boone, 117	Ichiro, 212	Winn, 37
2004	Ichiro, .372*	Boone, 24	Boone, 83	Ichiro, 262*	Winn, 34
2005 2006	Ichiro, .303	Sexson, 39	Sexson, 121	Ichiro, 206	Beltre, Sexson, 36
2006	Ichiro, .322 Ichiro, .351	Sexson, 34 Beltre, 26	lbañez, 123 lbañez, 105	Ichiro, 222* Ichiro, 238*	Sexson, 40 Beltre, 41
2008	Ichiro, .310	Beltre, 25	lbañez, 110	Ichiro, 213*	lbañez, 43
2009	Ichiro, .352	Branyan, 31	Lopez, 96	Ichiro, 225*	Lopez, 42
2010	Ichiro, .315	Branyan, 15	Gutierrez, 64	Ichiro, 214*	Ichiro, 30
2011 2012	Ichiro, .272	Olivo, 19	Olivo, 62	Ichiro, 184	Smoak, 24 Seager, 35
2012	Montero, .260 Morales, .277	Seager, 20 Ibañez, 29	Seager, 86 Morales, 80	Seager, 154 Morales, 167	Morales, 34
2014	Canó, .314	Seager, 25	Seager, 96	Canó, 187	Canó, 37
2015	Cruz, .302	Cruz, 44	Cruz, 93	Canó, 179	Seager, 37
2016	Canó, .298	Cruz, 43	Cruz, 105	Canó, 195	Seager, 36
2017 2018	Segura, .300 Segura, .304	Cruz, 39 Cruz, 37	Cruz, 119* Cruz, 97	Canó, 166 Segura, 178	Canó, Seager, 33 Haniger, 38
	= '	,		-	rianigor, 50
YEAR 1977	TRIPLES R. Jones, 8	RUNS R. Jones, 85	WALKS Braun, 80	STOLEN BASES Collins, 25	
1978	Reynolds, Roberts, 7	Roberts, 78	J. Cruz, 69	J. Cruz, 59	
1979	R. Jones, 9	R. Jones,109	R. Jones, 85	J. Cruz, 49	
1980 1981	Meyer, Milbourne, 6 J. Cruz, Simpson, 3	J. Cruz, 66 J. Cruz, 57	Bochte, 72 Bochte, 47	J. Cruz, 45 J. Cruz, 43	
1982	Cowens, 8	J. Cruz, 83	Bochte, 67	J. Cruz, 46	
1983	D. Henderson, 5	Putnam, 58	S. Henderson, 44	J. Cruz, 33	
1984	Owen, 8	Perconte, 93	Davis, 97	Perconte, 29	
1985	P. Bradley, 8	P. Bradley, 100	Davis, 90	Perconte, 31	
1986 1987	Owen, Tartabull, 6 P. Bradley, 10	P. Bradley, 88 P. Bradley, 101	Phelps, 88 P. Bradley, 88	Reynolds, 30 Reynolds, 60*	
1988	Reynolds, 11	Brantley, 76	Davis, 95	Reynolds, 35	
1989	Reynolds, 9	Reynolds, 87	Davis, 101	Reynolds, 25	
1990	Griffey Jr., 7	Reynolds, 100	Davis, 85	Reynolds, 31	
1991 1992	Reynolds, 6 Griffey Jr., Vizquel, 4	E. Martinez, 98 E. Martinez, 100	E. Martinez, 84 Buhner, 71	Reynolds, 28 Cotto, 23	
1993	Felder, 5	Griffey Jr., 113	Buhner, 100	Amaral, 19	
1994	Buhner, Griffey Jr., 4	Griffey Jr., 94	Buhner, 66	Griffey Jr., 11	
1995	T. Martinez, Wilson, 3	E. Martinez, 121*	E. Martinez, 116	Amaral, 21	
1996 1997	Cora, 6 Cora, 4	Rodriguez, 141* Griffey Jr., 125*	E. Martinez, 123 Buhner, E. Martinez, 119	Amaral, 25	
1997	Cora, 4 Cora, 6	Rodriguez, 123	E. Martinez, 106	Rodriguez, 29 Rodriguez, 46	
1999	Hunter, 6	Griffey Jr., 123	E. Martinez, 97	Hunter, 44*	
2000	Javier, 5	Rodriguez, 134	Olerud, 102	R. Henderson, 31	
2001	McLemore, 9	Ichiro, 127	Olerud, 94	Ichiro, 56*	
2002 2003	Ichiro, 8 Ichiro, 8	Ichiro, 111 Boone, Ichiro, 111	Olerud, 98 Olerud, 84	Cameron, Ichiro, 31 Ichiro, 34	
2003	Winn, 6	Ichiro, 101	E. Martinez, 58	Ichiro, 36	
2005	Ichiro, 12	Ichiro, 111	Sexson, 89	Ichiro, 33	
2006	Ichiro, 9	Ichiro, 110	Ibañez, 65	Ichiro, 45	
2007 2008	Ichiro, 7 Ichiro, 7	ICHIFO, 111	Vidro, 63 Ibañez, 64	Ichiro, 37 Ichiro, 43	
2008	Ichiro, 4	Ichiro, 111 Ichiro, 103 Ichiro, 88	Griffey Jr., 63	Ichiro, 43 Ichiro, 26	
2010	Ichiro, Gutierrez, 3	Ichiro, 74	Figgins, 74	Ichiro, Figgins, 42	
2011	Ackley, 7	Ichiro, 80	Smoak, 55	Ichiro, 40	
2012 2013	Ichiro, 5 Miller, 6	Ackley, 84 Seager, 79	Ackley, 59 Seager, 68	Saunders, 21 Saunders, 13	
2013	Jones, 5	Canó, 77	Canó, 61	Jones, 27	
2015	Smith, 5	Cruz, 90	Cruz, 59	Jackson, 15	
2016	Aoki, 4	Canó, 107	Seager, 69	Martin, 24	
2017	Gamel, 5	Cruz, 91	Cruz, 70	Dyson, 28	
2018	Gordon, 8 ue Leader	Segura, 91	Haniger, 70	Gordon, 30	
Ledy	uo Loudoi				

MARINERS RECORD MONTH-BY-MONTH (1977-2018)

Year	March/April	May	June	July	Aug.	Sept.	Oct.	Total
1977	8-16	13-14	13-15	12-16	6-22	10-14	2-1	64-98
1978	8-18	9-15	10-18	9-18	13-13	7-21	0-1	56-104
1979	8-15	10-18	16-12	11-18	12-16	10-16	_	67-95
1980	11-10	12-14	9-18	7-19	8-21	12-16	0-5	59-103
1981	5-14	12-16	4-6	_	8-13	13-15	2-1	44-65
1982	11-12	14-14	15-10	12-14	10-19	14-14	0-3	76-86
1983	8-16	12-14	8-20	12-14	11-18	9-18	0-2	60-102
1984	12-11	11-16	14-15	12-16	10-18	15-12	_	74-88
1985	9-12	11-14	16-11	12-16	11-17	14-13	1-5	74-88
1986	7-14	11-17	14-15	13-12	13-16	9-17	0-4	67-95
1987	12-11	14-12	13-14	10-16	12-17	13-14	4-0	78-84
1988	10-14	12-15	8-19	10-16	14-16	13-12	1-1	68-93
1989	11-15	14-13	12-14	13-12	9-20	13-15	1-0	73-89
1990	8-12	15-14	16-12	15-12	10-18	12-15	1-2	77-85
1991	10-11	15-12	14-13	15-12	13-15	12-15	4-1	83-79
1992	10-11	11-17	10-18	11-17	13-14	6-20	3-1	64-98
1993	11-11	14-15	13-14	13-13	14-13	15-13	2-1	82-80
1994	10-13	11-16	12-15	7-18	9-1	_	_	49-63
1995	3-1	16-12	11-17	13-14	16-13	19-8	1-1	79-66
1996	16-10	12-14	14-12	16-12	12-17	15-11	_	85-76
1997	16-11	11-16	20-7	13-13	15-15	15-10	_	90-72
1998	12-15	14-14	8-20	14-11	14-14	14-11	_	76-85
1999	11-12	15-12	13-14	11-15	16-13	12-15	1-2	79-83
2000	13-10	13-14	19-8	16-12	11-17	18-10	1-0	91-71
2001	20-5	20-7	18-9	18-9	20-9	15-6	5-1	116-46
2002	18-8	16-11	17-11	15-12	13-15	14-12	_	93-69
2003	17-10	19-8	17-10	13-14	14-15	13-12	_	93-69
2004	8-15	11-16	12-14	8-19	12-16	11-17	1-2	63-99
2005	12-12	9-18	12-14	12-15	11-17	13-15	0-2	69-93
2006	11-15	12-17	18-8	11-13	11-17	14-14	1-0	78-84
2007	10-10	16-14	18-9	14-14	15-13	15-14	_	88-74
2008	13-15	8-20	10-16	10-16	12-16	8-18	_	61-101
2009	13-9	11-18	15-10	14-13	15-14	14-12	3-1	85-77
2010	11-12	8-19	14-13	6-22	13-14	9-18	0-3	61-101
2011	13-15	15-11	11-16	6-20	13-15	9-18	_	67-95
2012	11-13	12-17	11-16	15-11	15-12	9-17	2-1	75-87
2013	12-17	12-14	11-16	15-10	12-16	9-18	_	71-91
2014	11-14	16-14	18-10	11-14	17-10	14-13	_	87-75
2015	10-12	14-14	11-16	12-15	14-14	14-13	1-2	76-86
2016	13-10	17-11	10-18	12-12	16-14	18-9	0-2	86-76
2017	11-15	14-14	15-12	14-12	12-15	12-15	0-1	78-84
2018	16-11	18-11	19-9	10-13	12-16	14-13		89-73
Totals	470-513	550-602	559-564	493-590	527-634	515-579	37-46	3151-3528

THE LAST TIME IT HAPPENED MARINERS

NO-HITTER (Individual): James Paxton, May 8, 2018 at TOR (5-0)

NO-HITTER (Team): K. Millwood (6.0), C. Furbush (0.2), S. Pryor (0.1), L. Luetge (0.1), B. League (0.2), T. Wilhelmsen (1.0), June 8, 2012 vs. LAD ONE-HITTER (Individual): Taijuan Walker, July 31, 2015 at MIN (6-1)

ONE-HITTER (Team): Félix Hernández (6.0 IP, 1 H) & Mike Montgomery (2.0 IP), April 4, 2016 at TEX (2-3 loss)

TWO-HITTER (Individual): Aaron Harang, June 11, 2013 vs. HOU (4-0)

TWO-HITTER (Team): Marco Gonzales (7.0 IP), Alex Colomé (1.0 IP) & Edwin Díaz (1.0 IP), July 11, 2018 at LAA (3-0)

THREE CONSECUTIVE SHUTOUTS (Individual): Randy Johnson, 1994, May 25 at OAK (1-0), May 30 at Min. (12-0) & June 4 vs. Tor. (2-0)

CONSECUTIVE SHUTOUTS (Team): April 29-30, 2016 vs. KC (1-0 & 6-0)

BACK-TO-BACK HOME RUNS: Nelson Cruz & Denard Span, Sept. 5, 2018 vs. BAL (5th inning off Andrew Cashner)

BACK-TO-BACK HOME RUNS: Miguel Olivo, Jose Lopez & Hiram Bocachica, Aug. 27, 2004 vs. KC (5th inning off Zach Greinke)

GRAND SLAM HOME RUN: Daniel Vogelbach, Sept. 17, 2018 at HOU (8th inning off Héctor Rondón)

INSIDE-THE-PARK HOME RUN (Home): Adrian Beltre, July 23, 2006 vs. BOS (8th inning off Mike Timlin)

INSIDE-THE-PARK HOME RUN (Road): Willie Bloomquist, June 15, 2007 at HOU (6th inning off Wandy Rodriguez) LEAD-OFF HOME RUN (Home): Norichika Aoki, May 28, 2016 vs. MIN (off Phil Hughes)

LEAD-OFF HOME RUN (Road): Mitch Haniger, Aug. 25, 2018 at ARI (off Robbie Ray)

PINCH-HIT HOME RUN: Chris Herrmann, Sept. 25, 2018 vs. OAK (11th inning of Emilio Pagán)

THREE HOME RUNS (Game): Jose Lopez, Sept. 22, 2010 at TOR (1 off K. Drabek, 1 off B. Tallet, 1 off S. Camp)

FOUR HOME RUNS (Game): Mike Cameron, May 2, 2002 at CWS (1 off Rauch, 3 off Parque)

PINCH-HIT GRAND SLAM: Daniel Vogelbach, Sept. 17, 2018 at HOU (8th inning off Héctor Rondón)

FIVE HITS (Game): Dee Gordon, May 1, 2018 vs. OAK

SIX HITS (Game): Raul Ibañez, September 22, 2004 at ANA

BASES LOADED TRIPLE: Ketel Marte, May 13, 2016 vs. LAA (6th inning off Jose Alvarez)

STEAL OF HOME: Dustin Ackley, May 20, 2012 at COL (1st inning)
HITTING FOR THE CYCLE: Adrián Beltré, Sept. 1, 2008 at TEX
TWO HITS, SAME INNING: Ben Gamel, May 6, 2017 vs. TEX (7th inning)

MARINERS WON-LOST BREAKDOWN (1977-2018)

	at	on	vs.	vs.	vs.	vs.	before	after	
Year	Home	Road	AL East	AL Cent.	AL West	NL	ASB	ASB	Total
1977	29-52	35-46	24-48	_	40-50	_	41-54	23-44	64-98
1978	32-49	24-55	25-45	_	31-59	_	30-58	26-46	56-104
1979	36-45	31-50	33-51	_	34-44	_	40-54	27-41	67-95
1980	36-45	23-58	29-55	_	30-48	_	35-45	24-58	59-103
1981	20-37	24-28	18-33	_	26-32	_	21-36	23-29	44-65
1982	42-39	34-47	36-48	_	40-38	_	45-41	31-45	76-86
1983	30-51	30-51	33-51	_	27-51	_	30-51	30-51	60-102
1984	42-39	32-49	37-47	_	37-41	_	40-48	34-40	74-88
1985	42-41	32-47	38-46	_	36-42	_	42-45	32-43	74-88
1986	41-41	26-54	35-49		32-46		39-51	28-44	67-95
1987	40-41	38-43	40-44	_	38-40	_	45-43	33-41	78-84
1988	37-44	31-49	37-47	_	31-46	_	34-53	34-40	68-93
1989	40-41	33-48	41-43	_	32-46	_	42-44	31-45	73-89
1990	38-43	39-42	40-44	_	37-41	_	43-41	34-44	77-85
1991	45-36	38-43	48-36		35-43		40-42	43-37	83-79
1992	38-43	26-55	33-51	_	31-47	_	36-53	28-45	64-98
1993	46-35	36-45	44-40		38-40	_	44-44	38-36	82-80
1994	22-22	27-41	18-31	12-25	19-7	_	37-50	12-13	49-63
1995	46-27	33-39	29-26	28-23	22-17	_	34-35	45-31	79-66
1996	43-38	42-38	31-30	31-30	23-16		46-39	39-37	85-76
1997	45-36	45-36	30-25	32-23	21-15	7-9	49-38	41-34	90-72
1998	42-39	34-46	22-33	32-22	15-21	7-9	37-51	39-34	76-85
1999	43-38^	36-45	24-27	31-25	17-20	7-11	42-45	37-38	79-83
2000	47-34	44-37	35-17	26-28	19-19	11-7	51-35	40-36	91-71
2001	57-24	59-22	33-12	31-10	40-18	12-6	63-24	53-22	116-46
2002	48-33	45-36	25-20	23-18	34-24	11-7	55-33	38-36	93-69
2003	50-31	43-38	18-23	32-13	33-25	10-8	58-35	35-34	93-69
2004	38-44	25-55	13-30	19-24	22-36	9-9	32-54	31-45	63-99
2005	39-42	30-51	17-25	21-26	21-34	10-8	39-48	30-45	69-93
2006	44-37	34-47	25-19	20-23	19-38	14-4	43-46	35-38	78-84
2007	49-33	39-41	25-19	23-20	31-26	9-9	49-36	39-38	88-74
2008	35-46	26-55	15-29	15-28	22-35	9-9	37-58	24-43	61-101
2009	48-33	37-44	21-19	22-25	31-26	11-7	46-42	39-35	85-77
2010	35-46	26-55	17-26	18-26	17-40	9-9	35-53	26-48	61-101
2011	39-45	28-50	17-26	20-24	21-36	9-9	43-48	24-47	67-95
2012	40-41	35-46	18-28	25-16	24-33	8-10	36-51	39-36	75-87
2013	36-45	35-46	14-18	13-21	36-40	8-12	43-52	28-39	71-91
2014	41-40	46-35	18-15	19-14	41-35	9-11	51-44	36-31	87-75
2015	36-45	40-41	15-17	14-20	39-37	8-12	41-48	35-38	76-86
2016	44-37	42-39	19-13	16-18	38-38	13-7	45-44	41-32	86-76
2017	40-41	38-43	13-19	18-16	35-41	12-8 6 14	43-47	35-37	78-84
2018 Totale	45-36 1686-1655	44-37 1465-1873	19-15 1122-1340	23-9 564-527	41-35 1256-1466	6-14 209-195	58-39 1760-1898	31-34 1391-1630	89-73
Totals	1000-1000	1400-1873	1122-1340	304-327	1230-1400	209-190	1700-1898	1991-1030	3131-3328

Bold = .500 or better record ^ 23-19 in T-Mobile Park

THE LAST TIME IT HAPPENED OPPONENTS

NO-HITTER: Philip Humber, May 21, 2012 vs. CWS (4-0 win) -- Perfect Game

NO-HITTER (Team): Mark Langston (7.0 IP) & Mike Witt (2.0 IP), April 11, 1990 at CAL (0-1 loss)

ONE-HITTER (Individual): Dylan Bundy, Aug. 29, 2017 at BAL (0-4 loss)

ONE-HITTER (Team): Jose Quintana (8.0 IP) and David Robertson (2.0 IP), May 19, 2017 vs. CWS (1-2 loss)

TWO-HITTER (Individual): Henderson Alvarez (9.0 IP), April 19, 2014 at MIA (0-7 loss)

TWO-HITTER (Team): Dylan Covey (8.1 IP) & Joakim Soria (0.2 IP), July 21, 2018 vs. CWS (0-5 loss)

CONSECUTIVE SHUTOUTS (Team): May 26-27, 2017 at BOS (0-3 & 0-6)

BACK-TO-BACK HR: Mike Trout & Shohei Ohtani, Sept. 15, 2018 at LAA (1st inning off Erasmo Ramírez)

BACK-TO-BACK-TO BACK HR: Kole Calhoun, Mike Trout & Albert Pujols, Sept. 3, 2016 vs. LAA (1st inning off Taijuan Walker)

GRAND SLAM HOME RUN: Matt Olson, Sept. 26, 2018 vs. OAK (5th inning off Chasen Bradford)

INSIDE-THE-PARK HOME RUN (Home): Tom Goodwin, July 19, 1997 vs. KC (8th inning off Bob Wolcott) INSIDE-THE-PARK HOME RUN (Road): Ryan Roberts, June 20, 2012 at ARI (6th inning off Hisashi Iwakuma)

PINCH-HIT HOME RUN: Joey Gallo, Sept. 23, 2018 at TEX (8th inning off Ryan Cook)

PINCH-HIT GRAND SLAM HOME RUN: Alberto Callaspo, May 26, 2012 vs. LAA (6th inning off Félix Hernández)

THREE HOME RUNS (Game): Eddie Rosario, June 13, 2017 at MIN (Christian Bergman, Carlos Ruiz, Casey Lawrence)

FIVE HITS (9-inning Game): Eduardo Escobar, June 13, 2017 at MIN

FIVE HITS (Extra-inning Game): Billy Butler, Sept. 5, 2013 at KC (13 innings)

STEAL OF HOME: Devon Travis, May 13, 2017 at TOR (8th inning)

HITTING FOR THE CYCLE: Brandon Barnes, July 19, 2013 at HOU (5x5, 3 R, 2 RBI)

MARINERS BATTING ALL-TIME TOP 10 (1977-2018)

GAMES		AT-BATS		RUNS	
E. Martinez	2.055	ICHIRO	7.902	E. Martinez	1.219
ICHIRO	,	E. Martinez		ICHIRO	,
Griffey Jr		Griffey Jr		Griffey Jr	
Buhner		Buhner		Buhner	
Wilson		SEAGER		A. Rodriguez	
A. Davis		A. Davis		A. Davis	
SEAGER		Reynolds		Reynolds	
Reynolds		Wilson		SEAGER	
lbañez		lbañez		lbañez	
Lopez		Lopez		Boone	
HITS		DOUBLES	•	TRIPLES	
Ichiro	2 542	E. Martinez	514	ICHIRO	79
E. Martinez		Griffey Jr		Reynolds	
Griffey Jr	,	ICHIRO		Griffey Jr	
Buhner		SEAGER		P. Bradley	
A. Davis		Buhner		Owen	
SEAGER		lbañez		Rup. Jones	
lbañez		A. Davis		lbañez	
Wilson		Wilson		Cameron	
Reynolds		Reynolds		Meyer	
A. Rodriguez	,	A. Rodriguez		Buhner	
· ·	300	•	104		10
HOME RUNS	417	RBI	1 001	TOTAL BASES	2.710
Griffey Jr		E. Martinez		E. Martinez	
E. Martinez		Griffey Jr		Griffey Jr	
Buhner		Buhner		ICHIRO	
A. Rodriguez		A. Davis		Buhner	
SEAGER		ICHIRO		SEAGER	
N. Cruz		lbañez		A. Davis	
A. Davis		SEAGER		lbañez	,
lbañez		A. Rodriguez		A. Rodriguez	
Boone		Boone		Wilson	
Presley	110	Wilson	300	Boone	1,491
EXTRA-BASE HITS		WALKS	4 000	STRIKEOUTS	4.075
E. Martinez		E. Martinez		Buhner	
Griffey Jr		Griffey Jr		E. Martinez	
Buhner		Buhner		Griffey Jr	
ICHIRO		A. Davis		SEAGER	
SEAGER		ICHIRO		ICHIRO	
A. Rodriguez		Olerud		Wilson	
lbañez		SEAGER		Zunino	
A. Davis		Reynolds		Presley	
Boone		lbañez		lbañez	
Wilson	308	J. Cruz		A. Rodriguez	616
BATTING AVERAGE		SLUGGING PERC		STOLEN BASES	
(min. 2,000 plate appea	arances)	(min. 2,000 plate a		ICHIRO	
ICHIRO	322	A. Rodriguez	561	J. Cruz	
E. Martinez	312	Griffey Jr		Reynolds	
A. Rodriguez	309	N. Cruz		Griffey Jr	
Bradley	301	E. Martinez		A. Rodriguez	
Canó	296	Buhner		P. Bradley	
Cora	293	Boone		Cameron	
Griffey Jr		Sexson		Cotto	
Bochte	290	Canó	·····	Amaral	
Olerud		lbañez		McLemore	92
N. Cruz	284	T. Martinez			

MARINERS PITCHING ALL-TIME TOP 10 (1977-2018)

WINS	LOSSES	ERA (mir
HERNÁNDEZ 168	HERNÁNDEZ 128	HERNAND
Moyer	Moore	Paxton Johnson
Johnson	Moyer 87	lwakuma
Garcia	Johnson	Hanson
Langston 74	Beattie	Holman
Moore	Langston 67	Bannister.
Pineiro	Young	Garcia
Hanson	G. Abbott	Moyer
Meche 55	Hanson 54	Langston .
	STARTS	COMPLE
GAMES	HERNÁNDEZ 403	Moore
Nelson 432	Moyer 323	Johnson
HERNÁNDEZ 404	Johnson 266	Langston .
Jackson 335	Moore 217	Beattie
Moyer 324	Langston 173	G. Abbott
Rhodes 312	Garcia 169	HERNÁND
Putz 308	Pineiro 148	Bannister.
Wilhelmsen296	Beattie 147	Hanson
Ayala 292	Abbott 146	Honeycutt
Swift	Hanson143	Moyer
Johnson 274	Meche 143	INNINGS
	SAVES	HERNÁND
SHUTOUTS	Sasaki 129	Moyer
Johnson 19	Sasaki	Moyer Johnson
Johnson	Sasaki 129 Díaz 109 Putz 101	Moyer Johnson Moore
Johnson 19 HERNÁNDEZ 11 Langston 9	Sasaki 129 Díaz 109 Putz 101 Schooler 98	Moyer Johnson Moore Langston
Johnson	Sasaki 129 Díaz 109 Putz 101 Schooler 98 Aardsma 69	Moyer Johnson Moore Langston . Garcia
Johnson. 19 HERNÁNDEZ 11 Langston 9 Moore 9 Bannister 7	Sasaki 129 Díaz 109 Putz 101 Schooler 98 Aardsma 69 Wilhelmsen 68	Moyer Johnson Moore Langston . Garcia Pineiro
Johnson. 19 HERNÁNDEZ 11 Langston 9 Moore. 9 Bannister 7 Beattie 6	Sasaki 129 Díaz 109 Putz 101 Schooler 98 Aardsma 69 Wilhelmsen 68 Charlton 67	Moyer Johnson Moore Langston Garcia Pineiro Hanson
Johnson 19 HERNÁNDEZ 11 Langston 9 Moore 9 Bannister 7 Beattie 6 Moyer 6	Sasaki 129 Díaz 109 Putz 101 Schooler 98 Aardsma 69 Wilhelmsen 68 Charlton 67 Rodney 64	Moyer Johnson Moore Langston Garcia Pineiro Hanson Beattie
Johnson 19 HERNÁNDEZ 11 Langston 9 Moore 9 Bannister 7 Beattie 6 Moyer 6 Fleming 5	Sasaki 129 Díaz 109 Putz 101 Schooler 98 Aardsma 69 Wilhelmsen 68 Chartton 67 Rodney 64 Guardado 59	Moyer Johnson Moore Langston . Garcia Pineiro Hanson Beattie G. Abbott
Johnson	Sasaki 129 Díaz 109 Putz 101 Schooler 98 Aardsma 69 Wilhelmsen 68 Charlton 67 Rodney 64 Guardado 59 Ayala 56	Moyer Johnson Moore Langston Garcia Pineiro Hanson Beattie G. Abbott WINNING
Johnson	Sasaki 129 Díaz 109 Putz 101 Schooler 98 Aardsma 69 Wilhelmsen 68 Charlton 67 Rodney 64 Guardado 59 Ayala 56 Caudill 52	Moyer Johnson Moore Langston Garcia Pineiro Hanson Beattie G. Abbott WINNING (min. 50 d
Johnson	Sasaki 129 Díaz 109 Putz 101 Schooler 98 Aardsma 69 Wilhelmsen 68 Charlton 67 Rodney 64 Guardado 59 Ayala 56	Moyer Johnson Moore Langston Garcia Pineiro Hanson Beattie G. Abbott WINNING (min. 50 d P. Abbott
Johnson	Sasaki 129 Díaz 109 Putz 101 Schooler 98 Aardsma 69 Wilhelmsen 68 Charlton 67 Rodney 64 Guardado 59 Ayala 56 Caudill 52 League 52	Moyer Johnson Moore Langston Garcia Pineiro Hanson Beattie G. Abbott WINNING (min. 50 d P. Abbott Johnson
Johnson 19 HERNÁNDEZ 11 Langston 9 Moore 9 Bannister 7 Beattie 6 Moyer 6 Fleming 5 Bn. Holman 5 Young 5 Garcia / Sele 4 WALKS Johnson 884	Sasaki 129 Díaz 109 Putz 101 Schooler 98 Aardsma 69 Wilhelmsen 68 Chartton 67 Rodney 64 Guardado 59 Ayala 56 Caudill 52 League 52	Moyer Johnson Moore Langston Garcia Pineiro Hanson Beattie G. Abbott WINNING (min. 50 d P. Abbott Johnson Moyer
Johnson 19 HERNÁNDEZ 11 Langston 9 Moore 9 Bannister 7 Beattie 6 Moyer 6 Fleming 5 Bn. Holman 5 Young 5 Garcia / Sele 4 WALKS	Sasaki 129 Díaz 109 Putz 101 Schooler 98 Aardsma 69 Wilhelmsen 68 Charlton 67 Rodney 64 Guardado 59 Ayala 56 Caudill 52 League 52	Moyer Johnson Moore Langston Garcia Pineiro Hanson Beattie G. Abbott WINNING (min. 50 d P. Abbott Johnson Moyer Moyer Wakuma
Johnson	Sasaki 129 Díaz 109 Putz 101 Schooler 98 Aardsma 69 Wilhelmsen 68 Charlton 67 Rodney 64 Guardado 59 Ayala 56 Caudill 52 League 52 STRIKEOUTS HERNÁNDEZ 2,467	Moyer Johnson Moore Langston Pineiro Hanson Beattie G. Abbott WINNING (min. 50 d P. Abbott Johnson Moyer lwakuma Paxton
Johnson 19 HERNÁNDEZ 11 Langston 9 Moore 9 Bannister 7 Beattie 6 Moyer 6 Fleming 5 Bn. Holman 5 Young 5 Garcia / Sele 4 WALKS Johnson 884 HERNÁNDEZ 780 Langston 575 Moore 535	Sasaki 129 Díaz 109 Putz 101 Schooler 98 Aardsma 69 Wilhelmsen 68 Charlton 67 Rodney 64 Guardado 59 Ayala 56 Caudill 52 League 52 STRIKEOUTS HERNÁNDEZ 2,467 Johnson 2,162 Moyer 1,239 Langston 1,078	Moyer Johnson Moore Langston Garcia Pineiro Hanson Beattie G. Abbott. WINNING (min. 50 d P. Abbott Johnson Moyer Iwakuma Paxton Garcia
Johnson 19 HERNÁNDEZ 11 Langston 9 Moore 9 Bannister 7 Beattie 6 Moyer 6 Fleming 5 Bn. Holman 5 Young 5 Garcia / Sele 4 WALKS Johnson 884 HERNÁNDEZ 780 Langston 575 Moore 535 Moyer 524	Sasaki 129 Díaz 109 Putz 101 Schooler 98 Aardsma 69 Wilhelmsen 68 Charlton 67 Rodney 64 Guardado 59 Ayala 56 Caudill 52 League 52 STRIKEOUTS HERNÁNDEZ 2,467 Johnson 2,162 Moyer 1,239 Langston 1,078 Moore 937	Moyer Johnson Moore Langston Garcia Pineiro Hanson Beattie G. Abbott WINNING (min. 50 d P. Abbott Johnson Moyer Iwakuma Paxton Garcia Sele
Johnson 19 HERNÁNDEZ 11 Langston 9 Moore 9 Bannister 7 Beattie 6 Moyer 6 Fleming 5 Bn. Holman 5 Young 5 Garcia / Sele 4 WALKS Johnson 884 HERNÁNDEZ 780 Langston 575 Moore 535 Moyer 524 Garcia 389	Sasaki 129 Díaz 109 Putz 101 Schooler 98 Aardsma 69 Wilhelmsen 68 Chartton 67 Rodney 64 Guardado 59 Ayala 56 Caudill 52 League 52 STRIKEOUTS HERNÁNDEZ Johnson 2,162 Moyer 1,239 Langston 1,078 Moore 937 Garcia 819	Moyer Johnson Moore Langston Garcia Pineiro Hanson Beattie G. Abbott WINNING (min. 50 d P. Abbott Johnson Moyer Iwakuma Paxton Sele Halama
Johnson	Sasaki 129 Díaz 109 Putz 101 Schooler 98 Aardsma 69 Wilhelmsen 68 Chariton 67 Rodney 64 Guardado 59 Ayala 56 Caudill 52 League 52 STRIKEOUTS HERNÁNDEZ 2,467 Johnson 2,162 Moyer 1,239 Langston 1,078 Moore 937 Garcia 819 Hanson 740	Moyer Johnson Moore Langston Garcia Pineiro Hanson Beattie G. Abbott. WINNING (min. 50 d P. Abbott Johnson Moyer Iwakuma Paxton Garcia Sele Halama HERNÁND
Johnson	Sasaki 129 Díaz 109 Putz 101 Schooler 98 Aardsma 69 Wilhelmsen 68 Chartton 67 Rodney 64 Guardado 59 Ayala 56 Caudill 52 League 52 STRIKEOUTS HERNÁNDEZ 2,467 Johnson 2,162 Moyer 1,239 Langston 1,078 Moore 937 Garcia 819 Hanson 740 Iwakuma 714	Moyer Johnson Moore Langston Garcia Pineiro Hanson Beattie G. Abbott WINNING (min. 50 d P. Abbott Johnson Moyer Iwakuma Paxton Sele Halama
Johnson	Sasaki 129 Díaz 109 Putz 101 Schooler 98 Aardsma 69 Wilhelmsen 68 Chariton 67 Rodney 64 Guardado 59 Ayala 56 Caudill 52 League 52 STRIKEOUTS HERNÁNDEZ 2,467 Johnson 2,162 Moyer 1,239 Langston 1,078 Moore 937 Garcia 819 Hanson 740	Moyer Johnson Moore Langston Garcia Pineiro Hanson Beattie G. Abbott. WINNING (min. 50 d P. Abbott Johnson Moyer Iwakuma Paxton Garcia Sele Halama HERNÁND

	ID)
RA (min. 500	IP)
IERNÁNDEZ	3.34
axton	3.42
lohnson	
wakuma	
lanson	
łolman	
Bannister	
Sarcia	
/loyer	
angston	4.01
OMPLETE GA	MES
Aoore	
lohnson	51
angston	
Beattie	
a. Abbott	28
IERNÁNDEZ	25
Bannister	24
lanson	
loneycutt	
Nover	
•	20
NNINGS	
IERNÁNDEZ	-,
IERNÁNDEZ Noyer	2,093.0
HERNÁNDEZ Noyer Johnson	2,093.0 1,838.1
HERNÁNDEZ Noyerohnson Noore	2,093.0 1,838.1 1,457.0
HERNÁNDEZ Noyer Iohnson Noore angston	2,093.0 1,838.1 1,457.0 1,197.2
Alexa	2,093.0
IERNÁNDEZ Moyer Johnson Moore angston Garcia	
AFRNÁNDEZ Moyer Mohnson Moore angston Garcia Janson	
AFRNÁNDEZ Moyer Mohnson Moore angston Garcia Pineiro Basttie	2,093.0 1,838.1 1,457.0 1,197.2 1,096.1 996.0 967.1
AFRNÁNDEZ Moyer Mohnson Moore angston Garcia Pineiro Basttie	2,093.0 1,838.1 1,457.0 1,197.2 1,096.1 996.0 967.1
AFRNÁNDEZ Moyer Mohnson Moore angston Garcia Janson	2,093.0 1,838.1 1,457.0 1,197.2 1,096.1 996.0 967.1 944.2 904.0
IERNÁNDEZ Joyer Johnson Joore Jore	2,093.0 1,838.1 1,457.0 1,197.2 1,096.0 967.1 944.2 904.0 2ENTAGE s)
IERNÁNDEZ Joyer Joore Joore Joore Jore Jarcia Jineiro Janson Jeattie John Jore John	2,093.0 1,838.1 1,457.0 1,197.2 1,096.1 996.0 967.1 944.2 904.0 CENTAGE S) 679 (36-17)
IERNÁNDEZ Joyer Johnson Joore Jore	2,093.0 1,838.1 1,457.0 1,197.2 1,096.0 967.1 944.2 904.0 2ENTAGE s)
IERNÁNDEZ Joyer Johnson Joore Jore	2,093.0 1,838.1 1,457.0 1,197.2 1,096.1 996.0 967.1 944.2 904.0 CENTAGE S) 679 (36-17)
IERNÁNDEZ //oyer //oore	2,093.0 1,838.1 1,457.0 1,197.2 1,096.1 996.0 967.1 944.2 904.0 CENTAGE S) 679 (36-17) 637 (130-74) 625 (145-87) 618 (63-39)
IERNÁNDEZ Moyer Moore Moore Aloore angston Pineiro danson Beattie i. Abbott WINNING PERO min. 50 decision Phoson Moyer Moyer Wakuma Paxton	2,093.0 1,838.1 1,457.0 1,197.2 1,096.0 967.1 944.2 904.0 CENTAGE S) 679 (36-17) 637 (130-74) 625 (145-87) 618 (63-39) 612 (41-26)
IERNÁNDEZ Moyer	2,093.0 1,838.1 1,457.0 1,197.2 1,096.1 996.0 967.1 944.2 904.0 CENTAGE S) 679 (36-17) 637 (130-74) 625 (145-87) 618 (63-39)
IERNÁNDEZ Moyer	2,093.0 1,838.1 1,457.0 1,197.2 1,096.0 967.1 994.0 2ENTAGE s) 679 (36-17) 637 (130-74) 625 (145-87) 618 (63-36) 612 (41-26) 603 (76-50) .585 (38-27)
IERNÁNDEZ Moyer	
IERNÁNDEZ Moyer	2,093.0 1,838.1 1,457.0 1,197.2 1,096.1 996.0 967.1 944.2 904.0 2ENTAGE s) 679 (36-17) 637 (130-74) 625 (145-87) 618 (63-39) 612 (41-26) 603 (76-50) 585 (38-27) 569 (41-31) 568 (168-128)
IERNÁNDEZ Moyer	

In consultation with the Elias Sports Bureau, the official statistician of Major League Baseball, the Mariners have adjusted the minimum qualifications for batting average, slugging percentage and ERA to better reflect the history of the club.

MARINERS	BEST RECORD IN
April	20-5, .800 (2001)
	20-7, .741 (2001)
June	20-7, .741 (1997)
July	18-9, .667 (2001)
August	9-1, .900 (1994); 20-9, .690 (2001)
September/October	20-7, .741 (2001)

	MARIN	IERS	AWARD	WINNE	RS
MVP Awa	rd (BBWAA):	1991 —	Ken Griffey Jr., OF	2006 —	Jose Lopez, 2B
1997 —		1992 —	Ken Griffey Jr., OF (M'	VP)	Ichiro Suzuki, OF
2001 —			Edgar Martinez, 3B	2007 —	J.J. Putz, RHP
Cu Vouna	Award (BBWAA):	1993 —	Ken Griffey Jr., OF		Ichiro Suzuki, OF
1995 —			Randy Johnson, LHP	2008 —	Ichiro Suzuki, OF
2010 —	Félix Hernández	1994 —	Ken Griffey Jr., OF	2009 —	Ichiro Suzuki, OF
			Randy Johnson, LHP		Félix Hernández, RHP
	er of the Year (BBWAA):	1995 —	Ken Griffey Jr., OF		Don Wakamatsu, coach
1995 —	Lou Piniella		Randy Johnson, LHP	2010 —	Ichiro Suzuki, OF
2001 —	Lou Piniella		Edgar Martinez, DH	2011 —	Félix Hernández, RHP
	the Year (BBWAA):		Tino Martinez, 1B		Michael Pineda, RHP
1984 —	Alvin Davis	1996 —	Jay Buhner, OF		Brandon League, RHP
2000 —	Kazuhiro Sasaki		Ken Griffey Jr., OF	2012 —	Félix Hernández, RHP
2001 —	Ichiro Suzuki		Edgar Martinez, DH	2013 —	Félix Hernández, RHP
ML Player	of the Year (AP):		Alex Rodriguez, SS	2011	Hisashi Iwakuma, RHP
1996 —	Alex Rodriguez	4007	Dan Wilson, C	2014 —	Félix Hernández, RHP
ML Manag	ger of the Year (AP):	1997 —	Joey Cora, 2B		Fernando Rodney, RHP
	Lou Piniella		Ken Griffey Jr., OF		Robinson Canó, 2B
Edwar Ma	whines Arrend		Randy Johnson, LHP	2015 —	Kyle Seager, 3B
	rtinez Award Year (AL):		Edgar Martinez, DH Alex Rodriguez, SS	2015 —	Félix Hernández, RHP Nelson Cruz, DH
1979 —		1998 —	Ken Griffey Jr., OF		Lloyd McClendon, coach
1995 —	Edgar Martinez	1990 —	Alex Rodriguez, SS	2016 —	Robinson Canó, 2B
1997 —		1999 —	Ken Griffey Jr., OF	2017 —	Robinson Canó, 2B
1998 —	Edgar Martinez	2000 —	Edgar Martinez, DH	2011	Nelson Cruz, OF
2000 —	Edgar Martinez	2000	Alex Rodriguez, SS	2018 —	Nelson Cruz, DH
2001 —			Aaron Sele, RHP	20.0	Edwin Díaz, RHP
2017 —	Nelson Cruz		Lou Piniella, coach		Mitch Haniger, OF
All_Star G	ame Selections:	2001 —	Bret Boone, 2B		Jean Segura, SS
1977 —	Ruppert Jones, OF		Mike Cameron, OF	Mariner N	/IVP - Seattle Chapter BBWAA
1978 —	Craig Reynolds, SS		John Olerud, 1B	1977 —	Lee Stanton
1979 —	Bruce Bochte, 1B		Edgar Martinez, DH	1978 —	Leon Roberts
	Darrell Johnson, coach		Ichiro Suzuki, OF	1979 —	Willie Horton
1980 —	Rick Honeycutt, LHP		Freddy Garcia, RHP	1980 —	Bruce Bochte
1981 —	Tom Paciorek, OF		Jeff Nelson, RHP	1981 —	Tom Paciorek
1982 —	Floyd Bannister, LHP		Kazuhiro Sasaki, RHP	1982 —	Bill Caudill
1983 —	Matt Young, LHP	0000	Lou Piniella, coach	1983 —	Pat Putnam
1984 —	Alvin Davis, 1B	2002 —	Ichiro Suzuki, OF	1984 —	Alvin Davis
1985 —	Phil Bradley, OF		Freddy Garcia, RHP Kazuhiro Sasaki, RHP		Mark Langston
1986 —	Jim Presley, 3B	2003 —	Ichiro Suzuki, OF	1985 —	Phil Bradley
1987 —	Mark Langston, LHP	2003 —	Edgar Martinez, DH		Mike Moore
4000	Harold Reynolds, 2B		Jamie Moyer, LHP	1986 —	Jim Presley
1988 —	Harold Reynolds, 2B		Shigetoshi Hasegawa	RHP 1007	Mark Langston
1989 —	Jeffrey Leonard, OF		Bret Boone, 2B	,KHP 1987 —	Harold Reynolds
1990 —	Ken Griffey Jr., OF	2004 —	Ichiro Suzuki, OF	1988 —	Mark Langston
	Randy Johnson, LHP Jim Lefebvre, coach	2005 —	Ichiro Suzuki, OF	1900 —	Alvin Davis Mark Langston
	Jilli Lelebvie, coacii		, , ,	1989 —	Alvin Davis
	CONTROL BETTALED		200	1303 —	Scott Bankhead
		W. Co.	23.16	1990 —	Ken Griffey Jr.
	MA BANGE	2 3 3 4			Erik Hanson
	STATE OF STATE OF	100.50	POLICE	1991 —	Ken Griffey Jr.
	Marie Marie Andrews	ASSESS NO.			Bill Swift
	A CONTRACT OF THE PARTY OF THE	400000	Co. The second	1992 —	Edgar Martinez



Ken Griffey Jr. was selected as the 1997 AL MVP.

```
A:
                Edgar Martinez
Dave Fleming
1992 —
                Ken Griffey Jr.
Randy Johnson
No awards presented
1993 —
1994 —
1995 —
                Edgar Martinez
                Randy Johnson
Alex Rodriguez
1996 —
                Bob Wells
                Ken Griffey Jr.
Randy Johnson
Ken Griffey Jr.
Alex Rodriguez
1997 —
1998 —
                Jamie Moyer
Ken Griffey Jr.
Jamie Moyer
1999 —
2000 —
                Alex Rodriguez
                Kazuhiro Sasaki
```

2006 —

2007 —

2008 —

2009 —

2010 — 2011 —

2012 —

2013 —

2014 —

2015 —

2016 —

AL All-Star Team:

Rafael Soriano

Sean Green

Sean White Jason Vargas

John Jaso

Raul Ibañez

Chris Young

Brad Miller

Nelson Cruz 2017 — Nick Vincent 2018 — Dee Gordon Nick Vincent

1979 - Bruce Bochte, 1B (UPI) 1981 — Richie Zisk, DH (UPI) 1991 — Ken Griffey Jr., OF (UPI)

Roy Corcoran

Brendan Ryan

MARIN	ERS AWARD WINNERS	S (contin	ued)		
2001 —	Bret Boone	1993 —	Ken Griffey Jr., OF (UPI)	1995 —	Ken Griffey Jr., OF
	Ichiro Suzuki		Randy Johnson, LHP (UPI)	1996 —	Jav Buhner, OF
	Freddy Garcia	ML All-St			Ken Griffey Jr., OF
	Jamie Moyer	1991 —	Ken Griffey Jr., OF (AP)	1997 —	Ken Griffey Jr., OF
2002 —	John Olerud	1994 —		1998 —	Ken Griffey Jr., OF
	Joel Pineiro	1995 —	Randy Johnson, LHP (AP)	1999 —	Ken Griffey Jr., OF
2003 —	Bret Boone		Edgar Martinez, DH (AP)	2000 —	John Olerud, 1B
	Jamie Moyer	1996 —	Ken Griffey Jr., OF (AP)	2001 —	Mike Cameron, OF
2004 —	Ichiro Suzuki	400=	Alex Rodriguez, SS (AP)	2002 —	Ichiro Suzuki, OF
	Ron Villone	1997 —		2002 —	Bret Boone, 2B John Olerud, 1B
2005 —	Richie Sexson	1998 —	Ken Griffey Jr., OF (AP) Alex Rodriguez, SS (AP)		Ichiro Suzuki. OF
	Eddie Guardado		Edgar Martinez, DH (AP)	2003 —	Bret Boone, 2B
2006 —	Raul Ibañez	1999 —	Ken Griffey Jr., OF (AP)	2000	Mike Cameron, OF
0007	J.J. Putz	2000 —	Alex Rodriguez, SS (AP)		John Olerud, 1B
2007 —	Ichiro Suzuki		gger Award:		Ichiro Suzuki, OF
2000	J.J. Putz Raul Ibañez	1991 —	Ken Griffey Jr.	2004 —	Bret Boone, 2B
2008 —	Félix Hernández	1992 —	Edgar Martinez		Ichiro Suzuki, OF
2009 —	Ichiro Suzuki	1993 —	Ken Griffey Jr.	2005 —	Ichiro Suzuki, OF
2003	Félix Hernández	1994 —	Ken Griffey Jr.	2006 —	Ichiro Suzuki, OF
2010 —	Ichiro Suzuki	4000	Edgar Martinez	2007 —	Ichiro Suzuki, OF
20.0	Félix Hernández	1996 —	Ken Griffey Jr.	2008 —	Adrian Beltre, 3B Ichiro Suzuki, 0F
2011 —	Dustin Ackley	1997 —	Alex Rodriguez Ken Griffey Jr.	2000 —	Adrian Beltre, 3B
	Félix Hernández	1991 —	Edgar Martinez	2009 —	Ichiro Suzuki, OF
2012 —	Kyle Seager	1998 —		2010 —	Ichiro Suzuki, OF
	Félix Hernández	1000	Alex Rodriguez		Franklin Gutierrez, OF
2013 —	Kyle Seager	1999 —	Ken Griffey Jr.	2014 —	Kyle Seager, 3B
	Hisashi lwakuma		Alex Rodriguez	THE SPOR	TING NEWS AWARDS
2014 —	Robinson Canó	2000 —	Alex Rodriguez		of the Year:
0015	Félix Hernández	2001 —	Bret Boone	1996 —	
2015 —	Nelson Cruz Félix Hernández		Edgar Martinez Ichiro Suzuki	1997 —	Ken Griffey Jr.
2016 —	Robinson Canó	2003 —	Bret Boone	Al Comel	ack Player of the Year:
2010 —	Hisashi lwakuma	2003 —	Edgar Martinez	1979 —	
2017 —	Nelson Cruz	2007 —	Ichiro Suzuki	1981 —	Richie Zisk
2011	James Paxton	2009 —	Ichiro Suzuki	1985 —	Gorman Thomas
2018 —	Mitch Haniger	2015 —	Nelson Cruz	2003 —	Gil Meche
	Edwin Díaz	2017 —	Nelson Cruz	2014 —	Chris Young
Hneuna H	lero - Seattle Chapter BBWAA:		Gold Glove Award:	Al Pitche	r of the Year:
1993 —		1987 —		1995 —	Randy Johnson
1994 —	No award presented	1988 —	Mark Langston, LHP		•
1995 —	Dan Wilson	4000	Harold Reynolds, 2B	1984 —	e of the Year: Alvin Davis
1996 —	Rich Amaral	1989 —	Harold Reynolds, 2B Ken Griffey Jr., 0F	2001 —	Ichiro Suzuki
1997 —	Rob Ducey	1990 —	Harold Reynolds, 2B		
1998 —	Bill Swift	1991 —	Ken Griffey Jr., OF		Pitcher of the Year:
1999 —	David Bell	1992 —	Ken Griffey Jr., OF	1982 —	
2000 —	Joe Oliver	1993 —	Ken Griffey Jr., OF	1984 —	Mark Langston
	Jose Paniagua		Omar Vizguel, SS	2000 — 2003 —	Kazuhiro Sasaki Rafael Soriano
2001 —	Mark McLemore	1994 —	Ken Griffey Jr., OF	2003 —	naiati oulialiu
2002 —	Desi Relaford				
2003 — 2004 —	Julio Mateo Jolbert Cabrera		Charles and Charles	100000	1 Table 198
2004 — 2005 —	Willie Bloomquist			10000	No. of Control
2005 —	Peter Coriona		COLUMN TO THE REAL PROPERTY.	3 more	- TO 1



Félix Hernández won the 2010 AL Cy Young Award.

MARINERS AWARD WINNERS (continued)

AL All-Sta 1985 — 1992 —		
1002	r Team: Phil Bradley	
1332 —	Dave Fleming Ken Griffey Jr.	
	Edgar Martine	7
1993 —	Ken Griffey Jr.	-
1994 —	Ken Griffey Jr.	
1995 —	Randy Johnson Edgar Martine:	n
1000		Z
1996 —	Ken Griffey Jr. Alex Rodriguez	,
1997 —	Ken Griffey Jr.	-
		n
	Randy Johnson Edgar Martine:	Z
1998 —	Ken Griffey Jr.	
1000	Alex Rodriguez	<u>'</u>
1999 —	Ken Griffey Jr. Jamie Moyer	
2000 —	Alex Rodriguez	,
2001 —	Bret Boone	
	Edgar Martine	Z
	Ichiro Suzuki	
2003 — 2004 —	Bret Boone	
2004 — 2007 —	Ichiro Suzuki	
2009 —	Ichiro Suzuki Ichiro Suzuki	
2010 —	Félix Hernánde	Z
2009 — 2010 — 2014 —	Félix Hernánde	Z
2015 —	Nelson Cruz	
Manager	of the Year:	
1995 — 2001 —	Lou Piniella	
2001 —	Lou Piniella	
	I LEAGUE AWA	RDS
Player of	the Week:	
Aug. 7, 19 April 16, 1	// — Dan i	Meyer Stinson
April 10, 1	976 — Bub (980 — Bruce	Bochte
April 20, 1 Aug. 16, 1	981 — Tom	Paciorek
Cont 27 1	004 01	
ουμι. 21, 1	981 — Shan	e Rawley
April 25, 1	981 — Shan 982 — Todd	e Rawley Cruz
Sept. 27, 1 April 25, 1 May 9, 19	981 — Snan 982 — Todd 32 — Gaylo	e Rawley Cruz ord Perry
April 25, 1 May 9, 198 June 13, 1	981 — Snan 982 — Todd 32 — Gaylo	e Rawley Cruz ord Perry Nelson
June 13, 1 Sept. 26, 1	981 — Snan 982 — Todd 32 — Gaylo 982 — Gene 982 — Bruce 34 — Mark	e Rawley Cruz ord Perry Nelson e Bochte (2)
June 13, 1 Sept. 26, 1	981 — Snan 982 — Todd 32 — Gaylo 982 — Gene 982 — Bruce 34 — Mark	e Rawley Cruz ord Perry Nelson
June 13, 1 Sept. 26, 1	981 — Snan 982 — Todd 32 — Gaylo 982 — Gene 982 — Bruce 34 — Mark	e Rawley Cruz ord Perry Nelson e Bochte (2) Langston Bradley e Owen
June 13, 1 Sept. 26, 1	981 — Snan 982 — Todd 32 — Gaylo 982 — Gene 982 — Bruce 34 — Mark	e Rawley Cruz ord Perry Nelson e Bochte (2) Langston Bradley e Owen Davis
June 13, 1 Sept. 26, 1 July 1, 198 April 15, 1 July 1, 198 May 2, 198	981 — Snan 982 — Todd 32 — Gaylc 982 — Gene 982 — Brucc 34 — Mark 985 — Phil E 35 — Spike 88 — Alvin	e Rawley Cruz ord Perry Nelson e Bochte (2) Langston Bradley e Owen Davis d Reynolds
June 13, 1 Sept. 26, 1 July 1, 198 April 15, 1 July 1, 198 May 2, 198	981 — Snan 982 — Todd 32 — Gaylc 982 — Gene 982 — Brucc 34 — Mark 985 — Phil E 35 — Spike 88 — Alvin	e Rawley Cruz ord Perry Nelson e Bochte (2) Langston Bradley e Owen Davis d Reynolds Moore
June 13, 1 Sept. 26, 1 July 1, 198 April 15, 1 July 1, 198 May 2, 198	981 — Snan 982 — Todd 32 — Gaylc 982 — Gene 982 — Brucc 34 — Mark 985 — Phil E 35 — Spike 88 — Alvin	e Rawley Cruz ord Perry Nelson e Bochte (2) Langston Bradley e Owen Davis d Reynolds
June 13, 1 Sept. 26, 1 July 1, 198 April 15, 1 July 1, 198 May 2, 198	981 — Snan 982 — Todd 32 — Gaylc 982 — Gene 985 — Brucc 44 — Mark 985 — Phil E 55 — Spike 38 — Alvin 988 — Mike 988 — Mark 988 — Ken (e Rawley Cruz cruz vrd Perry Nelson e Bochte (2) Langston bradley e Owen Davis d Reynolds Moore Langston (2) Criffey Jr.
June 13, 1 Sept. 26, 1 July 1, 198 April 15, 1 July 1, 198 May 2, 199 Aug. 1, 19 Sept. 12, 1 Sept. 19, 1 April 24, 1 April 16, 1	981 — Snan 982 — Todd 32 — Gaylc 982 — Gene 982 — Brucc 34 — Mark 985 — Phil I 55 — Spike 155 — Alvin 88 — Harol 988 — Mark 989 — Ken (e Rawley Cruz ord Perry Nelson e Bochte (2) Langston sradley e Owen Davis d Reynolds Moore Langston (2) Griffey Jr. Friffey Jr. Holman
June 13, 1 Sept. 26, 1 July 1, 198 April 15, 1 July 1, 198 May 2, 199 Aug. 1, 19 Sept. 12, 1 Sept. 19, 1 April 24, 1 April 16, 1	981 — Snan 982 — Todd 32 — Gaylc 982 — Gene 982 — Brucc 34 — Mark 985 — Phil I 55 — Spike 155 — Alvin 88 — Harol 988 — Mark 989 — Ken (e Rawley Cruz Cruz rord Perry Nelson e Bochte (2) Langston Bradley Owen Davis d Reynolds Moore Langston (2) Griffey Jr. Hollman y Johnson
June 13, 1 Sept. 26, 1 July 1, 198 April 15, 1 July 1, 198 May 2, 199 Aug. 1, 19 Sept. 12, 1 Sept. 19, 1 April 24, 1 April 16, 1	981 — Snan 982 — Todd 32 — Gaylc 982 — Gene 982 — Brucc 34 — Mark 985 — Phil I 55 — Spike 155 — Alvin 88 — Harol 988 — Mark 989 — Ken (e Rawley Cruz cruz rord Perry Nelson 2 Bochte (2) Langston 3 radley 2 Owen Davis d Reynolds Moore Langston (2) Griffey Jr. Holman y Johnson Griffey Sr.
June 13, 1 Sept. 26, 1 July 1, 198 April 15, 1 July 1, 198 May 2, 199 Aug. 1, 19 Sept. 12, 1 Sept. 19, 1 April 24, 1 April 16, 1	981 — Snan 982 — Todd 32 — Gaylc 982 — Gene 982 — Brucc 34 — Mark 985 — Phil I 55 — Spike 155 — Alvin 88 — Harol 988 — Mark 989 — Ken (e Rawley Cruz Oruz Nelson B Bochte (2) Langston Bradley Owen Davis d Reynolds Moore Langston (2) Griffey Jr. Griffey Jr. Holman y Johnson Griffey Sr. d Reynolds
June 13, 1 Sept. 26, 1 July 1, 198 April 15, 1 July 1, 198 May 2, 199 Aug. 1, 19 Sept. 12, 1 Sept. 19, 1 April 24, 1 April 16, 1	981 — Snan 982 — Todd 32 — Gaylc 982 — Gene 982 — Brucc 34 — Mark 985 — Phil I 55 — Spike 55 — Alvin 88 — Harol 988 — Mark 989 — Ken (e Rawley Cruz cruz rord Perry Nelson 2 Bochte (2) Langston 3 radley 2 Owen Davis d Reynolds Moore Langston (2) Griffey Jr. Holman y Johnson Griffey Sr. d Reynolds To Reynolds
June 13, 1 Sept. 26, 1, 1, 194 April 15, 1 July 1, 194 May 2, 194 Aug. 1, 19 Sept. 19, 1 April 24, 1 April 16, 1 May 28, 19 Sept. 3, 15 May 6, 199 July 8, 195 Aug. 1, 2, 1	981 — Snan 982 — Todd 32 — Gene 982 — Gene 984 — Brucci 44 — Mark 985 — Phil E 55 — Spike 988 — Mike 988 — Mark 989 — Ken (990 — Rand 990 — Rand 11 — Edga 991 — Ken (e Rawley Cruz rord Perry Nelson 2 Bochte (2) Langston bradley 1 Owen Davis 4 Reynolds Moore Langston (2) Griffey Jr. Holman y Johnson Griffey Sr. d Reynolds r Martinez
June 13, 1 Sept. 26, 1, 1, 194 April 15, 1 July 1, 194 May 2, 194 Aug. 1, 19 Sept. 19, 1 April 24, 1 April 16, 1 May 28, 19 Sept. 3, 15 May 6, 199 July 8, 195 Aug. 1, 2, 1	981 — Snan 982 — Todd 32 — Gene 982 — Gene 984 — Brucci 44 — Mark 985 — Phil E 55 — Spike 988 — Mike 988 — Mark 989 — Ken (990 — Rand 990 — Rand 11 — Edga 991 — Ken (e Rawley Cruz vid Perry Nelson 2 Bochte (2) Langston sradley 2 Owen Davis d Reynolds Moore Langston (2) Griffey Jr. Holman y Johnson Griffey Sr. d Reynolds r Martinez Griffey Jr. The Martinez Griffey Jr.
June 13, 1 Sept. 26, 1, 1, 194 April 15, 1 July 1, 194 May 2, 194 Aug. 1, 19 Sept. 19, 1 April 24, 1 April 16, 1 May 28, 19 Sept. 3, 15 May 6, 199 July 8, 195 Aug. 1, 2, 1	981 — Snan 982 — Todd 32 — Gene 982 — Gene 984 — Brucci 44 — Mark 985 — Phil E 55 — Spike 988 — Mike 988 — Mark 989 — Ken (990 — Rand 990 — Rand 11 — Edga 991 — Ken (e Rawley Cruz rord Perry Nelson Bochte (2) Langston Bradley Davis d Reynolds Moore Langston (2) Griffey Jr. Holman y Johnson Griffey Sr. d Reynolds r Martinez Griffey Jr. r Martinez Bosio Griffey Jr.
June 13, 1 Sept. 26, 1, 198 April 15, 1 July 1, 198 April 15, 1 July 1, 198 Aug. 1, 19 Sept. 12, 1 Sept. 19, 1 April 24, 1 April 16, 1 May 28, 19 July 8, 199 July 8, 199 July 8, 199 July 8, 191 July 25, 11 July 25, 11 July 25, 11 May 30, 1 June 25, 11 May 30, 1	981 — Snan 982 — Todd 32 — Gene 982 — Gene 982 — Brucce 34 — Mark 985 — Phil I 35 — Spike 38 — Alvin 88 — Harol 988 — Mike 988 — Mike 988 — Ken (Brian 990 — Rand 990 — Ken (Company 11 — Edga 991 — Ken (Company 11 — Edga 993 — Chris 993 — Chris 993 — Ken (Company 12 — Edga 993 — Chris 993 — Ken (Company 13 — Edga	e Rawley Cruz Cruz rd Perry Nelson e Bochte (2) Langston bradley e Owen Davis d Reynolds Moore Langston (2) Griffey Jr. Holman y Johnson Griffey Sr. d Reynolds r Martinez Friffey Jr. r Martinez Bosio Griffey Jr. r Martinez Bosio Griffey Jr.
June 13, 1 Sept. 26, 1, 198 April 15, 1 July 1, 198 April 15, 1 July 1, 198 Aug. 1, 19 Sept. 12, 1 Sept. 19, 1 April 24, 1 April 16, 1 May 28, 19 July 8, 199 July 8, 199 July 8, 199 July 8, 191 July 25, 11 July 25, 11 July 25, 11 May 30, 1 June 25, 11 May 30, 1	981 — Snan 982 — Todd 32 — Gene 982 — Gene 982 — Brucce 34 — Mark 985 — Phil I 35 — Spike 38 — Alvin 88 — Harol 988 — Mike 988 — Mike 988 — Ken (Brian 990 — Rand 990 — Ken (Company 11 — Edga 991 — Ken (Company 11 — Edga 993 — Chris 993 — Chris 993 — Ken (Company 12 — Edga 993 — Chris 993 — Ken (Company 13 — Edga	e Rawley Cruz rord Perry Nelson Bochte (2) Langston Bradley Davis d Reynolds Moore Langston (2) Griffey Jr. Holman y Johnson Griffey Sr. d Reynolds r Martinez Griffey Jr. r Martinez Bosio Griffey Jr.
June 13, 1 Sept. 26, 1 July 1, 198 April 15, 1 July 1, 198 Aug. 1, 198 Aug. 1, 19 Sept. 12, 1 Sept. 19, 1 April 16, 1 May 28, 14 Sept. 3, 15 May 6, 199 July 8, 199 Aug. 12, 1 Aug. 12, 1 Aug. 12, 1 July 25, 11 July 25, 11 July 29, 191 July 30, 11 July 30, 11	981 — Snan 982 — Todd 32 — Gaylc 982 — Gene 982 — Brucc 44 — Mark 985 — Phil E 55 — Spike 88 — Alvin 988 — Mark 989 — Ken (Brian 990 — Ken (Brian 990 — Ken (Chris 991 — Ken (Chris 993 — Ken (Chris 993 — Ken (Chris 994 — Ken (Chris 995 — Edga 995 — Edga 995 — Edga	e Rawley Cruz Cruz Cruz rord Perry Nelson e Bochte (2) Langston bradley e Owen Davis d Reynolds Moore Langston (2) Griffey Jr. Holman y Johnson Griffey Sr. d Reynolds r Martinez Bosio Griffey Jr. y Johnson r Martinez Bosio r Martinez Bosio r Martinez Bosio Rord Rord Rord Rord Rord Rord Rord Ror
June 13, 1 Sept. 26, 1 July 1, 198 April 15, 1 July 1, 198 Aug. 1, 198 Aug. 1, 19 Sept. 12, 1 Sept. 19, 1 April 16, 1 May 28, 14 Sept. 3, 15 May 6, 199 July 8, 199 Aug. 12, 1 Aug. 12, 1 Aug. 12, 1 July 25, 11 July 25, 11 July 29, 191 July 30, 11 July 30, 11	981 — Snan 982 — Todd 32 — Gaylc 982 — Gene 982 — Brucc 44 — Mark 985 — Phil E 55 — Spike 88 — Alvin 988 — Mark 989 — Ken (Brian 990 — Ken (Brian 990 — Ken (Chris 991 — Ken (Chris 993 — Ken (Chris 993 — Ken (Chris 994 — Ken (Chris 995 — Edga 995 — Edga 995 — Edga	e Rawley Cruz Cruz Cruz rd Perry Nelson e Bochte (2) Langston bradley e Owen Davis Griffey Jr. Friffey Jr. Holman Griffey Sr. d Reynolds Fr Martinez Bosio Friffey Jr. From Martinez Bosio Friffey Jr. From Martinez Bosio Friffey Jr. From Martinez Friffey Jr. Fri
June 13, 1 Sept. 26, 1 July 1, 198 April 15, 1 July 1, 198 Aug. 1, 198 Aug. 1, 19 Sept. 12, 1 Sept. 19, 1 April 16, 1 May 28, 14 Sept. 3, 15 May 6, 199 July 8, 199 Aug. 12, 1 Aug. 12, 1 Aug. 12, 1 July 25, 11 July 25, 11 July 29, 191 July 30, 11 July 30, 11	981 — Snan 982 — Todd 32 — Gaylc 982 — Gene 982 — Brucc 44 — Mark 985 — Phil E 55 — Spike 88 — Alvin 988 — Mark 989 — Ken (Brian 990 — Ken (Brian 990 — Ken (Chris 991 — Ken (Chris 993 — Ken (Chris 993 — Ken (Chris 994 — Ken (Chris 995 — Edga 995 — Edga 995 — Edga	e Rawley Cruz Cruz Cruz rord Perry Nelson E Bochte (2) Langston Fradley E Owen Davis Owen Davis G Reynolds Moore Langston (2) Griffey Jr. Foriffey Jr. Holman Y Johnson Friffey Jr. Martinez Bosio Griffey Jr. Wartinez Bosio Friffey Jr. Martinez Bosio Friffey Jr. Martinez Bosio Friffey Jr. Johnson F Martinez Bosio Friffey Jr. Johnson F Martinez Blowers Blowers Blowers Buhner
June 13, 1 Sept. 26, 1 July 1, 198 April 15, 1 July 1, 198 Aug. 1, 198 Aug. 1, 19 Sept. 12, 1 Sept. 19, 1 April 16, 1 May 28, 14 Sept. 3, 15 May 6, 199 July 8, 199 Aug. 12, 1 Aug. 12, 1 Aug. 12, 1 July 25, 11 July 25, 11 July 29, 191 July 30, 11 July 30, 11	981 — Snan 982 — Todd 32 — Gaylc 982 — Gene 982 — Brucc 44 — Mark 985 — Phil E 55 — Spike 88 — Alvin 988 — Mark 989 — Ken (Brian 990 — Ken (Brian 990 — Ken (Chris 991 — Ken (Chris 993 — Ken (Chris 993 — Ken (Chris 994 — Ken (Chris 995 — Edga 995 — Edga 995 — Edga	e Rawley Cruz Cruz Cruz rof Perry Nelson 2 Bochte (2) Langston 3 radley 2 Owen Davis d Reynolds Moore Langston (2) 3 raffley Jr. Holman y Johnson Griffey Jr. F Martinez Bosio Griffey Jr. y Johnson r Martinez Bosio Griffey Jr. y Johnson r Martinez Blowers Johnson r Martinez Blowers Johnson Griffey Jr. Staffley Jr. St
June 13, 1 Sept. 26, 1, 198 April 15, 1 July 1, 198 April 15, 1 July 1, 198 Aug. 1, 19 Sept. 12, 1 Sept. 19, 1 April 24, 1 April 16, 1 May 28, 19 July 8, 199 July 8, 199 July 8, 199 July 8, 191 July 25, 11 July 25, 11 July 25, 11 May 30, 1 June 25, 11 May 30, 1	981 — Snan 982 — Todd 32 — Gaylc 982 — Gene 982 — Brucc 44 — Mark 985 — Phil E 55 — Spike 88 — Alvin 988 — Mark 989 — Ken (Brian 990 — Ken (Brian 990 — Ken (Chris 991 — Ken (Chris 993 — Ken (Chris 993 — Ken (Chris 994 — Ken (Chris 995 — Edga 995 — Edga 995 — Edga	e Rawley Cruz Cruz Cruz rord Perry Nelson E Bochte (2) Langston Fradley E Owen Davis Owen Davis G Reynolds Moore Langston (2) Griffey Jr. Foriffey Jr. Holman Y Johnson Friffey Jr. Martinez Bosio Griffey Jr. Wartinez Bosio Friffey Jr. Martinez Bosio Friffey Jr. Martinez Bosio Friffey Jr. Johnson F Martinez Bosio Friffey Jr. Johnson F Martinez Blowers Blowers Blowers Buhner

Sept. 3, 1996 —

April 8, 1997 —

May 27, 1997 —

Alex Rodriguez

Ken Griffey Jr.

Joey Cora

June 9, 1997 —	Randy Johnson (3)
June 9, 1997 — Sept. 5, 1997 —	Ken Griffey Jr.
April 5, 1998 —	David Segui
May 10, 1998 —	Ken Griffey Jr.
June 28, 1998 —	Alex Rodriguez
July 5, 1998 —	Ken Griffey Jr. (9)
Sept. 5, 1999 —	Edgar Martinez
April 17, 2000 —	Alex Rodriguez (4)
May 22, 2000 —	Edgar Martinez
April 30, 2001 —	Kazuhiro Sasaki
Aug. 20, 2001 —	Mike Cameron
May 6, 2002 —	Mike Cameron (2)
Aug. 5, 2002 —	Edgar Martinez (7)
Aug. 8, 2004 —	Ichiro Suzuki
May 7, 2006 —	Joel Pineiro
June 4, 2006 —	Ichiro Suzuki
Sept. 24, 2006 —	Raul Ibañez
Aug. 12, 2007 —	Raul Ibañez
April 13, 2008 —	Raul Ibañez (3)
Sept. 26, 2010 —	Ichiro Suzuki (3)
June 3, 2012 —	Justin Smoak
Aug. 20, 2012 —	Félix Hernández
Aug. 20, 2012 — July 21, 2013 —	Brad Miller
April 27, 2014 —	Kyle Seager
June 8, 2014 —	Félix Hernández (2)
June 29, 2014 —	Kyle Seager (2)
April 20, 2015 —	Nelson Cruz
May 18, 2015 —	Brad Miller (2)
Aug. 17, 2015 —	Hisashi lwakuma
May 9, 2016 —	Robinson Canó
April 16, 2017 —	James Paxton
July 30, 2017 — May 13, 2018 —	James Paxton (2)
May 13, 2018 —	James Paxton (3)
June 24, 2018 —	Nelson Cruz (2)
Player of the Mont	h:
1 4070	D M

June 1979 —	Dan Meyer
April 1990 —	Ken Griffey Jr.
July 1992 —	Edgar Martinez
August 1992 —	Edgar Martinez
June 1995 —	Edgar Martinez
August 1996 —	Alex Rodriguez
April 1997 —	Ken Griffey Jr. (2)
May 2000 —	Edgar Martinez
May 2003 —	Edgar Martinez (5)
August 2004 —	Ichiro Suzuki
April 2015 —	Nelson Cruz

Pitcher of the Month:

June 1982 —	Jim Beattie
August 1987 —	Mark Langston
September 1988 —	 Mark Langston (2
June 1990 —	Randy Johnson
July 1991 —	Bill Krueger
September 1995 —	Norm Charlton
June 1997 —	Randy Johnson (2
September 1997 —	Jeff Fassero
June 2003 —	Freddy Garcia

```
June 2007 —
                  J.J. Putz
June 2009 —
                 Félix Hernández
July 2009 —
                 Jarrod Washburn
September 2009 — Félix Hernández
                 Cliff Lee
June 2010 —
July 2012 ---
                  Jason Vargas
August 2012 —
                 Félix Hernández
June 2014 —
                 Félix Hernández (4)
July 2017 —
                 James Paxton
```

Reliever of the Month:

July 2017 —	Edwin Díaz
April 2018 —	Edwin Díaz (2)
June 2018 —	Edwin Díaz (3)
July 2018 —	Edwin Díaz (4)
August 2018 —	Edwin Díaz (5)

Rookie of the Month:

April 2001 —	Ichiro Suzuki
May 2001 —	Ichiro Suzuki
August 2001 —	Ichiro Suzuki
September 2001 —	
August 2003 —	Rafael Soriano
April 2011 —	Michael Pineda
August 2011 —	Mike Carp

NEGRO LEAGUE BASEBALL MUSEUM AWARDS Andrew "Rube" Foster Award

/iiiaioii i	idad i dottoi Atti
(Executive	of the Year):
2001 —	Pat Gillick
2009 —	Jack Zduriencik

C.I. Taylor Legacy Award (Manager of the Year):

2001 — Lou Piniella

Buck Leonard Legacy Award (AL Batting Title): 2001 — Ichiro Suzuki

2004 — Ichiro Suzuki

James "Cool Papa" Bell Award (AL Stolen Base Title): 2001 — Ichiro Suzuki

Larry Doby Legend Award

(AL Rookie of the Year): 2001 — Ichiro Suzuki

COMMUNITY SERVICE AWARDS Hutch Award:

2003 — Jamie Moyer 2014 — Raul Ibañez

Roberto Clemente Award:

1991 — Harold Reynolds 2003 — Jamie Moyer 2004 — Edgar Martinez



Edgar Martinez received the Roberto Clemente Award in 2004.

MARINERS RECORDS (1977-2018) BATTING RECORDS

CLUB — SEASON

HIGHEST BATTING AVERAGE - .288 in 2001 (162 games) LOWEST BATTING AVERAGE — .233 in 2011 (162 games) MOST PLAYERS BATTING .300 OR OVER, 50 OR MORE GAMES — 4 in 1997, 2001 HIGHEST SLUGGING PCT — .485 in 1997 (162 games) LOWEST SLUGGING PCT — .339 in 2010 (162 games) MOST AT-BATS — 5,722 in 2004 (162 games) FEWEST AT-BATS — 5,336 in 1983 (162 games) MOST RUNS — 993 in 1996 (161 games) MOST RUNS, AT HOME — 473 in 1996 (81 games) MOST RUNS, ON ROAD — 520 in 1996 (80 games) MOST RUNS, AGAINST ONE CLUB — 140 vs. TEX. 20 games, 2001 (70 at home, 70 at TEX) MOST RUNS, ONE MONTH — 191 in May 1999 (27 games) FEWEST RUNS — 513 in 2010 (162 games) MOST HITS — 1,637 in 2001 (162 games) FEWEST HITS — 1,263 in 2011 (162 games) MOST PLAYERS, 100 OR MORE HITS - 9 in 2001 FEWEST PLAYERS, 100 OR MORE HITS — 3 in 1980, 1983 and 2014 MOST PLAYERS, 200 OR MORE HITS - 2 in 2001 MOST SINGLES — 1,170 in 2007 (162 games) FEWEST SINGLES - 864 in 2013 (162 games) MOST DOUBLES - 343 in 1996 (161 games) FEWEST DOUBLES — 211 in 1980 (163 games) MOST TRIPLES — 52 in 1979 (162 games) FEWEST TRIPLES - 16 in 2010 (162 games) MOST HOME RUNS — 264 in 1997 (162 games) MOST HOME RUNS, AT HOME BY MARINERS — 131 in 1997 (81 games) MOST HOME RUNS, AT HOME BY OPPONENTS - 118 in 2016 (81 games) MOST HOME RUNS, AT KINGDOME - 237 in 1996 (81 G) MOST HOME RUNS, AT T-MOBILE — 234 in 2016 (81 games) MOST HOME RUNS, ON ROAD — 133 in 1997 (81 games) MOST HOME RUNS, MONTH — 58 in May 1999 (27 games) MOST CONSECUTIVE GAMES, ONE OR MORE HOME RUNS 23, 6/20-7/19/13 (41 home runs) MOST TIMES. TWO OR MORE HOME RUNS BY ONE PLAYER. GAME - 23 in 1996 (161 games) MOST TIMES, THREE OR MORE HOME RUNS BY ONE PLAYER, GAME — 3 in 1996 (161 games) MOST TIMES. FIVE OR MORE HOME RUNS. GAME — 5 in 1999 (162 games) MOST GRAND SLAMS — 11 in 1996 & 2000 MOST HOME RUNS, PH - 5 in 1994, 1996 & 2015 MOST PLAYERS, 10 OR MORE HOME RUNS - 9 in 1988 (161 games), 1997 (162 games), 2013 (162), 2015 (162 games), 2016 (162 games) MOST PLAYERS, 20 OR MORE HOME RUNS — 6 in 1997 (162 games) MOST PLAYERS, 30 OR MORE HOME RUNS — 3 in 1996 (161 games), 1997 (162 games), 2016 (162 games) MOST PLAYERS, 40 OR MORE HOME RUNS — 2 in 1996 (161 games), 1997 (162 games), 1998 (161 games), 1999 (162 games) MOST HOME RUNS BY TWO PLAYERS — 98 in 1998 (Ken Griffey Jr. 56. Alex Rodriguez 42) (161 games) MOST HOME RUNS BY THREE PLAYERS — 129 in 1996 (Ken Griffey Jr. - 49, Jay Buhner - 44, Alex Rodriguez - 36) (161 games)

MOST HOME RUNS VS. ONE CLUB — 33, vs. OAK in 2017

MOST EXTRA-BASE HITS — 607 in 1996 (161 games); 343

FEWEST HOME RUNS - 97 in 1978 (160 games)

doubles, 19 triples, 245 home runs

MOST TOTAL BASES - 2,741 in 1996 (161 games)

FEWEST TOTAL BASES — 1,836 in 2010 (162 games)

FEWEST EXTRA-BASE HITS — 344 in 2010 (162 games); 227 doubles, 16 triples, 101 home runs MOST RBI — 954 in 1996 (161 games) FEWEST RBI — 485 in 2010 (162 games) MOST PLAYERS, 100 OR MORE RBI — 4 in 1996 (161 G) MOST WALKS — 775 in 2000 (162 games) MOST INTENTIONAL WALKS — 73 in 1993 (162 games) FEWEST WALKS — 389 in 2007 (162 games) FEWEST INTENTIONAL WALKS — 17 in 2018 (162 games) MOST STRIKEOUTS — 1,353 in 2013 (162 games) FEWEST STRIKEOUTS — 702 in 1978 (160 games) MOST SACRIFICE HITS — 106 in 1980 (163 games) FEWEST SACRIFICE HITS — 14 in 2017 (162 games) MOST SACRIFICE FLIES — 72 in 2002 (162 games) FEWEST SACRIFICE FLIES — 28 in 2013 (162 games) MOST HIT BY PITCH — 78 in 2017 (162 games) FEWEST HIT BY PITCH — 19 in 1980 (163 games) MOST GIDP — 158 in 1979 (162 games) FEWEST GIDP — 82 in 2011 (162 games) MOST STOLEN BASES — 174 in 1987, 2001 (162 games) FEWEST STOLEN BASES — 49 in 2013 (162 games) MOST RUNNERS LEFT ON BASE — 1,257 in 2001 (162 G) FEWEST RUNNERS LEFT ON BASE - 1,008 in 2014 (162 G)

CLUB — GAME

MOST AT-BATS (9 inn.) - 50, at MIN (6/11/96) MOST RUNS — 22, vs. DET (4/29/99) MOST RUNS, OPPONENT — 22, at BOS (8/15/15) MOST RUNS, SHUTOUT — 14, vs. CAL (8/7/87); vs. MIN (5/15/00): at BAL (9/16/00) MOST RUNS, SHUTOUT, OPP. — 15, at MIN (7/10/77) MOST RUNS, INNING — 11, vs. DET, 5th inn. (4/29/99) MOST RUNS, INNING, OPPONENT — 11, at CWS, 6th inn. (9/15/83); vs. TOR, 9th inn. (7/20/84); vs. TB, 8th inn. (5/28/00); vs. CWS, 4th inn. (4/18/00) MOST RUNS, BOTH CLUBS — 32, at BOS (22), SEA (10) on 8/15/15 MOST HITS - 24, at MIN (6/11/96); at ANA (9/22/04)

MOST HITS, OPPONENT - 28, at MIN (6/13/17) MOST HITS, INNING - 9, vs. NYY 2nd inn. (8/29/86); at MIL, 8th inn. (7/18/91); vs. TEX, 5th inn. (6/28/96) MOST HITS, BOTH CLUBS - 42, 2x, last: SEA (14) at MIN (28) (6/13/17)

FEWEST HITS — 0, at CAL, Langston-Witt (4/11/90); at NYY, Gooden (5/14/96); vs. CWS, Humber (4/21/12) MOST DOUBLES — 8, 6x, last: at ATL (6/20/08) MOST TRIPLES — 3, at TOR (8/30/79); vs. DET (5/31/86); vs. CWS (6/13/86); at BOS (5/13/87); at SD (6/24/05) MOST HOME RUNS — 7, vs. OAK (4/11/85); at MIL

(7/31/96); at ANA (7/5/99); at CWS (5/2/02) MOST HOME RUNS, OPPONENTS — 8, vs. CLE (7/16/04) MOST HOME RUNS, BOTH CLUBS - 10, SEA (4) at COL (6) (6/9/99)

MOST HOME RUNS, INNING — 4, vs. OAK, 3rd inn. (9/21/96): at CWS, 1st inn. (5/2/02) MOST RUNS BATTED IN — 22, vs. DET (4/29/99) MOST TOTAL BASES — 44, at TOR (4/16/00)

MOST STOLEN BASES — 6. vs. BOS (7/20/04): vs. TOR (5/9/02 - 11 inn.)

MOST STOLEN BASÉS, OPPONENT — 8, at OAK (7/29/89) MOST BASES ON BALLS (9 inn.) — 14. vs. DET (6/15/91) MOST STRIKEOUTS — 20, at BOS (4/29/86); at LAA (9/25/12) MOST SACRIFICE HITS (9 inn.) - 5, at MIN (8/1/78) MOST SACRIFICE FLIES - 5, 2x, last: vs. KC (4/15/08) MOST PINCH-HIT HOME RUNS — 2, vs. NYY (4/27/79) MOST PINCH-HIT HOME RUNS, INNING - 2, vs. NYY, 8th inn. (4/27/79)

MOST LEFT ON BASE (9 inn.) — 18, at SD (6/27/08) FEWEST LEFT ON BASE — 0, 10x; last vs. CWS (4/21/12)

CLUB - EXTRA INNINGS

MOST AT-BATS — 80, at BOS, 20 inn. (9/3/81) MOST RUNS — 16, at KC, 11 inn. (9/8/02) MOST RUNS, OPP — 15, at CLE, 11 inn. (8/5/01) MOST RUNS IN EXTRA INNING — 8, at KC, 11th (9/8/02) MOST RUNS IN AN EXTRA INNING, OPP. — 8, vs. TEX, 11th inning (8/8/15), vs. TEX, 11th inning (9/23/91) MOST HITS — 24, at BOS, 20 inn. (9/3/81) MOST HITS, OPPONENT — 24, vs. MIN, 11 inn. (9/29/89) MOST HITS, BOTH CLUBS — 47, at BOS (9/3/81) MOST BASES ON BALLS — 16, vs. TOR, 11 inn. (5/9/02) MOST STRIKEOUTS — 19, vs. CWS, 11 inn. (8/30/15), vs. CWS, 16 inn. (6/5/13) & vs. DET, 14 inn. (4/17/13) MOST SACRIFICE HITS — 5, at MIN, 13 inn. (7/13/80) MOST LEFT ON BASE — 22, at BOS, 20 inn. (9/3/81) MOST INN., TWO CONSECUTIVE EX-INNINGS GAMES -31, 11 inn. at BAL (9/2/81); 20 inn. at BOS (9/3/81) MOST CONSECUTIVE EXTRA-INNING — 4 (9/16-19/02) INDIVIDUAL — SEASON HIGHEST BATTING AVG - .372, Ichiro Suzuki (2004) MOST GAMES — 162, Ruppert Jones & Willie Horton (1979); Raul Ibañez (2005, '08), Ichiro (2005, '08, '10) MOST AT-BATS - 704, Ichiro Suzuki (2004) MOST PLATE APPEARANCES — 762, Ichiro Suzuki (2004) MOST RUNS — 141, Alex Rodriguez (1996) MOST HITS - 262, Ichiro Suzuki (2004) MOST MULTI-HIT GAMES — 80, Ichiro Suzuki (2004) MOST TOTAL BASES — 393, Ken Griffey Jr. (1997) MOST DOUBLES — 54, Alex Rodriguez (1996) MOST TRIPLES — 12, Ichiro Suzuki (2005) MOST HOME RUNS — 56, Ken Griffey Jr. (1997 & 1998) MOST RBI — 147, Ken Griffey Jr. (1997) LONGEST HITTING STREAK — 27, Ichiro Suzuki (2009) LONGEST HIT STREAK, START OF SEASON — 16, J. Cora (1998) MOST SACRIFICE HITS — 17, Chone Figgins (2010) MOST SACRIFICE FLIES - 13, Bret Boone (2001); Mike Cameron (2001) MOST WALKS — 123, Edgar Martinez (1996) MOST INTENTIONAL WALKS - 27, Ichiro Suzuki (2002) MOST STRIKEOUTS - 176, Mike Cameron (2002) FEWEST STRIKEOUTS (502 PA) - 32, Joey Cora (1996)

MOST SACRIFICE HITS — 17, Chone Figgins (2010)

MOST SACRIFICE FLIES — 13, Bret Boone (2001); Mike
Cameron (2001)

MOST WALKS — 123, Edgar Martinez (1996)

MOST WALKS — 123, Edgar Martinez (1996)

MOST INTENTIONAL WALKS — 27, Ichiro Suzuki (2002)

MOST STRIKEOUTS — 176, Mike Cameron (2002)

FEWEST STRIKEOUTS (502 PA) — 32, Joey Cora (1996)

MOST STOLEN BASES — 60, Harold Reynolds (1987)

HIGHEST STOLEN BASE PCT (min. 20 SB) — 96.4 (27-for-28), James Jones (2014)

MOST CONSECUTIVE STOLEN BASES — 39, Ichiro Suzuki
(2006) (extended to AL record 45 in 2007)

MOST HIT BY PITCH — 19, Jose Guillen (2007)

HIGHEST PINCH-HIT AVERAGE (min. 15 AB) — .667
(10x15), Henry Cotto (1991)

MOST PINCH HITS — 12, Larry Milbourne (1979)

MOST GROUNDED INTO DP — 29, Jim Presley (1985)

FEWEST GROUNDED INTO DOUBLE PLAYS (100 GAME

MIN.) — 1, J. Simpson in 105 games (1982); K. Phelps

in 101 games (1984); Ichiro in 146 games (2009); M.

Saunders in 100 games (2010)
MOST EXTRA-BASE HITS — 93, Ken Griffey Jr. (1997)
HIGHEST SLUGGING PCT — .674, Ken Griffey Jr. (111 G in 1994). .646 Griffey Jr. (157 G in 1997)

HIGHEST ON-BASE PCT — .479, Edgar Martinez (1995)
MOST REACHED BASE ON CATCHER'S INTERFERENCE —
6, Bob Stinson (1978)

MOST HR, KINGDOME — 30, Ken Griffey Jr. (1998)
MOST HOME RUNS, T-MOBILE — 21, R. Sexson (2005); N. Cruz (2018)
MOST HOME RUNS, ROAD — 29, Ken Griffey Jr. (1997)
MOST GRAND SLAMS — 5, Richie Sexson (2006)
MOST CONSECUTIVE GAMES HITTING HOME RUN — 8,
Ken Griffey Jr. (7/20-28/93)

MOST CONSECUTIVE HITS — 9, Raul Ibañez (9/22-23/04); Danny Valencia (6/2-4/17) MOST CONSECUTIVE TIMES REACHING BASE SAFELY
— 11, Ken Griffey Jr. (4/23-27/89); Raul Ibañez
(9/22-23/04)

MOST CONSECUTIVE GAMES PLAYED — 396, Ichiro Suzuki (7/11/04-9/25/06)

INDIVIDUAL — GAME

MOST HITS — 6, Raul Ibañez at ANA (9/22/04)
MOST HITS, EXTRA INNINGS — 5, J. Simpson at
CLE, (8/27/79); D. Meyer at DET (6/2/80); J.
Essian at OAK, (4/11/82, G#1); T. Martinez vs. OAK
(6/29/92); Ichiro at ANA (7/29/04); R. Winn at DET
(8/21/04); W. Bloomquist vs. TEX (9/19/06); Ichiro
vs. OAK (9/25/06); R. Canó at BOS (8/16/15)

MOST AT-BATS — 7, Joey Cora at MIN (6/11/96)
MOST AT-BATS, EXTRA INNINGS — 10, Joe Simpson
& Bruce Bochte, at BOS (9/3/81)

MOST RUNS — 5, Ken Griffey Jr. vs. NYY (5/24/96); Edgar Martinez vs. MIN (5/17/99); Alex Rodriguez at TOR (4/16/00); Adrian Beltré vs. TEX (9/1/08)

MOST DOUBLES — 3, 28 times; last done by Mitch Haniger at LAA (9/30/16)

MOST TRIPLES — 2, 14x; last K. Séager at NYY (6/2/14) MOST HOME RUNS — 4, Mike Cameron at CWS (5/2/02); 3 HR, 11x; last by Jose Lopez at TOR (9/22/10)

MOST CONSECUTIVE HOME RUNS — 4, Mike Cameron at CWS (5/2/02); 3 HR, Gorman Thomas vs. OAK (4/11/85); Ken Griffey Jr. vs. NYY (5/24/96)

MOST HOMÈ RUNS, ÓPP — 3, Ď. DeCinces (CAL at SEA, 9/8/82); D. Ford (BAL at SEA, 7/20/83); D. Kingman (OAK at SEA, 4/16/84); A. Belle (SEA at CLE, 12 inn., 9/6/92) J. Canseco (SEA at TEX, 6/13/94); J. Valentin (SEA at BOS, 10 inn., 6/2/95); C. Ripken Jr. (SEA vs. BAL, 5/28/96); T. Martinez (NYY at SEA, 4/2/97); N. Garciaparra (SEA at BOS, 5/10/99); C. Woodward (SEA at TOR, 10 inn., 8/7/02); V. Martinez (CLE at SEA, 7/16/04); M. Teixeira (SEA at ATL, 6/22/08); A. Ethier (SEA at LAD, 6/26/09); E. Rosario (SEA at MIN, 6/13/17)

MOST RBI — 8, Ä. Davis vs. TOR (5/9/86); M. Blowers vs. BOS (5/24/95); M. Cameron at NYY (8/19/01) MOST STOLEN BASES — 4, J. Cruz vs. CLE (5/24/83); H. Reynolds vs. MIN (6/10/88); H. Cotto at TEX in

10 inn., (6/23/90); M. McLemore vs. BAL (5/30/01); Ichiro vs. BOS (7/20/04) & vs. TEX (8/4/10); J. Segura vs. TEX in 11 inn. (5/15/18)

MOST WALKS — 5, T. Martinez at TOR (4/14/93, 10 inn.); A. Rodriguez vs. KC (4/23/00); R. Henderson vs. TOR (7/30/00); E. Martinez at TEX (6/24/04, 18 inn.)

MOST INTENTIONAL WALKS — 3, Ichiro Suzuki vs. TEX (9/27/05); Edgar Martinez at NYY (5/15/04) MOST STRIKEOUTS — 5, N. Cruz vs. B0S (7/25/17); L. Martin vs. DET (8/9/16); K. Shoppach vs. CWS (6/5/13); B. Hall at OAK (9/5/09); M. Olivo at ANA (7/29/04)

ALL-TIME T-MOBILE PARK HOME RUN LEADERS

IOME RUN LEADE	H3
Nelson Cruz	83
Raúl Ibañez	83
Kyle Seager	67
Bret Boone	62
Robinson Canó	57
Adrian Beltre	56
Richie Sexson	55
Edgar Martinez	54
Ichiro Suzuki	54
Mike Zunino	47
John Olerud	42

PITCHING RECORDS

CLUB - SEASON

 $\begin{array}{l} \hbox{LOWEST ERA} \longrightarrow 3.17 \hbox{ in 2014 (162 games)} \\ \hbox{HIGHEST ERA} \longrightarrow 5.24 \hbox{ in 1999 (162 games)} \end{array}$ MOST COMPLETE GAMES — 39 in 1987 (162 games) FEWEST COMPLETE GAMES — 1 in 2017 (162 games) MOST SHUTOUTS — 15 in 2003 (162 games) FEWEST SHUTOUTS — 1 in 1977 (162 games) CONSECUTIVE SCORELESS INN — 31.0, July 7-13, 1991 MOST SAVES — 60 in 2018 (162 games) FEWEST SAVES - 20 in 1978 (160 games) MOST HITS ALLOWED — 1,613 in 1999 (162 games) FEWEST HITS ALLOWED — 1,240 in 2014 (162 games) MOST RUNS — 905 in 1999 (162 games) FEWEST RUNS — 554 in 2014 (162 games) MOST EARNED RUNS — 834 in 1999 (162 games) FEWEST EARNED RUNS — 512 in 2014 (162 games) MOST HOME RUNS — 237 in 2017 (162 games) FEWEST HOME RUNS — 114 in 1989 (162 games) MOST HIT BATTERS — 72 in 2004 (162 games); 2018 (162 games) MOST BASES ON BALLS — 684 in 1999 (162 games) FEWEST BASES ON BALLS — 400 in 2018 (162 games) MOST STRIKEOUTS — 1,328 in 2018 (162 games) FEWEST STRIKEOUTS — 630 in 1978 (160 games) MOST WILD PITCHES — 82 in 1991 (162 games) FEWEST WILD PITCHES — 31 in 1978 (160 games) and 1980 (163 games) MOST BALKS - 55 in 1988 (161 games)

CLUB - GAME

MOST WALKS — 15, at MIL (7/17/91)
MOST STRIKEOUTS — 21, vs. CLE, 12 inn. (9/28/86), vs. CWS, 12 inn. (3/31/96), vs. DET, 14 inn (4/17/13)
MOST WILD PITCHES — 4, vs. CWS (9/29/84), vs. BAL (4/9/93), vs. MIN (8/17/08), vs. TB (4/22/09), at MIN (9/21/11)

MOST BALKS - 4, vs. DET (7/18/88)

INDIVIDUAL - SEASON

MOST WINS — 21, Jamie Moyer (2003)
MOST LOSSES — 19, Matt Young (1985); Mike Moore (1987)
HIGHEST WINNING % — .900, Randy Johnson (1995)
MOST CONSECUTIVE WINS — 16, Randy Johnson
(8/11/95-5/2/97)

MOST CONSECUTIVE WINS, ONE SEASON — 10, Paul Abbott (5/28-8/6/01); Jamie Moyer (7/23-9/24/01) MOST CONSECUTIVE WINS, START OF SEASON, STARTER

— 8, Aaron Sele (2001)
MOST CONSECUTIVE WINS, START OF SESAON,
RELIEVER — 8, Arthur Rhodes (2001)

MOST CONSECUTIVE WINS, RELIEVER — 10, Arthur Rhodes (10/1/00-4/9/02)

MOST CONSECUTIVE LOSSÉS — 16, Mike Parrott (1980) MOST GAMES — 78, Ed Vande Berg (1982) MOST GAMES STARTED — 37, Mike Moore (1986)

MOST RELIEF APPEARANCES — 78, Ed Vande Berg (1982)

MOST COMPLETE GAMES — 14, Mike Moore (1985); Mark Langston (1987) MOST SHUTOUTS WON — 5, Félix Hernández (2012)

MOST SHUTOUTS LOST — 6, Jamie Moyer (2006) MOST 1-0 SHUTOUTS WON — 4, Félix Hernández (2012) MOST GAMES FINISHED — 65, J.J. Putz (2007); Edwin Díaz (2018)

MOST SAVES — 57, Edwin Díaz (2018) MOST CONSECUTIVE SAVES — 31, J.J. Putz (9/30-06-7/20/07) MOST INNINGS — 272.0. Mark Langston (1987) MOST BATTERS FACING PITCHER — 1.152, Mark Langston (1987) MOST RUNS - 145. Mike Moore (1987) MOST EARNED RUNS — 129. Mark Langston (1986) MOST HITS — 279, Mike Moore (1986) MOST BASES ON BALLS - 152, R. Johnson (1991) MOST INTENTIONAL BASES ON BALLS - 16, Mike Parrott (1979), Shane Rawley (1980) MOST STRIKEOUTS — 308, Randy Johnson (1993) MOST STRIKEOUTS, RELIEVER — 124, Edwin Díaz (2018) MOST HIT BATTERS — 18, Randy Johnson (1992) MOST WILD PITCHES — 18, Félix Hernández (2014) MOST BALKS - 11, Rod Scurry (1988) MOST HOME RUNS ALLOWED — 44, Jamie Moyer (2004) LOWEST ERA (STARTER) — 2.14, Félix Hernández (2014) LOWEST ERA (RELIEVER) — 1.38, J.J. Putz (2007) MOST CONSECUTIVE HITLESS INNINGS — 13.1, John Montague (7/22-30/77) MOST CONSECUTIVE BATTERS RETIRED — 33. John Montague (7/22-30/77) MOST CONSECUTIVE SHUTOUT INNINGS (STARTER) — 34.0. Mark Langston (9/14-29/88) MOST CONSECUTIVE SHUTOUT INNINGS (RELIEVER) — 28.2, Shigetoshi Hasegawa (6/1-8/22/03) MOST CONSECUTIVE SHUTOUT INNINGS (START OF CAREER) — 19.1. Carson Smith (9/1/14-5/3/15) MOST CONSECUTIVE SHUTOUT APPEARANCES (START OF CAREER) — 20. Carson Smith (9/1/14-4/30/15) MOST CONSECUTIVE INNINGS. ALLOWING NO HOME RUNS — 86, Shane Rawley (1978-79)

INDIVIDUAL — GAME

MOST CONSECUTIVE GAME APPEARANCES — 7. Ed.

Vande Berg (4/5-4/13/84)

MOST INNINGS — 11. Mike Moore, vs. CAL (8/14/85, G#1) FEWEST HITS — 0, Randy Johnson vs. DET (6/2/90); Chris Bosio vs. BOS (4/22/93); Félix Hernández vs. TB (8/15/12); Hisashi Iwakuma vs. BAL (8/12/15); James Paxton (5/8/18 at TOR) MOST HITS - 15, Greg Hibbard at OAK (5/24/94) MOST EARNED RUNS - 11, Jamie Moyer at CWS (8/9/00): Rvan Rowland-Smith at CWS (7/27/10) MOST HOME RUNS — 5. CWS vs. Mark Langston (4/19/88): BOS vs. Jamie Moyer (7/21/06); ARI vs. Jason Vargas (6/20/12): CLE vs. Erasmo Ramírez (4/27/18) MOST WALKS — 11. Rick Jones at TEX (6/18/77) MOST STRIKEOUTS - 19, Randy Johnson vs. OAK (6/24/97) & vs. CWS (8/8/97) MOST CONSECUTIVE STRIKEOUTS — 7. Mark Langston vs. TEX (6/15/84) MOST WILD PITCHES — 4. R.A. Dickey vs. MIN (8/17/08) MOST BALKS — 4. Gene Walter vs. DET (7/18/88)

MARINERS 7+ RBI GAMES

Dan Meyer, 5/7/79 at NYY
Alvin Davis, 5/9/86 vs. TOR
Mickey Brantley, 9/14/87 vs. CLE
Brian Giles, 5/17/90 at TOR
Mike Blowers, 5/24/95 vs. BOS
Mike Blowers, 8/18/95 vs. BOS
Butch Huskey, 5/17/99 vs. MIN
Alex Rodriguez, 4/16/00 at TOR
Alex Rodriguez, 9/30/00 at LAA
Bret Boone, 6/4/01 vs. TEX
Mike Cameron, 8/19/01 at NYY
John Olerud, 8/2/03 vs. CWS
Nelson Cruz, 7/23/16 at TOR
Mike Zunino, 6/3/17 vs. TB
Nelson Cruz, 6/22/18 at BOS

GENERAL RECORDS

CLUB - SEASON

MOST WINS, SEASON - 116, 2001 (MLB Record)

MOST WINS, HOME — 57, 2001 MOST WINS, ROAD — 59, 2001 MOST LOSSES, SEASON — 104, 1978

 $\begin{array}{l} {\rm MOST\ LOSSES,\ HOME --52,\ 1977} \\ {\rm MOST\ LOSSES,\ ROAD --58,\ 1980} \end{array}$

MOST CONSECUTIVE WINS — 15, (5/23-6/8/01) MOST CONSECUTIVE LOSSES — 17, (7/6-26/11)

MOST CONSECUTIVE WINS, HOME — 11, (5/20-6/8/01) MOST CONSECUTIVE LOSSES, HOME — 11, (8/16-9/10/89)

MOST CONSECUTIVE WINS, ROAD — 13, (5/15-6/5/03) MOST CONSECUTIVE LOSSES, ROAD — 15, (6/22-7/28/04)

MOST CONSECUTIVE LOSSES, ROAD — 15, (6/22-//28/04 MOST CONSECUTIVE SERIES WON — 29, (8/00-9/23/01)

MOST SHUTOUTS WON — 15 in 2003

MOST 1-0 GAMES — Overall: 9 in 2012 (6-3); Won: 6 in 2012; Lost: 5 in 2014

MOST SERIES SWEPT - 16, 2001

BEST HOMESTANDS — 6-0 (4/9-14/85); 6-0 (4/15-21/91); 11-1 (5/29-6/10/01); 8-1 (8/13-22/12); 8-1 (8/6-14/14); 7-1 (9/18-27/95)

MoŠT WINS, HÓMESTAND — 11 (5/29-6/10/01) BEST TRIPS — 10-0 (4/8-17/02); 6-0 (9/15-20/00); 6-0 (9/9-9/14/16); 11-1 (5/27-6/8/03); 6-2 (6/4-13/82); 6-2 (5/5-13/87); 4-1 (6/29-74/82); 7-2 (4/6-4/15/01);

5-1 (4/24-4/29/01); 5-1 (5/8-5/13/01); 5-1 (5/22-5/28/01); 5-1 (7/18-7/23/01); 5-1 (5/17-5/22/16) WORST TRIP — 0-11 (8/10-20/06); 0-11 (9/11-21/08)

LONGEST TRIP — 20 games (7/21-8/11/94) MOST ONE-RUN GAMES — 60 in 2016 (30-30)

MOST ONE-RUN WINS — 36 in 2018

MOST ONE-RUN LOSSES — 31 in 1978 BEST RECORD IN ONE-RUN GAMES — 26-12 in 2001 MOST WINS VS. ONE CLUB — 15, vs. ANA (2001); vs. TEX (2001)

MOST CONSECUTIVE WINS VS. ONE CLUB — 10, vs. KC (6/14-9/24/85); vs. BAL (6/22/00-5/31/01) MOST LOSSES VS. ONE CLUB — 17, vs. OAK (2006)

MOST CONSECUTIVE LOSSES VS. ONE CLUB — 15, vs. BOS (1978); vs. OAK (2006)

MOST PLAYERS USED, SEASON — 61 in 2017 FEWEST PLAYERS USED, SEASON — 34 in 1978 MOST PITCHERS USED, SEASON — 40 in 2017 MOST ROOKIES USED, SEASON — 23 in 2006

CLUB — GAME

LARGEST WINNING MARGIN — 17, SEA (19) vs. TEX (2) (5/20/94)

LARGEST LÓSING MARGIN — 17, SEA (3) at DET (20) (4/17/93)

LARGEST MARGIN OF COMEBACK— 10 runs, 6/2/16 at SD (12-2 deficit, won 16-13)

OLDEST MARINERS PLAYER — Gaylord Perry, 44 years, 9 months & 7 days on 6/22/83

YOUNGEST MARINERS PLAYER — Edwin Nunez, 18 years, 10 months & 11 days on 4/7/82

YOUNGEST MARINERS BATTERY — Pitcher Edwin Nunez (19 yrs.) & catcher Orlando Mercado (20 yrs.) on 9/19/82

OLDEST MARINERS BATTERY — Pitcher Jamie Moyer (42 yrs.) and catcher Pat Borders (42 yrs.) on 7/27/05

9-INNING GAME

MOST POSITION PLAYERS USED — 19, vs. CWS (9/18/80) MOST PITCHERS USED — 9, at TOR (9/25/14) EXTRA-INNING GAME

MOST PITCHERS USED — 11, at TEX (9/25/92)

CLUB — LENGTH OF GAME

LONGEST GAME, INNINGS —

Home, 19, vs. BOS (8/1/00); Road, 20, at BOS (9/3-4/81); at CAL (4/13-14/82)

LONGEST GAME, TIME, 9-INNINGS — Home, 4:08 vs. NYY (8/30/00)

Road, 4:20 at BAL (5/17/96) LONGEST GAME, TIME, EXTRA-INNINGS — Home, 5:44 vs. BAL, 18 inn. (9/18/12) Road, 6:06 at CAL, 20 inn. (4/13-14/82)

SHORTEST GAME, TIME —

Home, 1:40 vs. TOR (7/16/80) Road, 1:39 at CWS (4/16/05)

MOST CONSECUTIVE EXTRA INNING GAMES — 4. (9/16-19/02)

N THE KINGDOME YEAR SEA OPP TOTAL TOTAL 1977						
YEAR SEA OPP TOTAL TOTAL 1977 75 103 178 133 1978 58 93 151 97 1979 88 94 *182 132 1980 74 99 *173 104 1981# 52 53 *105 89 1982 78 104 182 130 1983 64 80 144 111 1984 68 82 150 129 1985 92 74 166 171 1986 97 99 196 158 1987 103 115 218 161 1988 97 82 *179 148 1989 68 67 135 134 1990 49 60 109 107 1991 69 69 138 126 1992 78					HOM	E RI
1977 75 103 178 133 1978 58 93 151 97 1979 88 94 *182 132 1980 74 99 *173 104 1981# 52 53 *105 89 1982 78 104 182 130 1983 64 80 144 111 1984 68 82 150 129 1985 92 74 166 171 1986 97 99 196 158 1987 103 115 218 161 1988 97 82 *179 148 1989 68 67 135 134 1990 49 60 109 107 1991 69 69 138 126 1993 74 66 140 161 1995 101 73 <th>IN THE KIN</th> <th>IGDOME</th> <th></th> <th></th> <th>M's SEASOI</th> <th>N</th>	IN THE KIN	IGDOME			M's SEASOI	N
1978	YEAR	SEA	OPP	TOTAL	TOTAL	
1978	1977	75	103	178	133	_
1980	1978					
1981# 52 53 *105 89 1982 78 104 182 130 1983 64 80 144 111 1984 68 82 150 129 1985 92 74 166 171 1986 97 99 196 158 1987 103 115 218 161 1988 97 82 *179 148 1989 68 67 135 134 1990 49 60 109 107 1991 69 69 138 126 1992 78 63 141 149 1993 74 66 140 161 1994+ 63 44 107 153 1995^\triangle 101 73 174 182 1996 121 116 237 245 1997 142 102 244 *264 1998 117 101 218 234 19998 117 101 218 234 19998 175 59 134 *244	1979	88	94	*182	132	
1982	1980	74	99	*173	104	
1983 64 80 144 111 1984 68 82 150 129 1985 92 74 166 171 1986 97 99 196 158 1987 103 115 218 161 1988 97 82 *179 148 1989 68 67 135 134 1990 49 60 109 107 1991 69 69 138 126 1992 78 63 141 149 1993 74 66 140 161 1994+ 63 44 107 153 1995^ 101 73 174 182 1996 121 116 237 245 1997 142 102 244 *264 1998 117 101 218 234 1999 75	1981#	52	53	*105	89	
1984	1982	78	104	182	130	
1985 92 74 166 171 1986 97 99 196 158 1987 103 115 218 161 1988 97 82 *179 148 1989 68 67 135 134 1990 49 60 109 107 1991 69 69 138 126 1992 78 63 141 149 1993 74 66 140 161 1994+ 63 44 107 153 1995^ 101 73 174 182 1996 121 116 237 245 1997 142 102 244 *264 1998 117 101 218 234 1999\$ 75 59 134 *244	1983	64	80	144	111	
1986 97 99 196 158 1987 103 115 218 161 1988 97 82 *179 148 1989 68 67 135 134 1990 49 60 109 107 1991 69 69 138 126 1992 78 63 141 149 1993 74 66 140 161 1994+ 63 44 107 153 1995^ 101 73 174 182 1996 121 116 237 245 1997 142 102 244 *264 1998 117 101 218 234 1999\$ 75 59 134 *244	1984					
1987 103 115 218 161 1988 97 82 *179 148 1989 68 67 135 134 1990 49 60 109 107 1991 69 69 138 126 1992 78 63 141 149 1993 74 66 140 161 1994+ 63 44 107 153 1995^\() 101 73 174 182 1996 121 116 237 245 1997 142 102 244 *264 1998 117 101 218 234 1999\$ 175 59 134 *244 244	1985	92	74	166	171	
1988 97 82 *179 148 1989 68 67 135 134 1990 49 60 109 107 1991 69 69 138 126 1992 78 63 141 149 1993 74 66 140 161 1994+ 63 44 107 153 1995^ 101 73 174 182 1996 121 116 237 245 1997 142 102 244 *264 1998 117 101 218 234 1999‡ 75 59 134 *244						
1989 68 67 135 134 1990 49 60 109 107 1991 69 69 138 126 1992 78 63 141 149 1993 74 66 140 161 1994+ 63 44 107 153 1995^ 101 73 174 182 1996 121 116 237 245 1997 142 102 244 *264 1998 117 101 218 234 1999\$* 75 59 134 *244						
1990 49 60 109 107 1991 69 69 138 126 1992 78 63 141 149 1993 74 66 140 161 1994+ 63 44 107 153 1995 101 73 174 182 1996 121 116 237 245 1997 142 102 244 "264 1998 117 101 218 234 1999‡ 75 59 134 "244						
1991 69 69 138 126 1992 78 63 141 149 1993 74 66 140 161 1994+ 63 44 107 153 1995^ 101 73 174 182 1996 121 116 237 245 1997 142 102 244 *264 1998 117 101 218 234 1999‡ 75 59 134 *2244						
1992 78 63 141 149 1993 74 66 140 161 1994+ 63 44 107 153 1995^\infty 101 73 174 182 1996 121 116 237 245 1997 142 102 244 *264 1998 117 101 218 234 1999‡ 75 59 134 *244						
1993 74 66 140 161 1994+ 63 44 107 153 1995 101 73 174 182 1996 121 116 237 245 1997 142 102 244 "264 1998 117 101 218 234 1999‡ 75 59 134 "244						
1994+ 63 44 107 153 1995^ 101 73 174 182 1996 121 116 237 245 1997 142 102 244 *264 1998 117 101 218 234 1999‡ 75 59 134 *244						
1995^ 101 73 174 182 1996 121 116 237 245 1997 142 102 244 *264 1998 117 101 218 234 1999‡ 75 59 134 *244						
1996 121 116 237 245 1997 142 102 244 *264 1998 117 101 218 234 1999‡ 75 59 134 *244						
1997 142 102 244 *264 1998 117 101 218 234 1999‡ 75 59 134 *244						
1998 117 101 218 234 1999‡ 75 59 134 *244						
1999‡ 75 59 134 *244						
Total 1892 1901 3793 3468						
	Total	1892	1901	3793	3468	

UN	NOTE	S			
	IN T-MOBI YEAR	LE PARK SEA	OPP	TOTAL	M's SEASON TOTAL
	1999‡‡	47	46	93	244*
	2000	92	72	164	198
	2001	79	68	147	169
	2002	64	82	146	152
	2003	69	89	158	139
	2004%	71	108	179	136
	2005	63	78	141	130
	2006	81	86	167	172
	2007	77	75	152	153
	2008	59	76	135	124
	2009	76	80	156	160
	2010	35	69	104	101
	2011\$	57	77	134	109
	2012	56	60	116	149
	2013	88	82	170	188
	2014	73	67	140	136
	2015	90	90	180	198
	2016	116	118	234	223
	2017	97	113	210	200
	2018	84	100	184	176
	Total	1,474	1,636	3,110	3,257

* Most in Major Leagues #110 games ‡42 games +112 games ‡‡39 games ^145 games %82 games \$84 games

FIELDING RECORDS

CLUB - SEASON

HIGHEST FIELDING PERCENTAGE — .989 in 2003 LOWEST FIELDING PERCENTAGE — .975 in 1986 MOST CONSECUTIVE ERRORLESS GAMES —

15 (5/23-6/7/18)

MOST ERRORS — 156 in 1986 FEWEST ERRORS — 65 in 2003

MOST DOUBLE PLAYS —192 in 1986

FEWEST DOUBLE PLAYS — 134 in 2002

MOST TRIPLE PLAYS — 2 in 1991

MOST PASSED BALLS — 24 in 1991

FEWEST PASSED BALLS — 3 in 1997

MOST PUTOUTS — 4,429 in 1982

FEWEST PUTOUTS — 4,255 in 1983 MOST ASSISTS — 1.930 in 1980

FEWEST ASSISTS — 1,422 in 2017

MOST CHANCES ACCEPTED — 6,451 in 1980 FEWEST CHANCES ACCEPTED — 5.839 in 2003

CLUB — GAME

MOST DOUBLE PLAYS — 6, vs. HOU (8/21/18) MOST DOUBLE PLAYS, OPP. — 5, vs. MIN (4/13/79); at NYY (8/20/88); vs. OAK (4/21/04); vs. HOU (7/17/16); at OAK (5/24/18)

MOST TRIPLE PLAYS — 1, vs. KC (4/22/77); at CLE (5/31/80); vs. TEX (5/22/81); vs. MIL (5/13/86); at OAK (8/12/86); at TEX (6/1/91); at TOR (9/10/91); vs. BAL (8/30/92); vs. TOR (7/13/95); vs. OAK (8/9/10); vs. TOR (7/26/15); vs. HOU (4/19/18)

MOST TRIPLE PLAYS, OPP. — 1, at CAL (7/14/77); vs. CWS (6/15/86); at DET (7/3/92, game 2); at BOS (7/8/94, unassisted); at ANA (7/5/97); at DET (8/1/01); at TEX (4/14/02); at MIN (5/27/06); at TB (9/2/06)

MOST ERRORS — 7, at MIL (6/25/78)

MOST ERRORS, OPP. — 5, 11x, last: at OAK (4/1/11); X-inn — 6, vs. MIN (9/29/89 in 11 inn.)

MOST PÁSSED BÁLLS — 3, 3x - at TEX (10/4/80, J. Narron); at CWS (8/8/00, D. Wilson); vs. TB (8/10/08, J. Clement)

INDIVIDUAL - SEASON

First baseman	.999	David Segui (1998)
		Casey Kotchman (2010)
Second baseman	.996	Robinson Canó (2016)
Third baseman	.981	Kyle Seager (2014)
Shortstop	.989	Omar Vizquel (1992)
Outfielder	1.000	Franklin Gutierrez (2010);
		Guillermo Heredia (2018)
Catcher	.999	Dan Wilson (2001)
Pitcher	1.000	25 times; last:
		Hisashi lwakuma (2016)

MOST OUTFIELD ASSISTS — 17, Dave Henderson (1983) INDIVIDUAL — GAME

PITCHERS

Putouts — 5, 2x, last by Félix Hernández (6/18/11) Assists — 7, Mike Parrott (4/9/80) Errors — 2, 22x, last by Chasen Bradford (5/5/18) Double Plays — 3, Tim Belcher (9/1/95)

CATCHERS

Putouts — 20, Dan Wilson (8/8/97); X-inn — 21, Dan Wilson (3/31/96)

Assists — 4, 11x, last by Miguel Olivo (9/21/11); X-inn — 4, 2x, last by Miguel Olivo (7/5/11)

Errors — 2, 13x, last by Miguel Olivo (4/29/12)

Double Plays — 2, 12x, last by Mike Zunino (6/22/15); X-Inn — 2, 3x, last by Humberto Quintero (7/31/13)

FIRST BASE

Putouts — 21, Alvin Davis (5/28/88); X-inn — 22, Alvin Davis (9/9/85)

Assists — 5, 5x, last by Justin Smoak (6/18/11);

X-inn— 6, David Segui (7/30/98)

Errors — 2, 16x, last by Yonder Alonso (9/23/17) Double Plays — 5, 2x, last by Ryon Healy (8/21/18);

X-inn — 5, Bruce Bochte (9/3/81)

SECOND BASE

Putouts — 8, 6x, last by Joey Cora (7/23/95); X-inn — 11, Julio Cruz (9/3/81) Assists — 12, Harold Reynolds (8/27/86) Errors — 3, Joey Cora (6/6/98) Double Plays — 4, 22x, last by Dee Gordon (8/21/18); X-inn — 5, Julio Cruz (9/3/81)

THIRD BASE

Putouts — 6, 3x, last by Adrián Beltré (4/12/06) Assists — 9, 2x, last by Kyle Seager (8/31/15) Errors — 4, Edgar Martinez (5/6/90) Double Plays — 3, 6x, last by Kyle Seager (8/21/18); X-inn — 3, Willie Bloomquist (4/11/04)

SHORTSTOP

Putouts — 8, Carlos Guillen (4/18/03); X-inn — 9, Mike Morse (6/16/05) Assists — 11, Yuniesky Betancourt (5/28/07); X-inn — 11, Spike Owen (5/11/84) Errors — 3, 6x, last by Jean Segura (8/27/17) Double Plays — 4, 13x, last: Brad Miller (7/2/13)

LEFT FIELD

Putouts — 10, Trayvon Robinson (8/20/12); X-inn — 8, Randy Winn (4/17/03) Assists — 3, Ron Roenicke (8/13/83) Errors — 2, Mackey Sasser (6/13/93) Double Plays — 1, 73x, last by Ben Gamel (7/4/18); X-inn — 1, 6x, last by Michael Saunders (5/18/10)

CENTER FIELD

Putouts — 11, Ken Griffey Jr. (6/12/96)
X-inn — 12, Ruppert Jones (5/16/78)
Assists — 2, 16x, last by Leonys Martin (8/17/16);
X-inn — 2, 2x, last by Ken Griffey Jr. (6/14/94)
Errors — 2, 5x, last by Abraham Almonte (5/2/14)
Double Plays — 1, 102x, last by Guillermo Heredia (8/11/18);
X-inn — 1, 12x, last by Michael Saunders (6/5/13)

RIGHT FIELD

Putouts — 10, Ichiro Suzuki (5/2/12);
X-inn — 9, 2x, last by Ichiro Suzuki (7/15/06)
Assists — 2, 21x, last by Mitch Haniger (6/13/17);
X-inn — 2, 4x, last by Mitch Haniger (5/26/18)
Errors — 3, Dave Cochrane (6/22/92)
Double Plays — 1, 99x, last by Mitch Haniger (6/13/18);
X-inn — 2, Jay Buhner (7/6/92)

ROOKIE RECORDS

INDIVIDUAL - SEASON

BATTING (Min. 100 games)

HIGHEST AVERAGE — .350, Ichiro Suzuki (2001)
MOST GAMES — 160, Ruppert Jones (1977)
MOST AT-BATS — 692, Ichiro Suzuki (2001)
MOST RUNS — 127, Ichiro Suzuki (2001)
MOST HITS — 242, Ichiro Suzuki (2001)
MOST TOTAL BASES — 316, Ichiro Suzuki (2001)
MOST TOTAL BASES — 34, Alvin Davis (1984); Ichiro (2001)
MOST TOHLES — 8, Ruppert Jones (1977); Ichiro (2001)
MOST TRIPLES — 8, Ruppert Jones (1977); Ichiro (2001)
MOST RUNS BATTED IN — 116, Alvin Davis (1984)
MOST STOLEN BASES — 56, Ichiro Suzuki (2001)
MOST BASES ON BALLS — 97, Alvin Davis (1984)
MOST STRIKEOUTS — 157, Danny Tartabull (1986)
HIGHEST SLUGGING PCT — .497, Alvin Davis (1984)
HIGHEST ON-BASE PCT — .391, Alvin Davis (1984)
LONGEST HITTING STREAK — 23, Ichiro Suzuki (2001)

PITCHING — STARTERS (Min. 200.0 IP)

LOWEST ERA — 3.27, Matt Young (1983) MOST GAMES WON — 17, Mark Langston (1984); Dave Fleming (1992); Freddy Garcia (1999) MOST GAMES LOST — 15, Matt Young (1983) MOST GAMES STARTED — 33, Mark Langston (1984);
Dave Fleming (1992); Freddy Garcia (1999)
MOST COMPLETE GAMES — 7, Dave Fleming (1992)
MOST SHUTOUTS — 4, Dave Fleming (1992)
MOST INNINGS PITCHED — 228.1, Dave Fleming (1992)
MOST HITS ALLOWED — 225, Dave Fleming (1992)
FEWEST HITS ALLOWED — 178, Matt Young (1983)
MOST EARNED RUNS — 103, Rich DeLucia (1991 in 182.0 IP)
FEWEST EARNED RUNS — 74, Matt Young (1983)
MOST BASES ON BALLS — 118, Mark Langston (1984)
FEWEST BASES ON BALLS — 60, Dave Fleming (1992)
MOST STRIKEOUTS — 204, Mark Langston (1984)

PITCHING — RELIEVERS (Min. 40 Apps.)

LOWEST ERA — 1.53, Rafael Soriano (2003)
MOST GAMES WON — 9, Ed Vande Berg (1982); Bill Risley (1994 in 37 apps.)
MOST GAMES — 78, Ed Vande Berg (1982)
MOST SAVES — 37, Kazuhiro Sasaki (2000)
MOST INNINGS PITCHED — 98.2 (114.1 overall), Enrique Romo (1977)
MOST HITS ALLOWED — 104, Shane Rawley (1978)
FEWEST HITS ALLOWED — 30, Rafael Soriano (2003); Tony Zych (2017)
MOST EARNED RUNS — 43, Shane Rawley (1978)
FEWEST EARNED RUNS — 9, Rafael Soriano (2003)
MOST BASES ON BALLS — 9. Shawn Kelley (2009)

MOST STRIKEOUTS — 92, Enrique Romo (1977) & Carson

MARINERS INSIDE-THE-PARK HOME RUNS

Smith (2015)

Player	Location	Date
Ruppert Jones	vs. New York	August 6, 1977 off Sparky Lyle
Julio Cruz	vs. Chicago	June 26, 1978 off Ron Schueler
Ruppert Jones	vs. Kansas City	May 16, 1979 off Steve Busby
Ruppert Jones	vs. Texas	May 19, 1979 off Ferguson Jenkins
Mario Mendoza	vs. Milwaukee	June 22, 1979 off Jim Slaton
Dan Meyer	vs. Baltimore	August 25, 1980 off Dave Ford
Julio Cruz	vs. California	August 8, 1982 off Steve Renko
Dave Henderson	vs. Oakland	August 2, 1983 off Bill Krueger
Dave Henderson	at Kansas City	Sept. 5, 1983 off Keith Creel
Steve Henderson	at Kansas City	June 6, 1984 off Charlie Liebrandt
Domingo Ramos	vs. Chicago	June 15, 1987 off Jim Winn
Mickey Brantley	vs. Oakland	August 12, 1987 off Gene Nelson
Ken Griffey Jr.	vs. New York	May 21, 1989 off Clay Parker
Mike Kingery	vs. Oakland	August 4, 1989 off Dave Stewart
Ken Griffey Jr.	at Kansas City	June 20, 1990 off Kevin Appier
Henry Cotto	vs. Baltimore	May 11, 1991 off Jose Mesa
Marc Newfield	at Chicago	June 21, 1995 off Brian Keyser
Dan Wilson	vs. Detroit	Sept. 10, 1997 off Justin Thompson
Dan Wilson	vs. Detroit	May 3, 1998 off Frank Castillo (GSHR)
Randy Winn	at Anaheim	Sept. 22, 2003 off Gary Glover
Adrian Beltre	vs. Boston	July 23, 2006 off Mike Timlin
Willie Bloomquist	at Houston	June 25, 2007 off Wandy Rodriguez
22 total: 1 in T-Mob	ile Park, 15 in the Kin	gdome, 6 on the road

*Al Cowens had an apparent inside-the-park homer on June 17, 1983 at Kansas City, but was called out for missing second base.

OPENING GAME LINEUPS

April 6,					-		U A		-						
April 0,	197	7		April 9,	19	31		April 9,	19	85		April 3,	198	9	
California Mariners WP-Tanana LP-Segui Att57,762 Dave Collins Jose Baez Steve Braun Lee Stanton Bill Stein Dan Meyer Ruppert Jones Bob Stinson Craig Reynolds Diego Segui	R 7 0	H 9 9	E 1 2 DH 2B LF RF 3B 1B CF C SS RHP	California Mariners WP-Zahn LP-Abbott Att-33,317 Julio Cruz Dave Henderson Bruce Bochte Richie Zisk Jeff Burroughs Tom Paciorek Dave Edler Jim Anderson Terry Bulling Glenn Abbott	R 6 2 2	H 7 6	E 0 1 2B CF 1B DH RF LF 3B SS C	Oakland Mariners WP-Moore LP-Codiroli Att37,161 Jack Perconte Phil Bradley Alvin Davis Gorman Thomas Dave Henderson Al Cowens Jim Presley Bob Kearney Spike Owen Mike Moore	R 3 6	H 8 13	E 1 0 2B LF 1B DH CF RF 3B C SS RHP	Mariners Oakland WP-Stewart LP-Langston Att46,163 Harold Reynolds Ken Griffey Jr. Alvin Davis Darnell Coles Jeffrey Leonard Greg Briley David Valle Edgar Martinez Omar Vizquel Mark Langston	R 2 3	H 5 6	2B CF 1B RF DH LF C 3B SS LHP
April 5,			-	April 6,			-	April 8,			-	April 9,			_
Minnesota Mariners WP-Abbott LP-Goltz Att45,235 Jose Baez Bruce Bochte Dan Meyer Lee Stanton Ruppert Jones Bill Stein John Hale Bob Stinson Craig Reynolds Glenn Abbott	R 2 3	H 7 9	E 0 0 2B LF 1B DH CF 3B RF C SS RHP	Mariners Minnesota WP-Bannister LP-Redfern Att-52,279 Julio Cruz Manny Castillo Bruce Bochte Richie Zisk Al Cowens Joe Simpson Jim Maler Jim Essian Todd Cruz Floyd Bannister	R 11 7	H 14 11	E 0 2 2B 3B LF DH RF CF 1B C SS LHP	California Mariners WP-Ladd LP-K. Forsch Att42,112 Danny Tartabull Phil Bradley Ivan Calderon Gorman Thomas Alvin Davis Jim Presley David Henderson Steve Yeager Spike Owen Mike Moore	R 4 8	H 8 10	E 1 1 2B LF RF DH 1B 3B CF C SS RHP	Mariners California WP-Holman LP-Blyleven Att38,406 Harold Reynolds Ken Griffey Jr. Alvin Davis Jeffrey Leonard Pete O'Brien Greg Briley Edgar Martinez David Valle Brian Giles Brian Holman	R 7 4	H 15 5	2B CF DH RF 1B LF 3B C SS RHP
April 4,			_	April 5,			_	April 7,				April 9,			
California		Н	E 1	New York	R 4	H 10	E 1	Mariners	R 1	H 5	E 3 0	California Mariners	R 3 2	H 8 6	E 0 1
Mariners WP-Montague LP-Tanana Att37,748 Julio Cruz Bill Stein Dan Meyer Leon Roberts Willie Horton Ruppert Jones Tom Paciorek Larry Cox Mario Mendoza Glenn Abbott			2B 3B 1B RF DH CF LF C SS RHP	Mariners WP-Clark LP-Guidry Att37,015 Steve Henderson Manny Castillo Al Cowens Richie Zisk Dave Henderson Pat Putnam Todd Cruz Bud Bulling Julio Cruz Gaylord Perry		9	LF 3B RF DH CF 1B SS C 2B RHP	California WP-Witt LP-Langston Att37,097 Donell Nixon Mike Kingery Phil Bradley Ken Phelps Alvin Davis Jim Presley David Valle Rey Quinones Harold Reynolds Mark Langston	7	8	CF RF LF DH 1B 3B C SS 2B LHP	WP-Finley LP-Hanson Att53,671 Harold Reynolds Edgar Martinez Ken Griffey Jr. Alvin Davis Jay Buhner Pete O'Brien Tracy Jones David Valle Omar Vizquel Erik Hanson			2B 3B CF DH RF 1B LF C SS RHP
WP-Montague LP-Tanana Att37,748 Julio Cruz Bill Stein Dan Meyer Leon Roberts Willie Horton Ruppert Jones Tom Paciorek Larry Cox Mario Mendoza	5 1 1980	10	2B 3B 1B RF DH CF LF C	Mariners WP-Clark LP-Guidry Att37,015 Steve Henderson Manny Castillo Al Cowens Richie Zisk Dave Henderson Pat Putnam Todd Cruz Bud Bulling Julio Cruz			LF 3B RF DH CF 1B SS C	WP-Witt LP-Langston Att37,097 Donell Nixon Mike Kingery Phil Bradley Ken Phelps Alvin Davis Jim Presley David Valle Rey Quinones Harold Reynolds			CF RF LF DH 1B 3B C SS 2B	WP-Finley LP-Hanson Att53,671 Harold Reynolds Edgar Martinez Ken Griffey Jr. Alvin Davis Jay Buhner Pete O'Brien Tracy Jones David Valle Omar Vizquel	199 R		3B CF DH RF 1B LF C SS

OPENING GAME LINEUPS (continued)

Aprii 6,	1993		April 1	, 19	97		April 2,	, 200	01		April 4	, 200	05	
Toronto Mariners WP-Johnson LP-Morris Att55,928 Omar Vizquel Mike Felder Ken Griffey Jr. Tino Martinez Pete O'Brien Jay Buhner Mike Blowers David Valle Rich Amaral Randy Johnson	R H 1 7 8 11	0	New York Mariners WP-Fassero LP-Cone Att57,574 Joey Cora Alex Rodriguez Ken Griffey Jr. Edgar Martinez Jay Buhner Paul Sorrento Dan Wilson Russ Davis Lee Tinsley Jeff Fassero	R 2 4	H 8 7	E 0 0 2B SS CF DH RF 1B C 3B LF LHP	Athletics Mariners WP-Rhodes LP-Mecir Att45,911 Ichiro Suzuki Mike Cameron Edgar Martinez John Olerud Bret Boone Al Martin David Bell Dan Wilson Carlos Guillen Freddy Garcia	R 4 5 5	H 8 7	RF CF DH 1B 2B LF 3B C SS RHP	Twins Mariners WP-Moyer LP-Radke Att46,249 Ichiro Suzuki Jeremy Reed Adrian Beltre Richie Sexson Bret Boone Raul Ibanez Randy Winn Miguel Olivo Wilson Valdez Jamie Moyer	R 1 5	H 5 5	RF CF 3B 1B 2B DH LF C SS LHP
April 4,		-	March 3	•			April 1,			_	April 3	•		_
Mariners Cleveland WP-Plunk LP-King Att41,459 Rich Amaral Edgar Martinez Ken Griffey Jr. Jay Buhner Eric Anthony Tino Martinez Reggie Jefferson Dan Wilson Felix Fermin Randy Johnson	R H 3 7 4 7	1	Cleveland Mariners WP-Mesa LP-Fossas Att57,816 Joey Cora Alex Rodriguez Ken Griffey Jr. Edgar Martinez David Segui Jay Buhner Glenallen Hill Dan Wilson Russ Davis Randy Johnson	R 10 9	H 14 12	2B SS CF DH 1B RF LF C 3B LHP	White Sox Mariners WP-Buehrle LP-Garcia Att46,036 Ichiro Suzuki Jeff Cirillo Bret Boone Edgar Martinez Mike Cameron John Olerud Carlos Guillen Dan Wilson Mark McLemore Freddy Garcia	R 6 5 5	H 11 8	RF 3B 2B DH CF 1B SS C LF RHP	Angels Mariners WP-Shields LP-Sherrill Att45,515 Ichiro Suzuki Jose Lopez Raul Ibanez Richie Sexson Adrian Beltre Carl Everett Kenji Johjima Jeremy Reed Yuniesky Betand Jamie Moyer	R 5 4	H 11 9	RF 2B LF 1B 3B DH C CF SS LHP
Anril 27														
Api 11 21	,1995		April 5	, 19	99		April 1,	, 200	03		April 2	, 200	07	
Detroit Mariners WP-Johnson LP-Bergman Att34,641 Darren Bragg Joey Cora Ken Griffey Jr. Jay Buhner Edgar Martinez Tino Martinez Mike Blowers Dan Wilson Felix Fermin Randy Johnson	R H 0 33 3 7	LF 2B CF RF DH 1B 3B C SS LHP	Chicago Mariners WP-Baldwin LP-Fassero Att51,619 Carlos Guillen Alex Rodriguez Ken Griffey Jr. Edgar Martinez David Segui Jay Buhner John Mabry Russ Davis Dan Wilson Jeff Fassero	R 8 2	H 12 8	E 0 0 0 2B SS CF DH 1B RF LF 3B C LHP	Mariners Athletics WP-Hudson LP-Garcia Att41,723 Ichiro Suzuki Randy Winn Edgar Martinez John Olerud Bret Boone Mike Cameron Jeff Cirillo Ben Davis Mark McLemore Freddy Garcia	R 0 5 5	H 5 8	E 0 0 0 RF LF DH 1B 2B CF 3B C SS RHP	Athletics Mariners WP-Hernández LP-Haren Att46,003 Ichiro Suzuki Adrian Beltre Jose Vidro Raul Ibanez Richie Sexson Jose Guillen Kenji Johjima Yuniesky Betand Jose Lopez Félix Hernández	R 0 4	H 4 4	E 2 1 CF 3B DH LF 1B RF C SS 2B RHP
Detroit Mariners WP-Johnson LP-Bergman Att34,641 Darren Bragg Joey Cora Ken Griffey Jr. Jay Buhner Edgar Martinez Tino Martinez Mike Blowers Dan Wilson Felix Fermin	R H 0 33 3 7	LF 2B CF RF DH 1B 3B C SS LHP	Chicago Mariners WP-Baldwin LP-Fassero Att51,619 Carlos Guillen Alex Rodriguez Ken Griffey Jr. Edgar Martinez David Segui Jay Buhner John Mabry Russ Davis Dan Wilson	R 8 2	H 12 8	0 0 2B SS CF DH 1B RF LF 3B C	Mariners Athletics WP-Hudson LP-Garcia Att41,723 Ichiro Suzuki Randy Winn Edgar Martinez John Olerud Bret Boone Mike Cameron Jeff Cirillo Ben Davis Mark McLemore	R 0 5 5	H 5 8	0 0 RF LF DH 1B 2B CF 3B C SS	Athletics Mariners WP-Hernández LP-Haren Att46,003 Ichiro Suzuki Adrian Beltre Jose Vidro Raul Ibanez Richie Sexson Jose Guillen Kenji Johjima Yuniesky Betand Jose Lopez	R 0 4	H 4 4	2 1 CF 3B DH LF 1B RF C SS 2B RHP

OPENING GAME LINEUPS (continued)

Félix Hernández

RHP

Félix Hernández

Mike Zunino

OI LIVIIVA A	/\IV	-	LIIVL	John O (Continuo)	J)									
April 6,			_	March 28, 2 Tokyo, Jap		2	April 6,			_	March 29,			
	R	Н	E			_		R	Н	E	F		l E	
	6	6	0	R	Н	Е	Los Angeles (AL)		4	0	Cleveland			
	1	6	0	Mariners 3	9	1	Mariners	4	10	0	Mariners 2	2 6	6 1	
WP-Hernández				Athletics 1	6	1	WP-Hernández				WP-Hernández			
LP-Liriano				WP-Wilhelmsen			LP-Weaver				LP-Kluber			
Att48,514				LP-Carignan			Att45,909				Att47,149			
Endy Chavez			LF	Att44,227			Austin Jackson			CF	Dee Gordon		CF	
Franklin Gutierrez			CF	Chone Figgins		3B	Seth Smith			RF	Jean Segura		SS	
Mike Sweeney			DH	Dustin Ackley		2B	Robinson Canó			2B	Robinson Canó		2B	
Adrian Beltre			3B	Ichiro Suzuki		RF	Nelson Cruz			DH	Nelson Cruz		DH	
Ken Griffey Jr.			RF	Justin Smoak		1B	Kyle Seager			3B	Kyle Seager		3B	
Jose Lopez			2B	Jesus Montero		DH	Logan Morrison			1B	Mitch Haniger		RF	
Russell Branyan			1B	Mike Carp		LF	Mike Zunino			C	Ryon Healy		1B	
Kenji Johjima			C	Miguel Olivo		C	Dustin Ackley			LF	Mike Marjama		C	
Yuniesky Betanco	urt		SS	Michael Saunders		CF	Brad Miller			SS	Ichiro Suzuki		LF	
Félix Hernández	uit		RHP	Brendan Ryan		SS	Félix Hernández			RHP	Félix Hernández		RHP	
TOTA TTOTTIGHTGOE				Félix Hernández		RHP	TOTAL TIOTHURIDOE				TOTATIOTIGATEDE			
April 5, 2	201	0		TOTA TIOTHUNGOZ			April 4,	20	16					
	R	Н	Е	April 1, 20	13		• '	R	Н	Е				
	5	6	1	R	Н	Е	Mariners	2	4	2				
	3	5	4	Mariners 2	5	0	Texas	3	1	1				
WP-League	•	·		Athletics 0	3	1	WP-Hamels	•	•					
LP-Ziegler				WP-Hernández	•		LP-Hernández							
Att30,686				LP-Anderson			Att49,289							
Ichiro Suzuki			RF	Att36.067			Norichika Aoki			LF				
Chone Figgins			2B	Franklin Gutierrez		CF	Ketel Marte			SS				
Casey Kotchman			1B	Michael Saunders		RF	Robinson Canó			2B				
Milton Bradley			LF	Kendrys Morales		DH	Nelson Cruz			RF				
Ken Griffey Jr.			DH	Michael Morse		LF	Kyle Seager			3B				
Jose Lopez			3B	Justin Smoak		1B	Franklin Gutierre	7		DH				
Franklin Gutierrez			CF	Kyle Seager		3B	Adam Lind	_		1B				
Rob Johnson			C	Jesus Montero		C	Chris lannetta			C				
Jack Wilson			SS	Dustin Ackley		2B	Leonys Martin			CF				
Félix Hernández			RHP	Brendan Ryan		SS	Félix Hernández			RHP				
I GIIX I IGITIAITUGZ			111111	Félix Hernández		RHP	I GIIX I IGI I I I I I I I I I I I I I I			11111				
April 1, 2	201	1		TOTA TICITIATIACE		11111	April 3,	20	17					
• ′	R	Н	Ε	March 31, 2	2014		• '	R	Н	Е				
	6	8	0	R	Н	Е	Mariners	0	3	ī				
	2	5	5	Mariners 10	11	1	Houston	3	6	0				
WP-League	_	·	•	Los Angeles (AL) 3	6	1	WP-Keuchel	•	•	·				
LP-Ziegler				WP-Hernández	Ü		LP-Hernández							
Att30,686				LP-Weaver			Att41,678							
Ichiro Suzuki			RF	Att44,152			Jean Segura			SS				
Chone Figgins			3B	Abraham Almonte		CF	Mitch Haniger			RF				
Milton Bradley			LF	Brad Miller		SS	Robinson Canó			2B				
Jack Cust			DH	Robinson Canó		2B	Nelson Cruz			DH				
Justin Smoak			1B	Justin Smoak		1B	Kyle Seager			3B				
Miguel Olivo			C	Logan Morrison		DH	Danny Valencia			1B				
Ryan Langerhans			CF	Kyle Seager		3B	Leonys Martin			CF				
Brendan Ryan			SS	Michael Saunders		RF	Mike Zunino			С				
Jack Wilson			2B	Dustin Ackley		LF	Jarrod Dyson			LF				
Félix Hernández			RHP	Mike 7unino		C	Félix Hernández			RHP				

RF LF C

RHP

Félix Hernández

RHP

ALL-TIME ROSTER

Includes all players who have played in at least one game for the Mariners during franchise history (1977-2018)...a total of 813 through the 2018 season.

* Product of Mariners farm system

- AARDSMA, David, rhp (2009-10) Α ABBOTT, Glenn, rhp (1977-81, 83) ABBOTT, Paul, rhp (1998-02)
 - ACKER, Jim, rhp (1992) ACKLEY, Dustin, inf/of (2011-15) AGOSTO, Juan, Ihp (1992) ALBERS, Andrew, lhp (2017) ALFONZO, Eliezer, c (2010)
 - ALLARD, Brian, rhp (1981) ALLEN, Jamie, inf (1983) ALLEN, Kim, of (1980-81) ALLEN, Rod, of (1983) ALMONTE, Abraham, of (2013-14) ALONSO, Yonder, inf (2017)
 - ALTAVILLA, Dan, rhp (2016-c) AMARAL, Rich, inf (1991-98) ANDERSEN, Larry, rhp (1981-82) ANDERSON, Jim, inf (1980-81) ANDERSON, Rick, rhp (1980) ANDINO, Robert, inf (2013) ANDREOLI, John, of (2018) ANTHONY, Eric, of (1994) AOKI, Norichika, of (2016)

ARMSTRONG, Shawn, rhp (2018-c)

- ARO, Jonathan, rhp (2016) ATCHISON, Scott, rhp (2004-05) AUERBACH, Rick, inf (1981) AURILIA, Rich, inf (2004) AYALA, Bobby, rhp (1994-98) AYRAULT, Bob, rhp (1993)
- BACKMAN, Wally, inf (1993) BAEK, Cha Seung, rhp (2004, 2006-08) BAEZ, Jose, inf (1977-78) BALBONI, Steve, inf (1988) BALDWIN, James, rhp (2002)
 - BALENTIEN, Wladimir, of (2007-09) BANKHEAD, Scott, rhp (1987-91) BANNISTER, Floyd, lhp (1979-82)
 - BANTZ, Brandon, c (2013) BARD, Josh, c (2010-11) BAROJAS, Salome, rhp (1984-85)
 - BARON, Steven, (2015) BARTON, Shawn, lhp (1992) BATISTA, Miguel, rhp (2007-09) BAY, Jason, of (2013) BEAMON, Charlie, inf (1978-79) BEARD, Dave, rhp (1984) BEATTIE, Jim, rhp (1980-86) BEAVAN, Blake, rhp (2011-14) BECKHAM, Gordon, inf (2017-18) BEDARD, Erik, lhp (2007-11) BEIMEL, Joe, Ihp (2014-15) BELCHER, Tim, rhp (1995) BELTRE, Adrian, inf (2005-09) BELL, David, inf (1998-2001) BENES, Andy, rhp (1995) BENIQUEZ, Juan, of (1980) BENITEZ, Armando, rhp (2003) BENOIT, Joaquin, rhp (2016) BERGMAN, Christian, rhp (2017-18) BERNAZARD, Tony, inf (1983) BERNHARDT, Juan, int (1977-79)
 - BEST, Karl, rhp (1983-86)
 - BETANCOURT, Yuniesky, inf (2005-09)
 - BLACK, Bud, lhp (1981)
 - BLACKLEY, Travis, Ihp (2004)
 - BLANCO, Henry, c (2013) BLOOMQUIST, Willie, inf (02-08, 14-15) BLOWERS, Mike, inf (1992-95, 97, 99) BOCHTE, Bruce, inf (1978-82) BOCACHICA, Hiram, of (2004)
 - * BOHN, T.J., of (2006) BONDERMAN, Jeremy, rhp (2013) BONNELL, Barry, of (1984-86)
 - BOONE, Bret, inf (1992-93, 2001-05) BORCHARD, Joe, of (2006)

- BORDI, Rich, rhp (1982) BORDERS, Pat, c (2001-2005) BOSIO, Chris, rhp (1993-96) BOSKIE, Shawn, rhp (1994) BOSLEY, Thad, of (1982) BOURNIGAL, Rafael, inf (1999) BRADFORD, Chasen, rhp (2018-c) BRADLEY, Milton, of (2010-11)
- BRADLEY, Phil, of (1983-87) BRADLEY, Scott, c (1986-1992)
- BRAGG, Darren, of (1994-96) BRANCH, Roy, rhp (1979)
- BRANTLEY, Mickey, of (1986-89) BRANYAN, Russell, info (2009-10) BRAUN, Steve, of (1977-78)
- * BRILEY, Greg, of (1988-92) BROUSSARD, Ben, inf/of (2006-07) BROWN, Bobby, of (1982) BROWN, Kevin, Ihp (1992) BROWN, Mike, rhp (1986-87) BROWN, Tom, rhp (1978) BRUMLEY, Mike, inf (1990)
- BUBELA, Jaime, of (2005) BUCK, John, c (2014) BUHNER, Jay, of (1988-2001) BULLING, Terry, c (1981-83) BULLINGER, Jim, rhp (1998) BUNCH, Mel, rhp (1999)
- BURBA, Dave, rhp (1990-91) BURKE, Jamie, c (2007-09) BURKE, Steve, rhp (1977-78) BURROUGHS, Jeff, of (1981) BYRNES, Eric, of (2010)
- CABRERA, Jolbert, inf/of (2004) CAIRO, Miguel, inf (2008)
 - CALDERON, Ivan, of (1984-86) CAMERON, Mike, of (2000-2003) CAMINERO, Arquimedes, rhp (2016)
 - CAMPBELL, Mike, rhp (1987-89) CAMPILLO, Jorge, rhp (2005-07) CANÓ, Robinson, inf (2014-18)
 - CAPPS, Carter, rhp (2012-13) CARMONA, Rafael, rhp (1995-99) CARP. Mike. inf (2009-12) CARRARA, Giovanni, rhp (2003) CASTILLO, Manny, inf (1982-83) CASTILLO, Welington, c (2015) CAUDILL, Bill, rhp (1982-83)
 - CEDENO, Domingo, inf (1999) CEDENO, Ronny, inf (2009) CHAMBERS, Al, of (1983-85) CHARLTON, Norm, lhp (93,95-97,2001) CHAVEZ, Endy, of (2009, 2013-14) CHAVEZ, Raul, c (1998)
- CHICK, Travis, rhp (2006) CHOO, Shin-Soo, of (2005-2006) CHRISTENSEN, John, of (1987) CIRILLO, Jeff, inf (2002-03) CISHEK, Steve, rhp (2016-17) CLARK, Bryan, Ihp (1981-83, 1990) CLARKE, Stan, Ihp (1987) CLAY, Ken, rhp (1981)
- CLEMENT, Jeff, c (2007-08)
- CLEVENGER, Steve, c (2016) CLOUDE, Ken, rhp (1997-99) CLOYD, Tyler, rhp (2017) COCHRANE, Dave, inf/c (1989-92) COLBORN, Jim, rhp (1978) COLBRUNN, Greg, inf (2003) COLEMAN, Vince, of (1995)
- COLES, Darnell, inf (1983-85,1988-90) COLLINS, Dave, of (1977) COLOMÉ, Alex, rhp (2018) COLOME, Jesus, rhp (2010) COMSTOCK, Keith, lhp (1989-91)
- * CONVERSE, Jim, rhp (1993-94)

- COOK, Ryan, rhp (2018) CORA, Joey, inf (1995-98) CORCORAN, Roy, rhp (2008-09) CORDERO, Chad, rhp (2010) CORTES, Dan, rhp (2010-11) COTTO, Henry, of (1988-93) COWENS, AI, of (1982-86) COX, Larry, c (1977, 1979-80) COX, Ted, inf (1980) CRADLE, Rickey, of (1998)
- CRAIG, Rodney, inf (1979-80) CREEK, Doug, Ihp (2002) CRUCETA, Francisco, rhp (2006)
- CRUZ Jr., Jose, of (1997) CRUZ, Julio, inf (1977-83) CRUZ, Nelson, of (2015-18) CRUZ, Todd, inf (1982-83)
- CUMMINGS, John, lhp (1993-95) CURTIS, Zac, Ihp (2017) CUST, Jack, dh (2011)
- D* DARWIN, Jeff, rhp (1994) DAVEY, Tom, rhp (1999)
 - DAVIS, Alvin, inf (1984-91) DAVIS, Ben, c, (2002-2004) DAVIS, Jason, rhp (2007) DAVIS, Russ, inf (1996-99)
 - DAVIS, Tim, Ihp (1994-97) DAVISON, Scott, rhp (1995-96) DE JONG, Chase, rhp (2017) DECKER, Joe, rhp (1979) DELABAR, Steve, rhp (2011-12) DeLEON, Luis, rhp (1989) DELGADO, Luis, of (1977)
 - DELUCIA, Rich, rhp (1990-93) DENORFIA, Chris, of (2014) DETWILER, Ross, rhp (2018) DIAZ, Alex, of (1995-96)
 - DIAZ, Edwin, rhp (2016-18) DIAZ, Mario, inf (1987-89)
 - DICKEY, R.A., rhp (2008) DOBBS, Greg, inf (2004-06)
- DRAGO, Dick, rhp (1981) DRESSLER, Rob, rhp (1979-80) DUCEY, Rob, of (1997-98) DUKE, Zach, lhp (2018) DUNNE, Mike, rhp (1989) DYSON, Jarrod, of (2017)
- E EAVE, Gary, rhp (1990)
 - EDLER, Dave, inf (1980-83) ELIAS, Roenis, Ihp (2014-15, '18-c) ELLISON, Jason, of (2007) ERARDI, Greg, rhp (1977) ESPINOSA, Danny, inf (2017) ESPINOZA, Alvaro, inf (1997) ESSIAN, Jim, c (1982)
- EVERETT, Carl, of (2006 FARQUHAR, Danny, rhp (2013-15) FASSERO, Jeff, lhp (1997-99)
 - * FEIERABEND, Ryan, Ihp (2006-08) FELDER, Mike, of (1993) FERMIN, Felix, inf (1994-95)
 - FESTA, Matt, rhp (2018-c) FIELDS, Bruce, of (1988-89) FIEN, Casey, rhp (2017) FIGGINS, Chone, inf (2010-12) FIREOVID, Steve, rhp (1986)
 - FIROVA, Dan, c (1981-82) FISHER, Brian, rhp (1992)
 - FISTER, Doug, rhp (2009-11)
 - FITZGERALD, Brian, Ihp (2002) * FLEMING, Dave, lhp (1991-95)
 - FOSSAS, Tony, Ihp (1998) FOSSE, Ray, c (1977) FRANKLIN, Nick, inf (2013-14)
 - FRANKLIN, Ryan, rhp (1999, 2001-05) FREITAS, David, c (2018-c)

ALL-TIME ROSTER (continued)

- FREEMAN, Mike, inf (2016-17) FRENCH, Luke, lhp (2009-10) FREY, Steve, Ihp (1995)
- FRUTO, Emiliano, rhp (2006)
- FUENTES, Brian, Ihp (2001) FURBUSH, Charlie, Ihp (2011-16)
- GAJKOWSKI, Steve, rhp (1998) GALASSO, Bob, rhp (1977,1981) GALLARDO, Yovani, rhp (2017) GAMEL, Ben, of (2016-18) GARCIA, Freddy, rhp (1999-2004)
 - GARDINER, Mike, rhp (1990) GARTON, Ryan, rhp (2017-c) GATES, Brent, inf (1997) GAVIGLIO, Sam, rhp (2017) GEISEL, Dave, Ihp (1984-85) GILES, Brian, inf (1990) GILLESPIE, Cole, of (2014) GIMENEZ, Chris, c/of (2011)
 - GIPSON, Charles, of (1998-02) GLEATON, Jerry Don, lhp (1981-82)
 - GLINATSIS, George, rhp (1994) GOEDDEL, Erik, rhp (2018) GONZALES, Marco, Ihp (2017-c) GONZALEZ, Wiki, c (2005) GORDON, Dee, inf/of (2018-c) GOSEWISCH, Tuffy, c (2017) GOSSAGE, Rich, rhp (1994) GRANT, Mark, rhp (1992) GRAY, Gary, inf (1981-82) GRAY, Jeff, rhp (2011) GREEN, Nick, inf (2007) GREEN, Sean, rhp (2006-08) GRIFFEY, Ken, of (1990-91)
 - GRIFFEY Jr., Ken. of (1989-99, 09-10) GRIMM, Justin, rhp (2018)
 - GUAIPE, Mayckol, rhp (2015-16) GUARDADO, Eddie, Ihp (2004-06)
 - GUETTERMAN, Lee, lhp (1984-87, 95-96) GUEVARA, Giomar, inf (1997-99) GUILLEN, Carlos, inf (1998-2003) GUILLEN, Jose, of (2007) GULDEN, Brad, c (1981) GUNDERSON, Eric, Ihp (1992) GUTIERREZ, Franklin, of (2009-13, 15-16)
- HALAMA, John, Ihp (1999-02) HALE, John, of (1978-79) HALL, Bill, inf/of (2009) HALMAN, Greg. of (2010-11)
 - HAMPTON, Mike, Ihp (1993) HANIGER, Mitch, of (2017-c) HANNAHAN, Jack, inf (2009) HANNEMANN, Jacob, of (2017) HANSEN, Dave, inf (2004-05)
 - HANSON, Erik, rhp (1988-93) HAPP, J.A., Ihp (2015)
 - HARANG, Aaron, rhp (2013) HARIKKALA, Tim, rhp (1995-96) HARRIS, Gene, rhp (1989-92) HARRIS, Jeff, rhp (2005-06) HART, Corey, of (2014) HASEGAWA, Shigetoshi, rhp (2002-05) HASELMAN, Bill, c (1992-94) HEALY, Ryon, inf (2018-c) HEAVERLO, Dave, rhp (1980)
 - HEFFERNAN, Bert, c (1992) HENDERSON, Dave, of (1981-86) HENDERSON, Rickey, of (2000)
 - HENDERSON, Steve, of (1983-84) * HENGEL, Dave, of (1986-88) HENRY, Butch, Ihp (1999)
 - HENRY, Dwayne, rhp (1993) HEREDIA, Guillermo, of (2016-18)
 - HERNANDEZ, Carlos, inf (2000) HERNÁNDEZ, Félix, rhp (2005-c) HERRMANN, Chris (2018) HESTON, Chris, rhp (2017) HIBBARD, Greg, Ihp (1994-96) HICKS, John, c (2015) HILL, Glenallen, of (1998)

- HILL, Marc, c (1980) HILL, Milt, rhp (1994) HINCHLIFFE, Brett, rhp (1999) HINTON, Rich, Ihp (1979) HITCHCOCK, Sterling, Ihp (1996) HODGES, Kevin, rhp (2000) HOLDRIDGE, David, rhp (1998) HOLLINS, Dave, inf (1996) HOLMAN, Brad, rhp (1993) HOLMAN, Brian, rhp (1989-91) HOLZEMER, Mark, (1997) HONEYCUTT, Rick, Ihp (1977-80) HORTON, Willie, dh (1979-80) HOUSE, Tom, Ihp (1977-78)
- HOWARD, Chris, c (1991, 93-94) HOWITT, Dann, of (1992-93) HUBER, Jon, rhp (2006-07) HUISMANN, Mark, rhp (1986-87) HULETT, Tug, inf (2008) HUNTER, Brian L, of (1999) HUNTER, Brian R, inf/of (1996) HURTADO, Edwin, rhp (1996-97) HUSKEY, Butch, of (1999) HUSON, Jeff, inf (1998)
- * IBAÑEZ, Raul, of (1996-2000; 2004-08, '13) IANNETTA, Chris, c (2016) IWAKUMA, Hisashi, rhp (2012-17)
- JACKSON, Austin, of (2014-15) JACKSON, Mike, rhp (1988-91, 1996) JACKSON, Ryan, inf (1999) JACOBSEN, Bucky, inf (2004)
- JAKUBAUSKAS, Chris, rhp (2009) JARVIS, Kevin (2004) JASO, John, c (2012) JAVIER, Stan, of (2000-01) JEFFERSON, Reggie, inf (1994)
- JIMENEZ, Cesar, Ihp (2006, '08, '11) JIMENEZ, Luis, inf (2012) JIMERSON, Charlton, of (2007-08) JOHJIMA, Kenji, c (2006-09) JOHNSON, Randy, lhp (1989-98)
- JOHNSON, Rob, c (2007-10) JOHNSON, Steve, rhp (2016)
- JONES, Adam, of (2006-07)
- JONES, Calvin, rhp (1991-92) JONES, James, of (2014-15) JONES, Odell, rhp (1979) JONES, Rick, Ihp (1977-78) JONES, RICK, IIID (1977-76) JONES, Ross, inf (1986) JONES, Ruppert, of (1977-79) JONES, Tracy, of (1990-91) JORDAN, Ricky, inf (1996) JUTZE, Skip, c (1977)
- KARNS, Nathan, rhp (2016)
- KAWASAKI, Munenori, inf (2012) KAYE, Justin, rhp (2002) KEARNEY, Bob, c (1984-87) KEKICH, Mike, Ihp (1977)
- KELLEY, Shawn, rhp (2009-12) KELLY, Roberto, of (1997) KENNEDY, Adam, inf (2011) KENSING, Logan, rhp (2015) KIDA, Masao, rhp (2004-05)
- KING, Kevin, rhp (1993-94) KINGERY, Mike, of (1987-89) KINGSALE, Eugene, of (2001-02) KINNEY, Josh, rhp (2012) KLINK, Joe, Ihp (1996) KNACKERT, Brent, rhp (1990) KOTCHMAN, Casey, inf (2010) KRAMER, Randy, rhp (1992) KREUTER, Chad, c (1995) KRUEGER, Bill, lhp (1991, 1995)
- LADD, Pete, rhp (1986) LAFFEY, Aaron, Ihp (2011)
 - LaFROMBOISE, Bobby (2013) LaHAIR, Bryan, inf (2008) LAMPKIN, Tom, c (1999-2001) LANGERHANS, Ryan, of (2009-11)

- * LANGSTON, Mark, Ihp (1984-89) LAWRENCE, Casey, rhp (2017-18) LAWTON, Matt, of (2006) LAXTON, Bill, lhp (1977) LAZORKO, Jack, rhp (1985) LEAGUE, Brandon, rhp (2010-12) LEAKE, Mike, rhp (2017-c) LEARY, Tim, rhp (1992-93) LEBLANC, Wade, Ihp (2016, '18-c) LEE, Cliff, Ihp (2010) LEE, Dae-Ho, inf (2016) LEITER, Mark, rhp (1999) LENNON, Patrick, of (1991-92)
- LEONARD, Jeffrey, of (1989-90)
- LEONE, Dominic, rhp (2014-15) LEONE, Justin, inf (2004) LESHER, Brian, of (2000)
- LEWIS, Jim, rhp (1979,1985) LIDDI, Alex, inf (2011-13) LIND, Adam, inf (2016) LIRA, Felipe, rhp (1997-98) LIS, Joe, inf (1977) LITTON, Greg, inf (1993)
- LIVINGSTON, Bobby, Ihp (2006) LOE, Kameron, rhp (2013) LONG, Robert, rhp (1985)
- LOOPER, Aaron, rhp (2003) LOPEZ, Carlos, of (1977)
- LOPEZ, Jose, inf (2004-10) LOPEZ, Mickey, inf (2004) LORRAINE, Andrew, Ihp (1998) LOVELACE, Vance, Ihp (1990) LOVULLO, Torey, inf (1994)
- LOWE, Derek, rhp (1997) LOWE, Mark, rhp (2006-10, 2015) LUEKE, Josh, rhp (2011) LUETGE, Lucas, Ihp (2012-15)
- MABRY, John, of/inf (1999-2000, 2003) MACHADO, Robert, c (2000) MACHI, Jean, rhp (2017) MACK, Quinn, inf (1994) MADDUX, Mike, rhp (1997) MADRITSCH, Bobby, lhp (2004-05) MAGADAN, Dave, inf (1993)
 - MALER, Jim, inf (1981-83) MANGINI, Matt, inf (2010) MANTO, Jeff, inf (1996) MANZANILLO, Josias, rhp (1997) MARJAMA, Mike, c (2017-18) MARSHALL, Evan, rhp (2017)
 - MARTE, Damaso, Ihp (1999) MARTE, Ketel, inf (2015-16) MARTIN, AI, of (2000-01) MARTIN, Cody, rhp (2016-17) MARTIN, Leonys, of (2016-17)
 - MARTINEZ, Dennis, rhp (1997)
 MARTINEZ, Edgar, dh/3b (1987-2004)
 MARTINEZ, Kanny, of (1996)
 MARTINEZ, Tino, inf (1990-95)
 - MARZANO, John, c (1996-98)
 - MATEO, Julio, rhp (2002-07) MATTHEWS, Gary, dh (1987)
 - MAURER, Brandon, rhp (2013-14) MAYBIN, Cameron, of (2018) MacCORMACK, Frank, rhp (1977) McCARTHY, Greg, Ihp (1996-98) McCARTY, David, inf (1998) McCRACKEN, Quinton, of (2004)
 - McGUIRE, Bill, c (1988-89)
 - McHENRY, Vance, inf (1981-82) McLAUGHLIN, Byron, rhp (1977-80) McLEMORE, Mark, inf/of (2000-03) McMILLAN, Tom, inf (1977) MEACHAM, Rusty, rhp (1996)
 - MECHE, Gil, rhp (1999-2000, 2003-06) MECIR, Jim, rhp (1995)
 - MEDICH, Doc, rhp (1977) MEDINA, Yoervis, rhp (2013-15) MEDVIN, Scott, rhp (1990) MELENDEZ, Jose, rhp (1990) MENDOZA, Mario, inf (1979-80)

ALL-TIME ROSTER (continued)

- MENHART, Paul, rhp (1996) MERCADO, Orlando, c (1982-84) MESA, Jose, rhp (1999-2000) MESSENGER, Randy, rhp (2008-09) MEYER, Dan, inf (1977-81) MEYERS, Chad, of (2003) MIESKE, Matt, of (1999) MILACKI, Bob, rhp (1996) MILBOURNE, Larry, inf (1977-80, 1984-85) MILEY, Wade, Ihp (2016)
- MILLER, Brad, inf (2013-15) MILLWOOD, Kevin, rhp (2012) MINOR, Blas, rhp (1996) MIRABELLA, Paul, Ihp (1984-86) MIRANDA, Ariel, Ihp (2016-18) MITCHELL, Keith, of (1994) MITCHELL, Kevin, of (1992) MITCHELL, Paul, rhp (1977-79)
- MONAHAN, Shane, of (1998-99) MONTAGUE, John, rhp (1977-79) MONTELEONE, Rich, rhp (1987) MONTERO, Jesus, c/dh (2012-16) MONTGOMERY, Mike, Ihp (2015-16)
- MOORE, Adam, c (2009-11)
- MOORE, Andrew, rhp (2017) MOORE, Mike, rhp (1982-88) MOORE, Tommy, rhp (1977)
- MORALES, Kendrys, dh (2013-14) MORGAN, Mike, rhp (1985-87) MORIN, Mike, rhp (2018) MORRISON, Logan, inf (2014-15)
- MORROW, Brandon, rhp (2007-09) MORSE, Michael, of (2005-08, 2013) MOSES, John, of (1982-87, 92) MOTTER, Taylor, inf/of (2017-18) MOYER, Jamie, Ihp (1996-2006) MULHOLLAND, Terry, Ihp (1996) MURPHY, Rob, Ihp (1991)
- MUSSELMAN, Ron, rhp (1982) MYERS, Mike, Ihp (2004)
- N* NAGEOTTE, Clint, rhp (2004-06) NAHORODNY, Bill, c (1984) NARRON, Jerry, c (1980-81, 1987)
 - * NAVARRO, Oswaldo, inf (2006) NEGRON, Kristopher, inf/of (2018-c) NELSON, Gene, rhp (1982-83) NELSON, Jamie, c (1983)

NELSON, Jeff, rhp (1992-95, 2001-03, 05) NELSON, Ricky, of (1983-86) NEWFIELD, Marc, of (1993-95)

- NEWSON, Warren, of (1995) NICASIO, Juan, rhp (2018) NIEDENFUER, Tom, rhp (1989) NIXON, Donell, of (1987) NOESI, Hector, rhp (2012-14)
- NORTON, Greg, inf (2008) NUNEZ, Edwin, rhp (1982-88) NUÑO, Vidal (2015-16)
- O'BRIEN, Pete, inf (1990-93) O'FLAHERTY, Eric, lhp (2006-08) O'MALLEY, Shawn, inf/of (2015-16) OFFERMAN, Jose, of (2002) OJEDA, Miguel, c (2005) OLERUD, John, inf (2000-04) OLIVARES, Omar, rhp (1997) OLIVER, Joe, c (1998, 2000) OLIVO, Miguel, c (2004-05, 2011-12) OLMOS, Edgar, Ihp (2015)
 - OLSON, Garrett, Ihp (2009-10) OLSON, Tyler, Ihp (2015) ONTIVEROS, Steve, rhp (1993) OVERTON, Dillon, Ihp (2017) * OWEN, Spike, inf (1983-86)
- PACIOREK, Tom, of (1978-81) PAGAN, Dave, rhp (1977)
 - PAGAN, Emilio, rhp (2017) PANIAGUA, Jose, rhp (1998-2001) PARKER, Blake, rhp (2016)
 - PARKER, Clay, rhp (1987, 92) PARRISH, John, Ihp (2007)

- PARRISH, Lance, c (1992) PARROTT, Mike, rhp (1978-81) PARSONS, Casey, of (1981) PASLEY, Kevin, c (1977-78) PAULEY, David, rhp (2010-11)
- PAXTON, James, Ihp (2013-18) PAZOS, James, lhp (2017-18)
- PEGUERO, Carlos, of (2011-13) PENA, Wily Mo, of/dh (2011) PERALTA, Joel, rhp (2016) PERCONTE, Jack, inf (1984-85) PEREZ, Eduardo, inf (2006) PEREZ, Oliver, Ihp (2012-13) PEREZ, Robert, of (1998) PERRY, Gaylord, rhp (1982-83) PETAGINE, Roberto, inf (2006) PHELPS, David, rhp (2017) PHELPS, Ken, inf (1983-88) PINEDA, Michael, rhp (2011)
- PIÑEIRO, Joel, rhp (2000-06) PIRKL, Greg, inf (1993-96) PLANTENBERG, Erik, lhp (1993-94) PLUMMER, Bill, c (1978) POLE, Dick, rhp (1977-78) PODSEDNIK, Scott, of (2001-02) POVSE, Max, rhp (2017-c) POWELL, Alonzo, of (1991) POWELL, Boog, of (2017) POWELL, Dennis, Ihp (1987-90, 92-93) POWER, Ted, rhp (1993)
- POZO, Arquimedez, inf (1995)
- PRESLEY, Jim, inf (1984-89) PRYOR, Stephen, rhp (2012-13)
- PUTNAM, Pat, inf (1983-84) PUTZ, JJ, rhp (2003-08)
- QUINONES, Rey, inf (1986-89) QUINTERO, Humberto, c (2013-14) QUIROZ, Guillermo, c (2006, 09-10)
- RAABE, Brian, inf (1997) RABB, John, of (1988) RADMANOVICH, Ryan, of (1998)
 - RAMIREZ, Erasmo, rhp (2012-14, '17-18) RAMIREZ, Horacio, Ihp (2007) RAMIREZ, Jose, rhp (2015) RAMIREZ, J.C., rhp (2015) RAMOS, Domingo, inf (1982-87) RAMSAY, Rob, Ihp (1999-2000) RANDLE, Lenny, inf (1981-82) RASMUSSEN, Rob, Ihp (2015) RAWLEY, Shane, Ihp (1978-81) RAY, Chris, rhp (2011) REED, Jeremy, of (2004-08) REED, Jerry, rhp (1986-90) REITSMA, Chris, rhp (2007) RELAFORD, Desi, inf (2002) RENTERIA, Rich, inf (1987-88) REVERING, Dave, inf (1982)
 - REYNOLDS, Craig, inf (1977-78) REYNOLDS, Harold, inf (1983-92) RHODES, Arthur, lhp (2000-03, 2008) RICE, Pat, rhp (1991)
 - RISLEY, Bill, rhp (1994-95) RIVERA, Rene, c (2004-06) ROACH, Donn, rhp (2016) ROBERTS, Dave, Ihp (1980) ROBERTS, Leon, of (1978-80) ROBERTSON, Bob, inf (1978) ROBERTSON, Daniel, of (2016-) ROBINSON, Trayvon, of (2011-12) RODNEY, Fernando, rhp (2014-15)
 - RODRIGUEZ, Alex, inf (1994-2000) RODRIGUEZ, Frankie, rhp (1999-2000) RODRIGUEZ, Luis, inf (2011) ROENICKE, Ron, of (1983) ROHRMEIER, Dan, inf (1997)
 - ROLLINS, David, Ihp (2015-16) ROMERO, Stefen, of (2014-16) ROMINE, Andrew, inf/of (2018) ROMO, Enrique, rhp (1977-78) ROSSY, Rico, inf (1998)

- * ROWLAND-SMITH, Ryan, Ihp (07-10) RUFFIN, Chance, rhp (2011, 2013) RUGGIANO, Justin, of (2015) RUIZ. Carlos, c (2017) RUMBELOW, Nick, rhp (2018-c) RYAN, Brendan, inf (2011-13) RZEPCZYNSKI, Marc, lhp (2017-18)
- S * SALKELD, Roger, rhp (1993-94) SAMPSON, Adrian, rhp (2016) SANCHEZ, Rev (2003) SANDERS, Anthony, of (2000-01) SANDERS, Scott, lhp (1997) SANTIAGO, Ramon, inf (2004-05) SARDIÑAS, Luis, inf (2016) SARMIENTO, Manny, rhp (1980) SASAKI, Kazuhiro, rhp (2000-03) SASSER, Mackey, of/c (1993-94) SAUNDERS, Joe, Ihp (2013) SAUNDERS, Michael, of (2009-14)
 - SCHAEFER, Jeff, inf (1990-92)
 - SCHEFFER, Aaron, rhp (1999) SCHMIDT, Dave, rhp (1992)
 - SCH00LER, Mike, rhp (1988-92) SCOTT, Donnie, c (1985) SCRIBNER, Evan, rhp (2016-17) SCURRY, Rod, Ihp (1988)
 - SEAGER, Kyle, inf (2011-c) SEDDON, Chris, lhp (2010) SEGUI, David, inf (1998-99) SEGUI, Diego, rhp (1977) SEGURA, Jean, inf (2017-18)
 - SELE, Aaron, rhp (2000-01, 2005) SERNA, Paul, inf (1981-82)
 - SEXSON, Richie, inf (2005-08) SEXTON, Jimmy, inf (1977) SHEETS, Andy, inf (1996-97) SHEETS, Larry, of (1993) SHELTON, Chris, inf (2009) SHERRILL, George, lhp (2004-07, 2012) SHIELDS, Steve, rhp (1987) SHINALL, Zak, rhp (1993) SHOPPACH, Kelly, c (2013) SIERRA, Ruben, of (2002) SILVA, Carlos, rhp (2008-09) SIMMONS, Shae, rhp (2017) SIMPSON, Joe, of (1979-82) SINATRO, Matt, c (1990-92) SINCLAIR, Steve, Ihp (1999) SLOCUMB, Heathcliff, rhp (1997-98)
 - SMITH, Brick, inf (1987-88)
 - SMITH, Carson, rhp (2014-15) SMITH, Seth, of (2015-16) SMITH, Tommy, of (1977)
 - SMITH, Tyler, inf (2017) SMOAK, Justin, 1b (2010-14)
 - SNELL, lan, rhp (2009-10) SNELLING, Chris, of (2002-06) SNYDER, Brian, Ihp (1985) SOJO, Luis, inf (1994-96)
 - SOLANO, Julio, rhp (1988-89) SORIANO, Rafael, rhp (2002-06) SORRENTO, Paul, inf (1996-97) SPAN, Denard, of (2018)
 - SPENCER, Sean, lhp (1999) SPIEZIO, Scott, inf (2004-05) SPOLJARIC, Paul, rhp (1997-98) SPRAGUE, Ed, inf, (2001) STANTON, Lee, of (1977-78) STANTON, Mike, rhp (1982-85)
 - STARK, Denny, rhp (1999, 2001, 09) STEIN, Bill, inf (1977-80) STEIN, Randy, rhp (1979,1981) STINSON, Bob, c (1977-80)
 - STODDARD, Bob, rhp (1981-84) STOREN, Drew, rhp (2016) STRANGE, Doug, inf (1995-96) STROUGHTER, Steve, of (1982) STRONG, Jamal, of (2003-05) SUCRE, Jesus, c (2013-16)
 - SUZUKI, Ichiro, of (2001-12, '18-c) SUZUKI, Makoto, rhp (1996-99)

ALL-TIME ROSTER (continued)

SVEUM, Dale, inf (1994) SWAN, Russ, Ihp (1990-93) SWEENEY, Brian, rhp (2003, 2010) SWEENEY, Mike, inf (2009-10)

SWEET, Rick, c (1982-83) SWIFT, Bill, rhp (1985-86, 88-91,

- TARTABULL, Danny, of (1984-86) TAYLOR, Aaron, rhp (2004)
 - TAYLOR, Chris, inf (2014-16) TAYLOR, Terry, rhp (1988) TEXEIRA, Kanekoa, rhp (2010) THAMES, Eric, of (2012) THIGPEN, Bobby, rhp (1994)
 - THOMAS, Gorman, of (1984-86) THOMAS, Justin, lhp (2008) THOMAS, Roy, rhp (1983-85,1987) THOMAS, Stan, rhp (1977)
 - THORNTON, Matt, Ihp (2004-05) THURMAN, Gary, of (1995) TIMLIN, Mike, rhp (1997-98) TIMMONS, Ozzie, of (1999) TINSLEY, Lee, of (1993, 97) TOBIK, Dave, rhp (1985) TODD, Jim, rhp (1978) TOMKO, Brett, rhp (2000-01) TORREALBA, Yorvit, c (2005)
 - TORRES, Salomon, rhp (1995-96) TRIUNFEL, Carlos, inf (2012-13) TROUT, Steve, Ihp (1988-89) TRUJILLO, Mike, rhp (1986-87) TRUMBO, Mark, inf/of (2015)
 - TUIASOSOPO, Matt, inf (2008-10) TUIVALALA, Sam, rhp (2018)
 - TURANG, Brian, of (1993-94) TURNER, Shane, inf (1992) TWITCHELL, Wayne, rhp (1979)

UGUETO, Luis, inf (2002-2003)

- V* VALBUENA, Luis, inf (2008) VALDES, Ismael, rhp (2002) VALDEZ, Wilson, inf (2005) VALENCIA, Danny, inf (2017) VALENTINE, Bob, inf/of (1979)
 - VALLE, David, c (1984-93) * VANDE BERG, Ed, lhp (1982-85)
 - VARGAS, Jason, Ihp (2009-12) VARVARO, Anthony, rhp (2010) VASQUEZ, Anthony, lhp (2011)
 - VASQUEZ, Rafael, rhp (1979)
 - VAZQUEZ, Ramon, inf (2001) VENDITTE, Pat, shp (2016) VIDRO, Jose, dh/inf (2007-08)
 - VIEIRA, Thyago, rhp (2017) VILLONE, Ron, Ihp (1995; 2004-05) VINA, Fernando, inf (1993) VICEJ, Zach, inf (2018) VINCENT, Nick, rhp (2016-18)
 - VIZQUEL, Omar, inf (1989-93) VOGELBACH, Daniel, inf (2016-c)
- W * WAGNER, Matt, rhp (1996) WAINHOUSE, Dave, rhp (1993) WALKER, Mike, rhp (1992) WALKER, Taijuan, rhp (2013-16)
 - WALTER, Gene, Ihp (1988) WALTON, Reggie, of (1980-81) WARREN, Adam, rhp (2018) WASHBURN, Jarrod, lhp (2006-09) WATSON, Allen, Ihp (1999) WATSON, Mark, Ihp (2002) WEAVER, Eric, rhp (1999) WEAVER, Jeff, rhp (2007) WEAVER, Jim, of (1987) WEBER, Ryan, rhp (2017) WEEKS, Rickie, of (2015) WELLS, Bob, rhp (1994-98) WELLS, Casper, of (2011-12) WELLS, Jared, rhp (2008) WHALEN, Rob, rhp (2017-c) WHEELOCK, Gary, rhp (1977-78, 80) WHITE, Matt, Ihp (2003)

- WHITE, Rick, rhp (2007) WHITE, Sean, rhp (2007, 2009-10) WHITEN, Mark, of (1996)
- WIDGER, Chris, c (1995-96, 2000) WIELAND, Joe, rhp (2016) WILCOX, Milt, rhp (1986) WILHELMSEN, Tom, rhp (2011-16) WILKERSON, Brad, of (2008) WILKINS, Rick, c (1997-98)
- WILKINSON, Bill, lhp (1985, 1987-88) WILLARD, Jerry, c (1994) WILLIAMS, Randy, lhp (2004) WILLIAMS, Todd, rhp (1999) WILLS, Frank, rhp (1985) WILSON, Dan, c (1994-2005) WILSON, Glenn, of (1988) WILSON, Jack, inf (2009-11) WILSON, Josh, inf (2009-10) WILSON, Jim, inf (1989) WILSON, Mike, of (2011)
- WINN, Randy, of (2003-05)
- WOLCOTT, Bob, rhp (1995-97) WOODS, Jake, Ihp (2006-08)
- WOODSON, Kerry, rhp (1992) WOODWARD, Chris, inf (2009-10) WRIGHT, Jamey, rhp (2010-11) WRIGHT, Ron, inf (2002)
- YEAGER, Steve, c (1986) YOUNG, Chris, rhp (2014) YOUNG, Matt, Ihp (1983-86, 90)
- ZAVARAS, Clint, rhp (1989) ZIMMERMAN, Jordan, Ihp (1999) ZISK, Richie, dh (1981-84) ZUNINO, Mike, c (2013-18) ZYCH, Tony, rhp (2015-17)

MANAGERS

COTTIER, Chuck (1984-86) CRANDALL, Del (1983-84) HARGROVE, Mike (2005-07) JOHNSON, Darrell (1977-80) LACHEMANN, Rene (1981-83) LEFEBVRE, Jim (1989-91) MARTINEZ, Marty (1986) McCLENDON, Lloyd (2014-15) McLAREN, John (2007-08) MELVIN, Bob (2003-2004) PINIELLA, Lou (1993-2002) PLUMMER, Bill (1992) RIGGLEMAN, Jim (2008) SERVAIS, Scott (2016-c) SNYDER, Jim (1988) WAKAMATSU, Don (2009-10) WEDGE, Eric (2011-13) WILLIAMS, Dick (1986-88) WILLS, Maury (1980-81)

COACHES

ACTA, Manny (2016-c) ADAIR, Rick, (2009-10) ALDRETTI, Mike (2004) BARFIELD, Jesse (1998-99) BAYLOR, Don (2005) BEDELL, Howie (1988) BOGAR, Tim (2016-17) BOWA, Larry (2000) BROSIUS, Scott (2017-18) BROWER, Jim (2018-c) BRUMLEY, Mike (2010-13) BRYANT, Don (1977-80) BUSBY, Jim (1977-78) CANDAELE, Casey (2016-17) CHAMBLISS, Chris (2011-12) CHARLTON, Norm (2008) CHAVES, Rafael (2006-07) CLARK, Ron (1991) CLINES, Gene (1989-92) COCKRELL, Alan (2009-10) CONNORS, Billy (1987-88) CONTRERAS, Nardi (1997-98) COTTIER, Chuck (1982-84)

CUELLAR, Bobby (1995-96) DATZ, Jeff (2011-13) DAVIS, Tommy (1981) DELUNAS, Brian (2018) DIDIER, Bob (1989-90) DONNELLY, Rich (2014-15) DUNCAN, Dave (1982) ELIA, Lee (1993-97, 2001-02, 2008) ELLIS, Sammy (1993-94) FUNK, Frank (1980-81, 1983-84) GARCIA, Carlos (2005-07) GOFF, Mike (2005-07) GOFF, MIKE (2005-07) GOMEZ, Orlando (2003-04) GRIFFEY, Ken (1993) GRIFOL, Pedro (2010) HAMPTON, Mike (2016-17) HANSEN, Dave (2013) HANSEN, Roger (1992, 2010) HASSEY, Ron (2005-2006) HECHT, Steve (2009-10) HINES, Ben (1984) HINES, Bruce (2009) HOWARD, Frank (1987-88) JEWETT, Trent (2014-15) JOHNSON, Deron (1985-86) JOHNSON, Howard (2014-15) JOHNSON, Lamar (2003) KUNTZ, Rusty (1989-92) LACHEMANN, Rene (2003-04) MAHONEY, Jim (1985-86) MARTINEZ, Edgar (2015-18) MARTINEZ, Marty (1984-86, 92) MAZEROSKI, Bill (1979-80) McLAREN, John (1993-02, 2007) MEJIAS, Sammy (1993-99) MOLITOR, Paul (2004) MOSES, John (2000-03) MYERS, Dave (2001-2004) NAVARRO, Jaime (2011-13) NEWMAN, Jeff (2005) NIXON, Russ (1992) PAUL, Mike (1989-91) PENTLAND, Jeff (2006-08) PERLOZZO, Sammy (1993-95, 2008) PERRY, Gerald (2000-02) PINSON, Vada (1977-80,1982-83) PLUMMER, Bill (1982-83, 1988-91) POWELL, Alonzo (2010) PRICE, Bryan (2000-05) PRIETO, Chris (2018-c) REGAN, Phil (1984-86) REYES, Cananea (1981) RIGGLEMAN, Jim (2008) RODRIGUEZ, Eddie (2008) ROHN, Dan (2006) ROJAS, Mike (2014-15) ROOF, Phil (1983-88) SINATRO, Matt (1995-2002) SLATON, Jim (2005-07) SMITH, Steve (1996-99) SNYDER, Jim (1988) STOCK, Wes (1977-81) STOTTLEMYRE, Mel (2008) STOTTLEMYRE JR., Mel (2016-18) SWEET, Rick (1984) THOMPSON, Robby (2011-13) THURMAN, Gary (2007) TINSLEY, Lee (2009-10) TOLAN, Bobby (1987) VAN BURKLEO, Ty (2009-10) VAN SLYKE, Andy (2014-15) VIRGIL, Ozzie (1986-88) WAITS, Rick, (2014-15) WARTHEN, Dan (1991-92) WETTELAND, John (2009-10) WILLIAMS, Stan (1998-99) WILLIS, Carl (2010-13) WOODWARD, Chris (2014-15)

ATTENDANCE INFORMATION

YEAR-BY-YEAR

			_/ \ \ \		-/ \ \		
YEAR	HOME	DATES	AVG.	ROAD	DATES	AVG.	TOTAL
1977	1,338,511	76	17,612	1,109,194	78	14,220	2,447,705
1978	877,440	78	11,249	1,122,624	72	15,592	2,000,064
1979	844,455	80	10,556	1,381,572	76	18,179	2,226,027
1980	836,204	80	10,453	1,396,912	79	17,682	2,233,116
1981	636,276	56	11,362	804,473	51	15,774	1,440,749
1982	1,070,404	81	13,215	1,354,339	77	17,589	2,424,743
1983	813,537	81	10,044	1,492,526	81	18,426	2,306,063
1984	870,372	81	10,745	1,491,641	81	19,124	2,362,013
1985	1,128,696	81	13,935	1,470,790	81	18,158	2,599,486
1986	1,029,045	81	12,704	1,558,546	78	19,482	2,587,591
1987	1,134,255	81	14,003	1,795,683	80	22,446	2,929,938
1988	1,022,398	81	12,622	1,845,049	78	23,654	2,867,447
1989	1,298,443	81	16,030	1,943,845	79	24,606	3,242,288
1990	1,509,727	81	18,639	2,193,421	80	27,418	3,703,148
1991	2,147,905	81	26,517	2,205,667	80	27,571	4,353,572
1992	1,651,398	81	20,388	2,160,309	80	27,004	3,811,707
1993	2,051,853	81	25,332	2,307,636	81	28,489	4,359,489
1994	1,104,206	44	25,096	1,971,240	67	29,421	3,075,446
1995	1,643,107	73	22,508	1,777,159	72	24,683	3,420,266
1996	2,723,850	81	33,628	2,221,343	79	28,118	4,945,193
1997	3,192,237	81	39,410	2,409,664	80	30,121	5,601,901
1998	2,644,305	81	32,646	2,410,478	78	30,904	5,054,783
1999	2,916,346	81	36,004	2,446,783	80	30,585	5,363,129
2000	3,150,034	81	38,889	2,208,974	80	27,612	5,359,008
2001	3,507,975	81	43,308	2,572,884	81	31,764	6,080,859
2002	3,540,482	81	43,710	2,233,133	81	27,570	5,773,615
2003	3,269,268	81	40,361	2,197,822	80	27,473	5,467,090
2004	2,942,054	81	36,322	2,260,923	80	28,262	5,202,977
2005	2,725,549	81	33,649	2,235,852	81	27,603	4,961,401
2006	2,481,375	81	30,633	2,320,358	81	28,648	4,801,639
2007	2,672,485	81	32,994	2,602,141	79	32,938	5,274,626
2008	2,332,530	81	28,797	2,415,640	81	29,823	4,748,170
2009	2,196,461	81	27,117	2,209,927	79	27,974	4,406,388
2010	2,085,630	81	25,752	2,252,588	81	27,810	4,338,218
2011	1,896,936	81	23,419	2,257,736	81	27,873	4,154,672
2012	1,723,301	81	21,275	2,289,275	81	28,263	4,012,576
2013	1,761,661	81	21,749	2,304,056	81	28,445	4,065,717
2014	2,063,624	81	25,477	2,252,704	81	28,159	4,316,328
2015	2,193,041	81	27,075	2,353,217	81	29,052	4,546,258
2016	2,268,615	81	28,008	2,293,061	81	28,309	4,561,676
2017	2,132,396	81	26,326	2,146,830	80	26,835	4,279,226
2018	2,300,177	81	28,397	2,173,995	80	27,175	4,474,172
TOTAL	81,728,564	3,322	24,602	84,452,010	3,298	25,607	166,180,480

Top-10 Crowds Highest – T-Mobile

1 — 47,149 vs. CLE (3/29/18) 2 — 47,065 vs. OAK (4/8/16) 3 — 46,801 vs. LAD (8/17/18) 4 — 46,596 vs. NYY (5/9/04) 5 — 46,532 vs. NYY (8/14/04) 6 — 46,491 vs. NYY (5/7/04) 7 — 46,465 vs. BOS (6/17/18) 8 — 46,454 vs. NYY (5/8/04) 9 — 46,376 vs. BOS (8/5/07)

10 — 46,359 vs. NYY (8/13/04) **Lowest – T-Mobile**

1— 9,808 vs. HOU (9/9/13) 2— 9,818 vs. BAL (4/29/13) 3— 10,241 vs. HOU (9/10/13) 4— 10,267 vs. HOU (6/11/13) 5— 10,467 vs. HOU (4/22/14) 6— 10,496 vs. HOU (4/10/13) 7— 10,347 vs. HOU (9/9/14) 8— 10,765 vs. HOU (4/9/13) 9— 11,278 vs. BAL (9/4/18) 10— 11,352 vs. CLE (4/18/12)

Highest - Kingdome

1 — 57,816 vs. CLE (3/31/98) 2 — 57,806 vs. MIN (4/11/94) 3 — 57,762 vs. CAL (4/6/77) 4 — 57,574 vs. NYY (4/1/97) 5 — 57,502 vs. CWS (3/31/96) 6 — 57,362 vs. BAL (5/18/97) 7 — 57,362 vs. NYY (8/22/97) 8 — 57,356 vs. NYY (8/14/97) 9 — 57,300 vs. BAL (5/17/97) 10 — 57,285 vs. NYY (8/23/97)

2018 Home Crowds Largest

47,149 vs. CLE (3/29/18) 46,801 vs. LAD (8/17/18) 46,465 vs. BOS (6/17/18)

Smallest

11,278 vs. BAL (9/4/18) 11,614 vs. OAK (5/2/18) 12,465 vs. OAK (5/1/18)

CROWDS BY OPPONENT


	HOME	RUAD
Baltimore	57,408 (5/18/97)	48,199 (7/26/98)
Boston	57,110 (4/5/97)	38,115 (7/23/11)
Chicago (AL)	57,502 (3/31/96)	45,646 (9/17/83)
Cleveland	57,816 (3/31/98)	59,671 (6/9/89)
Detroit	57,103 (5/31/97)	44,207 (5/27/77)
Houston	44,858 (4/10/17)	43,144 (9/17/18)
Kansas City	49,802 (7/19/97)	39,447 (6/27/87)
Los Angeles (AL)	57,762 (4/6/77)	59,860 (4/21/85)
Minnesota	57,806 (4/11/94)	52,279 (4/6/82)
New York (AL)	57,574 (4/1/97)	55,593 (6/15/83)
Oakland	56,533 (9/20/96)	46,786 (4/17/81)
Tampa Bay	46,867 (5/24/98)	40,212 (5/30/98)
Texas	56,044 (4/6/92)	49,289 (4/4/16)
Toronto	56,074 (8/28/93)	50,527 (8/20/93)
Arizona	45,888 (7/17/01)	48,488 (6/27/98)
Atlanta	45,971 (6/14/03)	47,158 (6/21/08)
Chicago (NL)	46,083 (6/7/02)	41,401 (7/30/16)
Cincinnati	46,340 (6/22/07)	38,200 (5/21/16)
Colorado	55,980 (6/13/97)	48,422 (8/28/97)
Los Angeles (NL)	57,345 (6/14/97)	54,213 (8/31/97)
Miami	27,153 (4/19/17)	20,519 (6/7/05)
Milwaukee	56,882 (4/6/96)	47,119 (5/29/94)
New York (NL)	45,841 (6/19/05)	52,154 (6/25/08)
Philadelphia	29,508 (6/28/17)	31,715 (5/9/17)
Pittsburgh	25,418 (6/29/16)	35,483 (7/27/16)
St. Louis	45,849 (6/12/02)	40,269 (6/15/10)
San Diego	45,641 (6/29/03)	61,065 (6/16/01)
San Francisco	48,313 (7/1/97)	42,582 (4/4/18)
Washington	43,346 (6/13/04)	39,108 (6/11/05)

MARINERS HOME ATTENDANCE RECORDS

Season	3,540,482 in 2002
Single Game (night)	57,806 vs. MIN, April 11, 1994
Single Game (day)	57,816 vs. CLE, March 31, 1998
Single Game (playoff)	59,579 vs. BAL, Oct. 1, 1997
Doubleheader	41,365 vs. KC, Aug. 28, 2004
Opening Game	57,816 vs. CLE, March 31, 1998
Largest Walk-up	23,625 vs. NYY, May 9, 1981
Largest Day of Game Sale	30,220 vs. MIN, July 29, 1993
Home vs. One Club, Season	442,176 vs. TEX in 2001 (10 dates)
2-Date Series	114,443 vs. LAD, June 14-15, 1997
3-Date Series	169,086 vs. NYY, Aug. 22-24, 1997
4-Date Series	183,950 vs. CLE, Aug. 1-4, 2002
5-Date Series	117,824 vs. CAL, April 6-10, 1977
Smallest Crowd	3,630 vs. KC, Sept. 28, 1983
Largest Seattle Baseball Crowd	59.579, 1997 ALDS Game 1, Oct. 1, 1997

MARINERS ROAD ATTENDANCE RECORDS

Season	2,602,141 in 2007
	61,065 at SD, June 16, 2001
	653 at OAK April 17 1979



2001 AL DIVISION SERIES

Mariners defeat Indians, 3-2

The Mariners reached the playoffs for the fourth time in seven years after winning an American League record 116 games during the regular season. Seattle defeated the Indians 3-2 in the Division Series to advance to its second ALCS in club history. **Edgar Martinez** led the way during the Division series, batting .313 (5x16) with 2 home runs and 5 RBI. LHP **Jamie Moyer** won Games #285 to go 2-0. 1.50 during the 5-game series.

Game #1: October 9, 2001 at T-Mobile Park

Cleveland 000 301 010 — 5 11 1 SP/WP - Colon Seattle 000 000 000 — 0 6 1 SP/LP - Garcia

HR - Burks Att: 48,003

Game #2: October 11, 2001 at T-Mobile Park

Cleveland 000 000 100 — 1 6 0 SP/LP - Finley
Seattle 400 010 00X — 5 6 0 SP/WP - Moyer

HR - Cameron, Martinez, Bell Att: 48,052

Game #3: October 13, 2001 at Jacobs Field

Seattle 100 000 100 — 2 7 3 SP/LP - Sele Cleveland 224 013 05X — 17 19 0 SP/WP - Sabathia

HR - Gonzalez, Lofton, Thome Att: 45,069

Game #4: October 14, 2001 at Jacobs Field

Seattle 000 000 312 — 6 11 0 SP/WP - Garcia Cleveland 010 000 100 — 2 5 2 SP/LP - Colon

HR - Gonzalez, Martinez Att: 45,025

Game #5, October 15, 2001 at T-Mobile Park

Cleveland 001 000 000 — 1 4 0 SP/LP - Finley

Seattle 020 000 10X — 3 9 1 SP/WP - Moyer; S - Sasaki

Att: 47,867

CLUB BATTING

PLAYER	AVG	G	AB	R	н	TB	2B	3B	HR	RBI	BB	SO	SB	CS
Bell,D	.313	5	16	2	5	9	1	0	1	2	1	6	0	0
Boone,B	.095	5	21	1	2	2	0	0	0	0	1	11	1	0
Buhner,J	.000	2	3	0	0	0	0	0	0	0	2	1	0	0
Cameron,M	.222	5	18	2	4	10	3	0	1	3	2	7	0	1
Gipson Jr,C	.000	1	1	0	0	0	0	0	0	0	0	0	0	0
Javier,S	.250	4	8	2	2	3	1	0	0	0	2	1	0	0
Lampkin,T	.000	2	2	0	0	0	0	0	0	0	0	2	0	0
Martin,A	.000	3	2	1	0	0	0	0	0	0	0	0	0	0
Martinez,E	.313	5	16	3	5	12	1	0	2	5	5	2	1	0
McLemore,M	.167	5	18	0	3	3	0	0	0	3	1	8	0	0
Olerud,J	.176	5	17	1	3	3	0	0	0	1	3	5	0	0
Sprague,E	.000	1	1	0	0	0	0	0	0	0	0	0	0	0
Suzuki,I	.600	5	20	4	12	13	1	0	0	2	1	0	1	2
Vazquez,R	.000	1	0	0	0	0	0	0	0	0	0	0	0	0
Wilson,D	.200	5	15	0	3	4	1	0	0	0	0	5	0	0
SEATTLE	.247	5	158	16	39	59	8	0	4	16	18	48	3	3
CLEVELAND	.260	5	173	26	45	71	9	1	5	25	13	43	1	0

CLUB PITCHING

PITCHER	W	L	ERA	G	GS	CG	SH0	SV	IP	Н	R	ER	HR	ВВ	S0
Abbott,P	0	0	24.00	1	0	0	0	0	3.0	9	8	8	3	5	3
Charlton,N	0	0	0.00	1	0	0	0	0	1.2	0	0	0	0	0	2
Garcia,F	1	1	3.86	2	2	0	0	0	11.2	13	6	5	1	3	13
Halama,J	0	0	0.00	2	0	0	0	0	3.0	3	0	0	0	0	3
Moyer,J	2	0	1.50	2	2	0	0	0	12.0	8	2	2	0	2	10
Nelson,J	0	0	0.00	3	0	0	0	0	3.0	1	0	0	0	1	5
Paniagua,J	0	0	27.00	2	0	0	0	0	2.0	4	6	6	1	2	1
Rhodes,A	0	0	0.00	3	0	0	0	0	2.2	1	0	0	0	0	1
Sasaki,K	0	0	0.00	3	0	0	0	1	3.0	1	0	0	0	0	5
Sele,A	0	1	9.00	1	1	0	0	0	2.0	5	4	2	0	0	0
SEATTLE	3	2	4.70	5	5	0	0	1	44.0	45	26	23	5	13	43
CLEVELAND	2	3	3.35	5	5	0	1	0	43.0	39	16	16	4	18	48

2001 AL CHAMPIONSHIP SERIES

Yankees defeat Mariners, 4-1

The Mariners fell short of reaching the first World Series in club history, dropping the ALCS to the Yankees for the second consecutive season. **Bret Boone** led the Mariners on offense batting .316 (6x19) with 2 home runs. **Jamie Moyer** capped his excellent postseason earning the win in Game #3 allowing 4 hits and 2 runs in 7.0 innings.

Game #1: October 17, 2001 at T-Mobile Park

New York 010 200 001 — 4 9 0 SP/WP - Pettitte; S - Rivera

Seattle 000 010 001 — 2 4 0 SP/LP - Sele

HR - O'Neill Att: 47,644

Game #2: October 18, 2001 at T-Mobile Park

New York 030 000 000 — 3 9 1 SP/WP - Mussina; S - Rivera

Seattle 000 200 000 — 2 6 0 SP/LP - Garcia

HR - Javier Att: 47,791

Game #3: October 20, 2001 at Yankee Stadium

Seattle 000 027 212 — 14 15 0 SP/WP - Moyer New York 200 000 010 — 3 7 2 SP/LP - Hernandez

HR - Williams, Olerud, Boone, Buhner Att: 56,517

Game #4: October 21, 2001 at Yankee Stadium

Seattle 000 000 010 — 1 2 0 SP - Abbott; LP - Sasaki New York 000 000 012 — 3 4 0 SP - Clemens; WP - Rivera

HR - Boone, Williams, Soriano Att: 56,375

Game #5: October 22, 2001 at Yankee Stadium

Seattle 000 000 300 — 3 9 1 SP/LP - Sele New York 004 104 03X — 12 13 1 SP/WP - Pettitte

HR - Williams, O'Neill, T. Martinez Att: 56,370

CLUB BATTING

PLAYER	AVG	G	AB	R	Н	TB	2B	3B	HR	RBI	BB	S0	SB	CS
Bell,D	.188	5	16	1	3	3	0	0	0	4	0	3	0	0
Boone,B	.316	5	19	2	6	12	0	0	2	6	2	2	0	0
Buhner, J	.333	3	6	2	2	5	0	0	1	1	1	3	0	0
Cameron,M	.176	5	17	3	3	5	2	0	0	0	4	4	0	0
Gipson Jr,C	.000	2	1	1	0	0	0	0	0	0	0	0	0	0
Guillen,C	.250	3	8	1	2	2	0	0	0	0	0	1	0	0
Javier,S	.214	5	14	2	3	6	0	0	1	2	1	3	1	0
Lampkin,T	.250	2	4	0	1	1	0	0	0	0	1	2	0	0
Martin,A	.500	2	2	1	1	3	0	1	0	0	0	0	0	0
Martinez,E	.150	5	20	1	3	4	1	0	0	0	1	6	0	0
McLemore,M	.143	5	14	1	2	4	0	1	0	3	2	2	0	0
Olerud,J	.211	5	19	2	4	7	0	0	1	3	2	4	0	0
Suzuki,I	.222	5	18	3	4	5	1	0	0	1	4	4	2	0
Wilson,D	.154	4	13	2	2	2	0	0	0	0	0	1	0	0
SEATTLE	.211	5	171	22	36	59	4	2	5	20	18	35	3	0
NEW YORK	.264	5	159	25	42	70	7	0	7	24	23	31	3	3

CLUB PITCHING

PITCHER	W	L	ERA	G	GS	CG	SH0	SV	IP	Н	R	ER	HR	BB	S0
Abbott,P	0	0	0.00	1	1	0	0	0	5.0	0	0	0	0	8	2
Charlton,N	0	0	0.00	2	0	0	0	0	1.2	1	0	0	0	2	2
Garcia,F	0	1	3.68	1	1	0	0	0	7.1	7	3	3	0	4	6
Halama,J	0	0	13.50	2	0	0	0	0	2.0	3	3	3	0	0	0
Moyer, J	1	0	2.57	1	1	0	0	0	7.0	4	2	2	1	1	5
Nelson,J	0	0	0.00	2	0	0	0	0	2.1	1	0	0	0	1	3
Paniagua,J	0	0	12.27	3	0	0	0	0	3.2	7	5	5	1	1	1
Pineiro, J	0	0	4.50	1	0	0	0	0	2.0	4	1	1	0	2	5
Rhodes,A	0	0	4.50	2	0	0	0	0	2.0	2	1	1	1	0	2
Sasaki,K	0	1	54.00	1	0	0	0	0	0.1	2	2	2	1	0	0
Sele,A	0	2	3.60	2	2	0	0	0	10.0	11	8	4	3	4	5
SEATTLE	1	4	4.36	5	5	0	0	0	43.1	42	25	21	7	23	31
NEW YORK	4	- 1	3.80	5	5	0	0	2	45.0	36	22	19	5	18	35

2000 AL DIVISION SERIES

Mariners defeat White Sox, 3-0

Behind what was then a club-record 91 victories, the Mariners clinched the American League Wild Card berth on the final day of the regular season. The Mariners swept the AL Central champion Chicago White Sox in the Division Series. The Mariners clinched the series sweep on a suicide squeeze bunt by **Carlos Guillen** in the bottom of the 9th inning to give the Mariners a 2-1 win in the first postseason game at T-Mobile Park.

Game #1: October 3, 2000 at Comiskey Park

Seattle 210 000 100 3 — 7 13 0 SP - Garcia; WP - Mesa; S - Sasaki

Chicago 022 000 000 0 — 4 9 0 SP - Parque; LP - Foulke

HR - Oliver, Durham, Martinez, Olerud Att: 45,290

Game #2: October 4, 2000 at Comiskey Park

Seattle 020 110 001 — 5 9 1 SP/WP - Abbott; S - Sasaki

Chicago 101 000 000 — 2 5 1 SP/LP - Sirotka

HR - Buhner Att: 45,383

Game #3: October 6, 2000 at T-Mobile Park

Att: 48,010

CLUB BATTING

PLAYER	AVG	G	AB	R	Н	TB	2B	3B	HR	RBI	BB	S0	SB	CS
Bell,D	.364	3	11	0	4	5	1	0	0	1	2	2	0	0
Buhner, J	.200	2	5	1	1	4	0	0	1	1	2	0	0	0
Cameron,M	.250	3	12	2	3	3	0	0	0	2	0	0	1	0
Guillen,C	1.000	1	1	0	1	1	0	0	0	1	0	0	0	0
Henderson,R	.400	3	5	3	2	2	0	0	0	0	1	0	1	0
lbañez,R	.375	3	8	2	3	3	0	0	0	0	0	0	0	0
Javier,S	.167	3	6	0	1	1	0	0	0	1	0	3	0	0
Martin,A	.000	1	1	0	0	0	0	0	0	0	0	0	0	0
Martinez,E	.364	3	11	2	4	8	1	0	1	2	2	1	0	0
McLemore,M	.111	3	9	1	1	1	0	0	0	0	2	1	0	0
Olerud,J	.300	3	10	2	3	6	0	0	1	2	2	1	0	0
Oliver,J	.250	3	4	1	1	4	0	0	1	1	0	1	0	0
Rodriguez,A	.308	3	13	0	4	4	0	0	0	2	0	2	0	1
Wilson,D	.000	2	3	0	0	0	0	0	0	1	1	2	0	0
SEATTLE	.283	3	99	14	28	42	2	0	4	14	12	13	2	1
CHICAGO	.185	3	92	7	17	30	6	2	1	6	15	16	4	0

CLUB PITCHING

PITCHER	W	L	ERA	G	GS	CG	SH0	SV	IP	Н	R	ER	HR	BB	S0
Abbott,P	1	0	1.59	1	1	0	0	0	5.2	5	2	1	0	3	1
Garcia,F	0	0	10.80	1	1	0	0	0	3.1	6	4	4	1	3	2
Mesa,J	1	0	0.00	2	0	0	0	0	2.0	0	0	0	0	1	2
Paniagua,J	1	0	0.00	2	0	0	0	0	2.1	1	0	0	0	2	3
Rhodes,A	0	0	0.00	3	0	0	0	0	2.2	0	0	0	0	2	2
Sasaki,K	0	0	0.00	2	0	0	0	2	2.0	1	0	0	0	0	5
Sele,A	0	0	1.23	1	1	0	0	0	7.1	3	1	1	0	3	1
Tomko,B	0	0	0.00	1	0	0	0	0	2.2	1	0	0	0	1	0
SEATTLE	3	0	1.93	3	3	0	0	2	28.0	17	7	6	1	15	16
CHICAGO	0	3	3.95	3	3	0	0	0	27.1	28	14	12	4	12	13

Att: 54,481

Att: 55,317

2000 AL CHAMPIONSHIP SERIES

Yankees defeat Mariners, 4-2

The Mariners dropped the AL Championship Series to the eventual World Series champion New York Yankees in six games. Seattle jumped ahead quickly in the series with a 2-0 win in Game #1, but the Yankees won the next three games to take a 3-1 lead. Seattle held a 4-3 lead after 6 innings in Game #6, before the Yankees clinched the series behind a 6-run 7th inning. Alex Rodriguez hit .409 (9x22) in the series with 2 home runs and 5 RBI and Freddy Garcia recorded both wins going 2-0 with a 1.54 ERA (2 ER, 11.2 IP).

Game #1: October 10, 2000 at Yankee Stadium

Seattle 000 001 100 — 2 5 0 000 000 000 — 0 6 1 SP/WP - Garcia; S - Sasaki

New York SP/LP - Neagle

HR - Rodriguez

Game #2: October 11, 2000 at Yankee Stadium

Seattle $001\ 000\ 000\ --172$ SP - Halama; LP - Rhodes 000 000 07x — 7 14 0 New York

SP/WP - Hernandez HR - Jeter

Game #3: October 13, 2000 at T-Mobile Park

New York 021 001 004 - 8 13 0 SP/WP - Pettitte; S - Rivera

Seattle 100 010 000 — 2 10 1 SP/LP - Sele

HR - Williams, T. Martinez Att: 47,827

Game #4: October 14, 2000 at T-Mobile Park

000 030 020 — 5 5 0 New York SP/WP - CLEMENS Seattle 000 000 000 - 0 1 0 SP/LP - Abbott

HR - Jeter, Justice Att: 47,803

Game #5: October 15, 2000 at T-Mobile Park

New York $000\ 200\ 000\ --\ 2\ 8\ 0$ SP/LP - Neagle

 $100\ 050\ 00x\ -6\ 8\ 0$ SP/WP - Garcia Seattle

HR - E. Martinez, Olerud Att: 47.802

Game #6: October 17, 2000 at Yankee Stadium

SP - Halama; LP - Paniagua Seattle

New York SP/WP - Hernandez

HR - Guillen, Justice, Rodriguez Att: 56,598

CLUB BATTING

PLAYER	AVG	G	AB	R	Н	TB	2B	3B	HR	RBI	BB	S0	SB	CS
Bell,D	.222	5	18	0	4	4	0	0	0	0	0	0	0	0
Buhner,J	.182	4	11	0	2	2	0	0	0	0	1	6	0	0
Cameron,M	.111	6	18	3	2	2	0	0	0	1	2	7	1	0
Gipson Jr,C	.000	2	0	0	0	0	0	0	0	0	0	0	0	0
Guillen,C	.200	2	5	1	1	4	0	0	1	2	2	2	0	1
Henderson,R	.222	3	9	2	2	3	1	0	0	1	2	2	0	1
lbañez,R	.000	6	9	0	0	0	0	0	0	0	0	2	0	0
Javier,S	.071	4	14	0	1	1	0	0	0	1	0	4	0	0
Martin,A	.182	4	11	1	2	4	2	0	0	0	2	3	0	0
Martinez,E	.238	6	21	2	5	9	1	0	1	4	3	5	0	0
McLemore,M	.250	5	16	2	4	7	3	0	0	2	2	1	0	0
Olerud,J	.350	6	20	3	7	13	3	0	1	2	2	2	1	0
Oliver,J	.167	4	6	0	1	1	0	0	0	0	1	1	0	0
Rodriguez,A	.409	6	22	4	9	17	2	0	2	5	3	8	1	0
Wilson,D	.091	4	11	0	1	1	0	0	0	0	1	5	0	0
SEATTLE	.215	6	191	18	41	68	12	0	5	18	21	48	3	2
NEW YORK	.279	6	204	31	57	85	10	0	6	31	25	41	4	2

PITCHER	W	L	ERA	G	GS	CG	SH0	SV	IP	Н	R	ER	HR	ВВ	S0
Abbott,P	0	1	5.40	1	1	0	0	0	5.0	3	3	3	1	3	3
Garcia,F	2	0	1.54	2	2	0	0	0	11.2	10	2	2	0	4	11
Halama,J	0	0	2.89	2	2	0	0	0	9.1	10	3	3	0	5	3
Mesa,J	0	0	12.46	3	0	0	0	0	4.1	5	6	6	2	3	3
Paniagua,J	0	1	4.15	5	0	0	0	0	4.1	4	2	2	0	1	4
Ramsay,R	0	0	0.00	2	0	0	0	0	1.2	2	0	0	0	0	1
Rhodes,A	0	1	31.50	4	0	0	0	0	2.0	8	7	7	1	4	5
Sasaki,K	0	0	0.00	2	0	0	0	1	2.2	3	0	0	0	1	3
Sele,A	0	1	6.00	1	1	0	0	0	6.0	9	4	4	2	0	4
Tomko,B	0	0	7.20	2	0	0	0	0	5.0	3	4	4	0	4	4
SEATTLE	2	4	5.37	6	6	0	1	1	52.0	57	31	31	6	25	41
NEW YORK	4	2	3.06	6	6	1	1	1	53.0	41	18	18	5	21	48

1997 AL DIVISION SERIES

Orioles defeat Mariners, 3-1

The Mariners captured their second AL West title in three years, reaching the 90-win plateau for the first time in club history. Seattle lost the first two games of the AL Division Series against the Orioles by identical 9-3 scores at the Kingdome. The Mariners bounced back with a 4-2 win in Game #3 at Camden Yards, but dropped the series with a 3-1 loss in Game #4. Left-hander Jeff Fassero earned the win in Game #3, tossing 8.0 innings of 1-run ball.

Game #1: October 1, 1997 at the Kingdome

HR—Berroa, Hoiles, Martinez, Buhner, Rodriguez Att: 59,579

Game #2: October 2, 1997 at the Kingdome

Baltimore 010 020 240 — 9 14 0 SP/WP - Erickson Seattle 200 000 100 — 3 9 0 SP/LP - Moyer

HR—Baines, Anderson Att: 59,309

Game #3: October 4, 1997 at Camden Yards

Seattle 001 010 002 — 4 11 0 SP/WP - Fassero Baltimore 000 000 002 — 2 5 0 SP/LP - Key

HR—Buhner, Sorrento Att: 49,137

Game #4: October 5, 1997 at Camden Yards

Seattle 010 000 000 — 1 2 0 SP/LP - Johnson

Baltimore 200 010 00x — 3 7 0 SP/WP - Mussina; S - Myers

Att: 48,766

CLUB BATTING

CLUB	AVG	G	AB	R	Н	TB	2B	3B	HR	RBI	BB	S0	SB	CS
Amaral,R	.500	2	4	2	0	0	0	0	0	0	0	1	0	0
Blowers,M	.200	3	5	0	1	1	0	0	0	0	0	3	0	0
Buhner, J	.231	4	13	2	3	9	0	0	2	2	3	6	0	0
Cora,J	.176	4	17	1	3	3	0	0	0	0	0	4	0	0
Ducey,R	.500	2	4	0	2	2	0	0	0	1	0	0	0	0
Gates,B	.000	2	4	0	0	0	0	0	0	0	0	0	0	0
Griffey Jr.,K	.133	4	15	0	2	2	0	0	0	2	1	3	2	0
Kelly,R	.308	4	13	1	4	7	3	0	0	1	0	3	0	0
Martinez,E	.188	4	16	2	3	9	0	0	2	3	0	3	0	0
Rodriguez,A	.313	4	16	1	5	9	1	0	1	1	0	5	0	0
Sheets,A	.333	2	3	0	1	1	0	0	0	0	0	2	0	0
Sorrento,P	.300	4	10	2	3	7	1	0	1	1	2	3	0	0
Wilson,D	.000	4	13	0	0	0	0	0	0	0	0	9	0	0
SEATTLE	.218	4	133	11	29	48	5	0	6	11	7	42	2	0
RAITIMORE	.289	4	135	23	39	68	11	0	6	23	16	27	2	2

								-						
CLUB	W	L	ERA	G	GS	SH0	SV	IP	Н	R	ER	HR	BB	S0
Ayala,B	0	0	40.50	1	0	0	0	1.1	4	6	6	1	3	2
Charlton,N	0	0	0.00	2	0	0	0	2.1	2	0	0	0	0	1
Fassero, J	1	0	1.13	1	1	0	0	8.0	3	1	1	0	4	3
Johnson,R	0	2	5.54	2	2	0	0	13.0	14	8	8	3	6	16
Moyer,J	0	1	5.79	1	1	0	0	4.2	5	3	3	1	1	2
Slocumb,H	0	0	4.50	2	0	0	0	2.0	3	1	1	0	1	0
Spoljaric,P	0	0	0.00	2	0	0	0	1.2	4	0	0	0	0	1
Timlin,M	0	0	54.00	1	0	0	0	0.2	3	4	4	1	1	1
Wells,B	0	0	0.00	1	0	0	0	1.1	1	0	0	0	0	1
SEATTLE	1	3	5.91	4	4	0	0	35.0	39	23	23	6	16	27
BALTIMORE	3	1	2.75	4	4	0	1	36.0	29	11	11	6	7	42

Att: 57.180

1995 AL DIVISION SERIES

Mariners defeat Yankees, 3-2

One of the greatest comebacks in MLB history sent the Mariners to the playoffs for the first time in club history. Seattle was 13 games behind the Angels on Aug. 13, and 7.5 back at the beginning of September, and prevailed in a one-game playoff to earn a trip to the ALDS. After losing the first two games of the ALDS vs. the Yankees at Yankee Stadium, the Mariners "Refused to Lose," winning the final three games at the Kingdome to advance to the ALCS. Edgar Martinez hit .571 (12x21) with 2 homers and 10 RBI in the 5-game series, including the game-winning double in the bottom of the 11th inning to score Ken Griffey Jr. in Game #5.

Game #1: October 3, 1995 at Yankee Stadium

Seattle 000-101-202 — 6 9 0 SP - Bosio; LP - Nelson

New York 002-002-41x — 9 13 0 SP/WP - Cone

HR - Boggs, Griffey 2, Sierra Att: 57.178

Game #2: October 4, 1995 at Yankee Stadium

Seattle 001-001-200-001-000 -- 5 16 2 SP - Benes; LP - Belcher New York 000-012-100-001-002 — 7 11 0 SP - Pettitte; WP - Rivera

> HR - Coleman, Sierra, Mattingly, O'Neill, Griffey, Leyritz Att: 57,126

Game #3: October 6, 1995 at the Kingdome

New York SP/LP - McDowell

Seattle SP/WP - Johnson: S - Charlton

> HR - B. Williams 2, T. Martinez, Stanley Att: 57,944

Game #4: October 7, 1995 at the Kingdome

302-000-012 — 8 14 1 SP - Kamieniecki; LP - Wetteland New York

004-011-05x — 11 16 0 SP - Bosio; WP - Charlton; S - Risley Seattle

HR - O'Neill, E. Martinez 2, Griffey, Buhner

Game #5: October 8, 1995 at the Kingdome

New York 000-202-000-01 — 5 6 0 SP - Cone: LP - McDowell 001-100-020-02 — 6 15 0 SP - Benes; WP - Johnson Seattle

HR - Cora. O'Neill, Griffey Att: 57.411

CLUB BATTING

CLUB	AVG	G	AB	R	Н	TB	2B	3B	HR	RBI	ВВ	S0	SB	CS
Amaral,R	.000	0	0	0	0	0	0	0	0	0	0	0	0	0
Blowers,M	.167	5	18	0	3	3	0	0	0	1	3	7	0	0
Buhner, J	.458	5	24	2	11	15	1	0	1	3	2	4	0	1
Coleman,V	.217	5	23	6	5	10	0	1	1	1	2	4	1	0
Cora,J	.316	5	19	7	6	10	1	0	1	1	3	0	1	0
Diaz,A	.333	2	3	0	1	1	0	0	0	0	1	1	0	0
Fermin,F	.000	3	1	0	0	0	0	0	0	0	0	1	0	0
Griffey Jr.,K	.391	5	23	9	9	24	0	0	5	7	2	4	1	0
Martinez, E	.571	5	21	6	12	21	3	0	2	10	6	2	0	0
Martinez, T	.409	5	22	4	9	13	1	0	1	5	3	4	0	1
Newson,W	.000	1	1	0	0	0	0	0	0	0	0	1	0	0
Pirkl,G	.000	0	0	0	0	0	0	0	0	0	0	0	0	0
Rodriguez,A	.000	1	1	1	0	0	0	0	0	0	0	0	0	0
Sojo,Ľ	.250	5	20	0	5	5	0	0	0	3	0	3	0	0
Strange,D	.000	2	4	0	0	0	0	0	0	1	1	1	0	0
Widger, C	.000	2	3	0	0	0	0	0	0	0	0	3	0	0
Wilson,D	.118	5	17	0	2	2	0	0	0	1	2	6	0	0
SEATTLE	.315	5	200	35	63	104	6	1	11	33	25	41	3	2
NEW YORK	.259	5	193	33	50	95	12	0	11	32	32	43	1	1

CLUB	W	L	ERA	G	GS	SH0	SV	IP	Н	R	ER	HR	BB	S0
Ayala,B	0	0	54.00	2	0	0	0	0.2	6	4	4	1	1	0
Belcher,T	0	1	6.23	2	0	0	0	4.1	4	3	3	1	5	0
Benes,A	0	0	5.40	2	2	0	0	11.2	10	7	7	3	9	8
Bosio,C	0	0	10.57	2	2	0	0	7.2	10	9	9	2	4	2
Charlton,N	1	0	2.45	4	0	0	1	7.1	4	2	2	1	3	9
Hibbard,G	0	0	_	0	0	0	0	0.0	0	0	0	0	0	0
Johnson,R	2	0	2.70	2	1	0	0	10.0	5	3	3	1	6	16
Nelson,J	0	1	3.18	3	0	0	0	5.2	7	2	2	0	3	7
Risley,B	0	0	6.00	4	0	0	1	3.0	2	2	2	2	0	1
Wells,B	0	0	9.00	1	0	0	0	1.0	2	1	1	0	1	0
SEATTLE NEW YORK	3 2	2	5.79 5.94	5 5	5 5	0 0	2 0	51.1 50.0	50 63	33 35	33 33	11 11	32 25	43 41

CLUB

1995 AL CHAMPIONSHIP SERIES

Indians defeat Mariners, 4-2

Following a dramatic 3-2 win over the Yankees in the ALDS, the Mariners took on the Indians in their first trip to the American League Championship Series. Seattle dropped the best-of-7 series 4-2 to the Indians. **Jay Buhner** hit .304 (7x23) with 3 home runs and 5 RBI in the series, including a game-winning 3-run home run in the top of the 11th inning in Game #3.

Game #1: October 10, 1995 at the Kingdome

Cleveland 001-000-100 — 2 10 1 SP/LP - D. Martinez

Seattle 020-000-10x — 3 7 0 SP/WP - Wolcott; S - Charlton

HR - Blowers, Belle

Game #2: October 11, 1995 at the Kingdome

Cleveland 000-022-010 — 5 12 0 SP/WP - Hershiser Seattle 000-001-001 — 2 6 1 SP/LP - Belcher

HR - Ramirez 2, Griffey, Buhner Att: 58,144

Att: 57.065

Game #3: October 13, 1995 at Jacobs Field

Seattle 011-000-000-03 — 5 9 1 SP - Johnson; WP - Charlton Cleveland 000-100-010-00 — 2 4 2 SP - Nagy; LP - Tavarez

HR - Buhner 2 Att: 43,643

Game #4: October 14, 1994 at Jacobs Field

Seattle 000-000-000 — 0 6 1 SP/LP - Benes Cleveland 312-001-00x — 7 9 0 SP/WP - Hill

HR - Murray, Thome Att: 43,686

Game #5: October 15, 1995 at Jacobs Field

Seattle 001-010-000 — 2 5 2 SP/LP - Bosio

Cleveland 100-002-00x — 3 10 4 SP/WP - Hershiser; S - Mesa

HR - Thome Att: 43,607

Game #6: October 17, 1995 at the Kingdome

AVG

Cleveland 000-010-030 — 4 8 0 SP/WP - D. Martinez Seattle 000-000-000 — 0 4 1 SP/LP - Johnson

HR - Baerga Att: 58,489

CLUB BATTING

TB 2B 3B HR RBI BB SO SB CS

0202	*****	•							••••			-		-
Amaral,R	.000	2	2	0	0	0	0	0	0	0	0	1	0	0
Blowers,M	.222	6	18	1	4	7	0	0	1	2	0	4	0	0
Buhner, J	.304	6	23	5	7	18	2	0	3	5	2	8	0	0
Coleman,V	.100	6	20	0	2	2	0	0	0	0	2	6	4	0
Cora,J	.174	6	23	3	4	5	1	0	0	0	1	0	2	0
Diaz,A	.429	4	7	0	3	4	1	0	0	0	1	1	0	0
Fermin,F	.000	2	0	0	0	0	0	0	0	0	0	0	0	0
Griffey Jr.,K	.333	6	21	2	7	12	2	0	1	2	4	4	2	1
Martinez, E	.087	6	23	0	2	2	0	0	0	0	2	5	1	1
Martinez, T	.136	6	22	1	3	3	0	0	0	0	3	7	0	0
Rodriguez,A	.000	1	1	0	0	0	0	0	0	0	0	1	0	0
Sojo,Ľ	.250	6	20	0	5	7	2	0	0	1	0	2	0	0
Strange,D	.000	4	4	0	0	0	0	0	0	0	0	2	0	0
Widger, C	.000	3	1	0	0	0	0	0	0	0	0	1	0	0
Wilson,D	.000	6	16	0	0	0	0	0	0	0	0	4	0	0
SEATTLE	.184	6	201	12	37	60	8	0	5	10	15	46	9	2
CLEVELAND	.257	6	206	23	53	86	6	3	7	21	25	37	9	1

CLUB	W	L	ERA	G	GS	SH0	SV	IP	Н	R	ER	HR	BB	S0
Ayala,B	0	0	2.45	2	0	0	0	3.2	3	1	1	1	3	3
Belcher,T	0	1	6.35	1	1	0	0	5.2	9	4	4	1	2	1
Benes,A	0	1	23.14	1	1	0	0	2.1	6	6	6	2	2	3
Bosio,C	0	1	3.38	1	1	0	0	5.1	7	3	2	1	2	3
Charlton,N	1	0	0.00	3	0	0	1	6.0	1	0	0	0	1	5
Johnson,R	0	1	2.35	2	2	0	0	15.1	12	6	4	1	2	13
Nelson,J	0	0	0.00	3	0	0	0	3.0	3	0	0	0	5	3
Risley,B	0	0	0.00	3	0	0	0	2.2	2	0	0	0	1	2
Wells,B	0	0	3.00	1	0	0	0	3.0	2	1	1	0	2	2
Wolcott,B	1	0	2.57	1	1	0	0	7.0	8	2	2	1	5	2
SEATTLE	2	4	3.33	6	6	0	1	54.0	53	23	20	7	25	37
CLEVELAND	4	2	1.64	6	6	2	1	55.0	37	12	10	5	15	46



PLAYER DEVELOPMENT

Director, Player Development Coordinator, Player Development	Andy McKay Mat Snider
Administrator, Player Development	Jan Plein
Administrator, Player DevelopmentField Coordinator	
Special Assistant, Player Development	
Special Assistant, Player Development	
Special Assistant, Player Development	Dan Wilson
Pitching Coordinator	Max Weiner
Hitting Coordinator	Hugh Quattlebaum
Assistant Hitting/Catching Coordinator	Tony Arnerich
Latin America Development Coordinator	
Pitching Strategist	Trent Blank, Forrest Herrmann
Hitting Strategist	Jarret DeHart
Athletic Training CoordinatorRehab Coordinator	John Walker
Performance Specialist Coordinator	
Assistant Performance Coordinator	
Peak Performance Coach	
Rehab Coach	Moises Hernandez
Athlete Monitoring	Dan Adams
Minor League Video Coordinator	Craig Manning

MINOR LEAGUE AFFILIATES

Tacoma Rainiers (25th yr.) AAA

Pacific Coast League Cheney Stadium 2502 South Tyler Tacoma, WA 98405 253-752-7707 Aaron Artman, President/GM Daren Brown, Manager Lance Painter, Pitching Coach Roy Howell, Hitting Coach Tom Newberg, Trainer Josh DiLoreto, Trainer Derek Mendoza, Performance Coach

AA Arkansas Travlers (3rd vr.) Texas League

Dickey-Stephens Park 400 West Broadway No. Little Rock, AR 72114 501-664-1555 Paul Allen, General Manager Mitch Canham, Manager Pete Woodworth, Pitching Coach Kyle Wilson, Hitting Coach BJ Downie, Trainer Michael Apodaca, Performance Coach

A Modesto Nuts (3rd yr.)

California League John Thurman Field 601 Neece Drive Modesto, CA 95351 209-572-4487 Mike Gorrasi, General Manager Denny Hocking, Manager Rob Marcello, Pitching Coach Jose Umbria, Hitting Coach Taylor Bennett, Trainer
Michael Sadler, Performance Coach

A West Virginia Power (1st yr.)

South Atlantic League Appalachian Power Park 601 Morris St., Suite 201 Charleston, WV 25301 304-344-0083 Jeremy Taylor, General Manager Dave Berg, Manager Alon Leichman, Pitching Coach Eric Farris, Hitting Coach Josh Gallagher, Trainer Kevin Childs, Performance Coach

A Everett AquaSox (25th yr.)

Northwest League Memorial Stadium 3802 Broadway Everett, WA 98201 425-258-3673 Danny Tetzlaff General Manager Jose Moreno, Manager Ari Ronick, Pitching Coach Joe Thurston, Hitting Coach Amanda Lee, Trainer Alex Pons, Performance Coach

R Peoria Mariners (26th yr.)

Arizona League Peoria Sports Complex 15707 North 83rd Avenue Peoria, AZ 85382 623-776-4818 - Training Room 623-776-4819 - Clubhouse Zac Livingston, Manager Yoel Monzon, Pitching Coach Connor Dawson, Hitting Coach Randy Roetter, Trainer Andy Lyon, Performance Coach Isaac Ruiz, MiL Equipment Manager Martin Nelson, Asst. MiL Equipment Manager

R Dominican Republic Mariners

Dominican Summer League Boca Chica, Dominican Republic Martin Valerio, Director of DR Administration Luis Matias, Asst., Baseball Operations (DR) Walkyria Torres, Academic Advisor Austin Knight, Manager Jose Amancio Veloz, Pitching Coach David Flores, Hitting Coach Andy Bissell, Coach Luis Caballero, Coach Bladimir Friars, Trainer Jorge Rodriguez, Trainer George Drullard, Performance Specialist Jose Rose, Performance Specialist

TACOMA RAINIERS

В	ATTERS	AVG	G	AB	R	W- H	L RECOF 2B	RD: 66- 3B	-73 HR	RBI	ВВ	SO	SB	CS	OI	3P	SLG	E
*	ANDREOLI, JOHN APLIN, ANDREW	.287 .265	89	327 234	54 36	94 62	18 17	5	3 5	36 31	55 31	86 47	19	5 1	.3	97	.401 .402	1
	BECKHAM, GORDON	.302		358		108	24	1	10	51	57	52	6	2	.41		.458	6
*	CANO, ROBINSON	.286	20	7	1	2	0	0	0 4	0	1 17	0	0	0		75	.286	0
*	FREITAS, DAVID GAMEL, BEN	.349 .349	39 21	146 83	15 19	51 29	12 8	3	1	23 16	10	27 12	4	0	.4: .4		.527 .554	0 1
	HAGUE, MATT	.226	17	53	17	12	2	0	0	13	19	9	0	0	.4		.264	1
#	HEREDIA, GUILLERMO HERNANDEZ, CAL	.276 .182	11 3	29 11	4 1	8 2	1 0	0	0	2 0	4 1	3	2 0	1	.2	21 50	.310	0
*	HERRMANN, CHRIS	.257		136	26	35	3	1	6	24	36	42	0	0	.4	16	.426	2
#	HOOVER, CONNOR IZTURIS JR., CESAR	.200	1 5	0 15	1 2	0 3	0 2	0	0	0 2	0 1	0 5	0	0	.2	50	.333	0
*	KENNEDY, GARRETT	.211	31	90	11	19	2	1	2	11	12	29	0	0	.30	04	.322	5
	LAW, ADAM MARJAMA, MIKE	.260 .247		223 158	27 22	58 39	14 9	1	3 5	24 23	10 11	42 35	3 2	0		98 02	.372 .424	5 0
	MEJIAS-BREAN, SETH	.266	96	350	45	93	13	3	8	44	42	67	4	2	.34	48	.389	12
*	MILLER, IAN MOTTER, TAYLOR	.261 .197		422 147	60 21	110 29	16 6	3 2	2 5	41 21	43 16	89 30	33 4	9	.3		.327	5 5
#	MUNO, DANNY	.195	61	200	20	39	9	1	1	23	36	63	1	1	.3	21	.265	11
#	NAVARRO, REY NIEUWENHUIS, KIRK	.148 .214	7 80	27 271	2 39	4 58	1 17	0 2	1 4	6 31	3 48	5 99	0 5	0	.2:		.296	1
	OCHOA, SEBASTIAN	.150	7	20	3	3	2	0	0	5	0	5	1	1	.14	43	.250	0
	ODOM, JOSEPH OGREN, RYNE	.143	6 1	21 4	0	3	0	0	0	0	0	10 1	0	0	.14		.143	0
	PAZOS, MANNY	.000	1	1	0	0	0	0	0	0	1	Ô	0	0	.50	00	.000	0
*	PERKINS, CAMERON RIVERA, JANSIEL	.257 .500	94 4	362 12	51 2	93 6	25 1	2	10 0	48 3	25 1	68 3	8 0	4		12 38	.420 .583	7 1
	RUPP, CAMERON	.218	33	110	15	24	5	1	4	12	18	30	0	0	.3	28	.391	1
T	RUPP, CAMERON TAYLOR, LOGAN	.247 .500	65 2	223 4	30 2	55 2	11 0	1 0	12 0	38 0	31 0	75 2	0	0		37 00	.466 .500	3
	VINCEJ, ZACH	.247	109	385	46	95	14	3	6	51	33	64	7	5	.3		.345	10
*	VOGELBACH, DANIEL WERTH, JAYSON	.290 .206		297 126	54 16	86 26	16 11	0	20 4	60 19	77 15	59 33	0	1	.4: .2:		.545 .389	6 2
	WHITE, EVAN	.222	4	18	0	4	2	0	0	0	0	5	0	0		22	.333	0
_	ZUNINO, MIKE TEAM TOTAL	.200 .258	2 139 4	5 652	0 676 1	1 198	0 250	0 32	0 104	621	623	2 1027	0 101	0 35		67 49	.200	92
_																		
P	ITCHERS ALTAVILLA, DAN	W-L 0-2	9.45	G 9	<u>GS</u>	CG 0	SHO 0	SV	6.2	<u>Н</u> 9	8 8	ER 7	HR 2	HB	BB	SO 7	BK 0	<u>WP</u>
*	ALVAREZ, DARIO	2-0	1.98	27	0	0	0	0	27.1	20	6	6	1	4	14	28	2	3
			0.00	- 4				0	4.0									
	APLIN, ANDREW ARMSTRONG, SHAWN	2-2 2-5	0.00	1 49	0	0	0	0 15	1.0 56.0	1 38	0 17	0 11	0	0	0 26	1 82	0	0
	ARMSTRONG, SHAWN BANNISTER, NATHAN	2-5 0-0	1.77 4.15	49 1	0	0	0	15 0	56.0 4.1	38 5	17 2	11	3	0	26 0	82 3	0	2 1
*	ARMSTRONG, SHAWN BANNISTER, NATHAN BELTRAN, RIGO	2-5 0-0 0-0	1.77 4.15 0.00	49 1 1	0 0 0	0 0 0	0 0 0	15 0 0	56.0 4.1 2.0	38 5 0	17 2 0	11 2 0	3 0 0	0	26 0 0	82 3 2	0	2 1 0
*	ARMSTRONG, SHAWN BANNISTER, NATHAN BELTRAN, RIGO BERGMAN, CHRISTIAN BRADFORD, CHASEN	2-5 0-0 0-0 8-10 0-0	1.77 4.15 0.00 5.08 0.00	49 1 1 26 7	0 0 0 25 0	0 0 0 0	0 0 0 0	15 0 0 0	56.0 4.1 2.0 141.2 6.2	38 5 0 169 5	17 2 0 86 0	11 2 0 80 0	3 0 0 15 0	0 0 0 4 0	26 0 0 39 0	82 3 2 113 4	0 0 0 0	2 1 0 3 0
*	ARMSTRONG, SHAWN BANNISTER, NATHAN BELTRAN, RIGO BERGMAN, CHRISTIAN BRADFORD, CHASEN CAUGHEL, LINDSEY	2-5 0-0 0-0 8-10 0-0 2-2	1.77 4.15 0.00 5.08 0.00 6.52	49 1 1 26 7 13	0 0 0 25 0 3	0 0 0 0 0	0 0 0 0 0	15 0 0 0 1	56.0 4.1 2.0 141.2 6.2 29.0	38 5 0 169 5 32	17 2 0 86 0 21	11 2 0 80 0 21	3 0 0 15 0 4	0 0 0 4 0	26 0 0 39 0 10	82 3 2 113 4 19	0 0 0 0 0	2 1 0 3 0 2
*	ARMSTRONG, SHAWN BANNISTER, NATHAN BELTRAN, RIGO BERGMAN, CHRISTIAN BRADFORD, CHASEN CAUGHEL, LINDSEY COOK, RYAN DETWILER, ROSS	2-5 0-0 0-0 8-10 0-0 2-2 0-2 2-5	1.77 4.15 0.00 5.08 0.00 6.52 2.16 4.89	49 1 1 26 7 13 34 16	0 0 0 25 0 3 0	0 0 0 0 0 0 0	0 0 0 0 0 0	15 0 0 0 1 0 3 0	56.0 4.1 2.0 141.2 6.2 29.0 33.1 84.2	38 5 0 169 5 32 28 94	17 2 0 86 0 21 8	11 2 0 80 0 21 8	3 0 0 15 0 4 2	0 0 0 4 0 0 3	26 0 0 39 0 10 17 25	82 3 2 113 4 19 37 52	0 0 0 0 0 0	2 1 0 3 0 2 2 1
*	ARMSTRONG, SHAWN BANISTER, NATHAN BELTRAN, RIGO BERGMAN, CHRISTIAN BRADFORD, CHASEN CAUGHEL, LINDSEY COOK, RYAN DETWILER, ROSS ELIAS, ROENIS	2-5 0-0 0-0 8-10 0-0 2-2 0-2 2-5 2-4	1.77 4.15 0.00 5.08 0.00 6.52 2.16 4.89 4.54	49 1 1 26 7 13 34 16 10	0 0 0 25 0 3 0 13 7	0 0 0 0 0 0 0	0 0 0 0 0 0 0	15 0 0 0 1 0 3 0	56.0 4.1 2.0 141.2 6.2 29.0 33.1 84.2 33.2	38 5 0 169 5 32 28 94 32	17 2 0 86 0 21 8 46 20	11 2 0 80 0 21 8 46 17	3 0 0 15 0 4 2 10	0 0 0 4 0 0 3 0 4	26 0 0 39 0 10 17 25 15	82 3 2 113 4 19 37 52 31	0 0 0 0 0 0	2 1 0 3 0 2 2 1 2
*	ARMSTRONG, SHAWN BANNISTER, NATHAN BELTRAN, RIGO BERGMAN, CHRISTIAN BRADFORD, CHASEN CAUGHEL, LINDSEY COOK, RYAN DETWILER, ROSS ELIAS, ROENIS EVANS, BRYAN FRANK, TREVOR	2-5 0-0 0-0 8-10 0-0 2-2 0-2 2-5 2-4 6-3 1-0	1.77 4.15 0.00 5.08 0.00 6.52 2.16 4.89 4.54 4.40 0.00	49 1 1 26 7 13 34 16 10 14	0 0 0 25 0 3 0 13 7 14 0	0 0 0 0 0 0 0 0 1 0	0 0 0 0 0 0 0 0	15 0 0 0 1 0 3 0 0 0	56.0 4.1 2.0 141.2 6.2 29.0 33.1 84.2 33.2 77.2 3.0	38 5 0 169 5 32 28 94 32 83 0	17 2 0 86 0 21 8 46 20 42 0	11 2 0 80 0 21 8 46 17 38 0	3 0 0 15 0 4 2 10 1 14 0	0 0 0 4 0 0 3 0 4 5 0	26 0 0 39 0 10 17 25 15 15	82 3 2 113 4 19 37 52 31 71 4	0 0 0 0 0 0 0 0 0 0 0 0	2 1 0 3 0 2 2 1 2 7 0
* *	ARMSTRONG, SHAWN BANNISTER, NATHAN BELTRAN, RIGO BERGMAN, CHRISTIAN BRADFORD, CHASEN CAUGHEL, LINDSEY COOK, RYAN DETWILER, ROSS ELIAS, ROENIS EVANS, BRYAN FRANK, TREVOR GARTON, RYAN	2-5 0-0 0-0 8-10 0-0 2-2 0-2 2-5 2-4 6-3 1-0	1.77 4.15 0.00 5.08 0.00 6.52 2.16 4.89 4.54 4.40 0.00 3.16	49 1 26 7 13 34 16 10 14 1 35	0 0 0 25 0 3 0 13 7 14 0	0 0 0 0 0 0 0 0 0 0	0 0 0 0 0 0 0 0 0	15 0 0 0 1 0 3 0 0 0 4	56.0 4.1 2.0 141.2 6.2 29.0 33.1 84.2 33.2 77.2 3.0 42.2	38 5 0 169 5 32 28 94 32 83 0 27	17 2 0 86 0 21 8 46 20 42 0 15	11 2 0 80 0 21 8 46 17 38 0	3 0 0 15 0 4 2 10 1 14 0 2	0 0 0 4 0 0 3 0 4 5 0	26 0 0 39 0 10 17 25 15 15 1 24	82 3 2 113 4 19 37 52 31 71 4 43	0 0 0 0 0 0 0 0 0 0 0 0 0 0 0 0 0 0 0 0	2 1 0 3 0 2 2 1 2 7 0 1
* * *	ARMSTRONG, SHAWN BANNISTER, NATHAN BELTRAN, RIGO BERGMAN, CHRISTIAN BRADFORD, CHASEN CAUGHEL, LINDSEY COOK, RYAN DETWILER, ROSS ELIAS, ROENIS EVANS, BRYAN FRANK, TREVOR GARTON, RYAN GILLIES, DARIN GOEDDEL, ERIK	2-5 0-0 0-0 8-10 0-0 2-2 0-2 2-5 2-4 6-3 1-0 1-0	1.77 4.15 0.00 5.08 0.00 6.52 2.16 4.89 4.54 4.40 0.00 3.16 5.44	49 1 1 26 7 13 34 16 10 14 1 35 26 9	0 0 0 25 0 3 0 13 7 14 0 0	0 0 0 0 0 0 0 1 0 0 0	0 0 0 0 0 0 0 0 0 0	15 0 0 0 1 0 3 0 0 0 4 1 4	56.0 4.1 2.0 141.2 6.2 29.0 33.1 84.2 33.2 77.2 3.0 42.2 43.0 9.0	38 5 0 169 5 32 28 94 32 83 0 27 40 6	17 2 0 86 0 21 8 46 20 42 0 15 26	11 2 0 80 0 21 8 46 17 38 0 15 26	3 0 0 15 0 4 2 10 1 14 0 2 7 0	0 0 0 4 0 0 3 0 4 5 0 1 2	26 0 0 39 0 10 17 25 15 15 1 24 17 4	82 3 2 113 4 19 37 52 31 71 4 43 45 10	0 0 0 0 0 0 0 0 0	2 1 0 3 0 2 2 1 2 7 0 1 5 1
* *	ARMSTRONG, SHAWN BANNISTER, NATHAN BELTRAN, RIGO BERGMAN, CHRISTIAN BRADFORD, CHASEN CAUGHEL, LINDSEY COOK, RYAN DETWILER, ROSS ELIAS, ROENIS EVANS, BRYAN FRANK, TREVOR GARTON, RYAN GILLIES, DARIN GOUDEAU, ASHTON	2-5 0-0 0-0 8-10 0-0 2-2 2-5 2-4 6-3 1-0 1-0 1-1	1.77 4.15 0.00 5.08 0.00 6.52 2.16 4.89 4.54 4.40 0.00 3.16 5.44 0.00 8.20	49 1 1 26 7 13 34 16 10 14 1 35 26 9	0 0 0 25 0 3 0 13 7 14 0 0 0	0 0 0 0 0 0 0 0 0 0 0 0 0 0 0 0 0 0 0	0 0 0 0 0 0 0 0 0 0	15 0 0 0 1 0 3 0 0 0 0 4 1 4	56.0 4.1 2.0 141.2 6.2 29.0 33.1 84.2 33.2 77.2 3.0 42.2 43.0 9.0 37.1	38 5 0 169 5 32 28 94 32 83 0 27 40 6 59	17 2 0 86 0 21 8 46 20 42 0 15 26 0 36	11 2 0 80 0 21 8 46 17 38 0 15 26 0 34	3 0 0 15 0 4 2 10 1 14 0 2 7 0 6	0 0 0 4 0 0 3 0 4 5 0 1 2 0	26 0 0 39 0 10 17 25 15 15 1 24 17 4	82 3 2 113 4 19 37 52 31 71 4 43 45 10 31	0 0 0 0 0 0 0 0 0 0 0 0 0 0 0 0 0 0 0 0	2 1 0 3 0 2 2 1 2 7 0 1 5 1 2
* * *	ARMSTRONG, SHAWN BANNISTER, NATHAN BELTRAN, RIGO BERGMAN, CHRISTIAN BRADFORD, CHASEN CAUGHEL, LINDSEY COOK, RYAN DETWILER, ROSS ELIAS, ROENIS EVANS, BRYAN FRANK, TREVOR GARTON, RYAN GILLIES, DARIN GOEDDEL, ERIK GOUDEAU, ASHTON GRIIMM, JUSTIN GRIMM, JUSTIN GRIMM, JUSTIN	2-5 0-0 0-0 8-10 0-0 2-2 0-2 2-5 2-4 6-3 1-0 1-1 1-0 1-5 1-0 2-1	1.77 4.15 0.00 5.08 0.00 6.52 2.16 4.89 4.54 4.40 0.00 3.16 5.44 0.00 8.20 1.64 4.87	49 1 1 26 7 13 34 16 10 14 1 35 26 9 20 10	0 0 0 25 0 3 3 7 14 0 0 0 0	0 0 0 0 0 0 0 0 0 0 0 0 0 0 0 0 0 0 0 0	0 0 0 0 0 0 0 0 0 0 0 0 0	15 0 0 0 1 0 3 0 0 0 4 1 4 0 0	56.0 4.1 2.0 141.2 6.2 29.0 33.1 84.2 33.2 77.2 3.0 42.2 43.0 9.0 37.1 11.0 20.1	38 5 0 169 5 32 28 94 32 83 0 27 40 6 59 8	17 2 0 86 0 21 8 46 20 42 0 15 26 0 36 2	11 2 0 80 0 21 8 46 17 38 0 15 26 0 34 2	3 0 0 15 0 4 2 10 1 14 0 2 7 0 6 0	0 0 0 4 0 0 3 0 4 5 0 1 2 0 0 2 2	26 0 39 0 10 17 25 15 15 1 24 17 4 19 2 8	82 3 2 113 4 19 37 52 31 71 4 43 45 10 31 17 30	0 0 0 0 0 0 0 0 0 0 0 0 0 0 0 0 0 0 0 0	2 1 0 3 0 2 2 1 2 7 0 1 5 1 2 1 5
* * T	ARMSTRONG, SHAWN BANNISTER, NATHAN BELTRAN, RIGO BERGMAN, CHRISTIAN BRADFORD, CHASEN CAUGHEL, LINDSEY COOK, RYAN DETWILER, ROSS ELIAS, ROENIS EVANS, BRYAN FRANK, TREVOR GARTON, RYAN GULLIES, DARIN GOEDDEL, ERIK GOUDEAU, ASHTON GRIMM, JUSTIN HEALY, TUCKER	2-5 0-0 0-0 8-10 0-0 2-2 0-2 2-5 2-4 6-3 1-0 1-0 1-5 1-0 2-1	1.77 4.15 0.00 5.08 0.00 6.52 2.16 4.89 4.54 4.40 0.00 3.16 5.44 0.00 8.20 1.64 4.87 4.13	49 1 1 26 7 13 34 16 10 14 1 35 26 9 20 10 19 20	0 0 25 0 3 3 7 14 0 0 0 0 0	0 0 0 0 0 0 0 0 0 0 0 0 0 0 0 0 0 0 0	0 0 0 0 0 0 0 0 0 0 0 0 0 0 0 0 0 0 0	15 0 0 0 1 0 3 0 0 0 4 1 4 0 0 0	56.0 4.1 2.0 141.2 6.2 29.0 33.1 84.2 33.2 77.2 3.0 42.2 43.0 9.0 37.1 11.0 20.1 24.0	38 5 0 169 5 32 28 94 32 83 0 27 40 6 59 8 82 23 26	17 2 0 86 0 21 8 46 20 42 0 15 26 0 36 2 11	11 2 0 80 0 21 8 46 17 38 0 15 26 0 34 2 11	3 0 0 15 0 4 2 10 1 14 0 2 7 0 6 0 0 4	0 0 0 4 0 0 3 0 4 5 0 0 2 2 2 2 2	26 0 39 0 10 17 25 15 15 1 24 17 4 19 2 8 11	82 3 2 113 4 19 37 52 31 71 4 43 45 10 31 17 30 24	0 0 0 0 0 0 0 0 0 0 0 0 0 0 0 0 0 0 0	2 1 0 3 0 2 2 2 1 2 7 0 1 5 1 2 1 5 2
* * T	ARMSTRONG, SHAWN BANNISTER, NATHAN BELTRAN, RIGO BERGMAN, CHRISTIAN BRADFORD, CHASEN CAUGHEL, LINDSEY COOK, RYAN DETWILER, ROSS ELIAS, ROENIS EVANS, BRYAN FRANK, TREVOR GARTON, RYAN GILLIES, DARIN GOUDEAU, ASHTON GRIMM, JUSTIN HEALY, TUCKER HIGGINS, TYLER HUTCHISON, AUSTIN	2-5 0-0 0-0 8-10 0-0 2-2 2-5 2-4 6-3 1-0 1-1 1-0 2-1 0-1	1.77 4.15 0.00 5.08 0.00 6.52 2.16 4.89 4.54 0.00 3.16 5.44 0.00 8.20 1.64 4.87 4.13 2.83 1.80	49 1 1 26 7 13 34 16 10 14 1 35 26 9 20 10 19 20 28 1	0 0 0 25 0 3 0 13 7 14 0 0 0 0 0 0	0 0 0 0 0 0 0 0 0 0 0 0 0 0 0 0 0 0 0	0 0 0 0 0 0 0 0 0 0 0 0 0 0 0 0 0 0 0	15 0 0 0 1 0 3 0 0 0 0 4 1 4 0 0 0 1 3 0 0 0 1 0 0 0 1 0 0 0 0 1 0 0 0 0	56.0 4.1 2.0 141.2 6.2 29.0 33.1 84.2 33.2 77.2 3.0 42.2 43.0 9.0 37.1 11.0 20.1 24.0 35.0 5.0	38 5 0 169 5 32 28 94 32 83 0 27 40 6 59 8 23 26 5 32 83 83 83 83 83 83 83 84 85 86 86 86 86 86 86 86 86 86 86 86 86 86	17 2 0 86 0 21 8 46 20 42 0 15 26 0 36 2 11 13 12	11 2 0 80 0 21 8 46 17 38 0 15 26 0 34 2 11 11 11	3 0 0 15 0 4 2 10 1 14 0 2 7 0 6 0 0 4 4 4 0 0 0 0 0 0 0 0 0 0 0 0 0	0 0 0 4 0 0 3 0 4 5 0 0 1 2 0 0 2 2 1 0	26 0 0 39 0 10 17 25 15 15 1 14 17 4 4 19 2 8 8 11 9	82 3 2 113 4 19 37 52 31 71 4 43 45 10 31 17 30 24 38 2	000000000000000000000000000000000000000	2 1 0 3 0 2 2 1 2 7 0 1 5 1 2 2 3 0 0
* * T	ARMSTRONG, SHAWN BANNISTER, NATHAN BELTRAN, RIGO BERGMAN, CHRISTIAN BRADFORD, CHASEN CAUGHEL, LINDSEY COOK, RYAN DETWILER, ROSS ELIAS, ROENIS EVANS, BRYAN FRANK, TREVOR GARTON, RYAN GILLIES, DARIN GOUDEAU, ASHTON GRIMM, JUSTIN HEALY, TUCKER HIGGINS, TYLER HUTCHISON, AUSTIN JACKSON, TYLER	2-5 0-0 8-10 0-0 2-2 2-5 2-4 6-3 1-0 1-1 1-5 1-0 2-1 0-1 1-1 0-1	1.77 4.15 0.00 5.08 0.00 6.52 2.16 4.89 4.54 0.00 3.16 5.44 0.00 8.20 1.64 4.87 4.13 2.83 1.80 12.54	49 1 1 26 7 13 34 16 10 14 1 35 26 9 20 10 19 20 28 1 5	0 0 0 25 3 0 13 7 14 0 0 0 0 0 0 0	0 0 0 0 0 0 0 0 0 0 0 0 0 0 0 0 0 0 0 0	0 0 0 0 0 0 0 0 0 0 0 0 0 0 0 0 0 0 0 0	15 0 0 0 1 1 0 3 3 0 0 0 0 0 4 1 4 0 0 0 0 0 0 0 0 0 0 0 0	56.0 4.1 2.0 141.2 6.2 29.0 33.1 84.2 33.2 77.2 3.0 42.2 43.0 9.0 37.1 11.0 20.1 24.0 35.0 9.1	38 5 0 169 5 32 28 94 32 83 0 27 40 6 59 8 23 26 32 28	17 2 0 86 0 21 8 46 20 42 0 15 26 0 36 2 11 13	11 2 0 80 0 21 8 46 17 38 0 15 26 0 34 2 11 11 11 11	3 0 0 15 0 4 2 10 1 14 0 2 7 0 6 0 0 4 4 4 0 0 3	0 0 0 4 0 0 3 0 4 5 0 1 2 0 0 2 2 2 1 0 0	26 0 0 39 0 10 17 25 15 15 1 24 17 4 19 2 8 11 9 9 10	82 3 2 113 4 19 37 52 31 71 4 43 45 10 31 17 30 24 38 2 6	0 0 0 0 0 0 0 0 0 0 0 0 0 0 0 0 0 0 0	2 1 0 3 0 2 2 1 2 7 0 1 5 1 2 1 5 2 3 0 0
* * T	ARMSTRONG, SHAWN BANNISTER, NATHAN BELTRAN, RIGO BERGMAN, CHRISTIAN BRADFORD, CHASEN CAUGHEL, LINDSEY COOK, RYAN DETWILER, ROSS ELIAS, ROENIS EVANS, BRYAN FRANK, TREVOR GARTON, RYAN GILLIES, DARIN GOEDDEL, ERIK GOUDEAU, ASHTON GRIMM, JUSTIN HEALY, TUCKER HIGGINS, TYLER LAWRENCE, CASEY LIGHT, PAT	2-5 0-0 8-10 0-0 2-2 2-5 2-4 6-3 1-0 1-5 1-0 2-1 1-1 1-1 7-5 0-1 7-5	1.77 4.15 0.00 5.08 0.00 6.52 2.16 4.89 4.54 4.40 0.00 3.16 5.44 0.00 8.20 1.64 4.83 1.80 12.54 3.31 24.00	49 1 1 1 266 7 7 13 34 16 10 14 1 1 35 26 9 9 20 10 19 20 28 1 5 19 19 19 19 19 19 19 19 19 19 19 19 19	0 0 0 25 0 3 0 13 7 14 0 0 0 0 0 0 0 0 1 0 0 0 0 0 0 0 0 0	0 0 0 0 0 0 0 0 0 0 0 0 0 0 0 0 0 0 0	0 0 0 0 0 0 0 0 0 0 0 0 0 0 0 0 0 0 0	15 0 0 0 0 1 1 0 0 0 0 0 4 1 4 0 0 0 1 1 0 0 0 1 1 0 0 0 0	56.0 4.1 2.0 141.2 29.0 33.1 84.2 77.2 3.0 42.2 43.0 9.0 37.1 11.0 20.1 124.0 35.0 9.1 9.0 35.0 9.0	38 5 0 169 5 32 28 94 32 83 0 27 40 6 59 8 23 26 28 28 28 28 28 28 28 28 29 40 20 20 20 20 20 20 20 20 20 20 20 20 20	17 2 0 86 0 21 8 46 20 42 0 15 26 0 36 2 11 13 12 1 13 40 8	11 2 0 80 0 21 8 46 17 38 0 15 26 0 34 2 11 11 11 11 13 36 8	3 0 0 15 0 4 2 10 1 1 4 0 2 7 7 0 6 6 0 0 0 4 4 4 4 0 0 0 0 0 0 0 0 0 0	0 0 0 4 0 0 3 0 4 5 0 0 1 2 0 0 0 2 2 2 1 0 0 0 2 2 2	26 0 0 39 0 10 17 25 15 15 1 24 17 4 4 19 2 8 8 11 9 13 13 14 15 15 15 15 15 15 16 16 17 17 17 17 17 17 17 17 17 17 17 17 17	82 3 2 113 4 19 37 52 31 71 4 43 45 10 31 17 30 24 38 2 6 89 2	0 0 0 0 0 0 0 0 0 0 0 0 0 0 0 0 0 0 0	2 1 0 3 0 2 2 1 2 7 0 1 5 1 2 1 5 2 3 0 0 0 1 1
* * T	ARMSTRONG, SHAWN BANNISTER, NATHAN BELTRAN, RIGO BERGMAN, CHRISTIAN BRADFORD, CHASEN CAUGHEL, LINDSEY COOK, RYAN DETWILER, ROSS ELIAS, ROENIS EVANS, BRYAN FRANK, TREVOR GARTON, RYAN GILLIES, DARIN GOEDDEL, ERIK GOUDEAU, ASHTON GRIMM, JUSTIN HEALY, TUCKER HIGGINS, TYLER HUTCHISON, AUSTIN JACKSON, TYLER LAWRENCE, CASEY LIGHT, PAT MOCAUGHAN, DARREN	2-5 0-0 8-10 0-0 2-2 2-2 2-4 6-3 1-0 1-1 1-5 1-0 2-1 1-1 7-5 0-1 7-5	1.77 4.15 0.00 6.52 2.16 4.40 0.00 8.20 1.64 4.87 4.13 2.83 1.80 12.54 3.31 24.00 3.48	49 1 1 1 266 7 13 34 16 10 14 1 1 35 26 9 20 10 10 19 20 22 28 1 5 19 19 20 20 20 20 20 20 20 20 20 20 20 20 20	0 0 25 0 3 13 7 14 0 0 0 0 0 0 1 0 0 0 0 0 0 0 0 0 0 0	0 0 0 0 0 0 0 0 0 0 0 0 0 0 0 0 0 0 0	0 0 0 0 0 0 0 0 0 0 0 0 0 0 0 0 0 0 0	15 0 0 0 0 1 1 0 3 0 0 0 0 0 0 1 1 4 0 0 0 0 1 1 1 0 0 0 0	56.0 4.1 2.0 141.2 6.2 29.0 33.1 84.2 33.2 77.2 30.0 9.0 37.1 11.0 20.1 24.0 35.0 9.1 98.0 3.0 10.1	38 5 0 169 5 32 28 94 32 83 0 27 40 6 59 8 23 26 32 8 37 10 10 10 10 10 10 10 10 10 10 10 10 10	17 2 0 86 0 21 86 20 42 0 15 26 0 36 2 11 13 40 13 40 40 40 40 40 40 40 40 40 40 40 40 40	11 2 0 80 0 21 8 46 17 38 0 15 26 0 34 2 11 11 11 13 36 8	3 0 0 15 0 4 2 10 1 14 0 2 2 7 7 0 6 0 0 4 4 4 4 0 0 1 1 1 1 1 1 0 0 1 1 1 1	0 0 0 4 0 0 3 0 4 5 0 0 1 2 0 0 0 2 2 2 2 1 0 0 0 2 2 2 0 0	26 0 0 39 0 10 17 25 15 15 1 24 17 4 19 2 8 11 9 13 13 13 14 15 15 15 15 15 15 16 17 17 17 18 18 18 18 18 18 18 18 18 18 18 18 18	82 3 2 113 4 19 37 52 31 7 17 4 43 45 10 31 17 30 24 38 2 6 89 2 8	0 0 0 0 0 0 0 0 0 0 0 0 0 0 0 0 0 0 0	2 1 0 3 0 2 2 2 1 2 7 0 1 5 1 2 1 5 2 3 0 0 0 1 1 0
* * T	ARMSTRONG, SHAWN BANNISTER, NATHAN BELTRAN, RIGO BERGMAN, CHRISTIAN BRADFORD, CHASEN CAUGHEL, LINDSEY COOK, RYAN DETWILER, ROSS ELIAS, ROENIS EVANS, BRYAN FRANK, TREVOR GARTON, RYAN GILLIES, DARIN GOEDDEL, ERIK GOUDEAU, ASHTON GRIMM, JUSTIN GRIMM, JUSTIN GRIMM, JUSTIN HEALY, TUCKER HIGGINS, TYLER HUTCHISON, AUSTIN JACKSON, TYLER LAWRENCE, CASEY LIGHT, PAT MCCAUGHAN, DARREN MCIVER, ANTHONY MCIVER, ANTHONY MCIVER, ANTHONY MCIVER, ANTHONY MCKAY, DAVID	2-5 0-0 8-10 0-0 2-2 2-2 2-3 1-0 1-1 1-0 1-5 1-0 2-1 1-1 0-1 7-5 0-0 1-1 1-0 0-1 7-0	1.77 4.15 0.00 0.00 0.52 2.16 4.89 4.54 4.40 0.00 3.16 4.87 4.13 2.83 1.80 3.48 4.54 4.13 2.83 1.80 3.14 4.87 4.13 2.83 3.18 3.18 4.54 4.18 4.18 4.18 4.18 4.18 4.18 4.18 4.1	49 1 1 1 1 26 7 7 13 34 16 10 14 1 1 35 26 20 20 20 20 20 20 20 20 20 20 20 20 20	0 0 0 0 0 0 0 0 0 0 0 0 0 0 0 0 0 0 0	0 0 0 0 0 0 0 0 0 0 0 0 0 0 0 0 0 0 0	0 0 0 0 0 0 0 0 0 0 0 0 0 0 0 0 0 0 0	15 0 0 0 1 0 3 0 0 0 0 0 4 4 1 1 0 0 0 0 0 0 0 0 0 0 0	56.0 4.1 4.1 29.0 33.1 84.2 33.2 77.2 43.0 9.1 11.0 20.1 20.1 20.1 20.1 98.0 3.0 10.1 6.0 10.1	38 5 0 169 5 32 28 94 32 83 0 27 40 6 59 8 23 26 32 8 13 98 7 10 6	17 2 0 86 0 21 8 46 20 42 42 0 15 26 0 36 2 11 13 13 12 1 1 1 1 3 4 4 4 4 6 8 6 1 1 1 1 1 1 1 1 1 1 1 1 1 1 1 1 1	11 2 0 0 0 21 8 8 46 17 38 46 0 0 15 2 11 11 11 11 13 36 8 4 4 10 10 10 10 10 10 10 10 10 10 10 10 10	3 0 0 15 0 4 2 10 1 14 0 2 2 7 0 6 6 0 0 4 4 4 4 0 0 0 0 0 0 0 0 0 0 0	0 0 0 4 0 0 0 3 0 4 5 0 0 1 2 0 0 0 2 2 2 0 0 0 0	26 0 0 39 0 10 17 25 15 1 24 17 4 19 2 8 11 9 13 8 13 8 7 10 10 10 10 10 10 10 10 10 10 10 10 10	82 3 2 113 4 19 37 52 31 71 4 43 45 10 31 17 30 24 38 2 6 89 2 89 2 89	0 0 0 0 0 0 0 0 0 0 0 0 0 0 0 0 0 0 0	2 1 0 3 3 0 2 2 2 1 2 7 0 1 5 5 2 3 0 0 0 1 1 0 0 0 0
* * * * *	ARMSTRONG, SHAWN BANNISTER, NATHAN BELTRAN, RIGO BERGMAN, CHRISTIAN BRADFORD, CHASEN CAUGHEL, LINDSEY COOK, RYAN DETWILER, ROSS ELIAS, ROENIS EVANS, BRYAN FRANK, TREVOR GARTON, RYAN GILLIES, DARIN GOEDDEL, ERIK GOUDEAU, ASHTON GRIMM, JUSTIN HEALY, TUCKER HIGGINS, TYLER HUTCHISON, AUSTIN JACKSON, TYLER LUMRENCE, CASEY LIGHT, PAT MCCAUGHAN, DARREN MCIVER, ANTHONY MCKAY, DAVID MIRANDA, ARIEL	2-5 0-0 8-10 0-0 2-2 2-5 2-4 6-3 1-0 1-1 1-0 2-1 0-1 7-5 0-0 1-1 1-0 0-1 7-5 0-0 1-0 0-5-0	1.77 4.15 5.08 0.00 6.52 2.16 4.89 4.54 4.40 0.00 8.20 1.64 4.87 4.13 2.83 1.254 3.31 1.254 3.31 1.50 0.30 3.48	49 1 1 1 1 26 7 13 34 16 10 14 1 1 35 26 6 1 1 9 2 0 2 0 2 8 1 1 1 1 1 1 1 1 1 1 1 1 1 1 1 1 1 1	0 0 0 0 0 0 0 0 0 0 0 0 0 0 0 0 0 0 0	0 0 0 0 0 0 0 0 0 0 0 0 0 0 0 0 0 0 0	0 0 0 0 0 0 0 0 0 0 0 0 0 0 0 0 0 0 0	15 0 0 0 1 0 3 0 0 0 0 0 0 0 0 0 0 0 0 0 0	56.0 4.1 141.2 29.0 33.1 84.2 33.2 33.2 37.1 11.0 9.0 9.0 9.1 98.0 35.0 9.1 98.0 10.1 6.0 9.1 98.0 45.1 98.0 98.0 98.0 98.0 98.0 98.0 98.0 98.0	38 5 5 0 169 5 322 88 33 26 6 59 9 8 8 13 98 8 7 7 10 6 6 0 0 44	17 2 0 86 0 21 1 8 46 20 0 15 26 0 0 36 2 11 1 13 40 8 4 2 0 0 15 15 16 17 18 18 18 18 18 18 18 18 18 18 18 18 18	11 2 0 80 0 21 8 46 17 38 0 0 15 26 0 0 34 2 11 11 11 11 13 36 8 4 10 10 10 10 10 10 10 10 10 11 11 11 11	3 0 0 15 0 4 4 2 2 10 1 1 1 4 0 0 0 0 4 4 4 0 0 0 0 0 0 0	0 0 0 4 0 0 3 0 4 5 0 0 1 2 2 2 2 1 0 0 0 2 2 2 0 0 0 1	26 0 0 39 0 10 17 25 15 15 1 24 17 4 19 2 8 11 9 2 5 13 8 7 10 10 10 10 10 10 10 10 10 10 10 10 10	82 3 2 113 4 19 37 52 31 71 4 43 45 10 31 77 30 24 38 2 6 89 2 89 2 40 40	0 0 0 0 0 0 0 0 0 0 0 0 0 0 0 0 0 0 0	2 1 0 3 0 2 2 2 1 2 7 0 1 5 1 2 1 5 2 3 0 0 1 1 0 0 0 3
* * * T	ARMSTRONG, SHAWN BANNISTER, NATHAN BELTRAN, RIGO BERGMAN, CHRISTIAN BRADFORD, CHASEN CAUGHEL, LINDSEY COOK, RYAN DETWILER, ROSS ELIAS, ROENIS EVANS, BRYAN FRANK, TREVOR GARTON, RYAN GILLIES, DARIN GOEDDEL, ERIK GOUDEAU, ASHTON GRIMM, JUSTIN GRIMM, JUSTIN GRIMM, JUSTIN HEALY, TUCKER HIGGINS, TYLER HUTCHISON, AUSTIN JACKSON, TYLER LAWRENCE, CASEY LIGHT, PAT MCCAUGHAN, DARREN MCIVER, ANTHONY MCIVER, ANTHONY MCIVER, ANTHONY MCIVER, ANTHONY MCKAY, DAVID	2-5 0-0 8-10 0-0 2-2 2-2 2-3 1-0 1-1 1-0 1-5 1-0 2-1 1-1 0-1 7-5 0-0 1-1 1-0 0-1 7-0	1.77 4.15 0.00 0.00 0.52 2.16 4.89 4.54 4.40 0.00 3.16 4.87 4.13 2.83 1.80 3.48 4.54 4.13 2.83 1.80 3.14 4.87 4.13 2.83 3.18 3.18 4.54 4.18 4.18 4.18 4.18 4.18 4.18 4.18 4.1	49 1 1 1 1 26 7 7 13 34 16 10 14 1 1 35 26 20 20 20 20 20 20 20 20 20 20 20 20 20	0 0 0 0 0 0 0 0 0 0 0 0 0 0 0 0 0 0 0	0 0 0 0 0 0 0 0 0 0 0 0 0 0 0 0 0 0 0	0 0 0 0 0 0 0 0 0 0 0 0 0 0 0 0 0 0 0	15 0 0 0 1 0 3 0 0 0 0 0 4 4 1 1 0 0 0 0 0 0 0 0 0 0 0	56.0 4.1 4.1 29.0 33.1 84.2 33.2 77.2 43.0 9.1 11.0 20.1 20.1 20.1 20.1 98.0 3.0 10.1 6.0 10.1	38 5 0 169 5 32 28 94 32 83 0 27 40 6 59 8 23 26 32 8 13 98 7 10 6	17 2 0 86 0 21 8 46 20 42 42 2 11 13 12 1 1 13 40 8 8 4 4 6 2 0 0 3 6 6 0 1 1 1 1 1 1 1 1 1 1 1 1 1 1 1 1 1	11 2 0 0 0 21 8 8 46 17 38 46 0 0 15 2 11 11 11 11 13 36 8 4 4 10 10 10 10 10 10 10 10 10 10 10 10 10	3 0 0 15 0 4 2 10 1 14 0 2 2 7 0 6 6 0 0 4 4 4 4 0 0 0 0 0 0 0 0 0 0 0	0 0 0 4 0 0 0 3 0 4 5 0 0 1 2 0 0 0 2 2 2 0 0 0 0	26 0 0 39 0 10 17 25 15 1 24 17 4 19 2 8 11 9 13 8 13 8 7 10 10 10 10 10 10 10 10 10 10 10 10 10	82 3 2 113 4 19 37 52 31 71 4 43 45 10 31 17 30 24 38 2 6 89 2 89 2 89	0 0 0 0 0 0 0 0 0 0 0 0 0 0 0 0 0 0 0	2 1 0 3 3 0 2 2 2 1 2 7 0 1 5 5 2 3 0 0 0 1 1 0 0 0 0
* * * * * * * * *	ARMSTRONG, SHAWN BANNISTER, NATHAN BELTRAN, RIGO BERGMAN, CHRISTIAN BRADFORD, CHASEN CAUGHEL, LINDSEY COOK, RYAN DETWILER, ROSS ELIAS, ROENIS EVANS, BRYAN FRANK, TREVOR GARTON, RYAN GILLIES, DARIN GOUDEAU, ASHTON GRIMM, JUSTIN HEALY, TUCKER HIGGINS, TYLER HUTCHISON, AUSTIN JACKSON, TYLER LAWRENCE, CASEY LIGHT, PAT MCCAUGHAN, DARREN MCIVER, ANTHONY MCKAY, DAVID MIRANDA, ARIEL MORIN, MIKE MOYERS, STEVEN MUNO, DANNY	2-5 0-0 0-0 8-10 0-0 2-2 0-2 2-5 2-4 6-3 1-0 1-1 1-5 1-0 0-1 7-5 0-0 1-1 0-1 7-5 0-0 1-0 0-0 5-2 0-0	1.77 4.15 5.08 0.00 5.08 0.00 6.52 2.16 4.40 0.00 1.64 4.87 4.13 2.83 1.25 4.33 1.25 4.33 1.25 4.33 3.48 1.50 0.00 0.00 0.00 0.00 0.00 0.00 0.00	49 1 1 26 7 7 13 34 46 10 10 11 11 35 26 20 20 20 20 20 20 3 2 4 1 5 1 9 1 9 1 9 1 9 1 9 1 9 1 9 1 9 1 9	0 0 0 0 0 0 0 0 0 0 0 0 0 0 0 0 0 0 0	0 0 0 0 0 0 0 0 0 0 0 0 0 0 0 0 0 0 0	0 0 0 0 0 0 0 0 0 0 0 0 0 0 0 0 0 0 0	15 0 0 0 1 1 0 0 0 0 0 0 0 0 0 0 0 0 0 0	56.0 4.1 2.1 4.1.2 6.2 2.3 3.1 84.2 2.4 3.0 9.0 3.1 11.0 20.1 11.0 35.0 5.0 9.0 9.0 3.0 1.0 1.0 5.0 7.0 1.0 1.0 1.0 1.0 1.0 1.0 1.0 1.0 1.0 1	38 5 0 169 5 32 28 94 32 23 24 6 6 59 8 8 32 8 32 8 32 8 32 6 6 6 0 0 0 0 0 0 0 0 0 0 0 0 0 0 0 0	17 2 0 86 0 21 1 8 46 20 0 0 15 26 0 0 36 2 11 13 40 42 2 2 2 11 13 40 40 40 2 2 2 40 40 40 40 40 40 40 40 40 40 40 40 40	11 2 0 80 0 12 1 8 46 17 38 0 0 15 15 26 0 0 34 2 11 11 11 13 36 8 4 1 0 0 1 1 1 1 1 1 1 1 1 1 1 1 1 1 1 1	3 0 0 0 15 0 0 4 4 2 2 10 0 1 1 1 0 0 0 0 4 4 4 0 0 3 3 1 1 0 0 0 3 3 3 1 1 0 0 0 0 1 1 0 0 0 0	0 0 0 4 0 0 0 3 0 0 4 5 0 0 0 2 2 2 2 1 0 0 0 0 1 1 1 0 0 0	26 0 0 39 0 10 17 25 15 15 1 24 17 4 4 19 2 2 8 11 9 2 5 13 8 7 1 0 1 1 1 1 1 1 1 1 1 1 1 1 1 1 1 1 1	82 3 2 113 4 19 37 52 31 71 4 43 45 10 31 17 30 24 38 2 6 89 2 8 5 0 40 40 40 40 40 40 40 40 40 40 40 40 4	0 0 0 0 0 0 0 0 0 0 0 0 0 0 0 0 0 0 0	2 1 0 3 0 2 2 2 1 2 7 0 1 5 1 2 1 5 2 3 0 0 1 1 0 0 0 3 3 1 0
* * * * * * * *	ARMSTRONG, SHAWN BANNISTER, NATHAN BELTRAN, RIGO BERGMAN, CHRISTIAN BRADFORD, CHASEN CAUGHEL, LINDSEY COOK, RYAN DETWILER, ROSS ELIAS, ROENIS EVANS, BRYAN FRANK, TREVOR GARTON, RYAN GILLIES, DARIN GOUDEAU, ASHTON GRIMM, JUSTIN GRIMM, JUSTIN HEALY, TUCKER HIGGINS, TYLER HUTCHISON, AUSTIN JACKSON, TYLER LAWRENCE, CASEY LIGHT, PAT MCCAUGHAN, DARREN MCIVER, ANTHONY MICKAY, DAVID MIRANDA, ARIEL MORIN, MIKE MOYERS, STEVEN MUNO, DANNY NEWSOME, LJAY PAZOS, JAMES	2-5 0-0 0-0 8-10 2-2 0-2 2-5 2-4 6-3 1-0 1-1 1-5 1-0 2-1 1-0 0-1 1-1 1-0 0-0 1-1 1-0 0-0 0-0 0	1.77 4.15 5.08 0.00 5.08 0.00 6.52 2.16 4.49 0.00 3.16 5.44 4.40 0.00 12.54 3.31 2.83 1.50 0.34 3.48 1.50 3.48 1.50 3.48 1.50 3.48 1.50 3.48 3.64 3.64 3.64 3.64 3.64 3.64 3.64 3.64	49 1 1 26 7 7 13 34 16 10 10 11 35 26 20 20 20 28 1 1 5 1 9 2 6 1 1 1 1 1 1 1 1 1 1 1 1 1 1 1 1 1 1	0 0 0 0 0 0 0 0 0 0 0 0 0 0 0 0 0 0 0	0 0 0 0 0 0 0 0 0 0 0 0 0 0 0 0 0 0 0	0 0 0 0 0 0 0 0 0 0 0 0 0 0 0 0 0 0 0	15 0 0 0 1 1 0 3 0 0 0 0 0 4 4 1 4 0 0 0 0 0 0 0 0 0 0 0	56.0 4.1 2.1 4.1.2 6.2 2.3 3.1 84.2 4.3 0.0 9.1 124.0 35.0 5.0 5.0 10.1 53.2 7.1 1.0 45.1 53.2 7.1 0.0 5.0 5.0 5.0 5.0 5.0 5.0 5.0 5.0 5.0	38 5 0 0 169 5 228 93 228 93 226 6 59 9 8 8 133 226 6 6 0 0 4 4 51 1 11 1 3 3 3 1 1	17 2 0 86 0 0 21 8 46 2 2 11 13 40 8 4 4 2 2 0 25 5 4 4 3 0 0	11 2 0 80 0 21 8 46 17 38 4 15 26 6 0 0 34 2 11 11 11 11 13 36 8 4 4 10 20 20 20 20 20 20 20 20 20 20 20 20 20	3 0 0 15 0 4 4 2 10 0 1 1 1 1 4 0 0 0 0 0 0 0 0 0 0 0 0	0 0 0 4 4 0 0 0 3 0 4 4 5 0 0 0 2 2 2 2 1 0 0 0 0 1 1 1 0 0 0 0 1	26 0 0 39 0 10 17 25 15 15 12 4 17 4 19 2 8 8 11 9 2 13 13 8 7 1 1 1 1 1 1 1 1 1 1 1 1 1 1 1 1 1 1	82 3 2 113 4 19 37 52 31 71 4 43 45 10 31 17 30 24 38 2 6 89 2 8 5 4 0 0 2 2 4 0 2 2 2 2 2 2 3 2 3 2 4 0 2 2 2 3 2 4 0 2 2 2 2 3 2 3 2 4 0 2 2 2 2 2 3 2 3 2 4 3 2 3 2 4 3 2 3 2 3	0 0 0 0 0 0 0 0 0 0 0 0 0 0 0 0 0 0 0	210302212701512152300110000331000
* *	ARMSTRONG, SHAWN BANNISTER, NATHAN BELTRAN, RIGO BERGMAN, CHRISTIAN BRADFARD, CHASEN CAUGHEL, LINDSEY COOK, RYAN DETWILER, ROSS ELIAS, ROENIS EVANS, BRYAN FRANK, TREVOR GARTON, RYAN GILLIES, DARIN GOEDDEL, ERIK GOUDEAU, ASHTON GRIMM, JUSTIN HEALY, TUCKER HIGGINS, TYLER HUTCHISON, AUSTIN JACKSON, TYLER LAWRENCE, CASEY LIGHT, PAT MCCAUGHAN, DARREN MCIVER, ANTHONY MCKAY, DAVID MIRANDA, ARIEL MORIN, MIKE MOYERS, STEVEN MUNO, DANNY NEWSOME, LJAY PAZOS, JAMES PEREZ, WILLIAMS	2-5 0-0 8-10 0-0 2-2 2-2 2-4 6-3 1-0 1-0 1-1 1-0 0-1 1-1 1-0 0-1 7-5 0-0 0-0 0-0 0-0 0-0 0-0	1.77 4.15 0.00 5.08 0.00 6.52 2.16 4.89 4.54 4.40 0.00 3.16 5.44 4.87 4.13 24.00 3.48 1.80 12.54 6.43 3.31 24.00 5.00 5.34 6.63 7.33 7.33 7.33 7.33 7.34 7.34 7.34 7.3	49 1 1 1 26 7 7 7 13 34 16 10 10 14 1 1 35 26 6 10 19 20 20 22 8 1 1 1 1 1 1 1 1 1 1 1 1 1 1 1 1 1	0 0 0 0 0 0 0 0 0 0 0 0 0 0 0 0 0 0 0	0 0 0 0 0 0 0 0 0 0 0 0 0 0 0 0 0 0 0	0 0 0 0 0 0 0 0 0 0 0 0 0 0 0 0 0 0 0	15 0 0 0 1 1 0 0 0 0 0 0 0 0 0 0 0 0 0 0	56.0 4.1 2.0 141.2 2.2 33.1 141.2 33.2 777.2 33.0 42.2 43.0 9.0 37.1 11.0 124.0 35.0 9.1 95.0 10.1 53.2 7.0 1.5 5.0 5.0 3.0 10.1 53.2 7.0 1.0 20.0	38 5 0 0 169 5 228 83 32 266 59 8 8 13 38 94 44 11 11 11 3 3 3 1 1 22	17 2 0 86 0 0 1 21 8 4 46 0 0 15 226 0 15 13 13 140 8 4 4 2 0 0 25 5 5 4 3 3 0 0 10	111 2 0 800 0 0 21 8 46 17 38 46 0 0 15 26 0 0 34 4 2 2 11 11 1 13 36 8 8 4 1 0 20 223 5 4 3 0 7	3 0 0 0 15 0 4 4 2 2 10 0 0 0 4 4 4 0 0 0 0 1 1 0 0 0 0 1 1 0 0 0 1	0 0 0 4 4 0 0 3 0 4 4 5 0 1 2 2 2 2 1 1 0 0 0 2 2 2 2 0 0 0 0 1 1 1 0 0 0 0	26 0 0 39 0 10 17 25 15 15 1 24 17 4 4 19 2 8 8 7 1 0 0 24 13 0 0 13 0 0 14 15 15 15 15 15 15 15 15 15 15 15 15 15	82 3 2 113 4 19 37 522 311 7 4 43 450 22 6 6 89 2 2 8 5 0 0 2 4 0 0 2 2 2 22	0 0 0 0 0 0 0 0 0 0 0 0 0 0 0 0 0 0 0	210302212770151215230011100033310000
* *	ARMSTRONG, SHAWN BANNISTER, NATHAN BELTRAN, RIGO BERGMAN, CHRISTIAN BRADFORD, CHASEN CAUGHEL, LINDSEY COOK, RYAN DETWILER, ROSS ELIAS, ROENIS EVANS, BRYAN FRANK, TREVOR GARTON, RYAN GILLIES, DARIN GOEDDEL, ERIK GOUDEAU, ASHTON GRIMM, JUSTIN HEALY, TUCKER HUTCHISON, AUSTIN JACKSON, TYLER HUTCHISON, AUSTIN JACKSON, TYLER HUTCHISON, AUSTIN MICHAUSTIN MICHAUSTIN JACKSON, TYLER HUTCHISON, AUSTIN JACKSON, TYLER HUTCHISON MIND, DANNY NEWSOME, STEVEN MUNO, DANNY NEWSOME, LIAY PAZOS, JAMES PEREZ, WILLIAMS POVSE, MAX	2-5 0-0 0-0 8-10 2-2 0-2 2-5 2-4 6-3 1-0 1-1 1-5 1-0 2-1 1-0 0-1 1-1 1-0 0-0 1-1 1-0 0-0 0-0 0	1.77 4.15 5.08 0.00 5.08 0.00 6.52 2.16 4.49 0.00 3.16 5.44 4.40 0.00 12.54 3.31 2.83 1.50 0.34 3.48 1.50 3.48 1.50 3.48 1.50 3.48 1.50 3.48 3.64 3.64 3.64 3.64 3.64 3.64 3.64 3.64	49 1 1 26 7 7 13 34 16 10 10 11 35 26 20 20 20 28 1 5 1 9 1 9 1 1 1 1 1 1 1 1 1 1 1 1 1 1	0 0 0 0 0 0 0 0 0 0 0 0 0 0 0 0 0 0 0	0 0 0 0 0 0 0 0 0 0 0 0 0 0 0 0 0 0 0	0 0 0 0 0 0 0 0 0 0 0 0 0 0 0 0 0 0 0	15 0 0 0 1 1 0 3 0 0 0 0 0 4 4 1 4 0 0 0 0 0 0 0 0 0 0 0	56.0 4.1 2.1 4.1.2 6.2 2.3 3.1 84.2 4.3 0.0 9.1 124.0 35.0 5.0 5.0 10.1 53.2 7.1 1.0 45.1 53.2 7.1 0.0 5.0 5.0 5.0 5.0 5.0 5.0 5.0 5.0 5.0	38 5 0 0 169 5 228 93 228 93 226 6 59 9 8 8 133 226 6 6 0 0 4 4 51 1 11 1 3 3 3 1 1	17 2 0 86 0 0 21 8 46 2 2 11 13 40 8 4 4 2 2 0 25 5 4 4 3 0 0	11 2 0 80 0 21 8 46 17 38 4 15 26 6 0 0 34 2 11 11 11 11 13 36 8 4 4 10 20 20 20 20 20 20 20 20 20 20 20 20 20	3 0 0 15 0 4 4 2 10 0 1 1 1 1 4 0 0 0 0 0 0 0 0 0 0 0 0	0 0 0 4 4 0 0 0 3 0 4 4 5 0 0 0 2 2 2 2 1 0 0 0 0 1 1 1 0 0 0 0 1	26 0 0 39 0 10 17 25 15 15 1 24 11 9 2 2 8 8 11 9 2 2 4 13 0 0 4 13 0 0 4 15 15 15 15 15 15 15 15 15 15 15 15 15	82 3 2 113 4 19 37 52 31 71 4 43 45 10 31 17 30 24 38 2 6 89 2 8 5 4 0 0 2 2 4 0 2 2 2 2 2 2 3 2 3 2 4 0 2 2 2 3 2 4 0 2 2 2 2 3 2 3 2 4 0 2 2 2 2 2 3 2 3 2 4 3 2 3 2 4 3 2 3 2 3	0 0 0 0 0 0 0 0 0 0 0 0 0 0 0 0 0 0 0	210302212701512152300110000331000
* *	ARMSTRONG, SHAWN BANNISTER, NATHAN BELTRAN, RIGO BERGMAN, CHRISTIAN BRADFORD, CHASEN CAUGHEL, LINDSEY COOK, RYAN DETWILER, ROSS ELIAS, ROENIS EVANS, BRYAN FRANK, TREVOR GARTON, RYAN GILLIES, DARIN GOEDDEL, ERIK GOUDEAU, ASHTON GRIMM, JUSTIN HEALY, TUCKER HUTCHISON, AUSTIN JACKSON, TYLER HUTCHISON, AUSTIN JACKSON, STEVEN MOLYER, STEVEN MUNO, DANNY NEWSOME, LIAY PAZOS, JAMES PEREZ, WILLIAMS POVSE, MAX RAMIREZ, ERASMO ROLLINS, DAVID	2-5 0-0 0-0 8-10 2-2 0-2 2-5 2-4 6-3 1-0 1-5 1-0 1-5 1-0 0-1 1-1 1-0 0-0 5-0 0-0 0-0 0-0 0-0 1-6 0-3	1.77 4.15 0.00 5.08 0.00 6.52 2.16 4.44 4.40 0.00 3.16 4.54 4.00 3.16 4.83 1.80 12.54 3.31 1.80 3.37 3.30 6.43 3.60 6.43 3.60 6.43 3.60 6.43 3.60 6.43 3.60 6.43 3.60 6.43 3.60 6.43 3.60 6.43 6.43 6.43 6.43 6.43 6.43 6.43 6.43	49 1 1 26 7 7 3 34 16 10 10 11 19 20 20 20 20 20 20 41 3 3 2 6 6 1 1 1 1 1 3 2 6 6 1 1 1 1 1 1 1 1 1 1 1 1 1 1 1 1 1	0 0 0 0 0 0 0 0 0 0 0 0 0 0 0 0 0 0 0	0 0 0 0 0 0 0 0 0 0 0 0 0 0 0 0 0 0 0		15 0 0 0 1 1 0 3 0 0 0 0 0 1 0 0 0 0 0 0 0	56.0 4.1 1.2.0 4.1 1.2.0 2.9.0 33.1 1.2.0	38 5 0 0 169 5 32 288 32 288 32 2 83 32 2 8 33 2 2 8 33 2 2 8 3 32 2 8 3 32 4 4 4 4 5 1 1 1 3 3 3 1 2 2 4 4 4 4 4 3 5 3	17 2 0 86 0 0 21 8 46 20 0 15 5 26 2 11 3 12 2 1 13 40 8 4 4 2 2 0 25 5 5 5 4 3 3 0 0 13 7 7 7 21	111 20 800 0 21 846 177 388 40 111 11 113 366 88 44 110 202 23 55 43 36 55 21	3 0 0 0 15 0 0 4 2 2 10 0 0 4 4 4 4 4 0 3 3 1 1 0 0 0 0 1 6 6 1 5	0 0 0 0 4 0 0 0 3 0 0 4 5 0 0 1 2 0 0 0 0 0 1 1 1 0 0 0 0 1 1 1 2 1 0	26 0 0 39 0 10 17 25 15 15 1 24 19 2 2 8 11 9 2 2 5 13 0 0 4 1 1 1 3 1 3 1 3 1 3 1 3 1 3 1 3 1 3 1	82 3 2 1133 4 19 377 52 31 711 43 45 10 31 17 30 24 4 38 2 6 89 2 89 2 4 5 2 4 5 2 4 5 2 4 5 1 7 1 7 1 7 1 7 1 7 1 7 1 7 1 7 1 7 1	0 0 0 0 0 0 0 0 0 0 0 0 0 0 0 0 0 0 0	2 1 0 3 0 2 2 1 2 7 7 0 1 5 1 2 1 5 2 3 0 0 1 1 0 0 0 0 3 3 1 0 0 0 0 4 0 1
* * *	ARMSTRONG, SHAWN BANNISTER, NATHAN BELTRAN, RIGO BERGMAN, CHRISTIAN BRADFORD, CHASEN CAUGHEL, LINDSEY COOK, RYAN DETWILER, ROSS ELIAS, ROENIS EVANS, BRYAN FRANK, TREVOR GARTON, RYAN GILLIES, DARIN GOUDEAU, ASHTON GRIMM, JUSTIN HEALY, TUCKER HIGGINS, TYLER HUTCHISON, AUSTIN JACKSON, TYLER HUTCHISON, AUSTIN JACKSON, TYLER LAWRENCE, CASEY LIGHT, PAT MCCAUGHAN, DARREN MCIVER, ANTHONY MCKAY, DAVID MIRANDA, ARIEL MORIN, MIKE MOYERS, STEVEN MUNO, DANNY NEWSOME, LJAY PAZOS, JAMES PEREZ, WILLIAMS POVSE, MAX RAMIREZ, ERASMO ROLLINS, DAVID RUMBELOW, NICK	2-5 0-0 0-0 8-10 0-0 2-2 0-2 2-5 2-4 6-3 1-0 1-1 1-5 1-0 2-1 1-0 0-1 1-1 1-0 0-0 1-1 1-0 0-0 0-0 0	1.77 4.15 0.00 5.08 0.00 0.00 6.52 2.16 4.89 4.54 4.40 0.00 6.5.44 0.00 1.64 4.87 4.13 2.83 1.80 1.50 0.00 3.488 3.31 2.400 3.488 3.31 3.600 3.48 8.20 3.48 8.20 3.40 8.20 8.20 3.40 8.20 8.20 8.20 8.20 8.20 8.20 8.20 8.2	49 1 1 26 7 13 34 16 10 11 1 1 1 3 5 2 6 9 9 9 9 2 0 2 0 8 1 1 1 1 1 1 1 1 1 1 1 1 1 1 1 1 1 1	0 0 0 0 0 0 0 0 0 0 0 0 0 0 0 0 0 0 0	0 0 0 0 0 0 0 0 0 0 0 0 0 0 0 0 0 0 0	0 0 0 0 0 0 0 0 0 0 0 0 0 0 0 0 0 0 0	15 0 0 0 1 1 0 0 0 0 0 0 1 1 3 0 0 0 0 0 0	56.0 4.1 2.0 141.2 2.0 141.2 2.0 141.2 2.0 141.2 2.0 141.2 2.0 141.2 141	38 5 0 169 5 32 288 83 0 0 277 40 6 6 5 5 8 8 8 3 2 8 6 6 0 0 4 4 4 1 1 1 1 1 1 1 1 1 1 1 1 1 1 1	17 2 0 866 0 0 21 8 46 20 0 15 5 6 2 21 1 1 3 1 40 8 4 4 2 2 0 25 5 5 4 4 3 3 7 7 7 21 1 4	111 2 0 800 0 211 8 8 466 177 38 30 15 266 0 0 4 2 2 111 11 11 1 33 366 8 8 4 1 1 0 0 20 223 5 4 4 3 0 0 7 7 366 5 5 1 4 4 4 4 5 1 4 5 1 5 1 5 1 6 1 7 1 7 1 7 1 7 1 7 1 7 1 7 1 7 1 7 1 7	3 0 0 0 15 0 0 4 4 2 10 1 1 1 4 4 0 0 2 2 7 7 7 0 6 6 0 0 0 1 4 4 4 0 0 3 3 3 1 1 0 0 0 0 1 6 6 1 5 1	0 0 0 4 0 0 0 3 0 0 4 5 0 0 1 2 2 2 2 1 0 0 0 2 2 2 2 1 0 0 0 0	26 0 0 39 0 10 17 25 15 15 12 4 17 4 19 2 8 8 7 7 1 0 0 4 1 1 1 3 1 8 1 1 0 0 0 0 0 0 0 0 0 0 0 0 0 0 0 0	82 32 113 4 19 37 52 31 71 4 43 45 10 31 31 77 30 22 6 89 2 8 52 40 52 40 52 40 52 40 52 40 52 40 52 40 52 40 52 40 52 40 52 52 52 52 52 52 52 52 52 52 52 52 52	0 0 0 0 0 0 0 0 0 0 0 0 0 0 0 0 0 0 0	2 1 0 3 0 2 2 2 1 2 7 0 1 5 1 2 1 5 2 3 0 0 0 1 1 0 0 0 0 3 3 1 0 0 0 0 0 4 0 1 3
* * *	ARMSTRONG, SHAWN BANNISTER, NATHAN BELTRAN, RIGO BERGMAN, CHRISTIAN BRADFORD, CHASEN CAUGHEL, LINDSEY COOK, RYAN DETWILER, ROSS ELIAS, ROENIS EVANS, BRYAN FRANK, TREVOR GARTON, RYAN GILLIES, DARIN GOEDDEL, ERIK GOUDEAU, ASHTON GRIMM, JUSTIN HEALY, TUCKER HUTCHISON, AUSTIN JACKSON, TYLER HUTCHISON, AUSTIN JACKSON, TYLER HUTCHISON, AUSTIN JACKSON, TYLER HUTCHISON, AUSTIN JACKSON, TYLER LWHENCE, CASEY LIGHT, PAT MCCAUGHAN, DARREN MCIVER, ANTHONY MIRANDA, ARIEL MORIN, MIKE MOYERS, STEVEN MUNO, DANNY NEWSOME, LJAY PAZOS, JAMES PEREZ, WILLIAMS POVSE, MAX RAMIREZ, ERASMO ROLLINS, DAVID RUMBELOW, NICK RZEPCZYNSKI, MARC SCHLERETH, DANIEL	2-5 0-0 0-0 8-10 2-2 0-2 2-5 2-4 1-0 1-5 1-0 2-1 1-1 1-1 1-0 0-1 1-0 0-0 0-0 0-0 0-0 0	1.77 4.15 0.00 5.08 0.00 6.52 6.489 4.54 4.40 0.00 6.52 1.64 4.89 4.54 4.40 0.00 6.54 1.80 1.80 1.80 0.00 3.48 3.31 12.54 0.00 5.40 0.00	49 1 1 26 7 13 34 16 10 11 11 35 26 19 20 20 20 19 20 20 11 33 2 2 6 1 1 1 1 1 1 1 1 1 1 1 1 1 1 1 1 1	0 0 0 0 0 0 0 0 0 0 0 0 0 0 0 0 0 0 0	0 0 0 0 0 0 0 0 0 0 0 0 0 0 0 0 0 0 0	0 0 0 0 0 0 0 0 0 0 0 0 0 0 0 0 0 0 0	15 0 0 0 1 1 3 0 0 0 0 0 0 1 1 3 0 0 0 0 0	56.0 4.1 2.0 4.1 2.0 4.1 2.0 4.1 2.0 4.1 2.0 4.1 2.0 4.2 2.9 0.0 3.1 3.1 1.0 2.0 4.0 3.5 0.0 3.0 1.0 1.0 4.0 4.0 4.0 4.0 4.0 4.0 4.0 4.0 4.0 4	38 5 0 169 5 32 288 83 30 0 27 7 40 6 6 32 28 8 8 13 3 1 1 1 1 1 2 2 4 4 4 5 5 9 4 4 4 6 6 6 6 7 7 1 1 1 1 1 1 1 1 1 1 1 1 1 1	17 2 0 86 0 21 18 8 46 20 0 0 15 12 26 26 2 1 1 13 3 12 2 0 0 2 0 2 0 1 5 1 1 3 3 6 4 2 0 0 1 5 1 1 1 3 1 3 1 3 1 3 1 7 7 7 7 7 7 7 7 7	111 2 0 80 0 0 211 8 8 46 177 38 0 0 15 226 0 0 15 26 27 111 11 11 11 13 36 8 8 4 4 1 0 20 23 5 5 4 4 4 3 6 6 7 7 7 8 8 8 8 9 9 1 9 1 9 1 9 1 9 1 9 1 9 1 9	3 0 0 0 15 0 0 4 4 2 2 7 7 0 6 6 0 0 0 4 4 4 4 0 0 2 7 7 0 6 6 0 0 0 1 6 6 1 5 5 1 2 2 0	0 0 0 4 4 0 0 0 3 0 0 4 5 0 0 1 2 2 0 0 0 0 0 1 1 1 0 0 0 0 1 1 1 0 0 0 1 1 0 0 0 1 0 0 0 1 0 0 0 1 0 0 0 1 0 0 0 0 1 0 0 0 0 1 0 0 0 0 1 0 0 0 0 0 1 0	26 0 0 39 0 10 17 25 15 15 12 4 17 4 19 2 8 8 11 9 2 13 13 0 4 1 1 1 3 2 8 8 8 8 8 8 8 8 8 8 8 8 8 8 8 8 8 8	82 33 4 19 37 52 31 17 4 43 45 45 31 17 30 24 38 26 89 2 89 2 22 45 17 17 25 10 26 10 27 27 28 29 20 20 20 20 20 20 20 20 20 20 20 20 20	0 0 0 0 0 0 0 0 0 0 0 0 0 0 0 0 0 0 0	2103022127015121523001100003310000401303
* * *	ARMSTRONG, SHAWN BANNISTER, NATHAN BELTRAN, RIGO BERGMAN, CHRISTIAN BRADFORD, CHASEN CAUGHEL, LINDSEY COOK, RYAN DETWILER, ROSS ELIAS, ROENIS EVANS, BRYAN FRANK, TREVOR GARTON, RYAN GILLIES, DARIN GOUDEDL, ERIK GOUDEAU, ASHTON GRIMM, JUSTIN HEALY, TUCKER HIGGINS, TYLER HUTCHISON, AUSTIN JACKSON, TYLER HUTCHISON, AUSTIN JACKSON, TYLER LAWRENCE, CASEY LIGHT, PAT MCCAUGHAN, DARREN MCIVER, ANTHONY MCKAY, DAVID MIRANDA, ARIEL MORIN, MIKE MOYERS, STEVEN MUNO, DANNY NEWSOME, LJAY PAZOS, JAMES PEREZ, WILLIAMS POVSE, MAX RAMIREZ, ERASMO ROLLINS, DAVID RUMBELOW, NICK RZEPCZYNSKI, MARC SCHLERETH, DASHEL	2-5 0-0 0-0 8-10 0-0 2-2 2-2 2-4 6-3 1-0 1-1 1-5 1-0 2-1 1-1 0-1 7-5 0-0 1-1 0-0 5-2 0-0 0-0 0-0 0-0 0-3 1-0 0-0 0-1 1-0 0-0 0-0 0-0 0-0 0-0 0-0	1.77 4.15 0.00 6.52 2.16 6.52 2.16 6.52 2.16 6.52 2.16 4.89 4.54 4.40 0.00 3.54 4.54 4.13 2.83 1.25 4.54 4.00 0.00 3.348 8.20 0.00 0.348 1.50 0.00 0.00 3.348 4.54 4.54 4.54 4.54 4.54 4.54 4.54 4.	49 1 1 26 7 7 13 34 16 10 11 35 26 6 11 3 2 2 6 11 3 3 2 6 11 3 3 4 4 1 6 1 7 1 7 1 8 1 8 1 9 1 9 1 9 1 9 1 8 1 9 1 9 1 8 1 9 1 9	0 0 0 0 0 0 0 0 0 0 0 0 0 0 0 0 0 0 0	0 0 0 0 0 0 0 0 0 0 0 0 0 0 0 0 0 0 0		15 0 0 0 1 1 3 0 0 0 0 0 0 1 1 3 0 0 0 0 0	56.0 4.1 2.0 4.1 2.0 4.1 2.0 2.1 4.1.2 2.0 2.0 3.3 2.2 7.0 1.1 1.0 2.4 0.3 3.0 4.2 4.3 0.0 9.1 9.0 9.1 98.0 0.1 0.1 6.0 1.0 1.0 1.0 1.0 1.0 1.0 1.0 1.0 1.0 1	38 5 0 0 169 5 32 288 30 0 277 40 6 6 59 5 8 8 13 3 98 8 13 3 3 1 1 1 22 40 40 44 135 13 15 11 17	17 20 866 0 21 46 20 0 15 5 26 0 36 2 2 11 11 13 40 8 4 4 2 2 2 5 5 5 5 5 6 7 7 7 7 7 7 7 7 1 1 1 1 1 1 1 1 1 1 1	111 2 0 800 0 211 8 46 177 38 26 0 0 15 15 26 0 0 34 2 2 111 11 1 13 33 6 8 4 1 1 0 0 2 2 23 5 4 4 5 5 5 7 7	3 0 0 0 15 0 4 4 2 2 10 1 1 4 0 0 2 2 7 0 6 6 0 0 0 0 3 3 1 1 1 0 0 0 0 1 1 6 1 5 5 1 2 0 0 3	0 0 0 4 4 0 0 0 3 0 4 4 5 0 0 1 2 2 2 2 1 0 0 0 2 2 2 2 1 0 0 0 0	26 0 0 0 39 0 10 17 5 15 1 5 1 24 17 4 19 2 2 8 11 9 2 2 5 13 8 7 7 1 0 24 4 13 3 2 8 8 8 8 8 3 3 8 8 8 8 3	82 3 2 113 4 19 37 52 31 17 14 43 45 10 31 17 30 24 45 17 26 89 2 2 22 45 17 17 25 10 10 10 10 10 10 10 10 10 10 10 10 10	0 0 0 0 0 0 0 0 0 0 0 0 0 0 0 0 0 0 0	2103022127701512152300110000331000004013030
* * *	ARMSTRONG, SHAWN BANNISTER, NATHAN BELTRAN, RIGO BERGMAN, CHRISTIAN BRADFORD, CHASEN CAUGHEL, LINDSEY COOK, RYAN DETWILER, ROSS ELIAS, ROENIS EVANS, BRYAN FRANK, TREVOR GARTON, RYAN GILLIES, DARIN GOEDDEL, ERIK GOUDEAU, ASHTON GRIMM, JUSTIN HEALY, TUCKER HUTCHISON, AUSTIN JACKSON, TYLER HUTCHISON, AUSTIN JACKSON, TYLER HUTCHISON, AUSTIN JACKSON, TYLER HUTCHISON, AUSTIN JACKSON, TYLER LWHENCE, CASEY LIGHT, PAT MCCAUGHAN, DARREN MCIVER, ANTHONY MIRANDA, ARIEL MORIN, MIKE MOYERS, STEVEN MUNO, DANNY NEWSOME, LJAY PAZOS, JAMES PEREZ, WILLIAMS POVSE, MAX RAMIREZ, ERASMO ROLLINS, DAVID RUMBELOW, NICK RZEPCZYNSKI, MARC SCHLERETH, DANIEL	2-5 0-0 0-0 8-10 2-2 0-2 2-5 2-4 1-0 1-5 1-0 2-1 1-1 1-0 0-1 1-1 1-0 0-0 0-0 0-0 0-0 0	1.77 4.15 0.00 5.08 0.00 6.52 6.489 4.54 4.40 0.00 6.52 1.64 4.89 4.54 4.40 0.00 6.54 1.80 1.80 1.80 0.00 3.48 3.31 12.54 0.00 5.40 0.00	49 1 1 26 7 13 34 16 10 11 11 35 26 19 20 20 20 19 20 20 11 33 2 2 6 1 1 1 1 1 1 1 1 1 1 1 1 1 1 1 1 1	0 0 0 0 0 0 0 0 0 0 0 0 0 0 0 0 0 0 0	0 0 0 0 0 0 0 0 0 0 0 0 0 0 0 0 0 0 0	0 0 0 0 0 0 0 0 0 0 0 0 0 0 0 0 0 0 0	15 0 0 0 1 1 0 3 0 0 0 0 0 0 0 0 0 0 0 0 0	56.0 4.1 2.0 4.1 2.0 4.1 2.0 4.1 2.0 4.1 2.0 4.1 2.0 4.2 2.9 0.0 3.1 3.1 1.0 2.0 4.0 3.5 0.0 3.0 1.0 1.0 4.0 4.0 4.0 4.0 4.0 4.0 4.0 4.0 4.0 4	38 5 0 169 5 32 288 83 30 0 27 7 40 6 6 32 28 8 8 13 3 1 1 1 1 1 2 2 4 4 4 5 5 9 4 4 4 6 6 6 6 7 7 1 1 1 1 1 1 1 1 1 1 1 1 1 1	17 2 0 86 0 21 18 8 46 20 0 0 15 12 26 26 2 1 1 13 3 12 2 0 0 2 0 2 0 1 5 1 1 3 3 6 4 2 0 0 1 5 1 1 1 3 1 3 1 3 1 3 1 7 7 7 7 7 7 7 7 7	111 2 0 80 0 0 211 8 8 46 177 38 0 0 15 226 0 0 15 26 27 111 11 11 11 13 36 8 8 4 4 1 0 20 23 5 5 4 4 4 3 6 6 7 7 7 8 8 8 8 9 9 1 9 1 9 1 9 1 9 1 9 1 9 1 9	3 0 0 0 15 0 0 4 4 2 2 7 7 0 6 6 0 0 0 4 4 4 4 0 0 2 7 7 0 6 6 0 0 0 1 6 6 1 5 5 1 2 2 0	0 0 0 4 4 0 0 0 3 0 0 4 5 0 0 1 2 2 0 0 0 0 0 1 1 1 0 0 0 0 1 1 1 0 0 0 1 1 0 0 0 1 0 0 0 1 0 0 0 1 0 0 0 1 0 0 0 0 1 0 0 0 0 1 0 0 0 0 1 0 0 0 0 0 1 0	26 0 0 39 0 10 17 25 15 15 12 4 17 4 19 2 8 8 11 9 2 13 13 0 4 1 1 1 3 2 8 8 8 8 8 8 8 8 8 8 8 8 8 8 8 8 8 8	82 3 3 4 113 37 52 31 17 4 4 43 45 10 31 17 30 24 43 8 9 2 8 5 2 4 5 10 2 4 10 2 10 2 10 10 10 10 10 10 10 10 10 10 10 10 10	0 0 0 0 0 0 0 0 0 0 0 0 0 0 0 0 0 0 0	2103022127015121523001100003310000401303

ARKANSAS TRAVELERS

						W-	L RECOF	RD: 71	-68									
B	ATTERS	AVG	G	AB	R	Н	2B	3B	HR	RBI	BB	S0	SB	CS	OI		SLG	E
*	AMARAL, BEAU	.250		384	57	96	18	1	3	53	33	84	10	2	.3		.326	1
*	APLIN, ANDREW	.170	15	53	5	9	3	0	0	5	9	9	0	0	.30	02	.226	0
	BISHOP, BRADEN	.284		345	70	98	20	0	8	33	37	68	5	2	.30		.412	0
	CURLETTA, JOEY	.282	129	465	70	131	24	0	23	94	81	130	1	- 1	.3	83	.482	7
	DECARLO, JOE	.246	58	207	39	51	16	0	8	30	22	53	0	0	.3	39	.440	6
*	FILIA, ERIC	.274	79	296	44	81	14	1	2	38	44	30	1	0	.3	71	.348	0
	HEALY, RYON	.333	4	15	3	5	0	0	1	6	3	0	0	0	.4	44	.533	0
#	IZTURIS JR., CESAR	.000	1	3	0	0	0	0	0	0	0	2	0	0	.0	00	.000	0
	LAW, ADAM	.244	49	160	12	39	10	0	0	12	16	46	4	2	.3	37	.306	5
	LEWIS, KYLE	.220	37	132	18	29	8	0	4	20	17	32	1	0	.30	09	.371	0
	MARISCAL, CHRIS	.261	120	444	58	116	17	3	7	60	51	131	5	1	.34	43	.360	12
	MEJIAS-BREAN, SETH	.238	33	126	13	30	5	1	2	12	11	28	1	1	.30	04	.341	0
#	MENDOZA, YONATHAN	.261		333	61	87	10	0	0	26	46	48	5	1	.3	47	.291	15
	ODOM, JOSEPH	.241	76	266	27	64	17	0	5	36	22	73	0	0	.30	00	.361	6
*	PIZZANO, DARIO	.285		400	43	114	20	3	11	59	47	55	2	1	.30		.433	2
	SANDERS, MATT	.172	9	29	3	5	2	Ō	0	1	1	6	0	0	.21		.241	2
	SCOTT, RYAN	.167	20	54	8	9	1	0	0	4	8	24	0	0	.29		.185	4
	SHANK, ZACH	.294	6	17	3	5	Ö	Õ	Ö	2	6	5	0	1	.50		.294	Ö
	SILVA, RAINIS	.667	3	3	ĭ	2	0	0	Õ	0	Õ	0	0	0	.6		.667	Õ
#	TAYLOR, CHUCK	.297	126	502	70	149	25	3	3	60	61	79	2	2	.3		.376	5
	TAYLOR, LOGAN	.270		226	24	61	9	ĭ	7	31	20	67	0	0		28	.412	13
*	WALTON, DONNIE	.236		208	22	49	14	i	1	22	21	34	3	1		25	.327	6
_	TEAM TOTAL	.263	139 4			230	233	14	85	604	556	1004	40	15		46	.374	98
DI	TCHERS	W-L	ERA	G	GS	CG	SHO	SV	IP		R	-ED	HR	НВ	ВВ	SO	ВК	WP
<u> </u>	ALTAVILLA, DAN	0-0	0.00	1	0		0	0	1.0	H	n	ER		0	0	2	0	0
	BANNISTER, NATHAN	7-9	6.07	26	24		1	0	138.0	173	98	93	22	4	48	84	0	6
	BONNELL, BRYAN	3-3	3.17	32	0		Ö	2	48.1	52	22	17	6	2	12	38	0	5
	CAUGHEL, LINDSEY	1-0	6.00	1	0	_	0	0	3.0	3	2	2	0	1	0	4	0	0
	DE JONG, CHASE	5-5	3.80	21	21	0	0	0	120.2	122	60	51	12	8	34	89	0	7
	FESTA, MATT	5-2	2.76	44	0		0	20	49.0	50	18	15	6	2	12	67	0	1
	FRANK, TREVOR	0-2	5.29	10	0		0	0	17.0	14	11	10	4	2	6	20	0	Ó
Т	FRANK, TREVOR	1-2	3.52	22	0		0	1	38.1	32	17	15	6	2	10	35	1	2
	GILLIES, DARIN	2-1	4.58	15	0		0	i	19.2	16	11	10	2	0	8	23	Ó	2
	GOUDEAU, ASHTON	4-5	4.38	9	9	-	1	Ó	51.1	51	26	25	5	5	14	35	0	1
*	HERRMANN, SPENCER	6-5	5.01	29	7		0	0	64.2	74	38	36	3	1	28	55	0	5
	HUTCHISON, AUSTIN	0-0	4.50	1	ó	_	0	0	2.0	5	1	1	0	Ó	0	1	0	0
	JACKSON, TYLER	1-1	7.63	4	1		0	0	15.1	23	13	13	3	0	5	11	0	0
	JIMINIAN, JOHENDI	4-4	3.49	16	16	_	0	0	69.2	67	30	27	8	0	31	52	0	4
	KUZMINSKY, SCOTT	1-1	3.86	14	0	_	0	0	28.0	27	16	12	4	3	20	16	0	4
	MAZZA, CHRIS	1-0	1.33	4	4	-	0	0	27.0	15	6	4	1	1	4	23	0	1
*	MCIVER, ANTHONY	0-0	13.03	6	0		0	0	9.2	14	14	14	2	0	6	8	0	2
	MCKAY, DAVID	5-1	2.49	35	0	_	0	1	50.2	36	18	14	3	4	21	71	0	5
	MILLS, WYATT	0-2	10.13	9	0		0	0	10.2	18	13	12	0	4	4	10	0	1
*	MISIEWICZ, ANTHONY	3-12	5.51	21	21	0	0	0	98.0	133	73	60	14	1	29	91	0	4
	MOORE, ANDREW	3-12	3.04	9	9		0	0	50.0	38	17	17	6	2	14	47	0	0
*	MOYERS, STEVEN	0-0	27.00	1	0		0	0	1.0	30	3	3	1	1	14	1	0	0
	PERAKSLIS, STEPHEN	3-2	6.05	28	0		0	2	41.2	48	32	28	6	5	11	27	1	3
	PEREZ, WILLIAMS	6-1	2.28	13	13		0	0	79.0	69	25	20	5	3	13	68	0	2
*	PISTORESE, JOE	0-0	9.53	3	0		0	0	5.2	8	6	6	2	0	4	2	0	0
	POVSE, MAX	4-3	3.41	10	10		0	0	60.2	62	24	23	2	5	19	60	0	5
		0-0	2.25	1	10	0	0	0	4.0	4	2	1	0	0	0	6	0	0
	RAMIREZ, ERASMO RUMBELOW, NICK	0-0	0.00	2	0		0	0	2.0	2	0	0	0	0	0	1	0	0
*	SCHLERETH, DANIEL	0-0	1.35	8	0	_	0	0	6.2	4	2	1	0	0	3	10	0	0
	SCOTT, RYAN	0-0	9.00	1	0		0	0	1.0	2	1	i	0	0	ა 1	0	0	0
*		1-3	2.98	28	0		0	1	45.1	43	18	15	0	3	14	52	1	5
	TENUTA, MATT VINCENT. NICK	0-0	0.00	20 1	1	0	0	0	1.0	43	0	0	0	0	0	02	0	0
		5-1	3.63	39	0	_	0	3	62.0	59	29	25	5	2	22	56	0	12
	WALKER, MATT WARREN, ART	1-2	1.72	14	0		0	2	15.2	10	7	3	0	0	14	22	0	4
	WHALEN, ROB	0-2	7.50	2	2	_	0	0	6.0	10	7	5 5	1	0	3	8	0	0
_	TEAM TOTAL	71-68	4.21	139	139		<u>5</u>		1205.2	1256	643	564	123	59	401 1		2	79
l	ILAN IVIAL	11-00	4.41	เงฮ	139		ິນ	J۷	1200.2	1230	040	304	123	33	+0 i	· JUU	~	10

KEY: * - LEFTHANDED HITTER/PITCHER, # - SWITCH HITTER

2018 BASEBALL AMERICA LEAGUE TOP PROSPECTS

California League (Modesto):

Evan White, INF.....#14

Northwest League (Everett):

Cal Raleigh, C.....#13

ARKANSAS PLAYOFF STATISTICS

						W.	-L RECC	IKD: 2-	3									
	BATTERS	AVG	G	AB	R	Н	2B	3B	HR	RBI	BB	S0	SB	CS	0B	P	SLG	_ <u>E</u>
*	AMARAL, BEAU	.200	2	10	1	2	0	0	0	2	0	2	0	0	.20	0	.200	0
	CURLETTA, JOEY	.188	5	16	3	3	0	0	0	0	4	3	0	0	.35	i0	.188	0
*	FILIA, ERIC	.350	5	20	3	7	0	0	2	3	0	1	0	0	.35	i0	.650	0
	LEWIS, KYLE	.211	5	19	2	4	0	0	1	4	1	4	1	0	.25		.368	0
	MARISCAL, CHRIS	.111	5	18	2	2	0	0	0	0	2	3	0	0	.20		.111	1
#	MENDOZA, YONATHAN	.100	5	20	1	2	0	0	0	0	1	4	0	0	.14	13	.100	1
	ODOM, JOSEPH	.333	5	18	2	6	2	0	2	5	2	7	0	0	.40		.778	0
*	PIZZANO, DARIO	.167	3	12	0	2	0	0	0	0	0	4	0	0	.16	7ز	.167	0
#	TAYLOR, CHUCK	.111	5	18	1	2	0	0	1	1	2	5	0	0	.20	00	.278	0
	TAYLOR, LOGAN	.500	1	4	0	2	0	0	0	0	0	1	0	0	.50		.500	0
*	WALTON, DONNIE	.214	4	14	0	3	0	0	0	0	1	4	0	0	.26		.214	0
_	TOTAL-ALL BATTERS	.207	5	169	15	35	2	0	6	15	13	38	1_	0	.26	j4	.325	2
				_							_							
_	PITCHERS	W-L	ERA	G	GS	CG	SH0	SV	IP	Н	R	ER	HR	HB	BB	S0		WP
	BONNELL, BRYAN	0-0	6.75	1	0	0	0	0	1.1	1	1	1	1	0	0	0	0	0
	FESTA, MATT	0-0	0.00	1	0	0	0	1	1.0	1	0	0	0	0	0	1	0	0
	FRANK, TREVOR	0-0	0.00	1	0	0	0	0	2.0	1	0	0	0	0	1	5	0	0
	GILLIES, DARIN	0-0	3.86	- 1	Λ	Λ												Ω
	GOUDEAU, ASHTON				·	0	0	0	2.1	2	1	1	0	1	0	1	0	-
		0-0	3.00	1	1	0	0	0	6.0	2 5	2	2	Ō	1	0	5	Ö	0
	MAZZA, CHRIS	0-0	3.00	1	1	0	0	0	6.0		1 2 2	1 2 2		1	0 1 4	3	0	0
	MAZZA, CHRIS MCKAY, DAVID	0-0 1-0	3.00 4.50	1 1 1	1 1 0	0 0	0 0 0	0 0	6.0 6.0 2.0	5 7 1	2	1 2 2 1	0 0 1	1 0	0 1 4 0	3	0 0	0 0
	MAZZA, CHRIS MCKAY, DAVID MILLS, WYATT	0-0 1-0 1-1	3.00 4.50 11.57	1 1 1 2	1 1 0 0	0 0 0	0 0 0 0	0 0 0 0	6.0 6.0 2.0 2.1	5 7 1 5	2 1 3	1 2 2 1 3	Ō	1 0 0	0 1 4 0 0	3 3 2	0 0 0 0	0 0 0
*	MAZZA, CHRIS MCKAY, DAVID MILLS, WYATT MISIEWICZ, ANTHONY	0-0 1-0 1-1 0-1	3.00 4.50 11.57 10.80	1	0	0 0 0 0	0 0 0 0	0 0 0 0	6.0 6.0 2.0 2.1 3.1	5 7 1 5 8	2 1 3 4	4	0 0 1	1 0		3 3 2 4	0 0 0 0 0	0 0
*	MAZZA, CHRIS MCKAY, DAVID MILLS, WYATT MISIEWICZ, ANTHONY PEREZ, WILLIAMS	0-0 1-0 1-1 0-1 0-1	3.00 4.50 11.57 10.80 6.75	1 2	0 1 2	0 0 0 0 0	0 0 0 0 0	0 0 0 0 0	6.0 6.0 2.0 2.1 3.1 6.2	5 7 1 5 8 10	2 1 3 4 5	1 2 2 1 3 4 5	0 0 1	1 0 0 0 1		3 3 2 4 3	0 0 0 0	0 0 0
*	MAZZA, CHRIS MCKAY, DAVID MILLS, WYATT MISIEWICZ, ANTHONY PEREZ, WILLIAMS RUMBELOW, NICK	0-0 1-0 1-1 0-1 0-1 0-0	3.00 4.50 11.57 10.80 6.75 7.71	1 2 2	0 1 2 0	0 0 0 0 0	0 0 0 0 0	0 0 0 0 0	6.0 6.0 2.0 2.1 3.1 6.2 2.1	5 7 1 5 8 10 4	2 1 3 4 5 2	4 5 2	0 0 1 0 1 1 1	1 0 0 0 1	0 1 0 1	3 3 2 4 3 2	0 0 0 0 0	0 0 0 0 0 0
*	MAZZA, CHRIS MCKAY, DAVID MILLS, WYATT MISIEWICZ, ANTHONY PEREZ, WILLIAMS RUMBELOW, NICK TENUTA, MATT	0-0 1-0 1-1 0-1 0-1 0-0 0-0	3.00 4.50 11.57 10.80 6.75 7.71 0.00	1 2 2 2	0 1 2 0 0	0 0 0 0 0	0 0 0 0 0 0	0 0 0 0 0 0	6.0 6.0 2.0 2.1 3.1 6.2 2.1 3.2	5 7 1 5 8 10	2 1 3 4 5 2 0	4 5 2 0	0 0 1	1 0 0 0 1 0	0 1 0 1 2	3 3 2 4 3 2 6	0 0 0 0 0 0	0 0 0 0 0 1 0
*	MAZZA, CHRIS MCKAY, DAVID MILLS, WYATT MISIEWICZ, ANTHONY PEREZ, WILLIAMS RUMBELOW, NICK	0-0 1-0 1-1 0-1 0-1 0-0	3.00 4.50 11.57 10.80 6.75 7.71	1 2 2	0 1 2 0	0 0 0 0 0	0 0 0 0 0	0 0 0 0 0	6.0 6.0 2.0 2.1 3.1 6.2 2.1	5 7 1 5 8 10 4	2 1 3 4 5 2	4 5 2	0 0 1 0 1 1 1	1 0 0 0 1	0 1 0 1	3 3 2 4 3 2	0 0 0 0 0	0 0 0 0 0 0

KEY: * - LEFTHANDED HITTER/PITCHER, # - SWITCH HITTER

ALL-TIME MINOR LEAGUE AFFILIATES

AAA: Tacoma (1995-c), Calgary (1985-94), Salt Lake (1982-84),

Spokane (1979-81), San Jose (1978)

AA: Arkansas (2017-c), Jackson/West Tenn (2007-2016), San Antonio (2001-

06), New Haven (1999-2000), Orlando (1998), Memphis (1997), Port City (1995-96), Jacksonville (1991-94), Williamsport (1989-90), Burlington

(1988), Chattanooga (1983-87), Lynn (1980-82)

A (advanced): Modesto (2017-c), Bakersfield (2015-16), High Desert (2007-2014),

Inland Empire (2003-06), San Bernardino (1988-92, 2000-02), Lancaster (1996-2000), Riverside (1993-96), Salinas (1984-87), Bakersfield (1982),

San Jose (1979-80), Stockton (1978)

A: West Virginia (2019-c), Clinton (2009-2018), Wisconsin/Appleton (1993-

2008), Peninsula (1990-92), Wausau (1980-89), Alexandria (1979)

A (short season): Everett (1995-c), Bellingham (1977-94)
Rookie: Pulaski (2008-2014), Butte (1984)
Arizona Looguet

Arizona League: Peoria (1993-c), Tempe* (1988-92)

Academies: Dominican (1989-c), Venezuelan (2002-2015)

* shared 1988 Arizona League team with Boston

1977 - Had working agreement with San Jose (Oakland A's affiliate)

MINOR LEAGUE AFFILIATE LOGOS













MODESTO NUTS

						W-	L RECOR	RD: 62	-78							
*	BATTERS	AVG	G	AB	R	Н	2B	3B	HR	RBI	BB	S0	SB	CS	OBP	SLG E
*	BAKER, TYLER	.164		159 140	9 14	26 29	7 3	1	1 0	9 6	20 15	51 22	0	0	.268 .291	.239 3 .229 5
	BOYD, LOUIS BRANTON. BEAU	.207	28	97	12	24	2	1	0	6	6	19	2	0	.336	.289 6
	BRIGMAN, BRYSON	.304		381		116	13	7	2	38	37	58	15	6	.373	.391 17
*	COWAN, JORDAN	.284	20	74	12	21	4	0	0	8	7	16	1	0	.345	.338
*	GAMEL, BEN	.294	5	17	6	5	1	0	0	0	4	2	1	1	.429	.353 0
*	GARCIA, RYAN	.125	2	8	2	1	0	0	0	2	1	2	0	0	.222	.125 1
*	HONEYMAN, BOBBY	.227	6 102 3	22	2	5 101	0 20	1	0 6	1 42	0 22	3	0 13	1 7	.227	.318 0 .377 9
#	JIMENEZ, ANTHONY JOSEPH. LUIS	.250	102 3	385 4	38 1 0	1	0	0	0	0	0	103 0	0	0	.250	.250 0
*	KENNEDY, GARRETT	.160	18	50	6	8	1	1	0	7	12	14	0	0	.344	.220 3
*	LARSEN, JACK	.171	26	82	7	14	4	1	1	12	13	29	0	0	.289	.280 0
	LEWIS, KYLE	.260	49	196	21	51	18	0	5	32	11	55	0	0	.303	.429 3
*	LIBERATO, LUIS	.250		328	48	82	20	2	11	44	34	63	2	5	.317	.424 4
	MORALES, JHOMBEYKER	.145	16	55	3	8	1	0	0	3	2	11	0	2	.203	.164 2
	MORGAN, GARETH	.158		298 148	42 14	47 33	7 4	2	19	39	30 9	180 47	7 0	1	.249 .270	.386 6 .318 1
*	Pazos, manny Rivera, jansiel	.223	45 5	15	2	2	0	0	2 0	21 0	1	7	0	0	.235	.133 0
*	RIZZO, JOE	.241		461		111	21	2	4	55	40	108	6	1	.303	.321 23
*	SANTA, KEVIN	.287		348		100	13	4	2	32	25	38	11	6	.345	.365 16
	SCOTT, RYAN	.179	10	28	1	5	0	0	0	2	4	7	0	0	.273	.179 0
*	SCOTT, ZACH	.167	2	6	0	1	0	0	0	0	0	3	0	0	.167	.167 1
	SOLANO, JORGE	.174	19 6	46	11	8	1 0	1	0	4	6	24	2	0	.283	.239 2 118 0
	STROOSMA, AARON TAYLOR. LOGAN	.118 .291	•	17 127	1 18	2 37	9	0 1	3	5 22	3 22	6 44	0 4	1	.250 .397	.118 0 .449 1
*	THURMAN, NICK	.205		122	8	25	5	0	1	11	10	44	0	1	.269	.270 5
*	WALTON, DONNIE	.309		217	35	67	12	3	3	19	30	37	8	3	.402	.433 12
	WHITE, EVAN	.303		476		144	27	7	11	66	52	103	4	3	.375	.458 4
*	ZAMMARELLI III, NICK	.274		457		125	30	6	10	60	39	136	5	1	.336	.431 8
_	ZUNINO, MIKE	.091	3	11	1	1	1	0	0	0	1 1	4	0	0	.167	.182 0
_	TEAM TOTAL	.251	140 47	775	595 12	200	224	45	81	546	456	1236	81	40	.324	.368 152
PI	TCHERS	W-L	ERA	G	GS	CG	SH0	SV	IP	Н	R	ER	HR	НВ	BB SO	BK WP
_	ANDERSON, JACK	2-4	2.68	44	0	0	0	2	53.2	54	25	16	0	4	14 57	1 2
	BELL, RANDY	3-4	4.95	13	13	0	0	0	67.1	78	45	37	9	2	14 49	3 2
	BOCHES, SCOTT	1-0	0.00	1	1	0	0	0	6.0	6	1	0	0	0	2 4	0 0
	BOYD, LOUIS DESGUIN, JORDAN	0-0 0-0	0.00 1.13	1 6	0	0	0	0	1.0 8.0	1 7	0 1	0 1	0	0	0 2 4 10	0 0 0 0
					U	U	U	U	0.0	- 1			U	U	4 10	
		5_1	1 17	21	Λ	Λ	Λ	a	38 1	18	10	5	1			
	ELLEDGE, SETH ELLINGSON, DAVID	5-1 1-0	1.17 4.76	31 12	0	0	0	9	38.1 17.0	18 18	10 10	5 9	1	2	15 54	0 3
	ELLEDGE, SETH ELLINGSON, DAVID ESPINAL, ERIK	5-1 1-0 0-1	1.17 4.76 20.25	31 12 1	0 0 1	0 0 0	0 0 0	9 1 0	38.1 17.0 2.2	18 18 7		5 9 6				0 3
	ELLINGSON, DAVID	1-0	4.76	12	0	0	0	1	17.0	18	10	9	1	2 1	15 54 10 21	0 3 0 3
	ELLINGSÓN, DAVID ESPINAL, ERIK ESPINO, ELIAS FRANKS, AJ	1-0 0-1 0-0 1-0	4.76 20.25 2.25 6.04	12 1 1 17	0 1 0 0	0 0 0	0 0 0 0	1 0 0 0	17.0 2.2 4.0 25.1	18 7 2 31	10 6 1 17	9 6 1 17	1 0 0 3	2 1 1 1 4	15 54 10 21 1 2 2 3 10 11	0 3 0 3 0 0 0 0 0 3
*	ELLINGSÓN, DAVID ESPINAL, ERIK ESPINO, ELIAS FRANKS, AJ GARCIA, DANNY	1-0 0-1 0-0 1-0 1-5	4.76 20.25 2.25 6.04 6.27	12 1 1 17 34	0 1 0 0 10	0 0 0 0	0 0 0 0	1 0 0 0 1	17.0 2.2 4.0 25.1 93.1	18 7 2 31 125	10 6 1 17 70	9 6 1 17 65	1 0 0 3 12	2 1 1 1 4 17	15 54 10 21 1 2 2 3 10 11 23 89	0 3 0 3 0 0 0 0 0 3 0 2
*	ELLINGSON, DAVID ESPINAL, ERIK ESPINO, ELIAS FRANKS, AJ GARCIA, DANNY GOUDEAU, ASHTON	1-0 0-1 0-0 1-0 1-5 1-1	4.76 20.25 2.25 6.04 6.27 4.50	12 1 1 17 34 3	0 1 0 0 10 3	0 0 0 0 0	0 0 0 0 0	1 0 0 0 1	17.0 2.2 4.0 25.1 93.1 14.0	18 7 2 31 125 14	10 6 1 17 70 8	9 6 1 17 65 7	1 0 0 3 12 2	2 1 1 4 17 0	15 54 10 21 1 2 2 3 10 11 23 89 6 12	0 3 0 3 0 0 0 0 0 3 0 2 1 2
*	ELLINGSÓN, DAVID ESPINAL, ERIK ESPINO, ELIAS FRANKS, AJ GARCIA, DANNY GOUDEAU, ASHTON HABERER, JAKE	1-0 0-1 0-0 1-0 1-5 1-1 0-0	4.76 20.25 2.25 6.04 6.27 4.50 4.15	12 1 17 34 3 4	0 1 0 0 10 3 0	0 0 0 0 0	0 0 0 0 0	1 0 0 0 1 0	17.0 2.2 4.0 25.1 93.1 14.0 4.1	18 7 2 31 125	10 6 1 17 70 8 2	9 6 1 17 65 7 2	1 0 0 3 12 2	2 1 1 4 17 0	15 54 10 21 1 2 2 3 10 11 23 89 6 12 2 7	0 3 0 3 0 0 0 0 0 3 0 2 1 2 0 0
*	ELLINGSÓN, DAVID ESPINAL, ERIK ESPINO, ELIAS FRANKS, AJ GARCIA, DANNY GOUDEAU, ASHTON HABERER, JAKE HERNANDEZ, CARLOS	1-0 0-1 0-0 1-0 1-5 1-1	4.76 20.25 2.25 6.04 6.27 4.50	12 1 1 17 34 3	0 1 0 0 10 3	0 0 0 0 0	0 0 0 0 0	1 0 0 0 1	17.0 2.2 4.0 25.1 93.1 14.0 4.1 1.2	18 7 2 31 125 14 5	10 6 1 17 70 8	9 6 1 17 65 7	1 0 0 3 12 2	2 1 1 4 17 0	15 54 10 21 1 2 2 3 10 11 23 89 6 12 2 7 2 2	0 3 0 3 0 0 0 0 0 3 0 2 1 2
*	ELLINGSÓN, DAVID ESPINAL, ERIK ESPINO, ELIAS FRANKS, AJ GARCIA, DANNY GOUDEAU, ASHTON HABERER, JAKE	1-0 0-1 0-0 1-0 1-5 1-1 0-0 0-0	4.76 20.25 2.25 6.04 6.27 4.50 4.15 10.80	12 1 17 34 3 4	0 1 0 0 10 3 0	0 0 0 0 0 0	0 0 0 0 0 0	1 0 0 0 1 0 0	17.0 2.2 4.0 25.1 93.1 14.0 4.1	18 7 2 31 125 14 5	10 6 1 17 70 8 2 2	9 6 1 17 65 7 2	1 0 0 3 12 2 0	2 1 1 1 4 17 0 0	15 54 10 21 1 2 2 3 10 11 23 89 6 12 2 7 2 2	0 3 0 3 0 0 0 0 0 3 0 2 1 2 0 0
*	ELLINGSON, DAVID ESPINAL, ERIK ESPINO, ELIAS FRANKS, AJ GARCIA, DANNY GOUDEAU, ASHTON HABBERE, JAKE HERNANDEZ, CARLOS HERRMANN, SPENCER HUTCHISON, AUSTIN JACKSON, TYLER	1-0 0-1 0-0 1-0 1-5 1-1 0-0 0-0 3-0 3-4 0-1	4.76 20.25 2.25 6.04 6.27 4.50 4.15 10.80 0.96 3.47 9.00	12 1 17 34 3 4 1 6 26 1	0 1 0 0 10 3 0 0 0 9	0 0 0 0 0 0 0	0 0 0 0 0 0 0 0 0	1 0 0 0 1 0 0 0 1 0 0	17.0 2.2 4.0 25.1 93.1 14.0 4.1 1.2 9.1 83.0 4.0	18 7 2 31 125 14 5 1 3 74 7	10 6 1 17 70 8 2 2 1 36 4	9 6 1 17 65 7 2 2 1 32 4	1 0 0 3 12 2 0 0 0 5	2 1 1 4 17 0 0 1 1 3 0	15 54 10 21 1 2 2 3 10 11 23 89 6 12 2 7 2 2 6 14 25 89 3 0	0 3 0 3 0 0 0 0 0 3 0 2 1 2 0 0 0 0 0 7 0 1
*	ELLINGSON, DAVID ESPINAL, ERIK ESPINO, ELIAS FRANKS, AJ GARCIA, DANNY GOUDEAU, ASHTON HABERER, JAKE HERNANDEZ, CARLOS HERRMANN, SPENCER HUTCHISON, AUSTIN JACKSON, TYLER KOBER, COLLIN	1-0 0-1 0-0 1-0 1-5 1-1 0-0 0-0 3-0 3-4 0-1 1-1	4.76 20.25 2.25 6.04 6.27 4.50 4.15 10.80 0.96 3.47 9.00 4.73	12 1 17 34 3 4 1 6 26 1	0 1 0 0 10 3 0 0 0 0 0 9	0 0 0 0 0 0 0 0	0 0 0 0 0 0 0 0 0	1 0 0 0 1 0 0 0 1 0 0 0 2	17.0 2.2 4.0 25.1 93.1 14.0 4.1 1.2 9.1 83.0 4.0 13.1	18 7 2 31 125 14 5 1 3 74 7	10 6 1 17 70 8 2 2 1 36 4 8	9 6 1 17 65 7 2 2 1 32 4 7	1 0 0 3 12 2 0 0 0 5 0	2 1 1 1 4 17 0 0 1 1 3 0	15 54 10 21 1 2 3 10 11 23 89 6 12 2 7 2 6 14 25 89 3 0 3 18	0 3 0 3 0 0 0 0 0 3 0 2 1 2 0 0 0 0 0 0 0 0 0 0
*	ELLINGSON, DAVID ESPINAL, ERIK ESPINO, ELIAS FRANKS, AJ GARCIA, DANNY GOUDEAU, ASHTON HABERER, JAKE HERNANDEZ, CARLOS HERRMANN, SPENCER HUTCHISON, AUSTIN JACKSON, TYLER KOBER, COLLIN KOVAL, MICHAEL	1-0 0-1 0-0 1-0 1-5 1-1 0-0 0-0 3-0 3-4 0-1 1-1 0-3	4.76 20.25 2.25 6.04 6.27 4.50 4.15 10.80 0.96 3.47 9.00 4.73 3.55	12 1 17 34 3 4 1 6 26 1 11 24	0 1 0 0 10 3 0 0 0 9 1	0 0 0 0 0 0 0 0	0 0 0 0 0 0 0 0 0 0	1 0 0 0 1 0 0 0 1 0 0 2 2 2	17.0 2.2 4.0 25.1 93.1 14.0 4.1 1.2 9.1 83.0 4.0 13.1 38.0	18 7 2 31 125 14 5 1 3 74 7 12 48	10 6 1 17 70 8 2 2 1 36 4 8 21	9 6 1 17 65 7 2 2 1 32 4 7	1 0 0 3 12 2 0 0 0 5 0	2 1 1 1 4 17 0 0 1 1 3 0 1 3	15 54 10 21 1 2 3 10 11 23 89 6 12 2 7 2 2 2 6 14 25 89 3 0 3 18 12 32	0 3 0 3 0 0 0 0 0 3 0 2 1 2 0 0 0 0 0 7 0 1 0 0 0 4
*	ELLINGSON, DAVID ESPINAL, ERIK ESPINAL, ERIK ESPINO, ELIAS FRANKS, AJ GARCIA, DANNY GOUDEAU, ASHTON HABERER, JAKE HERNANDEZ, CARLOS HERRMANN, SPENCER HUTCHISON, AUSTIN JACKSON, TYLER KOBER, COLLIN KOVAL, MICHAEL KUZMINSKY, SCOTT	1-0 0-1 0-0 1-0 1-5 1-1 0-0 0-0 3-0 3-4 0-1 1-1 0-3 0-0	4.76 20.25 2.25 6.04 6.27 4.50 4.15 10.80 0.96 3.47 9.00 4.73 3.55 2.70	12 1 17 34 3 4 1 6 26 1 11 24 2	0 1 0 0 10 3 0 0 0 9 1 0 0	0 0 0 0 0 0 0 0 0	0 0 0 0 0 0 0 0 0 0 0	1 0 0 0 1 0 0 0 1 0 0 2 2	17.0 2.2 4.0 25.1 93.1 14.0 4.1 1.2 9.1 83.0 4.0 13.1 38.0 3.1	18 7 2 31 125 14 5 1 3 74 7 12 48 2	10 6 1 17 70 8 2 2 1 36 4 8 21 1	9 6 1 17 65 7 2 2 1 32 4 7 15	1 0 0 3 12 2 0 0 0 5 0	2 1 1 4 17 0 0 1 1 3 0 1 3	15 54 10 21 1 2 2 3 10 11 23 89 6 12 2 7 2 2 2 6 14 25 89 3 0 3 18 12 32 5 2	0 3 0 3 0 0 0 0 0 3 0 2 1 2 0 0 0 0 0 7 0 1 0 0 4 0 1
*	ELLINGSON, DAVID ESPINAL, ERIK ESPINO, ELIAS FRANKS, AJ GARCIA, DANNY GOUDEAU, ASHTON HABERER, JAKE HERNANDEZ, CARLOS HERRMANN, SPENCER HUTCHISON, AUSTIN JACKSON, TYLER KOBER, COLLIN KOVAL, MICHAEL KUZMINSKY, SCOTT MCCAUGHAN, DARREN	1-0 0-1 0-0 1-0 1-5 1-1 0-0 0-0 3-0 3-4 0-1 1-1 0-3 0-0 6-10	4.76 20.25 2.25 6.04 6.27 4.50 4.15 10.80 0.96 3.47 9.00 4.73 3.55 2.70 3.05	12 1 17 34 3 4 1 6 26 1 11 24	0 1 0 0 10 3 0 0 0 9 1	0 0 0 0 0 0 0 0	0 0 0 0 0 0 0 0 0 0	1 0 0 0 1 0 0 0 1 0 0 2 2 2	17.0 2.2 4.0 25.1 93.1 14.0 4.1 1.2 9.1 83.0 4.0 13.1 38.0	18 7 2 31 125 14 5 1 3 74 7 12 48 2 152	10 6 1 17 70 8 2 2 1 36 4 8 21	9 6 1 17 65 7 2 2 1 32 4 7	1 0 0 3 12 2 0 0 0 5 0 1 1 0 6	2 1 1 1 4 17 0 0 1 1 3 0 1 3	15 54 10 21 1 2 2 3 10 11 23 89 6 12 2 7 2 2 2 6 14 25 89 3 0 3 18 12 32 5 2 30 121	0 3 0 3 0 0 0 0 0 3 0 2 1 2 0 0 0 0 0 7 0 1 0 0 0 4
*	ELLINGSON, DAVID ESPINAL, ERIK ESPINAL, ERIK ESPINO, ELIAS FRANKS, AJ GARCIA, DANNY GOUDEAU, ASHTON HABERER, JAKE HERNANDEZ, CARLOS HERRMANN, SPENCER HUTCHISON, AUSTIN JACKSON, TYLER KOBER, COLLIN KOVAL, MICHAEL KUZMINSKY, SCOTT	1-0 0-1 0-0 1-0 1-5 1-1 0-0 0-0 3-0 3-4 0-1 1-1 0-3 0-0	4.76 20.25 2.25 6.04 6.27 4.50 4.15 10.80 0.96 3.47 9.00 4.73 3.55 2.70	12 1 17 34 3 4 1 6 26 1 11 24 2 25	0 1 0 0 10 3 0 0 0 9 1 0 0 0 0 2 5	0 0 0 0 0 0 0 0 0 0	0 0 0 0 0 0 0 0 0 0 0 0	1 0 0 0 1 0 0 1 0 0 2 2 0	17.0 2.2 4.0 25.1 93.1 14.0 4.1 1.2 9.1 83.0 4.0 13.1 38.0 3.1 138.2	18 7 2 31 125 14 5 1 3 74 7 12 48 2	10 6 1 17 70 8 2 2 1 36 4 8 21 1 61	9 6 1 17 65 7 2 2 1 32 4 7 15 1	1 0 0 3 12 2 0 0 0 5 0	2 1 1 4 17 0 0 1 1 3 0 1 3 0	15 54 10 21 1 2 2 3 10 11 23 89 6 12 2 7 2 2 2 6 14 25 89 3 0 3 18 12 32 5 2 30 121	0 3 0 3 0 0 0 0 0 3 0 2 1 2 0 0 0 0 0 7 0 1 0 0 0 4 1 2 6
*	ELLINGSON, DAVID ESPINAL, ERIK ESPINO, ELIAS FRANKS, AJ GARCIA, DANNY GOUDEAU, ASHTON HABERER, JAKE HERNANDEZ, CARLOS HERRMANN, SPENCER HUTCHISON, AUSTIN JACKSON, TYLER KOBER, COLLIN KOVAL, MICHAEL KUZMINSKY, SCOTT MCCAUGHAN, DARREN MCCLAUR, REGGIE MCIVER, ANTHONY MCKAY, DAVID	1-0 0-1 0-0 1-0 1-5 1-1 0-0 0-0 3-0 3-4 0-1 1-1 0-3 0-0 6-10 6-11 0-5 1-1	4.76 20.25 2.25 6.04 4.50 4.15 10.80 0.96 3.47 9.00 4.73 3.55 2.70 3.05 5.01 4.62 3.52	12 1 17 34 3 4 1 6 26 1 11 24 2 25 24 19 6	0 1 0 0 10 3 0 0 0 0 9 1 0 0 0 2 5 2 3 0 0 0 0 0 0 0 0 0 0 0 0 0 0 0 0 0 0		0 0 0 0 0 0 0 0 0 0 0 0 0 0	1 0 0 0 1 0 0 0 1 0 0 2 2 0 0 0 0 2	17.0 2.2 4.0 25.1 93.1 14.0 4.1 1.2 9.1 83.0 4.0 13.1 38.0 3.1 138.2 133.0 25.1 7.2	18 7 2 31 125 14 5 1 3 74 7 12 48 2 152 160 33 11	10 6 1 17 70 8 2 2 1 36 4 8 21 1 61 89 16 4	9 6 1 17 65 7 2 2 1 32 4 7 15 1 47 74 13 3	1 0 0 3 12 2 0 0 0 5 0 1 1 0 6 16 4 0	2 1 1 4 17 0 0 1 1 3 0 1 1 3 0 0 1 1 1 1 0 0 0 0 0	15 54 10 21 1 2 2 3 10 11 23 89 6 12 2 7 2 2 6 14 25 89 3 0 3 18 12 32 30 121 28 108 5 22 1 14	0 3 3 0 0 0 0 0 0 0 0 0 0 0 0 0 0 0 0 0
*	ELLINGSON, DAVID ESPINAL, ERIK ESPINAL, ERIK ESPINO, ELIAS FRANKS, AJ GARCIA, DANNY GOUDEAU, ASHTON HABERER, JAKE HERNANDEZ, CARLOS HERRMANN, SPENCER HUTCHISON, AUSTIN JACKSON, TYLER KOBER, COLLIN KOVAL, MICHAEL KUZMINSKY, SCOTT MCCAUGHAN, DARREN MCCLAIN, REGGIE MCIVER, ANTHONY MCKAY, DAVID MCKAY, DAVID MCKAY, DAVID MCINA, JEFFESON	1-0 0-1 0-0 1-0 1-5 1-1 0-0 0-0 3-0 3-4 0-1 1-1 0-3 0-0 6-10 6-11 1-1 5-3	4.76 20.25 2.25 6.04 4.50 4.15 10.80 0.96 3.47 9.00 4.73 3.55 2.70 3.05 5.01 4.62 3.52 3.73	12 1 1 17 34 3 4 1 6 26 1 1 11 24 2 2 25 24 19 6 39	0 1 0 0 10 3 0 0 0 0 9 1 0 0 0 25 23 0 0	0 0 0 0 0 0 0 0 0 0 0 0 0 0 0 0 0 0 0	0 0 0 0 0 0 0 0 0 0 0 0 0 0 0 0 0 0 0	1 0 0 0 1 0 0 0 1 0 0 2 2 2 0 0 0 0	17.0 2.2 4.0 25.1 93.1 14.0 4.1 1.2 9.1 83.0 4.0 13.1 38.0 3.1 138.2 133.0 25.1 7.2 72.1	18 7 2 31 125 14 5 1 3 74 7 7 12 48 2 152 160 33 11 63	10 6 1 17 70 8 2 2 1 36 4 8 21 1 61 89 16 4 38	9 6 1 17 65 7 2 2 1 32 4 7 15 1 47 74 13 3 3	1 0 0 3 12 2 0 0 5 0 1 1 0 6 16 4 0	2 1 1 4 17 0 0 1 1 3 0 0 1 1 1 3 0 0 1 1 1 0 0 0 6 0 0 0 0 0 0 0 0 0 0 0	15 54 10 21 1 2 2 3 10 11 23 89 6 12 2 7 7 2 2 2 6 14 25 89 3 0 3 18 12 32 5 2 30 121 28 108 5 28 1 14 34 66	0 3 3 0 0 0 0 0 0 0 0 0 0 0 0 0 0 0 0 0
*	ELLINGSON, DAVID ESPINAL, ERIK ESPINAL, ERIK ESPINO, ELIAS FRANKS, AJ GARCIA, DANNY GOUDEAU, ASHTON HABERER, JAKE HERNANDEZ, CARLOS HERRMANN, SPENCER HUTCHISON, AUSTIN JACKSON, TYLER KOBER, COLLIN KOVAL, MICHAEL KUZMINSKY, SCOTT MCCAUGHAN, DARREN MCCLAIN, REGGIE MCIVER, ANTHONY MCKAY, DAVID MEDINA, JEFFESON MILLS, WYATT	1-0 0-1 0-0 1-0 1-5 1-1 0-0 3-0 3-4 0-1 1-1 0-3 0-0 6-10 6-11 0-5 1-1 5-3 6-0	4.76 20.25 2.25 6.04 6.27 4.50 0.96 3.47 9.00 4.73 3.55 2.70 3.05 5.01 4.62 3.73 1.91	12 1 1 17 34 3 4 1 6 26 1 1 11 24 2 2 5 24 19 6 39 35	0 1 0 0 10 3 0 0 0 9 1 1 0 0 0 25 23 0 0 0	0 0 0 0 0 0 0 0 0 0 0 0 0 0 0 0 0 0 0	0 0 0 0 0 0 0 0 0 0 0 0 0 0 0 0 0 0 0	1 0 0 0 1 0 0 0 0 1 0 0 0 2 2 0 0 0 0 0	17.0 2.2 4.0 25.1 93.1 14.0 4.1 1.2 9.1 83.0 4.0 3.1 138.2 133.0 25.1 7.2 72.1 42.1	18 7 2 31 125 14 5 1 3 74 7 12 48 8 2 152 160 33 11 63 29	10 6 1 17 70 8 2 2 1 36 4 8 21 1 61 89 16 4 38 12	9 6 1 17 65 7 2 2 1 32 4 7 15 1 47 74 13 3 3 3 9	1 0 0 3 12 2 0 0 0 5 0 1 1 0 6 16 4 0	2 1 1 1 4 17 0 0 1 1 3 0 1 1 3 0 1 1 1 1 0 0 6 6 1 0 0 0 0 0 0 0 0 0 0	15 54 10 21 1 2 2 2 3 310 11 23 89 6 12 2 7 7 2 2 2 6 14 425 89 3 0 0 3 18 12 32 5 2 30 121 28 108 5 28 1 14 34 66 9 49	0 3 3 0 0 0 0 0 0 0 0 0 0 0 0 0 0 0 0 0
* * *	ELLINGSON, DAVID ESPINAL, ERIK ESPINO, ELIAS FRANKS, AJ GARCIA, DANNY GOUDEAU, ASHTON HABERER, JAKE HERNANDEZ, CARLOS HERRMANN, SPENCER HUTCHISON, AUSTIN JACKSON, TYLER KOBER, COLLIN KOVAL, MICHAEL KUZMINSKY, SCOTT MCCAUGHAN, DARREN MCCLAIN, REGGIE MCIVER, ANTHONY MCKAY, DAVID MEDINA, JEFFESON MILLS, WYATT MIRANDA, ARIEL	1-0 0-1 0-0 1-0 1-5 1-1 0-0 3-0 3-4 0-1 1-1 0-3 0-0 6-10 6-11 5-3 6-0 1-0	4.76 20.25 2.25 6.04 6.27 4.50 4.15 10.80 0.96 3.47 9.00 4.73 3.55 2.70 3.05 5.01 4.62 3.52 3.52 3.191 1.80	12 1 1 17 34 3 4 1 16 6 26 1 11 24 2 25 24 19 6 3 3 5 1	0 1 0 0 10 3 0 0 0 9 1 0 0 0 25 23 0 0 0	0 0 0 0 0 0 0 0 0 0 0 0 0 0 0 0 0 0 0	0 0 0 0 0 0 0 0 0 0 0 0 0 0 0 0 0 0 0	1 0 0 0 1 0 0 0 1 0 0 0 2 2 0 0 0 0 1 1 1 0 0 0 1 1 1 0 0 0 1	17.0 2.2 4.0 25.1 14.0 4.1 1.2 9.1 83.0 4.0 13.1 38.0 3.1 138.2 133.0 25.1 7.2 72.1 42.1 5.0	18 7 2 31 125 14 5 1 3 74 7 12 48 2 152 160 33 11 63 29 7	10 6 1 17 70 8 2 2 1 36 4 8 21 1 61 89 16 4 38 38 12 5	9 6 1 17 65 7 2 2 1 32 4 7 15 1 47 74 13 3 3 3 9 1	1 0 0 3 12 2 0 0 0 5 0 1 1 0 6 16 4 0	2 1 1 1 4 17 0 0 1 1 3 0 1 1 3 0 0 1 1 1 1 0 0 0 0 0	15 54 10 21 1 2 2 3 10 11 23 89 6 12 2 2 7 2 2 6 14 25 89 3 0 0 3 18 12 32 5 28 1 12 2 30 121 28 108 5 28 1 14 34 66 9 49 2 5	0 3 3 0 0 0 0 0 0 0 0 0 0 0 0 0 0 0 0 0
* * *	ELLINGSON, DAVID ESPINAL, ERIK ESPINAL, ERIK ESPINO, ELIAS FRANKS, AJ GARCIA, DANNY GOUDEAU, ASHTON HABERER, JAKE HERNANDEZ, CARLOS HERRMANN, SPENCER HUTCHISON, AUSTIN JACKSON, TYLER KOBER, COLLIN KOVAL, MICHAEL KUZMINSKY, SCOTT MCCAUGHAN, DARREN MCCLAIN, REGGIE MCIVER, ANTHONY MCKAY, DAVID MEDINA, JEFFESON MILLS, WYATT MIRANDA, ARIEL MOYERS, STEVEN	1-0 0-1 0-0 1-0 1-5 1-1 0-0 3-0 3-4 0-1 1-1 0-3 0-0 6-10 6-11 5-3 6-0 1-0	4.76 20.25 2.25 6.04 6.27 4.50 4.15 10.80 0.96 3.47 9.00 4.73 3.55 2.70 3.05 5.01 4.62 3.52 3.73 1.91 1.80 0.00	12 1 1 17 34 3 4 1 16 26 1 11 24 2 25 24 19 6 39 35 1	0 1 0 0 10 3 0 0 0 9 1 0 0 0 25 23 0 0 0 0	0 0 0 0 0 0 0 0 0 0 0 0 0 0 0 0 0 0 0	0 0 0 0 0 0 0 0 0 0 0 0 0 0 0 0 0 0 0	1 0 0 0 1 0 0 0 1 0 0 0 2 2 0 0 0 0 1 1 1 1	17.0 2.2 4.0 25.1 14.0 4.1 1.2 9.1 83.0 4.0 13.1 38.0 3.1 138.2 133.0 25.1 7.2 72.1 42.1 5.0 0.1	18 7 2 31 125 14 5 1 3 74 7 12 48 2 152 160 33 11 63 29 7 0	10 6 1 17 70 8 2 2 1 36 4 8 21 1 61 89 16 4 38 12 5 0	9 6 1 17 65 7 2 2 1 32 4 7 15 1 47 74 13 3 30 9 1	1 0 0 3 3 12 2 2 0 0 0 5 5 0 1 1 1 0 6 6 16 4 0 0 1 1 0 0 0	2 1 1 1 4 17 0 0 1 1 1 3 0 0 1 1 1 1 0 0 0 0 0 0 0 0	15 54 10 21 1 2 3 10 11 23 89 6 12 2 7 2 2 6 6 14 25 89 3 0 3 18 12 32 5 2 80 121 28 108 5 28 1 1 44 34 66 9 49 2 5 1 0	0 3 3 0 0 0 0 0 0 0 0 0 0 0 0 0 0 0 0 0
* * * * *	ELLINGSON, DAVID ESPINAL, ERIK ESPINAL, ERIK ESPINO, ELIAS FRANKS, AJ GARCIA, DANNY GOUDEAU, ASHTON HABERER, JAKE HERNANDEZ, CARLOS HERRMANN, SPENCER HUTCHISON, AUSTIN JACKSON, TYLER KOBER, COLLIN KOVAL, MICHAEL KUZMINSKY, SCOTT MCCAUGHAN, DARREN MCCLAIN, REGGIE MCCLAIN, REGGIE MCIVER, ANTHONY MCKAY, DAVID MEDINA, JEFFESON MILLS, WYATT MIRANDA, ARIEL MOYERS, STEVEN NEWSOME, LJAY	1-0 0-1 0-0 1-0 1-5 1-1 0-0 3-0 3-4 0-1 1-1 0-3 0-0 6-10 6-11 5-3 6-0 1-0	4.76 20.25 2.25 6.04 6.27 4.50 4.15 10.80 0.96 3.47 9.00 4.73 3.55 2.70 3.05 5.01 4.62 3.52 3.52 3.191 1.80	12 1 1 17 34 3 4 1 16 6 26 1 11 24 2 25 24 19 6 3 3 5 1	0 1 0 0 10 3 0 0 0 9 1 0 0 0 25 23 0 0 0	0 0 0 0 0 0 0 0 0 0 0 0 0 0 0 0 0 0 0	0 0 0 0 0 0 0 0 0 0 0 0 0 0 0 0 0 0 0	1 0 0 0 1 0 0 0 1 0 0 0 2 2 0 0 0 0 1 1 1 0 0 0 1 1 1 0 0 0 1	17.0 2.2 4.0 25.1 14.0 4.1 1.2 9.1 83.0 4.0 13.1 38.0 3.1 138.2 133.0 25.1 7.2 72.1 42.1 5.0	18 7 2 31 125 14 5 1 3 74 7 12 48 2 152 160 33 11 63 29 7	10 6 1 17 70 8 2 2 1 36 4 8 21 1 61 89 16 4 38 38 12 5	9 6 1 17 65 7 2 2 1 32 4 7 15 1 47 74 13 3 3 3 9 1	1 0 0 3 12 2 0 0 0 5 0 1 1 0 6 16 4 0	2 1 1 1 4 17 0 0 1 1 3 0 1 1 3 0 0 1 1 1 1 0 0 0 0 0	15 54 10 21 1 2 2 3 10 11 23 89 6 12 2 2 7 2 2 6 14 25 89 3 0 0 3 18 12 32 5 28 1 12 2 30 121 28 108 5 28 1 14 34 66 9 49 2 5	0 3 3 0 0 0 0 0 0 0 0 0 0 0 0 0 0 0 0 0
* * * *	ELLINGSON, DAVID ESPINAL, ERIK ESPINAL, ERIK ESPINO, ELIAS FRANKS, AJ GARCIA, DANNY GOUDEAU, ASHTON HABERER, JAKE HERNANDEZ, CARLOS HERRMANN, SPENCER HUTCHISON, AUSTIN JACKSON, TYLER KOBER, COLLIN KOVAL, MICHAEL KUZMINSKY, SCOTT MCCAUGHAN, DARREN MCCLAIN, REGGIE MCIVER, ANTHONY MCKAY, DAVID MEDINA, JEFFESON MILLS, WYATT MIRANDA, ARIEL MOYERS, STEVEN	1-0 0-1 0-0 1-0 1-5 1-1 0-0 3-0 3-4 0-1 1-1 0-3 0-0 6-10 6-11 5-3 6-0 1-0 0-0 6-10	4.76 20.25 2.25 6.04 6.27 4.50 0.96 3.47 9.00 4.73 3.55 2.70 3.05 5.01 4.62 3.73 1.91 1.80 0.00 4.87	12 1 17 34 3 4 1 6 26 1 1 11 24 2 2 25 24 19 6 39 35 1 1 1 2 1	0 1 0 0 10 3 0 0 0 9 1 0 0 0 25 23 0 0 0 0 0 0 0 0 0 0 0 0 0 0 0 0 0 0	0 0 0 0 0 0 0 0 0 0 0 0 0 0 0 0 0 0 0	0 0 0 0 0 0 0 0 0 0 0 0 0 0 0 0 0 0 0	1 0 0 0 1 0 0 0 0 1 0 0 0 0 2 2 2 0 0 0 1 1 1 0 0 0 0	17.0 2.2 4.0 25.1 93.1 14.0 4.1 1.2 9.1 83.0 4.0 13.1 138.2 133.0 25.1 7.2 72.1 42.1 5.0 0.1 138.2	18 7 2 31 125 14 5 1 3 74 7 12 48 2 152 160 33 11 63 29 7 0 169	10 6 1 17 70 8 2 2 2 1 36 4 8 21 1 1 61 4 38 12 5 0 7 9	9 6 1 17 65 7 2 2 1 32 4 7 15 1 47 74 13 3 30 9 1 0 75	1 0 0 3 3 12 2 0 0 0 5 0 1 1 1 0 6 6 4 0 0 1 1 1 0 0 24	2 1 1 1 4 17 0 0 1 1 3 0 0 1 1 1 3 0 0 6 2 0 0 0 0 0 0 0 0 0 0 0 0 0 0 0 0	15 54 10 21 1 2 2 2 3 10 11 23 89 6 12 2 7 2 2 6 6 14 25 89 3 0 0 3 18 12 32 5 2 30 121 28 108 5 28 1 14 34 66 9 9 9 9 9 10 13 123	0 3 3 0 0 0 0 0 0 0 0 0 0 0 0 0 0 0 0 0
* * * * * *	ELLINGSON, DAVID ESPINAL, ERIK ESPINAL, ERIK ESPINO, ELIAS FRANKS, AJ GARCIA, DANNY GOUDEAU, ASHTON HABERER, JAKE HERNANDEZ, CARLOS HERRMANN, SPENCER HUTCHISON, AUSTIN JACKSON, TYLER KOBER, COLLIN KOVAL, MICHAEL KUZMINSKY, SCOTT MCCAUGHAN, DARREN MCCLAIN, REGGIE MCIVER, ANTHONY MCKAY, DAVID MEDINA, JEFFESON MILLS, WYATT MIRANDA, ARIEL MOYERS, STEVEN NEWSOME, LJAY ONYSHKO, BENJAMIN	1-0 0-1 0-0 1-0 1-5 1-1 0-0 3-0 3-4 0-1 1-1 0-3 0-0 6-10 6-11 0-5 1-1 5-3 6-0 1-0 0-0	4.76 20.25 2.25 6.04 6.27 4.50 4.15 10.80 0.96 3.47 9.00 4.73 3.55 2.70 3.05 5.01 4.62 3.52 3.73 1.91 1.80 0.00 4.87 0.00	12 1 1 17 34 3 4 1 6 6 26 1 11 24 2 2 5 24 19 6 3 3 5 1 1 1 2 6 1 1 1 1 1 1 1 1 1 1 1 1 1 1 1	0 1 1 0 0 0 1 0 0 0 0 0 0 0 0 0 0 0 0 0	0 0 0 0 0 0 0 0 0 0 0 0 0 0 0 0 0 0 0	0 0 0 0 0 0 0 0 0 0 0 0 0 0 0 0 0 0 0	1 0 0 0 1 0 0 0 0 0 1 0 0 0 0 2 2 0 0 0 0	17.0 2.2 4.0 4.0 25.1 93.1 14.0 6.1 14.1 1.2 9.1 83.0 4.1 13.1 138.2 25.1 72.1 42.1 5.0 0.1 0.1 138.2 2.0 3.0 5.0 5.0	18 7 2 2 31 125 14 5 5 1 3 3 74 4 8 2 2 152 160 33 31 1 163 229 7 0 169 2 4 4 4	10 6 1 17 70 8 2 2 2 1 36 4 89 16 1 89 16 4 38 12 5 0 0 0 0 0 0 0 0 0 0 0 0 0 0 0 0 0 0	9 6 1 17 65 7 2 2 1 32 4 7 7 15 1 47 74 13 3 3 3 0 9 1 0 0 9 1 0 0 9 1 0 0 9 1 0 0 0 9 1 0 0 0 0	1 0 0 0 3 12 2 0 0 0 0 5 0 1 1 0 0 6 6 6 4 0 0 1 1 1 0 0 0 24 0	2 1 1 1 4 17 0 0 1 1 3 0 0 1 1 1 3 0 0 0 1 1 1 0 0 0 0	15 54 10 21 1 2 2 3 10 11 10 11 23 89 6 12 2 7 2 2 6 14 25 89 3 0 0 12 25 89 3 10 12 28 108 5 28 1 14 34 66 9 49 2 5 1 0 0 2 1 3 3 13 13 3 1	0 3 3 0 0 0 0 0 0 0 0 0 0 0 0 0 0 0 0 0
* * * * * * * * * * * * * * * * * * * *	ELLINGSON, DAVID ESPINAL, ERIK ESPINAL, ERIK ESPINO, ELIAS FRANKS, AJ GARCIA, DANNY GOUDEAU, ASHTON HABERER, JAKE HERNANDEZ, CARLOS HERRMANN, SPENCER HUTCHISON, AUSTIN JACKSON, TYLER KOBER, COLLIN KOVAL, MICHAEL KUZMINSKY, SCOTT MCCAUGHAN, DARREN MCCLAIN, REGGIE MCIVER, ANTHONY MCKAY, DAVID MILLS, WYATT MIRANDA, JEFFESON MILLS, WYATT MIRANDA, ARIEL MOYERS, STEVEN NEWSOME, LJAY ONYSHKO, BENJAMIN RAMIREZ, ERASMO RAZO, ORLANDO RICHY, JOHN	1-0 0-1 1-0 1-0 1-5 1-1 0-0 0-0 3-0 6-10 6-11 0-5 1-1 5-3 6-10 0-0 0-0 0-0 0-0 0-0 0-0 0-0 0-0 0-0	4.76 20.25 2.25 6.04 6.27 4.50 0.96 4.15 10.80 0.96 4.73 3.05 2.70 3.05 3.13 1.80 0.00 4.82 3.73 1.80 0.00 3.00 3.00 3.00 3.00 4.66 6.66	12 1 1 17 34 3 4 1 1 24 2 25 5 1 1 1 1 26 1 1 1 26 1 1 1 7 7	0 1 1 0 0 0 1 0 0 0 0 0 0 0 0 0 0 0 0 0	0 0 0 0 0 0 0 0 0 0 0 0 0 0 0 0 0 0 0	0 0 0 0 0 0 0 0 0 0 0 0 0 0 0 0 0 0 0	1 0 0 0 0 1 1 0 0 0 0 0 0 0 0 0 0 0 0 0	17.0 2.2 2.0 4.1 93.1 14.0 1.2 9.1 83.0 4.1 1.2 9.1 138.0 25.1 7.2 72.1 42.1 5.0 0.1 138.2 2.0 3.0 2.0 2.0 2.0 2.0 2.0 2.0 2.0 2.0 2.0 2	18 7 2 2 31 125 14 5 1 3 74 7 7 12 4 88 2 1502 1600 33 311 63 29 9 2 4 4 4 25	10 6 1 17 70 8 2 2 1 1 36 4 8 8 21 1 1 1 6 1 89 16 4 4 8 12 5 0 7 9 0 0 1 1 1 0 0 1 1 1 0 1 0 1 0 1 0 1 0	9 6 1 17 65 7 2 2 1 1 32 4 4 7 74 13 3 30 9 1 1 0 75 0 1 3 3 17	1 0 0 0 3 3 12 2 2 0 0 0 5 5 0 0 1 1 1 0 0 6 6 16 4 0 0 1 1 1 0 0 0 24 0 0 0 0 4	2 1 1 1 4 17 0 0 1 1 1 3 0 0 1 1 1 1 0 0 0 0 0 0 0 0	15 54 10 21 1 2 2 3 10 11 23 89 6 12 2 7 7 2 2 2 6 14 25 89 3 0 121 22 8 108 5 28 30 121 28 108 5 28 1 144 34 66 9 49 2 5 89 1 1 23 2 1 3 3 12 3 2 1 3 3 2 2 1 3	0 3 3 0 0 0 0 0 0 0 0 0 0 0 0 0 0 0 0 0
* * * * * * *	ELLINGSON, DAVID ESPINAL, ERIK ESPINAL, ERIK ESPINO, ELIAS FRANKS, AJ GARCIA, DANNY GOUDEAU, ASHTON HABERER, JAKE HERNANDEZ, CARLOS HERRMANN, SPENCER HUTCHISON, AUSTIN JACKSON, TYLER KOBER, COLLIN KOUL, MICHAEL KUZMINSKY, SCOTT MCCAUGHAN, DARREN MCCLAIN, REGGIE MCIVER, ANTHONY MCKAY, DAVID MEDINA, JEFFESON MILLS, WYATT MIRANDA, ARIEL MOYERS, STEVEN NEWSOME, LJAY ONYSHKO, BENJAMIN RAMIREZ, FRASMO RAZO, ORLANDO RICHY, JOHN ROBERS, COLIN	1-0 0-1 1-0 1-0 1-5 1-1 0-0 0-0 3-0 0-1 1-1 1-1 0-3 6-10 0-0 0-0 0-0 0-0 0-0 0-0 0-0 0-0 0-1 0-0 0-0	4,76 20.25 6.04 6.27 4.15 10.80 3.47 9.00 3.47 9.00 3.55 2.70 3.55 2.70 3.55 1.91 1.80 0.00 4.87 0.00 5.40 6.65 5.59	12 1 1 17 34 3 4 1 16 26 1 11 24 2 25 24 19 6 39 35 1 1 1 1 1 7 7 2 6	0 1 1 0 0 0 0 0 0 0 0 0 0 0 0 0 0 0 0 0	0 0 0 0 0 0 0 0 0 0 0 0 0 0 0 0 0 0 0	0 0 0 0 0 0 0 0 0 0 0 0 0 0 0 0 0 0 0	1 0 0 0 0 0 1 1 0 0 0 0 0 0 0 0 0 0 0 0	17.0 2.2 4.0 25.1 93.1 14.0 4.0 13.1 138.2 133.0 0.1 138.2 25.1 7.2 72.1 42.1 15.0 0.1 138.2 2.0 23.0 25.0 23.0 67.2	18 7 2 31 1125 14 5 114 5 13 37 74 7 7 12 2 48 2 2 160 33 31 11 63 29 7 0 0 169 2 4 4 4 4 4 4 4 4 4 4 4 4 4 4 4 4 4 4	10 6 1 17 70 8 2 2 1 36 4 8 8 21 1 1 61 89 16 4 38 12 5 0 7 9 0 1 1 3 1 1 1 3 1 1 1 1 1 1 1 1 1 1 1 1	9 6 1 17 655 7 2 2 2 1 32 4 7 7 15 1 47 7 74 13 3 30 9 1 0 7 5 0 0 1 3 3 17 42	1 0 0 3 3 12 2 2 0 0 0 5 5 0 0 1 1 1 0 0 6 6 16 4 0 0 0 2 4 0 0 0 0 4 6 6	2 1 1 4 17 0 0 1 1 3 0 0 1 1 1 1 0 0 0 0 0 0 0 0 0	15 54 10 21 1 2 2 2 3 10 11 23 89 6 12 2 2 7 2 2 2 6 14 25 89 3 0 121 28 108 5 28 11 14 34 66 9 49 2 5 1 1 0 0 2 1 1 3 3 3 2 1 1 123 0 2 2 1 2 5 1 1 14 3 4 66 9 49 2 5 7 1 1 0 6 1 1 1 1 1 1 1 1 1 1 1 1 1 1 1 1 1 1 1	0 3 3 0 0 0 0 0 0 0 0 0 0 0 0 0 0 0 0 0
* * * * * *	ELLINGSON, DAVID ESPINAL, ERIK ESPINAL, ERIK ESPINO, ELIAS FRANKS, AJ GARCIA, DANNY GOUDEAU, ASHTON HABERER, JAKE HERNANDEZ, CARLOS HERRMANN, SPENCER HUTCHISON, AUSTIN JACKSON, TYLER KOBER, COLLIN KOVAL, MICHAEL KUZMINSKY, SCOTT MCCAUGHAN, DARREN MCCLAIN, REGGIE MCIVER, ANTHONY MCKAY, DAVID MEDINA, JEFFESON MILLS, WYATT MIRANDA, ARIEL MOYERS, STEVEN NEWSOME, LJAY ONYSHKO, BENJAMIN RAMIREZ, ERASMO RAZO, ORLANDO RICHY, JOHN RODGERS, COLIN SALTER, J.T.	1-0 0-1 1-0 1-0 1-0 1-1 1-1 0-0 0-0 0-1 0-3 3-4 0-1 1-1 1-1 0-3 0-0 6-10 0-0 0-0 0-0 0-0 0-0 0-0 0-0 0-0 1-0 1	4,76 20.25 6.04 4.50 4.15 10.96 3.47 3.05 5.01 1.80 0.00 3.00 3.00 5.01 1.80 0.00 6.65 5.59	12 1 1 17 34 3 4 4 1 1 6 2 6 2 6 1 1 1 1 1 2 4 4 1 9 6 9 3 9 3 5 1 1 1 1 1 1 1 1 1 1 1 1 1 1 1 1 1 1	0 1 1 0 0 0 1 0 0 0 0 0 0 0 0 0 0 0 0 0	0 0 0 0 0 0 0 0 0 0 0 0 0 0 0 0 0 0 0		1 0 0 0 0 1 1 0 0 0 0 0 0 0 0 0 0 0 0 0	17.0 2.2 4.0 4.0 25.1 93.1 14.0 4.1 1.2 9.1 83.0 4.0 13.1 13.0 25.1 7.2 72.1 72.1 72.1 5.0 0.1 138.2 2.0 3.0 67.2 4.0 4.0 4.0 4.0 4.0 4.0 4.0 4.0 4.0 4.0	18 7 2 31 125 14 5 1 1 3 3 74 7 7 12 2 152 2 152 2 160 3 3 3 3 11 163 2 9 7 0 169 169 17 189 189 189 189 189 189 189 189 189 189	10 6 1 17 70 8 2 2 1 36 4 4 8 8 21 1 61 89 9 16 6 4 38 12 5 0 0 7 9 0 0 1 1 3 1 3 1 1 3 1 1 3 1 1 3 1 1 1 1	9 6 1 17 655 7 2 2 2 1 1 322 4 4 7 7 15 1 47 74 13 3 30 9 1 0 0 75 0 1 3 3 17 42 0	1 0 0 0 3 3 12 2 2 0 0 0 5 5 0 0 1 1 1 0 0 6 4 0 0 0 4 6 6 0	2 1 1 4 17 0 0 1 1 3 0 0 1 1 1 1 0 0 0 0 0 0 0 0 0	15 54 10 21 1 2 2 3 10 11 23 89 6 12 2 7 2 2 6 14 25 89 3 0 0 12 32 5 28 108 5 28 1 14 34 66 9 49 2 5 89 9 49 2 13 123 1 13 13 1 23 1 13 12 1 1 1 1 1 1 1 1 1 1 1 1 1 1 1 1 1 1	0 3 3 0 0 0 0 0 0 0 0 0 0 0 0 0 0 0 0 0
* * * * * *	ELLINGSON, DAVID ESPINAL, ERIK ESPINAL, ERIK ESPINO, ELIAS FRANKS, AJ GARCIA, DANNY GOUDEAU, ASHTON HABERER, JAKE HERNANDEZ, CARLOS HERRMANN, SPENCER HUTCHISON, AUSTIN JACKSON, TYLER KOBER, COLLIN KOVAL, MICHAEL KUZMINSKY, SCOTT MCCAUGHAN, DARREN MCCIAIN, REGGIE MCIVER, ANTHONY MCKAY, DAVID MILLS, WYATT MIRANDA, ARIEL MOYERS, STEVEN NEWSOME, LJAY ONYSHKO, BENJAMIN RAMIREZ, ERASMO RAZO, ORLANDO RICHY, JOHN RODERS, COLIN SALITER, J.T. SALITER, J.T. SALITER, J.T. SANTA, KEVIN	1-0 0-1 1-0 1-0 1-5 1-1 0-0 0-0 3-4 0-1 1-1 0-3 3-0 0-0 6-10 6-11 0-5 5-3 6-0 0-0 0-0 0-0 0-0 0-0 0-0 0-0 0-0 0-0	4,76 20.25 6.04 6.27 4.15 10.80 3.47 9.00 3.47 9.00 3.55 5.01 4.62 3.73 1.91 1.80 0.00 3.00 5.40 6.65 5.59 0.00	12 1 1 17 34 3 4 4 1 1 6 6 26 1 1 1 24 2 2 25 2 4 1 1 1 2 6 6 3 9 3 5 1 1 1 7 7 1 1 1 1 1 1 1 1 1 1 1 1 1 1	0 1 1 0 0 0 1 1 0 0 0 0 0 0 0 0 0 0 0 0	0 0 0 0 0 0 0 0 0 0 0 0 0 0 0 0 0 0 0		1 0 0 0 0 0 1 0 0 0 0 0 0 0 0 0 0 0 0 0	17.0 2.2 4.0 25.1 93.1 14.0 4.1 1.2 9.1 183.0 4.0 13.1 138.2 25.1 7.2 172.1 45.0 0.1 13.0 23.0 67.2 4.0 0.1	18 7 2 31 1125 14 5 114 5 14 7 7 12 48 8 29 9 7 0 0 0	10 6 1 17 70 8 2 2 2 1 1 6 1 6 4 8 8 9 16 4 3 8 8 9 10 10 10 10 10 10 10 10 10 10 10 10 10	9 6 1 17 65 7 2 2 2 1 32 4 4 7 7 15 1 1 47 7 4 13 3 30 9 1 1 0 0 7 5 0 0 1 3 1 7 4 2 0 0	1 0 0 3 3 12 2 2 0 0 0 5 5 0 1 1 1 1 0 0 6 6 16 4 0 0 0 0 4 6 6 0 0 0	2 1 1 4 17 0 0 1 1 1 3 0 0 1 1 1 1 0 0 0 0 0 0 0 0	15 54 10 21 1 2 2 2 3 10 11 23 89 6 12 2 7 7 2 2 2 6 14 25 89 3 0 121 28 108 5 28 30 121 28 108 5 28 1 14 34 66 9 49 2 5 5 1 0 0 13 123 0 13 123 0 13 123 0 13 123 0 14 14 0 15 16 67	0 3 3 0 0 0 0 0 0 0 0 0 0 0 0 0 0 0 0 0
* * * * * * *	ELLINGSON, DAVID ESPINAL, ERIK ESPINAL, ERIK ESPINO, ELIAS FRANKS, AJ GARCIA, DANNY GOUDEAU, ASHTON HABERER, JAKE HERNANDEZ, CARLOS HERRMANN, SPENCER HUTCHISON, AUSTIN JACKSON, TYLER KOBER, COLLIN KOVAL, MICHAEL KUZMINSKY, SCOTT MCCAUGHAN, DARREN MCCLAIN, REGGIE MCIVER, ANTHONY MCKAY, DAVID MEDINA, JEFFESON MILLS, WYATT MIRANDA, ARIEL MOYERS, STEVEN NEWSOME, LJAY ONYSHKO, BENJAMIN RAMIREZ, ERASMO RAZO, ORLANDO RICHY, JOHN RODGERS, COLIN SALTER, J.T. SANTA, KEVIN SCOTT, RYAN	1-0 0-1 1-0 1-0 1-0 1-1 0-0 0-0 0-1 0-3 3-4 0-1 1-1 0-3 6-10 0-0 0-1 0-0 0-0 0-1 0-1 0-1 0-0 0-0	4,76 20.25 6.04 6.27 6.04 4.50 4.15 0.96 3.47 3.05 5.70 3.05 5.71 1.80 0.00 4.87 0.00 5.40 6.65 5.59 0.00 0.00	12 1 1 17 34 3 4 4 1 1 1 1 1 1 2 4 2 2 5 2 4 4 1 9 6 1 1 1 1 1 1 1 1 1 1 1 1 1 1 1 1 1	0 1 1 0 0 0 0 0 0 0 0 0 0 0 0 0 0 0 0 0	0 0 0 0 0 0 0 0 0 0 0 0 0 0 0 0 0 0 0		1 0 0 0 0 1 1 0 0 0 0 0 0 0 0 0 0 0 0 0	17.0 2.2 2.0 4.0 25.1 14.0 25.1 14.0 14.1 1.2 2.0 1.3 3.0 25.1 138.2 2.0 3.0 3.0 25.0 23.0 26.2 4.0 0.1 1.0 1.0 1.0 1.0 1.0 1.0 1.0 1.0 1	18 7 2 31 14 5 1 1 3 7 4 7 1 2 1 5 1 1 1 6 3 3 3 1 1 1 6 3 3 1 1 1 6 1 1 1 1	10 6 1 17 70 8 2 2 1 1 36 4 4 8 8 11 1 6 1 8 9 1 6 1 7 9 0 0 0 1 1 3 1 1 3 1 1 3 1 1 1 1 1 1 1 1	9 6 1 177 655 7 2 2 2 1 322 4 4 7 7 155 1 1 0 0 755 0 0 1 3 3 177 42 0 0 0 1	1 0 0 0 3 3 12 2 2 0 0 0 5 5 0 0 1 1 1 0 0 6 4 0 0 0 4 6 6 0	2 1 1 4 17 0 0 1 1 1 3 0 0 1 1 1 1 0 0 0 0 0 0 0 0	15 54 10 21 1 2 2 3 89 6 12 2 7 2 2 2 6 6 14 25 89 3 0 0 121 25 89 3 3 10 11 28 108 5 28 1 14 34 66 9 2 5 1 0 0 13 123 0 121 1 3 3 1 3 12 1 3 2 1 1 3 2 1 1 3 2 1 1 3 2 1 1 4 0 0 0 0	0 3 3 0 0 0 0 0 0 0 0 0 0 0 0 0 0 0 0 0
* * * * * * *	ELLINGSON, DAVID ESPINAL, ERIK ESPINAL, ERIK ESPINO, ELIAS FRANKS, AJ GARCIA, DANNY GOUDEAU, ASHTON HABERER, JAKE HERNANDEZ, CARLOS HERRMANN, SPENCER HUTCHISON, AUSTIN JACKSON, TYLER KOBER, COLLIN KOVAL, MICHAEL KUZMINSKY, SCOTT MCCAUGHAN, DARREN MCCIAIN, REGGIE MCIVER, ANTHONY MCKAY, DAVID MILLS, WYATT MIRANDA, ARIEL MOYERS, STEVEN NEWSOME, LJAY ONYSHKO, BENJAMIN RAMIREZ, ERASMO RAZO, ORLANDO RICHY, JOHN RODERS, COLIN SALITER, J.T. SALITER, J.T. SALITER, J.T. SANTA, KEVIN	1-0 0-1 1-0 1-0 1-5 1-1 0-0 0-0 3-4 0-1 1-1 0-3 3-0 0-0 6-10 6-11 0-5 5-3 6-0 0-0 0-0 0-0 0-0 0-0 0-0 0-0 0-0 0-0	4,76 20.25 6.04 6.27 4.15 10.80 3.47 9.00 3.47 9.00 3.55 5.01 4.62 3.73 1.91 1.80 0.00 3.00 5.40 6.65 5.59 0.00	12 1 1 17 34 3 4 4 1 1 6 6 26 1 1 1 24 2 2 25 2 4 1 1 1 2 6 6 3 9 3 5 1 1 1 7 7 1 1 1 1 1 1 1 1 1 1 1 1 1 1	0 1 1 0 0 0 1 1 0 0 0 0 0 0 0 0 0 0 0 0	0 0 0 0 0 0 0 0 0 0 0 0 0 0 0 0 0 0 0		1 0 0 0 0 0 1 0 0 0 0 0 0 0 0 0 0 0 0 0	17.0 2.2 4.0 25.1 93.1 14.0 4.1 1.2 9.1 183.0 4.0 13.1 138.2 25.1 7.2 172.1 45.0 0.1 13.0 23.0 67.2 4.0 0.1	18 7 2 31 1125 14 5 114 5 14 7 7 12 48 8 29 9 7 0 0 0	10 6 1 17 70 8 2 2 2 1 1 6 1 6 4 8 8 9 16 4 3 8 8 9 10 10 10 10 10 10 10 10 10 10 10 10 10	9 6 1 17 65 7 2 2 2 1 32 4 4 7 7 15 1 1 47 7 4 13 3 30 9 1 1 0 0 7 5 0 0 1 3 1 7 4 2 0 0	1 0 0 3 3 12 2 2 0 0 0 0 5 0 0 1 1 1 0 0 0 0 0 4 6 0 0 0 0 0 0 0 0 0 0 0 0 0	2 1 1 4 17 0 0 1 1 1 3 0 0 1 1 1 1 0 0 0 0 0 0 0 0	15 54 10 21 1 2 2 2 3 10 11 23 89 6 12 2 7 7 2 2 2 6 14 25 89 3 0 121 28 108 5 28 30 121 28 108 5 28 1 14 34 66 9 49 2 5 5 1 0 0 13 123 0 13 123 0 13 123 0 13 123 0 14 14 0 15 16 67	0 3 3 0 0 0 0 0 0 0 0 0 0 0 0 0 0 0 0 0
* * * * * * *	ELLINGSON, DAVID ESPINAL, ERIK ESPINAL, ERIK ESPINO, ELIAS FRANKS, AJ GARCIA, DANNY GOUDEAU, ASHTON HABERER, JAKE HERNANDEZ, CARLOS HERRMANN, SPENCER HUTCHISON, AUSTIN JACKSON, TYLER KOBER, COLLIN KOVAL, MICHAEL KUZMINSKY, SCOTT MCCAUGHAN, DARREN MCCLAIN, REGGIE MCVIER, ANTHONY MCKAY, DAVID MEDINA, JEFFESON MILLS, WYATT MIRANDA, ARIEL MOYERS, STEVEN NEWSOME, LJAY ONYSHKO, BENJAMIN RAMIREZ, ERASMO RAZO, ORLANDO RICHY, JOHN RODGERS, COLIN SALTER, J.T. SANTA, KEVIN SCOTT, RYAN WELLS, NICK WILCOX, KYLE ZAVOLAS, NOAH	1-0 0-1 1-0 1-0 1-1 1-1 0-0 0-0 3-0 3-4 0-0 6-10 1-1 5-3 0-0 0-0 0-1 0-0 0-0 0-1 0-0 0-0 0-1 0-0 0-0	4,76 20.25 6.04 6.27 6.04 4.50 4.15 0.96 3.47 3.05 5.01 1.80 0.00 3.47 0.00 5.40 6.65 5.59 0.00 0.00 5.45 1.00	12 1 1 1 1 1 1 1 1 1 1 1 1 1 1 1 1 1 1	0 0 1 0 0 0 0 0 0 0 0 0 0 0 0 0 0 0 0 0			1 0 0 0 0 1 1 0 0 0 0 0 0 0 0 0 0 0 0 0	17.0 2.2 4.0 4.2 5.1 1.3 1.3 1.3 1.3 1.3 1.3 1.3 1.3 1.3 1	18 7 2 311 1255 114 5 5 1133 747 7 122 488 2 2 1502 1693 2 2 4 4 4 225 788 0 0 0 0 2 2 788 6 2	10 6 1 17 7 70 8 2 2 1 1 36 4 4 8 8 21 1 1 61 1 89 9 0 0 1 1 3 3 1 9 0 0 0 0 0 0 0 0 0 0 0 0 0 0 0 0 0 0	9 6 1 17 65 7 2 2 1 1 32 4 4 7 7 15 1 1 47 7 74 13 3 30 9 1 1 0 75 0 0 1 1 3 7 42 0 0 0 1 40 7 0	1 0 0 3 3 12 2 2 0 0 0 0 5 5 0 1 1 1 0 0 6 6 16 4 0 0 0 0 4 6 6 0 0 0 4 4 2 2 0	2 1 1 4 17 0 0 1 1 1 3 0 0 1 1 1 1 0 0 0 0 0 0 0 0	15 54 10 21 1 22 2 3 10 11 23 89 6 12 2 7 2 2 6 14 25 89 3 0 0 3 18 12 32 5 28 108 5 28 1 14 34 66 9 49 2 5 28 1 10 3 12 2 12 1 3 3 3 12 2 12 1 7 2 6 6 7 1 0 0 0 2 9 61 6 5 2	0 3 3 0 0 0 0 0 0 0 0 0 0 0 0 0 0 0 0 0
* * * * * * * *	ELLINGSON, DAVID ESPINAL, ERIK ESPINAL, ERIK ESPINO, ELIAS FRANKS, AJ GARCIA, DANNY GOUDEAU, ASHTON HABERER, JAKE HERNANDEZ, CARLOS HERRMANN, SPENCER HUTCHISON, AUSTIN JACKSON, TYLER KOBER, COLLIN KOVAL, MICHAEL KUZMINSKY, SCOTT MCCAUGHAN, DARREN MCCLAIN, REGGIE MCVIER, ANTHONY MCKAY, DAVID MEDINA, JEFFESON MILLS, WYATT MIRANDA, ARIEL MOYERS, STEVEN NEWSOME, LJAY ONYSHKO, BENJAMIN RAMIREZ, ERASMO RAZO, ORLANDO RICHY, JOHN RODGERS, COLIN SALTER, J.T. SANTA, KEVIN SCOTT, RYAN WELLS, NICK WILCOX, KYLE ZAVOLAS, NOAH	1-0 0-1 1-0 1-0 1-0 1-5 1-1 1-1 0-0 0-0 3-4 0-0 6-10 0-5 1-1 1-1 5-3 6-0 1-0 0-0 6-10 0-0 0-1 0-0 0-1 0-0 0-0 0-1 0-0 0-0	4,76 20.25 6.04 4.15 6.27 4.50 0.96 6.27 4.50 0.96 3.47 7 3.05 5.01 1.80 0.00 0.80 5.40 0.80 5.40 0.90 9.00 9.00 9.00 9.10 1.80	12 1 1 17 34 4 1 1 6 6 26 1 1 1 24 2 2 2 5 24 4 1 9 6 3 9 3 5 1 1 1 1 7 2 6 1 1 1 1 7 2 1 1 1 1 1 1 1 1 1 1 1 1 1 1	0 0 1 0 0 0 0 0 0 0 0 0 0 0 0 0 0 0 0 0	0 0 0 0 0 0 0 0 0 0 0 0 0 0 0 0 0 0 0		1 0 0 0 0 1 1 0 0 0 0 0 0 0 0 0 0 0 0 0	17.0 2.2 4 4 4.1 1.2 2 9.1 93.1 1 1.2 2 9.1 93.1 1 1.2 2 9.1 93.0 4.0 1 13.8 2 133.0 25.1 1 5.0 0.1 1 2.0 3.0 67.2 4.0 0.1 1.0 66.0 64.2	18 7 2 31 125 14 5 1 1 3 3 74 7 7 12 48 8 2 2 150 2 160 3 3 3 11 163 6 3 2 9 7 0 0 0 0 0 0 0 0 0 0 0 0 0 0 0 0 0 0	10 6 1 17 70 8 2 2 2 1 36 4 4 8 89 16 1 4 38 12 5 0 0 7 9 0 1 1 3 1 9 0 0 0 1 1 1 1 1 1 1 1 1 1 1 1 1 1 1	9 6 1 177 655 7 2 2 2 1 322 4 4 7 7 155 1 1 47 74 13 3 30 9 1 0 7 75 0 0 1 1 3 17 42 0 0 0 1 1 40 7	1 0 0 3 3 12 2 2 0 0 0 0 5 5 0 0 1 1 1 0 0 0 6 6 4 4 0 0 0 0 0 4 4 6 6 0 0 0 0	2 1 1 1 4 17 0 0 1 1 1 3 0 0 1 1 1 0 0 0 0 0 0 0 0 0	15 54 10 21 1 2 2 2 3 10 11 23 89 6 12 2 7 7 2 2 2 6 14 25 89 3 0 121 28 108 5 28 30 121 28 108 5 1 14 34 66 9 49 2 5 5 1 0 0 13 123 0 123 1 23 1 23 0 1 21 2 6 67 1 4 0 0 0 0 29 6 5	0 3 3 0 0 0 0 0 0 0 0 0 0 0 0 0 0 0 0 0

CLINTON LUMBERKINGS

						W-	L RECO	RD: 64	I-73									
	BATTERS	AVG	G	AB	R	Н	2B	3B	HR	RBI	BB	S0	SB	CS	OE	BP .	SLG	Е
	ADAMS, JOHNNY	.219	132	471	63	103	20	2	11	44	44	134	8	4	.28	38	.340	22
	ANDRADE, GREIFER	.221	39	140	13	31	6	0	3	20	1	48	0	1	.24	11	.329	1
	BOYD, LOUIS	.207	49	174	27	36	2	1	2	12	13	40	3	1	.28	30	.264	2
	CAMACHO, JUAN	.290	40	131	8	38	6	0	3	18	1	25	0	0	.30)4	.405	10
	COOKE, BILLY	.175	95	297	26	52	7	1	1	15	36	101	13	6	.29	90	.215	3
*	COSTELLO, RYAN	.266	101	346	48	92	24	2	16	70	51	82	2	4	.36	60	.486	11
	HELDER, EUGENE	.240		375	48	90	17	3	7	44	34	64	4	0	.30		.357	18
*	HOOVER, CONNOR	.208	23	72	3	15	1	Õ	0	4	8	22	1	2	.28	38	.222	2
*	LARSEN, JACK	.266		305	52	81	17	5	12	58	54	107	2	4	.38		.472	0
*	MCGOVERN, KEEGAN	.268		239	35	64	12	2	15	44	28	66	1	1	.35		.523	Õ
*	OJEDA, DIMAS	.272		382	50	104	24	ī	8	45	34	103	1	i	.33		.403	8
	PENA, ONIL	.209		177	15	37	8	1	2	15	19	60	0	0	.30		.299	4
#	ROSA, JOSEPH	.217		428	61	93	7	2	6	22	46	117	20	17	.29		.285	17
π	SANDERS, MATT	.259	6	27	4	7	ó	0	3	4	1	2	1	0	.28		.593	0
	SANDOVAL, ARIEL	.242	-	472	78	114	19	3	18	56	47	173	14	7	.31		.409	3
	SCOTT, RYAN	.242		107	13	22	5	1	0	9	19	36	14	1	.33		.271	1
*		.225		151	19	34	5	0	0	7	21	51	1	i	.32		.258	8
	SCOTT, ZACH	.202		104	7	21	6	0	1	13	7	23	1	0	.25		.288	2
*	SILVA, RAINIS	.202		120	7			1	0		10		0	0				4
_	THURMAN, NICK TEAM TOTAL	.208	139 4			25 059	6 192	25	108	13 513	474	48 1302	73	50	.28		.275 .360	130
_	TEAW TOTAL	.234	139 4	310	3// I	1059	192	20	100	313	4/4	1302	13	90	.3	14	.300	130
P	TCHERS	W-L	ERA	G	GS	CG	SHO	SV	IP	н	R	ER	HR	НВ	ВВ	S0	вк	WP
-	ADAMS, JOHNNY	0-0	0.00	2	0		00	0	1.1	0	0	0	0	0	0	0	0	0
	ANDERSON, GRANT	1-0	0.00	1	0	-	0	0	2.0	0	0	Ő	0	0	0	4	0	0
	BELL, RANDY	3-4	5.85	15	7		0	1	52.1	70	38	34	3	2	16	53	Ö	4
	BOCHES, SCOTT	2-5	3.39	26	10		0	2	82.1	86	37	31	3	5	17	79	Ö	9
	BOYD, LOUIS	0-0	0.00	1	0		0	0	1.0	1	0	0	0	0	.,	1	0	0
*	CASTELLANOS, CHRIS	3-0	4.02	9	0	-	0	0	15.2	13	7	7	0	0	8	12	2	0
	CHANDLER, CLAY	9-4	3.89	27	19		0	1	136.2	124	61	59	20	3	33	101	0	4
*	CLANCY, MATT	0-1	6.18	32	0		0	2	59.2	68	42	41	6	5	37	65	1	13
	DE LA CRUZ, ADONIS	3-4	4.71	34	0		0	1	57.1	54	37	30	3	5	19	75	0	5
	DELAPLANE, SAM	4-2	1.96	39	0	-	0	10	59.2	54	23	13	5	2		100	0	13
		2-1	2.92	8	0		0	10	12.1	8	4	4	0	0	6	13	0	0
	GERBER, DAVID	0-0	2.92	9	0		0	2	11.2	9	3	3	0	0	5	22	1	2
	GERBER, JOEY	6-4		29	0		0	0	54.1		28	22	2	1	28	58	0	4
	GORGAS, MARVIN		3.64		0		-	-		55		0	0	2			0	
	HUTCHISON, AUSTIN	1-0	0.00	5			0	0	11.2	5	0				3	12		1
	INMAN, RYNE	4-10	4.57	25	25		0	0	112.1	107	61	57	11	10		117	0	12
_	JACKSON, TYLER	1-3	6.07	13	6		0	0	43.0	57	37	29	9	3	11	37	0	2
*	JASKIE, OLIVER	4-8	6.60	18	16		0	0	76.1	92	62	56	. 7	4	49	77	0	12
*	KERR, RAYMOND	5-11	4.28	25	25		0	0	111.1	117	66	53	14	6		101	0	6
	KOBER, COLLIN	5-0	1.93	27	0		0	7	46.2	35	20	10	1	3	12	64	0	3
*	MOYERS, STEVEN	4-2	3.24	21	7		0	1	75.0	74	31	27	6	2	14	56	0	5
*	RAZO, ORLANDO	1-0	0.00	1	1		0	0	5.1	.4	. 1	0	0	0	0	6	0	1
1		3-3	2.45	9	9	-	0	0	44.0	41	12	12	1	2	15	54	0	1
	SWEET, DEVIN	0-0	9.00	2	0		0	0	3.0	5	3	3	1	0	0	1	0	1
*	WATSON, TYLER	0-0	12.00	2	0		0	0	3.0	6	4	4	1	0	1	4	0	0
*	WELLS, NICK	4-4	4.44	14	14		0	0	73.0	73	39	36	4	1	33	62	1	3
_	WILCOX, KYLE	4-4	2.50	32	0		0	7	54.0	33	16	15	2	3	26	89	1_	10
	TEAM TOTAL	69-70	4.08	139	139	1	9	35	1205.0	1191	632	546	99	59	442 1	263	6	111

	SEASON	LEADERS BY POSITION	ON
POS.	BATTING AVERAGE	HOME RUNS	RBI
С	Wilson, .295, 2002	Zunino, 25, 2017	Wilson, 83, 1996
1B	Davis, .317, 1988	Sexson, 39, 2005	Sexson, 121, 2005
2B	Boone, .333, 2001	Canó, 38, 2016	Boone, 138, 2001
3B	E. Martinez, .335, 1992	Seager, 30, 2016	Presley, 107, 1986
SS	Rodriguez, .358, 1996	Rodriguez, 42, 1998 & 99	Rodriguez, 132, 2000
LF	Paciorek, .331, 1981	lbañez, 33, 2006	lbañez, 123, 2006
CF	Ichiro, .351, 2007	Griffey Jr., 56, 1998	Griffey Jr., 145, 1998
RF	Ichiro, .373, 2004	Buhner, 40, 1995 & 97	Buhner, 128, 1996
DH	E. Martinez, .360, 1995	Nelson Cruz, 38, 2017	E. Martinez, 143, 2000

EVERETT AQUASOX

						14/	DECOL	n. 20	20									
	BATTERS	AVG	G	AB	R	H	L RECOF 2B	าบ: งอ 3B	HR	RBI	ВВ	SO	SB	CS	OB	ξP.	SLG	Е
_	ANCHIA, JAKE	.228	15	57	6	13	3	0	2	8	3	16	0	0	.29		.386	2
*	CANO, ROBINSON	.455	3	11	3	5	i	0	2	6	Ĭ.	0	Ō	0	.50		.091	0
*	DIXON, TROY	.185	32	108	11	20	4	0	1	9	6	26	0	1	.22		.250	0
*	GARCIA, RYAN	.222	54	189	24	42	10	1	5	22	21	33	2	0	.30		.365	1
*	GLADFELTER, CASH	.182	19	55	7	10	3	ò	ő	4	11	16	0	ő	.33		.236	i
*	HONEYMAN, BOBBY	.346	58	228	32	79	12	4	3	29	12	24	4	3	.38		.474	7
*	HOOVER, CONNOR	.232	26	82	12	19	5	0	3	12	18	22	2	3	.36		.402	2
#	IZTURIS JR., CESAR	.500	1	4	0	2	1	0	0	2	0	0	0	0	.50		.750	0
#	KOPACH, CONNOR	.274	61	212	36	58	15	3	2	27	27	58	14	4	.36		.401	12
*	MCCONNELL. CHARLIE	.284	65	225	32	64	5	1	4	24	13	36	11	4	.32		.369	0
*	MCGOVERN, KEEGAN	.313	4	16	2	5	2	0	0	24	0	3	0	1	.35		.438	0
								0		11		47	1					
	MONTILLA, GEOANDRY	.215	35	121	19	26	8	-	3		8			2	.28		.355	5
	OGREN, RYNE	.250	55	188	26	47	9	1	3	31	23	43	5	1	.34		.356	5
	PENA, ONIL	.200	4	15	1	3	0	0	0	2	2	3	0	0	.33		.200	0
	PERKINS, CAMERON	.250	4	16	3	4	1	0	1	3	1	4	1	0	.33		.500	0
#	RALEIGH, CAL	.288	38	146	25	42	10	1	8	29	18	29	1	1	.36		.534	5
*	RAMIZ, RYAN	.241	47	166	24	40	5	2	2	13	32	47	4	3	.36		.331	0
*	RIVERA, JANSIEL	.217	49	143	16	31	5	0	5	21	19	57	3	3	.31		.357	0
	RODRIGUEZ, NICK	.256	57	195	34	50	10	0	7	24	12	46	2	1	.30		.415	9
*	ROSARIO, RONALD	.079	13	38	2	3	1	0	0	1	1	17	0	0	.10		.105	0
	SANDERS, MATT	.216	34	111	10	24	7	0	0	14	10	19	1	3	.27		.279	2
	SILVA, RAINIS	.286	2	7	1	2	2	0	0	0	0	0	0	0	.28		.571	0
	STOWERS, JOSH	.260	58	200	32	52	15	0	5	28	37	57	20	4	.38	30	.410	0
_	TEAM TOTAL	.253	76 2	2533	358	641	134	13	56	322	275	603	71	34	.33	31	.383	63
DI	ITCHERS	W-L	ERA	G	GS	CG	SHO	sv	IP	н	R	ER	HR	НВ	ВВ	SO	вк	WP
*	ALVAREZ, DARIO	0-0	0.00		0	0	0	0	1.0	0	0	0	0	0	0	2	0	0
	ANDERSON, GRANT	0-0	0.00		0	0	0	0	2.0	1	0	0	0	0	2	3	0	0
	ARIAS, DAYEISON	2-0	1.69		0	0	0	1	32.0	19	6	6	5	2	10	45	2	2
*		0-0	2.25		0	0	0	0	4.0	2	1	1	0	1	1	6	0	0
	BENITEZ, JORGE	0-0			0	0								- 1	- 1	o	U	
	BONILLA, FELIBERTO		6.75	- 1										0	4	0	0	4
	BROWN, CODY	0.4	C 44	0			0	0	1.1	1	1	1	0	0	1	2	0	1
	CADADALLO IUEVOCAL	2-4	6.44		4	0	0	0	29.1	38	24	21	3	2	11	20	0	2
	CARABALLO, JHEYSON	4-5	5.12	14	4 14	0	0	0	29.1 63.1	38 69	24 40	21 36	3	2	11 25	20 48	0	2 8
	ELLINGSON, DAVID	4-5 2-0	5.12 2.19	14 7	4 14 0	0 0	0 0	0 0 1	29.1 63.1 12.1	38 69 9	24 40 3	21 36 3	3 6 0	2 8 0	11 25 4	20 48 13	0 1 0	2 8 1
	ELLINGSON, DAVID ESPINO, ELIAS	4-5 2-0 0-0	5.12 2.19 1.93	14 7 1	4 14 0 1	0 0 0 0	0 0 0 0	0 0 1 0	29.1 63.1 12.1 4.2	38 69 9 7	24 40 3 2	21 36 3 1	3 6 0 1	2 8 0 0	11 25 4 2	20 48 13 3	0 1 0 0	2 8 1 0
	ELLINGSON, DAVID ESPINO, ELIAS FORTUNATO, IVAN	4-5 2-0 0-0 4-3	5.12 2.19 1.93 3.83	14 7 1	4 14 0 1 3	0 0 0 0	0 0 0 0	0 0 1 0	29.1 63.1 12.1 4.2 51.2	38 69 9 7 50	24 40 3 2 30	21 36 3 1 22	3 6 0 1 6	2 8 0 0 10	11 25 4 2 19	20 48 13 3 45	0 1 0 0 0	2 8 1 0 6
	ELLINGSON, DAVID ESPINO, ELIAS FORTUNATO, IVAN FRANKS, AJ	4-5 2-0 0-0 4-3 0-0	5.12 2.19 1.93 3.83 0.00	14 7 1 14 3	4 14 0 1 3 0	0 0 0 0 0	0 0 0 0 0	0 0 1 0 0	29.1 63.1 12.1 4.2 51.2 3.1	38 69 9 7 50 3	24 40 3 2 30 1	21 36 3 1 22 0	3 6 0 1 6 0	2 8 0 0 10 0	11 25 4 2 19 2	20 48 13 3 45 1	0 1 0 0 0	2 8 1 0 6 0
	ELLINGSON, DAVID ESPINO, ELIAS FORTUNATO, IVAN FRANKS, AJ GERBER, JOEY	4-5 2-0 0-0 4-3 0-0 1-0	5.12 2.19 1.93 3.83 0.00 1.93	14 7 1 14 3 13	4 14 0 1 3 0	0 0 0 0 0	0 0 0 0 0	0 0 1 0 0 1 6	29.1 63.1 12.1 4.2 51.2 3.1 14.0	38 69 9 7 50 3 9	24 40 3 2 30 1 3	21 36 3 1 22 0 3	3 6 0 1 6 0	2 8 0 0 10 0	11 25 4 2 19 2 6	20 48 13 3 45 1 21	0 1 0 0 0 0	2 8 1 0 6 0 2
	ELLINGSON, DAVID ESPINO, ELIAS FORTUNATO, IVAN FRANKS, AJ GERBER, JOEY GRIMM, JUSTIN	4-5 2-0 0-0 4-3 0-0 1-0 0-0	5.12 2.19 1.93 3.83 0.00 1.93 4.50	14 7 1 14 3 13	4 14 0 1 3 0 0	0 0 0 0 0 0	0 0 0 0 0 0	0 0 1 0 0 1 6	29.1 63.1 12.1 4.2 51.2 3.1 14.0 2.0	38 69 9 7 50 3 9	24 40 3 2 30 1 3	21 36 3 1 22 0 3 1	3 6 0 1 6 0 0	2 8 0 0 10 0 0	11 25 4 2 19 2 6	20 48 13 3 45 1 21 3	0 1 0 0 0 0 0	2 8 1 0 6 0 2
	ELLINGSON, DAVID ESPINO, ELIAS FORTUNATO, IVAN FRANKS, AJ GERBER, JOEY GRIMM, JUSTIN HERNANDEZ, CARLOS	4-5 2-0 0-0 4-3 0-0 1-0 0-0 3-5	5.12 2.19 1.93 3.83 0.00 1.93 4.50 4.60	14 7 1 14 3 13 2 14	4 14 0 1 3 0 0 0	0 0 0 0 0 0 0	0 0 0 0 0 0	0 0 1 0 0 1 6 0	29.1 63.1 12.1 4.2 51.2 3.1 14.0 2.0 60.2	38 69 9 7 50 3 9 2 63	24 40 3 2 30 1 3 1 36	21 36 3 1 22 0 3 1 31	3 6 0 1 6 0 0 0 5	2 8 0 0 10 0 0 0 8	11 25 4 2 19 2 6 2	20 48 13 3 45 1 21 3 46	0 1 0 0 0 0 0 0	2 8 1 0 6 0 2 0 4
	ELLINGSON, DAVID ESPINO, ELIAS FORTUNATO, IVAN FRANKS, AJ GERBER, JOEY GRIMM, JUSTIN HERNANDEZ, CARLOS HOFFMAN, NOLAN	4-5 2-0 0-0 4-3 0-0 1-0 0-0 3-5 1-3	5.12 2.19 1.93 3.83 0.00 1.93 4.50 4.60 2.45	14 7 1 14 3 13 2 14 15	4 14 0 1 3 0 0 0 13 0	0 0 0 0 0 0 0	0 0 0 0 0 0 0	0 0 1 0 0 1 6 0 0 4	29.1 63.1 12.1 4.2 51.2 3.1 14.0 2.0 60.2 18.1	38 69 9 7 50 3 9 2 63 17	24 40 3 2 30 1 3 1 36 8	21 36 3 1 22 0 3 1 31 5	3 6 0 1 6 0 0 0 5 0	2 8 0 0 10 0 0 0 8 2	11 25 4 2 19 2 6 2 21 7	20 48 13 3 45 1 21 3 46 16	0 1 0 0 0 0 0 0	2 8 1 0 6 0 2 0 4 3
	ELLINGSON, DAVID ESPINO, ELIAS FORTUNATO, IVAN FRANKS, AJ GERBER, JOEY GRIIMM, JUSTIN HERNANDEZ, CARLOS HOFFMAN, NOLAN IWAKUMA, HISASHI	4-5 2-0 0-0 4-3 0-0 1-0 0-0 3-5 1-3 0-0	5.12 2.19 1.93 3.83 0.00 1.93 4.50 4.60 2.45 3.00	14 7 1 14 3 13 2 14 15 2	4 14 0 1 3 0 0 0 0 13 0 2	0 0 0 0 0 0 0	0 0 0 0 0 0 0 0	0 0 1 0 0 1 6 0 4 0	29.1 63.1 12.1 4.2 51.2 3.1 14.0 2.0 60.2 18.1 3.0	38 69 9 7 50 3 9 2 63 17	24 40 3 2 30 1 3 1 36 8	21 36 3 1 22 0 3 1 31 5	3 6 0 1 6 0 0 0 5 0	2 8 0 0 10 0 0 0 8 2	11 25 4 2 19 2 6 2 21 7	20 48 13 3 45 1 21 3 46 16 2	0 1 0 0 0 0 0 0 0	2 8 1 0 6 0 2 0 4 3 0
	ELLINGSON, DAVID ESPINO, ELIAS FORTUNATO, IVAN FRANKS, AJ GERBER, JOEY GRIIMM, JUSTIN HERNANDEZ, CARLOS HOFFMAN, NOLAN IWAKUMA, HISASHI JACKSON, TYLER	4-5 2-0 0-0 4-3 0-0 1-0 0-0 3-5 1-3 0-0 0-0	5.12 2.19 1.93 3.83 0.00 1.93 4.50 4.60 2.45 3.00 0.00	14 7 1 14 3 13 2 14 15 2	4 14 0 1 3 0 0 0 0 13 0 2	0 0 0 0 0 0 0 0	0 0 0 0 0 0 0 0 0	0 0 1 0 0 1 6 0 4 0	29.1 63.1 12.1 4.2 51.2 3.1 14.0 2.0 60.2 18.1 3.0 6.1	38 69 9 7 50 3 9 2 63 17 2 5	24 40 3 2 30 1 3 1 36 8 1	21 36 3 1 22 0 3 1 31 5	3 6 0 1 6 0 0 0 5 0	2 8 0 0 10 0 0 0 8 2 0	11 25 4 2 19 2 6 2 21 7 1	20 48 13 3 45 1 21 3 46 16 2 8	0 1 0 0 0 0 0 0 0 0	2 8 1 0 6 0 2 0 4 3 0 0
	ELLINGSON, DAVID ESPINO, ELIAS FORTUNATO, IVAN FRANKS, AJ GERBER, JOEY GRIMM, JUSTIN HERNANDEZ, CARLOS HOFFMAN, NOLAN IWAKUMA, HISASHI JACKSON, TYLER MOBLEY, CODY	4-5 2-0 0-0 4-3 0-0 1-0 0-0 3-5 1-3 0-0 0-0 3-1	5.12 2.19 1.93 3.83 0.00 1.93 4.50 4.60 2.45 3.00 0.00 5.09	14 7 1 14 3 13 2 14 15 2 3 16	4 14 0 1 3 0 0 0 13 0 2 0	0 0 0 0 0 0 0 0 0 0 0 0 0 0 0 0 0 0 0 0	0 0 0 0 0 0 0 0 0 0	0 0 1 0 0 1 6 0 0 4 0	29.1 63.1 12.1 4.2 51.2 3.1 14.0 2.0 60.2 18.1 3.0 6.1 35.1	38 69 9 7 50 3 9 2 63 17 2 5	24 40 3 2 30 1 3 1 36 8 1 1 20	21 36 3 1 22 0 3 1 31 5 1 0 20	3 6 0 1 6 0 0 0 5 0 0 4	2 8 0 0 10 0 0 0 8 2 0 0	11 25 4 2 19 2 6 2 21 7 1 0 20	20 48 13 3 45 1 21 3 46 16 2 8 40	0 1 0 0 0 0 0 0 0 0 0	2 8 1 0 6 0 2 0 4 3 0 5
	ELLINGSON, DAVID ESPINO, ELIAS FORTUNATO, IVAN FRANKS, AJ GERBER, JOEY GRIIMM, JUSTIN HERNANDEZ, CARLOS HOFFMAN, NOLAN IWAKUMA, HISASHI JACKSON, TYLER	4-5 2-0 0-0 4-3 0-0 1-0 0-0 3-5 1-3 0-0 0-0	5.12 2.19 1.93 3.83 0.00 1.93 4.50 4.60 2.45 3.00 0.00	14 7 1 14 3 13 2 14 15 2 3 16	4 14 0 1 3 0 0 0 0 13 0 2	0 0 0 0 0 0 0 0 0 0 0 0 0 0 0 0 0 0 0 0	0 0 0 0 0 0 0 0 0 0 0	0 0 1 0 0 1 6 0 0 4 0 1 0	29.1 63.1 12.1 4.2 51.2 3.1 14.0 2.0 60.2 18.1 3.0 6.1	38 69 9 7 50 3 9 2 63 17 2 5	24 40 3 2 30 1 3 1 36 8 1	21 36 3 1 22 0 3 1 31 5 1 0 20 20 24	3 6 0 1 6 0 0 0 5 0	2 8 0 0 10 0 0 8 2 0 0 1 5	11 25 4 2 19 2 6 2 21 7 1	20 48 13 3 45 1 21 3 46 16 2 8 40 23	0 1 0 0 0 0 0 0 0 0 0	2 8 1 0 6 0 2 0 4 3 0 5 0
*	ELLINGSON, DAVID ESPINO, ELIAS FORTUNATO, IVAN FRANKS, AJ GERBER, JOEY GRIMM, JUSTIN HERNANDEZ, CARLOS HOFFMAN, NOLAN IWAKUMA, HISASHI JACKSON, TYLER MOBLEY, CODY	4-5 2-0 0-0 4-3 0-0 1-0 0-0 3-5 1-3 0-0 0-0 3-1 3-2 1-0	5.12 2.19 1.93 3.83 0.00 1.93 4.50 4.60 2.45 3.00 0.00 5.09 6.55 2.25	14 7 1 14 3 13 2 14 15 2 3 16 19	4 14 0 1 3 0 0 0 0 13 0 2 0 1 0 0	0 0 0 0 0 0 0 0 0 0 0 0 0 0 0 0 0 0 0 0	0 0 0 0 0 0 0 0 0 0 0 0 0	0 0 1 0 0 1 6 0 0 4 0 1 0 1	29.1 63.1 12.1 4.2 51.2 3.1 14.0 2.0 60.2 18.1 35.1 33.0 20.0	38 69 9 7 50 3 9 2 63 17 2 5 24 35 17	24 40 3 2 30 1 3 1 36 8 1 1 20 25 6	21 36 3 1 22 0 3 1 31 5 1 0 20 20 24 5	3 6 0 1 6 0 0 0 5 0 0 4 6	2 8 0 0 10 0 0 8 2 0 0 1 5 1	11 25 4 2 19 2 6 2 21 7 1 0 20 12	20 48 13 3 45 1 21 3 46 16 2 8 40 23 24	0 1 0 0 0 0 0 0 0 0 0 0	2 8 1 0 6 0 2 0 4 3 0 5 0 4
*	ELLINGSON, DAVID ESPINO, ELIAS FORTUNATO, IWAN FRANKIS, AJ GERBER, JOEY GRIIMM, JUSTIN HERNANDEZ, CARLOS HOFFMAN, NOLAN IWAKUMA, HISASHI JACKSON, TYLER MOBLEY, CODY MURFEE, PENN	4-5 2-0 0-0 4-3 0-0 1-0 0-0 3-5 1-3 0-0 0-0 3-1 3-2	5.12 2.19 1.93 3.83 0.00 1.93 4.50 4.60 2.45 3.00 0.00 5.09 6.55	14 7 1 14 3 13 2 14 15 2 3 16 19	4 14 0 1 3 0 0 0 0 13 0 2 0 1	0 0 0 0 0 0 0 0 0 0 0 0 0 0 0 0 0 0 0 0	0 0 0 0 0 0 0 0 0 0 0	0 0 1 0 0 1 6 0 0 4 0 1 0	29.1 63.1 12.1 4.2 51.2 3.1 14.0 2.0 60.2 18.1 3.0 6.1 35.1 33.0	38 69 9 7 50 3 9 2 63 17 2 5 24	24 40 3 2 30 1 3 1 36 8 1 1 20 25	21 36 3 1 22 0 3 1 31 5 1 0 20 20 24	3 6 0 1 6 0 0 0 5 0 0 4 6	2 8 0 0 10 0 0 8 2 0 0 1 5	11 25 4 2 19 2 6 2 21 7 1 0 20 12	20 48 13 3 45 1 21 3 46 16 2 8 40 23	0 1 0 0 0 0 0 0 0 0 0	2 8 1 0 6 0 2 0 4 3 0 5 0
*	ELLINGSON, DAVID ESPINO, ELIAS FORTUNATO, IWAN FRANKS, AJ GERBER, JOEY GRIIMM, JUSTIN HERNANDEZ, CARLOS HOFFMAN, NOLAN IWAKUMA, HISASHI JACKSON, TYLER MOBLEY, CODY MURFEE, PENN ONYSHKO, BENJAMIN	4-5 2-0 0-0 4-3 0-0 1-0 0-0 3-5 1-3 0-0 0-0 3-1 3-2 1-0	5.12 2.19 1.93 3.83 0.00 1.93 4.50 4.60 2.45 3.00 0.00 5.09 6.55 2.25	14 7 1 14 3 13 2 14 15 2 3 16 19 12	4 14 0 1 3 0 0 0 0 13 0 2 0 1 0 0	0 0 0 0 0 0 0 0 0 0 0 0 0 0 0 0 0 0 0 0	0 0 0 0 0 0 0 0 0 0 0 0 0	0 0 1 0 0 1 6 0 0 4 0 1 0 1	29.1 63.1 12.1 4.2 51.2 3.1 14.0 2.0 60.2 18.1 35.1 33.0 20.0	38 69 9 7 50 3 9 2 63 17 2 5 24 35 17	24 40 3 2 30 1 3 1 36 8 1 1 20 25 6	21 36 3 1 22 0 3 1 31 5 1 0 20 20 24 5	3 6 0 1 6 0 0 0 5 0 0 4 6	2 8 0 0 10 0 0 8 2 0 0 1 5 1	11 25 4 2 19 2 6 2 21 7 1 0 20 12	20 48 13 3 45 1 21 3 46 16 2 8 40 23 24	0 1 0 0 0 0 0 0 0 0 0 0	2 8 1 0 6 0 2 0 4 3 0 5 0 4
* * *	ELLINGSON, DAVID ESPINO, ELIAS FORTUMATO, IWAN FRANKIS, AJ GERBER, JOEY GRIMM, JUSTIN HERNANDEZ, CARLOS HOFFMAN, NOLAN IWAKUMA, HISASHI JACKSON, TYLER MOBLEY, CODY MURFEE, PENN ONYSHKO, BENJAMIN PEREZ, ULISES	4-5 2-0 0-0 4-3 0-0 1-0 0-0 3-5 1-3 0-0 0-0 3-1 3-2 1-0 0-1	5.12 2.19 1.93 3.83 0.00 1.93 4.50 4.60 2.45 3.00 0.00 5.09 6.55 2.25 5.40	14 7 1 14 3 13 2 14 15 2 3 16 19 12 15 13	4 14 0 1 3 0 0 0 0 13 0 2 0 0 1 0 0 0 0 0 0 0 0 0 0 0 0 0 0 0	0 0 0 0 0 0 0 0 0 0	0 0 0 0 0 0 0 0 0 0 0 0 0	0 0 1 0 0 1 6 0 0 4 0 1 0 0 1	29.1 63.1 12.1 4.2 51.2 3.1 14.0 2.0 60.2 18.1 35.1 33.0 20.0 26.2	38 69 9 7 50 3 9 2 63 17 2 5 24 35 17 34	24 40 3 2 30 1 3 1 36 8 1 1 20 25 6	21 36 3 1 22 0 3 1 31 5 1 0 20 24 5 16	3 6 0 1 6 0 0 0 5 0 0 4 6 1 6	2 8 0 10 0 0 8 2 0 0 1 5 1 1 0 2	11 25 4 2 19 2 6 2 21 7 1 0 20 12 11 9	20 48 13 3 45 1 21 3 46 16 2 8 40 23 24 21	0 1 0 0 0 0 0 0 0 0 0 0 0 0 0 0 0 0 0 0	2 8 1 0 6 0 2 0 4 3 0 0 5 0 4 6 0 5
* * *	ELLINGSON, DAVID ESPINO, ELIAS FORTUNATO, IWAN FRANKIS, AJ GERBER, JOEY GRIIMM, JUSTIN HERNANDEZ, CARLOS HOFFMAN, NOLAN IWAKUMA, HISASHI JACKSON, TYLER MOBLEY, CODY MURFEE, PENN ONYSHKO, BENJAMIN PEREZ, ULISES PLASSMEYER, MICHAEL	4-5 2-0 0-0 4-3 0-0 1-0 0-0 3-5 1-3 0-0 0-0 3-1 1-0 0-1	5.12 2.19 1.93 3.83 0.00 1.93 4.50 4.60 2.45 3.00 0.00 5.09 6.55 2.25 5.40 2.25	14 7 1 14 3 13 2 14 15 2 3 16 19 12 15 13	14 0 1 3 0 0 0 13 0 2 0 0 1 1 0 0 0 1 0 0 0 1 0 0 0 0 0 0	0 0 0 0 0 0 0 0 0 0 0 0 0 0 0 0 0 0 0 0	0 0 0 0 0 0 0 0 0 0 0 0 0	0 0 1 0 0 1 6 0 4 0 1 0 0 1 0 0 1	29.1 63.1 12.1 4.2 51.2 3.1 14.0 2.0 60.2 18.1 3.0 6.1 35.1 33.0 20.0 26.2 24.0	38 69 9 7 50 3 9 2 63 17 2 5 24 35 17 34 16	24 40 3 2 30 1 3 1 36 8 1 1 20 25 6 16 7	21 36 3 1 22 0 3 1 31 5 1 0 20 24 5 16 6	3 6 0 1 6 0 0 0 5 0 0 4 6 1 6	2 8 0 0 10 0 0 8 2 0 0 1 5 1 1	11 25 4 2 19 2 6 2 21 7 1 0 20 12 11 9 4	20 48 13 3 45 1 21 3 46 16 2 8 40 23 24 21 44	0 1 0 0 0 0 0 0 0 0 0 0 0 0 0 0 0 0 0 0	2 8 1 0 6 0 2 0 4 3 0 0 5 0 4 6 0
* * *	ELLINGSON, DAVID ESPINO, ELIAS FORTUNATO, IWAN FRANKS, AJ GERBER, JOEY GRIIMM, JUSTIN HERNANDEZ, CARLOS HOFFMAN, NOLAN IWAKUMA, HISASHI JACKSON, TYLER MOBLEY, CODY MURFEE, PENN ONYSHKO, BENJAMIN PEREZ, ULISES PLASSMEYER, MICHAEL RAZO, ORLANDO	4-5 2-0 0-0 4-3 0-0 3-5 1-3 0-0 3-1 3-2 1-0 0-1 5-3	5.12 2.19 1.93 3.83 0.00 1.93 4.50 4.60 2.45 3.00 0.00 5.09 6.55 2.25 5.40 2.25 3.24	14 7 1 14 3 13 2 14 15 2 3 16 19 12 15 13 15	4 14 0 1 3 0 0 0 13 0 2 0 1 0 0 0 1 0 0 1 0 0 0 0 0 0 0 0 0	0 0 0 0 0 0 0 0 0 0 0 0 0 0 0 0 0 0 0 0	0 0 0 0 0 0 0 0 0 0 0 0 0 0 0 0 0 0 0	0 0 1 0 0 1 6 0 0 4 0 1 0 0 1 0 0 1 0 0 0 0 0 0 0 0 0	29.1 63.1 12.1 4.2 51.2 3.1 14.0 60.2 18.1 3.0 6.1 35.1 33.0 20.0 20.0 20.0 20.0 77.2	38 69 9 7 50 3 9 2 63 17 2 5 24 35 17 34 16 74	24 40 3 2 30 1 3 1 36 8 1 1 20 25 6 16 7 34	21 36 3 1 22 0 3 1 31 5 1 0 20 24 5 16 6 28	3 6 0 1 6 0 0 0 5 0 0 4 6 1 6 1 6 1 1 6 1 1 1 1 1 1 1 1 1 1 1	2 8 0 10 0 0 8 2 0 0 1 5 1 1 0 2	11 25 4 2 19 2 6 2 21 7 1 0 20 12 11 9 4 25	20 48 13 3 45 1 21 3 46 16 2 8 40 23 24 21 44 65	0 1 0 0 0 0 0 0 0 0 0 0 0 0 0 0 0 0 0 0	2 8 1 0 6 0 2 0 4 3 0 0 5 0 4 6 0 5
* * * *	ELLINGSON, DAVID ESPINO, ELIAS FORTUNATO, IVAN FRANKS, AJ GERBER, JOEY GRIMM, JUSTIN HERNANDEZ, CARLOS HOFFMAN, NOLAN IWAKUMA, HISASHI JACKSON, TYLER MOBLEY, CODY MURFEE, PENN ONYSHKO, BENJAMIN PEREZ, ULISES PLASSMEYER, MICHAEL RAZO, ORLANDO ROBERTS, MAX	4-5 2-0 0-0 4-3 0-0 1-0 0-0 3-5 1-3 0-0 0-1 3-1 3-2 1-0 0-1 5-3 1-3	5.12 2.19 1.93 3.83 0.00 1.93 4.50 4.60 2.45 3.00 0.00 5.09 6.55 2.25 5.40 2.25 3.24 4.25	14 7 1 14 3 13 2 14 15 2 3 16 19 12 15 15 15 10 9	4 14 0 1 3 0 0 0 13 0 2 0 1 0 0 1 0 0 1 0 0 0 1 0 0 0 0 0 0		0 0 0 0 0 0 0 0 0 0 0 0 0 0 0 0 0 0 0	0 0 1 0 0 1 6 6 0 0 4 4 0 0 1 1 0 0 0 1 0 0 0 0 0 0 0 0	29.1 63.1 12.1 4.2 51.2 3.1 14.0 60.2 18.1 3.0 6.1 35.1 33.0 20.0 26.2 24.0 77.2 42.1	38 69 9 7 50 3 9 2 63 17 2 5 24 35 17 34 16 74 43	24 40 3 2 30 1 3 1 36 8 1 1 20 25 6 6 16 7 34 20	21 36 3 1 22 0 3 1 31 5 1 0 20 24 5 16 6 28 20	3 6 0 1 6 0 0 0 5 0 0 4 6 1 6 1 6 1 6 1 1 6 1 1 6 1 1 6 1 1 6 1	2 8 0 0 10 0 0 0 8 2 0 0 1 5 1 1 1 0 0 2 3 3 1 1 1 1 1 1 1 2 3 3 3 3 1 1 1 1 1	11 25 4 2 19 2 6 2 21 7 1 0 20 12 11 9 4 25 17	20 48 13 3 45 1 21 3 46 16 2 8 40 23 24 21 44 65 47	0 1 0 0 0 0 0 0 0 0 0 0 0 0 0 0 0 0 0 0	2 8 1 0 6 0 2 0 4 4 3 0 0 5 5 5 5
* * * *	ELLINGSON, DAVID ESPINO, ELIAS FORTUNATO, IVAN FRANKS, AJ GERBER, JOEY GRIIMM, JUSTIN HERNANDEZ, CARLOS HOFFMAN, NOLAN IWAKUMA, HISASHI JACKSON, TYLER MOBLEY, CODY MURFEE, PENN ONYSHKO, BENJAMIN PEREZ, ULISES PLASSMEYER, MICHAEL RAZO, ORLANDO ROBERTS, MAX SALTER, J.T.	4-5 2-0 0-0 4-3 0-0 1-0 0-0 3-5 1-3 0-0 0-1 3-2 1-0 0-1 5-3 1-3	5.12 2.19 1.93 3.83 0.00 1.93 4.50 4.60 2.45 3.00 0.00 5.09 6.55 5.40 2.25 5.40 4.25 5.19	14 7 1 14 3 13 2 14 15 2 3 16 19 12 15 13 15 10 9 6	4 14 0 1 3 0 0 0 13 0 0 2 0 0 1 0 0 0 0 0 0 1 0 0 0 0 0 0 0		0 0 0 0 0 0 0 0 0 0 0 0 0 0 0 0 0 0 0	0 0 1 0 0 1 1 6 0 0 0 4 4 0 0 0 1 0 0 0 0 1 0 0 0 0 0 0	29.1 63.1 12.1 4.2 51.2 3.1 14.0 2.0 60.2 18.1 35.1 33.0 20.0 26.2 24.0 77.2 42.1 8.2	38 69 9 7 50 3 9 2 63 17 2 5 24 35 17 34 16 74 43	24 40 3 2 30 1 3 1 36 8 1 1 20 25 6 16 7 34 20 5	21 36 3 1 22 0 3 1 31 5 1 0 20 24 5 16 6 28 20 5	3 6 0 1 6 0 0 0 5 0 0 4 6 1 6 1 6 1 6 1 6 1 6 1 6 1 6 1 6 1 6	2 8 0 0 10 0 0 0 8 2 0 0 1 1 5 1 1 1 1 1 0 0 2 0 0 1 1 1 1 1 1 1 1 1 1	11 25 4 2 19 2 6 2 21 7 1 0 20 12 11 9 4 25 17 8	20 48 13 3 45 1 21 3 46 16 2 8 40 23 24 21 44 65 47 14	0 1 0 0 0 0 0 0 0 0 0 0 0 0 0 0 0 0 0 0	2 8 1 0 6 0 2 0 4 3 0 0 5 5 2 2 5 2
* * * *	ELLINGSON, DAVID ESPINO, ELIAS FORTUMATO, IVAN FRANKS, AJ GERBER, JOEY GRIMM, JUSTIN HERNANDEZ, CARLOS HOFFMAN, NOLAN IWAKUMA, HISASHI JACKSON, TYLER MOBLEY, CODY MURFEE, PENN ONYSHKO, BENJAMIN PEREZ, ULISES PLASSMEYER, MICHAEL RAZO, ORLANDO ROBERTS, MAX SALTER, J.T. SPRANGER, GRANT SWEET, DEVIN	4-5 2-0 0-0 4-3 0-0 1-0 0-0 3-5 1-3 0-0 0-0 3-1 3-2 1-0 0-1 5-3 1-3 0-1 1-1	5.12 2.19 1.93 3.83 0.00 1.93 4.50 2.45 3.00 0.00 5.09 6.55 2.25 5.40 2.25 3.24 4.25 5.19 2.00	14 7 1 14 3 13 2 14 15 2 3 16 19 12 15 13 15 10 9 6 6	4 14 0 1 3 0 0 0 0 13 0 0 0 1 0 0 0 1 0 0 0 1 0 0 0 0	0 0 0 0 0 0 0 0 0 0 0 0 0 0 0 0 0 0 0	0 0 0 0 0 0 0 0 0 0 0 0 0 0 0 0 0 0 0	0 0 1 0 0 0 1 6 6 0 0 0 1 0 0 0 1 0 0 0 0	29.1 63.1 12.1 4.2 51.2 3.1 14.0 2.0 60.2 18.1 33.0 20.0 26.2 24.0 77.2 42.1 8.2 9.0	38 69 9 7 50 3 9 2 63 17 2 5 24 35 17 34 16 74 43 11 6	24 40 3 2 30 1 36 8 1 1 20 25 6 16 7 34 20 5 5	21 36 3 1 22 0 3 1 31 5 1 0 20 24 5 16 6 28 20 5 20 20 20 20 20 20 20 20 20 20	3 6 0 1 1 6 0 0 0 0 5 0 0 0 4 4 6 6 1 1 0 4 0 1 1	2 8 0 0 10 0 0 0 8 2 0 0 1 1 5 1 1 1 1 0 0 1 1 1 1 1 1 1 1 1	11 25 4 2 19 2 6 2 21 7 1 0 20 12 11 9 4 25 17 8 8 8 8 8 8 8 8 9 8 9 8 8 8 8 8 8 8 8	20 48 13 3 45 1 21 3 46 16 2 8 40 23 24 21 44 65 47 14	0 1 0 0 0 0 0 0 0 0 0 0 0 0 0 0 0 0 0 0	2 8 1 0 6 0 2 0 4 3 0 0 5 5 2 0
* * * *	ELLINGSON, DAVID ESPINO, ELIAS FORTUNATO, IVAN FRANKS, AJ GERBER, JOEY GRIMM, JUSTIN HERNANDEZ, CARLOS HOFFMAN, NOLAN IWAKUMA, HISASHI JACKSON, TYLER MOBLEY, CODY MURFEE, PENN ONYSHKO, BENJAMIN PEREZ, ULISES PLASSMEYER, MICHAEL RAZO, ORLANDO ROBERTS, MAX SALTER, J.T. SPRANGER, GRANT SWEET, DEVIN WADE, JAMAL	4-5 2-0 0-0 4-3 0-0 1-0 0-0 3-5 1-3 0-0 0-0 3-1 3-2 1-0 1 0-1 5-3 1-3 0-1	5.12 2.19 1.93 3.83 0.00 1.93 4.50 4.60 0.00 5.09 6.55 5.40 2.25 5.40 2.25 5.22 5.25 5.20 3.24 5.20 3.24 5.20 3.24 5.20 3.24 5.20 5.20 5.20 5.20 5.20 5.20 5.20 5.20	14 7 1 14 3 13 2 14 15 2 3 16 19 12 15 13 15 10 9 6	4 14 0 1 3 0 0 0 0 13 0 0 0 1 1 0 0 0 0 1 1 0 0 0 0	0 0 0 0 0 0 0 0 0 0 0 0 0 0 0 0 0 0 0	0 0 0 0 0 0 0 0 0 0 0 0 0 0 0 0 0 0 0	0 0 1 0 0 1 6 6 0 0 0 1 1 0 0 0 1 0 0 0 0	29.1 63.1 12.1 4.2 51.2 3.1 14.0 2.0 60.2 18.1 33.0 20.0 20.2 24.0 77.2 42.1 8.2 9.0 8.0	38 69 9 7 50 3 9 2 63 17 2 5 24 35 17 34 43 16 74 43 11 6	24 40 3 2 30 1 36 8 1 1 20 25 6 16 7 34 20 5 5	21 36 3 1 22 0 3 1 31 5 1 0 20 24 5 16 6 28 20 5 2 3 3 3 4 5 5 6 6 7 8 8 8 8 8 8 8 8 8 8 8 8 8	3 6 0 1 1 6 0 0 0 0 5 0 0 0 4 4 6 1 1 1 1 0 0 1 0 0 1 0 0 1 0 0 1 0	2 8 0 0 10 0 0 0 8 2 0 0 1 5 1 1 0 2 3 0 0 1 0 1 0 1 0 1 0 0 1 0 1 0 1 0 1 0	11 25 4 2 19 2 6 2 21 7 1 0 20 12 11 9 4 25 17 17 18 18 19 19 19 19 19 19 19 19 19 19 19 19 19	20 48 13 3 45 1 21 3 46 16 2 8 40 23 24 21 44 65 47 14 14	0 1 0 0 0 0 0 0 0 0 0 0 0 0 0 0 0 0 0 0	2 8 1 0 6 0 2 0 4 3 0 0 5 5 2 0 0
* * * *	ELLINGSON, DAVID ESPINO, ELIAS FORTUMATO, IVAN FRANKS, AJ GERBER, JOEY GRIMM, JUSTIN HERNANDEZ, CARLOS HOFFMAN, NOLAN IWAKUMA, HISASHI JACKSON, TYLER MOBLEY, CODY MURFEE, PENN ONYSHKO, BENJAMIN PEREZ, ULISES PLASSMEYER, MICHAEL RAZO, ORLANDO ROBERTS, MAX SALTER, J.T. SPRANGER, GRANT SWEET, DEVIN	4-5 2-0 0-0 4-3 0-0 1-0 0-0 3-5 1-3 0-0 3-1 3-2 1-0-1 5-3 0-1 0-1 5-3 1-3	5.12 2.19 1.93 3.83 0.00 4.60 2.45 3.00 0.00 5.09 5.25 5.40 2.25 5.19 2.00 3.38 4.15	144 771 14433 1332 14415 23316 19912 15315 10966 66202	4 14 0 1 3 0 0 0 13 0 0 0 13 0 0 0 0 0 13 0 0 0 0	0 0 0 0 0 0 0 0 0 0 0 0 0 0 0 0 0 0 0	0 0 0 0 0 0 0 0 0 0 0 0 0 0 0 0 0 0 0	0 0 1 0 0 0 1 1 6 6 0 0 0 4 4 0 0 0 0 1 1 0 0 0 0 0 0 0 0 0	29.1 63.1 12.1 4.2 3.1 14.0 2.0 60.2 18.1 35.1 33.0 20.0 26.2 24.0 77.2 42.1 8.2 9.0 8.0 30.1	38 69 9 7 50 3 9 2 63 17 2 54 35 17 34 16 74 43 11 60 27	24 40 3 2 30 1 3 1 36 8 1 1 20 25 6 16 7 34 20 5 5	21 36 3 1 22 0 3 1 31 5 1 0 20 24 5 16 6 28 20 5 21 21 22 23 4 5 1 4 5 1 4 5 6 6 7 7 8 7 8 8 8 8 8 8 8 8 8 8 8 8 8	3 6 0 1 1 6 0 0 0 0 5 0 0 0 4 6 6 1 1 1 1 0 0 5 5 0 0 5 5 0 0 1 1 6 6 1 1 1 0 0 5 5 0 0 0 0 1 1 6 6 1 1 1 0 0 5 5 0 0 0 0 0 0 0 0 0 0 0 0 0	2 8 0 0 10 0 0 0 8 2 0 0 1 5 1 1 0 2 3 0 0 1 0 1 0 1 0 0 3 0 0 1 0 0 1 0 0 0 0	11 25 4 2 19 2 6 2 21 7 1 0 20 20 12 11 9 4 25 17 8 8 8 8 8 9 17 8 8 17 8 8 8 8 17 8 8 8 17 8 8 17 17 17 17 17 17 17 17 17 17 17 17 17	20 48 13 3 45 1 21 3 46 16 2 8 40 23 24 24 44 45 47 14 11 37	0 1 0 0 0 0 0 0 0 0 0 0 0 0 0 0 0 0 0 0	2 8 1 0 6 0 2 0 4 3 0 0 5 5 0 4 6 0 0 5 5 2 0 0 4
* * * *	ELLINGSON, DAVID ESPINO, ELIAS FORTUMATO, IVAN FRANKS, AJ GERBER, JOEY GRIMM, JUSTIN HERNANDEZ, CARLOS HOFFMAN, NOLAN IWAKUMA, HISASHI JACKSON, TYLER MOBLEY, CODY MURFEE, PENN ONYSHKO, BENJAMIN PEREZ, ULISES PLASSMEYER, MICHAEL RAZO, ORILANDO ROBERTS, MAX SALTER, J.T. SPRANGER, GRANT SWEET, DEVIN WADE, JAMAL WHALEN, ROB	4-5 2-0 0-0 4-3 0-0 1-0 0-0 3-5 1-3 0-0 3-1 3-2 1-0 0-1 5-3 1-3 0-1 1-0 1-0	5.12 2.19 1.93 3.83 0.00 1.93 4.50 4.60 2.45 3.00 0.00 5.09 6.55 5.40 2.25 5.40 2.25 5.19 2.00 3.38 4.50 4.50 5.99 6.55 5.99 6.55 5.99 6.55 5.99 6.90 6.90 6.90 6.90 6.90 6.90 6.90 6	14 77 1 144 3 3 13 2 2 14 15 5 2 3 3 16 6 19 9 6 6 6 6 2 2 2 1 1 1 1 1 1 1 1 1 1 1 1 1	4 144 00 11 33 00 00 00 133 00 00 12 155 9 9 00 00 00 2 2	0 0 0 0 0 0 0 0 0 0 0 0 0 0 0 0 0 0 0	0 0 0 0 0 0 0 0 0 0 0 0 0 0 0 0 0 0 0	0 0 1 0 0 1 1 6 6 0 0 0 4 4 0 0 0 1 1 0 0 0 0 0 0 0 0 0 0	29.1 63.1 12.1 4.2 51.2 3.1 14.0 2.0 60.2 18.1 35.1 35.1 35.1 35.2 20.0 26.2 24.0 74.2 18.2 9.0 8.0 30.1 4.2	38 69 9 7 50 3 9 2 63 17 2 5 24 35 17 34 16 74 43 11 6 10 27 9	24 40 3 2 30 1 36 8 1 1 20 25 6 6 16 7 34 20 5 5 5 7	21 36 3 1 22 0 3 3 1 1 5 1 0 20 24 5 16 6 28 20 5 2 2 3 3 14 5 5 5 5 6 6 6 7 8 7 8 7 8 7 8 7 8 7 8 7 8 7 8 7	3 6 0 1 6 0 0 0 5 0 0 0 4 6 6 1 1 0 4 0 1 0 1 0 1 0 1 0 1 0 1 0 1 0 1	2 8 0 0 10 0 0 0 8 2 0 0 1 5 1 1 1 0 2 3 0 1 0 1 0 1 0 1 0 1 0 1 0 1 0 1 0 1 0	11 25 4 2 19 2 6 2 21 7 1 0 20 12 11 9 4 25 17 8 5 2 17 8 17 17 17 17 17 17 17 17 17 17 17 17 17	20 48 13 3 45 1 21 3 46 16 2 8 40 23 24 24 44 65 47 14 11 37 5	0 1 0 0 0 0 0 0 0 0 0 0 0 0 0 0 0 0 0 0	2 8 1 0 6 0 2 0 4 3 0 0 5 5 5 2 0 0 4 4 0

2018	MARINERS	ORG	ANIZATIONAL	STANDING	GS
Team	League	Level	Won-Lost	Standings	GB
Tacoma	Pacific Coast	AAA	66-73	3rd	-16.0
Arkansas	Texas	AA	35-35, 1st Half 36-33, 2nd Half	T1st 3rd	+1.0* -1.5
Modesto	California	High-A	30-40, 1st Half 32-38, 2nd Half	4th 3rd	-14.0 -1.5
Clinton	Midwest	Α	39-31, 1st Half 30-39, 2nd Half	T2nd 7th	-1.0 -14.5
Everett	Northwest	Short-A	20-18, 1st Half 18-20, 2nd Half	1st 3rd	+0.5* -4.5
AZL Mariners	Arizona	Rookie	8-19, 1st Half 8-19, 2nd Half	6th 5th	-9.5 -11.0
DSL Mariners	Dominican	Rookie	40-32	2nd	-13.0
*Division Winner					

EVERETT PLAYOFF STATISTICS

						W	-L RECO	KD: 1-	2								
	BATTERS	AVG	G	AB	R	Н	2B	3B	HR	RBI	BB	S0	SB	CS	OBI	SL	G E
*	GARCIA, RYAN	.286	3	7	1	2	0	0	0	0	1	1	0	1	.37	.28	6 0
*	HONEYMAN, BOBBY	.250	3	12	1	3	0	0	0	2	0	1	0	0	.250	.25	0 0
#	IZTURIS JR., CESAR		1	0	0	0	0	0	0	0	0	0	0	0			0
	KOPACH, CONNOR	.200	3	10	2	2	0	0	1	3	2	2	0	0	.333		
*	MCCONNELL, CHARLIE	.308	3	13	3	4	2	0	0	0	1	2	1	0	.357		
	OGREN, RYNE	.250	3	12	1	3	1	0	0	1	0	1	0	1	.250	.33	3 0
#	RALEIGH, CAL	.125	3	8	2	1	0	0	1	3	5	0	0	0	.462		
*	RAMIZ, RYAN	.000	1	4	0	0	0	0	0	0	0	1	0	0	.000		0 0
*	RIVERA, JANSIEL	.625	2	8	2	5	0	0	1	3	0	1	0	0	.62	1.00	
	RODRIGUEZ, NICK	.000	2	3	0	0	0	0	0	1	1	1	0	0	.250		
	SANDERS, MATT	.286	3	14	2	4	2	0	0	0	0	1	0	0	.286		9 0
_	STOWERS, JOSH	.143	3	14	1	2	0	0	0	1	0	4	0	0	.200		
_	TOTAL-ALL BATTERS	.248	3	105	15	26	5	0	3	14	10	15	1_	2	.319	.38	1 0
	DITCHEDS	W_I	EDA	c	cc	CC	CHU	cv	ID	ш	D	ED	ШΒ	ШΩ	DD	en B	v wd
_	PITCHERS	W-L	ERA	G	GS	CG	SHO	SV	IP	<u>H</u>	R	ER	HR	НВ		SO B	
-	ARIAS, DAYEISON	0-0	0.00	G	0	0	0	1	2.0	H 0	0	0	0	0	BB 0	3	0 0
-	ARIAS, DAYEISON BROWN, CODY	0-0 1-0	0.00	1 1		0	0	1 0	2.0	0 1	0			0	0 1	3	0 0
-	ARIAS, DAYEISON BROWN, CODY CARABALLO, JHEYSON	0-0 1-0 0-1	0.00 0.00 6.00	1 1 1	0 0 1	0 0 0	0 0 0	1 0 0	2.0 3.0 3.0		0 0 2	0 0 2	0 0 1	0 0 0	0 1 3	3 3 1	0 0 0 0 0 0
-	ARIAS, DAYEISON BROWN, CODY CARABALLO, JHEYSON HOFFMAN, NOLAN	0-0 1-0 0-1 0-0	0.00 0.00 6.00 0.00	1 1 1 1	0	0	0 0 0 0	1 0 0 0	2.0 3.0 3.0 1.0	0 1 4 1	0 0 2 0	0 0 2 0	0 0 1 0	0 0 0 0	0 1 3 0	3 3 1 0	0 0 0 0 0 0
-	ARIAS, DAYEISON BROWN, CODY CARABALLO, JHEYSON HOFFMAN, NOLAN IWAKUMA, HISASHI	0-0 1-0 0-1 0-0 0-1	0.00 0.00 6.00 0.00 13.50	1 1 1 1 1	0 0 1 0 1	0 0 0 0	0 0 0 0	1 0 0 0	2.0 3.0 3.0 1.0 2.0	0 1 4 1 4	0 0 2 0 3	0 0 2 0 3	0 0 1 0	0 0 0 0	0 1 3	3 3 1 0	0 0 0 0 0 0 0 0 0 0
*	ARIAS, DAYEISON BROWN, CODY CARABALLO, JHEYSON HOFFMAN, NOLAN IWAKUMA, HISASHI MURFEE, PENN	0-0 1-0 0-1 0-0 0-1 0-0	0.00 0.00 6.00 0.00 13.50 0.00	1 1 1 1 1	0 0 1 0 1 0	0 0 0 0 0	0 0 0 0 0	1 0 0 0 0	2.0 3.0 3.0 1.0 2.0 2.0	0 1 4 1 4 2	0 0 2 0 3 0	0 0 2 0	0 0 1 0 0	0 0 0 0 0	0 1 3 0 3 1	3 3 1 0 1 2	0 0 0 0 0 0 0 0 0 0
*	ARIAS, DAYEISON BROWN, CODY CARABALLO, JHEYSON HOFFMAN, NOLAN IWAKUMA, HISASHI MURFEE, PENN ONYSHKO, BENJAMIN	0-0 1-0 0-1 0-0 0-1 0-0 0-0	0.00 0.00 6.00 0.00 13.50 0.00 0.00	1 1 1 1 1 1 1 2	0 0 1 0 1	0 0 0 0	0 0 0 0	1 0 0 0	2.0 3.0 3.0 1.0 2.0 2.0 1.1	0 1 4 1 4 2 2	0 0 2 0 3	0 0 2 0 3 0	0 0 1 0	0 0 0 0 0 0	0 1 3 0	3 3 1 0 1 2	0 0 0 0 0 0 0 0 0 0
* *	ARIAS, DAYEISON BROWN, CODY CARABALLO, JHEYSON HOFFMAN, NOLAN IWAKUMA, HISASHI MURFEE, PENN ONYSHKO, BENJAMIN PLASSMEYER, MICHAEL	0-0 1-0 0-1 0-0 0-1 0-0 0-0 0-0	0.00 0.00 6.00 0.00 13.50 0.00 0.00 54.00	1 1 1 1 1	0 0 1 0 1 0	0 0 0 0 0	0 0 0 0 0 0	1 0 0 0 0 0 0	2.0 3.0 3.0 1.0 2.0 2.0 1.1 0.2	0 1 4 1 4 2 2 4	0 0 2 0 3 0 0 4	0 0 2 0 3 0 0 4	0 0 1 0 0	0 0 0 0 0 0	0 1 3 0 3 1 0	3 1 0 1 2 1 0	0 0 0 0 0 0 0 0 0 0 0 0
* * *	ARIAS, DAYEISON BROWN, CODY CARABALLO, JHEYSON HOFFMAN, NOLAN IWAKUMA, HISASHI MURFEE, PENN ONYSHKO, BENJAMIN PLASSMEYER, MICHAEL RAZO, ORLANDO	0-0 1-0 0-1 0-0 0-1 0-0 0-0	0.00 0.00 6.00 0.00 13.50 0.00 0.00	1 1 1 1 1	0 0 1 0 1 0	0 0 0 0 0 0	0 0 0 0 0 0	1 0 0 0 0 0	2.0 3.0 3.0 1.0 2.0 2.0 1.1 0.2 4.0	0 1 4 1 4 2 2	0 0 2 0 3 0	0 0 2 0 3 0	0 0 1 0 0	0 0 0 0 0 0	0 1 3 0 3 1	3 3 1 0 1 2 1 0 2	0 0 0 0 0 0 0 0 0 0 0 0 0 0
* * * *	ARIAS, DAYEISON BROWN, CODY CARABALLO, JHEYSON HOFFMAN, NOLAN IWAKUMA, HISASHI MURFEE, PENN ONYSHKO, BENJAMIN PLASSMEYER, MICHAEL RAZO, ORLANDO SPRANGER, GRANT	0-0 1-0 0-1 0-0 0-1 0-0 0-0 0-0 0-0	0.00 0.00 6.00 0.00 13.50 0.00 0.00 54.00 6.75	1 1 1 1 1	0 0 1 0 1 0 0 0	0 0 0 0 0 0	0 0 0 0 0 0 0	1 0 0 0 0 0 0 0	2.0 3.0 3.0 1.0 2.0 2.0 1.1 0.2	0 1 4 1 4 2 2 4 6	0 0 2 0 3 0 0 4 3	0 0 2 0 3 0 0 4 3	0 0 1 0 0 0 0	0 0 0 0 0 0	0 1 3 0 3 1 0 1 2	3 3 1 0 1 2 1 0 2 2	0 0 0 0 0 0 0 0 0 0 0 0 0 0 0 0
* * * *	ARIAS, DAYEISON BROWN, CODY CARABALLO, JHEYSON HOFFMAN, NOLAN IWAKLIMA, HISASHI MURFEE, PENN ONYSHKO, BENJAMIN PLASSMEYER, MICHAEL RAZO, ORLANDO SPRANGER, GRANT SWEET, DEVIN	0-0 1-0 0-1 0-0 0-1 0-0 0-0 0-0 0-0	0.00 0.00 6.00 0.00 13.50 0.00 0.00 54.00 6.75 18.00	1 1 1 1 1	0 0 1 0 1 0 0 0 0	0 0 0 0 0 0 0	0 0 0 0 0 0 0	1 0 0 0 0 0 0 0	2.0 3.0 3.0 1.0 2.0 2.0 1.1 0.2 4.0 1.0	0 1 4 1 4 2 2 4 6	0 0 2 0 3 0 0 4 3 2	0 0 2 0 3 0 0 4 3	0 0 1 0 0 0 0 1 1	0 0 0 0 0 0 0 0	0 1 3 0 3 1 0 1 2	3 3 1 0 1 2 1 0 2 2 1	0 0 0 0 0 0 0 0 0 0 0 0 0 0 0 0 0 0
* * * *	ARIAS, DAYEISON BROWN, CODY CARABALLO, JHEYSON HOFFMAN, NOLAN IWAKUMA, HISASHI MURFEE, PENN ONYSHKO, BENJAMIN PLASSMEYER, MICHAEL RAZO, ORLANDO SPRANGER, GRANT	0-0 1-0 0-1 0-0 0-1 0-0 0-0 0-0 0-0 0-0	0.00 0.00 6.00 0.00 13.50 0.00 54.00 6.75 18.00 0.00	1 1 1 1 1	0 0 1 0 1 0 0 0 0	0 0 0 0 0 0 0	0 0 0 0 0 0 0 0	1 0 0 0 0 0 0 0 0	2.0 3.0 3.0 1.0 2.0 2.0 1.1 0.2 4.0 1.0	0 1 4 1 4 2 2 4 6 0	0 0 2 0 3 0 0 4 3 2	0 0 2 0 3 0 0 4 3	0 0 1 0 0 0 0 1 1 0	0 0 0 0 0 0 0 0 0	0 1 3 0 3 1 0 1 2	3 3 1 0 1 2 1 0 2 2 1	0 0 0 0 0 0 0 0 0 0 0 0 0 0 0 0 0 0 0 0

KEY: * - LEFTHANDED HITTER/PITCHER. # - SWITCH HITTER

2018 MARINERS MINOR LEAGUE ALL-STARS

ALL-STAR FUTURES GAME:

OF Kyle Lewis - Team USA

MIDSEASON ALL-STAR SELECTIONS:

Tacoma - PCL: RHP Shawn Armstrong.

Arkansas - Texas League (North): RHP Nathan Bannister; OF Braden Bishop; INF Joey Curletta; RHP Chase DeJong; RHP Johendi Jiminian; INF Chris Mariscal.

Modesto - California League: OF Bryson Brigman; RHP Seth Elledge; OF Kyle Lewis; RHP Darren McCaughan; RHP Wyatt Mills; INF Joe Rizzo; INF Donovan Walton; INF Evan White; INF Nick Zammarelli III; Manager Mitch Canham; Hitting Coach Joe Thurston: Pitching Coach Peter Woodworth.

Clinton - Midwest League (West): INF Ryan Costello; RHP Ryne Inman; RHP Collin Kober; OF Jack Larsen.

Everett - NWST League (North): RHP Jheyson Caraballo; INF Connor Kopach; LHP Michael Plassmeyer; OF Josh Stowers.

DSL Mariners - Dominican Summer League: RHP Jesus Ozoria; OF Julio Rodriguez; Manager Cesar Nichols.

POSTSEASON ALL-STAR SELECTIONS:

Arkansas - Texas League: INF Joey Curletta (Player of the Year); RHP Matt Festa.

Modesto - California League: INF Evan White.

Everettt - Northwest League: INF Bobby Honeyman.

DSL Mariners - Dominican Summer League: OF Julio Rodriguez.

PEORIA MARINERS

						W-I	L RECOP	D: 16	-38									
_	BATTERS	AVG	G	AB	R	Н	2B	3B	HR	RBI	BB	S0	SB	CS	OE		SLG	_E
	ANDRADE, GREIFER	.500	1	2	1	1	0	0	0	0	1	1	0	0	.75		.500	
	BRANTON, BEAU	.423	21	71	18	30	3	3	0	12	11	6	13	3	.52		.549	3
	CAMACHO, JUAN	.286	2	7	1	2	0	0	0	0	1	1	0	0	.37		.286	0
	CANO, JOSE	.212	21	66	4	14	2	0	0	4	2	25	0	0	.26		.242	2
*	CONTRERAS, DANNY	.265	35	117	13	31	2	0	4	18	10	27	1	1	.31	18	.385	3
	COOKE, BILLY	.200	8	30	5	6	2	0	0	2	2	12	2	1	.26		.267	0
*	COWAN, JORDAN	.423	7	26	2	11	0	0	0	5	2	5	0	0	.46		.423	
#	GAMBOA, MIGUEL	.056	30	72	6	4	1	0	0	7	13	43	1	1	.20)9	.069	2
	GARCIA, JEPHERSON	.253	27	95	14	24	3	3	2	15	8	39	0	2	.31	14	.411	0
*	GLADFELTER, CASH	.241	11	29	6	7	0	0	0	1	8	9	1	1	.40)5	.241	3
#	HERNANDEZ, CAL	.221	21	77	4	17	2	2	0	5	9	28	0	3	.29	99	.299	7
#	IZTURIS JR., CESAR	.245	50	188	28	46	7	0	1	12	12	44	5	3	.30)4	.298	17
#	JOSEPH, LUIS	.267	37	120	18	32	6	2	1	9	2	14	7	1	.29	90	.375	3
	MORGAN, GARETH	.125	2	8	0	1	1	0	0	2	0	7	0	0	.12	25	.250	
*	MOSES, DEAIRES	.300	4	10	1	3	0	0	0	0	3	2	3	0	.46	62	.300	0
	MOTA, ISMERLING	.328	23	61	8	20	4	0	1	10	7	22	0	0	.40	06	.443	2
	MUNOZ, OBERTO	.206	13	34	4	7	1	0	0	2	4	16	0	0	.28	39	.235	3
	NEVAREZ, DEAN	.237	41	131	12	31	4	0	3	15	20	34	1	0	.35	52	.336	4
	OCHOA, SEBASTIAN	.204	48	181	17	37	4	Ō	1	9	17	34	9	4	.27		.243	1
#	PEREZ, NOLAN	.186	44	161	17	30	7	2	1	14	11	58	1	1	.24		.273	6
*	RAMIZ, RYAN	.298	14	47	10	14	1	0	0	3	8	11	2	1	.43		.319	1
*	ROSARIO, RONALD	.169	27	89	7	15	1	ĭ	ĭ	8	7	39	ī	- 1	.22		.236	5
	SHEAFFER, DAVID	.201	37	134	19	27	5	2	4	17	10	29	3	Ö	.25		.358	3
*	STAAB, CODY	.063	16	32	8	2	1	0	0	1	9	14	1	0	.26		.094	3
	TREJO, CESAR	.375	2	8	2	3	2	Ö	ő	i	Ö	0	i	Ö	.37		.625	Ö
_	TEAM TOTAL	.231	54 1		225	415	59	15	19	172	177	520	52	23	.30		.312	89
_												020						
	PITCHERS	W-L	ERA	G	GS	CG	SH0	SV	IP	Н	R	ER	HR	HB	BB	S0	BK	WP
*	ALVAREZ, DARIO	1-0	0.00	2	0	0	0	0	2.0	0	0	0	0	1	2	2	0	0
	ANDERSON, GRANT	1-1	2.00	10	0	0	0	- 1	9.0	3	3	2	1	1	5	6	0	1
*	ANDERSON, GRANT BELTRAN, RIGO	1-1 2-1	2.00 7.01	10 15	0		0	1 0	9.0 25.2	3 34	3 23	2 20	1 2	1	5 9	6 35	0 1	1
*						0												
*	BELTRAN, RIGO BENITEZ, JORGE	2-1	7.01	15	0	0	0	0	25.2	34	23	20	2	2	9	35	1	3 9
*	BELTRAN, RIGO BENITEZ, JORGE BONILLA, FELIBERTO	2-1 2-3	7.01 4.92	15 13	9	0 0	0	0	25.2 53.0	34 62	23 38	20 29	2	2 5	9 23 20	35 44	1 0	3 9 5
*	BELTRAN, RIGO BENITEZ, JORGE BONILLA, FELIBERTO CANELA, JOSE	2-1 2-3 0-1 2-3	7.01 4.92 3.89	15 13 10	9	0 0	0 0 0	0 0 0	25.2 53.0 34.2	34 62 41	23 38 22	20 29 15	2 3 5	2 5 4	9 23	35 44 21	1 0 1	3 9 5 3
*	BELTRAN, RIGO BENITEZ, JORGE BONILLA, FELIBERTO CANELA, JOSE CASETTA-STUBBS, DAMON	2-1 2-3 0-1 2-3 0-2	7.01 4.92 3.89 5.84 13.50	15 13 10 16 6	0 9 3 0 5	0 0 0 0	0 0 0 0	0 0 0 2	25.2 53.0 34.2 24.2 6.2	34 62 41 22 15	23 38 22 16 13	20 29 15 16 10	2 3 5 1 0	2 5 4 3 2	9 23 20 10 4	35 44 21 26 7	1 0 1 0 0	3 9 5 3 2
*	BELTRAN, RIGO BENITEZ, JORGE BONILLA, FELIBERTO CANELA, JOSE CASETTA-STUBBS, DAMON ENCARNACION, FRANK	2-1 2-3 0-1 2-3	7.01 4.92 3.89 5.84	15 13 10 16	0 9 3 0	0 0 0 0	0 0 0 0	0 0 0 2 0	25.2 53.0 34.2 24.2	34 62 41 22	23 38 22 16	20 29 15 16	2 3 5 1	2 5 4 3	9 23 20 10	35 44 21 26	1 0 1 0	3 9 5 3
*	BELTRAN, RIGO BENITEZ, JORGE BONILLA, FELIBERTO CANELA, JOSE CASETTA-STUBBS, DAMON ENCARNACION, FRANK ESPINAL, ERIK	2-1 2-3 0-1 2-3 0-2 0-0 1-0	7.01 4.92 3.89 5.84 13.50 2.65	15 13 10 16 6 13	0 9 3 0 5	0 0 0 0 0 0	0 0 0 0 0	0 0 0 2 0	25.2 53.0 34.2 24.2 6.2 17.0	34 62 41 22 15	23 38 22 16 13 6	20 29 15 16 10 5	2 3 5 1 0	2 5 4 3 2	9 23 20 10 4 12	35 44 21 26 7 19	1 0 1 0 0	3 9 5 3 2 9
*	BELTRAN, RIGO BENITEZ, JORGE BONILLA, FELIBERTO CANELA, JOSE CASETTA-STUBBS, DAMON ENCARNACION, FRANK ESPINAL, ERIK ESPINO, ELIAS	2-1 2-3 0-1 2-3 0-2 0-0 1-0 1-5	7.01 4.92 3.89 5.84 13.50 2.65 3.23 3.76	15 13 10 16 6 13 14	0 9 3 0 5 0 1 8	0 0 0 0 0 0	0 0 0 0 0 0	0 0 0 2 0 0 0	25.2 53.0 34.2 24.2 6.2 17.0 30.2 38.1	34 62 41 22 15 13 23 41	23 38 22 16 13 6 14	20 29 15 16 10 5 11	2 3 5 1 0 0 0 2	2 5 4 3 2 1 4 7	9 23 20 10 4 12 8 14	35 44 21 26 7 19 25 35	1 0 1 0 0 0 1 3	3 9 5 3 2 9 1 3
*	BELTRAN, RIGO BENITEZ, JORGE BONILLA, FELIBERTO CANELA, JOSE CASETTA-STUBBS, DAMON ENCARNACION, FRANK ESPINAL, ERIK ESPINO, ELIAS GERBER, DAVID	2-1 2-3 0-1 2-3 0-2 0-0 1-0	7.01 4.92 3.89 5.84 13.50 2.65 3.23 3.76 9.00	15 13 10 16 6 13 14 10 1	0 9 3 0 5 0	0 0 0 0 0 0 0	0 0 0 0 0 0	0 0 0 2 0 0	25.2 53.0 34.2 24.2 6.2 17.0 30.2 38.1 1.0	34 62 41 22 15 13 23 41 3	23 38 22 16 13 6 14 17	20 29 15 16 10 5	2 3 5 1 0 0 0 2	2 5 4 3 2 1 4	9 23 20 10 4 12 8 14	35 44 21 26 7 19 25 35 1	1 0 1 0 0 0 0 1 3	3 9 5 3 2 9 1 3 0
* *	BELTRAN, RIGO BENITEZ, JORGE BONILLA, FELIBERTO CANELA, JOSE CASETTA-STUBBS, DAMON ENCARNACION, FRANK ESPINAL, ERIK ESPINO, ELIAS GERBER, DAVID GUZMAN, CARLOS	2-1 2-3 0-1 2-3 0-2 0-0 1-0 1-5 0-1 0-0	7.01 4.92 3.89 5.84 13.50 2.65 3.23 3.76 9.00 4.91	15 13 10 16 6 13 14	0 9 3 0 5 0 1 8 0 0	0 0 0 0 0 0 0	0 0 0 0 0 0 0 0	0 0 0 2 0 0 0 0	25.2 53.0 34.2 24.2 6.2 17.0 30.2 38.1 1.0 7.1	34 62 41 22 15 13 23 41 3 14	23 38 22 16 13 6 14 17 1	20 29 15 16 10 5 11 16 1	2 3 5 1 0 0 0 2 0	2 5 4 3 2 1 4 7 0	9 23 20 10 4 12 8 14	35 44 21 26 7 19 25 35 1	1 0 1 0 0 0 1 3 0	3 9 5 3 2 9 1 3 0 6
* *	BELTRAM, RIGO BENITEZ, JORGE BONILLA, FELIBERTO CANELA, JOSE CASETTA-STUBBS, DAMON ENCARNACION, FRANK ESPINAL, ERIK ESPINO, ELIAS GERBER, DAVID GUZMAN, CARLOS HABERER, JAKE	2-1 2-3 0-1 2-3 0-2 0-0 1-0 1-5 0-1 0-0 0-0	7.01 4.92 3.89 5.84 13.50 2.65 3.23 3.76 9.00 4.91 6.23	15 13 10 16 6 13 14 10 1 7	0 9 3 0 5 0 1 8 0 0	0 0 0 0 0 0 0 0	0 0 0 0 0 0 0 0	0 0 2 0 0 0 0 0	25.2 53.0 34.2 24.2 6.2 17.0 30.2 38.1 1.0 7.1 4.1	34 62 41 22 15 13 23 41 3 14	23 38 22 16 13 6 14 17 1 8 7	20 29 15 16 10 5 11 16 1 4 3	2 3 5 1 0 0 0 2 0 1	2 5 4 3 2 1 4 7 0 0	9 23 20 10 4 12 8 14 1 5	35 44 21 26 7 19 25 35 1 10 6	1 0 1 0 0 0 1 3 0	3 9 5 3 2 9 1 3 0 6 4
* *	BELTRAM, RIGO BENITEZ, JORGE BONILLA, FELIBERTO CANELA, JOSE CASETTA-STUBBS, DAMON ENCARNACION, FRANK ESPINAL, ERIK ESPINO, ELIAS GERBER, DAVID GUZMAN, CARLOS HABERER, JAKE HOFFMAN, NOLAN	2-1 2-3 0-1 2-3 0-2 0-0 1-0 1-5 0-1 0-0 0-0 1-0	7.01 4.92 3.89 5.84 13.50 2.65 3.23 3.76 9.00 4.91 6.23 1.35	15 13 10 16 6 13 14 10 1 7 4	0 9 3 0 5 0 1 8 0 0 0	0 0 0 0 0 0 0 0	0 0 0 0 0 0 0 0	0 0 0 2 0 0 0 0 0 0	25.2 53.0 34.2 24.2 6.2 17.0 30.2 38.1 1.0 7.1 4.1 6.2	34 62 41 22 15 13 23 41 3 14 7	23 38 22 16 13 6 14 17 1 8 7	20 29 15 16 10 5 11 16 1 4 3	2 3 5 1 0 0 0 2 0 1 0	2 5 4 3 2 1 4 7 0 0 1 2	9 23 20 10 4 12 8 14 1 5 4	35 44 21 26 7 19 25 35 1 10 6 7	1 0 1 0 0 0 0 1 3 0 1 0	3 9 5 3 2 9 1 3 0 6 4 2
* *	BELTRAN, RIGO BENITEZ, JORGE BONILLA, FELIBERTO CANELA, JOSE CASETTA-STUBBS, DAMON ENCARNACION, FRANK ESPINAL, ERIK ESPINO, ELIAS GERBER, DAVID GUZMAN, CARLOS HABERER, JAKE HOFFMAN, NOLAN LAWS, HOLDEN	2-1 2-3 0-1 2-3 0-2 0-0 1-0 1-5 0-1 0-0 0-0 1-0 0-3	7.01 4.92 3.89 5.84 13.50 2.65 3.23 3.76 9.00 4.91 6.23 1.35 4.76	15 13 10 16 6 13 14 10 1 7 4 6	0 9 3 0 5 0 1 8 0 0 0 0	0 0 0 0 0 0 0 0	0 0 0 0 0 0 0 0 0	0 0 2 0 0 0 0 0 0	25.2 53.0 34.2 24.2 6.2 17.0 30.2 38.1 1.0 7.1 4.1 6.2 11.1	34 62 41 22 15 13 23 41 3 14 7	23 38 22 16 13 6 14 17 1 8 7 2	20 29 15 16 10 5 11 16 1 4 3 1	2 3 5 1 0 0 0 2 0 1 0 0 2	2 5 4 3 2 1 4 7 0 0 1 2 1	9 23 20 10 4 12 8 14 1 5 4 1	35 44 21 26 7 19 25 35 1 10 6 7 9	1 0 1 0 0 0 0 1 3 0 0 0	3 9 5 3 2 9 1 3 0 6 4 2 0
* *	BELTRAM, RIGO BENITEZ, JORGE BONILLA, FELIBERTO CANELA, JOSE CASETTA-STUBBS, DAMON ENCARNACION, FRANK ESPINAL, ERIK ESPINO, ELIAS GERBER, DAVID GUZMAN, CARLOS HABERER, JAKE HOFFMAN, NOLAN LAWS, HOLDEN MARTE, CRISTHOPHER	2-1 2-3 0-1 2-3 0-2 0-0 1-0 1-5 0-1 0-0 0-0 1-0 0-3 0-2	7.01 4.92 3.89 5.84 13.50 2.65 3.23 3.76 9.00 4.91 6.23 1.35 4.76 5.40	15 13 10 16 6 13 14 10 1 7 4 6 9 5	0 9 3 0 5 0 1 8 0 0 0 0 0 0 5 4	0 0 0 0 0 0 0 0 0	0 0 0 0 0 0 0 0 0 0	0 0 2 0 0 0 0 0 0 0	25.2 53.0 34.2 24.2 6.2 17.0 30.2 38.1 1.0 7.1 4.1 6.2 11.1 11.2	34 62 41 22 15 13 23 41 3 14 7 3 17	23 38 22 16 13 6 14 17 1 8 7 2 12 13	20 29 15 16 10 5 11 16 1 4 3 1 6 7	2 3 5 1 0 0 0 2 0 1 0 0 2 0	2 5 4 3 2 1 4 7 0 0 1 2 1 4	9 23 20 10 4 12 8 14 1 5 4 1	35 44 21 26 7 19 25 35 1 10 6 7 9	1 0 1 0 0 0 1 3 0 1 0 0 0	3 9 5 3 2 9 1 3 0 6 4 2 0 3
* *	BELTRAM, RIGO BENITEZ, JORGE BONILLA, FELIBERTO CANELA, JOSE CASETTA-STUBBS, DAMON ENCARNACION, FRANK ESPINO, ELIAS GERBER, DAVID GUZMAN, CARLOS HABERER, JAKE HOFFMAN, NOLAN LAWS, HOLDEN MARTIE, CRISTHOPHER MARTINEZ, EDWIN	2-1 2-3 0-1 2-3 0-2 0-0 1-0 1-5 0-1 0-0 0-0 1-0 0-3 0-2 0-0	7.01 4.92 3.89 5.84 13.50 2.65 3.23 3.76 9.00 4.91 6.23 1.35 4.76 5.40 4.05	15 13 10 16 6 13 14 10 1 7 4 6 9 5	0 9 3 0 5 0 1 8 0 0 0 0 5 4	0 0 0 0 0 0 0 0 0 0	0 0 0 0 0 0 0 0 0 0	0 0 0 2 0 0 0 0 0 0 0	25.2 53.0 34.2 24.2 6.2 17.0 30.2 38.1 1.0 7.1 4.1 6.2 11.1 11.2 33.1	34 62 41 22 15 13 23 41 3 14 7 3 17 13	23 38 22 16 13 6 14 17 1 8 7 2 12 13 24	20 29 15 16 10 5 11 16 1 4 3 1 6 7	2 3 5 1 0 0 0 2 0 1 0 0 2 0 2 0 2	2 5 4 3 2 1 4 7 0 0 1 2 1 4 8	9 23 20 10 4 12 8 14 1 5 4 1 9 20	35 44 21 26 7 19 25 35 1 10 6 7 9 10 27	1 0 1 0 0 0 0 1 3 0 0 0 0 0 0 0 0 0 0 0	3 9 5 3 2 9 1 3 0 6 4 2 0 3 7
* *	BELTRAN, RIGO BENITEZ, JORGE BONILLA, FELIBERTO CANELA, JOSE CASETTA-STUBBS, DAMON ENCARNACION, FRANK ESPINAL, ERIK ESPINO, ELIAS GERBER, DAVID GUZMAN, CARLOS HABERER, JAKE HOFFMAN, NOLAN LAWS, HOLDEN MARTE, CRISTHOPHER MARTINEZ, EDWIN MAYER, JAKE	2-1 2-3 0-1 2-3 0-2 0-0 1-0 1-5 0-1 0-0 0-0 1-0 0-3 0-2 0-0 1-2	7.01 4.92 3.89 5.84 13.50 2.65 3.23 3.76 9.00 4.91 6.23 1.35 4.76 5.40 4.05 9.00	15 13 10 16 6 13 14 10 1 7 4 6 9 5 16 7	0 9 3 0 5 0 1 8 0 0 0 0 5 4 1 1 2	0 0 0 0 0 0 0 0 0 0 0	0 0 0 0 0 0 0 0 0 0	0 0 0 2 0 0 0 0 0 0 0 0	25.2 53.0 34.2 24.2 6.2 17.0 30.2 38.1 1.0 7.1 4.1 6.2 11.1 11.2 33.1 13.0	34 62 41 22 15 13 23 41 3 14 7 3 17 13 31 26	23 38 22 16 13 6 14 17 1 8 7 2 12 13 24 21	20 29 15 16 10 5 11 16 1 4 3 1 6 7	2 3 5 1 0 0 2 0 1 0 0 2 0 2 0 2	2 5 4 3 2 1 4 7 0 0 1 2 1 4 8 1	9 23 20 10 4 12 8 14 1 5 4 1 1 9 20 4	35 44 21 26 7 19 25 35 1 10 6 7 9 10 27	1 0 1 0 0 0 0 1 3 0 0 0 0 0 0 0 0 0 0 0	3 9 5 3 2 9 1 3 0 6 4 2 0 3 7 3
* * *	BELTRAM, RIGO BENITEZ, JORGE BONILLA, FELIBERTO CANELA, JOSE CASETTA-STUBBS, DAMON ENCARNACION, FRANK ESPINO, ELIAS GERBER, DAVID GUZMAN, CARLOS HABERER, JAKE HOFFMAN, NOLAN LAWS, HOLDEN MARTIE, CRISTHOPHER MARTINEZ, EDWIN MAYER, JAKE MERCEDES, JUAN	2-1 2-3 0-1 2-3 0-2 0-0 1-0 1-5 0-1 0-0 0-3 0-2 0-0 1-2 0-1	7.01 4.92 3.89 5.84 13.50 2.65 3.23 3.76 9.00 4.91 6.23 1.35 4.76 5.40 4.05 9.00 6.00	15 13 10 16 6 13 14 10 1 7 4 6 9 5 16 7 2	0 9 3 0 5 0 1 8 0 0 0 5 4 1 1 2 0	0 0 0 0 0 0 0 0 0 0 0	0 0 0 0 0 0 0 0 0 0 0 0	0 0 0 2 0 0 0 0 0 0 0 0 0 0	25.2 53.0 34.2 24.2 6.2 17.0 30.2 38.1 1.0 7.1 4.1 6.2 11.1 11.2 33.1 13.0 6.0	34 62 41 22 15 13 23 41 3 14 7 3 17 13 31 26 8	23 38 22 16 13 6 14 17 1 8 7 2 12 13 24 21 4	20 29 15 16 10 5 11 16 1 4 3 1 6 7 15 13 4	2 3 5 1 0 0 2 0 1 0 2 0 2 0 2 0 1	2 5 4 3 2 1 4 7 0 0 1 2 1 4 8 1 0	9 23 20 10 4 12 8 14 1 5 4 1 9 20 4 2	35 44 21 26 7 19 25 35 1 10 6 7 9 10 27 14 4	1 0 0 0 0 1 3 0 0 0 0 0 0 0 0 0 0 0 0 0	3 9 5 3 2 9 1 3 0 6 4 2 0 3 7 3 0
* * *	BELTRAM, RIGO BENITEZ, JORGE BONILLA, FELIBERTO CANELA, JOSE CASETTA-STUBBS, DAMON ENCARNACION, FRANK ESPINO, ELIAS GERBER, DAVID GUZMAN, CARLOS HABERER, JAKE HOFFMAN, NOLAN LAWS, HOLDEN MARTE, CRISTHOPHER MARTINEZ, EDWIN MAYER, JAKE MERCEDES, JUAN MISIEWICZ, ANTHONY	2-1 2-3 0-1 2-3 0-2 0-0 1-0 1-5 0-1 0-0 0-3 0-2 0-0 1-2 0-1 0-0	7.01 4.92 3.89 5.84 13.50 2.65 3.23 3.76 9.00 4.91 6.23 1.35 4.76 5.40 4.05 9.00 6.00 0.00	15 13 10 16 6 13 14 10 1 7 4 6 9 5 16 7 2	0 9 3 0 5 0 1 8 0 0 0 5 4 4 1 2 2 2 2 2 2 2 2 2 2 2 2 2 2 2 2 2	0 0 0 0 0 0 0 0 0 0 0 0 0 0 0 0 0 0 0 0	0 0 0 0 0 0 0 0 0 0 0 0	0 0 0 2 0 0 0 0 0 0 0 0 0 0 0 0 0 0 0 0	25.2 53.0 34.2 24.2 6.2 17.0 30.2 38.1 1.0 7.1 4.1 6.2 11.1 11.2 33.1 13.0 6.0 5.0	34 62 41 22 15 13 23 41 3 14 7 3 17 13 31 26 8 2	23 38 22 16 13 6 14 17 1 8 7 2 12 13 24 21 4 0	20 29 15 16 10 5 11 16 1 4 3 1 6 7 15 13 4 0	2 3 5 1 0 0 0 2 0 1 0 0 2 0 2 0 2 0 1 0 0	2 5 4 3 2 1 4 7 0 0 1 2 1 4 8 1 0 0	9 23 20 10 4 12 8 14 1 5 4 1 1 9 20 4 2 0	35 44 21 26 7 19 25 35 1 10 6 7 9 10 27 14 4	1 0 0 0 0 1 3 0 0 0 0 0 0 0 0 0 0 0 0 0	3 9 5 3 2 9 1 3 0 6 4 2 0 3 7 3 0 0
* * * *	BELTRAM, RIGO BENITEZ, JORGE BONILLA, FELIBERTO CANELA, JOSE CASETTA-STUBBS, DAMON ENCARNACION, FRANK ESPINAL, ERIK ESPINO, ELIAS GERBER, DAVID GUZMAN, CARLOS HABERER, JAKE HOFFMAN, NOLAN LAWS, HOLDEN MARTE, CRISTHOPHER MARTINEZ, EDWIN MAYER, JAKE MERCEDES, JUAN MISIEWICZ, ANTHONY O'BRIEN, JOEY	2-1 2-3 0-1 2-3 0-2 0-0 1-0 1-5 0-1 0-0 0-3 0-2 0-0 1-2 0-0 0-1	7.01 4.92 3.89 5.84 13.50 2.65 3.23 3.76 9.00 4.91 6.23 1.35 4.76 5.40 4.05 9.00 6.00 6.00 4.05	15 13 10 16 6 13 14 10 7 4 6 9 5 16 7 2 2 2	0 9 3 0 5 0 1 8 0 0 0 5 4 4 1 2 2 6	0 0 0 0 0 0 0 0 0 0 0 0 0 0 0 0 0 0 0 0	0 0 0 0 0 0 0 0 0 0 0 0 0 0 0 0 0 0 0 0	0 0 0 2 0 0 0 0 0 0 0 0 0 0 0 0 0 0 0 0	25.2 53.0 34.2 24.2 6.2 17.0 30.2 38.1 1.0 7.1 4.1 6.2 11.1 11.2 33.1 6.0 5.0 6.2	34 62 41 22 15 13 23 41 3 14 7 7 3 17 13 31 26 8 2	23 38 22 16 13 6 14 17 1 8 7 2 12 13 24 21 4 0 4	20 29 15 16 10 5 11 16 1 4 3 1 6 7 15 13 4 0 3	2 3 5 1 0 0 0 2 0 1 0 0 2 0 2 0 1 0 0 1 0 1 0	2 5 4 3 2 1 4 7 0 0 1 1 2 1 4 8 8 1 0 0 0 0 0 0 0 0 0 0 0	9 23 20 10 4 12 8 14 1 5 4 1 1 9 20 4 2 0 2	35 44 21 26 7 19 25 35 1 10 6 7 9 10 27 14 4 4 8	1 0 1 0 0 0 1 3 0 0 0 0 0 0 0 0 0 0 0 0	3 9 5 3 2 9 1 3 0 6 4 2 0 3 7 3 0 0 2
* * * *	BELTRAM, RIGO BENITEZ, JORGE BONILLA, FELIBERTO CANELA, JOSE CASETTA-STUBBS, DAMON ENCARNACION, FRANK ESPINAL, ERIK ESPINO, ELIAS GERBER, DAVID GUZMAN, CARLOS HABERER, JAKE HOFFMAN, NOLAN LAWS, HOLDEN MARTE, CRISTHOPHER MARTINEZ, EDWIN MAYER, JAKE MERCEDES, JUAN MISIEWICZ, ANTHONY O'BRIEN, JOEY ONYSHKO, BENJAMIN	2-1 2-3 0-1 2-3 0-2 0-0 1-0 1-5 0-0 0-0 1-0 0-3 0-2 0-0 1-2 0-0 1-0 0-1 0-1 0-0	7.01 4.92 3.89 5.84 13.50 2.65 3.23 3.76 9.00 4.91 6.23 1.35 4.76 5.40 4.05 9.00 6.00 0.00 4.05 9.00	15 13 10 16 6 13 14 10 1 7 4 6 9 5 16 7 2 2 6 2	0 9 3 0 5 0 1 8 8 0 0 0 5 4 1 2 2 6 6 0 0	0 0 0 0 0 0 0 0 0 0 0 0 0 0 0 0 0 0 0 0	0 0 0 0 0 0 0 0 0 0 0 0 0 0 0 0 0 0 0 0	0 0 0 2 0 0 0 0 0 0 0 0 0 0 0 0 0 0 0 0	25.2 53.0 34.2 24.2 6.2 17.0 30.2 38.1 1.0 7.1 4.1 6.2 11.1 11.2 33.1 13.0 6.0 5.0 6.2 2.0	34 62 41 22 15 13 23 41 3 14 7 3 17 13 31 26 8 2	23 38 22 16 13 6 14 17 1 8 7 2 12 13 24 21 4 0 4 2	20 29 15 16 10 5 11 16 1 4 3 1 6 7 15 13 4 0 3 2	2 3 5 1 0 0 2 0 1 0 2 0 2 0 1 0 0 2 0 1 0 1 0	2 5 4 3 2 1 4 7 0 0 1 1 2 1 4 8 8 1 0 0 0 0 0 0 0 0 0 0 0 0 0 0 0 0 0	9 23 20 10 4 12 8 14 1 5 4 1 1 9 20 4 2 0 2	35 44 21 26 7 19 25 35 1 10 6 7 9 10 27 14 4 4 8 3	1 0 1 0 0 0 1 3 0 0 0 0 0 0 0 0 0 0 0 0	3 9 5 3 2 9 1 3 0 6 4 2 0 3 7 3 0 0 2 1
* * *	BELTRAM, RIGO BENITEZ, JORGE BONILLA, FELIBERTO CANELA, JOSE CASETTA-STUBBS, DAMON ENCARNACION, FRANK ESPINO, ELIAS GERBER, DAVID GUZMAN, CARLOS HABERER, JAKE HOFFMAN, NOLAN LAWS, HOLDEN MARTE, CRISTHOPHER MARTINEZ, EDWIN MAYER, JAKE MERCEDES, JUAN MISIEWICZ, ANTHONY O'BRIEN, JOEY ONYSHKO, BENJAMIN PEDROL, CHRISTIAN	2-1 2-3 0-1 2-3 0-2 0-0 1-0 1-5 0-0 0-0 1-0 0-3 0-2 0-0 1-2 0-1 0-1 0-1 0-0 0-0	7.01 4.92 3.89 5.84 13.50 2.65 3.23 3.76 9.00 4.91 6.23 1.35 4.76 5.40 4.05 9.00 0.00 0.00	15 13 10 16 6 13 14 10 7 4 6 9 5 16 7 2 2 2 2	0 9 3 0 5 0 0 0 0 0 5 4 1 1 2 0 0 2 6 0 0 0 0 0 0 0 0 0 0 0 0 0 0 0		0 0 0 0 0 0 0 0 0 0 0 0 0 0 0 0 0 0 0 0	0 0 0 2 0 0 0 0 0 0 0 0 0 0 0 0 0 0 0 0	25.2 53.0 34.2 24.2 6.2 17.0 30.2 38.1 1.0 6.2 11.1 11.2 33.1 13.0 6.0 5.0 6.2 2.0	34 62 41 22 15 13 23 41 3 17 3 17 13 31 26 8 2 6 2	23 38 22 16 13 6 14 17 1 8 7 2 12 13 24 21 4 0 4 2	20 29 15 16 10 5 11 16 1 4 3 1 6 7 15 13 4 0 3 2 0	2 3 5 1 0 0 0 2 0 1 0 0 2 0 1 0 0 2 0 1 0 0 0 0	2 5 4 3 2 1 4 7 0 0 1 2 1 4 8 1 0 0 0 0 0 0 0 0 0 0 0 0 0 0 0 0 0 0	9 23 20 10 4 12 8 14 1 5 4 1 1 9 20 4 2 0 2 0 1	35 44 21 26 7 19 25 35 1 10 6 7 9 10 27 14 4 4 8 3	1 0 1 0 0 0 0 1 3 3 0 0 0 0 0 0 0 0 0 0	3 9 5 3 2 9 1 3 0 6 4 2 0 3 7 3 0 0 2 1 0
* * * * *	BELTRAM, RIGO BENITEZ, JORGE BONILLA, FELIBERTO CANELA, JOSE CASETTA-STUBBS, DAMON ENCARNACION, FRANK ESPINAL, ERIK ESPINO, ELIAS GERBER, DAVID GUZMAN, CARLOS HABERER, JAKE HOFFMAN, NOLAN LAWS, HOLDEN MARTE, CRISTHOPHER MARTINEZ, EDWIN MAYER, JAKE MERCEDES, JUAN MISIEWICZ, ANTHONY O'BRIEN, JOEY ONYSHKO, BENJAMIN PEDROL, CHRISTIAN QUEZADA, EDWIN	2-1 2-3 0-1 2-3 0-2 1-0 1-0 1-5 0-1 0-0 0-0 1-0 0-3 0-2 0-0 1-2 0-1 0-0 0-0 0-0 0-0 0-0 0-0	7.01 4.92 3.89 5.84 13.50 2.65 3.23 3.76 9.00 4.91 6.23 1.35 5.40 4.05 9.00 6.00 0.00 4.05 6.00 0.00 6.75	15 13 10 16 6 13 14 10 1 7 4 6 9 5 16 7 2 2 6 2 10	0 9 9 3 3 0 0 5 5 5 5 0 0 0 0 0 0 0 0 0 0 0 0		000000000000000000000000000000000000000	0 0 0 2 0 0 0 0 0 0 0 0 0 0 0 0 0 0 0 0	25.2 53.0 34.2 24.2 6.2 17.0 30.2 38.1 1.0 7.1 4.1 6.2 11.1 11.2 33.1 13.0 6.0 5.0 6.2 2.0 24.0	34 62 41 22 15 13 23 41 7 3 17 13 31 26 8 2 6 2	23 38 22 16 13 6 14 17 1 8 7 2 12 13 24 21 4 0 4 2 0 21	20 29 15 16 10 5 11 16 1 4 3 1 6 7 15 13 4 0 3 2 0 18	2 3 5 1 0 0 0 2 0 1 0 0 2 0 1 0 0 2 0 1 0 0 0 1 0 0 0 0	2 5 4 3 2 1 4 7 0 0 0 1 2 1 4 8 8 1 0 0 0 0 0 0 0 0 0 0 0 0 0 0 0 0 0	9 23 20 10 4 12 8 14 1 1 9 20 4 2 0 1 21	35 44 21 26 7 19 25 35 1 10 6 7 9 10 27 14 4 4 8 3 0 16	1 0 1 0 0 0 0 1 3 0 0 0 0 0 0 0 0 0 0 0	3 9 5 3 2 9 1 3 0 6 4 2 0 3 7 3 0 0 2 1 0 3
* * * * * *	BELTRAM, RIGO BENITEZ, JORGE BONILLA, FELIBERTO CANELA, JOSE CASETTA-STUBBS, DAMON ESPINAL, ERIK ESPINO, ELIAS GERBER, DAVID GUZMAN, CARLOS HABERER, JAKE HOFFMAN, NOLAN LAWS, HOLDEN MAYTE, CRISTHOPHER MARTINEZ, EDWIN MAYER, JAKE MERCEDES, JUAN MISIEWICZ, ANTHONY O'BRIEN, JOEY O'NYSHKO, BENJAMIN PEDROL, CHRISTIAN QUEZADA, EDWIN SALTER, J.T.	2-1 2-3 0-1 2-3 0-2 0-0 1-0 1-5 0-1 0-0 0-0 1-2 0-1 0-0 0-1 0-0 0-0 0-1 0-0 0-1 0-0 0-1 0-1	7.01 4.92 3.89 5.84 13.50 2.65 3.23 3.76 9.00 4.91 1.35 4.76 5.40 4.05 9.00 0.00 4.05 9.00 0.00 6.07 5.13	15 13 10 16 6 13 14 10 1 1 7 7 4 6 9 5 5 16 6 2 2 2 10 6 6	0 9 9 3 3 0 0 5 5 0 0 0 1 1 8 8 0 0 0 0 0 5 5 4 4 1 1 2 2 6 6 6 0 0 2 2 3 3 0 0	0 0 0 0 0 0 0 0 0 0 0 0 0 0 0 0 0 0 0	000000000000000000000000000000000000000	0 0 0 2 0 0 0 0 0 0 0 0 0 0 0 0 0 0 0 0	25.2 53.0 34.2 24.2 6.2 17.0 30.2 38.1 1.0 7.1 4.1 6.2 11.1 11.2 33.1 13.0 6.0 6.2 2.0 2.0 24.0 8.0	34 62 41 22 15 13 23 41 7 3 17 13 31 26 8 2 6 2 2	23 38 22 16 13 6 14 17 1 8 7 2 12 13 24 21 4 0 4 2 2 1	20 29 15 16 10 5 11 16 7 15 13 4 0 3 2 0 18 1	2 3 5 1 0 0 0 2 0 0 2 0 0 2 0 0 0 1 0 0 0 1 0 0 0 0	2 5 4 3 2 1 1 4 7 0 0 1 2 1 4 8 1 0 0 0 0 0 0 0 0 0 0 0 0 0 0 0 0 0 0	9 23 20 10 4 12 8 14 1 1 9 20 4 2 0 1 21 9	35 44 21 26 7 19 25 35 1 10 6 7 9 10 27 14 4 4 8 3 0 16 10 10 10 10 10 10 10 10 10 10 10 10 10	1 0 1 0 0 0 0 1 1 3 0 0 0 0 0 0 0 0 0 0	3 9 5 3 2 9 1 3 0 6 4 2 0 3 7 3 0 0 2 1 0 3 0
* * * * * * *	BELTRAM, RIGO BENITEZ, JORGE BONILLA, FELIBERTO CANELA, JOSE CASETTA-STUBBS, DAMON ENCARNACION, FRANK ESPINAL, ERIK ESPINO, ELIAS GERBER, DAVID GUZMAN, CARLOS HABERER, JAKE HOFFMAN, NOLAN LAWS, HOLDEN MARTE, CRISTHOPHER MARTINEZ, EDWIN MAYER, JAKE MERCEDES, JUAN MISIEWICZ, ANTHONY O'BRIEN, JOEY ON'SHKO, BENJAMIN PEDROL, CHRISTIAN QUEZADA, EDWIN SALTER, J.T. SPRANGER, GRANT	2-1 2-3 0-1 2-3 0-2 0-2 0-0 1-0 1-5 0-0 0-0 1-0 0-3 0-2 0-0 1-2 0-0 0-1 0-0 0-1 0-0 0-1 0-1 0-1 0-1 0-1	7.01 4.92 3.89 5.84 13.50 2.65 3.23 3.76 6.23 1.35 4.76 6.00 0.00 6.00 0.00 6.75 9.00 6.75 1.13	15 13 10 16 6 6 13 14 10 1 7 7 4 4 6 6 9 5 16 7 2 2 2 2 2 10 6 6 6 6 6	0 9 9 3 3 0 0 0 0 1 1 8 8 0 0 0 0 0 0 5 5 4 4 1 1 2 2 6 6 6 0 0 2 2 3 3 0 0 0 0 0 0	0 0 0 0 0 0 0 0 0 0 0 0 0 0 0 0 0 0 0		0 0 0 2 0 0 0 0 0 0 0 0 0 0 0 0 0 0 0 0	25.2 53.0 34.2 24.2 6.2 17.0 30.2 38.1 1.1 4.1 6.2 11.1 11.2 33.1 11.0 6.0 5.0 6.2 2.0 24.0 8.0 6.0 6.0 6.0 6.0 6.0 6.0 6.0 6.0 6.0 6	34 62 41 22 15 13 3 41 3 17 13 3 17 13 26 8 2 0 22 1	23 38 22 16 13 6 14 17 1 8 7 2 12 13 24 21 4 0 4 2 0 1 1 8	20 29 15 16 10 5 11 16 1 4 3 1 15 13 4 0 3 2 0 18 18 18 18 18 18 18 18 18 18 18 18 18	2 3 5 1 0 0 0 2 0 1 0 0 2 0 0 2 0 1 0 0 0 0 1 0 0 0 0	2 5 4 3 2 1 1 4 7 0 0 1 2 1 4 8 1 0 0 0 0 0 0 0 0 0 0 0 0 0 0 0 0 0 0	9 23 20 10 4 12 8 14 1 5 4 4 1 1 9 20 4 2 0 2 0 1 1 1 1 1 1 1 1 1 1 1 1 1 1 1 1	35 44 21 26 7 19 25 35 1 10 6 7 9 10 27 14 4 4 8 3 0 16 10 10 10 10 10 10 10 10 10 10 10 10 10	1 0 1 0 0 0 0 1 1 3 0 0 0 0 0 0 0 0 0 0	3 9 5 3 2 9 1 3 0 6 4 2 0 3 7 3 0 0 2 1 0 3 0 1
* * * * * *	BELTRAM, RIGO BENITEZ, JORGE BONILLA, FELIBERTO CANELA, JOSE CASETTA-STUBBS, DAMON ENCARNACION, FRANK ESPINO, ELIAS GERBER, DAVID GUZMAN, CARLOS HABERER, JAKE HOFFMAN, NOLAN LAWS, HOLDEN MARTE, CRISTHOPHER MARTINEZ, EDWIN MAYER, JAKE MERCEDES, JUAN MISIEWICZ, ANTHONY O'BRIEN, JOEY ONYSHKO, BENJAMIN PEDROL, CHRISTIAN QUEZADA, EDWIN SALTER, J.T. SPRANGER, GRANT SUAREZ, MICHAEL	2-1 2-3 0-1 2-3 0-2 0-2 0-0 1-0 1-5 0-0 0-0 1-0 0-3 0-2 0-0 0-1 0-0 0-0 0-1 0-0 0-2 1-1 0-0	7.01 4.92 3.89 5.84 13.50 2.65 3.23 3.76 4.91 6.23 1.35 4.76 4.05 9.00 0.00 6.00 0.00 6.75 1.13 12.00 6.00	15 13 10 16 6 6 13 14 10 1 1 7 7 4 6 6 9 9 5 16 7 7 2 2 2 10 6 6 6 3 3	0 9 9 3 3 0 0 5 5 0 0 0 0 0 0 0 0 0 0 0 0 0 0	0 0 0 0 0 0 0 0 0 0 0 0 0 0 0 0 0 0 0	0 0 0 0 0 0 0 0 0 0 0 0 0 0 0 0 0 0 0	0 0 0 2 0 0 0 0 0 0 0 0 0 0 0 0 0 0 0 0	25.2 53.0 34.2 24.2 6.2 17.0 30.2 11.1 11.2 33.1 13.0 6.0 5.0 6.2 2.0 24.0 8.0 6.0 3.0 2.0	34 62 41 22 15 13 23 41 3 14 7 3 17 13 26 8 2 6 2 2 1 1 1 1 1 1 3 1 5 1 1 3 1 1 1 1 1 1 1 1	23 38 22 16 13 6 14 17 1 8 7 7 2 12 13 24 4 0 4 2 0 21 1 8 3	20 29 15 16 10 5 11 16 7 7 15 13 4 0 3 2 0 18 1 8 2	2 3 5 5 1 0 0 0 0 2 0 0 1 0 0 2 0 0 1 0 0 3 0 0 2 1 1	2 5 4 3 2 1 4 7 0 0 0 1 1 2 1 4 8 8 1 0 0 0 0 0 0 0 0 0 0 0 0 0 0 0 0 0	9 23 20 10 4 12 8 14 1 1 9 20 4 2 0 1 2 0 1 2 0 1 0 1 0 1 0 1 0 1 0 1 0	35 44 21 26 7 19 25 35 1 10 6 7 9 10 27 14 4 4 8 3 0 16 10 10 10 10 10 10 10 10 10 10 10 10 10	1 0 1 0 0 0 0 1 1 3 0 0 0 0 0 0 0 0 0 0	3 9 5 3 2 9 1 3 0 6 4 2 0 3 7 3 0 0 2 1 0 3 0 1 0
* * * * * *	BELTRAM, RIGO BENITEZ, JORGE BONILLA, FELIBERTO CANELA, JOSE CASETTA-STUBBS, DAMON ENCARNACION, FRANK ESPINO, ELIAS GERBER, DAVID GUZMAN, CARLOS HABERER, JAKE HOFFMAN, NOLAN LAWS, HOLDEN MATTE, CRISTHOPHER MARTINEZ, EDWIN MAYER, JAKE MERCEDES, JUAN MISIEWICZ, ANTHONY O'BRIEN, JOEY O'NYSHKO, BENJAMIN PEDROL, CHRISTIAN QUEZADA, EDWIN SALTER, J.T. SPRANGER, GRANT SUAREZ, MICHAEL SUELLENTROP, TYLER	2-1 2-3 0-1 2-3 0-2 0-2 0-0 1-0 1-5 0-0 0-0 1-2 0-1 0-0 0-0 1-2 0-1 0-0 0-0 0-1 0-1 0-0 0-0 0-0 0-1 0-1	7.01 4.92 3.89 5.84 13.50 2.65 3.23 3.76 6.23 1.35 6.23 1.35 6.00 4.91 6.00 6.00 6.00 6.00 6.75 1.13 12.00 6.00 6.00 6.00 6.00 6.00 6.00 6.00	15 13 10 16 6 6 13 14 4 10 0 1 7 7 4 4 6 6 7 7 2 2 2 10 6 6 6 3 3 14 4 10 10 10 10 10 10 10 10 10 10 10 10 10	0 9 9 3 3 0 0 5 5 0 0 1 1 8 8 0 0 0 0 0 5 5 4 4 1 1 2 2 6 6 6 0 0 2 2 3 3 0 0 0 1 1 0 0 0 0 1 1 0 0 0 0 0 0 0	0 0 0 0 0 0 0 0 0 0 0 0 0 0 0 0 0 0 0	0 0 0 0 0 0 0 0 0 0 0 0 0 0 0 0 0 0 0	0 0 0 0 0 0 0 0 0 0 0 0 0 0 0 0 0 0 0	25.2 53.0 34.2 24.2 6.2 17.0 38.1 1.0 7.1 14.1 6.2 11.1 11.2 2.0 2.0 2.0 6.2 2.0 6.2 2.0 3.0 2.0 3.0 2.0 3.0 2.0 3.0 3.0 3.0 3.0 3.0 3.0 3.0 3.0 3.0 3	34 62 41 122 15 13 3 14 7 3 3 17 7 3 3 126 8 8 2 0 0 2 15 13 13 14 15 15 16 17 17 18 18 18 18 18 18 18 18 18 18 18 18 18	23 38 22 16 13 6 14 17 1 8 7 7 2 12 13 24 4 0 4 2 1 1 8 3 3 1 1 1 8 3 1 1 1 8 1 8 1 8 1 8	20 29 15 16 10 5 11 16 7 15 13 4 0 3 2 0 18 1 8 2 7	2 3 5 1 0 0 0 0 2 0 1 0 0 2 0 1 0 0 3 0 2 2 1 1 1	2 5 4 3 2 1 4 7 0 0 0 1 2 1 4 8 8 1 0 0 0 0 0 0 0 0 0 0 0 0 0 0 0 0 0	9 23 20 10 4 12 8 14 1 5 4 4 1 1 9 20 4 2 0 1 2 1 9 2 0 1 1 1 1 1 1 1 1 1 1 1 1 1 1 1 1 1 1	35 44 21 26 7 19 25 35 1 10 6 7 9 10 27 14 4 4 8 3 0 16 10 10 10 10 10 10 10 10 10 10 10 10 10	1 0 1 0 0 0 0 1 1 3 3 0 0 0 0 0 0 0 0 0	3 9 5 3 2 9 1 3 0 6 4 2 0 3 7 3 0 0 2 1 0 3 0 1 0 3
* * * * * * * *	BELTRAM, RIGO BENITEZ, JORGE BONILLA, FELIBERTO CANELA, JOSE CASETTA-STUBBS, DAMON ENCARNACION, FRANK ESPINAL, ERIK ESPINO, ELIAS GERBER, DAVID GUZMAN, CARLOS HABERER, JAKE HOFFMAN, NOLAN LAWS, HOLDEN MARTE, CRISTHOPHER MARTINEZ, EDWIN MAYER, JAKE MERCEDES, JUAN MISIEWICZ, ANTHONY O'BRIEN, JOEY ONYSHKO, BENJAMIN PEDROL, CHRISTIAN UUEZADA, EDWIN SALTER, J.T. SPRANGER, GRANT SUABEZ, MICHAEL SUELLENTROP, TYLER SWEET, DEVIN	2-1 2-3 0-1 0-2 0-0 1-0 1-5 0-0 0-0 1-0 0-0 0-1 0-0 0-1 0-0 0-1 0-1	7.01 4.92 3.89 5.84 13.50 2.65 3.23 3.76 6.23 1.35 4.91 6.23 1.35 9.00 4.91 6.00 6.00 6.00 6.00 6.05 1.13 12.00 6.05 1.13 1.20 1.20 1.20 1.20 1.20 1.20 1.20 1.20	15 13 10 16 6 6 13 11 10 1 1 7 7 4 4 6 9 9 5 16 7 7 2 2 2 2 2 10 6 6 6 3 3 11 4 7 7	0 9 9 3 3 0 0 5 5 0 0 1 1 8 8 0 0 0 0 0 5 5 4 4 1 1 2 2 0 0 0 0 1 1 0 0 0 0 0 0 0 0 0 0	0 0 0 0 0 0 0 0 0 0 0 0 0 0 0 0 0 0 0	0 0 0 0 0 0 0 0 0 0 0 0 0 0 0 0 0 0 0	0 0 0 0 0 0 0 0 0 0 0 0 0 0 0 0 0 0 0	25.2 53.0 34.2 24.2 6.2 17.0 30.2 38.1 1.0 7.1 4.6.2 11.1 11.2 2.0 2.0 2.0 2.0 2.0 3.0 2.0 3.0 2.0 3.0 2.0 3.0 3.0 3.0 3.0 3.0 3.0 3.0 3.0 3.0 3	34 622 155 133 31 44 7 7 3 3 7 13 26 6 2 2 0 0 222 1 11 5 5 7 7 6	23 38 22 16 13 6 14 17 1 1 8 7 2 12 12 13 24 21 4 0 0 21 1 1 8 3 3 1 1 1 4 4 1 1 1 1 1 1 1 1 1 1 1 1 1	20 29 15 16 10 5 11 16 7 7 13 4 0 3 2 0 18 1 1 8 2 7 4	2 3 5 1 0 0 0 0 2 0 1 0 0 0 2 0 1 0 0 0 3 0 0 2 1 1 0 0 0 0 0 0 0 0 0 0 0 0 0 0 0	2 5 4 3 2 1 4 7 0 0 0 1 2 1 4 8 1 0 0 0 0 0 0 0 0 0 0 0 0 0 0 0 0 0 0	9 23 20 10 4 12 8 14 1 1 5 4 4 1 1 9 20 4 2 0 2 0 1 2 1 1 9 1 9 1 9 1 9 1 9 1 9 1 9 1 9 1	35 44 21 26 7 19 25 35 1 10 6 7 9 10 27 4 4 4 8 3 0 16 10 10 10 10 10 10 10 10 10 10 10 10 10	1 0 0 1 0 0 0 0 1 3 3 0 0 0 0 0 0 0 0 0	3 9 5 3 2 9 1 3 0 6 4 2 0 3 7 3 0 0 2 1 0 3 0 1 0 3 1
* * * * * * *	BELTRAM, RIGO BENITEZ, JORGE BONILLA, FELIBERTO CANELA, JOSE CASETTA-STUBBS, DAMON ENCARNACION, FRANK ESPINO, ELIAS GERBER, DAVID GUZMAN, CARLOS HABERER, JAKE HOFFMAN, NOLAN LAWS, HOLDEN MARTIE, CRISTHOPHER MARTINEZ, EDWIN MAYER, JAKE MERCEDES, JUAN MISIEWICZ, ANTHONY O'BRIEN, JOEY ONYSHKO, BENJAMIN PEDROL, CHRISTIAN GUEZADA, EDWIN SALTER, JT. SPRANGER, GRANT SUARLE, MICHAEL SUELLENTROP, TYLER SWEET, DEVIN WEGMANN, NICK	2-1 2-3 0-1 2-3 0-2 0-0 1-0 1-5 0-1 0-0 0-1 0-2 0-0 1-2 0-0 0-1 0-0 0-1 0-1 0-1 0-1 1-1 1-1	7.01 4.92 3.89 5.84 13.50 2.65 3.23 3.76 9.00 4.91 6.23 4.76 5.40 4.05 9.00 6.00 0.00 6.00 0.00 6.75 12.00 6.00 6.00 4.91 7.73 7.74 7.74 7.74 7.74 7.74 7.74 7.74	15 13 10 16 6 6 13 14 10 1 1 7 7 2 2 2 6 6 6 3 3 14 4 7 15	0 9 9 3 3 0 0 5 5 0 0 0 0 0 0 0 0 0 0 0 0 0 0	0 0 0 0 0 0 0 0 0 0 0 0 0 0 0 0 0 0 0	0 0 0 0 0 0 0 0 0 0 0 0 0 0 0 0 0 0 0	0 0 0 2 0 0 0 0 0 0 0 0 0 0 0 0 0 0 0 0	25.2 53.0 34.2 24.2 6.2 17.0 38.1 1.0 6.2 11.1 11.2 33.1 11.0 6.0 6.2 2.0 2.0 2.0 2.0 3.0 2.1 2.1 2.1 2.1 2.1 2.1 2.1 2.1 2.1 2.1	34 622 15 13 23 41 7 7 3 3 17 13 26 8 8 2 2 0 0 22 1 1 5 7 6 6 2 7 6 7 7 7 7 6 7 7 7 7 7 7 7 7 7	23 38 22 16 13 6 14 17 1 1 8 7 2 12 12 13 24 21 4 0 4 2 2 1 1 8 3 1 1 1 1 1 1 1 1 1 1 1 1 1 1 1 1	20 29 15 16 10 5 11 16 1 4 3 1 6 7 7 15 13 4 0 3 2 0 18 18 18 2 7 4 19 18 18 18 18 18 18 18 18 18 18 18 18 18	2 3 5 1 0 0 0 0 2 0 1 1 0 0 0 2 0 1 1 0 0 0 3 0 0 2 1 1 1 0 0 3 3 0 0 2 1 1 1 0 3 3 0 0 3 1 0 0 0 3 1 0 0 0 0 0	2 5 4 3 2 1 4 7 0 0 1 1 2 1 4 8 8 1 0 0 0 0 0 0 0 0 0 0 0 0 2 2 2	9 23 20 10 4 12 8 14 1 5 4 1 1 9 20 4 2 0 2 0 1 2 1 2 1 3 1 3 1 4 7 1 2 1 1 1 1 1 1 1 1 1 1 1 1 1 1 1 1 1	35 44 21 26 7 19 25 35 1 10 6 7 9 10 27 14 4 4 8 3 0 16 10 10 10 10 10 10 10 10 10 10 10 10 10	1 0 0 1 0 0 0 0 1 3 3 0 0 0 0 0 0 0 0 0	3 9 5 3 2 9 1 3 0 6 4 2 0 3 7 3 0 0 2 1 0 3 0 1 1 0 3 1 1
* * * * * * * *	BELTRAM, RIGO BENITEZ, JORGE BONILLA, FELIBERTO CANELA, JOSE CASETTA-STUBBS, DAMON ENCARNACION, FRANK ESPINO, ELIAS GERBER, DAVID GUZMAN, CARLOS HABERER, JAKE HOFFMAN, NOLAN LAWS, HOLDEN MARTE, CRISTHOPHER MARTINEZ, EDWIN MAYER, JAKE MERCEDES, JUAN MISIEWICZ, ANTHONY O'BRIEN, JOEY O'NYSHKO, BENJAMIN PEDROL, CHRISTIAN QUEZADA, EDWIN SALTER, J.T. SPRANGER, GRANT SUAREZ, MICHAEL SWEET, DEVIN WEGMANN, NICK WILLRODT, MATTHEW	2-1 2-3 0-1 0-2 0-0 1-0 1-5 0-0 0-0 1-0 0-0 0-1 0-0 0-1 0-0 0-1 0-1	7.01 4.92 3.89 5.84 13.50 2.65 3.23 3.76 6.23 1.35 4.91 6.23 1.35 9.00 4.91 6.00 6.00 6.00 6.00 6.05 1.13 12.00 6.05 1.13 1.20 1.20 1.20 1.20 1.20 1.20 1.20 1.20	15 13 10 16 6 6 13 11 10 17 7 4 4 6 9 9 5 16 7 7 2 2 2 2 2 10 6 6 6 3 3 11 4 7 7	0 9 9 3 3 0 0 5 5 0 0 1 1 8 8 0 0 0 0 0 5 5 4 4 1 1 2 2 0 0 0 0 1 1 0 0 0 0 0 0 0 0 0 0	0 0 0 0 0 0 0 0 0 0 0 0 0 0 0 0 0 0 0	0 0 0 0 0 0 0 0 0 0 0 0 0 0 0 0 0 0 0	0 0 0 0 0 0 0 0 0 0 0 0 0 0 0 0 0 0 0	25.2 53.0 34.2 24.2 6.2 17.0 30.2 38.1 1.0 7.1 4.6.2 11.1 11.2 2.0 2.0 2.0 2.0 2.0 3.0 2.0 3.0 2.0 3.0 2.0 3.0 3.0 3.0 3.0 3.0 3.0 3.0 3.0 3.0 3	34 622 155 133 31 44 7 7 3 3 7 13 26 6 2 2 0 0 222 1 11 5 5 7 7 6	23 38 22 16 13 6 14 17 1 1 8 7 2 12 12 13 24 21 4 0 0 21 1 1 8 3 3 1 1 1 4 4 1 1 1 1 1 1 1 1 1 1 1 1 1	20 29 15 16 10 5 11 16 7 7 13 4 0 3 2 0 18 1 1 8 2 7 4	2 3 5 1 0 0 0 0 2 0 1 0 0 0 2 0 1 0 0 0 3 0 0 2 1 1 0 0 0 0 0 0 0 0 0 0 0 0 0 0 0	2 5 4 3 2 1 4 7 0 0 0 1 2 1 4 8 1 0 0 0 0 0 0 0 0 0 0 0 0 0 0 0 0 0 0	9 23 20 10 4 12 8 4 1 1 1 9 20 4 2 0 1 2 1 9 2 0 1 1 3 4 7 1 1 1 1 1 1 1 1 1 1 1 1 1 1 1 1 1 1	35 44 21 26 7 19 25 35 1 10 6 7 9 10 27 4 4 4 8 3 0 16 10 10 10 10 10 10 10 10 10 10 10 10 10	1 0 0 1 0 0 0 0 1 3 3 0 0 0 0 0 0 0 0 0	3 9 5 3 2 9 1 3 0 6 4 2 0 3 7 3 0 0 2 1 0 3 0 1 0 3 1

YOUNGE	YOUNGEST MARINERS DEBUT									
MINI-MARINERS Edwin Nunez, rhp Alex Rodriguez, if Félix Hernández, rhp Ken Griffey, Jr., of	AGE 18 years, 315 days 18 years, 346 days 19 years, 118 days 19 years, 133 days	DEBUT April 7, 1982 July 8, 1994 Aug. 4, 2005 April 3, 1989								
Chris Snelling, of Mike Hampton, Ihp	20 years, 173 days 20 years, 220 days	May 5, 2002 April 17, 1993								

DOMINICAN SUMMER LEAGUE MARINERS

						W-	L RECOR	RD: 40	-32									
	BATTERS	AVG	G	AB	R	Н	2B	3B	HR	RBI	BB	S0	SB	CS	01	BP	SLG	<u>E</u> 7
	BATISTA, FREUDDY	.250	51	176	29	44	12	1	7	38	21	51	1	1	.3	41	.449	7
	BRANCHE, STEVE	.097	12	31	4	3	2	0	0	5	5	17	0	1	.2	22	.161	3
	CASILLA, YERAL	.194	49	165	17	32	13	0	2	14	20	62	0	5	.2	91	.309	6
	CASTILLO, OSIRIS	.294	61	231	27	68	9	0	0	20	24	31	6	5	.3	64	.333	11
	FRANCO, FRANCIS	.159	28	82	9	13	3	0	1	4	8	26	2	1	.2	66	.232	7
	GIL. EDWIN	.161	43	118	13	19	8	0	0	8	14	46	1	- 1	.2	61	.229	11
	GONZALEZ, JUNIOR	.231	17	39	4	9	1	0	0	4	4	5	0	0	.3	11	.256	0
	GUERRERO, ARTURO	.206	41	141	22	29	6	6	1	13	19	48	3	4	.3	13	.355	1
	HERNANDEZ, JERY	.186	45	145	19	27	5	0	2	14	16	51	4	2	.2	68	.262	10
	OMOSAKO, GUNN	.283	31	99	12	28	5	2	2	9	10	28	1	- 1	.3	72	.434	3
	PEREZ. MIGUEL	.252	59	218	44	55	8	4	3	22	27	65	11	3	.3	40	.367	2
	PEREZ, ROBERT	.248	32	105	14	26	6	0	5	18	18	34	1	3	.3	78	.448	4
	PIETERNELLA, ORTWIN	.133	9	15	2	2	Ō	Ō	Ö	1	1	3	Ó	Ō		35	.133	0
	QUERECUTO, JUAN	.243	64	243	37	59	8	2	3	29	25	54	3	6	.3	31	.329	24
	RODRIGUEZ, JULIO	.315	59	219	50	69	13	9	5	36	30	40	10	0	.4	04	.525	2
	SANTOS, DANIEL	.293		191	31	56	11	2	5	42	21	44	3	2		73	.450	18
	VELOZ, LUIS	.262	51	195	32	51	14	3	3	23	16	41	2	3	.3	13	.410	0
_	TEAM TOTAL	.245	72 2	413	366	590	124	29	39	300	279	646	48	38	.3	33	.368	124
_	PITCHERS	W-L	ERA	G	GS	CG	SH0	SV	IP	Н	R	ER	HR	HB	BB	S0	BK	
	AFANADOR, ELBIS	2-1	4.09	15	4	0	0	1	50.2	53	35	23	7	7	11	24	1	4
	ALCANTARA, LUIS	3-0	1.50	7	0	0	0	2	6.0	3	1	1	0	1	4	8	1	0
*	ALCANTARA, RAUL	2-1	6.87	18	0	0	0	2	18.1	21	15	14	0	3	17	16	0	7
	BAEZ, LUIS	1-2	5.90	19	2	0	0	3	29.0	35	19	19	0	2	12	25	2	5
	BONILLA, FELIBERTO	1-1	2.91	6	2	0	0	0	21.2	15	8	7	1	2	14	14	0	0
	CUENCA, SAUL	1-1	3.86	18	0	0	0	2	28.0	20	13	12	0	3	17	36	0	5
	CURVELO, LUIS	4-2	1.17	9	3		0	0	30.2	25	9	4	0	2	4	22	0	4
	DE LOS SANTOS, JOSIAS		4.63	14	6	1	0	0	44.2	49	32	23	1	2	14	29	0	10
*	DE LOS SANTOS, YEISEL	2-1	22.50	4	0	0	0	0	2.0	5	5	5	0	0	4	3	1	1
	ESCOBAR, MELQUIADES	0-0	5.40	4	0	0	0	0	3.1	4	2	2	0	1	4	2	0	0
	FLORIDO, DEIVY	3-2	3.47	14	9	0	0	0	62.1	57	26	24	4	1	9	48	0	4
	GERMAN, CARLOS	0-1	17.00	13	0	0	0	0	9.0	17	19	17	2	4	9	4	1	7
	GIL, EDWIN	0-0	0.00	1	0	0	0	0	2.0	1	0	0	0	0	0	0	0	0
	GONZALEZ, JUNIOR	0-0	13.50	1	0	0	0	0	0.2	2	. 1	1	0	0	2	2	0	1
	HERNANDEZ, JOSEPH	3-2	4.62	15	6	0	0	1	39.0	38	29	20	4	6	22	42	3	15
	JANUARIO, IGOR	2-1	2.16	6	0	0	0	0	8.1	5	2	2	0	0	3	11	1	1
*	MERCEDES, ANDERSON	1-2	4.00	22	0	0	0	5	27.0	28	18	12	0	5	12	20	0	4
	MERCEDES, JUAN	4-2	2.42	13	9	0	0	1	52.0	40	21	14	3	1	9	41	0	4
	NUNEZ, KELVIN	2-1	2.89	12	7	0	0	1	46.2	43	20	15	1	3	17	30	0	7
*	OZORIA, JESUS	5-3	2.19	14	5	0	0	2	49.1	37	13	12	2	3	. 7	59	0	2
*	PEREZ, BRAYAN	1-3	3.57	15	10	0	0	0	53.0	50	25	21	1	3	11	58	1	8
*	SANCHEZ, FREIQUIK	0-0	0.00	. 1	0	0	0	0	1.0	0	0	0	0	1	3	1	0	3
_	TATIZ, YEURY	0-3	5.92	12	9	0	0	0	38.0	38	30	25	4	8	20	26	0	7
	TEAM TOTAL	40-32	3.95	72	72	1	2	20	622.2	586	343	273	30	58	225	521	11	99

KEY: * - LEFTHANDED HITTER/PITCHER, # - SWITCH HITTER

Month	Year	Player	Month	Year	Player
Jan.	1977	Paul Givens, Ihp	June	1994	Jason Varitek, c
June	1977	Dave Henderson, of	June	1995	Jose Cruz Jr., of
Jan.	1978	Jim Maler, 1b	June	1996	Gil Meche, rhp
June	1978	Tito Nanni, of	June	1997	Ryan Anderson, Ihp
Jan.	1979	Mike Hood, c	June	1998	Matt Thornton, lhp
June	1979	* Al Chambers, of	June	1999	Ryan Christianson, c
Jan.	1980	Don Freeman, ss	June	2000	Sam Hays, Ihp (rd. 4)
June	1980	Darnell Coles, ss	June	2001	Michael Garciaparra, ss
Jan.	1981	Bret McAfee, ss	June	2002	John Mayberry, 1b
June	1981	* Mike Moore, rhp	June	2003	Adam Jones, ss
Jan.	1982	Wray Bergendahl, rhp	June	2004	Matt Tuiasosopo, ss (rd.3)
June	1982	Spike Owen, ss	June	2005	Jeff Clement, c
Jan.	1983	Keith Komeiji, c	June	2006	Brandon Morrow, rhp
June	1983	Darrel Akerfelds, rhp	June	2007	Phillippe Aumonte, rhp
Jan.	1984	* Calvin Jones, rhp	June	2008	Josh Fields, rhp
June	1984	Bill Swift, rhp	June	2009	Dustin Ackley, inf
Jan.	1985	Dan Larson, rhp	June	2010	Taijuan Walker, rhp
June	1985	Mike Campbell, rhp	June	2011	Danny Hultzen, Ihp
Jan.	1986	James Pritikin, of	June	2012	Mike Zunino, c
June	1986	Patrick Lennon, ss	June	2013	D.J. Peterson, inf
June	1987	* Ken Griffey Jr., of	June	2014	Alex Jackson, of
June	1988	Tino Martinez, 1b	June	2015	Nick Neidert, rhp
June	1989	Roger Salkeld, rhp	June	2016	Kyle Lewis, of
June	1990	Marc Newfield, 1b	June	2017	Evan White, 1b
June	1991	Shawn Estes, lhp	June	2018	Logan Gilbert, rhp
June	1992	Ron Villone, lhp	* First pl	ayer selec	ted in entire draft
June	1993	* Alex Rodriguez, ss		,	

MINOR LEAGUE STAFF

TONY ARNERICH

Assistant Hitting Coordinator/Catching Coordinator

Tony Arnerich enters his third season in the Mariners organization. Prior to joining the Mariners organization he worked for The Catching Academy. Arnerich launched his coaching career after retiring as a player after the 2005 season. He spent seven years (2007-14) as an assistant coach at UC Berkeley and helped lead the Golden Bears to the 2011 College World Series. He was the head coach of the St. Cloud River Bats of the Northwoods League from 2005-08, leading his team to the first half title and the league championship in the summer of 2007. Arnerich also served as a part-time assistant coach in 2007 at Sonoma State, where he earned a degree in sociology in June of 2008. As a player, Arnerich attended Santa Rosa Junior College where he was a two-time, first-team all-league selection and a 2000 first-team Junior College All-American, helping guide his team to the 1999 California Junior College World Series. He then earned a scholarship to Texas Tech, where he was second-team All-Big 12 in 2001, leading the Red Raiders to an NCAA Regional berth. His number was retired following his 2001 season, and he is now a member of the Northwoods League All-Decade Team. Arnerich signed with the Kansas City Royals after his 2001 summer season and then played in the Florida Marlins' organization from May 2004 through June 2005.

ADAM BERNERO

Performance Coach

Adam Bernero begins first season with the Mariners as Performance Coach. Prior to joining the Mariners organization spent two seasons in the Toronto Blue Jays organization as a pitching coach for Bluefield in 2018 and was the GCL Blue Jays assistant pitching coach in 2017. Adam was originally selected by the Chicago White Sox in the 24th round of the MLB June Draft from John F. Kennedy (CA) High School, but did not sign. He was selected by the Colorado Rockies in the 38th round of the 1996 MLB June Draft out of Sacramento City College. He spent parts of seven seasons in the Major Leagues (2000-06), appearing in games with Detroit, Colorado, Atlanta, Philadelphia and Kansas City. Graduatted with a bachelor's of science degree in liberal studies from Oregon State University in 2014 and received a master's degree in sports and performance psychology in 2017.

TRENT BLANK

Pitching Strategist

Trent Blank begins first season with the Mariners as Pitching Strategist. Prior to joining the Mariners organization spent four years with TMI Sports Medicine working as a Baseball Performance Specialist. Blank was originally selected by the Colorado Rockies in the 30th rounds of the 2012 MLB First-Year Player Draft out of Baylor University. He spent three season pitching in the Rockies minor league system.

JARRET DEHART

Hitting Strategist

Jarret DeHart Degins second season with the Mariners, his first as Hitting Strategist. He spent the 2018 season as the hitting coach for the Arizona League Mariners. Jarrett began coaching in the fall of 2017 where he was a Student Assistant Coach for Tulane University. His playing career started at Louisiana State University in 2013-14 and concluded at Tulane where he played from 2015-17. In addition to serving as the Student Assistant coach at Tulane for the 2017-18 season, he also worked at Baseball Player Development Systems from 2017-18 as a hitting instructor where he provided instruction to players of all ages and levels.

ALVIN DAVIS

Special Assistant, Player Development

Alvin Davis joined the Mariners Player Development Department as a part-time roving minor league instructor in 2012 and was added to the staff full-time in the same capacity prior to the 2013 season. Davis played for the Mariners from 1984-91, earning the nickname "Mr. Mariner". He was Seattle's first inductee into the Mariners Hall of Fame in 1997. Davis named American League Rookie of the Year in 1984 by the Baseball Writers' Association of America. During a 9-year baseball career, he batted .280 (1189x4240) with 568 runs scored, 220 doubles, 10 triples, 160 home runs and 683 RBI in 1206 games. Davis finished his career in the top-10 in nearly every Mariners offensive category. He was originally selected by the Seattle Mariners in the 6th round of the 1982 amateur draft out of Arizona State University. Davis resides in Riverside, CA with his wife Kim and three children.

MICHAEL FELICIANO

Rehab Coordinator

Michael Feliciano enters his second season in the Mariners organization as Minor League Rehab Coordinator. Since 2010 has served for a variety of entities as an athletic trainer, including as a Minor League trainer with the St. Louis Cardinals (2016), Oakland Athletics (2015) and Los Angeles Dodgers (2010-2011). Michael received a bachelor's degree in athletic training from Universidad de Puerto Rico in 2010 and a master's degree in athletic training from East Stroudsburg University of Pennsylvania in 2016. Michael is certified training from East Stroudsburg University of Pennsylvania in 2016. Michael is certified Athletic Trainer Certified (BOC), Performance Enhancement Specialist Certified (NASM-PES), Functional Movement Screen (FMS), Selective Functional Movement Assessment (SFMA), Y- Balance Certified (YBC) and Sound Assisted Soft Tissue Mobilization (SASTM).

DAVID FRANCO

Peak Performance Coach

David Franco enters his third season in the Mariners organization as Peak Performance Coach. He founded the company Next Level Ballplayer in 2010 where he has worked with numerous players and coaches throughout professional and college baseball. The Powell, OH, native, attended Miami University. He played baseball for four seasons (2002-05) and earned his MBA. He studied Spanish in Costa Rica Language Academy and then proceeded to live in the Dominican Republic for a year of working with ballplayers at all levels. Franco and his wife, Whitney have two daughters, Rosalie and Ella.

ROB FUMAGALLI

Performance Specialist Coordinator

Rob Fumagalli begins his 10th season in the Mariners organization, his 6th as Performance Specialist Coordinator. Rob spent the first four seasons working with various teams in the Mariners organization as a performance coach, 2009-12. He worked in the Venezuela Winter League with the Cardenales de Lara (2011-2012) and also helped set up the MLB strength and conditioning programs in Europe (2013). Rob attended Elgin Community College in Illinois, where he helped pitch the Spartans to Junior College World Series appearances in 2005 and 2006. He earned a bachelor's degree in Kinesiology from Northern Illinois University, while staying involved with baseball as pitching coach for Elgin Community College.

NATIONAL BASEBALL HALL OF FAME

Research Assistance — The Hall of Fame Library & Archive houses in excess of 2.5 million print, photo and multimedia documents. The Hall of Fame is pleased to provide assistance in baseball research and members of the media are encouraged to utilize this valuable baseball resource when ever necessary, by calling the Public Relations department at (607) 547-0215, or the Library Reference desk at (607) 547-0330.

PLAYER DEVELOPMENT STAFF (continued)

PETE HARNISCH

Special Assistant, Player Development

Pete Harnisch begins his fourth season in the Mariners organization as Special Assistant of Player Development. Prior to joining the Mariners organization, spent three seasons in the Angels organization as Special Assignment Pitching Instructor after being named to the position in June 2012. Harnisch played 18 seasons of professional baseball, including 14 at the Major League level with Baltimore (1988-90), Houston (1991-94), New York Mets (1995-97), Milwaukee (1997) and Cincinnati (1998-2001). He was originally drafted by the Baltimore Orioles in the first round (27th pick) of the 1987 draft. The New Jersey native enjoyed his best season in 1993 where he went 16-9 with a 2.98 ERA (72 ER, 217.2 IP) with a league-leading four shutouts for the Astros. The 1991 All-Star pitched to a career 111-103 record with a 3.89 ERA (846 ER, 1959.0 IP) and 1,368 strikeouts. Pete attended North High School in Commack, NY before playing collegiate ball at Fordham University. He and his wife Donna have two sons Jack and Nick.

MOISES HERNANDEZ

Rehab Coach

Moises Hernandez begins fourth season in the Mariners organization, his first a rehab coach. He made his coaching debut in 2016 as a pitching coach for Short-A Everett and spent the 2017 season as pitching coach for the AZL Mariners and the 2018 season with Everett. He is the older brother of Mariners pitcher Felix Hernandez. Moises spent 12 seasons pitching in the minor leagues for Baltimore (2003-05), Atlanta (2006-09) and Seattle (2010-14).

FORREST HERRMANN

Pitching Strategist

Forrest Herrmann begins first season with the Mariners as Pitching Strategist. Prior to joining the Seattle organization, Forrest spent 3 years at Premier Pitching Performance in St. Louis, MO, including being the Director of Pitching Development in 2018. He played Division 1 baseball at the University of Evansville, where he graduated with honors in business administration. While at UE, Forrest implemented many of P3's teachings into the pitching development program at UE.

CESAR NICOLAS

Latin America Development Coordinator

Cesar Nicolas begins fourth season in the Mariners organization, his first as Latin America Development Coordinator. Cesar spent two season as Manager of the Dominican Summer League Mariners and served as hitting coach for Single-A Clinton in 2016. Prior to joining the Mariners organization spent three years in Business Development with USA Distributors, Inc. He was drafted by the Arizona Diamondbacks in the 5th round of the 2004 MLB June Draft out of Vanderbilt (TN) University. He appeared 7 seasons in the minor leagues with Arizona (2005-2009) and Detroit (2010-11) and also played in two seasons in the Independent Leagues (2012-13). He resides in Miami, FL.

HUGH QUATTLEBAUM

Hitting Coordinator

Hugh Quattlebaum begins his second season as in the Mariners organization as Hitting Coordinator. Prior to joining the Mariners organization he was a coaching and consulting in Southern California. Hugh attended Amherst College in Amherst, MA. He was selected by the Detroit Tigers in the 25th round of the 2000 MLB First-Year Player Draft. He spent four seasons in the minor leagues with the Tigers (2000-02) and Orioles (2003) organizations. His brother, Gus is Vice President of Professional Scouting for the Boston Red Sox. Hugh and his wife Whitney Frink have two children: Broxon and Hayes.

AARON REIS

Assistant Performance Coordinator

Aaron Reis begins his fifth season in the Mariners player development department, his first as Assistant Performance Coordinator. Aaron spent three seasons a the Performance Coach with the Mariners AA affiliate (2016 with AA Jackson). He also spent the 2015 season with High-A High Desert in the California League. Prior to joining the Mariners organization spent two seasons with the Kansas City Royals as a minor league strength and conditioning coach, including the 2013 season with the AZL Royals and the 2014 season with Lexington in the South Atlantic League. He was awarded the PBSCCS Arizona League Strength and Conditioning Coach of the Year following the 2013 season. Also in 2013 he interned at EXOS (formerly Athletes' Performance) where he trained a variety of professional athletes from the Olympics and MLB along with the corporate and college prep population. In 2012 he was also a Sports Performance Intern at Stanford University. He earned his Master's of Science in Exercise Physiology from Southern Illinios University Edwardsville (2013) and Bachelor's of Science in Exercise and Sports Science with a Minor in Sports Psychology from University of Evansville (2010).

CARSON VITALE

Field Coordinator

Carson Vitale begins his second season in the Mariners organization as Field Coordinator. Prior to joining the Mariners organization he spent two seasons as the International Field Coordinator for the Los Angeles Dodgers (2016-17). He also spent four seasons in the Player Development department for the Los Angeles Angels, including two seasons as the hitting coach for Rookie AZL Angels (2012) Rookie Orem in the Pioneer League (2013) and two seasons as the Manager for the DSL Angels (2014-15). Carson graduated from Creighton University in 2010 with a Bachelors of Arts degrees in Advertising and Public Relations. He was selected by the Texas Rangers in the 38th round of the 2010 MLB First-Year Player Draft and spent two seasons playing in the minor leagues for the Rangers. Carson and his wife, Lucy resides in Omaha, NE.

JIMMY VAN OSTRAND

Peak Performance Coach

Jimmy Van Ostrand begins his second in the Mariners organization. He spent the previous two seasons as a Peak Performance Coach in the Mariners organization and was also the assistant hitting coach for Double-A Arkansas in 2018. Van Ostrand was the Director of Player Development at the University of Arizona in 2016. Prior to joining the University of Arizona, he served as a volunteer coach for Boston College for two seasons (2014, 2015). He also helped coach outfielder Chris Shaw, who was drafted as the 31st overall pick by the San Francisco Giants in the 2015 MLB Draft. Van Ostrand also brings eight years of international and minor league playing experience. The Vancouver, B.C., native had been a member of the Canadian National Baseball Team since 2007. He played in the 2013 World Baseball Classic, three Baseball World Cups, the 2008 Summer Olympics and the 2011 Pan American Games. He drove in the only two runs for his team in the Pan Am Championship game to lead Canada to a 2-1 victory and the gold medal over the United States. In the Olympics, he was 4-for-14 with two RBI and helped the Canadians bring home bronze medals in both the 2009 and 2011 World Cups. Van Ostrand played for California Polytechnic State University (San Luis Obispo) in 2005 and 2006. He earned NCAA West Region Scholar-Athlete and first-team all-conference honors. He was drafted in the eighth round by the Houston Astros in the 2006 MLB First-Year Players Draft and spent eight seasons playing in the minor leagues, reaching the Triple-A level. In 2011, he earned Houston Astros MiLB Organizational All-Star honors, playing for the Corpus Christi Hooks. Van Ostrand retired from baseball following the 2013 season, finishing his career with the Triple-A Syracuse Chiefs in the International league. Van Ostrand earned his Bachelor's degree in kinesiology from Cal Poly in 2008.

JOHN WALKER

Athletic Training Coordinator

John Walker begins his second season as in the Mariners organization as Athletic Training Coordinator. Prior to joining the Mariners he spent 10 years as a TPI Certified Golf Fitness Instructor at Maximum Golf Performance in Cincinnati, OH. He evaluated and prescribed golf specific workouts for golfers of all ages and skill level in efforts to enhance performance and pervent injury. He spent five years at a physical therapist at Gentiva Health Services (2012-17), 1 year a clinical specialist at Drayer Physical Therapy Institute (2011-2012) and three years as a physical therapist at Beacon Orthopaedics & Sports Medicine (2008-2011). He also spent six years in the Cincinnati Reds organization as a Minor League Rehabilitation Coordinator (2004-06), Major League Physical Therapist (2006-2008) and Physical Therapy team member (2008-10). John earned a master's degree in physical therapy from East Carolina University in 2002.

MAX WEINER

Pitching Coordinator

Max Weiner begins his first season as in the Mariners organization as Pitching Coordinator. Prior to joining the Mariners organization, Weiner made his professional coaching debut in 2018 as a pitching coach for the AZL Indians 2. He spent the 2017 season as the pitching coach for St. Petersburg College (Junior College) in Florida. He led the Titans staff to a 3rd place finish in the Suncoast Conference (NJCAA) with a 3.94 intra-conference ERA. The right-handed pitcher played High School ball for Riverside Military Academy in Gainesville, GA, where he earned All-Region honors. He also played for Lake Sumter State College (2015-2016) and transferred to Division I Florida International University, but did not appear in game action for the Panthers. Weiner founded and operated The Arm Farm LLC, a performance development and player services company based out of Miami, FL. Weiner provided private consultation to coaches across the country regarding pitching development and programming.

DAN WILSON

Special Assistant, Player Development

Dan Wilson begins his sixth season as in the Mariners organization, his second as a Special Assistant for Player Development. He spent the 2014-15 seasons as the Mariners Minor League Catching Coordinator and the 2016-17 as the organization's Defensive Coordinator. Since retiring, he has been part of the Mariners organization both on and off the field in a variety of roles. In 2012 was inducted into the Mariners Hall of Fame. Wilson played more games as a catcher than any other player in Mariners history (1,281) and also ranks amongst the Top 10 in a bevy of Mariners offensive categories including, games played (1,251), hits (1,071), extra-base hits (308), total bases (1,568), doubles (207), RBI (508), at-bats (4,085) and runs scored (433). Wilson was selected in the first round, seventh overall, by the Cincinnati Reds in 1990 out of the University of Minnesota. He was also a member of the Barrington (IL) Little League team that finished 3rd in the Little League World Series in Williamsport, Penn. Wilson was the Campaign Chair with his wife Annie for the United Way of King County's 2012-13 Annual Campaign, including raising \$1.2 million during the 2013 All-Star Classic softball game at T-Mobile Park. He also works closely with Seattle's First Place School as well as the adoption agency All God's Children International and Seattle Children's Hospital. Wilson played in 14 Major League seasons for the Mariners (1994-2005) and Reds (1992-93). Wilson resides in Seattle with his wife, Annie, and their four children: daughters Sofia and Josephine and sons Elijah and Abraham.

AAA TACOMA RAINIERS

DAREN BROWN

MANAGER

Brown enters his 19th season in the Mariners organization. He begins his second stint as manager of the Rainiers, after managing Tacoma previously from 2007-2013. Brown spent seven seasons as manager of Tacoma and ranks as the winningest manager in Tacoma franchise history (433 wins). Prior to rejoining the Rainiers, Brown spent three seasons a manger of the Mariners Double-A affiliate. He spent the 2014 and 2015 seasons as the Mariners Minor League Bunting and Baserunning Coordinator before returning to managing. Brown led AA Jackson to an 84-55 record, en route to a 2016 Southern League Championship and named Southern League Manager of the Year in 2016. He was added to the Mariners coaching staff as the third base coach on May 2, 2013 for the remainder of the season. Opened the 2010 season as manager of Tacoma before being named the Mariners interim manager on Aug. 9; went 19-31 (.380) at the helm of the Mariners. Managed the Rainiers to the top of the PCL standings (61-54) prior to being promoted to Seattle. He was selected as the manager of 2010 PCL AAA All-Star Game. Led the Rainiers to a PCL North Division championship in 2009 (74-70). He managed AA San Antonio in 2006, High-A Inland Empire from 2004-05, A Wisconsin in 2003 and High-A San Bernardino in 2001 and 2002. Brown spent 1994-2000 with the independent league Amarillo (TX) Dillas. He was the club's manager from 1998-2000, compiling a 203-77 (.725) record which included winning the Texas-Louisiana League Championship in 1999. He was named Panhandle Sports Hall of Fame Baseball Man of the Year in 1999. Along with his coaching duties with Amarillo, compiled a 60-24 record as a starting pitcher from 1994-99. He was named to the league All-Star team from 1995-98 and was named the league's Most Valuable Pitcher in 1995, 1997 and 1998. He finished his pro career with a 90-49 overall record. He was originally selected by Toronto in the 29th round of the 1989 June draft. He resides in Amarillo, Texas, with wife, Cindy, and daughter Chloe Lynn.

MANAGERIAL RECORD

YEAR	CLUB	LEAGUE	w	L	PCT.	FINISH
1998	Amarillo	Tex-LA (ind.)	64	20	.762	1st in division
1999	Amarillo	Tex-LA (ind.)	63	21	.750	1st in division/won championship
2000	Amarillo	Tex-LA (ind.)	76	36	.679	1st in division
2001	San Bernard	lino CAL	76	64	.543	4th/1st in division
2002	San Bernard	lino CAL	77	63	.550	1st/T2nd in division
2003	Wisconsin	MID	69	66	.511	2nd/7th in division
2004	Inland Empir	re CAL	77	63	.550	2nd/2nd in division
2005	Inland Empir	re CAL	58	82	.414	5th/5th in division
2006	San Antonio	TEX	60	78	.435	4th/4th in division
2007	Tacoma	PCL	68	76	.472	3rd in division
2008	Tacoma	PCL	80	64	.556	2nd in division
2009	Tacoma	PCL	74	70	.514	1st in division
2010	Tacoma	PCL	61	54	.530	1st in division/won championship*
	SEATTLE	AL	19	31	.380	
2011	Tacoma	PCL	70	74	.486	2nd in division
2012	Tacoma	PCL	63	81	.438	4th in division
2013	Tacoma	PCL	76	68	.527	2nd in division
2016	Jackson	SOU	84	55	.604	1st in division/won championship
2017	Arkansas	TEX	65	75	.464	4th in division
2018	Arkansas	TEX	71	68	.511	2nd in division
Career	MiLB Totals		1,227	1,112	.525	
Career	MLB Totals		19	31	.380	

*named Mariners interim manager on Aug. 9, 2010.

LANCE PAINTER

PITCHING COACH

Lance Painter begins his 14th season in the Mariners organization, his fourth as pitching coach with Triple-A Tacoma. Painter spent three seasons pitching coach with Jackson (2015 & 2010-12) and served as pitching coach with High Desert (2008, 2013), Clinton (2009), and Wisconsin (2006-07). Painter pitched professionally from 1990-2003, spending time in the San Diego, Colorado, St. Louis, Toronto and Milwaukee organizations, including 10 seasons in the Major Leagues. He attended the University of Wisconsin. Painter was born in England and became naturalized U.S. citizen in 1994. He resides in Gilbert, Ariz., with wife Kelly, daughters Jordan and Madison, and son Jake.

ROY HOWELL

HITTING COACH

Roy Howell begins his eighth season in the Mariners organization, his first including the last four seasons as the Mariners Double-A affiliate's hitting coach. He managed the Tacoma Rainiers in 2014, replacing Rich Donnelly, who was originally tabbed as the team's skipper before being named the Mariners Major League third base coach in Spring Training. He served as coach for the High Desert Mavericks in 2012 and 2013. Prior to his tenure with Seattle, he spent the 2011 season as the manager for the Road Warriors travel team in the Atlantic League. He was also manager of the San Luis Rattlers in the California Collegiate League (2007-2010). He spent six seasons with the San Diego Padres minor league department (2000-05), including three seasons as manager at Short-A Eugene (2003-05) and three seasons as manager at Triple-A Portland (2000-02). Howell was selected by Texas in the first round of the 1972 draft out of Lompoc (CA) High School. He played in parts of 11 seasons in the Majors with Texas (1974-77), Toronto (1977-80) and Milwaukee (1981-84), batting .261 with 80 homers and 454 RBI in 1,112 games. He was an AL All-Star with Toronto in 1978 and played for Milwaukee in the 1982 World Series. He resides in Shell Beach, CA with his wife Carla and sons Troy and Daniel.

CONSECUTIVE RECORDS Mariners record for consecutive games with a									
Stat	Games	Player	Dates						
Hit	27	Ichiro	May 6-June 3, 2009						
Double	7	Jim Presley	May 8-14, 1986						
Triple	3	Ichiro	Sept. 25-29, 2006						
	3	Dan Meyer	July 7-10, 1979						
Home Run	8	Ken Griffey Jr.	July 20-28, 1993						
RBI	9	Edgar Martinez	Aug. 12-20, 1995						
Extra-Base Hit	10	Ken Griffey Jr.	July 19-29, 1993						
Multi-Hit	8	Desi Relaford	Aug. 31-Sept. 9, 2002						

THE CYCLE

Adrián Beltré became the fourth player in club history to hit for the cycle Sept. 1, 2008 at Texas...Beltré went 5-for-6 with 5 runs scored...he completed the cycle by hitting a home run in the second inning, single in the fourth and sixth innings, double in the seventh inning and triple in the 8th inning...Beltré also tied a club record with 5 runs scored and became the first player in club history to score 5 runs and record 5 hits in the same game...here is a list of the four Mariners who have hit for the cycle:

Jay Buhner: June 23, 1993 vs. Oakland (4x7, 2 R, 4 RBI) **Alex Rodriguez:** June 5, 1997 at Detroit (4x6, 3 R, 2 RBI) **John Olerud:** June 16, 2001 at San Diego (4x5, 3 R, 2 RBI) **Adrián Beltré:** Sept. 1, 2008 at Texas (5x6, 5 R, 3 RBI)

QUALIFYING NUMBERS

To qualify for the **batting**, **slugging** or **on-base percentage** championship, a player must have a minimum of 502 plate appearances or 3.1 plate appearances per number of his team's games.

To qualify for the **ERA** title, a pitcher must have at least 162.0 innings pitched.

To qualify for the **Fielding** championship:

- a catcher must have played in at least 81 games.
- an infielder or outfielder must have played in at least 108 games.
- a pitcher must have at least 162.0 innings pitched.

AA ARKANSAS TRAVELERS

MITCH CANHAM

MANAGER

Mitch Canham begins his fourth season in the Mariners organization, his first as manager for Arkansas. He spent the last two season as manager for High-A Modesto (2018-18). He lead the Modesto Nuts to a 2017 California League Championship, including going 6-0 in the postseason. After wrapping up his professional career in 2014, began his managerial debut with the Clinton LumberKings. He led the LumberKings to an 86-56 recorded in 2016, the best overall record in the Midwest League. He received the Dave Henderson Minor League Staff Member of the Year by the Seattle Mariners following the 2016 season. Canham was drafted by the St. Louis Cardinals in the 41st round of the 2006 MLB June Draft from Oregon State University, but did not sign. He was selected by the San Diego Padres in the 1st round (57th overall) of the 2007 MLB June Draft from OSU. He played in eight minor league seasons with San Diego (2007-10), Oakland (2011), St. Louis (2012). Kansas City (2013) and Washington (2014), appearing in a combined 542 games. He graduated from Lake Stevens (WA) High School in 2002 and Oregon State University with a Bachelor of Arts in Business with an emphasis in business management. While at Oregon State, he was a leader of the Student Athletic Advisory Committee, an Academic All-American, a national representative for the PAC-10 and a two time National Champion. Canham is the founder and CEO of BASE By Pros LLC, an organization that provides personalized baseball instruction and mentorship to kids across the country. He resides in Marysville, WA with his wife Marlis and two children.

MANAGERIAL RECORD

YEAR	CLUB	LEAGUE	W	L	PCT.	FINISH
2016	Clinton	MID	86	56	.606	1st in division/lost in championship
2017	Modesto	CAL	74	66	.529	1st in division/won in championship
2018	Modesto	CAL	62	78	.443	1st in division/won in championship
Career	MiLB Totals		222	200	.526	

PETE WOODWORTH

PITCHING COACH

Pete Woodworth enters his fourth season with the Mariners organization, his first as pitching coach for Arkansas. He spent the 2017 and 2018 seasons as a pitching coach for High-A Modesto. Woodworth joined the organization after being named pitching coach for the Clinton LumberKings on June 22, 2016. He came to the Mariners organization from his alma mater Florida Gulf Coast University, where he served as the team's pitching coach for the past two seasons. He played for the Eagles from 2007-10, where he compiled a 25-9 career record, making him the school's all-time wins leader. In his senior season, he went 9-2 as part of a pitching staff that included 2010 first round pick and four-time MLB All-Star for the Chicago White Sox, Chris Sale. After the 2010 season, Woodworth signed as a free agent with the Tampa Bay Rays, and pitched for the GCL Rays in 2010 before returning to Florida Gulf Coast as a volunteer assistant coach from August 2011 until February 2012. With the GCL Rays, he posted a 2.42 ERA in 26 innings pitched over 17 appearances. From there he served as an area scout for the Rays before joining the coaching staff at Nova Southeastern University.

KYLE WILSON

HITTING COACH

Kyle Wilson enters his first season with the Mariners organization as hitting coach for Arkansas. Prior to joining Mariners, he spent the last 4 years as owner and general manager of TPA in Apex, NC. Kyle has done over 5500 individual lessons, ranging from youth baseball players, all the way up to professional athletes. He has also ran NC State Baseball Camps, coached several travel/showcase teams, trained and coached numerous players go on to play collegiate baseball. At Hill College in the North Texas Junior College Athletic Conference, Kyle was a two time all-conference selection while batting .380 with a .502 on-base percentage and .651 slugging percentage as a sophomore. He spent his junior and senior seasons with NC State Wolfpack. Kyle was originally selected by the Chicago Cubs in the 31st round of the 2008 MLB First-Year Player Draft, but choose to attend college. He was selected again in the 24th round of the 2010 MLB First-Year Player Draft by the San Francisco Giants.

HIGH-A MODESTO NUTS

DENNY HOCKING

MANAGER

Denny Hocking begins his third season in the Mariners organization, his first as Manager for Modesto. Managed A Clinton in 2018 and spent the 2017 season as hitting coach for Triple-A Tacoma. Prior to joining the Mariners organization spent four seasons in the Angels organization, including the 2016 season as Infield Coordinator. He spent the 2014 and 2015 seasons as manager of High-A Inland Empire after a year with Arizona League Angels in 2013. He was named Angels' Preston Gomez Manager of the Year in 2013. Hocking spent the previous two seasons as Baltimore's field coach for their Double-A affiliate in Bowie. After a 16-year playing career, the Southern California native retired following the 2005 season before reentering the game as a coach in 2010. His initial coaching job came as Single-A Frederick Keys (Baltimore) hitting coach in 2010. He was named fielding coach for the Bowie Baysox the following season. The 13-year Major League veteran compiled a .251 (591/2358) career average with 25 home runs and 226 RBI in 954 games with Minnesota (1993-2003), Colorado (2004) and Kansas City (2005). He played for 2002 Twins team that squared off against the Angels in the American League Championship Series. He set an American League record for errorless starts at second base with 113 from Sept. 16. 1993-Sept. 13, 1999. Hocking Made his Major League debut Sept. 10, 1993 at Texas as a pinch-runner in the first game of a doubleheader and recorded his first hit in game two off Charlie Liebrandt. When he reached the Major Leagues, he became the lowest-drafted player in Twins history to reach the big leagues. He was originally drafted by the Twins in the 52nd round of the 1989 draft. 1988 graduate of West Torrance (CA) HS, where he played baseball and basketball. He attended El Camino CC, where he majored in journalism. His Grandfather Frank Hocking played football at Penn State and his aunt, Pamela Arndt, was an alternate on the USA Track and Field team for the 1964 Pan-American game. In between his playing and coaching days, hosted a national baseball show for FOX Sports Radio.

MANAGERIAL RECORD

YEAR	CLUB	LEAGUE	W	L	PCT.	FINISH	
2013	AZL Angels	AZL	30	26	.536	2nd in division/lost in first round	
2014	Inland Empire	CAL	62	78	.443	5th in division	
2015	Inland Empire	CAL	61	79	.436	4th in division	
2018	Modesto	CAL	69	70	.496	6th in division	
Career	Mil R Totale		222	253	467		

ROB MARCELLO

PITCHING COACH

Rob Marcello begins his first season in the Mariners organization as pitching coach for High-A Modesto. Prior to joining the Mariners organization was the Director of Operations and Co-Owner of TLA in Orlando, FL. Rob began his collegiate pitching career at Indian River State College before transferring to Division 1, Appalachian State University. He was a nationally recognized player and ranked in the Top 200 by Baseball America in 2013. That same year he began his professional career after being drafted in the 17th round by the Philadelphia Phillies. After concluding his pitching and playing career, Rob joined the coaching staff right back where he started, Indian River State College. Since then he has also been a head pitching coach at St. Petersburg College in Clearwater, FL and on the coaching staff at Rollins College in Winter Park, FL.

JOSE UMBRIA

HITTING COACH

Jose Umbria begins his ninth season in the Mariners organization, his first as hitting coach for Modesto. Umbria was named the 2018 Dave Henderson Minor League Staff Member of the Year. He spent the 2018 season as a hitting coach for A Clinton, the 2017 season with the AZL Mariners and the 2015 and 2016 seasons as manager of the Dominican Summer League Mariners. He also spent the 2014 as coach for the AZL Mariners and the 2010-2013 seasons as a coach for the Venezuelan Summer League team. Prior to joining the Mariners, coached in the Paralela League with Lara in 2008. Umbria originally signed by the Toronto Blue Jays as a non-drafted free agent in 1995 and played in the minor leagues until 2005. He won the 2004 Eastern League Championship while playing for the New Hampshire Fisher Cats. He played with Alexandria in the Independent League for two seasons (2007-08). He resides in Barquisimeto with wife Yelitza and daughter Marian Alicia.

A WEST VIRGINIA POWER

DAVE BERG MANAGER

Dave Berg enters his third season with the Mariners organization, his first a manager for A West Virginia. He spent the 2018 season as hitting coach for Triple-A Tacoma. Prior to joining the Seattle organization, he spent seven years as part of the Miami Marlins Player Development department. Berg managed AA Jacksonville in 2015 and 2016. He spent 2014 as Greensboro's manager following a one-year stint as infield coordinator for the Marlins' Minor League system. He also spent the 2012 season as manager of Greensboro, leading them to the South Atlantic League Championship Series. He also managed the Jamestown Jammers for two years prior to 2012. Berg returned to the Marlins' organization in 2010, following a seven-year Major League career. Berg was selected by the Marlins out of the University of Miami in the 38th round of the 1993 First-Year Player Draft. When he made his Major League debut for the Marlins on April 2, 1998, he became the lowest-ever draft pick by the Marlins to reach the Major Leagues. He hit a career best for the Marlins in 1998 with a .313 average. Following the 2001 season, Berg signed with Toronto where he played for three seasons. He retired following the 2006 season. Berg hit .269 in 582 Major League contests and .288 in 665 Minor League games, while playing primarily in the infield. The Roseville, Calif., native currently makes his home in Roanoke, Texas.

ALON LEICHMAN

PITCHING COACH

Alon Leichman begins his third season in the Mariners organization, his first as the West Virginia pitching coach. Spent the 2018 season as the pitching coach for the DSL Mariners and in 2017 served as Coordinator of Organizational Learning. In 2016 was the pitching coach for the Yarmouth-Dennis Red Sox of the Cape Cod Baseball League, helping lead the team to a 2016 Championship. Leichman competed for the Israeli national baseball team in International Tournaments. He also represented the Israeli national baseball team during 2013 World Baseball Classic and was also the bullpen coach for Israel at the 2017 World Baseball Classic qualifier. Became the First Israeli to represent Israel in the MLB European Academy which included coaches from MLB such as Barry Larkin, Rod Carew Lee Smith and Bruce Hurst. Leichman came to the United States after spending three years in the Israeli Army. Attended Cypress College for three years from 2011-13 and was a member of the baseball team for three seasons, red-shirting in 2011 due to injury. Aided Chargers to the 2013 CCCAA state title. Also spent three seasons at UC San Diego (2014-16), including a medical red-shirt in 2014.

ERIC FARRIS

HITTING COACH

Eric Farris begins third season in the Mariners organization, his first as a hitting coach for A West Virginia. In 2018 was the hitting coach for the Arizona League Mariners and prior to that worked in both the Mariners Player Development and Scouting Department during the 2017 season. Farris was selected by the Milwaukee Brewers in the 4th round of the 2007 MLB First-Year Player Draft. He hit .281 (1021x3636) with 479 runs scored, 162 doubles, 18 triples, 35 home runs, 351 RBI and 238 stolen bases in 963 career minor league games over 9 seasons the Milwaukee (2007-12) and Minnesota (2013-15) organizations. He also appeared in 14 Major League games with the Brewers over the 2011 and 2012. Farris graduated from Hamilton High School in Chandler, Arizona. With the Huskies, he hit .469 with 41 RBI and 50 runs scored, as well as 14 stolen bases, to lead them to back-to-back state titles. He was a Collegiate Baseball/TPX All-American and was named Arizona Player of the Year by the East Valley Tribune and the ABCA. He was selected in the 42nd round in the 2004 MLB First-Year Player Draft by the Atlanta Braves, but chose to play college with the Loyola Marymount Lions. He played three seasons with the Lions and was a semifinalist for the Golden Spikes Award in 2007.

ROOKIE QUALIFICATIONS

A player shall be considered a rookie unless, during a previous season or seasons, he has (a) exceeded 130 at bats or 50 innings pitched in the Major Leagues; or (b) accumulated more than 45 days on the active roster of a Major League club or clubs during the period of 25-player limit (excluding time in military service and time on the disabled list).

SHORT-A EVERETT AQUASOX

JOSE MORENO

MANAGER

Jose Moreno begins his 19th season in the Mariners organization, his third as Manager of Short-A Everett. Prior to 2017, spent four seasons as Latin American Field Coordinator. He managed Pulaski in 2009 and 2012, Everett in 2008, 2009 and 2010 and High Desert in 2011. In 2010 he led Everett to the Northwest League Championship, the franchise's first title since 1985. He finished with 49 wins, most by an Everett club (previous was 44 in 2002), and tied a franchise record equaled by the 1987 Everett Giants. He led the Peoria Mariners to an Arizona League Championship with a 37-19 record in 2007. He was manager for the Mariners Venezuelan Summer League team from 2001-2006. Moreno also spent five seasons the third base coach with Cardenales de Lara in the Venezuelan Winter League (2005-09). He resides in Peoria, Ariz., with wife, Milexa Elena, and daughters, Arantxa Andreina and Albani Andreina, and son Andy Jose.

MANAGERIAL RECORD

YEAR	CLUB	LEAGUE	W	L	PCT.	FINISH
2007	Peoria	AZL	37	19	.661	1st/2nd in division
2008	Everett	NWST	32	44	.421	4th in division
2009	Pulaski	APPY	28	36	.438	4th in division
2010	Everett	NWST	49	27	.645	1st in division/NWST LG. Championship
2011	High Desert	CAL	59	81	.421	4th in division
2012	Pulaski	APPY	29	38	.433	5th in division
2017	Everett	NWST	36	40	.474	4th in division
2018	Everett	NWST	38	38	.500	2nd in division
Career	Totals		308	323	.488	

ARI RONICK

PITCHING COACH

Ari Ronick begins his first season in the Mariners organization as pitching coach for Short-A Everett. Prior to joining the Mariners organization ran Ronick's Baseball Academy in Missoula, MT. Has taught baseball to athletes of all ages in Oregon, Colorado, Idaho, and Montana and since 2010 has combined knowledge of fundamentals learned in professional baseball with an understanding of biomechanics, performance, and injury prevention learned in the classroom. Ari was originally selected by the Cincinnati Reds in the 38th rounds of the 2007 MLB Draft, but choose to return the University of Portland for his senior season. He was selected the following year by the San Francisco Giants in the 12th round of the 2008 MLB First-Year Player Draft. He spent 5 seasons in the Giants minor league system and also played two seasons in the Independent Leagues before retiring.

JOE THURSTON

HITTING COACH

Joe Thurston begins his third season in the Mariners organization, his first as hitting coach for Everett. Spent the 2017 and 2018 seasons as hitting coach for Modesto. Prior to joining the Seattle organization, Thurston began his career as a professional coach with Rookie Billings in the Cincinnati Reds organization. His 16-year (1999-2015) playing career spanned parts of 7 seasons in the big leagues with the Dodgers, Phillies, Red Sox, Cardinals and Marlins. Thurston's only Major League home run came on May 1, 2009 at Washington, when he connected off the Nationals Logan Kensing. Thurston graduated from Vallejo high school in Vallejo, California. He was originally selected in 1997 by the Boston Red Sox in the 45th round (1,332nd overall) of the Major League Baseball draft, but did not sign with them and instead went to Sacramento City College, for which he delivered the game-winning hit to lead the Panthers to the 1999 state championship. He was drafted again in 1999, this time by the Los Angeles Dodgers in the 4th round (134th) of the 1999 Major League Baseball draft. Thurston grew up in and still resides in Fairfield, CA.

GOLD GLOVE LEGACY

The Mariners had at least one player win a Gold Glove winner in 24 consecutive seasons from 1987-2010. The streak started in 1987 when pitcher Mark Langston became the first Mariner ever to win a Gold Glove. Since 1998, the Mariners have captured 24 Gold Gloves (Ichiro - 10, Boone - 3, Olerud - 3, Griffey Jr. - 2, Cameron - 2, Beltre - 2, Gutierrez - 1, Seager - 1).

ROOKIE PEORIA MARINERS

ZAC LIVINGSTON

MANAGER

Zac Livingston begins third season in the Mariners organization as Manager for the Arizona League Mariners. In 2016, he led the Mariners to an Arizona League Championship; the Mariners went 31-24 Arizona League West, which was the 2nd-best record in the Arizona League West Division and T4th-best record in the league. Livingston was selected by the Los Angeles Angels in the 34th round of the 2012 MLB First-Year Player Draft from Arizona Christian University (Phoenix, AZ). Livingston spent parts of four seasons in the Angels farm system, appearing in 54 career games. He graduated from Millennium High School in Goodyear, Arizona.

MANAGERIAL RECORD

YEAR	CLUB	LEAGUE	W	L	PCT.	FINISH
2016	Peoria	AZL	31	24	.564	1st in division/Arizona Lg. Championship
2017	Peoria	AZL	31	25	.553	1st in division
2018	Peoria	AZL	16	38	.296	4th in division
Career	MiLB Totals		78	87	.473	

YOEL MONZON

PITCHING COACH

Yoel Monzon begins fourth season in the Mariners organization as Pitching Coach for the Arizona League Mariners. He originally signed as a non-drafted free agent by the Colorado Rockies on May 21, 1999. He spent four seasons in the minor leagues (1999-2002) and one season in the Cleveland organization (2003). He resides in Miami, FL.

CONNOR DAWSON

HITTING COACH

Connor Dawson begins his first season in the Mariners organization as hitting coach for Rookie Arizona League Mariners. He will spend the first half of the year as hitting coach for Marshalltown Community College before joining the AZL Mariners in June. Prior to joining the Mariners organization he spent four years as a private instructor and coach for the KC Bullets college prep baseball program. During the 2015-16 school years, Dawson coached at St. Thomas Aquinas High School, winning a High School State Championship and assisting in the development of two MLB draft picks. Dawson made his way back to Benedictine as an assistant coach in the 2018 season and spent the 2018 summer at 108 Performance as an MLB consultant. Connor attended Neosho County Community College after graduating from Olathe North High School. At Neosho, he was a part of two Neosho teams that combined for over 80 wins, along with being a member of the 2013 Neosho team that finished 5th place at the NJCAA World Series.

ISAAC RUIZ

EQUIPMENT MANAGER

Isaac Ruiz begins his 13th season in the Mariners organization, his seventh since being promoted to Minor League Equipment Manager. Prior to his promotion, he spent six season with the Mariners as assistant minor league clubhouse manager after joining the Mariners organization during Instructional League in 2006. Ruiz worked with the Milwaukee Brewers during Spring Training in 2005 and 2006 and the 2005 and 2006 seasons with Short-A Eugene Emeralds in the San Diego Padres organization. He attended Glendale Community College and resides in Glendale, AZ.

Player	Hit	Last	HR	Last
Beckham I	1	10/3/15 vs. TOR w/TB (1B)	ı	
Bruce	11	9/14/17 vs. KC w/CLE (2B)	5	6/14/13 vs. MIL w/ CIN
Encarnacion	10	7/25/17 vs. LAA w/CLE (HR)	6	7/25/17 vs. LAA w/CLE
Gordon	4	7/17/17 vs. PHI w/MIA (1B)		
Haniger	2	6/13/18 vs. LAA (HR)	2	6/13/18 vs. LAA
Healy	3	5/5/18 vs. LAA (2B)	2	5/7/17 vs. DET w/ OAK
Seager	2	6/20/17 vs. DET (2B)	1	4/23/14 vs. HOU

ROOKIE DSL MARINERS

MARTIN VALERIO

Administrative Director of Dominican Republic Operations

Martin Valerio begins ninth season in the Seattle Mariners organization. He started his career in MLB as an assistant in Baseball Operations in 2005. From 2006-07 was a baseball operations coordinator for Latin America. Valerio was the academy director for the New York Yankees in the Dominican Republic after joining the official bank for MLB to lead all their baseball business and financial education program for the players in MLB academies in the Dominican Republic. He graduated as a lawyer from PUCMM and also has a master's degree in corporate law. He resides in Santo Domingo, DR with wife Dorys and twin daughters Alma and Paz and daughter Abigail.

LUIS MATIAS

Assistant, Dominican Republic Operations

Luis Mathis begins his fifth season in the Seattle Mariners organization, his second as Assistant of Dominican Republic Operations. Prior to his new role, spent three seasons as the Video Coordinator for the DSL Mariners. Matias was originally signed by the Mariners as an International Free Agent on July 3, 2009. He spent four season with the DSL Mariners, batting .215 (109x507) in 183 career games.

AUSTIN KNIGHT

MANAGER

Austin Knight begins his third season in the Mariners organization, his first as manager of the DSL Mariners. Opened the 2018 season as a volunteer coach at Dallas Baptist University and rejoined the Mariners as an assistant hitting coach with High-A Modesto. He spent the 2017 as the hitting coach for Short-A Everett. Prior to joining the Seattle organization, Knight spent one season as Head Coach of Northeast Texas Baseball. Knight was promoted in January of 2016 after serving one year as Recruiting Coordinator, Knight spent the previous two years as Volunteer Assistant at Texas A&M, and two years as a Volunteer Assistant at Dallas Baptist University, In 2015, the Eagles finished with a record of 30-21 and making it to the Semi-Finals of the Regional Tournament. In Knight's two years at Texas A&M, the Aggies competed in the SEC at a high level, making their 7th and 8th consecutive trips to the NCAA Regional Tournament. Knight was the infield coach for both seasons, as well as the first base coach in 2014. In his first two coaching years at Dallas Baptist, the Patriots made their first ever run to the NCAA Super Regional in 2011 and a NCAA Regional Championship game in 2012. Knight spent a summer coaching in the Texas Collegiate League for the Coppell Copperheads as well as the Northwoods League for the Lacrosse Loggers. As a player, Knight was a four-year starter at Dallas Baptist. He earned Freshman All-American honors his rookie season in 2007 after hitting .338 with 12 doubles and 43 RBI. He started every game at shortstop for the Patriots' 2008 squad that advanced to the College Station regional. Knight earned his Bachelor of Arts in Biblical Studies from Dallas Baptist in May 2010. He was awarded a Master of Education in Kinesiology from DBU in May 2012. His younger brother, Nash also played baseball at Dallas Baptist and currently plays in the Toronto Blue Jays organization.

JOSE AMANCIO VELOZ

PITCHING COACH

Jose Veloz begins his third season with the Mariners organization as Pitching Coach for the Dominican Summer League Mariners. Prior to joining the Mariners he spent three years with the MLB development program as a pitching coach for international talent development in the Dominic Republic 2013-2016. After ending his playing career, he spent five years as a pitching coach in the San Diego Padres organization and was also pitching coach for the Oakland A's Dominican summer League affiliate 2006 and 2007. Veloz signed as a non-drafted free agent player with Oakland A's on August 27, 1998, playing three seasons in the minor leagues.

DAVID FLORES

HITTING COACH

David Flores is in his third season with the Mariners organization, his second as hitting coach with the DSL Mariners. Spent the 2017 season as hitting coach with the Clinton LumberKings. Prior to joining the Seattle organization he was a volunteer coach for two seasons with Sacramento State University (2015-16). Flores played at Sacramento State from 2005-08 and still ranks highly in program history in a number of career records. He is the all-time program leader with 57 career doubles and is tied for second in program history with 128 career runs scored, third with 226 career hits, and eighth in career RBIs. He was a 2007 first team All-WAC selection and was second team All-WAC in 2006 and 2008. Flores was drafted by the Houston Astros in the 18th round of the 2008 MLB First-Year Player Draft. He played four seasons of professional baseball and reached the AA level in 2011. He totaled a .258 batting average with 47 home runs and 192 RBI teams before retiring in 2011.

ANDY BISSELL

HITTING COACH

Andy Bissell begins his first season with the Mariners organization as a coach for the Dominican Summer League Mariners. Prior to joining the Mariners he spent a season as the Player Development Coordinator at Sacramento City College. From 2016-2018, Andy was a hitting and catching instructor at Bardo's Diamond Sports in Parker, CO. Andy also spent two seasons as a coach at Valor Christian (CO) High School (2017-2018) and a coach at Ridgeview Academy in 2016. Andy played at Sacramento City College (2010-13) and received a bachelor's degree in psychology in 2015 and bachelor's degree in kinesiology and exercise physiology in 2016 from Azusa Pacific University. While at Azusa Pacific University, Andy was a strength and conditioning intern in 2015 and a kinesiology teaching assistant in 2015.

LUIS CABALLERO

COACH

Luis Caballero begins his fourth season in the Mariners organization, his third as a coach with the Dominican Summer League Mariners. After wrapping up his playing career began his coaching career in 2016 with the A Clinton LumberKings. Signed out of Panama on January 10, 2010 by the Atlanta Braves, Caballero was acquired by the Mariners as the player to be named later in the trade that sent Jack Wilson to the Braves. Caballero played six total seasons in the minor leagues, four of them being with the Mariners.

1-0 GAMES

The Mariners have been involved in 107 games decided by a 1-0 score...Seattle is 55-51 in those games...the Mariners posted a record of 5-0 in 1-0 games in 2018...last season, the Mariners 5 wins in 1-0 games led the Majors and ranked as the second-most wins in 1-0 games in club history (2012, 6-3).

DOUBLEHEADERS

The Mariners have played in 74 doubleheaders in club history, last playing a straight DH in Detroit on May 12, 2018...the Mariners and Tigers split last year's twin bill...Seattle has swept 12 doubleheaders (last: Aug. 28, 2004 vs. KC), been swept 17 times (last: July 24, 2007 at TEX) and split 44 doubleheaders.

GRAND SLAMS AS A MARINER

Career Grand Slams Single-Season Slams 12..... Ken Griffey Jr. 5..... Richie Sexson, 2006 9.....Jay Buhner 4..... Edgar Martinez, 2000 Alvin Davis 3..... Mike Blowers. 1993 **Edgar Martinez** Mike Blowers, 1995 8..... Richie Sexson Alvin Davis, 1990 7..... Raul Ibañez Ken Griffev Jr., 1991 Paul Sorrento, 1996 Alex Rodriguez 6..... Mike Blowers Alex Rodriguez, 1996 Alex Rodriguez, 1999 Richie Sexson, 2005

MINOR LEAGUE PLAYERS

ACKLEY. Dustin INF

Bio can be found in the invited players section of the media guide.

INF ADAMS, Johnny

BORN: 9-2-94 in Walpole, MA AGE: 24. turns 25 on September 2

WEIGHT: 198 BATS: Right THROWS: Right **HEIGHT:** 6-0

RESIDENCE: Walpole, MA

ACQUIRED: Mariners 22nd round selection in the 2017 MLB First-Year Player draft: signed by Mariners scout Brian Nichols.

John Joseph Adams...member of the 2007 Little League World Series team that advanced to Williamsport in 2007...graduated from Walpole (MA) High School in 2013... spent 4 seasons at Boston College...2017: Began his professional career with Short-A Everett...among Northwest League leaders ranked 4th in average (.316), 6th in OPS (.819). 7th in slugging percentage (.445) and T8th in on-base percentage (.374)...2018: Spent season with A Clinton, leading league in games (132) and ranking 6th in at-bats (471).

PLAYING RECORD

YEAR	CLUB	LG	AVG.	G	AB	R	Н	TB	2B	3B	HR	RBI	SH	SF	HB	BB	S0	SB-CS	SLG	OBP	Е
2017	Everett	NWST	.316	52	209	39	66	93	12	0	5	37	0	4	5	17	44	4-3	.445	.374	15
2018	Clinton	MID	.219	132	471	63	103	160	20	2	11	44	2	2	3	44	134	8-4	.340	.288	22

YEAR CLUB W-L ERA GS CG SHO SV Н R ER HR HB BB SO WP BK 2018 Clinton MID 0-0 0.00 0 0

AFANADOR, Elbis RHP

AGE: 19, turns 20 on October 30 BORN: 10-30-99 in San Francisco, VZ

BATS: Right THROWS: Right **HEIGHT:** 6-2 **WEIGHT: 180**

RESIDENCE: San Francisco, VZ

ACQUIRED: Signed as a non-drafted minor league free agent on Jan. 12, 2018; signed by Mariners scout David Brito.

Elbis Damian Afanador...2018: Began professional career with the DSL Mariners.

PLAYING RECORD

W-L GS CG SHO ER HR HB BB SO WP YEAR CLUB LG ERA SV R Н 4.09 2018 Mariners DSL 1-1 0 0 53 35 23

ALCANTARA. Luis RHP

AGE: 19, turns 20 on September 30 BORN: 9-30-99

BATS: Right THROWS: Right HEIGHT: 6-0 **WEIGHT: 180**

RESIDENCE: La Victoria, Santo Domingo, DR

ACQUIRED: Signed as a non-drafted minor league free agent on Aug. 31, 2016; signed by Mariners scout Nilson Antigua.

Luis Miguel Alcantara...2017: Began professional career with the DSL Mariners...2018: Spent second season with the Mariners in the Dominican Summer League.

PLAYING RECORD

YEAR	CLUB	LG	W-L	ERA	G	GS	CG	SHO	SV	IP	Н	R	ER	HR	HB	BB	SO	WP	BK
2017	Mariners	DSL	1-0	9.35	7	0	0	0	0	8.2	10	9	9	2	0	4	2	2	0
2018	Mariners	DSL	3-0	1.50	7	0	0	0	2	6.0	3	1	1	0	1	4	8	0	1

LHP

ALCANTARA, Raul

AGE: 18 BORN: 1-22-01 in Santo Domingo, DR THROWS: Left HEIGHT: 6-0

BATS: Left **WEIGHT: 175**

RESIDENCE: San Juan De La Maguana, DR

ACQUIRED: Signed as a non-drafted minor league free agent on September 24, 2017; signed by Mariners scout Alfredo Celestin.

Raul Alcantara...2018: Began professional career with the Mariners in the Dominican Summer League...recorded first career win on June 9 vs. DSL Giants (2.0,2,0,0,1,1).

YEAR	CLUB	LG	W-L	ERA	G	GS	CG	SH0	SV	IP	Н	R	ER	HR	HB	BB	S0	WP	BK
2018	Mariners	DSL	2-1	6.87	18	0	0	0	2	18.1	21	15	14	0	3	17	16	7	0

ANCHIA, Jake

AGE: 22 BORN: 3-5-97 in Miami Lakes, FL

BATS: Right **THROWS:** Right **HEIGHT:** 6-1 **WEIGHT: 210**

RESIDENCE: Miami, FL

ACQUIRED: Mariners 7th round selection (208th overall) in the 2018 MLB First-Year Player draft; signed by Mariners scout Dan Rovetto.

Jake Anchia...graduated from Archbishop McCarthy (FL) High School in 2015...spent 3 seasons at Nova Southeastern University (FL), 2016-18...2018: Began professional career with Short-A Everett, appearing in 15 games.

PLAYING RECORD

YEAR	CLUB	LG	AVG.	G	AB	R	Н	TB	2B	3B	HR	RBI	SH	SF	HB	BB	S0	SB-CS	SLG	OBP	Ε
2018	Everett	NWST	.228	15	57	6	13	22	3	0	2	8	0	0	2	3	16	0-0	.386	.290	2

ANDERSON, Grant

AGE: 21, turns 22 on June 21 BORN: 6-21-97 in Port Arthur, TX

BATS: Right **THROWS:** Right **HEIGHT:** 6-0 WEIGHT: 180

RESIDENCE: Beaumont, TX

ACQUIRED: Mariners 21st round selection (628th overall) in the 2018 MLB First-Year Player draft; signed by Mariners scout Taylor Terrasas.

Grant Anderson...graduated from West Orange Stark (TX) High School in 2015... appeared as both a catcher and pitcher...spent 3 seasons at McNeese State University (LA), 2015-18...2018: Spent majority of the season with Rookie AZL Mariners, but also appeared in games with Short-A Everett (6/16) and A Clinton (9/1)...earned first career win on July 27 vs. AZL Padres-2 (1.0,0,0,0,1,1)...picked up first career save on Aug. 20 at AZL Rangers (1.0,0,0,0,0,1), striking out 1 in a 1-2-3 9th inning.

PLAYING RECORD

YEAR	CLUB	LG	W-L	ERA	G	GS	CG	SH0	SV	IP	Н	R	ER	HR	HB	BB	S0	WP	BK
2018	Everett	NWST	0-0	0.00	1	0	0	0	0	2.0	1	0	0	0	0	2	3	0	0
	Mariners	AZL	1-1	2.00	10	0	0	0	0	9.0	3	3	3	1	1	5	6	0	0
	Clinton	MID	1-0	0.00	1	0	0	0	0	2.0	0	0	0	0	0	0	4	0	0

ANDERSON, Jack

RHP

RHP

RHP

Bio can be found in the invited players section of the media guide.

AQUINO. Jose LHP

AGE: 16. turns 17 on June 27 BORN: 6-27-02 in Santo Domingo, DR

THROWS: Left **HEIGHT:** 6-3 **WEIGHT: 175 BATS:** Left

RESIDENCE: Santo Domingo. DR

ACQUIRED: Signed as a non-drafted minor league free agent on July 2, 2018; signed by Mariners scout Alfredo Celestin.

Jose Junior Aguino...is under contract for the 2019 season.

ARIAS, Daveison

BORN: 1-7-97 in San Critobal, DR **AGE: 22**

BATS: Right THROWS: Right **HEIGHT:** 6-0 **WEIGHT: 160**

RESIDENCE: Sabana Grande de Palengue, DR

ACQUIRED: Signed as a non-drafted minor league free agent on March 16, 2017; signed

by Mariners scouts Alfredo Celestin and Eddy Toledo. Dayeison Arias...2017: Began his professional career with the Mariners in the

Dominican Summer League...recorded first career win on Aug. 12 at DSL Padres (2.0,0,0,0,0,2,HB)...2018: Spent season with Short-A Everett...among the Northwest League relievers, ranked 3rd in opponent batting average (.167) and strikeouts per 9.0 innings (12.66) and 4th in baserunners per 9.0 innings (8.72)...struck out at least 1 batters in 17 of 19 appearances, including a season-high 5 strikeouts twice: June 23 vs. Tri-City (2.0,2,1,1,1,5,HR) and July 7 at Tri-City (2.0,2,1,1,0,5)...averaged 12.66 strikeouts per 9.0 innings (45 SO, 32.0 IP).

YEAR	CLUB	LG	W-L	ERA	G	GS	CG	SH0	SV	IP	Н	R	ER	HR	HB	BB	S0	WP	BK
2017	Mariners	DSL	2-3	3.41	25	0	0	0	8	29.0	22	13	11	1	4	9	36	5	1
2018	Everett	NWST	2-0	1.69	19	0	0	0	1	32.0	19	6	6	5	2	10	45	2	2

BAEZ, Luis RHF

AGE: 18 BORN: 2-6-01 in San Jose de Ocoa, DR

BATS: Right THROWS: Right HEIGHT: 6-3 WEIGHT: 175

RESIDENCE: San Jose de Ocoa, DR

ACQUIRED: Signed as a non-drafted minor league free agent on July 21, 2017; signed by Mariners scout Alfredo Celestin and Eddy Toledo.

Luis Alberto Baez...**2018:** Began professional career with the Mariners in the Dominican Summer League...recorded first career win on July 4 at DSL Giants (2.0,3,2,2,1,1,HB).

PLAYING RECORD

YEAR CLUB LG ERA G GS CG SHO SV ER HR HB BB SO WP Н R 2018 Mariners DSL 0 29.0 35 19 0 12 3 19 5

BANNISTER, Nathan RHF

AGE: 25, turns 26 on December 17 BORN: 12-17-93 in Phoenix, AZ

BATS: Right THROWS: Right HEIGHT: 6-3 WEIGHT: 224

RESIDENCE: Peoria, AZ

ACQUIRED: Mariners 28th round selection in the 2016 MLB First-Year Player draft; signed by Mariner scout Amanda Hopkins.

Nathan Bannister...graduated Liberty (AZ) High School in 2012...graduate of the University of Arizona in 2016...2016: Spent the season on the minor league 60-day disabled list with a ulnar collateral ligament sprain in his right elbow (Tommy John)...2017: Spent the majority of the season with High-A Modesto, but also appeared in 4 games with Triple-A Tacoma (5/6, 5/20-22, 5/26, 8/11)...among all Mariners farmhands, ranked 3rd in strikeouts (116) and T4th in wins (9)...among California League pitchers, ranked 2nd in WHIP (1.21), 5th in ERA (4.33), 6th in average (.271), T9th in wins (8), 11th in innings pitched (120.2) and 14th in starts (23) and 15th in strikeouts (99)...named California League Pitcher of the Week, June 19-25 (1 GS, 0-0, 7.0 IP, 1 H, 0 R, 1 BB, 8 K)...went 6-3 with a 2.34 ERA (18 ER, 69.1 IP) in 13 starts with Modesto, June 17-Aug. 31...went 1-0 with a 4.37 ERA (11 ER, 22.2 IP) in 4 games, 3 starts over 4 stints with Tacoma (5/6, 5/20-22, 5/26, 8/11)...recorded first career AAA win on Aug. 11 vs. Reno (7.0,5,0,0,0,2)...2018: Spent the majority of the season with Double-A Arkansas, but also made 1 relief appearance with Triple-A Tacoma on Sept. 2 at El Paso (4.1,5,2,2,0,3)...among the Texas League leaders, ranking 3rd in innings pitched (138.0), 4th in games starts (24), T7th in wins (7) and T19th in strikeouts (84)... named to the Texas League North Division All-Star team, but did not pitch in the game... tossed first career complete game shutout on May 13 vs. Springfield (9.0.4,0,0,1,3); 1 of 5 Texas League pitchers to record a shutout in 2018...named Texas League Pitcher of the Week, May 7-13 (1-1, 1.80 ERA/3 ER, 15.0 IP).

PLAYING RECORD

YEAR	CLUB	LG	W-L	ERA	G	GS	CG S	OHS	SV	IP	Н	R	ER	HR	HB	BB	S0	WP	BK
2016						II.	JURED	- DID	NOT	PITCH									
2017	Modesto	CAL	8-7	4.33	23	23	0	0	0	120.2	130	60	58	17	4	16	99	7	0
	Tacoma	PCL	1-0	4.37	4	3	0	0	0	22.2	23	11	11	5	0	5	18	0	0
2018	Arkansas	TEX	7-9	6.07	26	24	1	1	0	138.0	173	98	93	22	4	48	84	6	0
	Tacoma	PCL	0-0	4.15	1	0	0	0	0	4.1	5	2	2	0	0	0	3	1	0

BATISTA. Freuddy

AGE: 19, turns 20 on December 12 BORN: 12-12-99 in Santo Domingo, DR

BATS: Right THROWS: Right HEIGHT: 6-0 WEIGHT: 182

RESIDENCE: Santo Domingo, DR

ACQUIRED: Signed as a non-drafted minor league free agent on February 23, 2017; signed by Mariners scout Alfredo Celestin.

Freuddy Batista...2017: Spent first professional season with the Mariners in the Dominican Summer League...hit safely in a season-high 15 straight games, June 24-July 27 (.327/18x55, 7 R, 4 2B, 2 RBI, 8 BB)...reached base safely in 24 consecutive games, June 14-Aug. 10 (.314/27x86, 11 R, 8 XBH, 8 RBI, 11 BB, .398 OBP)...recorded his first career home run on June 19 at DSL White Sox (2x5, R, HR, 2 RBI)...2018: Completed his 2nd season with the DSL Mariners...led the team with 7 home runs.

YEAR	CLUB	LG	AVG.	G	AB	R	Н_	TB	2B	3B	HR	RBI	SH	SF	HB	BB	SO	SB-CS	SLG	OBP	_E
2017	Mariners	DSL	.268	34	112	11	30	42	5	2	1	8	0	0	3	14	30	1-1	.375	.364	1
2018	Mariners	DSL	.250	51	176	29	44	79	12	1	7	38	0	3	5	21	51	1-1	.449	.341	7

BELL, Randy RHF

AGE: 24 BORN: 2-11-95 in Baton Rouge, LA

BATS: Right HEIGHT: 5-10 WEIGHT: 190

RESIDENCE: Woodville, MS

ACQUIRED: Mariners 10th round selection (303rd overall) in the 2017 MLB First-Year Player draft; signed by Mariners scout John Wiedenbauer.

Randall Lee Bell...graduated from Centreville (MS) Academy in 2013...spent 2014-15 with Hinds (MS) Community College...named 2015 Spalding Baseball NJCAA Division II Pitcher of the Year...transferred to South Alabama for final two seasons (2016-17)...2017: Began first professional season with Short-A Everett...ranked T5th in the Northwest League with 13 starts...2018: Split season between High-A Modesto (April 5-June 20) and A Clinton (June 21-Sept. 3)...tossed a season-high 7.0 innings on April 15 vs. Visalia (7.0,3,1,1,1,2).

PLAYING RECORD

YEAR	CLUB	LG	W-L	ERA	G	GS	CG	SH0	SV	IP	Н	R	ER	HR	HB	BB	S0	WP	BK
2017	Everett	NWST	0-2	4.94	13	13	0	0	0	31.0	41	22	17	1	0	5	29	0	0
2018	Modesto	CAL	3-4	4.95	13	13	0	0	0	67.1	78	45	37	9	2	14	49	2	3
	Clinton	MID	3-4	5.85	15	7	0	0	1	52.1	70	38	34	3	2	16	53	4	0

BELTRAN, Rigo

LHP

AGE: 24, turns 25 on Sept. 1 BORN: 9-1-94 in Louisville, KY

BATS: Left THROWS: Left HEIGHT: 5-11 WEIGHT: 185

RESIDENCE: Delray Beach, FL

ACQUIRED: Mariners 31st round selection (928th overall) in the 2018 MLB First-Year Player draft; signed by Mariners scout Dan Rovetto.

Rigoberto Beltran...son of former Major League LHP Rigo Beltran...graduated from Atlantic Community (FL) High School in 2012...spent 2 seasons at Lynn University (FL), 2016-17...previously played at Daytona State College (2013) and Broward College (2015)... redshirted at Palm Beach State College (2014)...2018: Spent majority of the season with AZL Mariners, but also appeared with Triple-A Tacoma on Sept. 3.

PLAYING RECORD

YEAR	CLUB	LG	W-L	ERA	G	GS	CG	SH0	SV	IP	Н	R	ER	HR	HB	BB	S0	WP	BK
2018	Mariners	AZL	2-1	7.01	15	0	0	0	0	25.2	34	23	20	2	2	9	35	3	1
	Tacoma	PCL	0-0	0.00	1	0	0	0	0	2.0	0	0	0	0	0	0	2	0	0

BENITEZ, Jorge

LHP

AGE: 19, turns 20 on June 1 BORN: 6-1-99 in San Juan, Puerto Rico

BATS: Left THROWS: Left HEIGHT: 6-2 WEIGHT: 160

RESIDENCE: Toa Baja, Puerto Rico

ACQUIRED: Mariners 9th round selection (273rd overall) in the 2017 MLB First-Year Player draft; signed by Mariners scouts Dan Rovetto and Rafael Santo Domingo.

Jorge Oscar Benitez...graduated from Leadership Christian (PR) Academy in 2017...2017: Began professional career with the AZL Mariners...earned first career win in relief on July 14 vs. the AZL Cubs (2.0,4,1,1,0,3,HB)...2018: Spent majority of the season with Rookie AZL Mariners, but also appeared with Short-A Everett to end the season.

PLAYING RECORD

YEAR	CLUB	LG	W-L	ERA	G	GS	CG	SH0	SV	IP	Н	R	ER	HR	HB	BB	S0	WP	BK
2017	Mariners	AZL	1-0	7.82	13	10	0	0	0	25.1	28	25	22	1	4	20	24	10	2
2018	Mariners	AZL	2-3	4.92	13	9	0	0	0	53.0	62	38	29	3	5	23	44	9	0
2018	Everett	NWST	0-0	2.25	2	0	0	0	0	4.0	2	1	1	0	1	1	6	0	0

BOCHES, Scott

RHP

AGE: 24, turns 25 on October 17 BORN: 10-17-94 in Feasterville, PA

BATS: Right THROWS: Right HEIGHT: 6-5 WEIGHT: 205

RESIDENCE: Feasterville-Trevose, PA

ACQUIRED: Mariners 30th round selection (903rd overall) in the 2017 MLB First-Year Player draft; signed by Mariners scout Brian Nichols.

Scott Anthony Boches...graduated from Archbishop Wood (PA) High School in 2013...pitched 4 seasons at Marist (NY) College...2017: Made 11 relief appearances combined between AZL Mariners (6/24-7/8 & 7/11-22), Short-A Everett (7/9-10) and AA Arkansas (7/29-8/22)...recorded first career win with Arkansas on Aug. 6 vs. Tulsa (2.0,5,3,3,0,0,WP)...2018: Spent majority of season with A Clinton (April 29-Aug. 30), but also appeared in 1 game with High-A Modesto on Aug. 31 at San Jose.

PLAYING RECORD

YEAR	CLUB	LG	W-L	ERA	G	GS	CG	SHO	SV	IP	Н	R	ER	HR	HB	BB	S0	WP	BK	
2017	Mariners	AZL	0-0	3.55	5	0	0	0	0	12.2	11	7	5	0	1	5	13	3	0	
	Everett	NWST	0-0	3.00	1	0	0	0	0	3.0	2	1	1	1	0	3	0	0	0	
	Arkansas	TEX	1-0	9.00	5	0	0	0	0	10.0	16	10	10	1	0	8	2	1	0	
2018	Clinton	MID	2-5	3.39	26	10	0	0	2	82.1	86	37	31	3	5	17	79	9	0	
2018	Modesto	CAL	1-0	0.00	1	1	0	0	0	6.0	6	1	0	0	0	2	4	0	0	

BONILLA, Feliberto

RHP

AGE: 20, turns 21 on April 21 **BORN:** 4-21-98 in Nagua, DR

BATS: Right THROWS: Right HEIGHT: 6-2 WEIGHT: 175

RESIDENCE: Nagua, DR

ACQUIRED: Signed as a non-drafted free agent on November 11, 2015; signed by Mariners scouts Eddy Toledo and Tim Kissner.

Feliberto Bonilla...**2016:** Began professional career with the DSL Mariners...earned his first career win on June 27 at DSL Twins (5.0,4,1,0,2,1)...**2017:** Combined to appear in 14 games, 6 starts with Short-A Everett (6/17-6/22), Rookie AZL Mariners (6/23-8/22) and Rookie DSL Mariners (8/23-end of season)...**2018:** Split season between Rookie DSL Mariners (6/4-7/2), Rookie AZL Mariners (7/11-8/26) and Short-A Everett (9/1).

PLAYING RECORD

YEAR	CLUB	LG	W-L	ERA	G	GS	CG	SH0	SV	IP	Н	R	ER	HR	HB	BB	S0	WP	BK
2016	Mariners	DSL	5-1	3.81	14	14	0	0	0	54.1	49	29	23	1	3	35	26	17	0
2017	Everett	NWST	0-0	4.15	2	0	0	0	0	4.1	1	2	2	0	0	4	1	0	0
	Mariners	AZL	1-3	9.40	9	4	0	0	0	29.2	48	38	31	4	1	23	15	8	1
	Mariners	DSL	0-1	1.64	3	2	0	0	0	11.0	10	3	2	0	2	3	5	2	1
2018	Mariners	DSL	1-1	2.91	6	2	0	0	0	21.2	15	8	7	1	2	14	14	0	0
	Mariners	AZL	0-1	3.89	10	3	0	0	0	34.2	41	22	15	5	4	20	21	5	1
	Everett	NWST	0-0	6.75	1	0	0	0	0	1.1	1	1	1	0	0	1	2	1	0

BONNELL, Bryan

RHP

AGE: 25, turns 26 on September 28 BORN: 9-28-93 in Las Vegas, NV

BATS: Left THROWS: Right HEIGHT: 6-5 WEIGHT: 210

RESIDENCE: Las Vegas, NV

ACQUIRED: Acquired by Seattle from Tampa Bay in exchange for the Mariners International Signing Slot #71 on May 9, 2017.

Bryan Lindsey Bonnell...graduated from Centennial (NV) High School in 2012...originally selected by Chicago-NL in the 31st round of the 2016 MLB First-Year Player Draft, but did not sign...played 4 seasons at UNLV (2013-15)...selected by Tampa Bay in the 36th round of the 2015 MLB First-Year Player Draft...2015: Split first professional season between GCL Rays (6/13-28) and A Princeton (6/29-end of season)...2016: Appeared in 24 games in relief with A Bowling Green...averaged 11.1 strikeouts per 9.0 innings (63 SO, 51.0 IP)...2017: Spent majority of season with High-A Modesto after being acquired by the Mariners from Tampa Bay in exchange for International signing slot #71 on May 9, 2017...2018: Appeared in 32 games in relief with Double-A Arkansas.

PLAYING RECORD

YEAR	CLUB	LG	W-L	ERA	G	GS	CG	SH0	SV	IP	Н	R	ER	HR	HB	BB	S0	WP	BK
2015	Rays	GCL	0-0	4.50	2	0	0	0	0	4.0	5	4	2	0	0	0	0	1	0
	Princeton	APPY	2-1	4.24	15	1	0	0	2	34.0	37	18	16	3	1	8	21	5	0
2016	Bowling Green	MID	4-2	4.59	24	0	0	0	0	51.0	49	26	26	5	4	23	63	5	0
2017	Modesto	CAL	3-2	3.64	32	2	0	0	3	59.1	62	31	24	6	1	17	51	3	1
2018	Arkansas	TEX	3-3	3.17	32	0	0	0	2	48.1	52	22	17	6	2	12	38	5	0

BOYD, Louis INF

AGE: 24, turns 25 on May 4
BATS: Right
BORN: 5-4-94 in North Vancouver, BC, Canada
THROWS: Right
HEIGHT: 5-11
WEIGHT: 175

RESIDENCE: North Vancouver, BC. Canada

ACQUIRED: Mariners 24th round selection (723rd overall) in the 2017 MLB First-Year Player draft; signed by Mariners scout Amanda Hopkins.

Louis Lloyd John Boyd...graduated Sutherland Secondary (North Vancouver, BC) School in 2013...played two seasons at Cochise (AZ) College (2014-15) before transferring for final two seasons at University of Arizona (2016-17)...2017: Spent the majority of the season with Rookie AZL Mariners, but also appeared in games with Short-A Everett (8/9-14) and A Clinton (8/15-end of the season)...2018: Split season A Clinton and High-A Modesto.

PLAYING RECORD

YEAR	CLUB	LG	AVG.	G	AB	R	Н	TB	2B	3B	HR	RBI	SH	SF	HB	BB	S0	SB-CS	SLG	OBP	Е
2017	Mariners	AZL	.321	28	109	20	35	51	14	1	0	25	0	0	1	9	19	4-2	.468	.378	6
	Everett	NWST	.250	6	20	2	5	6	1	0	0	5	0	1	2	3	3	0-0	.300	.385	2
	Clinton	MID	.261	19	69	7	18	20	2	0	0	2	0	0	0	3	16	5-1	.290	.292	3
2018	Clinton	MID	.207	49	174	27	36	46	2	1	2	12	1	1	5	13	40	3-1	.264	.280	2
	Modesto	CAL	.207	46	140	14	29	32	3	0	0	6	2	1	2	15	22	0-0	.229	.291	5
							_								_						

YEAR	CLUB	LG	W-L	ERA	G	GS	CG	SH0	SV	IP	Н	R	ER	HR	HB	BB	S0	WP	BK
2018	Clinton	MID	0-0	0.00	1	0	0	0	0	1.0	1	0	0	0	0	0	1	0	0
	Modesto	CAL	0-0	0.00	1	0	0	0	0	1.0	1	0	0	0	0	0	2	0	0

BRITO, Lisander RHP

AGE: 16, turns 17 on July 9

BATS: Right

THROWS: Right

HEIGHT: 6-3

WEIGHT: 175

RESIDENCE: Santiago de los Caballeros, DR

ACQUIRED: Signed as a non-drafted minor league free agent on July 2, 2018; signed by Mariners scouts Francisco Rosario and Mark Lummus.

Lisander Brito...is under contract for the 2019 season.

BROWN, Cody RHP

AGE: 25, turns 26 on December 30 BORN: 12-30-93 in Houston, TX
BATS: Right HEIGHT: 6-1 WEIGHT: 195

RESIDENCE: Fulshear, TX

ACQUIRED: Signed by Seattle as a non-drafted free agent on July 21, 2018.

Cody Brown...attended Sam Houston State University...attended the University of Texas at Tyler...2018: Began professional career with Short-A Everett.

PLAYING RECORD

YEAR	CLUB	LG	W-L	ERA	G	GS	CG	SH0	SV	IP	Н	R	ER	HR	HB	BB	S0	WP	BK
2018	Everett	NWST	2-4	6.44	9	4	0	0	0	29.1	38	24	21	3	2	11	20	2	0

BUENO, Asdrubal INF

AGE: 17, turns 18 on November 25 **BORN:** 11-25-01 in Coro, VZ

BATS: Right THROWS: Right HEIGHT: 5-11 WEIGHT: 170

RESIDENCE: Coro, VZ

ACQUIRED: Signed as a non-drafted minor league free agent on July 2, 2018; signed by Mariners scout Illich Salazar.

Asdrubal Isaac Bueno...is under contract for the 2019 season.

CAGUANA, Jose

AGE: 16, turns 17 on April 5 BORN: 4-5-02 in Puerto La Cruz, VZ

BATS: Right THROWS: Right HEIGHT: 5-10 WEIGHT: 175

RESIDENCE: Barcelona, VZ

ACQUIRED: Signed as a non-drafted minor league free agent on July 4, 2018; signed by Mariners scouts David Brito and Tom McNamara.

Jose Manuel Caguana...is under contract for the 2019 season.

CALIXTE, Orlando INF

Bio can be found in the invited players section of the media guide.

CAMACHO. Juan

AGE: 22, turns 23 on April 19
BORN: 4-19-96 in Los Mochis, Sinaloa, Mexico
THROWS: Right HEIGHT: 5-10 WEIGHT: 175

RESIDENCE: Los Mochis, Sinaloa, Mexico

ACQUIRED: Signed as a non-drafted free-agent on August 8, 2014; signed by Mariners scouts Ted Heid and Tim Kissner.

Juan Carlos Camacho...2015: Began pro career with the AZL Mariners...among qualifying catchers, led AZL League with a 38.1% caught stealing percentage (16 CS, 26 SB)...2016: Spent majority of the season with the Rookie AZL Mariners, but also appeared with Short-A Everett on Sept. 5...2017: Appeared in 47 games with Short-A Everett... recorded a season-high 10-game hitting streak, June 23-July 9 (.350/14x40, 12 R, 4 2B, HR, 6 RBI, BB)...2018: Appeared in 40 games with A Clinton.

PLAYING RECORD

YEAR	CLUB	LG	AVG.	G	AB	R	Н	TB	2B	3B	HR	RBI	SH	SF	HB	BB	S0	SB-CS	SLG	OBP	E
2015	Mariners	AZL	.250	33	88	7	22	27	3	1	0	7	0	0	3	3	11	3-0	.307	.298	4
2016	Mariners	AZL	.338	39	133	19	45	59	8	0	2	12	0	0	0	5	14	1-2	.444	.362	8
	Everett	NWST	.000	- 1	1	0	0	0	0	0	0	0	0	0	0	0	1	0-0	.000	.000	0
2017	Everett	NWST	.236	47	182	25	43	70	12	0	5	19	1	0	2	4	46	1-1	.385	.261	7
2018	Mariners	AZL	.286	2	7	1	2	2	0	0	0	0	0	0	0	- 1	1	0-0	.286	.375	0
	Clinton	MID	.290	40	131	8	38	53	6	0	3	18	0	- 1	2	1	25	0-0	.405	.304	10

CANELA, Jose RHP

AGE: 23, turns 24 on December 10. BORN: 12-10-95 in Fantino, Sanchez Ramirez, DR BATS: Right HEIGHT: 6-0 WEIGHT: 167

RESIDENCE: Caballero, Cotui, DR

ACQUIRED: Signed as a non-drafted minor league free agent on February 5, 2016; signed by Mariners scout Kelvin Dominguez.

Jose Andreiby Canela...2016: Began first pro season with the DSL Mariners...2017: Spent season with the DSL Mariners...2018: Appeared 16 games with Rookie AZL Mariners.

PLAYING RECORD

YEAR	CLUB	LG	W-L	ERA	G	GS	CG	SH0	SV	IP	Н	R	ER	HR	HB	BB	S0	WP	BK
2016	Mariners	DSL	0-1	6.35	14	0	0	0	0	22.2	25	17	16	2	2	17	10	8	0
2017	Mariners	DSL	0-1	6.58	24	0	0	0	0	39.2	46	33	29	6	1	13	24	8	0
2018	Mariners	AZL	2-3	5.84	16	0	0	0	2	24.2	22	16	16	1	3	10	26	3	0

CARLSON, Sam RHP

AGE: 20, turns 21 on December 3

BORN: 12-3-98 in Savage, MN
THROWS: Right HEIGHT: 6-3 WEIGHT: 200

RESIDENCE: Savage, ML

ACQUIRED: Mariners 2nd round selection (55th overall) in the 2017 MLB First-Year Player draft; signed by Mariners scout Ben Collman.

Samuel Carlson...graduated from Burnsville (MN) High School in 2017...named the 2017 Gatorade Player of the Year for Minnesota...also named to the Minnesota High School Baseball Coaches Association's All-Section and All-State teams in 2016...2017: Began his professional career with Rookie AZL Mariners...2018: Spent the season on the disabled list after having Ulnar Collateral Ligament (Tommy John) surgery on right elbow on July 2, 2018.

PLAYING RECORD

YEAR	CLUB	LG	W-L	ERA	G	GS	CG	SH0	SV	IP	Н	R	ER	HR	НВ	BB	S0	WP	BK
2017	Peoria	AZL	0-0	3.00	2	2	0	0	0	3.0	4	1	1	0	1	0	3	1	0
2018	IN.II.IBED – DID NOT PLAY																		

CASETTA-STUBBS, Damon RHP

AGE: 19. turns 20 on July 22 BORN: 7-27-99 in Vancouver, WA

BATS: Right THROWS: Right HEIGHT: 6-4 WEIGHT: 200

RESIDENCE: Vancouver, WA

ACQUIRED: Mariners 11th round selection (328th overall) in the 2018 MLB First-Year Player draft; signed by Mariners scout Alex Ross.

Damon Casetta-Stubbs...graduated from King's Way Christian Schools (WA) in 2018...2018: Began professional career with the Mariners in the Arizona League.

PLAYING RECORD

YEAR	CLUB	LG	W-L E	RA	G	GS	CG	SH0	SV	IP	Н	R	ER	HR	HB	BB	S0	WP	BK
2018	Mariners	AZL	0-2 13	.50	6	5	0	0	0	6.2	15	13	10	0	2	4	7	2	0

CASILLA, Yeral OF

AGE: 18, turns 19 on November 9 BORN: 11-9-00 in San Cristobal, DR

BATS: Right THROWS: Right HEIGHT: 6-2 WEIGHT: 175

RESIDENCE: San Cristobal, DR

ACQUIRED: Signed by the Mariners as a non-drafted free agent on February 14, 2018; signed by Mariners scout Audo Vicente.

Yeral Casilla...2018: Began professional career with the DSL Mariners.

YEAR	CLUB	LG	AVG.	G	AB	R	Н	TB	2B	3B	HR	RBI	SH	SF	HB	BB	S0	SB-CS	SLG	OBP	Е
2018	Mariners	DSL	.194	49	165	17	32	51	13	0	2	14	0	1	3	20	62	0-5	.309	.291	6

CASTILLO, Osiris INF

AGE: 18, turns 19 on September 5 BORN: 9-5-00 in Pavita, DR

BATS: Right HEIGHT: 5-11 WEIGHT: 170

RESIDENCE: Las Terrenas, DR

ACQUIRED: Signed by the Mariners as a non-drafted free agent on February 7, 2018; signed by Mariners scout Eddy Toledo.

Osiris Jose Castillo...2018: Made his professional debut with the DSL Mariners in 2018...season-high 16 game hitting streak, June 4-26 (.419/26x62, 7 R, 2 2B, 4 RBI, 6 BB).

PLAYING RECORD

LG R Н TB 2R 3R HR RBI SH SB-CS SLG OBP YEAR CLUB G AB SF HB BB S0 2018 Mariners DSL .364 68 20 6-5 .333 27

CAVANERIO, Jorgan

RHP

Bio can be found in the invited players section of the media guide.

CHANDLER, Clav

RHP

AGE: 24, turns 25 on April 27 BORN: 4-27-94 in Paducah, KY

BATS: Right THROWS: Right HEIGHT: 6-3 WEIGHT: 180

RESIDENCE: LaCenter, KY

ACQUIRED: Signed by Seattle as a non-draft free agent on June 29, 2017; signed by Mariners scout Ben Collman.

Clay Chandler...graduated Ballard Memorial (KY) High School in 2013...pitched for Wabash Valley (IL) College, 2014-15...played 2 seasons at Southeast Missouri (2016-17)... 2017: Spent the majority of the season with Rookie AZL Mariners, but also appeared in 3 games with Short-A Everett (8/23-end of the season)...2018: Spent first full season in the minor leagues with A Clinton...among all Mariners farmhands ranked T1st in wins (9) and 4th in ERA (3.89)...among qualifying pitchers in the Midwest League, ranked 1st in WHIP (1.15), T1st in opponents average (.238), 4th in innings pitched (136.2) and 10th in ERA (3.89)...earned his first career win on April 19 vs. Burlington (4.0,3,1,1,3,5).

PLAYING RECORD

YEAR	CLUB	LG	W-L	ERA	G	GS	CG	SH0	SV	IP	Н	R	ER	HR	НВ	BB	S0	WP	BK	
2017	Mariners	AZL	0-2	3.86	11	6	0	0	0	35.0	35	18	15	5	0	7	39	3	1	
	Everett	NWST	0-1	3.38	3	2	0	0	0	13.1	10	5	5	0	0	5	12	1	0	
2018	Clinton	MID	9-4	3 89	27	19	Λ	Λ	- 1	136.2	124	61	59	20	3	33	101	4	Λ	

CHANG. Jing-Yu

LHP

AGE: 19 BORN: 2-11-00 in Kaohsiung, Taiwan

BATS: Left THROWS: Left HEIGHT: 6-3 WEIGHT: 176

RESIDENCE: St. Petersburg, FL

ACQUIRED: Signed by Seattle as a non-drafted free agent on June 8, 2018; signed by Mariners scouts Sam Kao and Ted Heid.

Jing-Yu Chang...graduated from Kao Yuan Technology and Commerce High School in 2018...led Kao Yuan Tech to the prestigious E SUN CUP National High School Championship...a member of the Taiwanese National U-18 Team that participated in the Asia U-18 Tournament in Miyazaki, Japan, in 2018...under contract for the 2019 season.

CHEVALIER, Luis

INF

AGE: 17 BORN: 1-18-02 in Santo Domingo, DR

BATS: Switch THROWS: Right HEIGHT: 5-11 WEIGHT: 160

RESIDENCE: Santo Domingo, DR

ACQUIRED: Signed as a non-drafted minor league free agent on July 2, 2018; signed by Mariners scout Eddy Toledo.

Luis Jose Chevalier...is under contract for the 2019 season.

CLASE, Jonatan

OF

AGE: 16, turns 17 on May 23 BORN: 5-23-02 in Santo Domingo, DR

BATS: Left THROWS: Right HEIGHT: 5-8 WEIGHT: 150

RESIDENCE: Santo Domingo, DR

ACQUIRED: Signed as a non-drafted minor league free agent on July 2, 2018; signed by Mariners scout Eddy Toledo.

Jonatan Clase...is under contract for the 2019 season.

CONTRERAS, Danny

BORN: 5-21-98 in La Vega, Dominican Republic

AGE: 20, turns 21 on May 21 **WEIGHT: 195 BATS:** Left THROWS: Left **HEIGHT:** 6-3

RESIDENCE: La Vega, Dominican Republic

ACQUIRED: Signed as a non-drafted free-agent on July 2, 2014; signed by Mariners scouts Eddy Toledo and Kelvin Dominguez.

Danny De Jesus Contreras...2015: Began professional career with the DSL Mariners-2... hit first career home run and drove in a season-high 4 runs on June 20 at DSL Astros-2 (3x4, 2 R, 2 2B, HR, 4 RBI)...2016: Appeared in 65 games with the DSL Mariners...2017: Split season between Rookie AZL Mariners (6/24-7/23) and Rookie DSL Mariners (7/24-8/23)...2018: Appeared in 35 games with Rookie AZL Mariners...recorded a season-high 10-game hitting streak, July 22-Aug. 6 (.410/16x39, 4 R, 2B, HR, 6 RBI, 4 BB).

PLAYING RECORD

YEAR	CLUB	LG	AVG.	G	AB	R	Н	TB	2B	3B	HR	RBI	SH	SF	HB	BB	S0	SB-CS	SLG	0BP	Е
2015	Mariners-2	DSL	.214	64	238	29	51	81	14	2	4	29	1	2	4	21	54	4-2	.340	.287	12
2016	Mariners	DSL	.240	65	217	40	52	70	14	2	0	29	1	0	1	40	54	11-3	.323	.359	8
2017	Mariners	DSL	.182	19	55	9	10	15	2	0	1	9	0	0	0	17	8	1-0	.273	.375	3
	Mariners	AZL	.056	6	18	0	1	1	0	0	0	0	0	0	0	1	9	0-0	.056	.105	0
2018	Mariners	AZL	.265	35	117	13	31	45	2	0	4	18	0	2	0	10	27	1-1	.385	.318	3

COOKE. Billy **INF**

AGE: 24, turns 25 on September 26 BORN: 9-26-94 in Maitland, FL

BATS: Right **THROWS:** Right **HEIGHT:** 5-10 WEIGHT: 175

RESIDENCE: Maitland, FL

ACQUIRED: Mariners 8th round selection (243rd overall) in the 2017 MLB First-Year Player draft; signed by Mariners scout Ben Sanderson.

William Joseph Cooke...graduated from Trinity Preparatory (FL) High School in 2013... graduated from Coastal Carolina University in 2018...name 2017 Sun Belt Player of the Year and third team Perfect Game/Rawlings All-American team...2017: Spent majority of the season with A Clinton, but also appeared in 3 games with Short-A Everett (6/23-26)...2018: Limited to only 95 games with A Clinton due to injuries...on the disabled list with a sprained left wrist, June 28-July 30; included an 8-game rehab assignment stint with the AZL Mariners, July 19-30.

PLAYING RECORD

YEAR	CLUB	LG	AVG.	G	AB	R	Н	TB	2B	3B	HR	RBI	SH	SF	НВ	ВВ	S0	SB-CS	SLG	0BP	Ε
2017	Everett	NWST	.167	3	12	1	2	2	0	0	0	1	1	0	1	1	3	0-0	.167	.286	0
	Clinton	MID	.156	42	122	13	19	26	1	0	2	9	0	1	2	18	45	6-5	.213	.273	0
2018	Clinton	MID	.175	95	297	26	52	64	7	1	1	15	4	5	14	36	101	13-6	.215	.290	3
	Mariners	AZL	.200	8	30	5	6	8	2	0	0	2	0	1	1	2	12	2-1	.267	.265	0

COWAN, Jordan BORN: 4-13-95 in Seattle, WA

AGE: 23, turns 24 on April 13 **BATS:** Left THROWS: Right **HEIGHT:** 6-0 **WEIGHT: 160**

INF

RESIDENCE: Covington, WA

ACQUIRED: Mariners 37th round selection in the 2013 MLB First-Year Player Draft; signed by Mariners scout Joe Ross.

Jordan Dale Cowan...graduated from Kentlake (WA) High School in June, 2013...2013: Began pro career with the AZL Mariners...reached base 35 of 41 games with an at-bat... promoted to Pulaski on Aug. 29...2014: Spent season with Everett...2015: Spent majority of season with Short-A Everett (Short-A), but also appeared in games with Double-A Jackson (5/25-6/10) and High-A Bakersfield (8/23-30)...played for the Adelaide Bite in the Australian Baseball League...2016: spent a majority of the season with High-A Bakersfield (7/2-end of the season), but also appeared in 12 games with Short-A Everett 6/17-7/1)...on the disabled to open the season with a right shoulder dislocation, list April 7-June 17...played for the Adelaide Bite in the Australian Baseball League...2017: Reached base safely in 99 of 120 games (w/AB) with High-A Modesto...received the Edgar Martinez PTPA (Productive Team Plate Appearance) Award...among California League leaders ranked T8th in walks (50), 10th in stolen bases (18)...recorded a season-high 17-game hitting streak, July 24-Aug. 10 (.392/31x79, 12 R, 3 2B, 3B, HR, 9 RBI, 4 BB, 4 SB)...reached base safely in a season-high 22 straight games, July 17-Aug. 10 (.354/34x96, 17 R, 3 2B, 2 3B, HR, 10 RBI, HBP, 9 BB, 4 SB)...2018: Spent the majority of the season on the disabled list after having surgery to repair labrum in right shoulder...appeared in 7 games with the AZL Mariners and 1 game with High-A Modesto on rehab assignment, July 30-Aug. 10.

YEAR	CLUB	LG	AVG	G	AB	R	н	TB	2B	3B	HR	RBI	SH	SF	HB	BB	S0	SB-CS	SLG	OBP	Ε
2013	Mariners	AZL	.262	42	149	26	39	50	7	2	0	13	1	1	1	15	26	3-5	.336	.331	6
	Pulaski	APPY	.125	2	8	1	1	1	0	0	0	0	0	0	0	1	1	0-0	.125	.222	0
2014	Everett	NWST	.231	63	216	24	50	61	6	1	1	11	8	1	1	19	36	2-6	.282	.295	5
2015	Jackson	SOU	.190	8	21	1	4	4	0	0	0	2	2	0	0	3	6	0-0	.190	.292	0
	Everett	NWST	.254	57	197	28	50	68	11	2	- 1	19	9	0	2	25	38	12-9	.345	.344	4
	Bakersfield	CAL	.375	6	24	4	9	11	2	0	0	2	2	0	0	1	3	0-1	.458	.400	0
2016	Everett	NWST	.370	12	46	10	17	24	4	0	1	6	0	2	1	8	6	3-0	.522	.473	3
	Bakersfield	CAL	.306	43	170	25	52	69	6	1	3	21	1	2	0	14	32	3-3	.406	.357	5
2017	Modesto	CAL	.271	121	468	67	127	157	20	2	2	39	8	3	4	50	88	18-5	.335	.345	7
2018	Mariners	AZL	.423	7	26	2	11	11	0	0	0	5	0	0	0	2	5	0-0	.423	.464	0
	Modesto	CAL	.284	20	74	12	21	25	4	0	0	8	2	2	1	7	16	1-0	.338	.345	0

YEAR	CLUB	LG	W-L	ERA	G	GS	CG	SHO	SV	IP	H	R	ER	HR	НВ	BB	SO	WP	BK
2013	Pulaski	APPY	0-1	5.40	1	0	0	0	0	1.2	3	1	1	0	0	0	0	0	0
2014	Everett	NWST	0-1	4.91	3	0	0	0	0	3.2	3	2	2	0	0	1	2	1	0
2017	Modesto	CAL	1-0	0.00	1	0	0	0	0	2.0	0	0	0	0	0	0	1	0	0

CRISMATT, Nabil

RHP

Bio can be found in the invited players section of the media guide.

CUENCA, Saul
AGE: 20, turns 21 on March 22
BORN: 3-22-98 in Barquisimeto, Lara, VZ

BATS: Right THROWS: Right HEIGHT: 6-5 WEIGHT: 195

RESIDENCE: Cabudare, Lara, Venezuela

ACQUIRED: Signed as a non-drafted free-agent on July 7, 2014; signed by Mariners scouts Emilio Carrasquel and Illich Salazar.

Saul Alejandro Cuenca...2015: Began professional career with the DSL Mariners-2... recorded first career win on June 10 vs. DSL Astros-2 (5.0,4,1,0,0,2,6)...2016: Spent 2nd season with the DSL Mariners...2017: Appeared in 15 games with the DSL Mariners...2018: Spent 4th season with the DSL Mariners...

PLAYING RECORD

YEAR	CLUB	LG	W-L	ERA	G	GS	CG	SH0	SV	IP	Н	R	ER	HR	HB	BB	S0	WP	BK
2015	Mariners-2	DSL	2-2	3.76	13	10	0	0	2	40.2	40	26	17	2	2	32	26	8	0
2016	Mariners	DSL	0-1	8.41	14	0	0	0	0	20.1	15	19	19	3	3	20	23	7	0
2017	Mariners	DSL	2-1	1.63	15	0	0	0	2	27.2	16	7	5	- 1	1	15	21	3	0
2018	Mariners	DSL	1-1	3.86	18	0	0	0	2	28.0	20	13	12	0	3	17	36	5	0

CURVELO, Luis

RHP

AGE: 18, turns 19 on October 21 BORN: 10-21-00 in Higuerote, DR

BATS: Right THROWS: RIght HEIGHT: 6-1 WEIGHT: 170

RESIDENCE: Higuerote, DR

ACQUIRED: Signed by Seattle as a non-drafted free agent on May 22, 2018; signed by Mariners scout David Brito.

Luis Jeffero Curvello...2018: Made professional debut with the DSL Mariners.

PLAYING RECORD

YEAR	CLUB	LG	W-L	ERA	G	GS	CG	SH0	SV	IP	Н	R	ER	HR	HB	BB	S0	WP	BK
2018	Mariners	DSL	4-2	1.17	9	3	0	0	0	30.2	25	9	4	0	2	4	22	4	0

DANISH, Tyler

RHP

Bio can be found in the invited players section of the media guide.

DE LOS SANTOS, Josias

NHP

AGE: 19, turns 20 on October 21

BORN: 7-29-99 in San Juan De La Maguana, DR
THROWS: Right

HEIGHT: 6-2

WEIGHT: 175

RESIDENCE: San Juan De La Maguana, DR

ACQUIRED: Signed by Seattle as a non-drafted free agent on April 5, 2018; signed by Mariners scout Alfredo Celestin.

Josias De Los Santos...2018: Made his professional debut with the DSL Mariners.

YEAR	CLUB	LG	W-L	ERA	G	GS	CG	SH0	SV	IP	Н	R	ER	HR	НВ	BB	S0	WP	BK
2018	Mariners	DSL	3-3	4.63	14	6	1	0	0	44.2	49	32	23	1	2	14	29	10	0

DE LOS SANTOS, Yeisel LHF

AGE: 18 BORN: 2-6-01 in San Cristobal, DR
BATS: Left HEIGHT: 5-10 WEIGHT: 170

RESIDENCE: San Cristobal, DR

ACQUIRED: Signed by Seattle as a non-drafted free agent on May 11, 2018; signed by

Mariners scout Alfredo Celestin and Tim Kissner.

Yeisel Manuel De Los Santos...2018: Began professional career with the Mariners in the Dominican Summer League, appearing in 4 games in relief.

PLAYING RECORD

YEAR CLUB LG W-L ERA G GS CG SHO SV RR ER HR HB SO WP 2018 Mariners DSL 2.0 2-1 22.50 0 0 0 5 0

C

DECARLO, Joe

Bio can be found in the invited players section of the media guide.

DELAPLANE, Sam RHP

AGE: 23, turns 24 on March 27
BATS: Right
BORN: 3-27-95 in San Jose, CA
THROWS: Right
HEIGHT: 5-11
WEIGHT: 175

RESIDENCE: San Jose, CA

ACQUIRED: Mariners 23rd round selection (693rd overall) in the 2017 MLB First-Year Player draft; signed by Mariners scout Ross Vecchio.

Samuel Louis Nathan Delaplane...graduated from Leigh (CA) High School in 2013... graduated from Eastern Michigan University (2014-17)...2017: Spent majority of first professional season with Rookie AZL Mariners, but also appeared in 1 game with Triple-A Tacoma (9/4)...earned his first career win in relief with the AZL Mariners on Aug. 7 at AZL Royals (3.0,1,0,0,0,3)...2018: Spent first full season in the minor leagues, appearing in 39 games with A Clinton...his 10 saves ranked 4th among all Mariners minor league pitchers... led all Midwest League relievers averaging 15.08 strikeouts per 9.0 innings (100 SO, 59.2 IP), while also ranking T6th in saves and T11th in appearances...among all minor league pitchers with at least 50.0 innings, ranked 5th in strikeouts per 9.0 innings...struck out at least 1 batters in 34 of his 39 appearances, including striking out a season-high 6 batters on Aug. 25 vs. Wisconsin (2.0,0,0,0,6)...recorded saves in 10 of 11 save opportunities, going 0-0 with 10 saves and a 1.88 ERA (.208/11x53, 7 BB, 28 SO).

PLAYING RECORD

YEAR	CLUB	LG	W-L	ERA	G	GS	CG	SH0	SV	IP	Н	R	ER	HR	HB	BB	S0	WP	BK	
2017	Mariners	AZL	2-1	2.90	14	0	0	0	0	31.0	27	14	10	2	0	8	47	5	0	
	Tacoma	PCL	0-0	4.50	1	0	0	0	0	2.0	3	1	1	0	0	1	3	0	0	
2018	Clinton	MID	4-2	1 96	39	Λ	Λ	Λ	10	59.2	54	23	13	5	2	22	100	13	Λ	

DUNN. Justin RHP

Bio can be found in the invited players section of the media guide.

ELLINGSON, David RH

AGE: 24 BORN: 1-23-95 in Woodlands, TX

BATS: Right THROWS: Right HEIGHT: 6-2 WEIGHT: 200

RESIDENCE: Woodlands, TX

ACQUIRED: Mariners 34th round selection in the 2016 MLB First-Year Player Draft; signed by Mariners scout Ross Vecchio.

David George Ellingson...graduated from The Woodlands (TX) College Park in 2013... attended Georgetown University from 2014-2016...2016: Began professional season with Rookie AZL Mariners...among Arizona League pitchers ranked T12th with 4 saves...earned first career save in his professional debut on July 5 vs. AZL Giants (1.0,0,0,0,0,0,HB)...2017: Made 16 relief appearances with Short-A Everett...2018: Split season between Short-A Everett (June 15-July 11) and High-A Modesto...combined to go 3-0 with a 3.68 ERA (12 ER, 29.1 IP) in 19 relief appearances.

YEAR	CLUB	LG	W-L	ERA	G	GS	CG	SH0	SV	IP	Н	R	ER	HR	HB	BB	S0	WP	BK
2016	Mariners	AZL	1-0	0.00	12	0	0	0	3	10.1	12	6	0	0	3	2	8	0	0
2017	Everett	NWST	2-3	5.23	16	0	0	0	3	20.2	26	16	12	1	5	6	21	3	2
2018	Everett	NWST	2-0	2.19	7	0	0	0	1	12.1	9	3	3	0	0	4	13	1	0
	Modesto	CAL	1-0	4.76	12	0	0	0	1	17.0	18	10	9	1	1	10	21	3	0

ESCOBAR, Melguiades RHP

AGE: 19
BORN: 1-31-00 in Nueva Barriada, Panama
THROWS: Right HEIGHT: 6-0 WEIGHT: 175

RESIDENCE: Nueva Barriada, Panama

ACQUIRED: Signed as a non-drafted minor league free agent on May 25, 2017; signed by Mariners scouts Rigo Rangel and Audo Vincete.

Melquiades Escobar...2017: Began professional career with the Mariners in the Dominican Summer League...2018: Spent second season with the DSL Mariners.

PLAYING RECORD

YEAR	CLUB	LG	W-L	ERA	G	GS	CG	SH0	SV	IP	Н	R	ER	HR	HB	BB	S0	WP	BK
2017	Mariners	DSL	0-1	4.66	6	0	0	0	0	9.2	8	6	5	2	0	3	10	2	1
2018	Mariners	DSL	0-0	5.40	4	0	0	0	0	3.1	4	2	2	0	1	4	2	0	0

ESPINAL. Erik

AGE: 22, turns 23 on November 14 BORN: 11-14-96 in Bonao, Monsenor Nouel, DR BATS: Right HEIGHT: 5-9 WEIGHT: 155

RESIDENCE: Bonao, Monsenor Nouel, DR

ACQUIRED: Signed as a non-drafted minor league free agent on Feb. 5, 2016; signed by Mariners scouts Kelvin Dominguez and Eddy Toledo.

Erik Jannser Espinal...2016: Appeared 16 games in relief in first professional season with Rookie DSL Mariners...earned his first career win on July 11 vs. DSL Rojos (1.0,1,0,0,0,1)...2017: Spent 2nd season with the DSL Mariners...tossed a season-high 13.1 consecutive scoreless innings over 4 games, June 26-July 8...2018: Spent majority of the season with Rookie AZL Mariners, but also appeared with High A Modesto on July 15.

PLAYING RECORD

YEAR	CLUB	LG	W-L	ERA	G	GS	CG	SH0	SV	IP	Н	R	ER	HR	HB	BB	S0	WP	BK
2016	Mariners	DSL	2-1	2.22	16	0	0	0	1	24.1	20	7	6	1	2	10	22	7	0
2017	Mariners	DSL	5-2	1.40	20	5	0	0	2	58.0	44	12	9	- 1	2	6	51	5	3
2018	Mariners	AZL	1-0	3.23	14	1	0	0	0	30.2	23	14	11	0	4	8	25	1	1
	Modesto	CAL	0-1	20.25	1	1	0	0	0	2.2	7	6	6	0	1	1	2	0	0

ESPINO, Elias RHP

AGE: 21, turns 22 on April 19 **BORN:** 4-19-97 in La Vega, DR

BATS: Right THROWS: Right HEIGHT: 6-2 WEIGHT: 195

RESIDENCE: La Vega, DR

ACQUIRED: Signed with the Mariners as a non-drafted minor league free agent on November 18, 2016; signed by Mariners scout Nelson Antigua.

Espino Vladimir Nunez...2017: Began his professional career with the DSL Mariners... went 4-0 with a 0.77 ERA (3 ER, 35.0 IP) in 8 games, 7 starts, June 7-31...2018: Spent majority of the season with Rookie AZL Mariners, but also appeared 1 game with High-A Modesto (6/14) and 1 game with Short-A Everett (9/3).

PLAYING RECORD

YEAR	CLUB	LG	W-L	ERA	G	GS	CG	SHO	SV	IP	Н	R	ER	HR	HB	BB	S0	WP	BK
2017	Mariners	DSL	4-2	1.90	11	10	0	0	0	47.1	37	15	10	0	3	13	38	4	1
2018	Mariners	AZL	1-5	3.76	10	8	0	0	0	38.1	41	17	16	2	7	14	35	3	3
2018	Everett	NWST	0-0	1.93	1	1	0	0	0	4.2	7	2	1	1	0	2	3	0	0
2018	Modesto	CAL	0-0	2.25	1	0	0	0	0	4.0	2	1	1	0	1	2	3	0	0

FAIRCHILD, Michael RHP

AGE: 24, turns 25 on September 20 BORN: 9-20-94 in Olympia, WA

BATS: Right THROWS: Right HEIGHT: 6-2 WEIGHT: 220

RESIDENCE: Olympia, WA

ACQUIRED: Signed by Seattle as a non-drafted free agent on July 26, 2017; signed by Mariners scout Gary Patchett.

Michael Fairchild...graduated from Olympia (WA) High School...graduated from Azusa Pacific (CA) University in 2016...2017: Began professional career with the AZL Mariners... recorded first career win in relief on Aug. 2 vs. AZL Indians (3,0,0,0,0,0,2)...2018: On the

disabled list for the entire season with a ruptured left Achilles tendon.

YEAR	CLUB	LG	W-L	ERA	G	GS	CG	SH0	SV	IP	Н	R	ER	HR	HB	BB	S0	WP	BK
2017	Mariners	AZL	2-0	3.00	8	1	0	0	0	24.0	22	11	8	0	1	8	11	2	0
2018							11	NJURED) – DII	NOT P	LAY								

FERNANDEZ, Carlos INF

AGE: 17, turns 18 on September 18 BORN: 9-18-01 in Panama City, Panama

BATS: Right THROWS: Right HEIGHT: 6-0 WEIGHT: 160

RESIDENCE: Panama City, Panama

ACQUIRED: Signed as a non-drafted minor league free agent on July 2, 2018; signed by Mariners scout Rigoberto Rangelo.

Carlos Arturo Fernandez...is under contract for the 2019 season.

FILIA. Eric OF

Bio can be found in the invited players section of the media guide.

FLORIDO, Deivy RHF

AGE: 18, turns 19 on September 17 BORN: 9-17-00 in Los Puertos de Altagracia, VZ BATS: Right HEIGHT: 6-2 WEIGHT: 175

RESIDENCE: Los Puertos de Altagracia, VZ

ACQUIRED: Signed as a non-drafted minor league free agent on July 7, 2017; signed by Mariners scouts Fernando Soto and Luis Feunmayor.

Deivy Jose Florido...2018: Made his professional debut with the Mariners in the Dominican Summer League...led the DSL Mariners with 62.1 innings pitched...recorded first career win on July 16 vs. DSL Giants (7.0,3,0,0,1,6).

PLAYING RECORD

 YEAR
 CLUB
 LG
 W-L
 ERA
 G
 GS
 CG
 SNO
 IP
 H
 R
 IR
 HB
 BB
 SO
 WP
 BK

 2018
 Mariners
 DSL
 3-2
 3.47
 14
 9
 0
 0
 62.1
 57
 26
 24
 4
 1
 9
 48
 4
 0

FORTUNATO, Ivan RHP

AGE: 20, turns 21 on December 1 BORN: 12-1-98 in Santo Domingo, DR

BATS: Right THROWS: Right HEIGHT: 6-1 WEIGHT: 190

RESIDENCE: Santo Domingo, DR

ACQUIRED: Signed as a non-drafted free agent on July 2, 2015; signed by Mariners scouts Eddy Toledo and Tim Kissner.

Ivan Fortunato...2016: Began professional career with the DSL Mariners...2017: Spent second season with the DSL Mariners...2018: Spent season with Short-A Everett.

PLAYING RECORD

YEAF	R CLUB	LG	W-L	ERA	G	GS	CG	SH0	SV	IP	Н	R	ER	HR	HB	BB	S0	WP	BK
2016	Mariners	DSL	0-0	11.37	3	0	0	0	0	6.1	10	11	8	1	0	6	7	0	0
2017	Mariners	AZL	1-0	5.40	4	3	0	0	0	5.0	4	3	3	- 1	2	2	7	2	0
2018	Everett	NWST	4-3	3.83	14	3	0	0	0	51.2	50	30	22	6	10	19	45	6	0

FRALEY, Jake OF

Bio can be found in the invited players section of the media guide.

FRANCO, Francis INF

AGE: 18, turns 19 on March 27 **BORN:** 3-27-00 in Bani, DR

BATS: Right THROWS: Right HEIGHT: 6-1 WEIGHT: 160

RESIDENCE: Bani, DR

ACQUIRED: Signed by Seattle as a non-drafted free agent on February 23, 2018; signed by Mariners scout Francisco Rosario.

Francis Adony Franco...2018: Began professional career with the DSL Mariners.

PLAYING RECORD

 YEAR
 CLUB
 LG
 AVG.
 G
 AB
 R
 H
 TB
 2B
 3B
 HR
 RI
 SF
 HB
 BB
 SO
 SB-CS
 SLG
 OBP
 E

 2018
 Mariners
 DSL
 .159
 28
 82
 9
 13
 19
 3
 0
 1
 4
 0
 0
 4
 8
 26
 -2.1
 .232
 .266
 7

INF

GAMBOA, Miguel
AGE: 21, turns 22 on October 22
BORN: 10-22-97 in Cancun, MX

BATS: Switch THROWS: Right HEIGHT: 5-11 WEIGHT: 175

RESIDENCE: Cancun, MX

ACQUIRED: Signed as a non-drafted minor league free agent on Feb. 5, 2016; signed by Mariners scout Ted Heid.

Miguel Anselmo Gamboa...2016: Began professional career with the DSL Mariners...2017: Spent season on the restricted list after receiving a 56-game suspension for a violation of the MiL Drug Prevention and Treatment Program...2018: Appeared in 30 games with the Mariners in the Arizona League.

YEA	R CLUB	LG	AVG.	G	AB	R	Н	TB	2B	3B	HR	RBI	SH	SF	HB	BB	S0	SB-CS	SLG	OBP	Е
201	6 Mariners	DSL	.261	40	111	21	29	41	3	3	1	18	2	3	1	23	27	3-1	.369	.387	8
201	7								D	ID NO	T PLA	ŀΥ									
201	3 Mariners	AZL	.056	30	72	6	4	5	1	0	0	7	0	0	1	13	43	1-1	.069	.209	2

GARCIA, Danny LHP

AGE: 24 **BORN:** 2-21-94 in Miami, FL

BATS: Left THROWS: Left HEIGHT: 6-0 WEIGHT: 185

RESIDENCE: Miami, FL

ACQUIRED: Mariners 15th round selection in the 2016 MLB First-Year Player Draft; signed by Mariners scout Noel Sevilla.

Daniel Luis Garcia...graduated from Westwood Christian (FL) High School in 2013... attended the University of Miami from 2014-2016...2016: Began professional career with Short-A Everett...earned first career win in professional debut on July 3 at Tri-City (2.0,1,0,0,1,1)...2017: Spent season with A Clinton...named to Midwest League Western Division All-Star team (DNP)...struck out a career-high 11 batters in 7.0 innings on May 12 vs. Great Lakes (7.0,3,3,3,1,11,HB)...2018: Spent season with High-A Modesto.

PLAYING RECORD

YEAR	CLUB	LG	W-L	ERA	G	GS	CG	SH0	SV	IP	Н	R	ER	HR	HB	BB	S0	WP	BK
2016	Everett	NWST	6-2	3.59	12	6	0	0	0	42.2	40	18	17	4	1	9	23	0	2
2017	Clinton	MID	7-13	5.74	28	25	0	0	0	131.2	168	99	84	11	6	39	108	4	3
2018	Modesto	CAL	1-5	6.27	34	10	0	0	1	93.1	125	70	65	12	17	23	89	2	0

GARCIA, Jepherson

AGE: 19, turns 20 on April 19 BORN: 4-19-99 in Montecristi, DR

BATS: Right THROWS: Right HEIGHT: 6-2 WEIGHT: 185

RESIDENCE: Las Matas de Santa Cruz, DR

ACQUIRED: Signed as a non-drafted minor league free agent on February 23, 2017; signed by Mariners scout Eddy Toledo.

Jepherson Yoery Garcia...2017: Began professional career with the Mariners in the Dominican Summer League...2018: Appeared in 27 games with the AZL Mariners.

PLAYING RECORD

YEAR	CLUB	LG	AVG.	G	AB	R	Н	TB	2B	3B	HR	RBI	SH	SF	HB	BB	S0	SB-CS	SLG	OBP	E
2017	Mariners	DSL	.211	50	166	21	35	48	4	0	3	18	0	0	6	15	58	1-3	.289	.299	5
2018	Mariners	AZL	.253	27	95	14	24	39	3	3	2	15	0	1	1	8	39	0-2	.411	.314	0

 YEAR
 CLUB
 LG
 W-L
 ERA
 G
 GS
 GG
 SHO
 IP
 H
 R
 ER
 HB
 BB
 SO
 WP
 BK

 2017
 Mariners
 DSL
 0-0
 13.50
 1
 0
 0
 0
 0.2
 2
 1
 1
 0
 0
 0
 0
 0
 0

GARTON, Ryan

RHP

OF

Bio can be found in the invited players section of the media guide.

GERBER, David RHP

AGE: 24, turns 25 on September 24 BORN: 9-24-94 in Pinehurst, NC

BATS: Right THROWS: Right HEIGHT: 6-1 WEIGHT: 190

RESIDENCE: Middletown, RI

ACQUIRED: Mariners 29th round selection (873rd overall) in the 2017 MLB First-Year Player draft; signed by Mariners scout Ben Collman.

David Jordan Gerber...graduated from Neuqua Valley (IL) High School in 2013... played 4 seasons at Creighton University...brother Mike currently plays in the Detroit system...2017: Split first professional season between the AZL Mariners (6/27-9), Double-A Arkansas (7/10-7/11) and Short-A Everett (7/12-25)...2018: Limited to only 8 appearances with A Clinton due to injuries...on the disabled list May 11-June 19 and June 29-Sept. 20 with a right shoulder rotator cuff strain.

YEAR	CLUB	LG	W-L	ERA	G	GS	CG	SH0	SV	IP	Н	R	ER	HR	НВ	BB	S0	WP	BK
2017	Mariners	AZL	1-1	1.50	3	0	0	0	1	6.0	3	3	1	0	0	- 1	8	0	0
	Arkansas	TEX	0-0	0.00	1	0	0	0	0	1.0	0	0	0	0	0	0	0	0	0
	Everett	NWST	0-0	3.38	5	0	0	0	3	5.1	5	2	2	1	0	1	8	0	0
2018	Clinton	MID	2-1	2.92	8	0	0	0	1	12.1	8	4	4	0	0	6	13	0	0
	Mariners	AZL	0-1	9.00	1	0	0	0	0	1.0	3	1	1	0	0	1	1	0	0

GERBER, Joey

AGE: 21, turns 22 on May 3 BORN: 5-3-97 in Maple Grove, MN **BATS:** Right THROWS: Right **HEIGHT:** 6-4 WEIGHT: 200

RESIDENCE: St. Petersburg, FL

ACQUIRED: Mariners 8th round selection (238th overall) in the 2018 MLB First-Year Player draft; signed by Mariners scout Ben Collman.

Joseph Cliff Gerber...graduated from Wayzata (MN) High School in 2015...spent 3 seasons at University of Illinois, 2016-18...2018: Split first professional season between Short-A Everett (6/16-7/25) and A Clinton (7/29-9/1), going 1-0 with a 2.10 ERA (6 ER, 25.2 IP) in 22 relief appearances...combined averaged 15.08 strikeouts per 9.0 innings (43 SO, 25.2 IP)...earned his first career win on July 2 at Eugene (1.1,3,1,1,1,1).

PLAYING RECORD

YEAR	CLUB	LG	W-L	ERA	G	GS	CG	SH0	SV	IP	Н	R	ER	HR	HB	BB	S0	WP	BK	
2018	Everett	NWST	1-0	1.93	13	0	0	0	6	14.0	9	3	3	0	0	6	21	2	0	
	Clinton	MID	0-0	2.31	9	0	0	0	2	11.2	9	3	3	0	0	5	22	2	1	

GERMAN, Carlos RHP

AGE: 18, turns 19 on December 30 BORN: 12-30-00 in San Cristobal, DR

BATS: Right **THROWS:** Right **HEIGHT:** 6-3 WEIGHT: 180

RESIDENCE: San Cristobal. DR

ACQUIRED: Signed by Seattle as a non-drafted free agent on April 5, 2018; signed by Mariners scout Audo Vincente.

Carlos Daniel German...2018: Began professional career with the DSL Mariners.

CG SHO 2018 Mariners DSL 0-1 17.00 13 0 0 0 0 9.0 17 19 17 2 4 9

INF

GIL, Edwin AGE: 19, turns 20 on July 22 BORN: 7-22-99 in Santo Domingo, DR

THROWS: Right **BATS:** Right **HEIGHT:** 6-1 **WEIGHT: 180**

RESIDENCE: Santo Domingo, DR

ACQUIRED: Signed as a non-drafted minor league free agent on December 22, 2017; signed by Mariners scout Audo Vincente.

Edwin David Gil...2018: Began professional career with the DSL Mariners.

PLAYING RECORD

YEAR	CLUB	LG	AVG.	G	AB	R	Н	TB	2B	3B	HR	RBI	SH	SF	HB	BB	S0	SB-	-CS	SLG	0BP	Е
2018	Mariners	DSL	.161	43	118	13	19	27	8	0	0	8	1	0	2	14	46	1-	-1	.229	.261	11
YEAR	CLUB	LG	ì	W-	L E	RA	G	GS	CG	SH0	S۱	1	IP	Н	R	ER	HR	HB	BB	S0	WP	BK
2018	Mariners	DS	SL	0-	0 0	.00	1	0	0	0	C) 2	2.0	1	0	0	0	0	0	0	0	0

GILBERT, Logan

RHP

AGE: 21, turns 22 on May 5 BORN: 5-5-97 in Winter Park, FL **BATS:** Right **THROWS:** Right **HEIGHT:** 6-6 WEIGHT: 225

RESIDENCE: Apopka, FL

ACQUIRED: Mariners 1st round selection (14th overall) in the 2018 MLB First-Year Player draft; signed by Mariners scout Rob Mummau.

Logan Keith Gilbert...spent 3 seasons at Stetson (FL) University, 2016-18...was 2017 ASUN (Atlantic Sun Conference) Pitcher of the Year and received ASUN 1st-Team All-Conference honors...2018: Spent the season on the disabled list with a viral infection.

PLAYING RECORD

YEAR CLUB W-L ERA GS CG SHO SV R ER HR HB BB SO WP BK DID NOT PITCH 2018

CONSECUTIVE MULTI-HIT GAMES Desi Relaford...... 8 (8/31-9/9, 2002) Ichiro Suzuki......7 (6/20-27, 2009) Ichiro Suzuki......7 (5/11-18, 2001) Joey Cora......7 (5/18-25, 1997) Ken Griffey Jr......7 (8/13-19, 1991)

GILLIES, Darin RHP

AGE: 26, turns 27 on November 6 BORN: 11-6-92 in San Jose, CA

BATS: Right THROWS: Right HEIGHT: 6-4 WEIGHT: 220

RESIDENCE: Tempe, AZ

ACQUIRED: Mariners 10th round selection in the 2015 MLB First-Year Player draft; signed by Mariners scout Chris Pelekoudas.

Darin Paul Gillies...graduated from San Benito (CA) High School...graduated from Arizona State University in 2015...2015: Began professional career with Short-A Everett... recorded first career win on July 9 at Boise (5.0,3,2,2,2,1,HR)...2016: Split season between A Clinton (4/2-6/22) and High-A Bakersfield (6/23-end of the season)...limited opponents to a .186 (44x236) average, while walking 18 and striking out 75...averaged 10.12 strikeouts per 9.0 innings...on the disabled list with right elbow tendinitis, Aug. 26-Sept. 7...at the time of promotion to Bakersfield, led the Midwest League in lowest batting average by a reliever (.159/21x132) and fewest baserunners per 9.0 innings ratio by a reliever (7.65)...named to the Midwest League All-Star Team (0.2,3,2,2,0,0,HR)...2017: Made 39 relief appearances with Double-A Arkansas...among Texas League relievers, ranked 5th in lowest opponent average (.231) and 11th in appearances (39)...tossed 18.1 consecutive scoreless innings over 11 appearances, May 6-June 19...on the Peoria Javelinas roster for the Arizona Fall League...2018: Split season between Double-A Arkansas (April 5-29 and Aug. 2-Sept. 3) and Triple-A Tacoma (May 2-28)...averaged 9.07 strikeouts per 9.0 innings (43 SO, 42.2 IP)...made AAA debut with the Rainiers on May 2 vs. Albuguergue, allowing 1 run in 2.0 innings in relief...earned first AAA save on June 1 vs. Salt Lake (2.2,2,1,1,0,2) and first AAA win on June 13 vs. Omaha (2.0,1,1,1,0,3,HR).

PLAYING RECORD

YEAR	CLUB	LG	W-L	ERA	G	GS	CG	SH0	SV	IP	Н	R	ER	HR	HB	BB	S0	WP	BK
2015	Everett	NWST	1-2	4.36	16	6	0	0	0	43.1	46	30	21	3	8	26	37	6	0
2016	Clinton	MID	5-2	1.19	21	0	0	0	7	37.2	21	6	5	3	2	9	39	1	0
	Bakersfield	CAL	2-1	2.48	18	0	0	0	1	29.0	23	8	8	4	0	9	36	0	0
2017	Arkansas	TEX	3-3	3.32	39	0	0	0	3	59.2	52	23	22	4	1	25	47	2	0
2018	Arkansas	TEX	2-1	4.58	15	0	0	0	1	19.2	16	11	10	2	0	8	23	2	0
	Tacoma	PCI	1-1	5 44	26	Ω	0	Ω	1	43.0	40	26	26	7	2	17	45	5	Ω

GLADFELTER, Cash

INF

AGE: 22, turns 23 on Nov. 9

BORN: 11-9-96 in York, PA

THROWS: Right HEIGHT: 6-4 WEIGHT: 200

RESIDENCE: York. PA

ACQUIRED: Mariners 27th round selection (808th overall) in the 2018 MLB First-Year Player draft; signed by Mariners scout Ross Vecchio.

Cash Dalton Gladfelter...graduated from West York (PA) High School in 2015...named 2015 YAIAA Player of the Year...spent 3 seasons at Shippensburg (PA) University, 2016-18...2018: Split first professional season between Short-A Everett and Rookie AZL Mariners.

PLAYING RECORD

YEAR	CLUB	LG	AVG.	G	AB	R	Н	TB	2B	3B	HR	RBI	SH	SF	HB	BB	S0	SB-CS	SLG	OBP	E
2018	Everett	NWST	.182	19	55	7	10	13	3	0	0	4	0	0	2	11	16	0-0	.236	.338	1
	Mariners	A7I	241	11	29	6	7	7	Ω	Ω	0	1	0	0	0	8	9	1-1	241	405	3

GONZALEZ, Junior

LD L

AGE: 18, turns 19 on May 10

BORN: 5-10-00 in San Francisco De Macoris, DR
THROWS: Right HEIGHT: 6-3 WEIGHT: 180

RESIDENCE: Santiago de los Caballeros, DR

ACQUIRED: Signed by Seattle as a non-drafted free agent on May 7, 2018; signed by Mariners scout Emilio De Los Santos.

Junior Ramon Gonzalez...2018: Began first professional season with the DSL Mariners.

YEAR	CLUB	LG	AVG.	G	AB	R	Н	TB	2B	3B	HR	RBI	SH	SF	НВ	BB	SO	SB-	-cs	SLG	OBP	<u> </u>
2018	Mariners	DSL	.231	17	39	4	9	10	1	0	0	4	0	1	1	4	5	0-	-0	.256	.311	0
YEAR	CLUB	LO	ì	W-L	. EF	RA	G	GS	CG	SH0	S١	ı	IP	Н	R	ER	HR	HB	BB	S0	WP	BK
2018	Mariners	DS	SL	0-0	13.	50	1	0	0	0	() ().2	2	1	1	0	0	2	2	1	0

GORGAS, Marvin RHF

AGE: 23 BORN: 1-19-96 in Chicago, IL
BATS: Right THROWS: Right HEIGHT: 5-9 WEIGHT: 185

RESIDENCE: East Hampton, CT

ACQUIRED: Mariners 13th round selection in the 2014 MLB First-Year Player Draft; signed by Mariners scout Brian Nichols.

Marvin Miguel Gorgas...graduated East Hampton (CT) High School in June, 2014...2014: Limited to 2 games with the AZL Mariners due to an injury...placed on the disabled list on July 14 and underwent UCL surgery (Tommy John) on right elbow on July 30...2015: After beginning the season on the DL was reinstated on July 12...recorded first career win on Aug. 24 at AZL Reds (1.2,1,0,0,0,1)...2016: Made 19 relief appearances with Short-A Everett...also appeared in 1 game with Triple-A Tacoma (8/3 at El Paso) and 3 games with A Clinton (6/23-30 & 9/3-end of season)...2017: Split season between A Clinton (4/6-5/30) and High-A Modesto (5/31-end of season)...2018: Spent season with A Clinton, appearing in 29 games in relief...finished season with a career-high 6 wins.

PLAYING RECORD

YEAR	CLUB	LG	W-L	ERA	G	GS	CG	SH0	SV	IP	Н	R	ER	HR	HB	BB	S0	WP	BK	
2014	Mariners	AZL	0-0	0.00	2	1	0	0	0	2.2	1	0	0	0	0	3	3	0	0	
2015	Mariners	AZL	1-2	9.31	11	1	0	0	0	9.2	17	11	10	0	3	7	9	2	0	
2016	Everett	NWST	1-1	2.33	19	0	0	0	5	27.0	13	7	7	2	0	10	29	0	0	
	Clinton	MID	1-0	6.23	3	0	0	0	0	4.1	4	3	3	1	0	2	5	0	0	
	Tacoma	PCL	0-0	0.00	1	0	0	0	0	1.2	2	0	0	0	0	1	0	0	0	
2017	Clinton	MID	1-1	0.93	12	0	0	0	3	19.1	13	2	2	1	2	9	23	1	0	
	Modesto	CAL	4-2	3.21	23	0	0	0	4	42.0	36	23	15	4	1	26	55	6	0	
2018	Clinton	MID	6-4	3.64	29	0	0	0	0	54.1	55	28	22	2	1	28	58	4	0	

GROTZ, Zac RHP

AGE: 26 BORN: 2-17-93 in San Mateo, CA

BATS: Right THROWS: Right HEIGHT: 6-2 WEIGHT: 195

RESIDENCE: San Juan De La Maguana, DR

ACQUIRED: Signed as a Minor League Free Agent on November 7, 2018.

Zac Grotz...graduated from Burlingame (FL) High School in 2011...attended Cal State Monterey Bay in 2012, College of San Mateo in 2013, the University of Tennessee in 2014 and Embry-Riddle Aeronautical University in 2015...originally selected by the Houston Astros in the 28th round of the 2015 MLB First-Year Player Draft...2015: Split first professional season between R Greeneville (6/25-7/1) and Short-A Tri-City (7/2-end of season), appearing in 16 games in relief...2016: Released from Minor League Player Contract by Houston on March 31 and signed with Los Angeles-NL on Aug. 16... appeared in 5 games, 2 starts with Ogden...2017: Spent the season with Bridgeport in the Independent Leagues...2018: Began season with York in the Independent League before signing a MiL Player Contract with New York-NL on June 10...made 13 starts for Columbia in the South Atlantic League.

PLAYING RECORD

YEAR	CLUB	LG	W-L	ERA	G	GS	CG	SH0	SV	IP	Н	R	ER	HR	HB	BB	S0	WP	BK	
2015	Greeneville	APPY	1-0	0.00	3	0	0	0	1	5.0	1	0	0	0	0	1	4	0	0	
	Tri-City	NWST	4-3	4.24	16	0	0	0	4	17.0	6	8	8	0	1	4	11	4	0	
2016	Ogden	PIO	4-0	0.50	5	2	0	0	0	18.0	15	9	1	0	1	3	11	2	- 1	
2017	Bridgeport	IND	5-3	3.77	67	0	0	0	2	74.0	84	39	31	3	4	30	80	4	0	
2018	York	IND	2-1	2.53	7	4	1	1	1	32.0	24	9	9	2	1	10	33	2	0	
	Columbia	SAL	3-7	4.61	13	13	0	0	0	80.0	91	51	41	4	9	12	83	3	0	

GUERRERO, Arturo

OF

AGE: 18, turns 19 on September 21 BORN: 9-21-00 in Santo Domingo, DR

BATS: Right THROWS: Right HEIGHT: 6-3 WEIGHT: 165

RESIDENCE: Santo Domingo, DR

ACQUIRED: Signed by Seattle as a non-drafted free agent on May 7, 2018; signed by Mariners scout Audo Vincente and Eddy Toledo.

Arturo Jose Guerrero...2018: Began professional career with the Mariners in the Dominican Summer League, appearing in 41 games.

PLAYING RECORD

H TB 2B 3B HR RBI SH YEAR CLUB LG AVG. G AB R SF HB BB S₀ SB-CS SLG OBP 2018 Mariners .206 41 141 DSL 22 29 50 .355 .313 1 GUZMAN, Carlos LHP

AGE: 22 BORN: 1-28-97 in San Ignacio de Sabaneta, DR BATS: Right THROWS: Left HEIGHT: 6-1 WEIGHT: 170

RESIDENCE: Puerto Plata, DR

ACQUIRED: Signed as a non-drafted free-agent on May 26, 2014; signed by Mariners scout Eddy Toledo and Kelvin Dominguez.

Carlos Ariel Guzman...2014: Began professional career with the Mariners in the Dominican Summer League...2015: Appeared in 14 games, 3 starts, with the DSL Mariners-1...recorded first career win on July 14 at DSL Twins (1.0,1,0,0,1,2)...2016: Spent 3rd season with the Mariners in the DSL...2017: Spent season with the DSL Mariners...2018: Spent majority of the season on the DL with a left elbow sprain, June 15-Aug. 28; appeared in 7 games on rehab assignment with the AZL Mariners, July 21-Aug. 27.

PLAYING RECORD

YEAR	CLUB	LG	W-L	ERA	G	GS	CG	SHO	SV	IP	Н	R	ER	HR	HB	BB	S0	WP	BK
2014	Mariners	DSL	0-1	14.90	8	3	0	0	1	9.2	12	17	16	0	1	20	7	3	0
2015	Mariners-1	DSL	1-1	7.20	14	3	0	0	0	25.0	39	26	20	2	1	15	19	11	0
2016	Mariners	DSL	3-0	4.42	16	- 1	0	0	0	18.1	14	10	9	0	1	21	22	7	0
2017	Mariners	DSL	1-0	4.63	23	0	0	0	0	23.1	19	14	12	1	2	13	27	12	0
2018	Mariners	AZL	0-0	4.91	7	0	0	0	0	7.1	14	8	4	1	0	5	10	6	1

HABERER, Jake RHP

AGE: 24 BORN: 2-9-95 in Maryville, IL

BATS: Right THROWS: Right HEIGHT: 6-2 WEIGHT: 225

RESIDENCE: Highland, IL

ACQUIRED: Signed by Seattle as a non-drafted free agent on August 1, 2018; signed by

Mariners scout Ben Collman.

Jacob Haberer...graduated from Highland (IL) High School in 2013...graduated from Eastern Illinois University in 2018...played with the Florence Freedom in the Frontier League before signing with Seattle...2018: Began professional career with the AZL Mariners, but also appeared in 4 games in relief with High-A Modesto.

PLAYING RECORD

YEAR	CLUB	LG	W-L	ERA	G	GS	CG	SH0	SV	IP	Н	R	ER	HR	HB	BB	S0	WP	BK
2018	Mariners	AZL	0-0	6.23	4	0	0	0	0	4.1	7	7	3	0	1	4	6	4	0
	Modesto	CAL	0-0	4.15	4	0	0	0	0	4.1	5	2	2	0	0	2	7	0	0

HELDER, Eugene INF

AGE: 23 BORN: 2-26-96 in Orangestad, Aruba

BATS: Right THROWS: Right HEIGHT: 5-11 WEIGHT: 165

RESIDENCE: Orangestad. Aruba

ACQUIRED: Signed as a non-drafted free agent on October 29, 2013; signed by Mariners scout Karel Williams.

Eugene Alexander Helder Jr...**2014:** Began professional career with the Mariners in the Venezuelan Summer League...recorded 2 season-high 10-game hit streaks: May 26-June 14 (,375/14x43, 8 R, 2 2B, 5 RBI, 4 BB, 3 SB) and July 5-17 (.317/13x41, 6 R, 6 2B, 3B, 4 RBI, 2 BB, SB)...**2015:** Finished first season with the DSL Mariners-1...reached base safely in 46 of 58 games, including 42 games with at least 1 hit...season-high 5 hits on Aug. 6 vs. DSL Twins (5x5, R, 3 2B, 3 RBI, SB)...**2016:** Appeared in 59 games with the DSL Mariners...**2017:** Spent the majority of the season with Short-A Everett, but also appeared in 5 games with Triple-A Tacoma (5/31-6/2 and 9/2-end of the season)...led the Northwest League in hits with 87, while also ranking 2nd in at-bats (286), T2nd in total bases (117), 4th in RBI (43), T5th in games (70), T6th in triples (5), T7th in runs scored (44), T8th in extra-base hits (21), 9th in average (.304) and T10th in doubles (14)...named Northwest League July Player of the Month by MiLB.com (.374/40x107, 23 R, 5 2B, 4 3B, 1 HR, 22 RBI, 12 BB)... recorded a season-high 13-game hitting streak, July 18-Aug. 3 (.415/22x53, 11 R, 3 2B, 3B, 11 RBI, HBP, 9 BB, 2 SB)...**2018:** Spent season with A Clinton, appearing in 102 games.

YEAR	CLUB	LG	AVG.	G	AB	R	Н	TB	2B	3B	HR	RBI	SH	SF	HB	BB	S0	SB-CS	SLG	OBP	E
2014	Mariners	VSL	.267	61	225	40	60	82	11	4	1	27	2	3	3	22	19	6-2	.364	.336	17
2015	Mariners-1	DSL	.313	58	233	37	73	89	16	0	0	24	2	0	2	13	17	9-4	.382	.355	12
2016	Mariners	DSL	.277	59	202	33	56	66	3	2	1	29	3	1	7	17	16	19-5	.327	.349	3
2017	Everett	NWST	.304	70	286	44	87	117	14	5	2	43	2	5	2	19	44	7-3	.409	.346	10
	Tacoma	PCL	.167	5	18	2	3	5	0	1	0	1	0	0	0	0	2	0-0	.278	.167	1
2018	Clinton	MID	.240	102	375	48	90	134	17	3	7	44	2	4	3	34	64	4-0	.357	.305	18

HERNANDEZ, Cal

AGE: 23 BORN: 1-9-96 in Coppell, TX **BATS:** Switch THROWS: Right **HEIGHT:** 6-0 **WEIGHT: 185**

RESIDENCE: Flower Mound, TX

ACQUIRED: Mariners 26th round selection (778th overall) in the 2018 MLB First-Year Player draft; signed by Mariners scout Ty Bowman.

Cal Hernandez...graduated from Coppell (TX) High School...spent 2 seasons at Oral Roberts (OK) Universit7, 2017-18...played 1 season at Cisco (TX) College in 2016...named to All-Summit League First Team in 2017 and 2018...2018: Began professional season with the AZL Mariners, but also appeared in 3 games with AAA Tacoma at the end of the season.

PLAYING RECORD

YEAR	CLUB	LG	AVG.	G	AB	R	Н	TB	2B	3B	HR	RBI	SH	SF	HB	BB	S0	SB-CS	SLG	OBP	Ε
2018	Mariners	AZL	.221	21	77	4	17	23	2	2	0	5	1	1	0	9	28	0-3	.299	.299	7
	Tacoma	PCI	182	3	11	1	2	2	Λ	Ω	Λ	Λ	Λ	Λ	Λ	1	3	0-1	182	250	Ω

HERNANDEZ, Carlos

AGE: 23 BORN: 2-8-96 in San Felix, Bolivar, VZ

HEIGHT: 6-3 **BATS:** Right **THROWS:** Right WEIGHT: 195

RESIDENCE: Puerto Ordaz, Bolivar, VZ

ACQUIRED: Signed as a non-drafted free-agent on May 5, 2014; signed by Mariners scouts Emilio Carrasquel and Luis Martinez.

Carlos Alfredo Hernandez...2014: Began professional career with the Mariners in the Venezuelan Summer League...allowed only 2 earned runs in over first 25.2 innings (8 G. 2-1-1, 0.70), before allowing 4 earned run in final appearance of the season...2015; Finished first season with the DSL Mariners-1 after spending the 2014 season with the VSL Mariners...went 7-1 with 1 save and a 1.68 ERA (11 ER, 59.0 IP) in 14 games, 9 starts... limited opponents to a .155 (33x208) average, while walking 10 and striking out 50...led the DSL in WHIP (0.73) and lowest opponents batting average (.159), while ranking 6th in ERA (1.68) and T6th in wins (7)...struck out a season-high 10 batters in 6.0 innings on Aug. 14 vs. DSL Orioles-2 (6.0,4,2,2,1,10,HB)...2016: Appeared in 1 game with A Clinton (6/19). before transferring to R AZL Mariners on June 23 for the remainder of the season...2017: Appeared in only 2 games with Short-A Everett before being placed on the disabled list on July 9 for the remainder of the season with right shoulder tendinitis...2018: Spent the major the season with Short-A Everett, but also appeared in 1 game with High-A Modesto (4/11)... his 4.76 ERA ranked 6th among all qualifying Mariners minor league pitchers...among Northwest League leaders, ranked 9th in opponent average (.275), 10th in ERA (4.60) and WHIP (1.38) and T11th in innings pitched (60.2)...tossed at least 5.0 innings in 10 of his 13 starts, including a season-high 6.0 innings 3 times: June 21 at Vancouver (6.0,4,0,0,1,2), July 13 vs. Salem-Keizer (6.0,2,1,1,1,7) and July 18 vs. Spokane (6.0,2,1,1,1,4,HR).

PLAYING RECORD

YEAR	CLUB	LG	W-L	ERA	G	GS	CG	SH0	SV	IP	Н	R	ER	HR	HB	BB	S0	WP	BK	
2014	Mariners	VSL	2-2	1.93	9	3	0	0	1	28.0	32	8	6	0	0	6	19	5	0	
2015	Mariners-1	DSL	7-1	1.68	14	9	0	0	1	59.0	33	16	11	- 1	3	10	50	6	0	
2016	Clinton	MID	0-0	0.00	1	0	0	0	0	1.0	0	0	0	0	1	0	1	0	0	
	Mariners	AZL	1-2	4.50	16	1	0	0	2	38.0	42	24	19	3	2	10	32	6	1	
2017	Everett	NWST	0-0	2.08	2	0	0	0	0	4.1	3	1	1	0	0	1	3	0	0	
2018	Everett	NWST	3-5	4.60	14	13	0	0	0	60.2	63	36	31	5	8	21	46	4	0	
	Modesto	CAL	0-0	10.80	1	0	0	0	0	1.2	1	2	2	0	1	2	2	0	0	

HERNANDEZ. Jerv

INF

AGE: 17, turns 18 on April 22 BORN: 4-22-01 in San Pedro De Macoris, DR

BATS: Right THROWS: Right **HEIGHT:** 6-2 **WEIGHT: 160** RESIDENCE: Villa Hermosa. DR

ACQUIRED: Signed by Seattle as a non-drafted free agent on April 5, 2018; signed by Mariners scout Ismael Rosado.

Jery Alexander Hernandez...2018: Began professional career with the Mariners in the Dominican Summer League, appearing in 45 games.

YEAR	CLUB	LG	AVG.	G	AB	R	Н	TB	2B	3B	HR	RBI	SH	SF	HB	BB	S0	SB-CS	SLG	OBP	Е
2018	Mariners	DSL	.186	45	145	19	27	38	5	0	2	14	2	2	1	16	51	4-2	.262	.268	10

HERNANDEZ, Joseph RHP

AGE: 18, turns 19 on June 15 **BORN:** 6-15-00 in Cotui, DR

BATS: Right HEIGHT: 5-11 WEIGHT: 170

RESIDENCE: Cotui, DR

ACQUIRED: Signed as a non-drafted minor league free agent on July 2, 2017; signed by Mariners scout Francisco Rosario and Kelvin Dominguez.

Joseph Gustavo Hernandez...**2018:** Began professional career with the DSL Mariners... recorded first career win in professional debut on June 6 at DSL Royals-2 (3.2,5,1,1,0,2).

PLAYING RECORD

YEAR CLUB LG W-L ERA GS CG SHO SV ER HR HB BB SO WP BK G IΡ Н R 2018 Mariners DSL 3-2 15 6 0 0 39.0 38 29 20 6 22 15

HERRMANN, Spencer

AGE: 25, turns 26 on August 6 BORN: 8-6-93 in Jacksonville, FL

BATS: Left THROWS: Left HEIGHT: 6-4 WEIGHT: 235

RESIDENCE: Jacksonville, FL

ACQUIRED: Mariners 36th round selection in the 2014 MLB First-Year Player Draft; signed by Mariners scout Brian Nichols.

Spencer Edward Herrmann...attended Fisher College (MA) from 2013-2014...attended the University of North Florida from 2011-2013...2014: Split first professional season between the AZL Mariners (6/23-7/24), Rookie Pulaski (7/30-8/4 & 8/21-29) and High-A High Desert (8/10-16)...after promotion to Pulaski, tossed 16.0 scoreless innings over 4 relief appearances from July 30-Aug. 26...2015: Spent season with A Everett...2016: Spent most of the season with A Clinton, but also appeared in 9 games with High-A Bakersfield (July 25-Aug. 10 and Aug. 18-end of the season)...named to the Midwest Postseason All-Star team as the league's best left-handed reliever...2017: Spent season with High-A Modesto...went 3-0 with 2 saves and a 1.34 ERA (6 ER, 40.1 IP) in 22 games, 2 starts, April 10-July 1...2018: Spent a majority of the season with Double-A Arkansas, but also appeared in 6 games with High-A Modesto (Aug. 18-30)...his 9 wins were tied for the most among all Mariners farmhands.

PLAYING RECORD

YEAR	CLUB	LG	W-L	ERA	G	GS	CG	SH0	SV	IP	Н	R	ER	HR	HB	BB	S0	WP	BK
2014	Mariners	AZL	3-0	0.00	4	0	0	0	0	10.2	7	1	0	0	0	2	11	0	0
	Pulaski	APPY	1-0	1.69	5	- 1	0	0	0	21.1	16	4	4	1	1	5	22	1	1
	High Desert	CAL	0-1	11.88	2	2	0	0	0	8.1	11	11	11	2	1	4	6	2	0
2015	Everett	NWST	1-2	5.45	17	- 1	0	0	3	38.0	31	24	23	3	3	17	42	4	0
2016	Clinton	MID	0-0	1.73	28	0	0	0	3	41.2	28	10	8	1	4	23	45	1	1
	Bakersfield	CAL	0-0	4.50	9	0	0	0	0	14.0	18	7	7	1	1	8	13	0	0
2017	Modesto	CAL	4-6	3.53	36	13	0	0	2	104.2	103	41	41	10	6	29	103	6	0
	Modesto	CAL	3-0	0.96	6	0	0	0	1	9.1	3	1	1	0	1	6	14	0	0
2018	Arkansas	TEX	6-5	5.01	29	7	0	0	0	64.2	74	38	36	3	1	28	55	5	0

HOFFMAN, Nolan

RHP

AGE: 21, turns 22 on Aug. 9 BORN: 8-9-97 in Lincoln, NE

BATS: Right THROWS: Right HEIGHT: 6-4 WEIGHT: 190

RESIDENCE: Lincoln, NE

ACQUIRED: Mariners 5th round selection (148th overall) in the 2018 MLB First-Year Player draft; signed by Mariners scout Austin Wates.

Nolan Hoffman...graduated from Lincoln Southeast (NE) High School in 2015...spent 1 season at Texas A&M University, 2018...also played 2 seasons at Hutchinson Community (KS) College (2016-17)...2018: Began his professional career with Rookie AZL Mariners, but also appeared in 15 games with Everett (July 15-Sept. 3)...recorded first career win on July 10 vs. AZL White Sox (1.0,0,0,0,0,0), tossing a 1-2-3 9th inning for the win...went 4-for-5 in save opportunities, including earning his first professional save on July 15 vs. Salem-Keizer (1.0,1,0,0,0,1,WP)...tossed a season-high 6.0 scoreless innings over his final 6 appearances of the season, Aug. 18-Sept. 3.

YEAR	CLUB	LG	W-L	ERA	G	GS	CG	SH0	SV	IP	Н	R	ER	HR	HB	BB	S0	WP	BK	
2018	Mariners	AZL	1-0	1.35	6	0	0	0	0	6.2	3	2	1	0	2	1	7	2	0	
	Everett	NWST	1-3	2 45	15	0	0	0	4	18 1	17	8	5	Ω	2	7	16	3	0	

HONEYMAN, Bobby

BORN: 5-25-96 in Massapegua, NY

AGE: 22, turns 23 on May 25

BATS: Left

THROWS: Right **HEIGHT:** 6-1

RESIDENCE: Massapegua, NY

ACQUIRED: Mariners 29th round selection (868th overall) in the 2018 MLB First-Year Player draft; signed by Mariners scout Brian Nichols.

Robert Dennis Honeyman...graduated from Massapequa (NY) High School in 2014... played 4 seasons with SUNY Stony Brook (NY), 2015-2018...earned 1st-Team All-America East in his senior season in 2018...2018: Spent the majority of the season with Short-A Everett, but also appeared in 6 games with High Modesto (July 10-16)...led all Mariners minor league players with a .336 (84x250) average...named to the Northwest League Postseason All-Star team as the league's top third baseman...among Northwest League leaders, ranked 2nd in average (.346), 6th in hits (79) and on-base percentage (.383), T6th in triples (4), 7th in OPS (.856) and 8th in slugging percentage (.474)...named Northwest League Player of the Week, July 30-Aug. 5 (.515/17x33, 10 R, 4 2B, HR, 7 RBI, BB)... recorded 25 multi-hit games, including a season-high 5 hits on Aug. 1 vs. Boise (5x5, 2 R, 2 2B)...recorded a season-high 12-game hitting streak, June 15-July 3 (.370/17x46, 5 R, 2 2B, 3B, 5 RBI, 4 BB, SB).

PLAYING RECORD

YEAR	CLUB	LG	AVG.	G	AB	R	Н	TB	2B	3B	HR	RBI	SH	SF	HB	BB	S0	SB-CS	SLG	OBP	Е
2018	Everett	NWST	.346	58	228	32	79	108	12	4	3	29	1	1	2	12	24	4-3	.474	.383	7
2018	Modesto	CAL	.227	6	22	2	5	7	0	1	0	1	0	0	0	0	3	0-1	.318	.227	0

HOOVER. Connor

INF

WEIGHT: 185

AGE: 22, turns 23 on July 18 BORN: 7-18-96 in Augusta, GA

BATS: Left THROWS: Right **HEIGHT:** 5-10 WEIGHT: 185

RESIDENCE: Appling, GA

ACQUIRED: Mariners 21st round selection (633rd overall) in the 2017 MLB First-Year Player draft; signed by Mariners scout John Wiedenbauer.

Connor Stephen Hoover...graduated from Greenbrier (GA) High School in 2014...spent 3 seasons at North Georgia University...2017 Finalist for NCAA Division II Tino Martinez Award...2017: Began professional career with Rookie AZL Mariners...led the Arizona League in on-base percentage (.481) and walks (43), while also ranking T2nd in HBP (11), 4th in runs (40) and 6th in OPS (.886)...2018: Split season between Short-A Everett and A Clinton, while also appearing in 1 game with Triple-A Tacoma.

PLAYING RECORD

YEAR	CLUB	LG	AVG.	G	AB	R	Н	TB	2B	3B	HR	RBI	SH	SF	HB	BB	S0	SB-CS	SLG	OBP	E
2017	Mariners	AZL	.267	49	131	40	35	53	6	3	2	19	0	0	11	43	46	16-4	.405	.481	3
2018	Everett	NWST	.232	26	82	12	19	33	5	0	3	12	0	1	0	18	22	2-3	.402	.366	2
	Tacoma	PCL		1	0	1	0	0	0	0	0	0	0	0	0	0	0	0-0			0
	Clinton	MID	.208	23	72	3	15	16	1	0	0	4	0	0	0	8	22	1-2	.222	.288	2

HUTCHISON. Austin

RHP

AGE: 23, turns 24 on September 24 BORN: 4-9-95 in Douglas, GA

BATS: Right THROWS: Right **HEIGHT:** 6-1 **WEIGHT: 205**

RESIDENCE: Dandridge, TN

ACQUIRED: Mariners 26th round selection (783rd overall) in the 2017 MLB First-Year Player draft; signed by Mariners scout Ben Sanderson.

Austin Lavonne Hutchison...graduated from Jefferson County (TN) High School in 2013...attended East Tennessee State University in 2014 and Chattanooga State Community College in 2015 before transferring the University of Mount Olive (NC) for final 2 seasons (2016-17)...2017: Split season between the AZL Mariners (6/17-7/5, 7/9-8/10, 8/12-14 & 8/18-22), High-A Modesto (8/11), Double-A Arkansas (8/15-17 & 8/23-end of the season) and Triple-A Tacoma (7/6-8)...recorded his first career win in relief on July 12 at AZL Rangers (2.0,4,2,2,0,2,HR)...2018: Spent majority of the season with High-A Modesto, but also appeared in 4 games with A Clinton (April 7-28), 1 game with Double-A Arkansas (July 19) and 1 games with Triple-A Tacoma (Aug. 13)...named California League Player of the Week, Aug. 13-18...tossed a season-high 8.1 innings in Modesto's 4-2 win vs. Stockton on Aug. 8 (8.1,4,2,2,1,)...made AAA debut with Tacoma on Aug. 13 vs. Albuquerque (5.0,8,1,1,2,2).

YEAR	CLUB	LG	W-L	ERA	G	GS	CG	SHO	SV	IP	Н	R	ER	HR	НВ	BB	SO	WP	BK
2017	Mariners	AZL	2-1	2.08	9	2	0	0	0	21.2	20	6	5	2	2	4	24	2	1
	Modesto	CAL	0-0	0.00	1	0	0	0	0	3.1	3	1	0	0	0	2	2	0	0
	Arkansas	TEX	0-0	1.69	3	0	0	0	0	10.2	9	3	2	0	0	5	9	0	0
	Tacoma	PCL	0-1	10.80	1	0	0	0	0	1.2	3	2	2	1	0	1	1	0	0
2018	Clinton	MID	1-0	0.00	5	0	0	0	0	11.2	5	0	0	0	2	3	12	1	0
	Modesto	CAL	3-4	3.47	26	9	0	0	0	83.0	74	36	32	5	3	25	89	7	0
	Arkansas	TEX	0-0	4.50	1	0	0	0	0	2.0	5	1	1	0	0	0	1	0	0
	Tacoma	PCL	1-0	1.80	1	1	0	0	0	5.0	8	1	1	0	0	2	2	0	0

INMAN, Ryne RHP

AGE: 22, turns 23 on May 13 **BORN:** 5-13-96 in Atlanta, GA

BATS: Right THROWS: Right HEIGHT: 6-5 WEIGHT: 215

RESIDENCE: Lawrenceville, GA

ACQUIRED: Mariners 15th round selection in the 2015 MLB First-Year Player draft; signed by Mariners scout Dustin Evans.

Rvne Walker Inman...graduated from Parkview (GA) High School in 2014...also attended Peachtree Ridge (GA) High School...led Parkview to back-to-back appearances in the state semifinals in Class AAAAAA...2015: Began his professional career with the AZL Mariners... limited opponents to a .185 (20x108) average, while walking 8 and striking out 27...earned first career win on July 20 at AZL Reds (3.0,3,0,0,0,3)...2016: Spent season with Rookie AZL Mariners...ranked among the Arizona League leaders in hits allowed (1st/73), starts (T1st/12), innings pitched (2nd/62.1), total batters faced (2nd/275), runs allowed (T4th/39) and strikeouts (T5th/52)...also among AZL starters ranked 2nd in strikeouts per 9.0 innings (7.53) and opponent batting average (.285) and 3rd in walks per 9.0 innings (3.14)...tossed season-high 15.0 scoreless innings over 4 starts, July 30-Aug. 15...2017: Split season between A Clinton (5/6-8) (5/7, 7/21-8/31) and Short-A Everett (6/15-7/20), appearing in 16 games, 14 starts...2018: Spent season with A Clinton, making 25 starts...among all Mariners farmhand ranked 4th in strikeouts (117) and 5th in ERA (4.57)...among Midwest League leaders, ranked 2nd in strikeouts per 9.0 innings (9.37), T5th in games started (25), 6th in opponent average (.249) and 8th in strikeouts (117)...set career-highs in starts (25), innings pitched (112.1) and strikeouts (117)...1 of 4 LumberKings players to be selected to the Midwest League Western Division All-Star Team, but did not pitch.

PLAYING RECORD

YEAR	CLUB	LG	W-L	ERA	G	GS	CG	SH0	SV	IP	Н	R	ER	HR	HB	BB	S0	WP	BK	
2015	Mariners	AZL	1-1	3.45	11	7	0	0	0	31.1	20	12	12	0	1	8	27	2	0	
2016	Mariners	AZL	2-3	3.47	13	12	0	0	1	62.1	73	39	24	5	2	20	52	6	0	
2017	Clinton	MID	2-4	6.28	9	8	0	0	0	38.2	42	28	27	3	3	26	35	5	0	
	Everett	NWST	2-4	4.79	7	6	0	0	0	35.2	33	21	19	5	2	10	37	3	1	
2018	Clinton	MID	4-10	4.57	25	25	0	0	0	112.1	107	61	57	11	10	44	117	12	0	

IZTURIS, Cesar

INF

AGE: 19, turns 20 on November 11 BORN: 11-11-99 in Barquisimeto, VZ

BATS: Switch THROWS: Right HEIGHT: 5-11 WEIGHT: 160

RESIDENCE: Barquisimeto, VZ

ACQUIRED: Signed with the Mariners as a non-drafted minor league free agent on July 19, 2016; signed by Mariners scout Emilio Carrasquel.

Cesar Daniel Izturis...2017: Began his professional career with the Mariners in the Dominican Summer League...2018: Spent majority of the season with Rookie AZL Mariners, but also appeared in 5 games with Triple-A Tacoma, 1 game with Double-A Arkansas and 1 game with Short-A Everett...hit first career home run on July 13 at AZL Dodgers (3x5, 2 R, 2B, HR, 2 RBI)...recorded a season-high 9-game hitting streak with the AZL Mariners, July 4-15 (.393/13x33, 4 R, 2 2B, HR, 7 RBI, BB)...hit safely in 21 of 25 games with the AZL Mariners, July 4-Aug. 9 (.323/31x96, 13 R, 3 2B, HR, 9 RBI, 6 BB, 3 SB).

YEAR	CLUB	LG	AVG.	G	AB	R	Н	TB	2B	3B	HR	RBI	SH	SF	HB	BB	S0	SB-CS	SLG	0BP	E
2017	Mariners	DSL	.269	63	249	34	67	76	7	1	0	21	5	2	5	19	42	7-2	.305	.331	7
2018	Tacoma	PCL	.200	5	15	2	3	5	2	0	0	2	0	0	0	1	5	0-0	.333	.250	0
	Arkansas	TEX	.000	1	3	0	0	0	0	0	0	0	0	0	0	0	2	0-0	.000	.000	0
	Everett	NWST	.500	1	4	0	2	3	1	0	0	2	0	0	0	0	0	0-0	.750	.500	0
	Mariners	AZL	.245	50	188	28	46	56	7	0	1	12	2	0	4	12	44	5-3	.298	.304	17

JANUARIO, Igor RHF

AGE: 21 BORN: 1-20-98 in Marilia, Brazil
BATS: Left THROWS: Right HEIGHT: 6-7 WEIGHT: 260

RESIDENCE: Marilia, Brazil

ACQUIRED: Signed by Seattle as a non-drafted free agent on March 12, 2018; signed by

Mariners scout Ismael Rosado.

Igor Novaes Januario...2018: Began professional career with DSL Mariners.

PLAYING RECORD

 YEAR CLUB
 LG
 W-L
 ERA
 G
 GS
 CG
 SHO
 SV
 IP
 H
 R
 ER
 HR
 HB
 BB
 SO
 WP
 BK

 2018
 Mariners
 DSL
 2-1
 2.16
 6
 0
 0
 0
 8.1
 5
 2
 2
 0
 0
 3
 11
 1
 1

 2018
 Mariners
 DSL
 2-1
 2.16
 6
 0
 0
 0
 8.1
 5
 2
 2
 0
 0
 3
 11
 1
 1

JASKIE, Oliver LHP

AGE: 23, turns 24 on November 17 BORN: 11-17-95 in Milwaukee, WI

BATS: Left THROWS: Left HEIGHT: 6-4 WEIGHT: 215

RESIDENCE: Ada, MI

ACQUIRED: Mariners 6th round selection (183rd overall) in the 2017 MLB First-Year Player draft; signed by Mariners scout Ross Vecchio.

Oliver Hale Jaskie...graduated from Grandville (MI) High School in 2014...spent 3 seasons at the University of Michigan (2015-17)...in 2017 named All-Big Ten First Team selection and ABCA/Rawlings All-Mideast Region First Team selection...2017: Began his professional career with Short-A Everett, appearing in 13 games...2018: Spent season with A Clinton, appearing in 18 games, 16 starts...on the temporarily inactive list, July 17-Oct. 4.

PLAYING RECORD

YEAR	CLUB	LG	W-L	ERA	G	GS	CG	SH0	SV	IP	Н	R	ER	HR	HB	BB	S0	WP	BK
2017	Everett	NWST	0-1	6.82	13	10	0	0	0	30.1	43	27	23	5	0	13	33	3	1
2018	Clinton	MID	4-8	6.60	18	16	0	0	0	76.1	92	62	56	7	4	49	77	12	0

JIMENEZ, Anthony OF

AGE: 23, turns 24 on October 21 BORN: 10-21-95 in Caja Seca, VZ

BATS: Right THROWS: Right HEIGHT: 5-11 WEIGHT: 165

RESIDENCE: Merida, VZ

ACQUIRED: Signed as a non-drafted free agent on July 3, 2013; signed by Mariners scout Emilio Carrasquel.

Anthony De Jesus Jimenez...2014: Began professional career with VSL Mariners... led the Venezuelan Summer League in stolen bases (23), while also ranking T1st doubles (19), 2nd in runs scored (45), 3rd in on-base percentage (.388), 4th in walks (32), T4th in extra-base hits (23), 5th in hits (64), T5th in games played (64) and 6th in average (.294)... season-high 12-game hit streak, July 2-15 (.409/18x44, 8 R, 6 2B, 3B, 10 RBI, 5 BB, 7 SB)...2015: Finished first season with the DSL Mariners-1...finished among the DSL leaders in stolen bases (T3rd, 30), hit by pitch (T12th, 13) and runs scored (T14th, 50)...played for the Tigres de Aragua in the Venezuelan Winter League...2016: Spent season with Rookie AZL Mariners...ranked among the Arizona League leaders in games (1st/53), total bases (T2rd/82), hits (4th/58), triples (T4th, 5), stolen bases (T6th, 14), average (7th, .312), at-bats (8th, 186) and runs scored (T11th, 30)...2017: Limited to only 64 games with A Clinton due to an injury...finished T4th among all Mariners farmhands with 24 stolen bases...despite appearing in only 64 games, ranked T13th in the Midwest League with 24 stolen bases... at the time of being placed on the disabled list on June 27, led the Midwest League with 24 stolen bases...ended the season on the 7-day disabled list with a right knee injury, June 27-Sept. 29...appeared in 4 games with the AZL Mariners on rehab assignment, Aug. 26-Sept. 6 (.333/3x9, R, 2B, 3B, RBI)...2018: Appeared in 102 games with High-A Modesto...on the 7-day disabled list with a right hamstring strain, April 8-24 and June 20-30...ranked T18th in the California League with 13 stolen bases...recorded 27 multi-hit games, including 3 3-hit games and a season-high 4 hits on June 11 at Visalia (4x5, 3 R, 3 2B, RBI).

YEAR	CLUB	LG	AVG.	G	AB	R	Н	TB	2B	3B	HR	RBI	SH	SF	HB	BB	S0	SB-CS	SLG	OBP	Е
2014	Mariners	VSL	.294	64	218	45	64	91	19	4	0	28	2	5	5	32	38	23-5	.417	.388	7
2015	Mariners-1	DSL	.287	62	237	50	68	101	10	4	5	30	1	1	13	19	28	30-6	.426	.370	5
2016	Mariners	AZL	.312	53	186	30	58	82	11	5	1	22	1	1	2	12	43	14-6	.441	.358	4
2017	Clinton	MID	.298	64	228	43	68	110	17	2	7	33	2	2	5	19	73	24-10	.482	.362	3
	Peoria	AZL	.333	4	9	1	3	6	1	1	0	1	0	0	0	0	2	0-0	.667	.333	0
2018	Modesto	CAL	.262	102	385	38	101	145	20	3	6	42	1	0	7	22	103	13-7	.377	.314	9

JOSEPH. Luis

AGE: 22, turns 23 on September 20 BORN: 9-20-96 in Guaymate, La Romana, DR **HEIGHT:** 5-9

THROWS: Right **BATS:** Switch

RESIDENCE: Guavmate, La Romana, DR

ACQUIRED: Signed as a non-drafted free agent on March 31, 2014; signed by Mariners scouts Eddy Toledo and Rudy Jabalara.

Luis Alberto Joseph...2014: Began professional career with the Mariners in the Dominican Summer League...2015: Finished second season in the Dominican Summer League, his first with the DSL Mariners-2...named to the Dominican Summer League All-Star team...among the DSL leaders finished 5th in hits (90), 7th in RBI (48), 9th in at-bats (269), T11th in total bases (112) and 15th in average (.331)...recorded a hit in 25 of first 26 games, May 30-June 30 (.420/42x100, 23 R, 6 2B, HR, 24 RBI)...recorded a season-high 16-games hitting streak, May 30-June 18 (.441/26x59, 18 R, 4 2B, HR, 16 RBI, 2 BB, 4 SB)...2016: Appeared in 27 games with the DSL Mariners...2017: Appeared in 55 games in his 4th season with the DSL Mariners...2018: Appeared in 37 games with Rookie AZL Mariners and also in 1 game with High-A Modesto on July 15...hit 2nd career home run on Aug. 14 vs. AZL Dodgers (1x4, R, HR, 2 RBI); marked his first home run with the DSL Mariners on June 13, 2015 vs. DSL Cardinals.

PLAYING RECORD

YEAR	CLUB	LG	AVG.	G	AB	R	Н	TB	2B	3B	HR	RBI	SH	SF	HB	BB	S0	SB-CS	SLG	OBP	Е
2014	Mariners	DSL	.226	54	186	22	42	55	11	1	0	13	3	1	1	12	36	3-10	.296	.275	16
2015	Mariners-2	DSL	.331	66	269	48	89	112	16	2	1	48	0	3	3	8	27	13-6	.416	.353	12
2016	Mariners	DSL	.229	27	70	14	16	18	0	1	0	6	1	1	0	8	13	4-1	.257	.304	1
2017	Mariners	DSL	.243	55	185	23	45	49	4	0	0	18	0	0	1	9	28	5-3	.265	.282	5
2018	Modesto	CAL	.250	1	4	0	- 1	1	0	0	0	0	0	0	0	0	0	0-0	.250	.250	0
	Mariners	AZL	.267	37	120	18	32	45	6	2	1	9	3	0	2	2	14	7-1	.375	.290	0

KELENIC. Jarred

OF

AGE: 19. turns 20 on July 16 BORN: 7-16-99 in Waukesha, WI

BATS: Left THROWS: Left **HEIGHT:** 6-1 **WEIGHT: 190**

RESIDENCE: Waukesha. WI

ACQUIRED: Acquired along with Jay Bruce (of), Anthony Swarzak (rhp), Gerson Bautista and Justin Dunn (rhp) from the New York Mets in exchange for Robinson Canó, Edwin Díaz and cash considerations on December 3, 2018.

Jarred Robert Kelenic...graduated from Waukesha (WI) High School in 2018...was originally selected by the New York Mets as the 6th overall selection in the 2018 MLB First-Year Player Draft...was the 7th Wisconsin native ever selected in the first round... participated in both the Perfect Game All-America Classic and the Under Armour All-America Baseball Game in 2017...2018: Split first professional season between the GCL Mets and Kingsport in the Appalachian League...was named by Baseball America as the 3rd-best prospect in the Appy League following the 2018 season.

PLAYING RECORD

YEAR	CLUB	LG	AVG.	G	AB	R	Н	TB	2B	3B	HR	RBI	SH	SF	HB	BB	S0	SB-CS	SLG	OBP	Е
2018	Mets	GCL	.413	12	46	9	19	28	2	2	1	9	0	1	0	4	11	4-0	.609	.451	1
	Kingsport	APPY	253	44	174	33	44	75	8	4	5	33	Ω	0	4	22	39	11-1	431	350	3

KERR, Raymond

LHP

AGE: 24, turns 25 on September 10 BORN: 9-10-94 in Sacramento, CA **BATS:** Left **THROWS:** Left **HEIGHT:** 6-2 WEIGHT: 185

RESIDENCE: Reno, NV

ACQUIRED: Signed by Seattle as a non-drafted free agent on August 22, 2017; signed by Mariners scout Jordan Bley.

Raymond Alexander Kerr...graduated from Hug (NV) High School in 2013...attended Mendocino College in 2014 before transferring to Lassen Community College (2016-17)... 2017: Made his professional debut in only appearance with the AZL Mariners on Sept. 1 vs. the AZL Angels (1.0,0,0,0,0,2)...2018: Made 25 starts with A Clinton...among Midwest League leaders, ranked T5th in starts.

YEAR	CLUB	LG	W-L	ERA	G	GS	CG	SH0	SV	IP	Н	R	ER	HR	НВ	ВВ	S0	WP	BK
2017	Mariners	AZL	0-0	0.00	1	0	0	0	0	1.0	0	0	0	0	0	0	2	0	0
2018	Clinton	MID	5-11	4.28	25	25	0	0	0	111.1	117	66	53	14	6	43	101	6	0

KNAPP. Aaron

AGE: 24, turns 25 on November 3 BORN: 11-3-94 in Roseville, CA THROWS: Right **BATS:** Left **HEIGHT:** 5-10 **WEIGHT: 180**

RESIDENCE: Garnite Bay, CA

ACQUIRED: Signed as a Minor League Free agent on December 14, 2018.

Aaron Raymond Knapp...graduated from Granite Bay (CA) High School in 2013...spent 3 seasons at University of California...originally selected by Miami in the 8th round of the 2016 MLB First-Year Player Draft...his brother, Andrew, is a catcher in the Philadelphia organization...2016: Began first professional season with Batavia in the New York-Penn League, appearing in 60 games...2017: Appeared in a career high 119 games with Greensboro...2018: Split season between Greensboro and Jupiter, combing to appear in 95 games...released from Minor League Player Contract on Aug. 7.

PLAYING RECORD

YEAR	CLUB	LG	AVG.	G	AB	R	Н	TB	2B	3B	HR	RBI	SH	SF	HB	BB	S0	SB-CS	SLG	OBP	Е
2016	Batavia	NYP	.253	60	217	31	55	69	7	2	1	21	5	2	4	25	56	19-7	.657	.339	3
2017	Greensbor	o SAL	.218	119	427	59	93	129	9	6	5	36	10	7	6	59	142	34-14	.619	.317	3
2018	Greensbor	o SAL	.303	21	66	10	20	27	2	1	1	9	3	1	0	19	16	4-2	.863	.453	2
	Jupiter	FSL	.364	74	217	26	50	62	6	3	0	18	5	1	2	44	52	18-4	.649	.364	4

KOBER, Collin RHP

AGE: 24, turns 25 on September 8 BORN: 9-8-94 in Lake Charles, LA

BATS: Right THROWS: Right **HEIGHT:** 6-0 **WEIGHT: 185**

RESIDENCE: Lake Charles, LA

ACQUIRED: Mariners 27th round selection (813th overall) in the 2017 MLB First-Year Player draft; signed by Mariners scout Taylor Terrasas.

Collin Ray Kober...graduated from Sam Houston (LA) High School in 2013...graduated State University in 2017...2017: Spent the majority of his first professional season with Rookie AZL Mariners, but also appeared in 4 games with Double-A Arkansas (7/28-8/15)...recorded the win in his first career appearance on June 27 vs. AZL Indians (2.0,1,0,0,1,4)...2018: Spent majority of the season with A Clinton, but also appeared in 11 games with Modesto after being promoted on July 28...his 9 saves were T5th-most among all Mariners farmhands...averaged 12.30 strikeouts per 9.0 innings combined between Clinton and Modesto...represented Clinton on the Midwest League Western Division All-Star team; struck out 1 in a 1-2-3 6th inning...over his final 15 games with Clinton, May 28-July 21 (3-0, 7 SV, 0.38 ERA/1 ER, 24.0 IP, .131/11x84, 5 BB, 36 K).

PLAYING RECORD

YEAR	CLUB	LG	W-L	ERA	G	GS	CG	SH0	SV	IP	Н	R	ER	HR	HB	BB	S0	WP	BK
2017	Mariners	AZL	3-3	3.06	13	0	0	0	3	17.2	12	7	6	1	1	5	21	1	0
	Arkansas	TEX	0-0	6.23	4	0	0	0	0	4.1	5	3	3	- 1	1	3	3	0	0
2018	Clinton	MID	5-0	1.93	27	0	0	0	7	46.2	35	20	10	1	3	12	64	3	0
	Modesto	CAL	1-1	4.73	11	0	0	0	2	13.1	12	8	7	1	1	3	18	0	0

KOPACH, Connor INF

AGE: 24, turns 25 on Aug. 4 BORN: 8-4-94 in Hinsdale, IL

BATS: Right **THROWS:** Right **HEIGHT:** 6-0 **WEIGHT: 170**

RESIDENCE: Westmont, IL

ACQUIRED: Mariners 25th round selection (748th overall) in the 2018 MLB First-Year Player draft; signed by Mariners scout Ben Collman.

Connor Kopach...graduated from Downers Grove North (IL) High School in 2013...spent 5 seasons with Southern Illinois University Carbondale, 2014-18 (redshirt 2015)...was a 3-time All-MVC selection (2016-18)...2018: Made his professional debut with Everett... among Northwest League leaders, ranked T9th in runs scored (36), T10th in walks (27), T11th in stolen bases (14), T12th in triples (3), T13th in games played (61), 14th in on-base percentage (.362), T15th in doubles (15), 17th in average (.274), T19th in hits (58) and T20th in extra-base hits (20)...was 1 of 4 AquaSox players to represent Everett on the Northwest League All-Star team (0x2)...went 3-for-5 with 1 run scored, 1 home run, 1 RBI and 1 stolen base in his professional debut on June 17 vs. Hillsboro; his first career hit was a solo home run in his 2nd professional at-bat...hit grand slam home run and drove in a season-high tying 4 RBI on July 29 at Salem-Keizer (2x3, 2 R, 2B, HR, 4 RBI, BB).

YEAR	CLUB	LG	AVG.	G	AB	R	Н	TB	2B	3B	HR	RBI	SH	SF	HB	BB	S0	SB-CS	SLG	OBP	E
2018	Everett	NWST	.274	61	212	36	58	85	15	3	2	27	1	1	3	27	58	14-4	.401	.362	12

KOVAL, Michael RHF

AGE: 23, turns 24 on April 20 BORN: 4-20-95 in Upland, CA

BATS: Right THROWS: Right HEIGHT: 6-1 WEIGHT: 180

RESIDENCE: Alta Loma, CA

ACQUIRED: Mariners 11th round selection in the 2016 MLB First-Year Player Draft; signed by Mariners scout Gary Patchett.

Michael Anthony Koval...graduated from Alta Loma (CA) High School in 2013...attended Cal Poly Pomona University from 2014-2016...selected as NCAA All-American and named the 2016 California Collegiate Athletic Association (CCAA) Pitcher of the Year...2016: Made 24 relief appearance with Short-A Everett...2017: Appeared in 40 games with A Clinton... tossed a season-high 16.0 scoreless innings, July 31-Aug 25 (11 H, 4 BB, 10 K)...2018: Spent season with High-A Modesto...on the DL with a right forearm strain, July 3-Sept. 20.

PLAYING RECORD

YEAR	CLUB	LG	W-L	ERA	G	GS	CG	SH0	SV	IP	Н	R	ER	HR	HB	BB	S0	WP	BK
2016	Everett	NWST	3-2	2.29	24	0	0	0	2	35.1	37	13	9	0	2	10	25	4	0
2017	Clinton	MID	4-6	2.84	40	0	0	0	3	73.0	68	25	23	3	4	21	65	5	3
2018	Modesto	CAL	0-3	3.55	24	0	0	0	2	38.0	48	21	15	1	3	12	32	4	0

LARSEN, Jack INI

AGE: 23 BORN: 1-13-95 in Newport Beach, CA

BATS: Left THROWS: Left HEIGHT: 6-1 WEIGHT: 195

RESIDENCE: Mission Viejo, CA

ACQUIRED: Signed by Seattle as a non-drafted free agent on June 19, 2017; signed by Mariners scout Gary Patchett.

Jack H. Larsen...graduated from Capistrano Valley (CA) High School in 2013... graduated from University of California, San Diego in 2017...2017: Began professional career with Rookie AZL Mariners...recorded a season-high 14-game hitting streak, July 8-29 (.392/20x51, 12 R, 2 2B, 4 3B, 1 HR, 15 RBI, 12 BB)...2018: Spent majority of the season with Clinton (April 5-July 31), but also appeared in 26 games with High-A Modesto... named the Midwest League Western Division All-Star Team, but did not play.

PLAYING RECORD

YEAR	CLUB	LG	AVG.	G	AB	R	Н	TB	2B	3B	HR	RBI	SH	SF	HB	BB	S0	SB-CS	SLG	OBP	Е
2017	Peoria	AZL	.312	34	109	28	34	59	4	6	3	23	0	0	0	33	33	5-4	.541	.472	0
2018	Clinton	MID	.266	88	305	52	81	144	17	5	12	58	0	1	5	54	107	2-4	.472	.384	0
	Modesto	CAL	.171	26	82	7	14	23	4	1	1	12	0	1	1	13	29	0-0	.280	.289	0

LAW. Adam INF

AGE: 29 **BORN:** 2-5-90 in Orem, UT

BATS: Right THROWS: Right HEIGHT: 6-0 WEIGHT: 200

RESIDENCE: Provo, UT

ACQUIRED: Acquired by Seattle in outright trade from Los Angeles-NL on July 1, 2016. Adam Charles Law...his father Vance Law was a former Major Leaguer who played for Pittsburgh, Chicago (AL), Montreal, Chicago (NL) and Oakland and grandfather Vernon was the 1960 Cy Young Winner for the Pittsburgh Pirates...graduated from Provo (UT) High School in 2008...originally selected by the Los Angeles Dodgers in the 12th round of the 2013 MLB First-Year Player Draft out of Brigham Young University (UT)...2013: Split first professional season between AZL Dodgers and Short-A Ogden...ranked among the leaders in several Arizona League categories including; batting average (.357, 1st), stolen bases (21, T2nd) and OBP (.430, 1st)...ranked 5th in the Pioneer League in steals (19)...2014: Appeared in 106 games with High-A Rancho Cucamonga...hit safely in a season-high 15 straight games, April 10-27 (.390/23x59, 14 R, 5 2B, 8 RBI, HBP, 8 BB, 4 SB)...2015: Split season between High-A Rancho Cucamonga (4/9-29) and Double-A Tulsa (5/1-8/18)... limited to only 72 games due to 2 DL stints (5/4-5/19 & 8/19-9/15)...2016: Appeared in 47 games with Double-A Jackson...acquired by Seattle in an outright trade from Double-A Tulsa (Los Angeles-NL) on July 1...hit first career home run with an inside-the-park homer in the 5th inning on July 3 vs. Mississippi (1x2, R, HR, RBI, 2 BB)...reached base safely in 26 consecutive games, July 28-Aug. 25 (.394/37x94, 14 R, 8 2B, 3B, 2 HR, 16 RBI, 4 HBP, 11 BB, 7 SB)...2017: Limited to only 17 games with Double-A Arkansas after 2 stints on the disabled list: April 11-June 14 with ankle injury and July 27-Sept. 28 with a right oblique muscle strain...2018: Split season between Double-A Arkansas (4/5-5/26, 6/7-6/24 and Triple-A Tacoma (5/27-6/6, 6/25-end of season)...made AAA debut on May 27 at Las Vegas (3x5, R, 2B, BB).

YEAR	CLUB	LG	AVG.	G	AB	R	Н	TB	2B	3B	HR	RBI	SH	SF	HB	BB	S0	SB-CS	SLG	OBP	Ε
2013	Dodgers	AZL	.357	33	129	29	46	54	6	1	0	15	5	2	5	13	23	21-3	.419	.430	4
	Ogden	PI0	.327	25	107	21	35	44	7	1	0	15	3	0	1	7	13	19-1	.411	.374	3
2014	Rancho Cu	ica CAL	.273	106	403	65	110	134	20	2	0	37	10	5	9	41	69	19-10	.333	.349	6
2015	Rancho Cu	ica CAL	.394	17	71	15	28	35	5	1	0	8	0	1	1	8	14	4-2	.493	.457	2
	Tulsa	TEX	.236	72	229	32	54	64	10	0	0	15	5	1	2	18	36	1-0	.279	.296	4
2016	Tulsa	TEX	.276	30	76	13	21	24	3	0	0	5	4	1	2	8	12	3-2	.316	.356	3
	Jackson	SOU	.321	47	162	20	52	72	9	- 1	3	19	2	3	4	20	31	10-3	.444	.402	3
2017	Arkansas	TEX	.222	17	63	4	14	17	3	0	0	3	1	0	0	1	22	0-2	.270	.234	1
2018	Arkansas	TEX	.244	49	160	12	39	49	10	0	0	12	2	3	8	16	46	4-2	.306	.337	5
	Tacoma	PCL	.260	62	223	27	58	83	14	1	3	24	2	2	3	10	42	3-0	.372	.298	5

LAWS, Holden LHP

AGE: 19, turns 20 on Dec. 8 **BORN:** 12-9-99 in Durham, NC

BATS: Left THROWS: Left HEIGHT: 6-2 WEIGHT: 166

RESIDENCE: Creedmore, NC

ACQUIRED: Mariners 16th round selection (478th overall) in the 2018 MLB First-Year

Player draft; signed by Mariners scout Ty Holub.

Holden Laws...graduated from South Granville (NC) High School in 2018...was 2018 Rawlings-Perfect Game Honorable Mention All-American...2018: Did not pitch.

PLAYING RECORD

<u>YEAR CLUB</u> <u>LG</u> <u>W-L</u> <u>ERA</u> <u>G</u> <u>GS</u> <u>CG</u> <u>SHO</u> <u>SV</u> <u>IP</u> <u>H</u> <u>R</u> <u>ER</u> <u>HR</u> <u>HB</u> <u>BB</u> <u>SO</u> <u>WP</u> <u>BK</u> 2018

LEWIS, Kyle OF

Bio can be found in the invited players section of the media guide.

LEYER, Robinson RHP

Bio can be found in the invited players section of the media guide.

LIBERATO, Luis OF

AGE: 23, turns 24 on December 18 BORN: 12-18-95 in Santiago, La Canela, DR BATS: Left HEIGHT: 6-1 WEIGHT: 175

RESIDENCE: Santiago, La Canela, DR

ACQUIRED: Signed as a non-drafted free agent on December 6, 2012; signed by Mariners scouts Tim Kissner and Franklin Taveras Jr.

Luis David Liberato...2013: Began pro career with the DLS Mariners...2014: Appeared in 49 games with the AZL Mariners...2015: Spent majority of season with Everett, but also appeared in games with A Clinton (5/1-9) and Double-A Jackson (6/4-11)...named Northwest League Player of the Week, June 22-28 (.458/11x24, 5 XBH 3 RBI, BB, 2 SB)...2016: Appeared in 100 games with A Clinton...among the Midwest League leaders, finished T2nd in triples (8)...on the 7-day disabled list with a right hamstring strain, Aug. 23-Sept. 3...2017: Combined to appear in 125 games between A Clinton (4/6-6/16) and High-A Modesto (6/17-end of season)...among all Minor League players ranked 3rd with 14 triples...on the disabled list twice with a right hamstring strain: April 21-May 6 and Aug. 23-Sept. 3...2018: Appeared 87 games with High-A Modesto.

PLAYING RECORD

| CLUB | LG | AVG. | G | AB | R | Н | TB | 2B
 | 3B
 | HR

 | RBI
 | SH
 | SF | HB | BB
 | SO | SB-CS | SLG | OBP | _E |
|----------|---|--|--|---|---|---|--
--

--

--

--

---	---	--	--
Mariners	DSL	.255	57
 | 3
 | 2

 | 17
 | 2
 | 1 | 3 | 23
 | 50 | 14-8 | .353 | .338 | 2 |
| Mariners | AZL | .211 | 49 | 175 | 28 | 37 | 55 | 6
 | 3
 | 2

 | 14
 | 4
 | 1 | 1 | 29
 | 47 | 14-2 | .314 | .325 | 5 |
| Jackson | SOU | .000 | 3 | 10 | 0 | 0 | 0 | 0
 | 0
 | 0

 | 0
 | 0
 | 0 | 0 | 0
 | 2 | 0-0 | .000 | .000 | 0 |
| Clinton | MID | .133 | 8 | 30 | 3 | 4 | 7 | 1
 | 1
 | 0

 | 0
 | 0
 | 0 | 0 | 2
 | 10 | 1-0 | .233 | .188 | 0 |
| Everett | NWST | .260 | 53 | 181 | 34 | 47 | 82 | 10
 | 5
 | 5

 | 31
 | 7
 | 3 | 0 | 24
 | 47 | 10-3 | .453 | .341 | 2 |
| Clinton | MID | .258 | 100 | 372 | 65 | 96 | 137 | 19
 | 8
 | 2

 | 29
 | 1
 | 12 | 0 | 47
 | 100 | 4-2 | .368 | .340 | 2 |
| Clinton | MID | .230 | 57 | 191 | 34 | 44 | 85 | 5
 | 9
 | 6

 | 22
 | 6
 | 3 | 0 | 23
 | 51 | 5-4 | .445 | .309 | 2 |
| Modesto | CAL | .257 | 68 | 257 | 41 | 66 | 111 | 11
 | 5
 | 8

 | 28
 | 3
 | 1 | 1 | 21
 | 80 | 7-4 | .432 | .314 | 2 |
| Modesto | CAL | .250 | 87 | 328 | 48 | 82 | 139 | 20
 | 2
 | 11

 | 44
 | 4
 | 4 | 0 | 34
 | 63 | 2-5 | .424 | .317 | 4 |
| 10000 | Mariners Mariners Jackson Clinton Everett Clinton Clinton Modesto | Mariners DSL Mariners AZL Jackson SOU Clinton MID Everett NWST Clinton MID Clinton MID Modesto CAL | Mariners DSL .255 Mariners AZL .211 Jackson SOU .000 Clinton MID .133 Everett NWST .260 Clinton MID .258 Clinton MID .230 Modesto CAL .257 | Mariners DSL .255 57 Mariners AZL .211 49 Jackson SOU .000 3 Clinton MID .133 8 Everett NWST .260 53 Clinton MID .258 100 Clinton MID .230 50 Modesto CAL .257 68 | Mariners DSL .255 57 204 Mariners AZL .211 49 175 Jackson SOU .000 3 15 Clinton MID .133 8 30 Everett NWST .260 53 181 Clinton MID .258 100 372 Clinton MID .230 57 191 Modesto CAL .257 68 257 | Mariners DSL .255 57 204 39 Mariners AZL .211 49 175 28 Jackson SOU .000 3 10 0 Dilnton MID .133 8 30 3 Everett NWST .260 53 181 34 Dinton MID .258 100 372 65 Cinton MID .250 57 191 34 Modesto CAL .257 68 257 41 | Mariners DSL .255 57 204 39 52 Mariners AZL .211 49 175 28 37 Jackson SOU .000 3 10 0 0 Dinton MID .133 8 30 3 4 Everett NWST .260 53 181 34 47 Dinton MID .258 100 372 65 96 56 96 Cinton MID .230 57 191 34 44 Modesto CAL .257 68 257 41 66 | Mariners DSL .255 57 204 39 52 72 Mariners AZL .211 49 175 28 37 55 Jackson SOU .000 3 10 0 <td< td=""><td>Mariners DSL .255 57 204 39 52 72 8 Mariners AZL .211 49 175 28 37 55 6 Jackson SOU .000 3 10 <td< td=""><td>Mariners DSL .255 57 204 39 52 72 8 3 Mariners AZL .211 49 175 28 37 55 6 3 Jackson SOU .000 3 10 <td< td=""><td>Mariners DSL .255 57 204 39 52 72 8 3 2 Mariners AZL .211 49 175 28 37 55 6 3 2 Jackson SOU .000 3 10 <td< td=""><td>Mariners DSL .255 57 204 39 52 72 8 3 2 17 Mariners AZL 211 49 175 28 37 55 6 3 2 14 Jackson SOU .000 3 10 <t< td=""><td>Mariners DSL .255 57 204 39 52 72 8 3 2 17 2 Mariners AZL .211 49 175 28 37 55 6 3 2 14 4 Jackson SOU .000 3 10 <</td><td>Mariners DSL .255 57 204 39 52 72 8 3 2 17 2 1 Mariners AZL .211 49 175 28 37 55 6 3 2 14 4 1 Jackson SOU .000 3 10 0
0 <</td><td>Mariners DSL .255 57 204 39 52 72 8 3 2 17 2 1 3 Mariners AZL 211 49 175 28 37 55 6 3 2 14 4 1 1 Jackson SOU .000 3 10 <t< td=""><td>Mariners DSL .255 57 204 39 52 72 8 3 2 17 2 1 3 23 Mariners AZL 211 49 175 28 37 55 6 3 2 14 4 1 1 29 Jackson SOU .000 3 10 0</td><td>Mariners DSL .255 57 204 39 52 72 8 3 2 17 2 1 3 23 50 Mariners AZL .211 49 175 28 37 55 6 3 2 14 4 1 1 29 47 Jackson SOU .000 3 10 2 1 0 0 0 0 0 0 2 1</td><td>Mariners DSL .255 57 204 39 52 72 8 3 2 17 2 1 3 23 50 14-8 Mariners AZL 2211 49 175 28 37 55 6 3 2 14 4 1 1 29 47 14-2 Jackson SOU .000 3 10 0</td><td>Mariners DSL .255 57 204 39 52 72 8 3 2 17 2 1 3 23 50 14-8 .353 Mariners AZL 211 49 175 28 37 55 6 3 2 14 4 1 129 47 14-2 .314 Jackson SOU .000 3 10 0</td><td>Mariners DSL .255 57 204 39 52 72 8 3 2 17 2 1 3 23 50 14-8 .353 .338 Mariners AZL 211 49 175 28 37 55 6 3 2 14 4 1 1 29 47 14-2 .314 .325 Jackson SOU .000 3 10 0</td></t<></td></t<></td></td<></td></td<></td></td<></td></td<> | Mariners DSL .255 57 204 39 52 72 8 Mariners AZL .211 49 175 28 37 55 6 Jackson SOU .000 3 10 0 <td< td=""><td>Mariners DSL .255 57 204 39 52 72 8 3 Mariners AZL .211 49 175 28 37 55 6 3 Jackson SOU .000 3 10 <td< td=""><td>Mariners DSL .255 57 204 39 52 72 8 3 2 Mariners AZL .211 49 175 28 37 55 6 3 2 Jackson SOU .000 3 10 0
 0 0 0 0 0 0 0 0 0 0 0 0 0 0 0 0 <td< td=""><td>Mariners DSL .255 57 204 39 52 72 8 3 2 17 Mariners AZL 211 49 175 28 37 55 6 3 2 14 Jackson SOU .000 3 10 <t< td=""><td>Mariners DSL .255 57 204 39 52 72 8 3 2 17 2 Mariners AZL .211 49 175 28 37 55 6 3 2 14 4 Jackson SOU .000 3 10 <</td><td>Mariners DSL .255 57 204 39 52 72 8 3 2 17 2 1 Mariners AZL .211 49 175 28 37 55 6 3 2 14 4 1 Jackson SOU .000 3 10 <</td><td>Mariners DSL .255 57 204 39 52 72 8 3 2 17 2 1 3 Mariners AZL 211 49 175 28 37 55 6 3 2 14 4 1 1 Jackson SOU .000 3 10 <t< td=""><td>Mariners DSL .255 57 204 39 52 72 8 3 2 17 2 1 3 23 Mariners AZL 211 49 175 28 37 55 6 3 2 14 4 1 1 29 Jackson SOU .000 3 10 0</td><td>Mariners DSL .255 57 204 39 52 72 8 3 2 17 2 1 3 23 50 Mariners AZL .211 49 175 28 37 55 6 3 2 14 4 1 1 29 47 Jackson SOU .000 3 10 2 1 0 0 0 0 0 0 2 1</td><td>Mariners DSL .255 57 204 39 52 72 8 3 2 17 2 1 3 23 50 14-8 Mariners AZL 2211 49 175 28 37 55 6 3 2 14 4 1 1 29 47 14-2 Jackson SOU .000 3 10 0</td><td>Mariners DSL .255 57 204 39 52 72 8 3 2 17 2 1 3 23 50 14-8 .353 Mariners AZL 211 49 175 28 37 55 6 3 2 14 4 1 129 47 14-2 .314 Jackson SOU .000 3 10 0</td><td>Mariners DSL .255 57 204 39 52 72 8 3 2 17 2 1 3 23 50 14-8 .353 .338 Mariners AZL 211 49 175 28 37 55 6 3 2 14 4 1 1 29 47 14-2 .314 .325 Jackson SOU .000 3 10 0</td></t<></td></t<></td></td<></td></td<></td></td<> | Mariners
DSL .255 57 204 39 52 72 8 3 Mariners AZL .211 49 175 28 37 55 6 3 Jackson SOU .000 3 10 0 <td< td=""><td>Mariners DSL .255 57 204 39 52 72 8 3 2 Mariners AZL .211 49 175 28 37 55 6 3 2 Jackson SOU .000 3 10 <td< td=""><td>Mariners DSL .255 57 204 39 52 72 8 3 2 17 Mariners AZL 211 49 175 28 37 55 6 3 2 14 Jackson SOU .000 3 10 <t< td=""><td>Mariners DSL .255 57 204 39 52 72 8 3 2 17 2 Mariners AZL .211 49 175 28 37 55 6 3 2 14 4 Jackson SOU .000 3 10 <</td><td>Mariners DSL .255 57 204 39 52 72 8 3 2 17 2 1 Mariners AZL .211 49 175 28 37 55 6 3 2 14 4 1 Jackson SOU .000 3 10 <</td><td>Mariners DSL .255 57 204 39 52 72 8 3 2 17 2 1 3 Mariners AZL 211 49 175 28 37 55 6 3 2 14 4 1 1 Jackson SOU .000 3 10 <t< td=""><td>Mariners DSL .255 57 204 39 52 72 8 3 2 17 2 1 3 23 Mariners AZL 211 49 175 28 37 55 6 3 2 14 4 1 1 29 Jackson SOU .000 3 10 0</td><td>Mariners DSL .255 57 204 39 52 72 8 3 2 17 2 1 3 23 50 Mariners AZL .211 49 175 28 37 55 6 3 2 14 4 1 1 29 47 Jackson SOU .000 3 10 2 1 0 0 0 0 0 0 2 1</td><td>Mariners DSL .255 57 204 39 52 72 8 3 2 17 2 1 3 23 50 14-8 Mariners AZL 2211 49 175 28 37 55 6 3 2 14 4 1 1 29 47 14-2 Jackson SOU .000 3 10 0</td><td>Mariners DSL .255 57 204 39 52 72 8 3 2 17 2 1 3 23 50 14-8 .353 Mariners AZL 211 49
 175 28 37 55 6 3 2 14 4 1 129 47 14-2 .314 Jackson SOU .000 3 10 0</td><td>Mariners DSL .255 57 204 39 52 72 8 3 2 17 2 1 3 23 50 14-8 .353 .338 Mariners AZL 211 49 175 28 37 55 6 3 2 14 4 1 1 29 47 14-2 .314 .325 Jackson SOU .000 3 10 0</td></t<></td></t<></td></td<></td></td<> | Mariners DSL .255 57 204 39 52 72 8 3 2 Mariners AZL .211 49 175 28 37 55 6 3 2 Jackson SOU .000 3 10 0 <td< td=""><td>Mariners DSL .255 57 204 39 52 72 8 3 2 17 Mariners AZL 211 49 175 28 37 55 6 3 2 14 Jackson SOU .000 3 10 <t< td=""><td>Mariners DSL .255 57 204 39 52 72 8 3 2 17 2 Mariners AZL .211 49 175 28 37 55 6 3 2 14 4 Jackson SOU .000 3 10 <</td><td>Mariners DSL .255 57 204 39 52 72 8 3 2 17 2 1 Mariners AZL .211 49 175 28 37 55 6 3 2 14 4 1 Jackson SOU .000 3 10 <</td><td>Mariners DSL .255 57 204 39 52 72 8 3 2 17 2 1 3 Mariners AZL 211 49 175 28 37 55 6 3 2 14 4 1 1 Jackson SOU .000 3 10 <t< td=""><td>Mariners DSL .255 57 204 39 52 72 8 3 2 17 2 1 3 23 Mariners AZL 211 49 175 28 37 55 6 3 2 14 4 1 1 29 Jackson SOU .000 3 10 0</td><td>Mariners DSL .255 57 204 39 52 72 8 3 2 17 2 1 3 23 50 Mariners AZL .211 49 175 28 37 55 6 3 2 14 4 1 1 29 47 Jackson SOU .000 3 10 2 1 0 0 0 0 0 0 2 1</td><td>Mariners DSL .255 57 204 39 52 72 8 3 2 17 2 1 3 23 50 14-8 Mariners AZL 2211 49 175 28 37 55 6 3 2 14 4 1 1 29 47 14-2 Jackson SOU .000 3 10 0
0 0</td><td>Mariners DSL .255 57 204 39 52 72 8 3 2 17 2 1 3 23 50 14-8 .353 Mariners AZL 211 49 175 28 37 55 6 3 2 14 4 1 129 47 14-2 .314 Jackson SOU .000 3 10 0</td><td>Mariners DSL .255 57 204 39 52 72 8 3 2 17 2 1 3 23 50 14-8 .353 .338 Mariners AZL 211 49 175 28 37 55 6 3 2 14 4 1 1 29 47 14-2 .314 .325 Jackson SOU .000 3 10 0</td></t<></td></t<></td></td<> | Mariners DSL .255 57 204 39 52 72 8 3 2 17 Mariners AZL 211 49 175 28 37 55 6 3 2 14 Jackson SOU .000 3 10 0 <t< td=""><td>Mariners DSL .255 57 204 39 52 72 8 3 2 17 2 Mariners AZL .211 49 175 28 37 55 6 3 2 14 4 Jackson SOU .000 3 10 <</td><td>Mariners DSL .255 57 204 39 52 72 8 3 2 17 2 1 Mariners AZL .211 49 175 28 37 55 6 3 2 14 4 1 Jackson SOU .000 3 10 <</td><td>Mariners DSL .255 57 204 39 52 72 8 3 2 17 2 1 3 Mariners AZL 211 49 175 28 37 55 6 3 2 14 4 1 1 Jackson SOU .000 3 10 <t< td=""><td>Mariners DSL .255 57 204 39 52 72 8 3 2 17 2 1 3 23 Mariners AZL 211 49 175 28 37 55 6 3 2 14 4 1 1 29 Jackson SOU .000 3 10 0</td><td>Mariners DSL .255 57 204 39 52 72 8 3 2 17 2 1 3 23 50 Mariners AZL .211 49 175 28 37 55 6 3 2 14 4 1 1 29 47 Jackson SOU .000 3 10 2 1 0 0 0 0 0 0 2 1</td><td>Mariners DSL .255 57 204 39 52 72 8 3 2 17 2 1 3 23 50 14-8 Mariners AZL 2211 49 175 28 37 55 6 3 2 14 4 1 1 29 47 14-2 Jackson SOU .000 3 10 0
 0 0</td><td>Mariners DSL .255 57 204 39 52 72 8 3 2 17 2 1 3 23 50 14-8 .353 Mariners AZL 211 49 175 28 37 55 6 3 2 14 4 1 129 47 14-2 .314 Jackson SOU .000 3 10 0</td><td>Mariners DSL .255 57 204 39 52 72 8 3 2 17 2 1 3 23 50 14-8 .353 .338 Mariners AZL 211 49 175 28 37 55 6 3 2 14 4 1 1 29 47 14-2 .314 .325 Jackson SOU .000 3 10 0</td></t<></td></t<> | Mariners DSL .255 57 204 39 52 72 8 3 2 17 2 Mariners AZL .211 49 175 28 37 55 6 3 2 14 4 Jackson SOU .000 3 10 < | Mariners DSL .255 57 204 39 52 72 8 3 2 17 2 1 Mariners AZL .211 49 175 28 37 55 6 3 2 14 4 1 Jackson SOU .000 3 10 < | Mariners DSL .255 57 204 39 52 72 8 3 2 17 2 1 3 Mariners AZL 211 49 175 28 37 55 6 3 2 14 4 1 1 Jackson SOU .000 3 10 0 <t< td=""><td>Mariners DSL .255 57 204 39 52 72 8 3 2 17 2 1 3 23 Mariners AZL 211 49 175 28 37 55 6 3 2 14 4 1 1 29 Jackson SOU .000 3 10 0</td><td>Mariners DSL .255 57 204 39 52 72 8 3 2 17 2 1 3 23 50 Mariners AZL .211 49 175 28 37 55 6 3 2 14 4 1 1 29 47 Jackson SOU .000 3 10 2 1 0 0 0 0 0 0 2 1</td><td>Mariners DSL .255 57 204 39 52 72 8 3 2 17 2 1 3 23 50 14-8 Mariners AZL 2211 49 175 28 37 55 6 3 2 14 4 1 1 29 47 14-2 Jackson SOU .000 3 10 0</td><td>Mariners DSL .255 57 204 39 52 72 8 3 2 17 2 1 3 23 50 14-8 .353 Mariners AZL 211 49 175 28 37 55 6 3 2 14 4 1 129 47 14-2 .314 Jackson SOU .000 3 10 0
 0 0 0 0 0 0 0 0 0</td><td>Mariners DSL .255 57 204 39 52 72 8 3 2 17 2 1 3 23 50 14-8 .353 .338 Mariners AZL 211 49 175 28 37 55 6 3 2 14 4 1 1 29 47 14-2 .314 .325 Jackson SOU .000 3 10 0</td></t<> | Mariners DSL .255 57 204 39 52 72 8 3 2 17 2 1 3 23 Mariners AZL 211 49 175 28 37 55 6 3 2 14 4 1 1 29 Jackson SOU .000 3 10 0 | Mariners DSL .255 57 204 39 52 72 8 3 2 17 2 1 3 23 50 Mariners AZL .211 49 175 28 37 55 6 3 2 14 4 1 1 29 47 Jackson SOU .000 3 10 2 1 0 0 0 0 0 0 2 1 | Mariners DSL .255 57 204 39 52 72 8 3 2 17 2 1 3 23 50 14-8 Mariners AZL 2211 49 175 28 37 55 6 3 2 14 4 1 1 29 47 14-2 Jackson SOU .000 3 10 0 | Mariners DSL .255 57 204 39 52 72 8 3 2 17 2 1 3 23 50 14-8 .353 Mariners AZL 211 49 175 28 37 55 6 3 2 14 4 1 129 47 14-2 .314 Jackson SOU .000 3 10 0 | Mariners DSL .255 57 204 39 52 72 8 3 2 17 2 1 3 23 50 14-8 .353 .338 Mariners AZL 211 49 175 28 37 55 6 3 2 14 4 1 1 29 47 14-2 .314 .325 Jackson SOU .000 3 10 0 |

LOBATON, Jose

C

Bio can be found in the invited players section of the media guide.

LOPES, Tim INF

Bio can be found in the invited players section of the media guide.

MARISCAL, Chris

AGE: 25, turns 26 on April 26 BORN: 4-26-93, in Fresno, CA **BATS:** Right

WEIGHT: 180 THROWS: Right **HEIGHT:** 5-10

RESIDENCE: Fresno, CA

ACQUIRED: Mariners 14th round selection in the 2014 MLB First-Year Player Draft; signed by Mariners scout Stacey Pettis.

Chris Mariscal...graduated from Colvis North (CA) High School in 2011...drafted in the 41st round of the 2011 MLB draft by the Baltimore Orioles, but did not sign...attended Fresno State University from 2011-2014...2014: Began professional career with Everett... season-high 13-game hit streak, June 30-July 17 (.269/14x52, 6 R, 2B, 3B, HR, 7 RBI, 7 BB, SB)...2015: Played in 106 games with Clinton...recorded a season-high 10-game hitting streak, May 18-May 27 (.310/13x42, 5 R, 2B, HR, 13 RBI, 2 BB, SB)...finished 4th in the Midwest League in average, 6th in on base percentage (.433) and T7th in OPS (.922)...2016: Spent season with A Clinton...among Midwest League leaders finished 10th in on-base percentage (.372)...2017: Spent the majority of the season with Modesto, but also appeared in 40 games with Double-A Arkansas, July 22-Sept. 4...received the Alvin Davis "Mr. Mariner" Award for his exemplary play and leadership skills both on and off the field...named to the California League North Division All-Star team (0x2)...among California League leaders, ranked 2nd in on-base percentage (.392) and 7th in average (.305)...2018: Appeared in 120 games with Double-A Arkansas...selected to the Texas League North Division All-Star Team (0x1)...played for the Peoria Javelinas in the Arizona Fall League.

PLAYING RECORD

YEAR	CLUB	LG	AVG.	G	AB	R	Н	TB	2B	3B	HR	RBI	SH	SF	HB	BB	S0	SB-	CS	SLG	0BP	Е
2014	Everett	NWST	.262	51	187	25	49	66	9	1	2	16	3	0	3	24	52	2-	3	.353	.355	20
2015	Clinton	MID	.236	105	382	35	90	115	13	3	2	44	4	4	6	41	113	5-	6	.301	.316	19
2016	Clinton	MID	.301	97	336	42	101	137	23	2	3	41	5	2	6	35	100	9-	0	.408	.372	8
2017	Modesto	CAL	.305	85	325	52	99	145	13	6	7	49	2	5	6	44	75	6-	5	.446	.392	9
	Arkansas	TEX	.245	40	155	15	38	48	3	2	1	14	0	0	2	14	30	0-	1	.310	.316	1
2018	Arkansas	TEX	.261	120	444	58	116	160	17	3	7	60	2	5	7	51	131	5-	1	.360	.343	12
YEAR	CLUB	LG		W-	L E	RA	G	GS	CG	SH0	S	V	IP	Н	R	ER	HR	HB	BB	S0	WP	BK
2015	Clinton	MI	D	0-	0 0	.00	1	0	0	0	(0 0).1	0	0	0	0	0	0	- 1	0	0
2016	Clinton	MI	D	0-	0 9	.00	1	0	0	0	- (0 1	.0.	1	1	1	1	0	0	0	0	0

MARKEL, Parker

RHP

AGE: 28, turns 29 on September 15 BORN: 9-15-90 in Newport Beach, CA

BATS: Right THROWS: Right **HEIGHT:** 6-4

RESIDENCE: Surprise, AZ

ACQUIRED: Signed as a Minor League Free Agent on September 28, 2018.

Parker Michael Markel...graduated from Mountain Ridge (AZ) High School in 2009... originally selected by Detroit in the 32nd round of the 2009 MLB First-Year Player Draft, but did not sign...selected by Tampa Bay in the 39th round of the 2010 MLB First-Year Player Draft out of Yavapai (AZ) College...2010: Began professional career with the GCL Rays...2011: Made 14 starts for Hudson Valley in the New York-Penn League...named to the NYP All-Star team...2012: Recorded a career-high 11 wins over 24 starts with A Bowling Green...2013: Spent season with High-A Charlotte...struck out a career-high 10 batters in 6.1 innings on June 29 at Jupiter (6.1,4,1,0,1,10)...2014: Split season between High-A Charlotte and AA Montgomery...2015: Split season between Double-A Montgomery and Triple-A Durham...2016: Split second season between AA Montgomery and AAA Durham, appearing in 43 games, 1 start...2017: Did not pitch...signed as a Minor League free agent with Arizona on Dec. 18, 2017 and released on March 25, 2018...2018; Spent season with Sioux City in the Independent League, appearing in 9 games.

YEAR	CLUB	LG	W-L	ERA	G	GS	CG	SH0	SV	IP	Н	R	ER	HR	HB	BB	S0	WP	BK
2010	Rays	GCL	2-0	1.74	7	0	0	0	0	10.1	8	2	2	0	0	3	13	0	0
2011	Hudson Valley	NYP	3-4	3.14	13	13	0	0	0	57.1	42	26	20	3	5	23	44	2	0
2012	Bowling Green	MID	11-5	3.53	24	24	0	0	0	120.0	117	55	47	6	6	34	96	9	5
2013	Charlotte	FLS	4-7	6.37	18	16	0	0	0	82.0	99	64	58	7	1	35	71	8	2
2014	Charlotte	FSL	2-3	5.18	29	0	0	0	2	48.2	54	31	28	2	5	17	37	9	1
	Montgomery	SOU	0-1	3.78	16	0	0	0	0	16.2	17	10	7	0	0	9	14	0	0
2015	Montgomery	SOU	5-3	3.23	42	0	0	0	3	53.0	55	24	19	4	2	26	39	8	0
	Durham	ING	0-0	4.91	5	0	0	0	0	7.1	5	4	4	1	0	5	7	0	0
2016	Montgomery	SOU	2-0	4.22	9	0	0	0	0	10.2	15	5	5	0	0	2	11	1	0
	Durham	INT	5-3	2.52	34	1	0	0	0	60.2	56	19	17	1	7	24	47	7	1
2017								OID NO	T PITC	H									
2018	Sioux City	IND	2-0	4.22	9	0	0	0	0	41.1	38	20	19	1	3	21	62	3	0

MARTE, Christopher

AGE: 19, turns 20 on April 2 BORN: 4-2-99 in La Vega, DR **BATS:** Right **THROWS:** Right **HEIGHT:** 6-2 WEIGHT: 175

RESIDENCE: La Vega, DR

ACQUIRED: Signed with the Mariners as a non-drafted minor league free agent on November 18, 2016; signed by Mariners scouts Kelvin Dominguez and Eddy Toledo.

Christopher Julian Marte...2017: Began his professional career with the DSL Mariners in the Dominican Summer League...recorded first career win on June 17 vs. DSL Nationals (5.0,6,3,3,1,7,3WP)...limited left-handed opponents to a .197 (14x71) average (2 2B, 1 3B, 8 BB, 12 K), compared to .275 (42x153) average vs. right-handed batters (10 2B, 4 3B, 17 BB, 24 K)...tossed a season-high 6.0 innings on July 24 at DSL DBacks-1 (6.0,3,0,0,3,1)...struck out a season-high 7 batters in 5.0 innings on June 17 vs. DSL White Sox (5.0,6,3,3,1,7)...**2018:** Began

PLAYING RECORD

YEAR	CLUB	LG	W-L	ERA	G	GS	CG	SH0	SV	IP	Н	R	ER	HR	HB	BB	S0	WP	BK
2017	Mariners	DSL	2-6	3.64	14	14	0	0	0	59.1	56	29	24	0	4	25	36	20	2
2018	Mariners	AZL	0-2	5.40	5	4	0	0	0	11.2	13	13	7	0	4	9	10	3	0

MARTE, Noelvi INF

AGE: 17, turns 18 on October 16 BORN: 10-16-01 in Angelina Cotui, DR

BATS: Right **THROWS:** Right HEIGHT: 6-0 **WEIGHT: 180**

RESIDENCE: Panama City, Panama

ACQUIRED: Signed as a non-drafted minor league free agent on July 2, 2018; signed by

Mariners scout Eddy Toledo and Tim Kissner.

Noelvi Marte...is under contract for the 2019 season.

MAYER, Jake RHP

AGE: 23, turns 24 on June 26 BORN: 6-26-95 in Eagle Mountain, UT

BATS: Right **THROWS:** Right **HEIGHT:** 6-2 WEIGHT: 200

RESIDENCE: Pleasant Grove, UT

ACQUIRED: Signed by Seattle as a non-drafted free agent on July 24, 2018.

Jake Mayer...graduated from Westlake (UT) High School in 2013...graduated from Utah Valley University in 2018...played for the Utica Unicorns in the United Shore Professional Baseball League before signing with Seattle...2018: Began professional career with the AZL Mariners...recorded first career win on Aug. 21 vs. AZL Padres (2.1,0,0,0,0,4).

PLAYING RECORD

YEAR	CLUB	LG	W-L	ERA	G	GS	CG	SHO	SV	IP	Н	R	ER	HR	HB	BB	SO	WP	BK
2018	Mariners	AZL	1-2	9.00	7	2	0	0	0	13.0	26	21	13	0	1	4	14	3	0

McCAUGHAN, Darren

BORN: 3-18-96 in Long Beach, CA

RHP

AGE: 22, turns 23 on March 18 **BATS:** Right **THROWS:** Right **HEIGHT:** 6-1 WEIGHT: 200

RESIDENCE: Downey, CA

ACQUIRED: Mariners 12th round selection (363rd overall) in the 2017 MLB First-Year Player draft; signed by Mariners scout Gary Patchett.

Darren Scott McCaughan...graduated from Los Alamitos High School in 2014...spent 3 seasons at Long Beach State University, 2015-17...member of Team USA's 2016 Collegiate National Team...2017: Began professional career with the AZL Mariners...2018: Spent majority of the season with High-A Modesto, but also made 2 starts with Tacoma (June 1 vs. Salt Lake and July 15 vs. Fresno)...led all Mariners farmhands in ERA (3.08) and strikeouts (129)...led the California League with a 3.05 ERA, while also ranking T4th in WHIP (1.31), 5th in average (.275), T5th in starts (25), 6th in total batters faced (595), T6th in innings pitched (138.2) and T7th in strikeouts...named to the California League Northern Division All-Star team, but did not pitch...recorded his first professional win on April 30 at Rancho Cucamonga (7.0,9.3,3,2,7)...made his AAA debut with the Rainiers on June 1 vs. Salt Lake, recording the win (6.1,4,0,0,1,3).

YEAR	CLUB	LG	W-L	ERA	G	GS	CG	SH0	SV	IP	Н	R	ER	HR	HB	BB	S0	WP	BK
2017	Mariners	AZL	0-1	3.75	9	0	0	0	2	12.0	9	5	5	0	1	3	18	1	0
2018	Modesto	CAL	6-10	3.05	25	25	0	0	0	138.2	152	61	47	6	11	30	121	6	2
	Tacoma	PCL	1-1	3.48	2	2	0	0	0	10.1	10	4	4	1	0	7	8	0	0

OF

McCLAIN, Reggie RHF

AGE: 26, turns 27 on November 16 BORN: 11-16-92 in Duluth, GA

BATS: Right THROWS: Right HEIGHT: 6-2 WEIGHT: 180

RESIDENCE: Bradenton, FL

ACQUIRED: Mariners 13th round selection in the 2016 MLB First-Year Player Draft; signed by Mariners scout Tony Russo.

Reginald Kristen McClain...graduated from Northview (GA) High School in June 2011... attended the University of Georgia, 2012-13...transferred to the State College of Florida in Manatee-Sarasota in 2013...transferred to the University of Missouri, Columbia following the 2014 season...2016: Began professional career with Short-A Everett...finished T8th in the Northwest League with 55 strikeouts...2017: Made 27 starts with High-A Modesto...led all Mariners farmhands in wins (12) and strikeouts (127)...led the California League in wins (12) and innings pitched (153.1), while also ranking among the league leaders in complete games (T1st, 1), starts (T2nd, 27), total batters faced (3rd, 650), WHIP (4th, 1.30), strikeouts (7th, 127), opponent batting average (7th, .276) and ERA (8th, 4.75)...represented Modesto on the California League North Division All-Star team (1.0,2,0,0,0,1)...recorded his first career complete game on June 29 vs. Modesto (W-9.0,6,1,1,0,9)...2018: Spent season with High-A Modesto.

PLAYING RECORD

YEAR	CLUB	LG	W-L	ERA	G	GS	CG	SH0	SV	IP	Н	R	ER	HR	HB	BB	S0	WP	BK
2016	Everett	NWST	3-3	4.47	13	7	0	0	0	48.1	45	24	24	5	2	5	55	3	1
2017	Modesto	CAL	12-9	4.75	27	27	1	0	0	153.1	164	85	81	15	12	35	127	3	1
2018	Modesto	CAL	6-11	5.01	24	23	0	0	0	133.0	160	89	74	16	11	28	108	9	1

McCONNELL, Charlie OF

AGE: 23 BORN: 1-7-96 in Reading, MA

BATS: Left THROWS: Right HEIGHT: 6-2 WEIGHT: 195

RESIDENCE: Reading, MA

ACQUIRED: Mariners 13th round selection (388th overall) in the 2018 MLB First-Year Player draft; signed by Mariners scout Brian Nichols.

Charles McConnell...graduated from Belmont Hill (MA) High School in 2015...spent three seasons at Northeastern University, 2016-18...2018: Made professional debut with Short-A Everett...recorded a season-high 10-game hitting streak, Aug. 22-Sept. 1 (.344/11x32, 6 R, 2B, 3B, HR, 4 RBI, 4 BB, 4 SB).

PLAYING RECORD

YEAR	CLUB	LG	AVG.	G	AB	R	Н	TB	2B	3B	HR	RBI	SH	SF	HB	BB	S0	SB-CS	SLG	0BP	Е
2018	Everett	NWST	284	65	225	32	64	83	5	1	4	24	2	3	1	13	36	11-4	369	322	0

2018 Everett NWS1 .284 65 225 32 64 83 5 1 4 24 2 3 1 13 36 11-4 .369 .322

AGE: 23, turns 24 on Sept. 13 BORN: 9-13-95 in Willacoochee, GA

BATS: Left THROWS: Right HEIGHT: 6-3 WEIGHT: 200

RESIDENCE: Willacoochee, GA

McGOVERN, Keegan

ACQUIRED: Mariners 9th round selection (268th overall) in the 2018 MLB First-Year Player draft; signed by Mariners scout John Wiedenbauer.

Keegan Thomas McGovern...graduated from Coffee (GA) High School in 2014...was named the 1-AAAAAA Player of the Year...spent 4 seasons at the University of Georgia, 2015-18...2018: Began his first professional season with Short-A Everett (June 16-19), but spent the majority of the season with A Clinton...promoted to Clinton on June 21...despite appearing in only 65 games, ranked T10th in the Midwest League in home runs (15)...his 15 home runs after making his LumberKings debut on June 22 were the most in the most in the Midwest League (6/22-end of season)...named Midwest League Player of the Week, July 16-22 (6 G, .429/9x21, 5 R, 2B, 2 HR, 8 RBI, 5 BB, SB)...recorded a season-high 10-game hitting streak, June 27-July 7 (.310/13x42, 8 R, HBP, 2 BB)...recorded a season-high 5 RBI on July 18 at Lake County (3x4, R, HR, 5 RBI)...recorded first career multi-home run game, Sept. 2 at Burlington (2x4, 2 R, 2 HR, 2 RBI).

PLAYING RECORD

YEAR	CLUB	LG	AVG.	G	AB	R	Н	TB	2B	3B	HR	RBI	SH	SF	HB	BB	S0	SB-CS	SLG	OBP	Е
2018	Everett	NWST	.313	4	16	2	5	7	2	0	0	2	0	0	1	0	3	0-1	.438	.353	0
	Clinton	MID	268	65	239	35	64	125	12	2	15	44	0	1	3	28	66	1-1	523	351	Ω

McKAY, David OF

McKINNEY, Ian LHP

AGE: 24, turns 25 on November 18 BORN: 11-18-94 in Orlando, FL

BATS: Left THROWS: Left HEIGHT: 5-11 WEIGHT: 185

RESIDENCE: Orlando, FL

ACQUIRED: Signed as a Minor League Free Agent on December 5, 2018.

Ian Michael McKinney...graduated from William R. Boone (FL) High School in 2013... selected by St. Louis in the 5th round of the 2013 MLB First-Year Player Draft...2013: Began first professional season with the GCL Cardinals...recorded first career win on Aug. 19 at GCL Mets (5.0,2,0,0,2,5)...2014: Combined to make 8 starts between Short-A St. College and R Johnson City...on the 7-day disabled list with a left forearm strain, Aug. 1-Sept. 12...2015: Split season between High-A Palm Beach, Short-A St. College and A Peoria...2016: Spent majority of the season with High-A Palm Beach, but also appeared in games with AA Springfield at the end of the season...2017: Converted primarily to a reliever with High-A Palm Beach and AA Springfield, combining to appear in a career-high 40 games, 3 start...2018: Opened the season with High-A Palm Beach, but spent most of the season with AA Springfield.

PLAYING RECORD

YEAR	CLUB	LG	W-L	ERA	G	GS	CG	SH0	SV	IP	Н	R	ER	HR	HB	BB	S0	WP	BK
2013	Cardinals	GCL	1-0	0.89	10	5	0	0	0	30.1	23	7	3	0	3	12	24	2	0
2014	St. College	NYP	1-1	6.17	2	2	0	0	0	11.2	11	8	8	0	2	2	9	0	1
	Johnson City	APPY	2-0	1.26	6	6	0	0	0	35.2	27	5	5	0	2	7	31	1	0
2015	Palm Beach	FSL	1-0	0.00	1	0	0	0	0	3.0	1	0	0	0	0	0	5	0	0
	St. College	NYP	4-2	2.76	8	8	0	0	0	45.2	47	22	14	1	3	12	40	5	1
	Peoria	MID	3-1	2.58	6	6	0	0	0	38.1	36	14	11	0	4	8	29	4	0
2016	Palm Beach	FSL	7-10	4.17	23	22	0	0	0	123.0	139	66	57	10	3	50	101	7	0
	Springfield	TEX	1-0	2.89	2	2	0	0	0	9.1	9	3	3	1	0	7	7	0	0
2017	Palm Beach	FSL	3-3	2.02	26	1	0	0	4	49.0	35	12	11	1	4	24	48	5	0
	Springfield	TEX	1-0	5.16	14	2	0	0	0	22.2	28	13	13	3	0	11	10	3	0
2018	Palm Beach	FSL	2-1	3.68	5	1	0	0	0	7.1	3	3	3	0	1	3	14	0	0
	Sprinafield	TEX	3-2	5.17	18	0	0	0	1	31.1	31	19	18	5	2	23	24	3	0

McIVER, Anthony

AGE: 26, turns 27 on April 8

BORN: 4-8-92 in San Diego, CA
THROWS: Left HEIGHT: 6-5 WEIGHT: 210

LHP

RESIDENCE: Vista, CA

ACQUIRED: Acquired by Seattle from the Minnesota Twins in exchange for cash considerations on May 9, 2018.

Anthony Michael McIver...graduated from Rancho Buena Vista (CA) High School in 2010...attended the University of San Diego from 2014-15...as a sophomore played at Palomar College, posting a 5-1 record in 14 starts with a 2.38 ERA...helped lead his team to the Pacific Coast Conference championship...redshirted at Palomar College in 2012... as a freshman attended the University of Notre Dame...2015: Began professional career with Rookie Elizabethton...2016: Spent entire season in the Single-A Ft. Myers bullpen... converted 10-of-11 save opportunities for the Miracle...2017: Began season with Single-A Ft. Myers before being transferred to Double-A Chattanooga August 23...2018: Appeared in 8 games in relief with AA Chattanooga (MIN) before being traded to Seattle on May 9... combined to appear in 31 games in relief between High-A Modesto, Double-A Arkansas and Triple-A Tacoma.

PLAYING RECORD

YEAR	CLUB	LG	W-L	ERA	G	GS	CG	SH0	SV	IP	Н	R	ER	HR	НВ	BB	S0	WP	BK
2015	Elizabethton	APPY	3-1	4.61	15	0	0	0	1	27.1	33	15	14	1	0	8	31	2	1
2016	Cedar Rapids	MID	0-2	2.58	31	0	0	0	10	52.1	46	19	15	2	2	12	55	1	0
2017	Fort Myers	FSL	5-2	2.26	28	6	0	0	1	63.2	73	18	16	0	2	21	50	1	0
	Chattanooga	SOU	1-0	0.00	3	0	0	0	0	6.0	3	0	0	0	0	2	5	0	0
2018	Chattanooga	SOU	0-0	2.70	8	0	0	0	0	13.1	19	5	4	0	0	5	15	0	0
	Modesto	CAL	0-5	4.62	19	0	0	0	2	25.1	33	16	13	4	0	5	28	2	0
	Tacoma	PCL	1-0	1.50	6	0	0	0	0	6.0	6	2	1	0	0	1	5	0	0
	Arkansas	TEX	0-0	13.03	6	0	0	0	0	9.2	14	14	14	2	0	6	8	2	0

MEDINA, Abdiel RHP

AGE: 17 BORN: 1-20-02 in Aguadulce, Panama

BATS: Right THROWS: Right HEIGHT: 5-11 WEIGHT: 155

RESIDENCE: Aguadulce, Panama

ACQUIRED: Signed as a non-drafted minor league free agent on July 2, 2018; signed by Mariners scout Rigoberto Rangel.

Abdiel Javier Medina...is under contract for the 2019 season.

MERCEDES. Anderson

BORN: 12-23-98 in Santo Domingo, DR

LHP

RHP

AGE: 20, turns 21 on December 23 **BATS:** Left **THROWS:** Left **HEIGHT:** 6-3 **WEIGHT: 185**

RESIDENCE: Santo Domingo, DR

ACQUIRED: Signed as a non-drafted minor league free agent on December 22, 2017;

signed by Mariners scouts Alfredo Celestin and Eddy Toledo.

Anderson Mercedes...2018: Began professional career DSL Mariners.

PLAYING RECORD

YEAR CLUB	LG	W-L	ERA	G	GS	CG	SH0	SV	IP	Н	R	ER	HR	HB	BB	S0	WP	BK
2018 Mariners	DSL	1-2	4.00	22	0	0	0	5	27.0	28	18	12	0	5	12	20	4	0

MERCEDES, Juan

AGE: 18, turns 19 on April 3 BORN: 4-3-00 in Villa Tapia, DR

BATS: Right **THROWS:** Right **HEIGHT:** 6-2 **WEIGHT: 190**

RESIDENCE: Santiago, DR

ACQUIRED: Signed as a non-drafted minor league free agent on April 21, 2017; signed by Mariners scouts Francisco Rosario and Eddy Toledo.

Juan Enrique Mercedes...2017: Began professional career with the DSL Mariners... recorded first career win on July 26 at DSL Orioles 6.0,1,0,0,0,6)...2018: Completed his 2nd season with the DSL Mariners...made his debut with the AZL Mariners on Aug. 19.

PLAYING RECORD

YEAR	CLUB	LG	W-L	ERA	G	GS	CG	SH0	SV	IP	Н	R	ER	HR	HB	BB	S0	WP	BK
2017	Mariners	DSL	1-2	2.43	10	2	0	0	0	29.2	26	10	8	0	0	4	20	2	0
2018	Mariners	DSL	4-2	2.42	13	9	0	0	1	52.0	40	21	14	3	1	9	41	4	0
	Mariners	AZL	0-1	6.00	2	0	0	0	0	6.0	8	4	4	1	0	2	4	0	0

MILLER, Ian OF

AGE: 27 BORN: 2-21-92 in Philadelphia, PA

BATS: Left THROWS: Right **HEIGHT:** 6-0 WEIGHT: 170

RESIDENCE: Dowington, PA

ACQUIRED: Mariners 14th round selection in the 2013 MLB First-Year Player Draft; signed by Mariners scout Brian Nichols.

Ian Andrew Miller...graduated from Bishop Shanahan (PA) High School in June, 2010... attended Wagner College from 2010-2013...2013: Spent majority of the season with Pulaski, but also appeared in games with Everett (8/15-9/2)...named to the Appalachian League Postseason All-Star team as an outfielder...2014: Limited to only 45 games with Clinton due to two stints on the disabled list: April 18-26 and June 6-Sept. 17 with lower back strain...2015: Split the season between High-A Bakersfield (4/9-5/27) and Double-A Jackson...named Southern League Player of the Week, Aug. 31-Sept. 7 (.464/13x28, 4 R, 3 2B, 1 3B, 5 RBI, 4 SB); marked the first weekly honor in career...finished 4th in the Southern League with 29 stolen bases...with Bakersfield stole a career-high 4 bases on May 25 vs. High Desert (4x4, R, 4 SB)...played for Cangerieros de Santurce in the Puerto Rican Winter League...2016: Spent season with AA Jackson...among Southern League leaders ranked 2nd in stolen bases (49), 3rd in lowest total player appearance per strikeout (9.15), T4th in triples (7) and 10th in runs scored (64)...successful in 49 of 52 attempted stolen bases...2017: Appeared in 124 games combined between Double-A Arkansas (4/9-7/21) and Triple-A Tacoma (7/22-end of season)...received the Ken Griffey Jr. Minor League Hitter of the Year by the Seattle Mariners...led all Mariners farmhands in stolen bases, while ranking 2nd in hits and 4th in average...among all minor league players in 2017, ranked 12th with 43 stolen bases...represented Arkansas in the Texas League All-Star game and named to the Texas League Post-Season All-Star team...recorded 48 multi-hit contests, including a season-high 4 hits on April 26 at Tulsa w/Arkansas (4x6, R, 2B, HR, RBI)... recorded a 20-game hitting streak combined between Arkansas (8 G, 7/14-21) and Tacoma (12 G, 7/22-8/3), July 14-Aug. 3 (.386/32x83, 16 R, 4 2B, 3B, 8 RBI, 2 HBP, 4 BB, 5 SB)... on the 7-day disabled list with a right back muscle strain, May 31-June 7...finished in a tie for the Texas League batting title, while also ranking among league leaders in stolen bases (2nd, 30) and on-base percentage (2nd, .382)...2018: Appeared in 114 games with Triple-A Tacoma...led the Mariners organization with 33 stolen bases in 2018, ranking 2nd in the PCL...recorded at least 30 stolen bases in each of his last 4 seasons; dating back to 2016, his 125 stolen bases are the 3rd-most in the minor leagues, trailing only Wes Rogers (137) and Myles Straw (129)...played for the Peoria Javelinas in the Arizona Fall League.

YEAR	CLUB	LG	AVG	G	AB	R	Н	TB	2B	3B	HR	RBI	SH	SF	HB	BB	S0	SB-CS	SLG	OBP	Е
2013	Everett	NWST	.333	12	42	7	14	14	0	0	0	1	2	0	0	4	6	3-1	.333	.391	1
	Pulaski	APPY	.297	40	155	30	46	54	5	0	- 1	13	2	0	3	16	29	14-6	.348	.374	2
2014	Clinton	MID	.271	45	166	33	45	58	5	4	0	13	1	2	0	16	35	16-2	.349	.332	1
2015	Bakersfield	CAL	.296	39	159	20	47	56	5	2	0	6	1	0	1	10	34	21-5	.352	.341	3
	Jackson	SOU	.254	87	347	40	88	111	13	5	0	23	3	4	1	29	53	29-13	.320	.310	1
2016	Jackson	SOU	.253	114	430	64	109	131	8	7	0	28	4	8	7	45	54	49-3	.305	.331	3
2017	Arkansas	TEX	.326	83	344	63	112	148	18	3	4	29	2	4	6	28	69	30-4	.430	.382	4
	Tacoma	PCL	.268	41	168	22	45	53	4	2	0	6	2	0	2	5	33	13-1	.315	.297	0
2018	Tacoma	PCL	.261	114	422	60	110	138	16	3	2	41	4	4	5	43	89	33-9	.327	.333	5

MILLS, Wyatt RHP

AGE: 22, turns 23 on March 18
BATS: Right
BORN: 1-25-95 in Spokane, WA
THROWS: Right
HEIGHT: 6-4
WEIGHT: 190

RESIDENCE: Spokane, WA

ACQUIRED: Mariners 3rd round selection (93rd overall) in the 2017 MLB First-Year Player draft; signed by Mariners scout Jeff Sakamoto.

Gregory Wyatt Mills...graduated from Gonzaga Prep (WA) High School in 2013... graduated from Gonzaga University in 2017...originally selected by Tampa Bay in the 17th round of the 2016 MLB First-Year Player Draft, but chose to return to school...2017: Split season between Short-A Everett (6/23-7/18) and A Clinton (7/19-end of season), combining to appear in 18 games in first professional season...2018: Split first full season between High-A Modesto (April 5-July 29) and Double-A Arkansas (Aug. 2-Sept. 3)...went 6-0 with 11 saves and a 1.91 ERA (9 ER, 42.1 IP) in 35 relief appearances with Modesto...was 1 of 9 Nuts on the California League North Division All-Star team (0.2,1,0,0,0)...made AA debut on Aug. 2 at Tulsa, allowing 1 hit and striking out 2 over a scoreless inning...represented the Mariners on the Peoria Javelinas roster in the Arizona Fall League.

PLAYING RECORD

YEAR	CLUB	LG	W-L	ERA	G	GS	CG	SH0	SV	IP	Н	R	ER	HR	HB	BB	S0	WP	BK
2017	Everett	NWST	0-1	2.57	7	0	0	0	2	7.0	3	2	2	0	0	3	11	1	2
	Clinton	MID	0-1	1.35	11	0	0	0	4	13.1	5	2	2	0	0	6	18	1	0
2018	Modesto	CAL	6-0	1.91	35	0	0	0	11	42.1	29	12	9	1	2	9	49	4	0
	Arkansas	TEX	0-2	10.13	9	0	0	0	0	10.2	18	13	12	0	4	4	10	1	0

LHP

MILONE, Tommy

Bio can be found in the invited players section of the media guide.

MISIEWICZ, Anthony LHP

AGE: 24, turns 25 on Nov. 1 BORN: 11-1-94 in Detroit, MI

BATS: Right THROWS: Left HEIGHT: 6-1 WEIGHT: 200

RESIDENCE: Mt. Clemens, MI

ACQUIRED: Mariners 18th round selection in the 2015 MLB First-Year Player draft; signed by Mariners scout Jay Catalano.

Anthony Misiewicz...graduated from Anchor Bay (MI) High School in 2012...threw no-hitter against Bishop Foley on April 9, 2012...played three seasons of baseball at Michigan State University, 2013-15...2015: Began his professional career with Short-A Everett...tossed a season-high 16.0 scoreless innings over 4 games July 13-July 28...2016: Spent season with High-A Bakersfield...named California League Pitcher of the Week, April 25-May 1 (8.0,2,0,0,1,4)...led all minor league players with 29 starts...recorded 1st complete game in Bakersfield's 1-2 loss at Visalia on July 8 (8.0,6,2,2,0,5)...2017: In 28 combined starts between High-A Modesto (4/9-6/22, 6/26-7/3), Double-A Arkansas (6/23-25, 7/4-8/5) and AA Montgomery (Tampa Bay)...named California League Pitcher of the Week twice in 2017 (May 1-7 & June 5-11)...traded by Seattle along with INF Luis Rengifo and PTBNL to Tampa Bay in exchange for RHP Ryan Garton and C Mike Marjama on Aug. 6...recorded first career complete game shutout on Aug. 27 vs. Mobile (9.0,5,0,0,1,2)... reacquired by Seattle from Tampa Bay on December 13 in exchange for international slot money...2018: Made 21 starts with Double-A Arkansas...on the 7-day disabled list with a left forearm strain, May 31-June 28; included appearing in 2 games on rehab assignment with the AZL Mariners: June 18 at AZL Royals (2.0,1,0,0,0,3) and June 23 vs. AZL Rangers (3.0,1,0,0,0,1)...struck out a season-high 8 batters in 6.0 innings on Aug. 16 at Frisco (6.0,6,2,2,0,8)...played for Peoria Javelinas in the Arizona Fall League.

OF

PLAYING RECORD

YEAR	CLUB	LG	W-L	ERA	G	GS	CG	SH0	SV	IP	Н	R	ER	HR	HB	BB	S0	WP	BK
2015	Everett	NWST	3-2	2.14	14	7	0	0	0	46.1	30	11	11	1	0	10	40	1	0
2016	Bakersfield	CAL	7-10	4.79	29	29	- 1	0	0	157.2	166	91	84	21	1	47	115	10	0
2017	Modesto	CAL	5-2	4.96	16	16	0	0	0	78.0	82	47	43	6	2	27	85	7	0
	Arkansas	TEX	3-3	4.35	7	7	0	0	0	41.1	40	20	20	4	1	11	32	3	0
	Montgomery	SOU	3-1	3.49	5	5	- 1	1	0	28.1	26	12	11	5	0	5	24	1	0
2018	Arkansas	TEX	3-12	5.51	21	21	0	0	0	98.0	133	73	60	14	1	29	91	4	0
	Mariners	AZL	0-0	0.00	2	2	0	0	0	5.0	2	0	0	0	0	0	4	0	0

MOBLEY, Cody RHP

AGE: 22, turns 23 on September 23 BORN: 9-23-96 in Evansville, IN

BATS: Right THROWS: Right HEIGHT: 6-3 WEIGHT: 200

RESIDENCE: Mount Vernon, IN

ACQUIRED: Mariners 8th round selection in the 2015 MLB First-Year Player draft; signed by Mariners scout Jay Catalano.

Cody Lawrence Mobley...graduated from Mount Vernon (IN) High School in 2015...2015: Began his professional career with the AZL Mariners...2016: Appeared in 1 game with AZL Mariners...2017: Split season between Short-A Everett and AZL Mariners...2018: Spent season with Short-A Everett...set season-highs in innings pitched (35.1) and strikeouts (40).

PLAYING RECORD

YEAR	CLUB	LG	W-L	ERA	G	GS	CG	SH0	SV	IP	Н	R	ER	HR	HB	BB	S0	WP	BK
2015	Mariners	AZL	2-0	1.71	9	3	0	0	0	26.1	12	5	5	1	1	10	19	3	2
2016	Mariners	AZL	0-0	13.50	1	1	0	0	0	1.1	4	2	2	0	1	1	0	0	0
2017	Everett	NWST	1-1	12.46	2	1	0	0	0	4.1	5	6	6	0	1	2	3	1	0
	Mariners	AZL	2-1	5.79	7	3	0	0	0	28.0	34	24	18	3	3	16	18	5	3
2018	Everett	NWST	3-1	5.09	16	1	0	0	0	35.1	24	20	20	4	1	20	40	5	0

MONCADA. Gabriel

AGE: 17, turns, 18 on December 17 BORN: 12-17-01 in Caracas, VZ

BATS: Left THROWS: Left HEIGHT: 6-2 WEIGHT: 175

RESIDENCE: Quebrada Baruta, VZ

ACQUIRED: Signed as a non-drafted minor league free agent on July 2, 2018; signed by Mariners scout Luis Martinez.

Gabriel Aleiando Moncada...is under contract for the 2019 season.

MONTILLA, Geoandry

AGE: 22, turns 23 on May 14 BORN: 5-14-96 in Maracaibo, Zulia, VZ

BATS: Right THROWS: Right HEIGHT: 6-0 WEIGHT: 165

RESIDENCE: Maracaibo, Zulia, VZ

ACQUIRED: Signed as a non-drafted free agent on October 25, 2013; signed by Mariners scouts Emilio Carrasquel and Fernando Soto.

Geoandry de Jesus Montilla...2014: Began professional career with the Mariners in the VSL...2015: Spent season with DSL Mariners-1...named to the DSL All-Star Team... season-high 18-game hitting streak, June 4-27 (.361/26x72, 17 R, 5 2B, 3B, 3 HR, 18 RBI, 6 BB, 3 SB)...2016: Spent season with DSL Mariners...2017: Split season between Short-A Everett and AZL Mariners...2018: Appeared in 35 games with Short-A Everett.

PLAYING RECORD

YEAR	CLUB	LG	AVG.	ե	AB	K	н	IR	ZB	3B	HK	KBI	эн	5F	HR	RR	50	2R-02	SLG	UBP	
2014	Mariners	VSL	.223	44	121	10	27	33	6	0	0	11	1	1	1	11	34	3-1	.273	.291	4
2015	Mariners-1	DSL	.333	40	150	32	50	78	9	2	5	32	0	2	0	20	32	5-2	.520	.407	6
2016	Mariners	DSL	.297	55	175	37	52	79	11	2	4	19	2	0	5	30	36	8-7	.451	.410	3
2017	Everett	NWST	.250	2	8	0	2	3	1	0	0	0	0	0	0	0	3	0-0	.375	.250	0
	Mariners	AZL	.218	37	133	23	29	52	10	2	3	15	1	1	3	18	49	4-2	.391	.323	5
2018	Everett	NWST	.215	35	121	19	26	43	8	0	3	11	1	0	3	8	47	1-2	.355	.280	5

BY THE NUMBERS

During the 41 years of Mariners baseball, 72 different uniform numbers have appeared in an official game by either a player...every number from #1-68 has been worn (also: 0, 00, 96, 97 & 99)...the highest numbered jersey is #99 (James Jones and Daniel Robertson)...the most common uniform number has been #41, worn by 27 different players...Diego Segui (wearing #27) threw out the first pitch in franchise history on April 6, 1977 vs. the California Angels...#34 has been worn in 40 of 42 seasons (95%), most recently by **Félix Hernández** (2006-current).

MORGAN, Gareth

AGE: 22, turns 23 on April 12 BORN: 4-12-96, in Toronto, Canada

BATS: Right THROWS: Right HEIGHT: 6-4 WEIGHT: 220

RESIDENCE: Toronto, Ontario, Canada

ACQUIRED: Mariners 2nd round selection in the 2014 MLB First-Year Player Draft; signed by Mariners scout Wayne Norton.

Gareth B. Morgan...graduated from Blyth Academy in 2014...also attended Vaughan Road Academy...was a three-year member of the Canadian Junior National Team...2014: Began professional career with the AZL Mariners...2015: Finished 2nd season with the AZL Mariners...led the Arizona League in games (55) and at-bats (222) while also raking T5th in extra-base hits (21), T6th in home runs (5), T8th in RBI (30) and T10th in doubles (12)...2016: Split season between the AZL Mariners (6/14-6/19 & 8/13-16) and High-A Bakersfield (6/20-8/12 & 8/17-end of season)...2017: Appeared in 118 games with A Clinton...among Midwest League leaders ranked T9th in home runs (17)...named Midwest League Player of the Week, July 24-30 (.615/8x13, 3 R, 2B, 2 HR, 7 RBI, 5 BB)...2018: Spent season with High-A Modesto...set a career-high with 19 home runs...on the disabled list from June 10-22 with a right forearm strain and Aug. 10-Sept. 20 with a left calf strain.

PLAYING RECORD

YEAR	CLUB	LG	AVG.	G	AB	R	Н	TB	2B	3B	HR	RBI	SH	SF	HB	BB	S0	SB-CS	SLG	OBP	Е
2014	Mariners	AZL	.148	45	155	15	23	39	8	1	2	12	2	1	4	16	73	4-1	.252	.244	3
2015	Mariners	AZL	.225	55	222	31	50	85	12	4	5	30	0	4	3	12	89	5-1	.383	.270	7
2016	Mariners	AZL	.216	35	125	17	27	43	5	4	1	11	1	0	0	8	58	5-1	.344	.261	4
	Bakersfield	d CAL	.385	3	13	3	5	8	3	0	0	4	0	0	1	0	7	0-0	.615	.429	0
2017	Clinton	MID	.230	118	405	55	93	171	21	3	17	61	0	2	2	53	185	14-5	.422	.320	4
2018	Modesto	CAL	.158	84	298	42	47	115	7	2	19	39	0	0	6	30	180	7-1	.386	.249	6
	Mariners	AZL	.125	2	8	0	- 1	2	1	0	0	2	0	0	0	0	7	0-0	.250	.125	0

MORILLO, David RHP

AGE: 17, turns 18 on September 26 BORN: 9-26-01 in Maracaibo, VZ

BATS: Right THROWS: Right HEIGHT: 6-2 WEIGHT: 170

RESIDENCE: Maracaibo, VZ

ACQUIRED: Signed as a non-drafted minor league free agent on July 23, 2018; signed by Mariners scout Tom McNamara and David Brito.

David Julio Morillo...is under contract for the 2019 season.

MOSES. DeAires

OF

AGE: 23, turns 24 on November 30 BORN: 11-30-95 in Nashville, TN
BATS: Left HEIGHT: 5-9 WEIGHT: 170

RESIDENCE: Old Hickory, TN

ACQUIRED: Mariners 19th round selection in the 2016 MLB First-Year Player Draft; signed by Mariners scout Jay Catalano.

DeAires Moses...graduated from East Nashville (TN) Magnet School in 2014...originally selected by the Mariners in 31st round of the 2014 MLB First-Year Player Draft, but did not sign...graduated from Volunteer State Community College in June, 2016...2016: Began professional season with the AZL Mariners...2017: Spent 2nd season with Rookie AZL Mariners...2018: Spent most of the season on the 60-day disabled list with a right thumb injury, June 15-Aug. 15.

PLAYING RECORD

YEAR	CLUB	LG	AVG.	G	AB	R	Н	TB	2B	3B	HR	RBI	SH	SF	HB	BB	S0	SB-CS	SLG	OBP	Е
2016	Mariners	AZL	.300	22	50	11	15	17	2	0	0	1	0	0	0	8	20	8-2	.340	.397	4
2017	Mariners	AZL	.283	48	159	36	45	58	3	5	0	15	2	0	2	15	49	24-6	.365	.352	4
2018	Mariners	AZL	.300	4	10	1	3	3	0	0	0	0	0	0	0	3	2	3-0	.300	.462	0

MOTA, Ismerling

C

AGE: 21, turns 22 on September 2 BORN: 9-2-97 in San Cristobal, DR

BATS: Right THROWS: Right HEIGHT: 6-1 WEIGHT: 185

RESIDENCE: Cambita, San Cristobal, Dominican Republic

ACQUIRED: Signed as a non-drafted free-agent on July 7, 2014; signed by Mariners scouts Eddy Toledo, Scott Hunter, Rudy Jabalara.

Ismerling Mota...2015: Began professional career with the DSL Mariners-1...hit safely in a season-high 15 games, July 2-24 (.400/22x55, 5 R, 4 2B, 14 RBI, HBP, 3 BB, SB)...2016: Appeared in 22 games with the AZL Mariners...2017: Spent season with a AZL Mariners...2018: Appeared in 23 games with Rookie AZL Mariners.

YEAR	CLUB	LG	AVG.	G	AB	R	Н	TB	2B	3B	HR	RBI	SH	SF	HB	BB	S0	SB-CS	SLG	OBP	E
2015	Mariners-1	I DSL	.318	47	179	26	57	83	8	0	6	39	- 1	2	3	16	25	2-1	.464	.380	2
2016	Mariners	AZL	.150	22	60	4	9	12	3	0	0	2	0	0	0	2	13	0-0	.200	.177	2
2017	Mariners	AZL	.228	39	127	13	29	38	4	1	1	12	0	2	3	11	19	0-0	.299	.301	2
2018	Mariners	AZL	.328	23	61	8	20	27	4	0	1	10	0	0	1	7	22	0-0	.443	.406	2

MOYERS, Steven LHP

AGE: 25, turns 26 on September 27 BORN: 9-27-93 in Sharon, CT

BATS: Right THROWS: Left HEIGHT: 6-0 WEIGHT: 190

RESIDENCE: Longmeadow, MA

ACQUIRED: Signed as a non-drafted minor league free agent on June 22, 2016; Signed by Mariners scout Brian Nichols.

Steven Moyers...graduated from East Longmeadow (MA) High School in 2012... attended the University of Rhode Island from 2013-2016...2016: Spent majority of the season with Rookie AZL Mariners, but also appeared with Short-A Everett (9/4)...2017: Spent season with A Clinton...2018: Split season between Double-A Arkansas (5/1-7), High-A Modesto (5/10-11), Triple-A Tacoma (5/13-14, 7/28-29, 8/15) and A Clinton (5/22-7/27, 7/30-8/14, 8/16-end of season), combining to appear in 26 games, 7 starts.

PLAYING RECORD

YEAR	CLUB	LG	W-L	ERA	G	GS	CG	SH0	SV	IP	Н	R	ER	HR	HB	BB	S0	WP	BK
2016	Mariners	AZL	2-2	4.57	14	4	0	0	1	41.1	46	26	21	2	2	12	29	3	0
	Everett	NWST	0-0	0.00	1	0	0	0	0	2.0	1	0	0	0	0	0	1	0	0
2017	Clinton	MID	2-3	4.06	25	2	0	0	1	57.2	61	26	26	6	3	13	38	2	2
2018	Modesto	CAL	0-0	0.00	1	0	0	0	0	0.1	0	0	0	0	0	1	0	0	0
2018	Arkansas	TEX	0-0	27.00	1	0	0	0	0	1.0	3	3	3	- 1	1	1	1	0	0
2018	Tacoma	PCL	0-0	6.43	3	0	0	0	0	7.0	11	5	5	1	0	0	4	1	0

MUNOZ, Luis RHP

AGE: 22, turns 23 on November 4 BORN: 11-4-96 in Tenares, DR
BATS: Right HEIGHT: 6-1 WEIGHT: 220

RESIDENCE: Tenares, DR

ACQUIRED: Signed as a non-drafted minor league free agent on March 18, 2016; Signed by Mariners scout Francisco Rosario.

Luis Francis Munoz...**2016:** Began professional career with the Rookie DSL Mariners... recorded first career win on July 26 vs. DSL Cubs-2 (6.0,1,0,0,1,4)...**2017:** Made 2 starts with the DSL Mariners...**2018:** Spent the season on the disabled list after having Ulnar Collateral Ligament (Tommy John) surgery on right elbow.

PLAYING RECORD

YEAR	CLUB	LG	W-L	ERA	G	GS	CG	SH0	SV	IP	Н	R	ER	HR	HB	BB	S0	WP	BK
2016	Mariners	DSL	3-2	2.61	13	12	0	0	0	51.2	40	19	15	2	7	19	35	9	1
2017	Mariners	AZL	0-0	3.86	2	2	0	0	0	2.1	3	1	1	0	0	0	2	0	0
2018						IN.	JURE	D - DII	D NOT	PITCH									

MURFEE, Penn RHP

AGE: 24, turns 25 on May 2 BORN: 5-2-94 in Nashville, TN

BATS: Right THROWS: Right HEIGHT: 6-2 WEIGHT: 195

RESIDENCE: Nashville, TN

ACQUIRED: Mariners 33rd round selection (988th overall) in the 2018 MLB First-Year Player draft; signed by Mariners scout Jordan Bley.

William Penn Murfee...graduated from Montgomery Bell Academy (TN) in 2013... transferred to Santa Clara (CA) University for his senior season after spending 3 seasons at Vanderbilt (TN) University...played his first 2 seasons as an infielder before converting to a pitcher...2018: Began professional career with Short-A Everett.

PLAYING RECORD

YEAR	CLUB	LG	W-L	ERA	G	GS	CG	SH0	SV	IP	Н	R	ER	HR	НВ	BB	S0	WP	BK
2018	Everett	NWST	3-2	6.55	19	0	0	0	0	33.0	35	25	24	6	5	12	23	0	0

NEVAREZ, Dean

C

Bio can be found in the invited players section of the media guide.

NEWSOME, Ljay RHP

AGE: 21, turns 22 on November 8 BORN: 11-8-96 in La Plata, MD
BATS: Right HEIGHT: 5-11 WEIGHT: 210

RESIDENCE: Mechanicsville, MD

ACQUIRED: Mariners 26th round selection in the 2015 MLB First-Year Player draft; signed by Mariners scout Mike Moriarty.

Ljay Wyatt Newsome...graduated from Chopticon (MD) High School in 2015...allowed 1 hit and struck out 17 batters in 7.0 shutout innings to lead Chopticon to Maryland 3A State Championship in 2015...2015: Began professional career with the AZL Mariners in the Arizona League...2016: Began professional season with Short-A Everett...led the Northwest League in WHIP (1.22) and average (.255), while also ranking among the leaders in wins (T2nd, 6), strikeouts (T5th, 58) and ERA (6th, 4.30)...named to the Northwest League All-Star team (1.0,1,0,0,0,1)...named Northwest League Pitcher of the Week twice: June 20-26 (2 G, 2-0, 0.75 ERA, 12.0 IP, 5 H, 2 R/1ER, 1 BB, 11 K) and Aug. 8-14 (1 GS, 1-0, 6.2 IP, 2 H, 1 R/ER, 0 BB, 6 K)...2017: Went 8-9 with a 4.10 ERA (59 ER, 129.2 IP) in 25 starts with A Clinton...ranked among the Midwest League leaders in WHIP (4th, 1.13)...2018: Spent majority of the season with High-A Modesto, but also made 1 start with Triple-A Tacoma on June 14 vs. Omaha...among California League leaders, ranked 4th in starts (26), T4th in WHIP (1.31), 6th in strikeouts (123), T6th in innings pitched (138.2), 7th in total batters faced (583), 8th in ERA (4.87) and 9th in average (.297)...named Cal League Pitcher of the Week, May 14-20...made AAA debut with the Rainiers on June 14 vs. Omaha (5.0,3,3,3,1,2).

PLAYING RECORD

YEAR	CLUB	LG	W-L	ERA	G	GS	CG	SH0	SV	IP	Н	R	ER	HR	HB	BB	S0	WP	BK
2015	Mariners	AZL	1-0	0.84	5	0	0	0	0	10.2	4	1	1	0	0	0	10	0	0
2016	Everett	NWST	6-3	4.30	14	11	0	0	0	60.2	59	33	29	11	6	15	58	0	0
2017	Clinton	MID	8-9	4.10	25	25	0	0	0	129.2	131	68	59	14	2	16	111	4	0
2018	Modesto	CAL	6-10	4.87	26	26	0	0	0	138.2	169	79	75	24	4	13	123	4	0
	Tacoma	PCL	0-0	5.40	1	1	0	0	0	5.0	3	3	3	0	0	- 1	2	0	0

NOLA. Austin

Bio can be found in the invited players section of the media guide.

NORTHCRAFT, Aaron

RHP

AGE: 23 BORN: 5-28-90 in Tucson, AZ
BATS: Right THROWS: Right HEIGHT: 6-4 WEIGHT: 220

RESIDENCE: Newport Beach, CA

ACQUIRED: Signed by Seattle as a Minor League Free Agent on January 2, 2019.

Aaron Lee Northcraft...graduated from Mater Dei (CA) High School...originally selected by the Atlanta Braves in the 10th round of the 2009 MLB First-Year Player Draft...2009: Appeared in 11 games, 10 starts, for the Rookie-Level GCL Braves...2010: Split the season between Rookie-Level Danville and Single-A Rome...selected as the July Pitcher of the Month for Danville (3-0, 1.37 ERA)...2011: Spent the entire season with Single-A Rome... ranked 7th among Braves farmhands and 6th in the South Atlantic League in ERA...2012: Pitched the entire season with High-A Lynchburg...led the Carolina League in strikeouts and ranked tied for 8th in all of minor league baseball...his 9.49 strikeouts per nine innings led the league and ranked 3rd among minor league pitchers with at least 150.0 IP...2013: Spent the entire 2013 season with Double-A Mississippi...led the club in starts and innings pitched (137.0), while ranking second in strikeouts and tied for second in wins...following the season, pitched for Peoria of the Arizona Fall League, going 1-5 with a 8.00 ERA in 7 starts...2014: Split the season between Double-A Mississippi and Triple-A Gwinnett, posting a combined 7-10 record with a 4.70 ERA in 26 games, 24 starts...began the season with the Double-A Mississippi Braves, where he was named a Southern League mid-season All-Star after he went 7-3 with a 2.88 ERA (21 ER, 65.2 IP) and 62 strikeouts against 24 walks in 13 games, 12 starts...promoted to Gwinnett on June 24 for his first career Triple-A stint and went 0-7 with a 6.54 ERA (47 ER, 64.2 IP) and 51 strikeouts against 31 walks in 13 games, 12 starts...following the season, appeared in 6 games, all starts, for Peoria of the Arizona Fall League, going 2-3 with a 2.42 ERA (6 ER, 22.1 IP) and 14 strikeouts against 9 walks...2015: Split season between Triple-A El Paso and AA San Antonio, appearing in 39 games, 7 starts...2016: Split season between Triple-A El Paso and AA San Antonio, appearing in 28 games, 13 starts...on the 7-day disabled list with right elbow inflammation, Aug. 12-Sept. 21...2017: Did not pitch...2018: Did not pitch.

YEAR	CLUB	LG	W-L	ERA	G	GS	CG	SH0	SV	IP	Н	R	ER	HR	HB	BB	S0	WP	BK
2009	Braves	GCL	1-2	4.50	11	10	0	0	0	40.0	33	26	20	2	9	21	31	4	0
2010	Danville	APPY	6-1	2.73	10	9	0	0	0	52.2	44	18	16	1	9	9	38	6	0
	Rome	SAL	1-3	8.16	4	3	0	0	0	14.1	21	18	13	1	1	15	8	4	0
2011	Rome	SAL	7-8	3.34	23	19	0	0	0	113.1	108	53	42	8	12	41	88	9	0
2012	Lynchburg	CARO	10-11	3.98	27	27	2	0	0	151.2	143	83	67	4	8	53	160	9	0
2013	Mississippi	SOU	8-8	3.42	26	26	0	0	0	137.0	124	66	52	7	14	51	121	5	2
2014	Mississippi	SOU	7-3	2.88	13	12	0	0	0	65.2	57	21	21	2	3	24	62	2	0
	Gwinnett	INT	0-7	6.54	13	12	0	0	0	64.2	86	50	47	6	8	31	51	4	0
2015	El Paso	PCL	3-4	5.58	19	5	0	0	0	40.1	48	27	25	4	2	25	27	1	0
	San Antonio	TEX	1-2	2.93	20	2	0	0	1	43.0	34	15	14	2	3	15	32	4	0
2016	El Paso	PCL	5-1	5.04	21	6	0	1	1	50.0	61	33	28	5	3	21	46	1	0
	San Antonio	TEX	2-2	2.88	7	7	0	0	0	40.2	33	15	13	4	5	9	27	3	0
2017								ID NOT	PITC	:H									
2018								ID NOT	PITO	H									

NUNEZ. Kelvin

RHP

AGE: 18, turns 19 on April 3 **BATS:** Right

BORN: 12-10-99 in Bonao, DR

THROWS: Right HEIGHT: 6-1 **WEIGHT: 180**

RESIDENCE: Bonao, DR

ACQUIRED: Signed as a non-drafted minor league free agent on March 31, 2017; signed by Mariners scouts Francisco Rosario and Kelvin Dominguez.

Kelvin Nunez...2017: Began his professional career with the DSL Mariners in the Dominican Summer League, going 1-4 with a 3.54 ERA (22 ER, 56.0 IP) in 15 games 13 starts...recorded first career win on July 17 vs. DSL Blue Jays (6.0,5,0,0,0,5)...tossed a season-high 7.0 innings on July 28 at DSL Reds (L-7.0.5.2.1.0.3)...2018; Completed his 2nd season with the Mariners in the Dominican Summer League.

PLAYING RECORD

YEAR	CLUB	LG	W-L	ERA	G	GS	CG	SH0	SV	IP	Н	R	ER	HR	HB	BB	S0	WP	BK
2017	Mariners	DSL	1-4	3.54	15	13	0	0	0	56.0	51	25	22	1	2	20	40	10	0
2018	Mariners	DSL	2-1	2.89	12	7	0	0	1	46.2	43	20	15	1	3	17	30	7	0

O'BRIEN, Joev

RHP

AGE: 21, turns 22 on Nov. 28 **BATS:** Right

BORN: 11-28-97 in Okinawa, Japan

THROWS: Right **HEIGHT:** 6-2 **WEIGHT: 215**

RESIDENCE: Las Vegas. NV

ACQUIRED: Mariners 6th round selection (178th overall) in the 2018 MLB First-Year Player draft: signed by Mariners scout Ryan Holmes.

Joey O'Brien...graduated from Kitanakagusuku (Japan) High School...spent 2 seasons at College of Southern Nevada, 2017-18...2018: Began professional career with the AZL Mariners.

PLAYING RECORD

YEAR	CLUB	LG	W-L	ERA	G	GS	CG	SH0	SV	IP	Н	R	ER	HR	HB	BB	S0	WP	BK
2018	Mariners	AZL	0-1	4.05	6	6	0	0	0	6.2	6	4	3	1	0	2	8	2	0

OCHOA, Sebastian

OF

AGE: 20. turns 21 on May 8

BORN: 5-8-98 in Maracav. VZ

BATS: Right THROWS: Right **HEIGHT:** 6-1 **WEIGHT: 180**

RESIDENCE: Cagua, VZ

ACQUIRED: Signed as a non-drafted minor league free agent on Feb. 3, 2016; signed by Mariners scout Emilio Carrasquel.

Sebastian Jose Ochoa...2016: Appeared in 37 games in first professional season with the DSL Mariners...2017: Spent 2nd season with the DSL Mariners in the Dominican Summer League...recorded season-high in hits and RBI on July 11 vs. DSL Reds (5x6, R, 2B, 4 RBI)...2018: Spent a majority of the season with the AZL Mariners, but also opened and ended the season with AAA Tacoma

YEAR	CLUB	LG	AVG.	G	AB	R	Н	TB	2B	3B	HR	RBI	SH	SF	НВ	BB	S0	SB-CS	SLG	0BP	E
2016	Mariners	DSL	.271	37	118	8	32	41	6	0	1	12	1	1	3	12	18	4-3	.347	.351	3
2017	Mariners	DSL	.298	65	235	34	70	85	10	1	1	25	4	0	8	21	39	5-3	.362	.375	2
2018	Mariners	AZL	.204	48	181	17	37	44	4	0	1	9	1	1	2	17	34	9-4	.243	.279	1
	Tacoma	PCL	.150	7	20	3	3	5	2	0	0	5	0	1	0	0	5	1-1	.250	.143	0

ODOM, Joe C

AGE: 27 BORN: 1-9-92 in Birmingham, AL
BATS: Right THROWS: Right HEIGHT: 6-2 WEIGHT: 215

RESIDENCE: Hoover, AL

ACQUIRED: Selected by Seattle from Atlanta in the Triple-A Phase of the Rule 5 Draft on Dec. 14, 2017.

Joseph Caleb Odom...attended Huntingdon College (AL), where he played for 3 seasons (2011-13)...2013: Began his professional career with GCL Braves after being 13th-round selection by Atlanta in 2013 MLB First-Year Player Draft...hit .250 (8x32) with 6 runs, 2 doubles and 3 RBI in 16 games with the GCL Braves...also appeared in 14 games with R-Danville, where he hit .190 (8x42) with 3 runs, 1 double and 3 RBI...2014: With High-A Lynchburg, hit .205 (38x185) with 18 runs, 7 doubles, 6 home runs and 20 RBI in 61 games...had his first career multi-home run game on June 23 vs. Winston-Salem...2015: In 65 games with High-A Carolina, hit .222 (48x216) with 29 runs, 16 doubles, 1 triple, 7 home runs and 40 RBI...hit .304 (17-for-56) with 3 home runs, 13 RBI and a .952 OPS against left-handed pitchers...appeared in 8 games with Peoria in the Arizona Fall League...2016: Split season between High-A Carolina (52 G) and AA Mississippi (39 G)...combined to bat .278 (91x327) with 40 runs, 19 doubles, 2 triples, 9 home runs and 38 RBI in 91 games... promoted to Mississippi on June 22, where he spent the remainder of the season...hit .337 (28x83) with 6 home runs and 15 RBI vs. left-handed pitchers...2017: Hit .266 (17x64) with 5 runs, 3 doubles, 1 home run and 8 RBI in 28 games between AA Mississippi and AAA Gwinnett in Atlanta organization...most of season with Mississippi, hitting .298 (17x57) with 5 runs, 3 doubles, 1 home run and 8 RBI in 25 games...2018: Spent majority of the season with Double-A Arkansas, but also appeared in 6 games with Triple-A Tacoma.

PLAYING RECORD

YEAR	CLUB	LG	AVG.	G	AB	R	Н	TB	2B	3B	HR	RBI	SH	SF	HB	BB	S0	SB-CS	SLG	OBP	Е
2013	Braves	GCL	.250	16	32	6	8	10	2	0	0	3	0	0	1	7	9	1-0	.313	.400	1
2013	Danville	APPY	.190	14	42	3	8	9	1	0	0	3	0	2	0	3	14	0-0	.214	.234	1
2014	Lynchburg	CAR0	.205	61	185	18	38	63	7	0	6	20	3	2	1	29	48	1-3	.341	.313	5
2015	Carolina	CAR0	.222	65	216	29	48	87	16	1	7	40	1	5	1	20	53	0-0	.403	.285	2
2016	Carolina	CAR0	.292	52	192	30	56	96	12	2	8	29	1	2	3	15	40	0-0	.500	.349	5
2016	Mississippi	SOU	.259	39	135	10	35	45	7	0	1	9	0	1	0	7	27	0-0	.333	.294	3
2017	Mississippi	SOU	.298	25	57	5	17	23	3	0	1	8	2	0	0	3	16	0-0	.404	.333	0
2017	Gwinnett	INT	.000	3	7	0	0	0	0	0	0	0	0	0	0	3	1	0-0	.000	.300	0
2018	Arkansas	TEX	.241	76	266	27	64	96	17	0	5	36	0	1	1	22	73	0-0	.361	.300	6
2018	Tacoma	PCL	.143	6	21	0	3	3	0	0	0	0	0	0	0	0	10	0-0	.143	.143	0

OGREN, Ryne INF

AGE: 21, turns 22 on April 11 BORN: 4-11-97 in Conestoga, PA

BATS: Right THROWS: Right HEIGHT: 6-1 WEIGHT: 180

RESIDENCE: Devon, PA

ACQUIRED: Mariners 12th round selection (358th overall) in the 2018 MLB First-Year Player draft; signed by Mariners scout Ty Holub.

Ryne Jeffrey Ogren...graduated from Conestoga (PA) High School in 2015...named 2015 Daily Local Player of the Year as a senior...spent 3 seasons at Elon (NC) University, 2016-18...was named 1st-Team All-CAA twice (2017-18) and 1st-Team NCCSIA All-State as a junior in 2018...2018: Made professional debut with Short-A Everett, but also appeared in 1 game with Triple-A Tacoma (Aug. 1)...among Northwest League leaders, ranking 16th in RBI (32), T19th in walks (23) and 20th in on-base percentage (.344)...went 1-for-4 with 1 run scored, 2 RBI and 1 walk in professional debut with the AquaSox on June 16 vs. Hillsboro... hit safely in 5 straight games to start the season, a season-high, batting .500 (9x18) with 3 runs scored, 3 doubles, 1 triple, 9 RBI, 1 HBP and 3 walks...recorded home run #1 and #2 in first career multi-home run game and drove in a season-high 5 RBI on July 19 at Boise (3x5, 3 R, 2B, 2 HR, 5 RBI, BB).

YEAR	CLUB	LG	AVG.	G	AB	R	Н	TB	2B	3B	HR	RBI	SH	SF	HB	BB	S0	SB-CS	SLG	OBP	E
2018	Everett	NWST	.250	55	188	26	47	67	9	1	3	31	0	2	5	23	43	5-1	.356	.344	5
	Tacoma	PCL	.000	1	4	0	0	0	0	0	0	0	0	0	0	0	1	0-0	.000	.000	0

OF

OJEDA. Dimas OF

AGE: 23, turns 24 on September 19 BORN: 9-19-95 in Fort Worth, TX

BATS: Left THROWS: Left HEIGHT: 6-1 WEIGHT: 195

RESIDENCE: Haltom City, TX

ACQUIRED: Mariners 17th round selection in the 2016 MLB First-Year Player Draft; signed by Mariners scout Stephen Tromblee.

Dimas Ojeda...graduated from Haltom (TX) High School in 2013...named District Utility Player of the Year in 2012 and the District Defensive Player of the Year in 2013...attended McLennan Community College from 2014-2016...2016: Split season between the Rookie AZL Mariners (6/20-7/20) and Short-A Everett (7/21-end of season) in first professional season...hit first career home run on June 29 vs. AZL Cubs (1x2, R, HR, 2 RBI, HBP)...2017: Appeared in 106 games with A Clinton in first full season in the minor leagues...received the Dan Wilson Minor League Community Service Award for his individual effort in the Clinton community over the course of the season...2018: Spent season with A Clinton...recorded 7 consecutive multi-hit games, May 2-9 (.516/16x31, 11 R, 6 2B, 3B, HR, 8 RBI, 3 BB)...drove in a season-high 4 runs with grand slam home run on Aug. 17 vs. Beloit (1x3, R, HR, 4 RBI).

PLAYING RECORD

YEAR	CLUB	LG	AVG.	G	AB	R	Н	TB	2B	3B	HR	RBI	SH	SF	HB	BB	S0	SB-CS	SLG	OBP	Е
2016	Mariners	AZL	.260	17	50	9	13	24	6	1	1	6	1	0	2	4	15	1-0	.480	.333	4
	Everett	NWST	.266	34	128	22	34	57	8	0	5	22	0	1	1	15	29	0-0	.445	.347	1
2017	Clinton	MID	.248	106	363	26	90	121	17	1	4	35	2	2	1	18	80	2-2	.333	.284	3
2018	Clinton	MID	.272	108	382	50	104	154	24	1	8	45	1	0	2	34	103	1-1	.403	.335	8

OMOSAKO, Gunn

AGE: 17, turns 18 on May 12 BORN: 5-12-01 in Sao Paulo, Brazil

BATS: Right THROWS: Right HEIGHT: 6-4 WEIGHT: 190

RESIDENCE: Sao Paulo, Brazil

ACQUIRED: Signed by Seattle as a non-drafted free agent on May 7, 2018; signed by Mariners scout Felipe Burin and Ted Heid.

Gunn Omosako...2018: Made his professional debut with the DSL Mariners...reached base safely in first 2 career plate appearances (1B, BB), including recording a single in his first professional at-bat on July 12 at DSL Pirates-2 (2x3, 2 R, BB)...hit first career home run on July 25 vs. DSL Pirates-2 (1x2, R, HR, RBI).

PLAYING RECORD

YEAR	CLUB	LG	AVG.	G	AB	R	Н	TB	2B	3B	HR	RBI	SH	SF	HB	BB	S0	SB-CS	SLG	OBP	Е
2018	Mariners	DSL	.283	31	99	12	28	43	5	2	2	9	1	0	4	10	28	1-1	.434	.372	3

ONYSHKO, Benjamin

n LHP

AGE: 22, turns 23 on Oct. 18
BATS: Right
BORN: 10-18-96 in Winnipeg, MB, Canada
THROWS: Left
HEIGHT: 6-2
WEIGHT: 205

RESIDENCE: Vero Beach, FL

ACQUIRED: Mariners 24th round selection (718th overall) in the 2018 MLB First-Year Player draft; signed by Mariners scout Rob Mummau.

Benjamin Albert Levasseur Onyshko...graduated from Vauxhall (Canada) Academy in 2014...played on the Canadian Junior National Team for 2 years...was drafted by the Milwaukee Brewers in the 16th round of the 2014 First-Year Player Draft...spent 4 seasons at Stetson (FL) University, 2015-18...2018: Split first professional season between Rookie AZL Mariners (7/4-6), High-A Modesto (7/11) and Short-A Everett (7/14-9/2)...struck out 1 in 1-2-3 8th inning in his professional debut with the AZL Mariners on July 4 at AZL Giants Black...earned his first professional win with Everett on July 26 vs. Vancouver (0.2,0,0,0,0,1)...recorded his first career save on Aug. 4 vs. Boise (2.0,1,0,0,2,HB)...tossed a season-high 11.0 scoreless innings over 7 relief appearances, July 26-Aug. 18...struck out at least 1 batter in all 12 of his relief appearances, including a season-high 4 batters twice: July 31 at Salem-Keizer (2.0,1,0,0,1,4) and Aug. 21 vs. Spokane (1.0,1,0,0,1,2,WP)... averaged 10.8 strikeouts per 9.0 innings (24 SO, 20.0 IP).

YEAR	CLUB	LG	W-L	ERA	G	GS	CG	SH0	SV	IP	Н	R	ER	HR	HB	BB	S0	WP	BK	
2018	Mariners	AZL	0-0	9.00	2	0	0	0	0	2.0	2	2	2	0	0	0	3	1	0	
	Modesto	CAL	0-0	0.00	1	0	0	0	0	2.0	2	0	0	0	0	0	2	0	0	
	Everett	NWST	1-0	2.25	12	0	0	0	1	20.0	17	6	5	1	1	11	24	4	0	

OZORIA, Jesus

AGE: 20, turns 21 on June 1 BORN: 6-1-98 in Guananico, DR

BATS: Right **THROWS:** Right **HEIGHT:** 6-1 **WEIGHT: 180**

RESIDENCE: Puerto Plata, DR

ACQUIRED: Signed as a non-drafted minor league free agent on March 31, 2017; signed by Mariners scouts Francisco Rosario and Eddy Toledo.

Jesus David Martinez...2017: Began professional career with the DSL Mariners...2018: Completed 2nd season with the Mariners in the Dominican Summer League...led the team with 5 wins and 59 strikeouts...averaged 10.76 strikeouts per 9.0 innings (59 SO, 49.1 IP)... represented the Mariners, along with OF Julio Rodriguez, on the AL DSL All-Star team; tossed a 1-2-3 3rd inning.

PLAYING RECORD

YEAR	CLUB	LG	W-L	ERA	G	GS	CG	SH0	SV	IP	Н	R	ER	HR	HB	BB	S0	WP	BK
2017	Mariners	DSL	0-2	6.75	6	5	0	0	0	16.0	19	13	12	0	5	7	14	7	0
2018	Mariners	DSL	5-3	2.19	14	5	0	0	2	49.1	37	13	12	2	3	7	59	2	0

PALL, Bryan **RHP**

AGE: 23, turns 24 on October 28 BORN: 10-28-95 in Orland Park, IL

BATS: Right THROWS: Right HEIGHT: 6-1 **WEIGHT: 215**

RESIDENCE: Orlando Park, IL

ACQUIRED: Mariners 25th round selection (753rd overall) in the 2017 MLB First-Year Player draft; signed by Mariners scout Ross Vecchio.

Bryan Christopher Pall...graduated from Carl Sandburg (IL) High School in 2014...spent 3 seasons at the University of Michigan (2015-17)...2017: Spent the season on the disabled list after having Ulnar Collateral Ligament (Tommy John) surgery on right elbow...2018: Spent the season on the disabled list rehabbing right elbow.

PLAYING RECORD

YEAR CLUB	LG	W-L	ERA	G	GS	CG SHO	SV	IP	Н	R	ER	HR	HB	BB	S0	WP	BK
2017						INJURE	D – DIC	NOT P	ITCH								
2018						INJURE	D - DID	NOT P	ITCH								

PAZOS, Manny **AGE: 24 BORN:** 1-23-95 in Cuba

BATS: Right **THROWS:** Right **HEIGHT:** 5-11 **WEIGHT: 190**

RESIDENCE: Miami, FL

ACQUIRED: Signed as a non-drafted minor league free agent on June 22, 2017; signed by Mariners scout Ross Vecchio.

Manuel Alejandro Pazos...2017: Split first professional season between AZL Mariners (6/26-8/17) and Short-A Everett (8/18-end of season), appearing in a combined 44 games...2018: Spent majority of the season with High-A Modesto, but also appeared in 1 game with Triple-A Tacoma on May 27...on the 7-day disabled list with a left hamstring strain, June 30-July 7.

PLAYING RECORD

YEAR	CLUB	LG	AVG.	G	AB	R	Н	TB	2B	3B	HR	RBI	SH	SF	НВ	BB	S0	SB-CS	SLG	OBP	Е
2017	Everett	NWST	.122	13	41	3	5	9	2	1	0	4	0	1	0	4	15	0-1	.220	.196	4
	Peoria	AZL	.256	31	78	12	20	29	5	2	0	11	2	2	1	16	23	0-1	.372	.381	3
2018	Modesto	CAL	.223	45	148	14	33	47	4	2	2	21	1	- 1	1	9	47	0-1	.318	.270	1
	Tacoma	PCI	nnn	1	1	Ω	Λ	Λ	Ω	Ω	Λ	Λ	Λ	Λ	Ω	1	Λ	0-0	nnn	500	Λ

PEDROL, Christian RHP

AGE: 18, turns 19 on June 1 BORN: 6-15-00 in Sao Paulo, Brazil **BATS:** Right **HEIGHT:** 5-11

THROWS: Right **WEIGHT: 190**

RESIDENCE: Sao Paulo, Brazil

ACQUIRED: Signed as a non-drafted minor league free agent on May 8, 2017; signed by Mariners scout Ted Heid.

Christian Rummel Pedrol...2017: Began professional career with the DSL Mariners...2018: Appeared in 2 games in 2nd season with the Mariners in the Dominican Summer League.

YEAR	CLUB	LG	W-L	ERA	G	GS	CG	SH0	SV	IP	Н	R	ER	HR	HB	BB	S0	WP	BK
2017	Mariners	DSL	1-1	2.25	4	0	0	0	0	8.0	3	2	2	0	0	0	10	1	0
2018	Mariners	AZL	0-0	0.00	2	2	0	0	0	2.0	0	0	0	0	0	1	0	0	0

PENA, Onil

AGE: 22, turns 23 on November 6 BORN: 11-6-96 in Pepillo Salcedo, DR

BATS: Right THROWS: Right HEIGHT: 6-0 WEIGHT: 180

RESIDENCE: Montecristi, DR

ACQUIRED: Signed as a non-drafted free agent on July 2, 2013; signed by Mariners scouts Tim, Kissner, Eddy Toledo and Kelvin Dominguez.

Onil Tomas Pena...2014: Began professional career with the DSL Mariners...season-high 16-game hitting streak, June 11-July 2 (.397/29x73, 11 R, 9 EBH, 12 RBI)...2015: Spent season with the DSL Mariners-2...2016: Spent season with the AZL Mariners...2017: Spent season with Short-A Everett...ranked among the Northwest League leaders in extrabase hits (3rd, 25), games (4th, 71), home runs (4th, 10), slugging percentage (5th, .465) and OPS (5th, .834)...2018: Spent majority of the season with A Clinton, but also appeared in 4 games with Short-A Everett.

PLAYING RECORD

YEAR	CLUB	LG	AVG.	G	AB	R	Н	TB	2B	3B	HR	RBI	SH	SF	HB	BB	S0	SB-CS	SLG	OBP	Е
2014	Mariners	DSL	.302	38	149	20	45	64	9	2	2	22	3	1	6	8	26	8-3	.430	.360	10
2015	Mariners-2	DSL	.278	59	212	25	59	86	12	0	5	40	1	0	10	17	39	5-2	.406	.360	3
2016	Mariners	AZL	.209	35	110	15	23	37	4	2	2	13	2	0	2	12	39	1-2	.336	.294	7
2017	Everett	NWST	.270	71	241	42	65	112	13	2	10	31	0	0	5	33	78	5-0	.465	.369	11
2018	Everett	NWST	.200	4	15	1	3	3	0	0	0	2	0	0	1	2	3	0-0	.200	.333	0
	Clinton	MID	.209	53	177	15	37	53	8	1	2	15	0	0	6	19	60	0-0	.299	.307	4

PEREZ, Brayan

LHP

WEIGHT: 175

AGE: 18, turns 19 on September 5 BORN: 9-5-00 in Carabobo, VZ

BATS: Left

THROWS: Left HEIGHT: 6-0

RESIDENCE: Municipio Los Guayos, VZ

ACQUIRED: Signed as a non-drafted minor league free agent on July 2, 2017; signed by Mariners scout Illich Salazar and Tim Kissner.

Brayan Jesus Perez...2018: Made his professional debut the DSL Mariners.

PLAYING RECORD

YEAR	CLUB	LG	W-L	ERA	G	GS	CG	SH0	SV	IP	Н	R	ER	HR	HB	BB	S0	WP	BK
2018	Mariners	DSL	1-3	3.57	15	10	0	0	0	53.0	50	25	21	1	3	11	58	8	1

PEREZ, Miguel

OF

AGE: 18, turns 19 on August 21 BORN: 8-21-00 in Santo Domingo, DR

BATS: Right THROWS: Right HEIGHT: 6-2 WEIGHT: 170

RESIDENCE: Santo Domingo, DR

ACQUIRED: Signed as a non-drafted free agent on August 23, 2016; signed by Mariners scouts Eddy Toledo.

Miguel Jose Perez...2017: Began professional career with the DSL Mariners...2018: Completed his 2nd season with the Mariners in the Dominican Summer League.

PLAYING RECORD

YEAR	CLUB	LG	AVG.	G	AB	R	Н	TB	2B	3B	HR	RBI	SH	SF	HB	BB	S0	SB-CS	SLG	OBP	E
2017	Mariners	DSL	.149	27	74	8	11	16	3	1	0	5	1	1	1	15	29	2-1	.216	.297	3
2018	Mariners	DSL	.252	59	218	44	55	80	8	4	3	22	2	4	4	27	65	11-3	.367	.340	2

PEREZ, Milkar

INF

AGE: 17, turns 18 on October 16 BORN: 10-16-01 in Managua, Nicaragua

BATS: Right

THROWS: Right HEIGHT: 5-11 WEIGHT: 175

RESIDENCE: Managua, Nicaragua

ACQUIRED: Signed as a non-drafted minor league free agent on July 24, 2018; signed by Mariners scout Tom Shafer.

Milkar Josue Perez...is under contract for the 2019 season.

PEREZ. Nolan

INF

AGE: 19, turns 20 on May 9 BORN: 5-9-99 in Barquisimeto, VZ

BATS: Both

THROWS: Right HEIGHT: 6-1

6-1 **WEIGHT:** 190

RESIDENCE: Lara. VZ

ACQUIRED: Signed as a non-drafted free agent on July 3, 2015; signed by Mariners scouts Emilio Carrasquel and Tim Kissner.

Nolan Enrique Perez...2016: Began professional career with the DSL Mariners....2017: Spent 2nd season with the DSL Mariners....2018: Spent season with the AZL Mariners.

YEAR	CLUB	LG	AVG.	G	AB	R	Н	TB	2B	3B	HR	RBI	SH	SF	HB	BB	S0	SB-CS	SLG	OBP	E
2016	Mariners	DSL	.197	36	117	17	23	35	4	1	2	14	1	0	7	12	32	4-3	.299	.307	7
2017	Mariners	DSL	.277	57	206	27	57	82	11	1	4	40	2	3	5	21	33	2-1	.398	.353	12
2018	Mariners	AZL	.186	44	161	17	30	44	7	2	1	14	0	3	2	11	58	1-1	.273	.243	6

PEREZ, Robert **OF**

AGE: 18. turns 19 on June 26 BORN: 6-26-00 in Barquisimeto, VZ

BATS: Right THROWS: Right HEIGHT: 6-1 **WEIGHT: 170**

RESIDENCE: Cabudare. VZ

ACQUIRED: Signed as a non-drafted minor league free agent on July 7, 2016; signed by Mariners scout Emilio Carrasquel.

Robert Alexander Perez...2017: Began his professional career with the Mariners in the Dominican Summer League...2018: Completed his 2nd season with the DSL Mariners.

PLAYING RECORD

YEAR	CLUB	LG	AVG.	G	AB	R	Н	TB	2B	3B	HR	RBI	SH	SF	HB	BB	S0	SB-CS	SLG	OBP	Е
2017	Mariners	DSL	.217	66	249	27	54	80	14	0	4	35	0	4	5	19	68	6-2	.321	.282	1
2018	Mariners	DSL	.248	32	105	14	26	47	6	0	5	18	0	0	4	18	34	1-3	.448	.378	4

PEREZ, Ulises RHP

AGE: 21, turns 22 on July 14 BORN: 7-14-97 in Valencia, VZ

BATS: Right **THROWS:** Right **HEIGHT:** 6-3 **WEIGHT: 160**

RESIDENCE: Carabobo, VZ

ACQUIRED: Signed as a non-drafted free agent on July 2, 2013; signed by Mariners scouts Emilio Carrasquel and Illich Salazar.

Ulises Eduardo Perez...2014: Began season with the Mariners in the Venezuelan Summer League...promoted to the AZL Mariners on July 28...recorded first career save on Aug. 20 vs. AZL Rangers (1.1,0,0,0,0,1)...2015: Appeared in 14 games in relief with the AZL Mariners...2016: Made in 14 starts with the Rookie DSL Mariners...ranked T4th with 14 starts among all DSL starters...2017: Limited to only 2 games with the AZL Mariners after being on the disabled list with a fractured right elbow (6/24-8/28)...2018: Made 15 relief appearances with Short-A Everett.

PLAYING RECORD

YEAR	CLUB	LG	W-L	ERA	G	GS	CG	SH0	SV	IP	Н	R	ER	HR	НВ	BB	S0	WP	BK	
2014	Mariners	VSL	0-5	5.09	12	12	0	0	0	46.0	63	37	26	1	11	16	28	17	0	
	Mariners	AZL	0-1	2.16	7	0	0	0	1	8.1	5	2	2	0	1	4	10	1	0	
2015	Mariners	AZL	2-1	3.60	14	0	0	0	0	15.0	11	9	6	0	4	11	8	3	0	
2016	Mariners	DSL	3-1	3.49	14	14	0	0	0	59.1	49	39	23	0	5	34	43	17	1	
2017	Mariners	AZL	0-1	18.00	2	2	0	0	0	2.0	5	4	4	0	2	1	2	1	0	
2018	Everett	NWST	0-1	5.40	15	Λ	Λ	Ω	Λ	26.2	34	16	16	6	1	q	21	6	Λ	

PEREZ, Wilton RHP

AGE: 17 BORN: 3-7-02 in San Juan. DR

THROWS: Right **BATS:** Right **HEIGHT:** 6-3 **WEIGHT: 175**

RESIDENCE: San Juan, DR

ACQUIRED: Signed as a non-drafted minor league free agent on July 2, 2018; signed by Mariners scout Alfredo Celestin.

Wilton Elian Perez...is under contract for the 2019 season.

PIETERNELLA, Ortwin

AGE: 19, turns 20 on May 19 BORN: 5-19-99 in Maracaibo, VZ

BATS: Right THROWS: Right HEIGHT: 6-0 WEIGHT: 184

RESIDENCE: Willemstad, Curação

ACQUIRED: Signed by Seattle as a non-drafted free agent on April 30, 2018; signed by Mariners scout Audo Vicente.

Ortwin Hose Pieternella ...2018: Began first professional season with the DSL Mariners.

C

PLAYING RECORD

3B HR RBI SH SF HB BB SO YEAR CLUB AVG. SB-CS SLG OBP G AB 2018 Mariners 0 0 0-0 .133 .235

POLO, Tito OF

Bio can be found in the invited players section of the media guide.

QUERECUTO, Juan INF

AGE: 18, turns 19 on September 17 BORN: 9-21-00 in Barquisimeto, Lara, VZ

BATS: Right **THROWS:** Right **HEIGHT:** 6-2 **WEIGHT: 175**

RESIDENCE: Barquisimeto, Lara, VZ

ACQUIRED: Signed as a non-drafted minor league free agent on July 2, 2017; signed by Mariners scouts Emilio Carrasquel and Tim Kissner.

Juan Alberto Querecuto...2018: Began professional career with the DSL Mariners.

PLAYING RECORD

AVG. Н TB 2B 3B HR RBI SH G AB R SF HB BB SO 2018 Mariners DSL .243 64 243 37 8

QUEZADA, Edwin RHP

AGE: 22, turns 23 on November 22 BORN: 11-22-96 in Santo Domingo, DR

BATS: Right **THROWS:** Right **HEIGHT:** 6-5 WEIGHT: 205

RESIDENCE: Santo Domingo, DR

ACQUIRED: Acquired from the Arizona Diamondback in exchange for International Slot Money on April 22, 2018.

Edwin Quezada...2017: Began professional with the DSL D-Backs...recorded first career win on July 18 vs. DSL Mets-2 (3.0,1,0,0,0,6)...2018: Acquired by Seattle from Arizona on April 22 for International Slot money.

PLAYING RECORD

YEAR	CLUB	LG	W-L	ERA	G	GS	CG	SH0	SV	IP	Н	R	ER	HR	HB	BB	S0	WP	BK
2017	Diamondbacks	DSL	1-4	1.74	15	3	0	0	0	41.1	30	14	8	1	5	17	46	2	2
2018	Mariners	AZL	0-2	6.75	10	3	0	0	0	24.0	22	21	18	3	0	21	16	3	0

RALEIGH. Cal Bio can be found in the invited players section of the media guide.

OF RAMIZ, Ryan

AGE: 23 BORN: 1-13-96 in Neptune, NJ

BATS: Left **THROWS:** Left **HEIGHT:** 6-1 **WEIGHT: 185**

RESIDENCE: Freehold, NJ

ACQUIRED: Mariners 23rd round selection (688th overall) in the 2018 MLB First-Year Player draft; signed by Mariners scout Brian Nichols.

Ryan Ramiz...graduated from Christian Brothers Academy (NJ) in 2014...spent 4 seasons at Seton Hall (NJ) University, 2015-18...was unanimously selected as 1st-Team All-BIG EAST as a senior in 2018...2018: Split first professional season between Rookie AZL Mariners (6/18-7/5) and Short-A Everett (7/6-end of season).

PLAYING RECORD

YEAR	CLUB	LG	AVG.	G	AB	R	Н	TB	2B	3B	HR	RBI	SH	SF	HB	BB	SO	SB-CS	SLG	OBP	_E
2018	Mariners	AZL	.298	14	47	10	14	15	1	0	0	3	0	0	3	8	11	2-1	.319	.431	1
2018	Everett	NWST	.241	47	166	24	40	55	5	2	2	13	2	2	1	32	47	4-3	.331	.363	0

RAZO, Orlando **AGE: 24** BORN: 2-7-95 in San Francisco, CA

BATS: Left THROWS: Left **HEIGHT: 5-11 WEIGHT: 190**

RESIDENCE: San Mateo. CA

ACQUIRED: Mariners 16th round selection (483rd overall) in the 2017 MLB First-Year Player draft; signed by Mariners scoutt Jordan Bley.

Orlando Razo...graduated from Serra (CA) High School in 2013...graduated from University of California, Davis (2014-17)...missed the 2016 season due to injury...2017: Began professional career with the AZL Mariners, appearing in 14 games, 1 start...2018; Split season between A Clinton (5/26), High-A Modesto (6/1) and Short-A Everett (6/17-9/1)...led all Northwest League pitchers in innings pitched (77.2) and starts (15), while also ranking 3rd in ERA (3.24), 5th in strikeouts (65), T6th in wins (5), T7th in opponents average (.255) and 8th in WHIP (1.27)...named Northwest League Pitcher of the Week, Aug. 6-12.

PLAYING RECORD

YEAR	CLUB	LG	W-L	ERA	G	GS	CG	SH0	SV	IP	Н	R	ER	HR	HB	BB	S0	WP	BK
2017	Mariners	AZL	1-2	8.56	14	1	0	0	1	27.1	41	29	26	0	1	14	26	9	0
2018	Everett	NWST	5-3	3.24	15	15	0	0	0	77.2	74	34	28	10	2	25	65	5	0
	Clinton	MID	1-0	0.00	1	1	0	0	0	5.1	4	1	0	0	0	0	6	1	0
	Modesto	CAL	0-1	5.40	1	1	0	0	0	5.0	4	3	3	0	0	3	2	2	0

RIVERA, Jansiel OF

AGE: 20, turns on 21 on August 28 BORN: 8-28-98 in Beverly, MA

BATS: Left THROWS: Left HEIGHT: 6-1 WEIGHT: 205

RESIDENCE: Methune, MA

ACQUIRED: Mariners 22nd round selection in the 2016 MLB First-Year Player Draft; signed by Mariners scout Tim Kissner.

Jansiel Rivera...graduated from Methune (MA) High School in 2016...2016: Began professional career with the AZL Mariners...transferred to the DSL Mariners on July 15...2017: Split season between the AZL Mariners (6/24-7/18) and Short-A Everett (7/19-9/3)...2018: Spent majority of the season with Short-A Everett, but also appeared in 5 games with High-A Modesto (5/15-20) and 4 games with Triple-A Tacoma (5/27-31, 7/8).

PLAYING RECORD

YEAR	CLUB	LG	AVG.	G	AB	R	Н	TB	2B	3B	HR	RBI	SH	SF	HB	BB	S0	SB-CS	SLG	OBP	Е
2016	Mariners	DSL	.198	32	96	12	19	29	1	3	1	12	2	0	3	20	27	4-4	.302	.347	1
	Mariners	AZL	.244	14	45	8	11	15	2	1	0	3	0	1	0	9	17	2-1	.333	.370	3
2017	Mariners	AZL	.172	12	29	3	5	6	1	0	0	4	0	0	0	8	11	0-0	.207	.351	0
	Everett	NWST	.192	25	73	6	14	29	5	2	2	9	0	0	0	5	32	0-0	.397	.244	3
2018	Modesto	CAL	.133	5	15	2	2	2	0	0	0	0	0	0	1	1	7	0-0	.133	.235	0
	Tacoma	PCL	.500	4	12	2	6	7	1	0	0	3	0	0	0	1	3	0-0	.583	.538	1
	Everett	NWST	.217	49	143	16	31	51	5	0	5	21	0	1	2	19	57	3-3	.357	.315	0

RIZZO, Joe INF

AGE: 21, turns 22 on March 31 BORN: 3-31-98 in Englewood, NJ

BATS: Left THROWS: Right HEIGHT: 5-11 WEIGHT: 195

RESIDENCE: Deerfield Beach, FL

ACQUIRED: Mariners 2nd round selection in the 2016 MLB First-Year Player Draft; signed by Mariners scout Ross Vecchio.

Joseph Rizzo...graduated from Oakton (VA) High School in 2016...named the Virginia 6A Player of the Year...2016: Appeared in 39 games with Rookie AZL Mariners in first professional season...recorded first career hit an inside-the-park home run on June 20 at AZL Padres (1x5, R, HR, 3 RBI)...2017: Spent majority of the season with A Clinton (4/23-8/29), but also appeared in games with High-A Modesto at end of season...named California League Championship Series MVP (.421/8x19, 4 R, 2 2B, HR, 6 RBI, 3 BB, 5 G)...2018: Appeared in 123 games with High-A Modesto...named to the California League Northern Division All-Star team (2x2, R, 2 2B).

PLAYING RECORD

YEAR	CLUB	LG	AVG.	G	AB	R	Н	TB	2B	3B	HR	RBI	SH	SF	HB	BB	S0	SB-CS	SLG	OBP	E
2016	Mariners	AZL	.291	39	148	21	43	58	7	1	2	21	4	0	0	17	36	2-1	.392	.355	7
2017	Clinton	MID	.254	110	410	47	104	142	17	0	7	50	0	4	3	63	113	3-1	.346	.354	22
	Modesto	CAL	.200	5	20	1	4	6	0	1	0	1	0	0	0	1	8	0-0	.300	.238	0
2018	Modesto	CAL	241	123	461	46	111	148	21	2	4	55	Λ	4	3	40	108	6-1	321	303	23

ROBERTS. Max LHP

AGE: 22, turns 23 on July 23 BORN: 7-23-97 in Valparaiso, IN

BATS: Left THROWS: Left HEIGHT: 6-6 WEIGHT: 185

RESIDENCE: Valparaiso, IN

ACQUIRED: Mariners 7th round selection (123th overall) in the 2017 MLB First-Year Player draft; signed by Mariners scout Ben Collman.

Max Allen Roberts...graduated from Valparaiso (IN) High School in 2016...spent one season at Wabash Valley (IL) College (2017)...2017: Began professional career with the AZL Mariners...2018: Spent season with Short-A Everett.

PLAYING RECORD

YEAR	CLUB	LG	W-L	ERA	G	GS	CG	SH0	SV	IP	Н	R	ER	HR	HB	BB	S0	WP	BK
2017	Mariners	AZL	1-1	5.18	10	7	0	0	0	24.1	32	17	14	2	2	9	18	5	0
2018	Everett	NWST	1-3	4.25	10	9	0	0	0	42.1	43	20	20	4	3	17	47	5	0

Н	OME RUNS FF	ROM BOTH SIDES	OF PLATE
Player	Date	HR #1	HR #2
Larry Milbourne	7/15/78 vs. CLE	LH vs. Mike Paxton	RH vs. Don Hood
Donnie Scott	4/29/85 vs. MIL	LH vs. Rollie Fingers	RH vs. Ray Searage
David Segui	4/1/98 vs. CLE	LH vs. Jaret Wright	RH vs. Paul Assenmacher
Justin Smoak	9/25/12 at LAA	LH vs. Zack Greinke	RH vs. Scott Downs

RODRIGUEZ. Julio

AGE: 18, turns 19 on December 29 BORN: 12-29-00 in Loma De Cabrera, DR **BATS:** Right **THROWS:** Right **HEIGHT:** 6-3 **WEIGHT: 180**

RESIDENCE: Loma De Cabrera, DR

ACQUIRED: Signed as a non-drafted minor league free agent on July 2, 2017; signed by Mariners scout Kevlin Dominguez, Eddy Toledo and Tim Kissner.

Julio Yamel Rodriguez...2018: Began professional career with the DSL Mariners... among DSL leaders, ranked T1st in triples (9), 5th in total bases (115), 7th in slugging percentage (.525) and 9th in OPS (.929)...represented the DSL Mariners on the AL All-Star squad in the Dominican All-Star game (0x2)...named to the DSL Postseason All-Star team.

PLAYING RECORD

YEAR CLUB G AB R н TB 2B 3B HR RBI SH HB BB SB-CS SLG 2018 Mariners DSL 59 219 50 69 115 13 9 5 36 0 10-0 .525

RODRIGUEZ. Nick

INF

OF

AGE: 22, turns 23 on June 28 BORN: 6-28-96 in San Fernando, CA

BATS: Right

THROWS: Right **HEIGHT: 6-2** WEIGHT: 170

RESIDENCE: Frisco, TX

ACQUIRED: Mariners 22nd round selection (658th overall) in the 2018 MLB First-Year Player draft; signed by Mariners scout Ryan Holmes.

Nicholas Salvador Rodriguez...graduated from John F. Kennedy (CA) High School in 2014...spent 4 seasons at UNLV, 2015-18...2018: Spent season with Short-A Everett.

PLAYING RECORD

H TB 2B 3B HR RBI SH SF HB BB SO G AB R 57 195 81 10 24 Everett 34 50 0 0 12

ROSA, Joseph

AGE: 21, turns 22 on March 6 BORN: 3-6-97 in Manhattan, NY

BATS: Switch **THROWS:** Right **HEIGHT:** 5-10 **WEIGHT: 165**

RESIDENCE: Santiago de los Cavalleros, Dominican Republic

ACQUIRED: Signed as a non-drafted free-agent on July 2, 2014; signed by Mariners scouts Eddy Toledo and Scott Hunter.

Joseph Frances Rosa...2015: Began professional career with the DSL Mariners-1... among Dominican Summer League leaders finished 2nd in runs scored (63), T8th in hits (84) and triples (7)...2016: Appeared in 43 games with Rookie AZL Mariners...also appeared in 4 games with High-A Bakersfield, June 1-11...ranked among the Arizona League leaders in triples (T4th, 5), average (T8th, .305) and slugging percentage (9th, .455)...2017: Spent the majority of the season with Short-A Everett, but also appeared with Double-A Arkansas (4/13-17), Triple-A Tacoma (4/27-5/2) and A Clinton (8/7-12)...finished tied for the league lead with 26 extra-base hits, while also ranking T2nd in doubles (16)...named Northwest League All-Star team (0x3, R, BB)...2018: Appeared in 114 games with A Clinton.

PLAYING RECORD

YEAR	CLUB	LG	AVG.	G	AB	R	Н	TB	2B	3B	HR	RBI	SH	SF	HB	BB	S0	SB-CS	SLG	OBP	Е
2015	Mariners-1	DSL	.310	69	271	63	84	108	10	7	0	20	4	2	8	29	36	21-9	.399	.390	17
2016	Mariners	AZL	.305	43	154	17	47	70	7	5	2	23	1	4	1	9	26	12-7	.455	.345	11
	Bakersfield	CAL	.308	4	13	2	4	4	0	0	0	1	0	0	1	0	5	0-1	.308	.357	0
2017	Clinton	MID	.214	4	14	3	3	3	0	0	0	0	0	0	0	4	1	3-1	.214	.389	2
	Everett	NWST	.296	44	179	32	53	95	16	4	6	28	0	1	1	22	46	4-5	.531	.374	15
	Arkansas	TEX	.286	2	7	0	2	2	0	0	0	0	0	0	0	1	2	0-0	.286	.375	1
	Tacoma	PCL	.071	4	14	0	1	2	1	0	0	0	0	0	0	0	0	0-0	.143	.071	0
2018	Clinton	MID	.217	114	428	61	93	122	7	2	6	22	2	2	5	46	117	20-17	.285	.299	17

ROSARIO. Ronald

OF

AGE: 22 **BATS:** Left BORN: 2-8-97 in Sabana Grande de Palenque, DR THROWS: Left

HEIGHT: 6-2

RESIDENCE: Juan Baron, DR

ACQUIRED: Signed as a non-drafted free agent on July 2, 2013; signed by Mariners scout Tim Kissner and Eddy Toledo.

Ronald Rosario...2014: Began professional career with the Mariners in the Dominican Summer League, appearing in 29 games...2015; Spent season with the Mariners-2...2016; Appeared in 52 games with the Rookie DSL Mariners...2017: Split season between the AZL Mariners (6/23-7/14) and Short-A Everett (7/15-end of the season)...2018: Spent majority of the season with the AZL Mariners, but also appeared with Short-A Everett (6/15-7/5).

PLAYING RECORD

YEAR	CLUB	LG	AVG.	G	AB	R	Н	TB	2B	3B	HR	RBI	SH	SF	HB	BB	S0	SB-CS	SLG	OBP	Ε
2014	Mariners	DSL	.198	29	96	12	19	22	1	1	0	9	1	1	0	12	39	4-1	.229	.284	1
2015	Mariners-2	DSL	.208	53	168	13	35	45	8	1	0	16	0	0	1	16	34	2-8	.268	.281	3
2016	Mariners	DSL	.292	52	171	29	50	74	13	4	1	31	4	2	0	13	33	6-4	.433	.335	0
2017	Mariners	AZL	.232	13	56	5	13	22	6	0	1	8	0	0	0	2	19	0-1	.393	.259	1
	Everett	NWST	.294	40	126	22	37	65	6	2	6	17	0	0	1	11	40	1-0	.516	.355	5
2018	Everett	NWST	.079	13	38	2	3	4	1	0	0	1	0	0	0	1	17	0-0	.105	.103	0
	Mariners	AZL	.169	27	89	7	15	21	1	1	1	8	0	0	0	7	39	1-1	.236	.229	5

SALTER, JT RHP

AGE: 22, turns 23 on June 10 BORN: 6-10-96 in Bay Minette, AL

BATS: Right THROWS: Right HEIGHT: 6-8 WEIGHT: 295

RESIDENCE: Bay Minette, AL

ACQUIRED: Mariners 20th round selection (598th overall) in the 2018 MLB First-Year

Player draft; signed by Mariners scout Dan Holcomb.

James Travis Salter...graduated from Baldwin County High School...spent 2018 season at the University of West Alabama, after transferring from Itawamba (MS) Community College (2016-17)...2018: Began his professional career with Rookie AZL Mariners, but also appeared in games with High-A Modesto (July 18-25) and Short-A Everett (July 28-Sept. 2).

PLAYING RECORD

YEAR	CLUB	LG	W-L	ERA	G	GS	CG	SH0	SV	IP	Н	R	ER	HR	HB	BB	S0	WP	BK
2018	Mariners	AZL	1-1	1.13	6	0	0	0	3	8.0	1	1	1	0	0	9	10	0	0
2018	Everett	NWST	0-1	5.19	9	0	0	0	1	8.2	11	5	5	0	0	8	14	2	0
2018	Modesto	CAL	0-0	0.00	3	0	0	0	0	4.0	0	0	0	0	0	1	4	0	0

SANDERS, Matt INF

AGE: 22, turns 23 on June 7 BORN: 6-7-96 in Madison, AL

BATS: Right THROWS: Right HEIGHT: 5-8 WEIGHT: 175

RESIDENCE: Madison, AL

ACQUIRED: Mariners 10th round selection (298th overall) in the 2018 MLB First-Year Player draft; signed by Mariners scout Dan Holcomb.

Matthew Scott Sanders...graduated from Bob Jones (AL) HS in 2014...spent 4 seasons at Troy (AL) University, 2015-18...2018: Split first professional season between Short-A Everett (6/15-7/15, 8/5-18, 8/29-9/2), Double-A Arkansas (7/16-8/1) and A Clinton (8/21-26).

PLAYING RECORD

YEAR	CLUB	LG	AVG.	G	AB	R	Н	TB	2B	3B	HR	RBI	SH	SF	HB	BB	S0	SB-CS	SLG	OBP	Е
2018	Everett	NWST	.216	34	111	10	24	31	7	0	0	14	0	3	0	10	19	1-3	.279	.274	2
	Arkansas	TEX	.172	9	29	3	5	7	2	0	0	1	0	0	0	1	6	0-0	.241	.200	2
	Clinton	MID	.259	6	27	4	7	16	0	0	3	4	0	0	0	1	2	1-0	.593	.286	0

SANDOVAL, Ariel

OF

AGE: 23, turns 24 on November 6
BATS: Right
BORN: 11-6-95 in Sabana Grande de Boya, DR
THROWS: Right
HEIGHT: 6-2
WEIGHT: 180

RESIDENCE: Sabana Grande de Boya, DR

ACQUIRED: Acquired by Seattle in an outright trade from the Los Angeles Dodgers on March 24, 2018.

Ariel Sandoval...2013: Began professional career with the DSL Dodgers...2014: Appeared in 46 games with the AZL Dodgers...2015: Spent second season with the AZL Dodgers...2016: Split season between A Great Lakes and High-A Rancho Cucamonga... combined to drive in a career-high 64 RBI in 129 games...2017: Spent season with High-A Rancho Cucamonga...on the 7-day disabled list twice: May 16-23 and June 3-July 7 with a left quadriceps strain...2018: Appeared in 129 games with A Clinton...among Midwest Lg. leaders ranked 2nd in games (129), (472), T5th in home runs (18) and T7th in runs (78).

PLAYING RECORD

YEAR	CLUB	LG	AVG.	G	AB	R	Н	TB	2B	3B	HR	RBI	SH	SF	HB	BB	S0	SB-CS	SLG	OBP	_E
2013	Dodgers	DSL	.255	63	243	26	62	73	7	2	0	16	4	2	1	15	39	19-12	.300	.299	4
2014	Dodgers	AZL	.221	46	140	18	31	46	7	1	2	16	3	0	0	7	29	6-0	.329	.259	4
2015	Dodgers	AZL	.325	50	200	30	65	104	11	2	8	33	1	1	1	3	49	10-4	.520	.337	2
2016	Great Lake	esMID	.244	79	287	39	70	129	20	3	11	43	0	3	4	15	77	9-8	.449	.288	5
	R. Cucamo	onga CAL	229	50	188	23	43	65	9	2	3	21	1	2	4	11	59	5-1	.346	.283	4
2017	R. Cucamo	onga CAL	214	61	192	27	41	72	7	0	8	22	0	0	1	17	75	4-3	.375	.281	2
2018	Clinton	MID	.242	129	472	78	114	193	19	3	18	56	0	3	3	47	173	14-7	.409	.312	3

OF

SANTA, Kevin INF

AGE: 23, turns 24 on March 9 BORN: 3-9-95 in Caguas, Puerto Rico

BATS: Left THROWS: Right HEIGHT: 5-10 WEIGHT: 185

RESIDENCE: Yabucoa, Puerto Rico

ACQUIRED: Mariners 19th round selection (573rd overall) in the 2017 MLB First-Year Player draft; signed by Mariners scout Rob Mummau.

Kevin Giovanni Santa...graduated from Puerto Rico Baseball Academy in 2013... spent 2 seasons at Chipola (FL) College, 2014-15...graduated from University of Tampa Bay in 2017...2017: Spent the majority of the season with Rookie AZL Mariners, but also appeared in games with High-A Modesto (6/29-7/19 & 7/22-8/8) and Triple-A Tacoma (8/24-27)...2018: Appeared in 98 games with High-A Modesto.

PLAYING RECORD

YEAR (CLUB	LG	AVG.	G	AB	R	Н	TB	2B	3B	HR	RBI	SH	SF	HB	BB	S0	SB-CS	SLG	0BP	Е
2017 I	Mariners	AZL	.394	19	66	20	26	36	2	1	2	12	1	2	3	10	9	8-2	.545	.481	1
	Modesto	CAL	.244	15	45	5	11	14	0	0	1	5	0	0	1	4	4	1-3	.311	.320	1
1	Tacoma	PCL	.286	2	7	1	2	3	1	0	0	0	0	0	0	1	2	0-0	.429	.375	0
2018	Modesto	CAL	.287	98	348	57	100	127	13	4	2	32	4	1	6	25	38	11-6	.365	.345	16

YEAR	CLUB	LG	W-L	ERA	G	GS	CG	SH0	SV	IP	Н	R	ER	HR	HB	BB	S0	WP	BK
2018	Modesto	CAL	0-0	0.00	1	0	0	0	0	0.1	0	0	0	0	0	0	0	0	0

SANTOS, Daniel

AGE: 20

BORN: 1-25-99 in Broward County, FL

BATS: Right THROWS: Right HEIGHT: 6-2 WEIGHT: 185

RESIDENCE: Villa Duarte, DR

ACQUIRED: Signed as a non-drafted free agent on July 2, 2015; signed by Mariners scouts Eddy Toledo and Scott Hunter.

Daniel Santos...2016: Began professional career with the Mariners in the Dominican Summer League...2017: Appeared in 44 games with the DSL Mariners...2018: Completed his 3rd season with the DSL Mariners...recorded a season-high 15-game hitting streak, June 20-July 18 (.345/20x58, 10 R, 3B, 3 HR, 18 RBI, 4 BB).

PLAYING RECORD

YEAR	CLUB	LG	AVG.	G	AB	R	Н	TB	2B	3B	HR	RBI	SH	SF	HB	BB	S0	SB-CS	SLG	OBP	Е
2016	Mariners	DSL	.167	27	78	9	13	14	1	0	0	7	0	0	1	12	20	3-0	.179	.286	4
2017	Mariners	DSL	.207	44	140	18	29	42	8	1	1	14	1	3	11	16	31	2-2	.300	.329	7
2018	Mariners	DSL	.293	53	191	31	56	86	11	2	5	42	0	3	5	21	44	3-2	.450	.373	18

SCOTT, Tayler

Bio can be found in the invited players section of the media guide.

SCOTT, Zach INF

AGE: 23, turns 24 on April 27 BORN: 4-27-95 in Scottsdale, AZ

BATS: Left THROWS: Right HEIGHT: 6-0 WEIGHT: 185

RESIDENCE: Scottsdale. AZ

ACQUIRED: Mariners 32nd round selection (958th overall) in the 2018 MLB First-Year Player draft; signed by Mariners scout Rob Mummau.

Zachary Scott...graduated from Scottsdale Christian Academy (AZ) in 2013...spent 2 seasons at St. Leo (FL) University, 2017-18, after previously playing at the College of Southern Nevada (2014) and Colorado Christian University (2015)...father Dick Scott served as Director of Player Development for the Miami Marlins in the 2018 MLB season...2018: Appeared in 2 games with High-A Modesto to open the season, before spending the remainder of the season with A Clinton.

PLAYING RECORD

YEAR	CLUB	LG	AVG.	G	AB	R	Н	TB	2B	3B	HR	RBI	SH	SF	НВ	BB	S0	SB-CS	SLG	OBP	Е
2018	Modesto	CAL	.167	2	6	0	1	1	0	0	0	0	0	0	0	0	3	0-0	.167	.167	1
	Clinton	MID	.225	52	151	19	34	39	5	0	0	7	2	1	1	21	51	1-1	.258	.322	8

5-HIT MARINERS

There have been 46 different occasions in club history that a player has logged a 5-hit game...**Dee Gordon** was the last Mariners player to join the 5-hit club on May 1, 2018 vs. Oakland...the club record is 6 hits by Raul Ibañez on Sept. 22, 2004 at Anaheim.

SHEAFFER, David

BORN: 5-9-95 in Winston-Salem, NC

AGE: 24, turns 25 on May 9 **BATS:** Right

RESIDENCE: Mount Airy, NC

THROWS: Right **HEIGHT:** 6-2 **WEIGHT: 170**

ACQUIRED: Signed by Seattle as a non-drafted free agent on May 10, 2018; signed by Mariners scout Ty Holub.

David Andrew Sheaffer...graduated from North Surry (NC) High School in 2013... graduated from The Master's College in 2017...spent the 2018 playing for the University of North Carolina, Wilmington...his father, Danny, played for Boston, Colorado, St. Louis and Minnesota over the course of 8 ML seasons...2018: Spent season with the AZL Mariners.

PLAYING RECORD

YEAR	CLUB	LG	AVG.	G	AB	R	Н	TB	2B	3B	HR	RBI	SH	SF	HB	BB	S0	SB-CS	SLG	0BP	Е
2018	Mariners	AZL	.201	37	134	19	27	48	5	2	4	17	0	2	1	10	29	3-0	.358	.259	3

SILVA, Rainis

BORN: 3-20-96 in Barquisimeto, VZ

WEIGHT: 170

AGE: 23 **BATS:** Right

THROWS: Right **HEIGHT: 6-2**

RESIDENCE: Barquisimeto, VZ

ACQUIRED: Acquired by Seattle from the Minnesota Twins in exchange of case considerations on March 23, 2018.

Rainis Antonio Silva...signed by Minnesota as an international free agent on July 9, 2012...2013: Began professional career with the DSL Twins...2014: Appeared in 41 games with the GCL Twins...2015: Began the season with Single-A Cedar Rapids...transferred to Elizabethton May 26...placed on disabled list July 28 with a fractured finger; reinstated August 18...2016: Spent entire season with Single-A Cedar Rapids...2017: Appeared in 30 games with Short-A Elizabethton in the Appalachian League...2018: Split season between Double-A Arkansas, Short-A Everett and A Clinton.

PLAYING RECORD

YEAR	CLUB	LG	AVG.	G	AB	R	Н	TB	2B	3B	HR	RBI	SH	SF	HB	BB	S0	SB-CS	SLG	OBP	Е
2013	Twins	DSL	.223	45	148	15	33	37	4	0	0	15	1	3	2	13	33	1-1	.250	.289	9
2014	Twins	GCL	.270	41	152	11	41	52	9	1	0	20	0	2	0	6	25	0-0	.342	.294	4
2015	Cedar Rapi	ids MID	.227	11	44	4	10	13	3	0	0	2	0	0	0	3	9	0-0	.295	.277	0
	Elizabethto	n APPY	.230	32	113	14	26	37	5	0	2	10	0	1	2	11	33	0-0	.327	.307	1
2016	Cedar Rap	ids MID	.230	37	126	20	29	32	3	0	0	12	0	0	1	11	32	0-0	.254	.297	2
2017	Elizabethto	n APPY	.356	30	101	16	36	45	4	1	1	7	2	2	1	17	8	1-0	.446	.446	1
2018	Arkansas	TEX	.667	3	3	1	2	2	0	0	0	0	0	0	0	0	0	0-0	.667	.667	0
	Everett	NWST	.286	2	7	1	2	4	2	0	0	0	0	0	0	0	0	0-0	.571	.286	0
	Clinton	MID	.202	34	104	7	21	30	6	0	1	13	2	1	1	7	23	1-0	.288	.257	2

SLATER, Johnny

OF

AGE: 23, turns 24 on August 9

BORN: 8-9-95 in Detroit, MI

BATS: Left

HEIGHT: 6-1 **WEIGHT: 190 THROWS:** Left

RESIDENCE: Southfield, MI

ACQUIRED: Mariners 28th round selection (843rd overall) in the 2017 MLB First-Year Player draft; signed by Mariners scout Ross Vecchio.

Johnny Lee Slater...graduated from Southfield Lathrup (MI) High School in 2013... graduated from the University of Michigan in 2017...2017: Spent season with A Clinton...2018: On the disabled list for the entire season with a left Achilles Tendon injury.

PLAYING RECORD

YEAR	CLUB	LG	AVG.	G	AB	R	Н	TB	2B	3B	HR	RBI	SH	SF	HB	BB	S0	SB-CS	SLG	OBP	E
2017	Everett	NWST	.357	3	14	5	5	14	0	0	3	5	0	0	0	1	6	1-0	1.000	.400	0
	Clinton	MID	.215	52	177	17	38	56	6	3	2	9	3	1	2	18	54	5-4	.316	.293	0
2018								II.	J.IIIRF	n – n	ID NC	T PI A	٧								

SPARNGER, Grant

I HP

AGE: 23 BORN: 1-3-96 in Bettendorf, IA

BATS: Left THROWS: Left **HEIGHT: 6-2** WEIGHT: 210

RESIDENCE: Omaha, NE

ACQUIRED: Signed by Seattle as a non-drafted free agent on July 10, 2018; signed by Mariners scout Ben Collman.

Grant Spranger...graduated from Bettendorf (IA) High School in 2014...graduated from Southeastern Community College in 2016...spent two seasons at Creighton University, 2017-18...2018: Split first professional season between Rookie AZL Mariners (7/16-8/5) and Short-A Everett (8/14-9/3).

PLAYING RECORD

YEAR	CLUB	LG	W-L	ERA	G	GS	CG	SH0	SV	IP	Н	R	ER	HR	HB	BB	S0	WP	BK	
2018	Mariners	AZL	0-1	12.00	6	0	0	0	1	6.0	11	8	8	2	0	2	10	1	0	
	Everett	NWST	0-1	2.00	6	0	0	0	0	9.0	6	5	2	1	1	5	14	0	0	

STAAB, Cody OF

AGE: 22, turns 23 on July 3 BORN: 7-3-96 in College Station, TX

BATS: Left THROWS: Left HEIGHT: 6-1 WEIGHT: 170

RESIDENCE: College Station, TX

ACQUIRED: Mariners 30th round selection (898th overall) in the 2018 MLB First-Year Player draft; signed by Mariners scout Austin Wates.

Cody Thomas Staab...graduated from College Station (TX) High School in 2015...spent three seasons at Rice (TX) University, 2016-18...drafted by the White Sox in the 38th round of the 2015 MLB Draft but did not sign...2018: Began professional career the AZL Mariners.

PLAYING RECORD

 YEAR
 CLUB
 LG
 AVG.
 G
 AB
 R
 H
 TB
 2B
 3B
 HR
 RB
 SH
 SF
 HB
 BB
 SO
 SB-CS
 SLG
 OBP

 2018
 Mariners
 AZL
 .063
 16
 32
 8
 2
 3
 1
 0
 0
 1
 0
 0
 9
 14
 1-0
 .094
 .268
 3

SUAREZ, Michael

LHP

AGE: 23, turns 24 on March 21 BORN: 3-21-95 in San Felipe, VZ

BATS: Left THROWS: Left HEIGHT: 6-2 WEIGHT: 180

RESIDENCE: Urachiche, VZ

ACQUIRED: Signed as a non-drafted free agent on April 26, 2013; signed by Mariners scouts Emilio Carrasquel and Ubaldo Heredia.

Michael Enrique Suarez...2013: Began pro career with the VSL Mariners...2014: Appeared in 13 games (9 GS) with the VSL Mariners...finished 2nd in the league in strikeouts and opponents batting average, T2nd in wins and 6th in ERA...2015: Spent season with the DSL Mariners-1...struck out a season-high 10 batters on July 16 vs. DSL Dodgers (6.0,4,0,0,0,10)...2016: Split season between Rookie DSL Mariners (6/4-7/22) and Rookie AZL Mariners (7/23-8/25)...2017: Spent the majority of the season with Short-A Everett, but also appeared in 2 games with the Rookie AZL Mariners...among Northwest League leaders, ranked T1st in wins (7) and T9th in strikeouts (57)...2018: Appeared in only 3 games with the AZL Mariners after spending the season on the 60-day disabled list with a left rotator cuff strain.

PLAYING RECORD

YEAR	CLUB	LG	W-L	ERA	G	GS	CG	SH0	SV	IP	Н	R	ER	HR	HB	BB	S0	WP	BK
2013	Mariners	VSL	0-0	5.02	15	3	0	0	0	28.2	36	17	16	0	1	10	23	5	0
2014	Mariners	VSL	6-0	1.72	13	9	0	0	0	57.2	41	18	11	- 1	1	16	60	10	3
2015	Mariners-1	DSL	4-6	4.50	16	9	0	0	3	60.0	71	39	30	0	2	16	76	14	3
2016	Mariners	DSL	1-2	2.15	8	8	0	0	0	46.0	36	11	11	- 1	3	7	50	5	0
	Mariners	AZL	4-0	3.22	7	5	0	0	1	36.1	42	17	13	2	0	9	35	1	0
2017	Mariners	AZL	0-0	1.42	2	0	0	0	1	6.1	4	2	1	0	0	4	8	1	0
	Everett	NWST	7-2	4.87	13	5	0	0	0	57.1	68	33	31	4	3	19	57	6	2
2018	Mariners	AZL	0-0	6.00	3	1	0	0	0	3.0	5	3	2	- 1	0	0	3	0	0

SUELLENTROP. Tyler

RHP

AGE: 22 BORN: 1-22-97 in Plantation FL

BATS: Right THROWS: Right HEIGHT: 6-3 WEIGHT: 217

RESIDENCE: Plantation, FL

ACQUIRED: Mariners 14th round selection (418th overall) in the 2018 MLB First-Year Player draft; signed by Mariners scout Dan Rovetto.

Tyler Suellentrop...graduated from St. Thomas Aquinas (FL) High School in 2016...was a 2016 Florida Region Honorable Mention All-American in his senior year...spent 2 seasons at Indian River State College (FL), 2017-18...2018: Began professional career with the Mariners in the Arizona League, appearing in 14 games in relief.

PLAYING RECORD

YEAR	CLUB	LG	W-L	ERA	G	GS	CG	SH0	SV	IP	Н	R	ER	HR	HB	BB	S0	WP	BK
2018	Mariners	AZL	0-1	4.97	14	0	0	0	1	12.2	17	11	7	1	0	13	12	3	0

SUZUKI, Ichiro

OF

Bio can be found in the invited players section of the media guide.

MINOR LEAGUES

SWEET, Devin RHF

AGE: 22, turns 23 on September 6 BORN: 9-6-96 in Greensboro, NC

BATS: Right THROWS: Right HEIGHT: 5-11 WEIGHT: 185

RESIDENCE: Greensboro, NC

ACQUIRED: Signed by Seattle as a non-drafted free agent on July 13, 2018; signed by Mariners scout Ty Holub.

Devin Sweet...graduated from S.E. Guilford (NC) High School in 2014...graduated from North Carolina Central University in 2018...2018: Appeared in 15 games in relief combined between the AZL Mariners (7/13-8/13), A Clinton (8/15) and Short-A Everett (8/18-9/2).

PLAYING RECORD

YEAR	CLUB	LG	W-L	ERA	G	GS	CG	SH0	SV	IP	Н	R	ER	HR	HB	BB	S0	WP	BK
2018	Mariners	AZL	1-1	4.32	7	0	0	0	2	8.1	6	4	4	0	2	4	12	1	0
	Clinton	MID	0-0	9.00	2	0	0	0	0	3.0	5	3	3	1	0	0	1	1	0
	Everett	NWST	1-0	3.38	6	0	0	0	0	8.0	10	5	3	0	0	2	11	0	0

TATIZ, Yeury RHP

AGE: 18, turns 19 on November 22 BORN: 11-22-00 in Montecristi, DR

BATS: Right THROWS: Right HEIGHT: 6-2 WEIGHT: 175

RESIDENCE: Montecristi, DR

ACQUIRED: Signed as a non-drafted minor league free agent on July 2, 2017; signed by Mariners scouts Francisco Rosario, Eddy Toledo and Tim Kissner.

Yeury Miguel Tatiz...2018: Began first professional season with the DSL Mariners.

PLAYING RECORD

YEAR	CLUB	LG	W-L	ERA	G	GS	CG	SH0	SV	IP	Н	R	ER	HR	НВ	BB	S0	WP	BK
2018	Mariners	DSL	0-3	5.92	12	9	0	0	0	38.0	38	30	25	4	8	20	26	7	0

TAYLOR, Logan INF

AGE: 25, turns 26 on September 23 BORN: 9-22-93 in Houston, TX

BATS: Right THROWS: Right HEIGHT: 6-1 WEIGHT: 200

RESIDENCE: Deer Park, TX

ACQUIRED: Selected by the Mariners in the 12th round in the 2015 MLB First-Year Player Draft; signed by Mariners scout Ben Collman.

Logan Wayne Taylor...graduated from Deer Park (TX) High School in 2012...played three season at Texas A&M University, 2013-15...2015: Began professional career with Short-A Everett...named to the Northwest League All-Star team (0x4, BB)...2016: Spent season with A Clinton...named to the Midwest League All-Star team (1x2)...2017: Spent majority of the season with High-A Modesto (4/6-9/1), but also appeared in games with Triple-A Tacoma (9/2-4)...named to the California League All-Star team (1x3, BB)...on the DL with a right oblique muscle strain, June 27-Aug. 9...2018: Split season between High-A Modesto, Double-A Arkansas and Triple-A Tacoma.

PLAYING RECORD

YEAR	CLUB	LG	AVG.	G	AB	R	Н	TB	2B	3B	HR	RBI	SH	SF	HB	BB	S0	SB-CS	SLG	OBP	Е
2015	Everett	NWST	.267	60	217	33	58	85	11	2	4	42	3	4	7	23	52	10-2	.392	.351	-8
2016	Clinton	MID	.268	118	406	59	109	166	23	2	10	75	8	5	8	60	118	5-8	.409	.367	17
2017	Modesto	CAL	.241	82	316	37	76	132	26	3	8	59	1	8	9	24	107	4-4	.418	.305	9
	Tacoma	PCL	.182	3	11	1	2	5	0	0	1	3	0	0	0	0	2	0-1	.455	.182	0
	Mariners	AZL	.286	3	7	1	2	2	0	0	0	0	0	0	0	2	1	0-0	.286	.444	0
2018	Modesto	CAL	.291	35	127	18	37	57	9	1	3	22	0	1	1	22	44	4-1	.449	.397	1
	Arkansas	TEX	.270	66	226	24	61	93	9	1	7	31	0	3	1	20	67	0-0	.412	.328	13
	Tacoma	PCL	.500	2	4	2	2	2	0	0	0	0	0	0	1	0	2	0-0	.500	.600	0

TENUTA, Matt LHP

Bio can be found in the invited players section of the media guide.

THOMPSON-WILLIAMS. Dom OF

Bio can be found in the invited players section of the media guide.

THURMAN. Nick AGE: 25, turns 26 on September 9 BORN: 9-9-93 in Springfield, MI

WEIGHT: 215 THROWS: Right **HEIGHT:** 6-2

RESIDENCE: Madisonville. LA

BATS: Left

ACQUIRED: Signed as a minor league free agent on June 17, 2016; signed by Mariners scout Taylor Terrasas.

Nickolas Lyn Thurman...graduated from Belle Chasse (LA) High School in 2012... graduated from the University of Louisiana, Lafayette in 2016...2016: Spent first professional season with Short-A Everet...2017: Appeared in 91 games with A Clinton...2018: Split season between A Clinton (4/4-6/20) and High-A Modesto (6/20-end of season).

PLAYING RECORD

YEAR	CLUB	LG	AVG.	G	AB	R	Н	TB	2B	3B	HR	RBI	SH	SF	HB	BB	S0	SB-CS	SLG	OBP	E
2016	Everett	NWST	.267	44	146	21	39	56	9	1	2	18	2	1	3	18	40	3-0	.384	.355	0
2017	Clinton	MID	.235	91	310	35	73	101	11	1	5	27	1	0	4	27	98	4-0	.326	.305	10
2018	Clinton	MID	.208	36	120	7	25	33	6	1	0	13	1	2	3	10	48	0-0	.275	.281	4
	Modesto	CAL	.205	39	122	8	25	33	5	0	- 1	11	0	1	1	10	44	0-1	.270	.269	5

TORRES, Andres

AGE: 23, turns 24 on October 31 BORN: 10-31-95, in Departamento Libertador, VZ **WEIGHT: 175 BATS:** Right THROWS: Right **HEIGHT:** 6-2

RESIDENCE: Guatire, Miranda, Venezuela

ACQUIRED: Signed as a non-drafted free-agent on April 25, 2014; signed by Mariners scouts Emilio Carrasquel and Ubaldo Heredia.

Andres Elias Torres...2014: Began professional career with the Mariners in the Venezuelan Summer League...2015: Made 12 relief appearances with the AZL Mariners in the Arizona League...2016: Made 14 starts with the Rookie DSL Mariners...ranked among DSL leaders in wins (1st, 10), innings pitched (4th, 78.1), games started (T4th, 14), ERA (5th, 1.26) and WHIP (T6th, 0.86)...2017: Spent season with Short-A Everett...among Northwest League leaders, ranked 1st in starts (15), T1st in wins (7), 2nd in innings pitched (74.0), 5th in ERA (3.65), T6th in strikeouts (64), T8th in WHIP (1.41) and 9th in opponent average... named to the Northwest League All-Star team (1.0,0,0,0,0,1)...2018: Missed the entire season after being on the disabled list with a right elbow sprain.

PLAYING RECORD

YEAR	CLUB	LG	W-L	ERA	G	GS	CG	SH0	SV	IP	Н	R	ER	HR	НВ	BB	S0	WP	BK
2014	Mariners	VSL	3-1	1.39	10	6	0	0	0	45.1	30	11	7	0	3	8	42	8	0
2015	Mariners	AZL	1-2	5.40	12	0	0	0	0	16.2	19	14	10	2	2	6	16	2	1
2016	Mariners	DSL	10-3	1.26	14	14	0	0	0	78.1	53	17	11	2	8	14	55	7	1
2017	Everett	NWST	7-2	3.65	15	15	0	0	0	74.0	82	36	30	6	9	22	64	2	5
2018						II.	J. II IRE	n – n	דחות מ	PITCH									

TOWNSEND. Blake

LHP

AGE: 17, turns 18 on April 5 BORN: 4-5-01 in Traralgon, Australia

BATS: Left THROWS: Left **HEIGHT:** 6-4 **WEIGHT: 220**

RESIDENCE: Traralgon, Australia

ACQUIRED: Signed by Seattle as a non-drafted free agent on May 4, 2018; signed by Mariners scout Tim Ballard and Tristan Loetzsch.

Blake Andrew Townsend...part of the Australian National Team at the U-15 Baseball World Cup in Iwaki, Japan in 2016...in April, 2018, toured Arizona with the Australian U-18 National Team and pitched against Major League extended Spring Training teams...2018: Spent season on the AZL Mariners roster, but did not pitch.

TREJO, Cesar

OF

AGE: 21, turns 22 on May 15 BORN: 5-15-97 in Caracas, Venezuela

BATS: Right THROWS: Right **HEIGHT:** 6-2 **WEIGHT: 200**

RESIDENCE: Greensboro, NC

ACQUIRED: Mariners 17th round selection (508th overall) in the 2018 MLB First-Year Player draft; signed by Mariners scout Ty Holub.

Cesar Onofre Treio...graduated from Ragsdale (NC) High School in 2015...spent 3 seasons at University of North Carolina Greensboro, 2016-18...was named 2nd-Team All-SoCon for his junior season in 2018...2018: Spent season with the AZL Mariners.

PLAYING RECORD

YEAR	CLUB	LG	AVG.	G	AB	R	Н	TB	2B	3B	HR	RBI	SH	SF	HB	BB	S0	SB-CS	SLG	OBP	Е
2018	Mariners	AZL	.375	2	8	2	3	5	2	0	0	1	0	0	0	0	0	1-0	.625	.375	0

VELOZ, Luis OF

AGE: 19, turns 20 on December 15 BORN: 12-15-99 in Santo Domingo Centro, DR BATS: Right HEIGHT: 6-4 WEIGHT: 180

RESIDENCE: Santo Domingo, DR

ınto Domingo, DR

ACQUIRED: Signed as a minor league free agent on July 10, 2016; signed by Mariners scouts Emilio De Los Santos, Eddy Toledo and Scott Hunter.

Luis Felipe Veloz...2017: Began professional career with the DSL Mariners...2018: Completed his 2nd season with the Mariners in the Dominican Summer League.

PLAYING RECORD

YEAR	CLUB	LG	AVG.	G	AB	R	Н	TB	2B	3B	HR	RBI	SH	SF	HB	BB	S0	SB-CS	SLG	OBP	Е
2017	Mariners	DSL	.180	60	189	21	34	35	1	0	0	11	3	0	1	21	43	1-4	.185	.265	4
2018	Mariners	DSL	.262	51	195	32	51	80	14	3	3	23	2	3	0	16	41	2-3	.410	.313	0

WADE, Jamal RHP

AGE: 23 BORN: 2-8-96 in Baltimore, MD

BATS: Right THROWS: Right HEIGHT: 6-0 WEIGHT: 205

RESIDENCE: Owings Mills, MD

ACQUIRED: Mariners 17th round selection (513th overall) in the 2017 MLB First-Year Player draft; signed by Mariners scout Mike Moriarty.

Jamal Wade...graduated from St. Paul's (MD) High School in 2014...spent 3 seasons at the University of Maryland...transitioned to pitcher his junior year...2017: Began professional career with Rookie AZL Mariners...2018: Spent season with Short-A Everett.

PLAYING RECORD

YEAR	CLUB	LG	W-L	ERA	G	GS	CG	SH0	SV	IP	Н	R	ER	HR	HB	BB	S0	WP	BK
2017	Mariners	AZL	0-1	1.83	13	0	0	0	2	19.2	11	4	4	0	1	7	27	5	0
2018	Everett	NWST	1-2	4.15	20	0	0	0	1	30.1	27	17	14	5	3	17	37	4	0

WALKER, Matt RHP

AGE: 24, turns 25 on September 28 BORN: 9-28-94 in Aledo, TX

BATS: Right THROWS: Right HEIGHT: 6-6 WEIGHT: 205

RESIDENCE: Fort Worth, TX

ACQUIRED: Mariners 36th round selection in the 2015 MLB First-Year Player draft; signed by Mariners scout John Wiedenbauer.

Matt Walker...graduated Aledo (TX) High School in 2014...played 2015 season at Weatherford (TX) College...named NTJACAC Pitcher of the Year...2015: Began professional career with AZL Mariners...2016: Spent season with A Clinton...among Midwest League relievers ranked T2nd in saves (13), 3rd in appearances (48), and 4th in save opportunities (15) and strikeouts per 9.0 innings (10.14)...2017: Spent season with High-A Modesto...2018: Made 39 relief appearances with Double-A Arkansas...among Texas League relievers, ranked 4th in opponents average (.247) and 5th in strikeouts per 9.0 innings (8.13)...played for the Peoria Javelinas in the Arizona Fall League.

PLAYING RECORD

YEAR	CLUB	LG	W-L	ERA	G	GS	CG	SH0	SV	IP	Н	R	ER	HR	HB	BB	S0	WP	BK
2015	Mariners	AZL	3-0	2.95	14	0	0	0	2	21.1	16	7	7	1	2	7	31	2	0
2016	Clinton	MID	4-3	3.12	48	0	0	0	13	57.2	52	21	20	0	3	17	65	15	0
2017	Modesto	CAL	4-5	4.19	42	0	0	0	6	58.0	59	31	27	6	1	28	69	13	0
2018	Arkansas	TEX	5-1	3.63	39	0	0	0	3	62.0	59	29	25	5	2	22	56	12	0

WALTON, Donovan

INF

AGE: 24, turns 25 on May 25 **BORN:** 5-25-94 in Dallas, TX

BATS: Switch THROWS: Right HEIGHT: 5-10 WEIGHT: 175

RESIDENCE: Stillwater, OK

ACQUIRED: Mariners 5th round selection in the 2016 MLB First-Year Player Draft; signed by Mariners scout Ty Bowman.

Donovan R. Walton...graduated from Bishop Kelley (OK) High School in 2012... graduated from Oklahoma State University in 2016...his father, Rob, is the Oklahoma State pitching coach and played professional baseball in the Baltimore Orioles...2016: Began professional career with Short-A Everett...named to the NWST Lg. All-Star team (2x2)...2017: Limited to 67 games with High-A Modesto due to an injury...on the 7-day disabled list with a sprained left wrist, June 1-Aug. 9...2018: Split season between High-A Modesto (April 5-June 12) and Double-A Arkansas (June 13-Sept. 3)...named to the California League Northern Division All-Star team, but did not play.

PLAYING RECORD

YEAR	CLUB	LG	AVG.	G	AB	R	Н	TB	2B	3B	HR	RBI	SH	SF	HB	BB	S0	SB-CS	SLG	0BP	Ε
2016	Everett	NWST	.281	43	178	43	50	75	8	1	5	23	1	1	1	22	24	6-0	.421	.361	9
2017	Modesto	CAL	.269	67	242	37	65	89	16	1	2	24	0	0	3	27	49	6-6	.368	.349	10
	Mariners	AZL	.313	5	16	2	5	11	0	0	2	5	0	0	0	1	0	2-0	.688	.353	1
2018	Modesto	CAL	.309	57	217	35	67	94	12	3	3	19	2	2	5	30	37	8-3	.433	.402	12
2018	Arkansas	TEX	.236	62	208	22	49	68	14	1	1	22	- 1	1	7	21	34	3-1	.327	.325	6

WARREN, Art RHP

AGE: 25, turns 26 on March 23 BORN: 3-23-93 in Defiance, OH

BATS: Right THROWS: Right HEIGHT: 6-3 WEIGHT: 230

RESIDENCE: Napoleon, OH

ACQUIRED: Mariners 23rd round selection in the 2015 MLB First-Year Player draft; signed by Mariners scout Jay Catalano.

Arthur Frank Warren...graduated from Napoleon (OH) High School in 2011...pitched two seasons at University of Cincinnati, 2012-13...redshirted 2014 season after having Tommy John surgery on right elbow...spent the 2015 season with Ashland University...2015: Began professional career with the AZL Mariners...2016: Split season between A Clinton (4/7-6/29) and High-A Bakersfield (6/30-end of season)...named to the Midwest League All-Star team (did not pitch)... 2017: Made 43 relief appearances with High-A Modesto...2018: Limited to only 14 relief appearances with Double-A Arkansas after 2 stints on the disabled list...on the disabled list April 30-June 9 and July 9-Sept. 20 with right shoulder strain.

PLAYING RECORD

YEAR	CLUB	LG	W-L	ERA	G	GS	CG	SH0	SV	IP	Н	R	ER	HR	HB	BB	S0	WP	BK
2015	Mariners	AZL	1-0	3.86	6	0	0	0	0	7.0	7	3	3	0	0	3	10	2	0
2016	Clinton	MID	9-1	2.19	14	14	0	0	0	74.0	71	23	18	1	5	18	55	9	0
	Bakersfield	CAL	2-1	5.15	13	6	0	0	0	36.2	42	26	21	1	4	28	38	3	0
2017	Modesto	CAL	3-1	3.06	43	0	0	0	8	64.2	58	25	22	5	4	25	67	3	1
2018	Arkansas	TEX	1-2	1.72	14	0	0	0	2	15.2	10	7	3	0	0	14	22	4	0

WEGMANN, Nick LHP

AGE: 22, turns 23 on April 26 BORN: 4-26-96 in Binghamton, NY

BATS: Left THROWS: Left HEIGHT: 6-1 WEIGHT: 195

RESIDENCE: Apalacin, NY

ACQUIRED: Mariners 34th round selection (1,018th overall) in the 2018 MLB First-Year Player draft; signed by Mariners scout Brian Nichols.

Nick Wegmann...graduated from Vestal (NY) High School in 2014...spent 4 seasons at Binghamton University, 2015-18...2018: Began professional career with the AZL Mariners.

PLAYING RECORD

YEAR	CLUB	LG	W-L	ERA	G	GS	CG	SH0	SV	IP	Н	R	ER	HR	HB	BB	S0	WP	BK
2018	Mariners	AZL	1-4	7.89	15	0	0	0	0	21.2	27	23	19	3	2	7	25	1	0

WELLS, Nick LHP

AGE: 23 BORN: 2-21-96 in Alexandria, VA

BATS: Left THROWS: Left HEIGHT: 6-5 WEIGHT: 200

RESIDENCE: Gainesville. VA

ACQUIRED: Acquired by Seattle along with LH Rob Rasmussen and LH Nick Brentz from the Toronto Blue Jays in exchange for RHP Mark Lowe on July 31.

Nicholas David Wells...graduated Battlefield (VA) High School in 2014...originally selected in the 3rd round of the 2014 MLB First-Year Player Draft by Toronto...2014: Began professional season with the GCL Blue Jays...2015: Began season with Bluefield (TOR) in the Appalachian League, but finished with Short-A Everett after joining the Mariners organization in a trade...named Northwest League Player of the Week, Aug. 3-9 (5.0,1,0,0,0,8)...2016: Made 18 starts with A Clinton...on the disabled list with a left oblique strain, June 17-Aug. 12...2017: Made 25 starts with A Clinton...2018: Split season between A Clinton (April 5-June 17) and High-A Modesto (June 24-Sept. 3).

PLAYING RECORD

YEAR	CLUB	LG	W-L	ERA	G	GS	CG	SH0	SV	IP	Н	R	ER	HR	HB	BB	S0	WP	BK	
2014	GCL Blue Jays	GCL	1-3	5.71	11	4	0	0	0	34.2	44	27	22	1	0	11	18	5	0	
2015	Bluefield	APP	1-2	4.78	7	7	0	0	0	32.0	30	17	17	4	0	11	31	1	0	
2015	Everett	NWST	1-0	1.00	4	3	0	0	0	18.0	6	2	2	0	1	4	16	0	0	
2016	Clinton	MID	1-9	5.55	18	18	0	0	0	84.1	95	61	52	9	2	38	60	3	- 1	
	Mariners	AZL	0-0	0.00	4	4	0	0	0	10.0	6	0	0	0	0	2	6	0	0	
2017	Clinton	MID	6-10	6.15	25	25	0	0	0	123.0	154	90	84	17	9	43	95	10	- 1	
2018	Clinton	MID	4-4	4.44	14	14	1	0	0	73.0	73	39	36	4	1	33	62	3	- 1	
2018	Modesto	CAL	5-4	5.45	14	14	0	0	0	66.0	78	47	40	4	5	29	61	8	1	

WHALEN, Rob RHP

AGE: 25 BORN: 1-31-94 in Stroudsburg, PA

BATS: Right THROWS: Right HEIGHT: 6-2 WEIGHT: 225

RESIDENCE: Kissimmee, FL

ACQUIRED: Acquired by Seattle in a trade along with Max Povse (rhp) from Atlanta in exchange for Alex Jackson (of) and PTBNL (Tyler Pike, lhp) on Nov. 28, 2016.

Robert Whalen... attended Haines City (FL) High School...selected in the 12th round of the 2012 MLB First-Year Player Draft...2012: Made just one appearance in his professional debut with A Kingsport...2013: Spent season with Rookie Kingsport...led Appalachian League in innings and opponents batting average (.187, 50x268), was 2nd in strikeouts (76) and WHIP (.926)... 2014: Made 11 appearances including 10 starts with A Savannah...on disabled list on May 3-July 21...played in Arizona Fall League...2015: Split season between New York-NL & Atlanta organizations, combining to make 17 starts between High-A St. Lucie (NYM) and High-A Carolina (ATL)...acquired by Atlanta in a trade with New York-NL on July 24...on disabled list on Aug. 11 and missed remainder of season following bilateral patella tendon repair surgery, performed by Dr. Marvin Royster on Aug. 17...2017: Earned win in MLB debut, Aug. 3 vs. Pittsburgh (5.0 IP, 4 R, 5 K)...placed on disabled list Aug. 25 with right shoulder fatigue and transferred to 60-day DL on Sept. 17...Split season between Double-A Mississippi and Triple-A Gwinnett...2017: Made three stints with Seattle: June 17, May 6 & May 24-28...began the season on the disabled list with right shoulder inflammation before being activated and optioned to Tacoma on April 27...on restricted list July 5-Oct. 26...2018: Spent the majority season with Triple-A Tacoma, but also appeared in games with Short-A Everett (July 6-11) and Double-A Arkansas (Aug. 25-30)...on the disabled list with a right shoulder strain, June 22-July 16...appeared in 1 game with Seattle over a brief stint, June 14-17; allowed 1 hit and walked 1 over 4.0 scoreless innings on June 15 vs. Boston...designated for assignment on Sept. 3 and outright to Triple-A Tacoma on Sept. 5.

PLAYING RECORD

YEAR	CLUB	LG	W-L	EKA	G	GS	UG	SHU	SV	IP	н	K	EK	HK	HR	RR	SU	WP	BK
2012	Kingsport	APPY	0-0	0.00	1	0	0	0	0	1.0	1	1	0	0	0	0	1	0	0
2013	Kingsport	APPY	3-2	1.87	12	12	0	0	0	72.1	50	26	15	1	7	17	76	4	0
2014	Savannah	SAL	9-1	2.01	11	10	0	0	0	62.2	44	18	14	2	5	19	53	7	0
	Mets	GCL	0-1	1.29	3	2	0	0	0	7.0	4	1	1	0	0	2	10	1	0
2015	St. Lucie	FSL	4-5	3.36	15	14	0	0	0	83.0	72	39	31	4	8	34	61	11	0
	Carolina	CARO	1-2	3.29	3	3	0	0	0	13.2	11	6	5	2	0	4	7	0	0
2016	Mississippi GWINNETT	sou Int	7-5 0-1	2.49 1.93	18 3	18 3	0	0	0	101.1 18.2	87 12	35 4	28 4	4 0	4 1	37 7	94 18	2 1	0
	ATLANTA	NL	1-2	6.57	5	5	0	0	0	24.2	20	20	18	4	3	12	25	1	0
2017	TACOMA	PCL	0-7	6.58	10	10	1	0	0	53.1	61	44	39	9	3	20	43	5	0
	SEATTLE	AL	0-1	6.14	2	1	0	0	0	7.1	7	5	5	1	2	2	2	1	0
2018	TACOMA	PCL	7-7	5.16	20	20	0	0	0	99.1	119	70	57	5	12	37	92	1	2
	SEATTLE	AL	0-0	0.00	1	0	0	0	0	4.0	1	0	0	0	0	1	0	0	0
	EVERETT	NWST	0-1	9.64	2	2	0	0	0	4.2	9	6	5	3	0	0	5	0	0
	Arkansas	TEX	0-2	7.50	2	2	0	0	0	6.0	10	7	5	1	0	3	8	0	0

WHITE, Evan INF

Bio can be found in the invited players section of the media guide.

GAME DEFINITIONS

Night Game: Any game scheduled to start after 5 p.m. local time is considered a night game. If a game is scheduled to start at 5 p.m. and is delayed by rain or for any other reason, it is considered a day game. If a game is scheduled to start at 5:01 p.m. or later, it is considered a night game.

Suspended Game: A game becomes a suspended game if it has progressed far enough (4 1/2 or 5 innings) to be an official game and is stopped because of (1) a curfew imposed by law, or (2) a pre-arranged time limit, or (3) darkness when local law prohibits turning on the lights or when lights are not available.

WILCOX, Kyle

BORN: 6-14-94 in Danbury, CT AGE: 24, turns 25 on June 8

BATS: Right THROWS: Left **HEIGHT:** 6-3 WEIGHT: 200

RESIDENCE: Sandy Hook, CT

ACQUIRED: Mariners 6th round selection (185th overall) in the 2015 MLB First-Year

Player draft; signed by Mariners scout Brian Nicols.

Kyle Matthew Wilcox...graduated from Newton (CT) High School in 2012...pitched three seasons at Bryant University...2015: Began professional career with Short-A Everett...finished 2nd in the Northwest League with 9 saves...2016: Spent season with A Clinton...2017: Limited to only 21 relief appearances due to an injury...averaged 14.0 strikeouts per 9.0 innings (52 K, 33.1 IP)...on the 7-day disabled list with right shoulder rotator cuff sprain, July 1-Sept. 29...2018: Spent majority of the season with A Clinton, but also appeared in games with High-A Modesto (April 8-21)...tossed a season-high 17.2 scoreless innings over 10 relief appearances, July 13-Aug. 17.

PLAYING RECORD

YEAR	CLUB	LG	W-L	ERA	G	GS	CG	SH0	SV	IP	Н	R	ER	HR	НВ	BB	S0	WP	BK
2015	Everett	NWST	2-3	3.47	19	0	0	0	9	23.1	15	10	9	1	3	12	24	4	0
2016	Clinton	MID	4-5	7.11	36	9	0	0	0	76.0	73	64	60	2	4	68	80	17	2
2017	Clinton	MID	0-1	3.78	21	0	0	0	3	33.1	26	16	14	4	0	21	52	8	2
2018	Clinton	MID	4-4	2.50	32	0	0	0	7	54.0	33	16	15	2	3	26	89	10	1
2018	Modesto	CAL	0-0	13.50	5	0	0	0	0	4.2	6	7	7	2	0	6	5	1	0

WILLRODT. Matthew

RHP

AGE: 21, turns 22 on Oct. 19 BORN: 10-19-97 in Houston, TX

BATS: Right THROWS: Right HEIGHT: 6-4

WEIGHT: 220

RESIDENCE: Humble, TX

ACQUIRED: Mariners 15th round selection (448th overall) in the 2018 MLB First-Year

Player draft; signed by Mariners scout Ty Bowman.

Matthew Thomas Willrodt...graduated from Atascocita (TX) High School in 2016...spent two seasons at Cicso Junior College (TX), 2017-18...2018: Began first professional season with the AZL Mariners.

PLAYING RECORD

YEAR	CLUB	LG	W-L	ERA	G	GS	CG	SH0	SV	IP	Н	R	ER	HR	HB	BB	S0	WP	BK
2018	Mariners	AZL	1-2	7.36	11	2	0	0	0	25.2	34	26	21	1	5	11	23	5	2

ZAMMARELLI III. Nick

INF

AGE: 24, turns 25 on July 30 BORN: 7-30-94 in Providence, RI **WEIGHT: 195**

BATS: Left **THROWS:** Right **HEIGHT:** 6-1

RESIDENCE: Lincoln, RI

ACQUIRED: Mariners 8th round selection in the 2016 MLB First-Year Player Draft; signed by Mariners scout Joe Barbera.

Nicholas Charles Zammarelli...graduated from Lincoln (RI) High School in 2013... honorable mention pick to the Rawlings All-American Team...originally selected by Boston in the 2013 MLB Draft, but did not sign...attended Elon University from 2014-2016...2016: Appeared in 65 games with Short-A Everett in first professional season...named to the Postseason All-Star team as the league's best 3B...ranked among the Northwest League leaders in hits (2nd/84), total bases (2nd/119), average (3rd/.329), OPS (3rd/.858), slugging percentage (4th/.467), RBI (T4th/43), on-base percentage (5th/.391), runs scored (T5th/44), extra-base hits (T5th/24), doubles (T5th/18), at-bats (6th/255) and home runs (T9th/5)... named Northwest League Player of the Week, July 18-24 (.393/11x28, 4 R, 3 2B, 2 HR, 8 RBI, BB)...2017: Spent season with A Clinton...2018: Appeared in 129 games with High-A Modesto.

PLAYING RECORD

YEAR	CLUB	LG	AVG	G	AB	R	Н	TB	2B	3B	HR	RBI	SH	SF	HB	BB	S0	SB-CS	SLG	OBP	Ε
2016	Everett	NWST	.329	65	255	44	84	119	18	1	5	43	2	0	2	25	67	3-2	.467	.391	8
2017	Clinton	MID	.282	109	401	48	113	163	26	3	6	44	0	3	6	36	111	6-4	.406	.348	7
2018	Modesto	CAL	.274	124	457	60	125	197	30	6	10	60	2	4	6	39	136	5-1	.431	.336	8

2018 MLB FIRST-YEAR PLAYER DRAFT

RD	PLAYER	POS	В-Т	НТ	WT	BIRTHDAT	E SCHOOL	HOMETOWN
1*	Logan Gilbert	RHP	R-R	6-6	225	05/05/97	Stetson University	Apopka, FL
2*	Josh Stowers	0F	R-R	6-1	200	02/25/97	University of Louisville	Westchester, IL
3	Cal Raleigh	С	S-R	6-3	225	11/26/96	Florida State University	Cullowhee, NC
4*	Michael Plassmeyer	LHP	L-L	6-2	197	11/05/96	University of Missouri	St. Louis, MO
5*	Nolan Hoffman	RHP	R-R	6-4	190	08/09/97	Texas A&M University	Lincoln, NE
6*	Joey O'Brien	RHP	R-R	6-2	205	11/28/97	College of Southern Nevada	Okinawa, Japan
7*	Jake Anchia	С	R-R	6-1	210	03/05/97	Nova Southeastern University	Miami Lakes, FL
8*	Joey Gerber	RHP	R-R	6-4	215	05/03/97	University of Illinois	Maple Grove, MN
9*	Keegan McGovern	0F	L-R	6-2	220	09/13/95	University of Georgia	Willacoochee, GA
10*	Matt Sanders	SS	R-R	5-8	175	06/07/96	Troy University	Madison, AL
11*	Damon Casetta-Stubbs	RHP	R-R	6-4	200	07/22/99	King's Way Christian Schools	Vancouver, WA
12*	Ryne Ogren	2B	R-R	6-1	180	04/11/97	Elon University	Devon, PA
13*	Charlie McConnell	0F	L-R	6-2	195	01/07/96	Northeastern University	Reading, MA
14*	Tyler Suellentrop	RHP	R-R	6-3	217	01/22/97	Indian River State College	Fort Lauderdale, FL
15*	Matthew Willrodt	RHP	R-R	6-4	220	10/19/97	Cisco Junior College	Humble, TX
16*	Holden Laws	LHP	L-L	6-2	166	12/08/99	South Granville High School	Creedmoor, NC
17*	Cesar Trejo	SS	R-R	6-2	200	05/15/97	UNC Greensboro	Greensboro, NC
18*	Noah Zavolas	RHP	R-R	6-1	190	05/11/96	Harvard University	Acton, MA
19*	Dean Nevarez	С	R-R	6-0	220	01/04/97	San Diego State University	San Diego, CA
20*	JT Salter	RHP	R-R	6-6	300	06/10/96	University of West Alabama	Bay Minette, AL
21*	Grant Anderson	RHP	R-R	6-0	180	06/21/97	McNeese State University	Beaumont, TX
22*	Nicholas Rodriguez	SS	R-R	6-2	170	06/28/96	University of Nevada Las Vega	as San Fernando, CA
23*	Ryan Ramiz	0F	L-L	6-2	185	01/13/96	Seton Hall University	Freehold, NJ
24*	Benjamin Onyshko	LHP	R-L	6-2	205	10/18/96	Stetson University Wi	nnipeg, MB, Canada
25*	Connor Kopach	2B	R-R	6-0	170	08/04/94	Southern Illinois Univ. Carbon	dale Westmont, IL
26*	Cal Hernandez	3B	S-R	6-0	185	01/09/96	Oral Roberts University	Coppell, TX
27*	Cash Gladfelter	2B	L-R	6-4	200	11/09/96	Shippensburg University	York, PA
28*	Beau Branton	2B	R-R	5-7	175	09/04/95	Stanford University	Hawaii, HI
29*	Bobby Honeyman	SS	L-R	6-1	185	05/25/96	SUNY Stony Brook	Massapequa, NY
30*	Cody Staab	0F	L-L	6-1	170	07/03/96	Rice University	College Station, TX
31*	Rigo Beltran	LHP	L-L	6-1	185	09/01/94	Lynn University	Delray Beach, FL
32*	Zach Scott	2B	L-R	6-0	185	04/27/95	St. Leo University	Scottsdale, AZ
33*	Penn Murfee	RHP	R-R	6-2	195	05/02/94	Santa Clara University	Nashville, TN
34*	Nick Wegmann	LHP	L-L	6-1	195	04/26/96	Binghamton University	Apalachin, NY
35	Will Gambino	RHP	S-R	6-2	205	10/02/99	Paul VI High School	Haddonfield, NJ
36	Justin Wrobleski	LHP	L-L	6-2	192	07/14/00	Sequoyah High School	Canton, GA
37	Parker Towns	RHP	R-R	6-4	225	11/08/96	Dallas Baptist University	Tyler, TX
38	Jack Montgomery	2B	L-R	6-0	175	02/28/00	Simsbury High School	Simsbury, CT
39	Jacob Maton	RHP	R-R	6-2	175	09/22/99	Glenwood High School	Chatham, IL
40	David Rhodes	RHP	L-R	6-2	180	02/15/00		te Rock, BC, Canada

^{*} Signed as of Jan. 30, 2019 (31 of 40) Mariners first selection was the 60th overall pick





T-MOBILE PARK

After 20 years as Safeco Field, the home of the Seattle Mariners is now T-Mobile Park. Since the Inaugural Game on July 15, 1999, over 49,000,000 fans have passed through the gates of T-Mobile Park.

The Mariners are truly a regional team drawing from one of the largest geographic home territories in Major League Baseball – Washington, Oregon, Idaho, Montana, Alaska and parts of Western Canada. We have learned from surveys that over half our fans come from outside King County, and nearly half (48%) tell us they travel more than one hour to get to the ballbark on game days.

Once they arrive at T-Mobile Park, fans are treated to one of the best ballparks in baseball, with a combination of the charm of a classic ballpark and the modern touches that make a fan's game experience that much better, including free WiFi and one of the largest HD videoscreens in all of MLB.

Sightlines from all seating areas are designed for

D. Bell 2B D. Seaui 1B CF K. Griffey Jr. A. Rodriguez SS E. Martinez DH J. Buhner RF B. Huskey LF R. Davis 3B D. Wilson С J. Moyer I HP SD 001-000-002-370 SEA 000-000-020-280

Inaugural Game

Starting Line-up

optimal viewing. There are plenty of places to gather and casually watch the game while enjoying the beauty of the natural surroundings of Puget Sound and the downtown Seattle skyline. The Children's Hospital Playfield on the Main Concourse and Kids Corner on the View Level provide a place for kids to blow off some steam. The T-Mobile 'Pen continues to be a festive "event-within-an-event" atmosphere that attracts thousands of people before and during each game.

Designed as an extension of the T-Mobile 'Pen's casual atmosphere, Edgar's Cantina and Home Run Porch feature south of the border flavors with a Northwest twist courtesy of T-Mobile Park consulting chef Ethan Stowell.

The Baseball Museum of the Pacific Northwest and Seattle Mariners Hall of Fame provide a connection to the region's rich baseball history. They are co-located on the Main Concourse along the third base line and are open to all fans during games.

In addition to baseball, T-Mobile Park has hosted such events as varied as U.S. Men's soccer matches, Women's Gold Cup Soccer, the 2001 Seattle Bowl NCAA football game, WWE's Wrestlemania XIX, the WIAA State High School Baseball Championships, high school and collegiate baseball games, major concerts, numerous graduations, weddings, proms, trade shows, birthday parties and holiday celebrations.

Over the years, T-Mobile Park has received numerous honors and appeared on many Top 10 and "best" lists. The ballpark was one of only two Seattle buildings to be named in the American Institute of Architects poll of American's favorite buildings. Opposing players have named it their second favorite ballpark to play in, behind Wrigley Field (MLB.com players' survey). ESPN.com staff and readers named the ballpark among their Top 10 in separate surveys, and noted travel guidebook Zagat ranked T-Mobile Park one of the top family-friendly attractions in the nation.

T-Mobile Park has achieved something fans, public officials and the Mariners ownership craved for most of the franchise history – stability for Major League Baseball in the Northwest. The public-private partnership that built the ballpark resulted in a beautiful facility for all to enjoy and a solid foundation for the Seattle Mariners. The Mariners and the Washington State Major League Baseball Public Facilities District signed a new 25-year lease that obligates the Mariners to pay over \$600 million to maintain and improve T-Mobile Park to ensure that it remains in first-class condition and among the best ballparks in baseball.

FISHEL AWARD RECIPIENTS

The Robert O. Fishel Award goes to the "active, non-uniformed representative of Major League Baseball whose ethics, character, dedication, service, professionalism and humanitarianism best represent the standards propounded by Robert O. Fishel...the Mariners have had two recipents, **Randy Adamack** (2005) and **Tim Hevly** (2013).

MISCELLANEOUS

T-MOBILE PARK FIRSTS

· ·	March 8, 1997
Grass Installed:	May 24, 1999
Inaugural Game:	July 15, 1999
Opponent:	San Diego Padres
Ceremonial First Pitch:	Dave Niehaus - Mariners Broadcaster
First Pitch:	Jamie Moyer, 7:15 p.m., called strike
First T-Mobile Park Home Run:	Russ Davis (July 17, 1999)
First T-Mobile Park Grand Slam:	Raul Ibañez (July 17, 1999)
First Triple Play:	August 9, 2010 vs. Oakland (5-4-3 in the 4th inning)
First Perfect Game (opponent):	Philip Humber - Chicago White Sox (April 21, 2012)
First Perfect Game (Mariners):	Félix Hernández (August 15, 2012 vs. Tampa Bay)

RETRACTABLE ROOF

During the 2018 season, the T-Mobile Park retractable roof was closed (or moved during play) in 18 of 81 games (22%). Since T-Mobile Park opened in July 1999, the roof has been in use during 341 of 1,586 games (21%). The roof is necessary to guard against the risk of a rain out. With almost half of all fans reporting that they drive an hour or more to get to T-Mobile Park, fans are assured that if they make the trip, they'll see a ballgame.

T-Mobile Park's retractable roof covers but does not enclose the field and seating areas, thus preserving an open-air environment. The structure has a footprint of nearly nine acres, weighs 22 million pounds, and contains enough steel to build a 55-story skyscraper. The three movable panels glide on 128 steel wheels powered by 96 10-horsepower electric motors. The roof can extend or retract in 10-20 minutes, depending on weather conditions.

SCOREBOARD SYSTEM

T-Mobile Park is home to one of the largest HD videoscreens in all of MLB. The LED technology, from Sanyo, measures 56.7' high by 201.5' wide. The total viewing area, 11,425 square feet, is equal to about 2,182 42-inch flat screen TVs. The 1080p x 3840 screen resolution provides image quality that is superior to broadcast HD signals. The video screen can be programmed for live action or video replays, split into sectors for graphics and animation and statistical data. The videoscreen integrates seamlessly with the Out-of-Town LED board and the LED ribbon boards on the Terrace Club fascia.

PLAYING FIELD

T-Mobile Park's playing surface is designed for the Northwest climate and the retractable roof. The 100% Kentucky bluegrass turf provides a durable playing surface that grows well despite low levels of direct sunlight. The retractable roof can remain closed, if needed, for six consecutive days without harming the grass. The entire playing surface was replaced after the 2017 season and new turf was installed prior to the 2019 season.

CONCESSIONS AND RESTAURANTS

T-Mobile Park's concessions and catering services are provided by Centerplate, one of the nation's largest providers of food, catering, merchandise and facility management services for sports, convention and entertainment venues. Fans will find a variety of fresh, high-quality choices from the Northwest and around the world available at the ballpark including local favorites such as Ivar's and Kidd Valley. T-Mobile Park consulting chef Ethan Stowell has created a variety of menu items including grass-fed beef burgers, house-made BBQ beef and pork and Dungeness crab sandwiches, all using fresh, local ingredients. Fans will also find sushi and other Asian delicacies, organic, gluten-free and vegetarian options, as well as classic ballpark fare. The Hit it Here Café and Edgar's Cantina provide seating before and during games, and the members-only Terrace Club, KeyBank Diamond Club, Emerald Queen All-Star Club, private and group suites offer a selection of creative and delicious food.

MISCELLANEOUS

SPECIAL FEATURES

T-Mobile Park has a number of unique and interesting areas for fans to enjoy before and during games. **The T-Mobile 'Pen** is an event-within-an-event. Located behind left and center field, the area features premium concessions from noted chef and Seattleite Ethan Stowell including his brick oven Ballard Pizza, Paseo Caribbean Food, The Rail bar and Caught Looking Lounge, a Seattle Mariners Team Store, as well as the Fan Walk personalized bricks. The terraces behind the center field fence offer a lively atmosphere to meet and mingle with other fans and one of the best views of the game.

Lookout Landing, located at the end of the left field line of the 300 (view level), provides incredible views both inside and outside the park.

The **Outside Corner** Picnic Patio, directly above the Home Plate Gate entrance on the 300 level, is a gathering spot that offers breathtaking views of Puget Sound and the Olympic Mountains as well as tables and benches for pre- and in-game family picnics. The Kid's Corner play area is also located here.

The **Seattle Children's Playfield** is located on the Main Concourse in center field. It lets kids work off excess energy on fun, baseball-themed playground equipment. Inside the Playfield is Moose's Munchies, a concession stand just for kids featuring menu items like peanut butter and jelly sandwiches, small hot dogs, Cracker Jack and soft drinks, all served in a souvenir plastic bucket.

Immediately outside the Playfield is the **Seattle Children's Wishing Well**. Coins tossed into the Wishing Well are donated to Seattle Children's to support patient care.

The flagship **Mariners Team Store** is open year-round with one of the world's largest selections of Mariners apparel and merchandise for men, women and children. The Kid's Clubhouse, located next to the Children's Playfield, caters to children and youth.

Works by 11 Northwest artists are incorporated into the design of the ballpark and parking garage. The ambitious \$1.3 million **public art program** includes a variety of installations that celebrate the game of baseball including a huge bronze mitt outside the Left Field Gate and a chandelier of 1,000 translucent, regulation-sized baseball bats above the Home Plate Gate grand staircase.

SUSTAINABILITY

The Seattle Mariners are committed to operating the franchise and T-Mobile Park in an environmentally responsible manner. In 2017, these efforts earned the Mariners the "Green Glove Award" for the highest recycling rate in Major League Baseball (96%). Every year since 2010, the Mariners have been named American League recycling champions.

In 2015, T-Mobile Park became the first MLB ballpark to illuminate the playing field with LED lights. The lights reduce glare and shadows on the field providing a better experience for players and fans (both at the ballpark and watching at home on HD TV). The lights

use 60% less power and have a lifespan of 30-years (vs. three years for the old metal halide lights).

An array of solar panels on the roof of the skybridge to the Mariners parking garage generate 40,000-kilowatt hours of power annually and four electric vehicle charging stations are available to the public year round.

Through conservation and capital investments, the Mariners have made great strides in reducing consumption of electricity, water and natural gas, significantly reducing the team's impact on the environment. (More information is available at Mariners.com/ Green.)

MARINERS	LOW HIT	GAMES						
No-Hitters (6): Randy Johnson Chris Bosio 6-Pitchers Combined* Félix Hernández^ Hisashi Iwakuma James Paxton 'Kevin Millwood (6.0 IP), Charlle F Luetge (0.1 IP), Brandon League (0								
1-Hitters (12): Jim Beattie Mike Trujillo Mark Langston Brian Holman Randy Johnson Randy Johnson Randy Johnson Gil Meche Félix Hernández Jarrod Washburn Mike Montgomery Taijuan Walker	9/27/1983 9/20/1986 9/24/1988 4/20/1990 5/16/1993 7/16/1993 7/16/1998 6/13/2000 4/11/2007 7/6/2009 6/30/2015 7/31/2015	KC KC @TEX @OAK OAK @OAK MIN @KC @BOS BAL @SD @MIN						
2-Hitters (indiv): 34, last Aaron Harang, 6/11/13 vs. HOU Team 1-Hitters: 5x, last 9/9/15 vs. TEX Team 2-Hitters: 36, last 4/18/15 vs. TEX								

BALLPARK HISTORY

- March 30, 1994 King County Executive Gary Locke appoints a 28-member task force to assess the need for cost, potential location and advisability of public investment in a new Major League Baseball stadium.
- **January 11, 1995** Stadium Alternative Task Force recommends public involvement in financing a new MLB stadium.
- **September 19, 1995** A proposal to increase the sales tax by .01% in King County to pay for construction of the ballpark is narrowly defeated by voters.
- October 14, 1995 A special session of the Washington State Legislature authorizes a different funding package for a new stadium that includes a car rental surcharge, a ballpark admissions tax, a King County food and beverage tax in restaurants, a credit against the state sales tax and sale of special stadium-themed license plates.
- October 23, 1995 King County Council approves the funding package and establishes the Washington State Major League Baseball Stadium Public Facilities District (PFD) to own the ballpark and oversee its design, construction and operation.
- **January 29, 1996** Seattle-based NBBJ is chosen by the PFD Board as the project architect. **April 1996** – Hunt-Kiewit is chosen by the PFD Board as general contractor for construction of the ballpark.
- **September 9, 1996** The ballpark site is selected south of the Kingdome between Royal Brougham Way and South Atlantic Street.
- March 8, 1997 30,000 people turn out as Ken Griffey Jr. helps officially break ground for the new ballpark.
- **June 4, 1998** Naming rights for the ballpark are sold to Seattle-based Safeco Corporation, which signed a 20-year commitment.
- **July 15, 1999** A sellout crowd of 44,604 attends the Inaugural Game against San Diego.
- July 10, 2001 The 72nd MLB All-Star Game is held at T-Mobile Park (then known as Safeco Field). The AL defeats the NL, 4-1. The Mariners are represented by eight players and manager Lou Piniella.
- **April 2, 2007** The Baseball Museum of the Pacific Northwest opens on the main councourse between sections 132-136.
- October 1, 2011 The Limited Tax General Obligation bonds for the construction of T-Mobile Park are retired five years ahead of schedule.
- **August 6, 2016** Ken Griffey Jr. s number 24 is displayed in center field, the first retired number in franchise history.
- August 12, 2017 Edgar Martinez's number 11 is retired, the second such honor in club history.
 December 19, 2018 The Mariners and T-Mobile announce a 25-year partnership including naming rights to T-Mobile Park.

T-MOBILE PARK BASICS Location:......Dave Niehaus Way & Edgar Martinez Drive

Site Footprint:	19 59 Acres
Ballpark Square Footage:	
Sea	nting
Seating Capacity:	47,929
Main Level	20,630
Club Level	4,585
Suite Level	2,138
View Level	15,955
Bleachers	3,706
Hit it Here Cafe	325
All-Star Club	165
Diamond Club	125

THE ROOF

The Mariners have played 1,586 games at T-Mobile Park, combining for a winning record of 834-752 (.526) ...here is a breakdown of wins and losses by roof position:

	Record	Percent by Root Position
Open:	655-590 (.526)	1,245 of 1,586 (78%)
Closed:	106-103 (.507)	209 of 1,586 (13%)
Moved:	73-59 (.553)	132 of 1,586 (8%)

S	uites
Private	60
	8
	ensions
Left Foul Line	331'
	378'
	401'
Right Power Alley	381'
	326'
Elevation	5' below street level
Field Wall Height	8' high
	9 elevators and escalators to all levels
_	
-	ield
Surface	100% Kentucky bluegrass
Gate Ope	ening Times
-	2 hours prior to game time
T-Mobile 'Pen	2.5 hours prior to game time
I-Mobile 1 en	2.3 flours prior to game time
Batting	Practice
	2 hours 35 minutes prior to game
	1 hour 35 minutes prior to game

BASEBALL MUSEUM OF THE PACIFIC NORTHWEST

The Baseball Museum of the Pacific Northwest and the Seattle Mariners Hall of Fame is located on the Main Concourse (100-level) of T-Mobile Park, opposite sections 132-136. It is open to all fans during every Mariners home game.

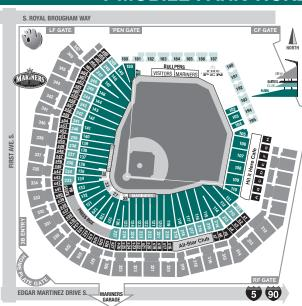
With the assistance of noted local baseball historian Dave Eskenazi, the museum tells the story of the rich history of the game of baseball in the Pacific Northwest from the 1880's to today, and displays interesting artifacts, photos and exhibits. The museum space originally opened in 2007. Each year, elements of the displays are updated.

The Seattle Mariners Hall of Fame was established in 1997 to honor the best of Mariners Baseball. There are nine current inductees – Alvin Davis (inducted in 1997), Dave Niehaus (2000), Jay Buhner (2004), Edgar Martinez (2007), Randy Johnson (2012), Dan Wilson (2012), Ken Griffey Jr. (2013), Lou Piniella (2014) and Jamie Moyer (2015).

The Baseball Museum of the Pacific Northwest was funded through the proceeds of the sale of personalized brick pavers, which are located in The Pen. A total of 12,500 pavers were sold to fans by the Washington State Major League Baseball Public Facilities District (PFD).



T-MOBILE PARK TICKETS

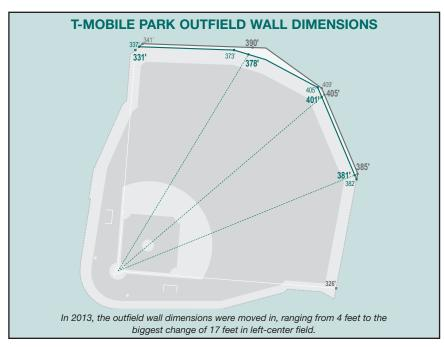


For pricing information visit

MARINERS COM/TICKETS

Where to Buy Tickets

- T-Mobile Park Box Office 10 a.m. - 6 p.m. daily (excluding holidays)
 - Mariners Team Stores
 - Downtown Seattle 4th & Stewart
 - Bellevue Square
 - Southcenter Mall
 - Alderwood Mall
- MARINERS COM
- ticketmaster
- 1-888-SEA-HITS
- ☐ Diamond Club ☐ Main Level ☐ Club Level ☐ Holland America Line Suite Deck ☐ View Level ☐ Bleacher Level



IN THE COMMUNITY

THE SEATTLE MARINERS COMMITMENT TO THE COMMUNITY

The Seattle Mariners have long been leaders in giving back to the community. Since 1991, when Mariners Care was established, the nonprofit has helped raise over \$26 million to benefit primarily youth-oriented community service programs in the region.

In 2014, the Mariners received the Commissioner's Award for Philanthropic Excellence from then-Commissioner of Major League Baseball Allan H. (Bud) Selig. The Mariners were honored for their "Refuse To Abuse" Domestic Violence Prevention Program, a state-wide educational initiative, in partnership with the Washington State Coalition Against Domestic Violence, to promote healthy relationships and take a public stand against domestic violence.

The Mariners also have a long association with United Way of King County. Over the years, six members of the Mariners ownership group (John Ellis, Frank Schrontz, Howard Lincoln, Jeff & Tricia Raikes, John Stanton) and Mariners Hall of Famer Dan Wilson and his wife Annie, have chaired United Way's annual campaign.

In 2009, the Mariners received United Way's highest honor, the Spirit of Caring Award, for "outstanding performance in every aspect of company campaigns and an ongoing commitment to community involvement."

COMMUNITY SNAPSHOT

UNITED WAY, KING COUNTY BAR ASSOCIATION PARTNERSHIP

The United Way of King County, King County Bar Association and the Seattle Mariners announced in December the creation of a community partnership to help tackle King County's homelessness crisis by reducing the number of people who lose their homes to eviction. The program – known as Home Base – works to keep thousands of people facing eviction in their homes by providing legal representation, making flexible funds (provided by the Mariners and administered by United Way) available to clients to pay back rent causing a pending eviction and offering the guidance of a caseworker to prevent the person or family from facing eviction again. The Seattle Mariners are providing almost \$3 million to create the eviction intervention fund that will be administered through United Way of King County and will provide individualized resources and services to help people obtain or retain housing.

MARINERS EDUCATION DAY

Mariners players, broadcasters and coaches visit local elementary schools each year as part of the club's annual Education Day.

On May 31, 2018, manager **Scott Servais**, as well as players and broadcasters delivered a positive message to more than 3,100

and broadcasters, delivered a positive message to more than 2,100 elementary students at four Seattle-area elementary schools.

At each school, the Mariners speak about the importance of education and adhering to the Mariners DREAM Team assembly to students: **Drug-free**, **Respect for yourself and others**, **Education through reading**, **Attitude and Motivation to achieve your dreams**.



MARINERS CARAVAN

The 2019 Seattle Mariners Caravan visited fans of all ages in 22 communities across the Pacific Northwest during the month of January. On the tour, Mariners players, coaches, broadcasters,

alumni, and the Mariner Moose delivered positive messages to kids at elementary schools, hospitals, and Boys & Girls Clubs. In addition, fans also had the opportunity to attend complimentary autograph sessions and PLAY BALL events with the players and have their photo taken with the Mariner Moose.

MARINERS CARE

Through Mariners Care, the Seattle Mariners non-profit foundation, and its corporate partners, the team helped provide \$1.4 million in 2018 for a variety of charitable programs throughout the Pacific Northwest.

Since 1991, when Mariners Care was established, the nonprofit has helped raise over \$26 million to benefit primarily youth-oriented community service programs.

During 2018, Mariners Care and the Mariners corporate partners supported over 1,500 local organizations including Boys & Girls Clubs of King

County, Cystic Fibrosis Foundation, Seattle Children's, United Way, Make-A-Wish Foundation, Page Ahead Children's Literacy Program, Northwest Harvest, Fred Hutchinson Cancer Research Center and the Washington State Coalition Against Domestic Violence. Additionally, every Mariners player participated in and supported various community programs and causes.

IN THE COMMUNITY

THE HOME SHOWS

In August, Pearl Jam hosted The Home Shows – two headlining concerts at T-Mobile Park – marking the band's first hometown appearance in five years. The Home Shows raised \$10.8 million from donations by businesses, foundations, restaurants and thousands of individuals. The funds will be distributed to almost 100 organizations that are fighting homelessness in Seattle and King County. The Mariners presented a check for \$54,380 to the band's Vitalogy Foundation prior to the game on July 20 vs. the White Sox. Through a silent auction during that night's game, Mariners Care raised more than \$21,000 for the Vitalogy Foundation's homelessness relief initiative.

ON BASE

In January of 2018, the Mariners launched a new initiative designed to make the game of baseball and softball more accessible to kids across the Northwest – On BASE (Baseball and Softball Everywhere). The program has helped defray registration fees, provided uniforms and equipment, offered training opportunities for youth coaches and young athletes, and more.

On BASE programs support young athletes ages 5-18 through events such as On BASE Youth Clinics, Mariners Grand Slam Camps, PLAY BALL events with Challenger Little League, sponsorship of the Metro Parks Tacoma Elementary School League, and the Mariners Care Equipment Donation Grant. On BASE programs also seek to provide high school students exposure to careers in baseball that



they can pursue after their playing careers have ended. On BASE Coaches Clinics across Washington and Oregon are hosted by Mariners coaches, former players, and personalities who share their professional experience to help train, support, and encourage youth baseball and softball coaches.

In 2019, the Mariners kicked off their On BASE efforts with an On BASE Youth Clinic for 80 young ballplayers and a series of On BASE Coaches Clinics across the Pacific Northwest. Several Mariners players, including Marco Gonzales, Mallex Smith, Justus Sheffield, and J.P. Crawford, spent time offering pitching, fielding, base running and hitting instruction to kids at an On BASE clinic in January of 2019. A few days later, Mariners Manager Scott Servais, Director of Player Development Andy McKay, and ROOT SPORTS Anchor Angie Mentink hosted an On BASE Coaches Clinic for youth coaches at T-Mobile Park.

2018 On BASE highlights include a partnership with the Metro Parks Tacoma Elementary School League baseball and softball program, the Mariners Care Equipment Donation Grant, expansion of Mariners Grand Slam Camps, On BASE Career Days with local high schools and Boys & Girls Clubs, and events with Challenger Little League.

2018 HIGHLIGHTS

Through Mariners Care, the Seattle Mariners non-profit foundation, and its corporate partners, the team helped provide \$1.4 million in 2018 for a variety of charitable programs throughout the Pacific Northwest:

Rick Rizzs and the Seattle Mariners RBI Club held the 17th annual Toys for Kids Dinner and Auction
to benefit several Puget Sound area charities serving disadvantaged children and families. The event
raised over \$300,000.

Founded in 1995 by Rizzs and former Mariners outfielder Dave Henderson, Toys for Kids has made its mission to help make holidays a little brighter for children who are homeless, hospitalized or otherwise in need of a little holiday cheer.

 The 7th Annual Goodwill Refuse To Abuse 5k Run/Walk, held on July 21 at T-Mobile Park, raised \$190,000 for the Washington State Coalition Against Domestic Violence and the Refuse To Abuse® campaign.

The Mariners and WSCADV have teamed up since 1997 to support Refuse To Abuse, a season-long awareness campaign designed to promote healthy, respectful relationships. **Scott Servais**, **Félix Hernández**, **Kyle Seager**, and **Dee Gordon** served as spokesmen for the 2018 campaign.

The Cystic Fibrosis Mariners Care Golf Tournament, held annually since 1986, has helped the Cystic
Fibrosis Foundation in their continuing efforts to find a cure for CF, a fatal disease afflicting children
and young adults.

The 2018 tournament, led by Tournament Host **Jim Brower**, was held at the Broadmoor Golf Club on July 2 and raised over \$175,000 for CF research. Since 1986, the event has raised more than \$6 million for the CF Foundation.

 The Mariners Care Equipment Donation Grant program awarded ten \$5,000 grants to high school baseball and softball teams in Washington State to help pay for equipment, uniforms, field maintenance, and other expenses associated with operating a successful program.

IISCELLANEOU

SPRING TRAINING INFORMATION Peoria, Arizona

Training Facility and Offices:

Peoria Sports Complex 15707 North 83rd Avenue Peoria, AZ 85382 623-776-4800

Cactus League Ticket Outlets:

- Tickets may be purchased via phone at 800-677-1227
- Online at www.mariners.com.
- In person at the Peoria Sports Complex box office located at 16101 N. 83rd Ave., Peoria, AZ 85382.

Stadium:

Peoria Stadium Capacity: 12,518

Team Hotel:

LaQuinta Inn & Suites 16321 N. 83rd Ave Peoria, AZ 85382 623-487-1900

Minor League Hotel:

LaQuinta Inn & Suites 16321 N. 83rd Ave Peoria, AZ 85382 623-487-1900

2019 SPRING TRAINING SCHEDULE

Schedule and times subject to change

Day/Date	Opponent	Site	Time*	Radio/TV
Thursday, Feb. 21	Oakland Athletics	Mesa-Hohokam	1:05/12:05	R
Friday, Feb. 22	Oakland Athletics	Peoria	1:10/12:10	R/TV
Saturday, Feb. 23	San Diego Padres	Peoria	1:10/12:10	R/TV
Sunday, Feb. 24	Colorado Rockies	Salt River	1:10/12:10	R
Monday, Feb. 25	Cincinnati Reds	Peoria	1:10/12:10	R-d/TV
Tuesday, Feb. 26	Texas Rangers	Peoria	1:10/12:10	R-d/TV
Wednesday, Feb. 27	Cleveland Indians	Goodyear	1:05/12:05	R-d
Thursday, Feb. 28	Chicago White Sox	Peoria	1:10/12:10	R/TV
Friday, March 1	Milwaukee Brewers	Peoria	1:10/12:10	R/TV
Saturday, March 2	Kansas City Royals	Surprise	1:10/12:10	R
Sunday, March 3	Arizona Diamondbacks	Peoria	1:10/12:10	R/TV
Monday, March 4	OFF DAY			
Tuesday, March 5	San Diego Padres	Peoria	1:10/12:10	R-d
Wednesday, March 6	Oakland Athletics	Peoria	6:40/5:40	R/TV
Thursday, March 7	Cincinnati Reds	Goodyear	6:05/5:05	R
Friday, March 8	Chicago Cubs	Peoria	6:40/5:40	R/TV
Saturday, March 9	Los Angeles Dodgers	Glendale	1:05/12:05	R
Sunday, March 10	Cleveland Indians (ss)	Peoria	1:10/1:10	R/TV
	Los Angeles Angels (ss)	Tempe	1:10/1:10	
Monday, March 11	Kansas City Royals	Peoria	6:40/6:40	R/TV
Tuesday, March 12	Chicago White Sox	Glendale	1:05/1:05	R-d
Wednesday, March 13	San Francisco Giants	Peoria	6:40/6:40	R/TV
	MARINERS IN JAPA			
Tuesday, March 19	Chicago Cubs*	Mesa-Sloan	1:05/1:05	
Thursday, March 21	Cincinnati Reds*	Peoria	6:40/6:40	
Friday, March 22	Los Angeles Angels*	Peoria	6:40/6:40	
Saturday, March 23				
Sunday, March 24				
Monday, March 25	San Diego Padres	Seattle	7:10	R/TV
Tuesday, March 26	San Diego Padres	Seattle	1:10	R-d/TV

Local Time (at game site) except when noted Bold indicates Home team (ss) split squad game Daylight saving time begins March 10

Arizona is MT thru March 9; PT beginning March 10

TV: ROOT SPORTS R: 710 ESPN Seattle R-d: Delayed on 710 ESPN; live on mariners.com

^{*} While the Mariners are in Japan, a squad made up of players in Mariners Major League camp who are not part of the Japan traveling party, will remain in Arizona for a game against the Chicago Cubs at Sloan Park in Mesa (March 19) and two games at Peoria against the Cincinnati Reds (March 21) and the Los Angeles Angels (March 22).

SCELLANEOUS

PEORIA SPORTS COMPLEX

The City of Peoria, Seattle Mariners and San Diego Padres opened the Peoria Sports Complex in 1994, the first shared spring training facility in Arizona. Peoria Stadium is the centerpiece of the complex, which includes five and a half practice fields as well as headquarters for both teams on 145 acres.

- Peoria Stadium has undergone extensive renovations over last three years, adding seats, two fan pavilion areas and an expanded Team Store. The park seats 12,518 fans. The dimensions of the outfield are 340 ft. down each line, 385 ft. in the power alleys and 410 ft. to center.
- Complex is located 20 miles northwest of downtown Phoenix, just off Loop 101.
- The Mariners used the Padres facilities in the spring training of 1993, when the Seattle club played all its Cactus League games on the road.
- From the Mariners inception in 1977 through 1992, Tempe Diablo Stadium was the spring home of the Mariners.
- The Mariners facilities are used in the summer by their Peoria team (Arizona League), and in the fall for Instructional League and Arizona Fall League baseball.
- The Peoria Sports Complex is "green" and environmentally friendly, and promotes renewable, clean energy. The rooftop solar panels supply nearly half of the facility's annual energy use.

The team Spring Training facilities are LEED Gold certified. LEED certified buildings save money and resources and have a positive impact on the health of occupants, while promoting renewable, clean energy. LEED, or Leadership in Energy & Environmental Design, is a green building certification program that recognizes best-in-class building strategies and practices.

DIRECTIONS: The Peoria Sports Complex is located east of West Loop 101 between Bell and Thunderbird. **From I-10:** Take Loop 101 North. Exit Bell Road (exit 14) and head east. Turn south on 83rd Avenue. Peoria Sports Complex is approximately one-quarter mile down on the east side of 83rd Avenue. **From I-17:** Take Loop 101 West and exit on Bell Road east (exit 14). From Bell Road, turn south on 83rd Avenue. Peoria Sports Complex is approximately one-quarter mile down on the east side of 83rd Avenue.



CLUB SPRING TRAINING RECORDS

Year	W	L	Т	Year	W	L	Т	Year	W	L	Т	Year	W	L	T
1977	9	15		1988	15	15		1999	20	12		2010	12	18	2
1978	12	13		1989	16	15		2000	13	16	1	2011	16	13	2
1979	9	13	1	1990	7	9		2001	13	19	1	2012	16	9	1
1980	8	12		1991	17	13		2002	15	17		2013	22	11	
1981	11	18		1992	13	16		2003	13	18	2	2014	18	12	3
1982	10	12	1	1993	16	14		2004	18	10	1	2015	13	17	2
1983	11	14	1	1994	21	9		2005	13	16	3	2016	16	14	3
1984	14	13	1	1995	5	8		2006	11	17	1	2017	19	14	3
1985	12	16	1	1996	13	15		2007	14	20		2018	16	14	2
1986	13	15		1997	16	16		2008	13	16	3				
1987	12	17		1998	18	14		2009	16	18	3				

BATTING (Individual Spring)

Morse (2008)

GAMES — 30, 2x, last: Tyler Smith (2017)
AT BATS — 92, Ken Griffey Jr. (1989)
RUNS — 22, Julio Cruz (1979)
HITS — 35, Carlos Guillen (1999)
DOUBLES — 11, Mitch Haniger (2017)
TRIPLES — 5, Harold Reynolds (1989)
HOME RUNS — 9, Michael Morse (2013)
RUNS BATTED IN — 27, Raul Ibañez (2005)
WALKS — 19, Alvin Davis (1987)
STRIKEOUTS — 25, Richie Sexson (2005)
STOLEN BASES — 14, Julio Cruz (1979), 1 CS
LONGEST HITTING STREAK — 19, Ichiro (2005)
BATTING AVERAGE (min 50 AB) — .492, Michael

PITCHING (Individual Spring)

GAMES — 14, Ayala (1994); Mesa (1999) WINS — 4, 5x, last: Moyer (1999); Garcia (1999) LOSSES — 4, Wheelock (1977) & Jones (1992) ERA (min. 20 IP) — 0.44, Matt Young (1983) INNINGS — 33.2, Steve Trout (1988) WALKS — 20, Bob Galasso (1977) STRIKEOUTS — 29, Freddy Garcia (1999)

GENERAL (Club)

MOST RUNS, GAME — 19, vs. OAK (3/22/78)
MOST RUNS, GAME, OPP. — 24, at MIL (3/13/17)
MOST CONSECUTIVE WINS — 10 (2/23-3/4/13)
MOST CONSECUTIVE LOSSES — 9 (3/15-23/87)
NO-HITTERS — 1, vs. OAK (3/14/84)
SHUTOUTS — 34, last done vs. LAA (3/17/18)

MARINERS SPRING TRAINING ATTENDANCE RECORDS

Year	Att. D	ates	Avg.	<u>Year</u>	Att. C	ates	Avg.
1977	N/A			1995	25,159	6	4,193
1978	N/A			1996	97,073	13	7,467
1979	11,778	12	982	1997	126,233	15	8,416
1980	8,147	10	815	1998	120,922	16	7,558
1981	12,381	14	884	1999	117,295	15	7,820
1982	15,448	10	1,556	2000	107,611	14	7,687
1983	13,913	10	1,391	2001	124,553	15	8,304
1984	19,856	14	1,418	2002	145,146	15	9,676
1985	30,223	13	2,325	2003	89,549	13	6,888
1986	27,855	12	2,321	2004	136,170	14	9,726
1987	40,515	14	2,894	2005	135,013	15	9,001
1988	55,824	16	3,489	2006	117,866	15	7,858
1989	60,513	15	4,034	2007	129,269	18	8,079
1990	16,418	7	2,345	2008	124,960	14	8,926
1991	46,471	11	4,225	2009	120,924	17	7,113
1992	46,776	12	3,898	2010	120,358	15	8,024
1993	All road ga	mes		2011	112,338	16	7,021
1994	94,642	13	7,280	2012	102,681	16	6,418

rear	Att.	Dates	Avg.
2013	107,894	16	6,743
2014	111,614	14	7,972
2015	132,519	16	8,282
2016	150,846	18	8,380
2017	135,401	18	7,522
2018	118,851	16	7,428

TOP 10 HOME CROWDS

13,366 vs. CHC (3/12/04) 13,171 vs. ARI (3/28/04) 13,060 vs. CHC (3/23/02) 13,055 vs. LAD (3/15/15) 13,048 vs. ARI (3/22/02) 12,758 vs. SF (3/15/02) 12,711 vs. ARI (3/19/08) 12,601 vs. CHC (3/24/18) 12,367 vs. COL (3/13/04) 12,358 vs. CHC (3/18/17)

OCELLANEOU

2018 SPRING TRAINING STATISTICS

	20	. •	U .						-	•						
NAME Adama	AVG	G	AB	R	H	2B	3B	HR	RBI	HBP	BB	SO_	SB	CS	OBP	SLG
Adams Amaral	.000 .286	8	2 7	0 2	0 2	0 1	0	0	0 1	0	0	2	0	0	.000 .375	.000
Andreoli	.167	19	30	3	5	ò	ŏ	ŏ	ó	Ó	6	14	ĭ	2	.306	.167
Aplin	.200	7	10	2	2	0	0	0	0	0	3	3	0	1	.385	.200
Beckham	.340	19	47 27	11	16	5	1	1 0	2	3	5	6 9	1	0	.436	.553
Bishop Brigman	.000	16 5	6	5 1	10 0	1 0	1 0	0	2	1 0	1 0	4	1 0	0	.400 .000	.481
Cano	.406	12	32	3	13	3	ő	1	4	ő	3	3	Ö	Ö	.457	.594
Cooke	.000	1	1	1	0	0	0	0	0	Ō	0	Ō	0	0	.000	.000
Cruz	.200	11	25	4	5	0	0	2	4	1	6	7	0	0	.375	.440
eCarlo ford	.667 .259	7 24	6 54	1	4 14	0	0	0	1	0	1	1 10	0	0	.625 .385	.667 .500
reitas	.238	11	21	8 1	5	7 0	0	0	10 1	1	10 0	5	0	1	.273	.238
iamel	.250	4	12	ż	3	ő	ĭ	ő	i	ò	ő	2	ő	ó	.250	.417
Sosewisch	.148	18	27	3	4	1	0	1	3	0	1	10	0	0	.179	.296
lague	.294	12	17	1	5	0	0	1	2	0	1	.3	0	0	.333	.471
laniger lealv	.200	13 7	40 16	3	8 4	3 2	0	1 0	3	0	4	15 5	0	2	.273	.350 .375
lelder	.500	3	2	0	1	0	0	0	0	0	0	1	0	0	.500	.500
leredia	.233	19	43	4	10	4	ĭ	ŏ	2	ĭ	9	8	1	1	.370	.372
imenez	.286	8	7	1	2	0	0	0	0	0	0	1	0	0	.286	.286
ake	.148	11	27	2	4	1	1	0	2	0	3	9	1	0	.226	.259
arsen aw	.000 .200	2 5	1 5	0 1	0 1	0	0	0	0	0	0	1	0	0	.000	.000
iberato	.250	9	4	2	i	ő	ő	ő	0	ő	Ö	2	Ö	1	.250	.250
Mariscal	.250	4	4	1	1	ō	0	0	ō	ō	ō	2	0	0	.250	.250
Marjama	.300	19	40	7	12	4	0	2	6	1	5	8	2	0	.391	.550
lejias-Brean	.083	9	12	1	1	0	0	1	4	0	0	4	0	0	.083	.333
lendoza liller	.333 .259	10 12	6 27	2	2	1 0	0	0	1 5	0	1	1 7	0	0	.375	.500 .259
Morales	.000	2	1	1	ó	0	ő	0	0	0	ò	ó	0	Ó	.000	.000
Norgan	.000	1	1	0	0	0	0	0	0	0	0	0	0	0	.000	.000
lotter	.297	25	64	7	19	7	1	2	14	0	3	17	6	2	.324	.531
Muno liguwanhuis	.320 .250	16	25 32	7	8	3	1	0	2 7	0	3 2	9	0	0	.393 .286	.520
lieuwenhuis Idom	.333	18 3	32	6 1	8 1	1 0	0	3 0	1	0	1	10	0	0	.500	.563 .333
jeda	.000	2	0	Ó	ò	0	ő	0	ó	0	i	0	0	0	1.000	.000
erkins	.308	10	26	2	8	0	0	0	1	0	1	4	1	1	.333	.308
izzano	.000	1	1	0	0	0	0	0	0	0	0	0	0	0	.000	.000
izzo omine	.000	2 19	2 46	0 4	0 11	0 1	0	0 1	1 7	0	0	1 14	0 3	0	.000 .265	.000 .326
losa	.000	2	46 2	0	0	0	0	Ó	ó	0	0	14	0	0	.205	.000
eager	.292	17	48	7	14	3	ő	1	5	1	4	10	0	0	.358	.417
egura	.405	16	42	7	17	2	ĭ	2	10	ó	6	10	3	0	.469	.643
Shank	.000	7	8	1	0	0	0	0	0	0	0	2	0	0	.000	.000
Solano	.000	1	1	0	0	0	0	0	0	0	0	1	0	0	.000	.000
lordon Juzuki	.309	19 5	55 10	12 1	17 0	2	1 0	3 0	7 0	0	2	10 5	3 0	1 0	.333 .167	.545 .000
C. Taylor	.444	8	9	2	4	ő	ő	ő	2	ő	0	1	Ö	Ö	.444	.444
. Taylor	.000	1	0	1	0	ō	ō	ō	ō	0	Ĩ	Ó	ō	0	1.000	.000
incej	.216	23	37	3	8	2	1	1	.7	0	1	6	3	0	.237	.405
'ogelbach Valton	.407 .400	22	54	13	22	7	0	7	15	1	13	11	0	0	.529	.926
				Λ.	2	4	0	Λ.	0						400	con
Vhite	.200	4 12	5 15	0	2	1 0	0	0	0	0	0 1	2	0 1	0	.400	.600
Vhite Zunino	.200 .395	12 17	15 43	3 8	2 3 17	0 2	0	0 5	2 12	0 1	1 4	4 11	1	0	.235 .458	.600 .200 .791
Zunino EAM	.200 .395	12 17 32	15 43 1088	3 8 164	2 3 17 301	0 2 64	0 0 10	0 5 37	12 151	0 1 13	1 4 108	4 11 276	1 0 30	0 0 13	.235 .458 .345	.600 .200 .791 .456
Zunino TEAM DPPONENTS	.200 .395 .277 .269	12 17 32 32	15 43 1088 1115	3 8 164 168	2 3 17 301 300	0 2 64 63	0 0 10 7	0 5 37 43	12 151 155	0 1 13 10	1 4 108 90	4 11 276 278	1 0 30 22	0 0 13 8	.235 .458 .345 .326	.600 .200 .791 .456
'unino EAM DPPONENTS IAME	.200 .395 .277 .269 W-L	12 17 32 32 ERA	15 43 1088 1115 G	3 8 164 168 GS	2 3 17 301	0 2 64 63 IP	0 0 10 7 H	0 5 37 43 R	12 151 155 ER	0 1 13 10 HR	1 4 108 90 HBP	4 11 276 278 BB	1 0 30 22 SO	0 0 13 8 WP	.235 .458 .345 .326	.600 .200 .791 .456 .454 AVG
Cunino EAM DPPONENTS IAME Utavilla	.200 .395 .277 .269 W-L	12 17 32 32 ERA 1.69	15 43 1088 1115 G	3 8 164 168 GS	2 3 17 301 300 SV	64 63 IP 10.2	0 0 10 7 H 3	0 5 37 43 R 2	2 12 151 155 ER 2	0 1 13 10 HR	1 4 108 90 HBP	4 11 276 278 BB 2	1 0 30 22 S0 14	0 0 13 8 WP	.235 .458 .345 .326 BK	.600 .200 .791 .456 .454 AVG
unino EAM PPONENTS AME Itavilla Ivarez MLB	.200 .395 .277 .269 W-L 1-1 0-1	12 17 32 32 ERA	15 43 1088 1115 G 11 7	3 8 164 168 GS 0	2 3 17 301 300 SV	0 2 64 63 IP 10.2 7.1	0 0 10 7 H 3 7	0 5 37 43 R 2 6	2 12 151 155 ER 2 6	0 1 13 10 HR 0 1	1 4 108 90 HBP 0 0	4 11 276 278 BB 2 6	1 0 30 22 SO 14 11	0 0 13 8 WP 0 0	.235 .458 .345 .326 BK 0 0	.600 .200 .791 .456 .454 AVG .083 .241
unino EAM PPONENTS AME Itavilla Ivarez MLB nderson	.200 .395 .277 .269 W-L	12 17 32 32 ERA 1.69 7.36 0.96	15 43 1088 1115 G	3 8 164 168 GS 0 0 0	2 3 17 301 300 SV 1 0 0	64 63 IP 10.2 7.1 0.0 9.1	0 0 10 7 H 3 7 4 5	0 5 37 43 R 2	2 12 151 155 ER 2	0 1 13 10 HR 0 1 0	1 4 108 90 HBP 0 0 2 1	4 11 276 278 BB 2	1 0 30 22 SO 14 11 0 9	0 0 13 8 WP 0 0 0	.235 .458 .345 .326 BK 0 0	.600 .200 .791 .456 .454 AVG .083 .241 .800 .161
unino EAM IPPONENTS IAME Itavilla Ivarez MLB Irmstrong Irmstrong	.200 .395 .277 .269 W-L 1-1 0-1 0-0 0-0	12 17 32 32 ERA 1.69 7.36 0.96 5.40	15 43 1088 1115 G 11 7 1 7	3 8 164 168 GS 0 0 0 0	2 3 17 301 300 SV 1 0 0 1 0	64 63 IP 10.2 7.1 0.0 9.1 1.2	0 0 10 7 H 3 7 4 5	0 5 37 43 R 2 6 5 1	2 12 151 155 ER 2 6 3 1	0 1 13 10 HR 0 1 0 1 0	1 4 108 90 HBP 0 0 2 1 0	4 11 276 278 BB 2 6 0 3 1	1 0 30 22 SO 14 11 0 9	0 0 13 8 WP 0 0 0 1 2	.235 .458 .345 .326 BK 0 0 0	.600 .200 .791 .456 .454 AVG .083 .241 .800 .161 .250
unino EAM PPONENTS IAME Itavilla Ivarez MLB nderson rmstrong annister ergman	.200 .395 .277 .269 W-L 1-1 0-1 0-0 0-0 0-0	12 17 32 32 ERA 1.69 7.36 0.96 5.40 4.97	15 43 1088 1115 G 11 7 1 7 1 5	3 8 164 168 GS 0 0 0 0	2 3 17 301 300 SV 1 0 0 1 0	0 2 64 63 IP 10.2 7.1 0.0 9.1 1.2 12.2	0 0 10 7 H 3 7 4 5 2 19	0 5 37 43 R 2 6 5 1 1	2 12 151 155 ER 2 6 3 1 1 7	0 1 13 10 HR 0 1 0 1 0	1 4 108 90 HBP 0 0 2 1 0 0	4 11 276 278 BB 2 6 0 3 1 2	1 0 30 22 SO 14 11 0 9 2 10	0 0 13 8 WP 0 0 0 1 2 0	.235 .458 .345 .326 BK 0 0 0 0	.600 .200 .791 .456 .454 AVG .083 .241 .800 .161 .250
unino EAM PPONENTS AME Itavilla Ivarez MLB nderson rmstrong annister ergman onnell	.200 .395 .277 .269 W-L 1-1 0-1 0-0 0-0 0-0 0-2 0-1	12 17 32 32 ERA 1.69 7.36 0.96 5.40 4.97 9.00	15 43 1088 1115 G 11 7 1 7 1 7 5 5	3 8 164 168 GS 0 0 0 0 0	2 3 17 301 300 SV 1 0 0 1 0 0	0 2 64 63 IP 10.2 7.1 0.0 9.1 1.2 12.2 6.0	0 0 10 7 H 3 7 4 5 2 19	0 5 37 43 R 2 6 5 1 1 10 6	2 12 151 155 ER 2 6 3 1 1 7 6	0 1 13 10 HR 0 1 0 1 0 1 4	1 4 108 90 HBP 0 0 2 1 0 0 0	4 11 276 278 BB 2 6 0 3 1 2 0	1 0 30 22 SO 14 11 0 9 2 10 7	0 0 13 8 WP 0 0 0 1 2 0 0	.235 .458 .345 .326 BK 0 0 0 0 0	.600 .200 .791 .456 .454 AVG .083 .241 .800 .161 .250 .365 .345
unino EAM PPONENTS AME Itavilla Ivarez MLB nderson rmstrong annister ergman onnell radford	.200 .395 .277 .269 W-L 1-1 0-1 0-0 0-0 0-0	12 17 32 32 ERA 1.69 7.36 0.96 5.40 4.97	15 43 1088 1115 G 11 7 1 7 1 7 1 5 5	3 8 164 168 GS 0 0 0 0	2 3 17 301 300 SV 1 0 0 1 0	0 2 64 63 IP 10.2 7.1 0.0 9.1 1.2 12.2 6.0 10.2	0 0 10 7 H 3 7 4 5 2 19	0 5 37 43 R 2 6 5 1 1 10 6 8	2 12 151 155 ER 2 6 3 1 1 7 6 8	0 1 13 10 HR 0 1 0 1 0 1 4 2	1 4 108 90 HBP 0 0 2 1 0 0	4 11 276 278 BB 2 6 0 3 1 2	1 0 30 22 SO 14 11 0 9 2 10 7	0 0 13 8 WP 0 0 0 1 2 0	.235 .458 .345 .326 BK 0 0 0 0	.600 .200 .791 .456 .454 AVG .083 .241 .800 .161 .250 .365 .345
unino EAM PPONENTS AME Itavilla varez MLB nderson mister ergman onnell radford ook e Jong	.200 .395 .277 .269 W-L 1-1 0-1 0-0 0-0 0-2 0-1 0-1 0-1 0-0	12 17 32 32 ERA 1.69 7.36 0.96 5.40 4.97 9.00 6.75 12.86 4.50	15 43 1088 1115 G 11 7 1 7 1 5 5 9 8 8	3 8 164 168 GS 0 0 0 0 0 0 0 0	2 3 17 301 300 SV 1 0 0 0 1 0 0 0	0 2 64 63 IP 10.2 7.1 0.0 9.1 1.2 12.2 6.0 10.2 7.0 6.0	0 0 10 7 H 3 7 4 5 2 19 10 13 14 6	0 5 37 43 R 2 6 5 1 1 10 6 8 10 5	2 12 151 155 ER 2 6 3 1 1 7 6 8 10 3	0 1 13 10 HR 0 1 0 1 0 1 4 2 2 0	1 4 108 90 HBP 0 0 2 1 1 0 0 0 0 0 0 0 0 0 0	4 11 276 278 BB 2 6 0 3 1 1 2 0 2 7	1 0 30 22 SO 14 11 0 9 2 10 7 9 10 2	0 0 13 8 WP 0 0 0 1 1 2 0 0 0 0 0	.235 .458 .345 .326 BK 0 0 0 0 0 0	.600 .200 .791 .456 .454 AVG .083 .241 .800 .161 .250 .365 .345 .310 .400
Inino SAM PPONENTS AME tavilla varez MLB derson mstrong annister ergman onnell radford ook e b Jong láz	.200 .395 .277 .269 W-L 1-1 0-1 0-0 0-0 0-2 0-1 0-1 0-0 0-0	12 17 32 32 ERA 1.69 7.36 5.40 4.97 9.00 6.75 12.86 4.50 3.00	15 43 1088 1115 G 11 7 1 7 1 5 9 8 3 10	3 8 164 168 0 0 0 0 0 0 0 0 0 0 0 0	2 317 301 300 SV 1 0 0 0 1 1 0 0 0	0 2 64 63 IP 10.2 7.1 0.0 9.1 1.2 12.2 6.0 10.2 7.0 6.0 9.0	0 0 10 7 H 3 7 4 5 2 19 10 13 14 6 3	0 5 37 43 R 2 6 5 1 1 10 6 8 10 5 3	2 12 151 155 ER 2 6 3 1 1 7 6 8 10 3	0 13 10 HR 0 1 0 1 0 1 4 2 2 0 1 1 2	1 4 108 90 HBP 0 0 2 1 1 0 0 0 0 0 0 0	4 11 276 278 BB 2 6 0 3 1 1 2 0 2 7 1 1 3	1 0 30 22 SO 14 11 0 9 2 10 7 9 10 2 11	0 0 13 8 WP 0 0 0 1 2 0 0 0 0 0	.235 .458 .345 .326 BK 0 0 0 0 0 0 0	.600 .200 .791 .456 .454 AVG .083 .241 .800 .161 .250 .365 .345 .345 .340 .231
unino EAM PPUNENTS AME Itavilia Varez MLB nderson mrstrong annister ergman onnell radford ook e Jong laz ledge	.200 .3955 .277 .269 W-L 1-1 0-1 0-0 0-0 0-2 0-1 0-1 0-0 0-0	12 17 32 32 82 1.69 7.36 0.96 5.40 4.97 9.00 6.75 12.86 4.50 3.00 10.80	15 1088 1115 G 111 7 1 1 7 1 5 5 9 8 3 10 2	3 8 164 168 0 0 0 0 0 0 0 0 0 0 0 0 0 0 0	2 317 301 300 SV 1 0 0 0 1 0 0 0 1 0 0 0	0 2 64 63 IP 10.2 7.1 0.0 9.1 1.2 12.2 6.0 10.2 7.0 6.0 9.0 1.2	0 0 10 7 H 3 7 4 5 2 19 10 13 14 6 3 3	0 5 37 43 R 2 6 5 1 1 10 6 8 10 5 3 3	2 12 151 155 ER 2 6 3 1 1 7 6 8 10 3 3 3 2	0 1 13 10 HR 0 1 0 1 0 1 4 2 0 0 1 1 2 1	1 4 4 108 90 HBP 0 0 2 1 1 0 0 0 0 0 0 0 0 0 0 0 0 0 0 0	4 111 276 278 BB 2 6 0 0 3 1 1 2 0 0 2 7 1 1 3 0 0	1 0 30 22 SO 14 11 0 9 2 10 7 9 10 2 11 2	0 0 13 8 WP 0 0 0 1 2 2 0 0 0 0 0 0 1 0 0 0 0 0 0 0	.235 .458 .345 .326 BK 0 0 0 0 0 0 0	.600 .200 .791 .456 .454 AVG .083 .241 .800 .161 .250 .365 .345 .310 .400 .231 .100 .375
unino EAM PPUNENTS AME Iliavilla Ivarez MLB Inderson Imistrong annister ergman onnell radford ook e Jong laz liedge erber	.200 .395 .277 .269 W-L 1-1 0-1 0-0 0-0 0-2 0-1 0-1 0-0 0-0	12 17 32 32 ERA 1.69 7.36 5.40 4.97 9.00 6.75 12.86 4.50 3.00	15 1088 1115 G 111 7 1 5 5 9 8 3 10 2 2	3 164 168 6S 0 0 0 0 0 0 0 0 0 0 0 0 0 0 0 0 0 0	2 317 301 300 SV 1 0 0 0 1 1 0 0 0	0 2 64 63 IP 10.2 7.1 0.0 9.1 1.2 12.2 6.0 10.2 7.0 6.0 9.0	0 0 10 7 H 3 7 4 5 2 19 10 13 14 6 3 3 4	0 5 37 43 R 2 6 5 1 1 10 6 8 10 5 3 2 2	2 12 151 155 ER 2 6 3 1 1 1 7 6 8 10 3 3 3 2 3	0 1 13 10 HR 0 1 0 1 0 1 4 2 2 0 1 1 2	1 4 4 108 90 HBP 0 0 0 0 0 0 0 0 0 0 0 0 0 0 0 0 0 0 0	4 11 276 278 BB 2 6 0 3 1 1 2 0 2 7 1 1 3	1 0 30 22 SO 14 11 0 9 2 10 7 9 10 2 11 2	0 0 13 8 WP 0 0 0 1 2 0 0 0 0 0	.235 .458 .345 .326 BK 0 0 0 0 0 0 0	.600 .200 .791 .456 .454 AVG .083 .241 .800 .161 .250 .365 .345 .310 .400 .231 .100 .375 .800
unino EAM PPUNENTS AME Itavilla Varez MLB Iderson Imistrong Iderson I	.200 .395 .277 .269 W-L 1-1 0-0 0-0 0-0 0-2 0-1 0-1 0-0 0-0 0-0 0-0	12 17 32 32 ERA 1.69 7.36 5.40 4.97 9.00 6.75 12.86 4.50 10.80 81.00 0.00 5.14	15 43 1088 1115 G 11 7 7 1 7 1 5 5 9 8 8 3 10 2 1 1	3 164 168 6S 0 0 0 0 0 0 0 0 0 0 0 0 0 0 0 0 0 0	2 3 17 300 SV 1 0 0 1 0 0 0 1 0 0 0 0 0 0	0 2 64 63 IP 10.2 7.1 1.2.2 6.0 10.2 7.0 6.0 9.0 1.2 0.1 1.2 0.1	0 0 10 7 H 3 7 4 5 2 19 10 13 14 6 3 3 4 4 0 7	0 5 37 43 R 2 6 5 1 1 10 6 8 10 5 3 2 3 3 0 4	2 121 151 155 ER 2 6 3 1 1 7 6 8 8 10 3 3 3 2 3 3 4	0 133 10 HR 0 1 1 0 1 4 2 2 0 1 1 2 1 0 0 1 1 0 0 1 1 0 0 1 0 0 1 0 0 0 0	1 4 108 90 HBP 0 0 0 2 2 1 1 0 0 0 0 0 0 0 0 0 0 0 0 0	4 11 276 278 BB 2 6 0 3 3 1 1 2 0 0 2 7 1 1 3 0 0 2 7	1 0 30 22 SO 14 11 0 9 2 10 7 9 10 2 11 2 11 2	0 0 13 8 WP 0 0 0 1 1 2 0 0 0 0 0 0 0 0 0 0 0 0 0 0	.235 .458 .345 .326 BK 0 0 0 0 0 0 0 0 0	.600 .200 .791 .456 .454 AVG .083 .241 .800 .161 .250 .365 .345 .310 .400 .231 .100 .375 .800 .000
unino EAM PPONENTS AME Itavilla Ivarez MLB Iderson mistrong annister ergman onnell rardford ook e Jong ledge erber erber erber lillies oeddel MLB	.200 .395 .277 .289 W-L 1-1 0-1 0-0 0-0 0-2 0-1 0-1 0-0 0-0 0-0 0-0 0-0 0-0	12 17 32 32 ERA 1.69 7.36 5.40 4.97 9.00 6.75 12.86 4.50 3.00 0.00 5.14 0.00	15 43 1088 1115 G 111 7 1 7 1 7 1 5 5 9 8 8 3 100 2 2 1 2 7	3 164 168 0 0 0 0 0 0 0 0 0 0 0 0 0 0 0 0 0 0 0	2 3 17 301 300 SV 1 0 0 0 1 0 0 0 0 0 0 0 0 0 0 0 0 0 0	0 2 64 63 IP 10.2 7.1 0.0 9.1 1.2 12.2 6.0 10.2 7.0 6.0 9.0 1.1 1.1 7.0 1.1	0 0 10 7 H 3 7 4 5 2 19 10 13 14 6 3 3 4 0 7	0 5 37 43 R 2 6 5 1 1 10 6 8 8 10 5 3 2 3 0 4 4 0	2 12 151 155 ER 2 6 3 1 1 7 6 8 10 3 3 3 2 3 3 0 4 0	0 133 10 HR 0 1 1 0 1 4 2 2 0 0 1 1 2 0 0 1 1 0 0 1 0 0 1 0 0 0 0	1 4 108 90 HBP 0 0 0 2 2 1 1 0 0 0 0 0 0 0 0 0 0 0 0 0 0 0 0 0 0	4 11 276 278 BB 2 6 0 3 3 1 1 2 0 2 7 7 1 1 3 0 0 1 0	1 0 30 22 SO 14 11 0 9 2 10 7 9 10 2 11 2 11 0 7	0 0 13 8 WP 0 0 0 1 1 2 2 0 0 0 0 0 0 0 0 0 0 0 0 0	.235 .458 .345 .326 BK 0 0 0 0 0 0 0 0 0 0 0 0 0	.600 .200 .791 .456 .454 AVG .083 .241 .800 .161 .250 .365 .345 .310 .400 .231 .100 .375 .800 .000
unino EAM PPONENTS AME Itavilla Varez MLB Iderson Innister ergman onnell radford ook e Jong iaz ledge erther iillies oeddel TM onzales	.200 .395 .277 .289 W-L 1-1 0-0 0-0 0-2 0-1 0-1 0-0 0-0 0-0 0-0 0-0 0-0 0-0 0-0	12 17 32 32 ERA 1.69 7.36 0.96 5.40 4.97 9.00 6.75 12.86 4.50 3.00 10.80 81.00 0.00 5.14 0.00 5.14	15 43 1088 1115 G 111 7 1 7 1 1 5 5 9 8 3 10 2 1 1 2 7	3 8 164 168 0 0 0 0 0 0 0 0 0 0 0 0 0 0 0 0 0 0 0	2 3 17 301 300 SV 1 0 0 0 1 0 0 0 0 0 0 0 0 0 0 0 0 0 0	0 2 64 63 IP 10.0 9.1 1.2 12.2 6.0 10.2 7.0 6.0 9.0 1.2 1.1 7.0 1.1 1.2 0.0	0 0 10 7 H 3 7 4 5 2 19 10 13 14 6 3 3 4 0 7 7	0 5 37 43 R 2 6 5 1 1 10 6 8 8 10 5 3 2 2 3 0 4 0 0 6	2 12 151 155 ER 2 6 3 1 1 7 6 8 8 10 3 3 2 3 3 0 4 0 6	0 13 10 HR 0 1 0 1 1 4 2 0 0 1 1 2 1 0 0 1 1 0 1 0 1 0 1 0 1 0	1 4 108 90 HBP 0 0 2 1 1 0 0 0 0 0 0 0 0 0 0 0 0 0 0 0	4 11 276 278 BB 2 6 6 0 3 3 1 2 2 7 7 7 1 3 0 0 1 0 0 0 1 0 0 0 0 0 0 0 0 0 0 0	1 0 30 22 SO 14 11 0 9 2 10 7 9 10 2 11 2 11 2 1 1 2	0 0 13 8 WP 0 0 0 0 1 1 2 0 0 0 0 0 0 1 1 0 0 0 0 0	.235 .458 .345 .326 .326 .326 .0 .0 .0 .0 .0 .0 .0 .0 .0 .0 .0 .0 .0	.600 .200 .791 .456 .454 AVG .083 .241 .800 .161 .250 .365 .345 .310 .400 .231 .100 .000 .241 .800 .231
unino EAM PPONENTS AME Itavilla Ivarez MLB Inderson Imstrong Innister Iradford Ook Ook Ook Illides Il	.200 .395 .277 .289 W-L 1-11 0-0 0-0 0-2 0-1 0-1 0-0 0-0 0-0 0-0 0-0 0-0 0-0 0-0	12 17 32 32 1.69 7.36 5.40 4.97 9.00 10.80 81.00 0.00 2.08 3.60	15 43 1088 1115 G 11 7 1 7 1 7 1 7 1 5 5 9 8 3 3 10 2 2 7 1 1 2 7	3 164 168 0 0 0 0 0 0 0 0 0 0 0 0 0 0 0 0 0 0 0	2 3 17 301 300 SV 1 0 0 0 1 1 0 0 0 0 0 0 0 0 0 0 0 0 0	0 2 2 64 63 IP 10.2 7.1 0.0 9.1 1.2 12.2 6.0 9.0 10.2 7.0 10.1 1.1 1.2 1.2 1.2 1.2 1.2 1.2 1.2 1.2 1	0 0 0 10 7 4 5 2 19 10 13 14 6 3 3 4 0 7 0 0 2 2 5 5	0 5 37 43 R 2 6 5 1 1 10 6 8 8 10 5 3 2 3 0 4 0 6 2	2 12 151 155 ER 2 6 3 1 1 1 7 6 8 8 10 3 3 2 3 3 0 4 0 6 6 2	0 1 13 10 HR 0 1 0 1 0 1 2 2 0 0 1 1 2 0 0 1 1 0 0 1 0 0 1 0 0 0 0	1 4 108 90 HBP 0 0 2 1 1 0 0 0 0 0 0 0 0 0 0 0 0 0 0 0	4 11 276 278 BB 2 6 0 3 1 1 2 2 0 2 7 7 1 3 0 0 1 0 0 1 0 0 1 0 0 0 1 0 0 0 0 0	1 30 30 22 SO 14 11 0 9 2 10 7 9 10 2 11 2 1 0 7 9 10 7 9 10 7 9 10 11 11 11 12 13 14 15 15 15 16 16 16 16 16 16 16 16 16 16	0 0 13 8 WP 0 0 0 1 1 2 0 0 0 0 0 0 1 0 0 0 0 0 0 0	.235 .458 .345 .326 .326 .326 .0 .0 .0 .0 .0 .0 .0 .0 .0 .0 .0 .0 .0	.600 .200 .791 .456 .454 AVG .083 .241 .800 .161 .250 .345 .310 .400 .231 .100 .375 .800 .000 .241 .000
unino EAM PPONENTS AME Itavilla Varez MLB Iderson Innister ergman onnell aradford ook e Jong iaz lledge erber iillies oeddel TM onzales ermandez erman	.200 .395 .277 .289 W-L 1-1 0-0 0-0 0-2 0-1 0-1 0-0 0-0 0-0 0-0 0-0 0-0 0-0 0-0	12 17 32 32 ERA 1.69 7.36 0.96 5.40 4.97 9.00 6.75 12.86 4.50 3.00 0.00 0.00 5.14 0.00 2.08 3.60 27.00	15 43 1088 1115 G 11 7 1 7 1 5 5 9 8 8 3 10 2 2 7 7 1 7	3 8 164 168 0 0 0 0 0 0 0 0 0 0 0 0 0 0 0 0 0 0 0	2 3 17 301 300 SV 1 0 0 0 1 0 0 0 0 0 0 0 0 0 0 0 0 0 0	0 64 63 IP 10.2 7.1 0.0 9.1 1.2 12.2 6.0 10.2 7.0 9.0 1.1 1.1 7.0 9.1 1.1 7.0 9.0 1.1 1.1 7.0 9.0 1.1 1.1 1.1 1.1 1.1 1.1 1.1 1.1 1.1 1	0 0 10 7 H 3 7 4 5 2 19 10 13 14 6 3 3 4 0 7 0 2 2 5 2	0 5 37 43 R 26 5 1 1 10 6 8 10 5 3 2 2 3 0 4 0 6 2 3	2 12 151 155 ER 2 6 3 1 1 7 6 8 8 10 3 3 2 3 3 0 4 0 6	0 13 10 HR 0 1 0 1 1 4 2 0 0 1 1 2 1 0 0 1 1 0 1 0 1 0 1 0 1 0	1 4 108 90 HBP 0 0 2 1 1 0 0 0 0 0 0 0 0 0 0 0 0 0 0 0	4 11 276 278 BB 2 6 6 0 3 3 1 2 2 7 7 7 1 3 0 0 1 0 0 0 1 0 0 0 0 0 0 0 0 0 0 0	1 0 30 22 SO 14 11 0 9 2 10 7 9 10 2 11 2 11 2 1 1 2	0 0 13 8 WP 0 0 0 0 1 1 2 0 0 0 0 0 0 1 1 0 0 0 0 0	.235 .458 .345 .326 BK 0 0 0 0 0 0 0 0 0 0 0 0 0 0 0 0 0 0	.600 .200 .791 .456 .454 AVG .083 .241 .800 .161 .250 .365 .345 .310 .400 .231 .100 .000 .234 .000 .234 .000 .234 .000 .234 .000 .234 .000 .000 .000 .000 .000 .000 .000 .0
unino EAM PPONENTS AME Itavilla Itavil	.200 .395 .277 .289 W-L 1-1 0-0 0-0 0-2 0-1 0-1 0-0 0-0 0-0 1-1 1-0-0 0-0 0-0 1-1 1-1	12 17 32 32 1.69 7.36 5.40 4.97 9.00 10.80 81.00 0.00 2.08 3.60	15 43 1088 1115 G 11 7 1 7 1 5 5 9 8 8 3 10 2 2 7 7 1 7	3 164 168 0 0 0 0 0 0 0 0 0 0 0 0 0	2 3 17 301 300 SV 1 0 0 0 1 0 0 0 0 0 0 0 0 0 0 0 0 0 0	0 64 63 IP 10,2 7,1 0,0 11,2 12,2 6,0 10,2 7,0 6,0 9,0 1,2 0,1 1,1 7,0 1,1 1,2 1,2 1,0 1,0 1,0 1,0 1,0 1,0 1,0 1,0 1,0 1,0	0 0 10 7 H 3 7 4 5 2 19 10 13 14 6 3 3 3 4 4 0 7 7 0 2 2 2 6 6 7 7 0 7 0 7 0 7 0 7 0 7 0 7 0 0 7 0 0 7 0	0 5 37 43 R 2 6 5 1 1 10 6 8 8 10 5 3 3 2 3 4 0 0 4 0 0 0 0 0 0 0 0 0 0 0 0 0 0 0	2 12 151 155 ER 2 6 3 1 1 1 7 6 8 8 10 3 3 3 2 2 3 0 4 0 6 6 2 1 1 1 1 1 1 1 1 1 1 1 1 1 1 1 1 1	0 13 10 HR 0 1 0 1 0 1 2 0 1 2 1 0 0 1 1 0 0 1 1 0 0 1 1 0 0 1 1 0 0 0 1 1 0 0 0 1 0 0 1 0 0 1 0 0 1 0 0 1 0 0 1 0 1 0 1 0 1 0 1 0 1 0 1 0 1 0 1	1 4 108 90 HBP 0 0 0 2 1 1 0 0 0 0 0 0 0 0 0 0 0 0 0 0	4 11 276 278 BB 2 6 0 3 3 1 1 2 2 7 7 1 3 0 0 2 2 7 1 0 0 0 1 0 0 0 0 0 0 0 0 0 0 0 0 0 0	10 30 22 SO 14 11 0 9 10 7 7 9 10 2 11 2 1 1 2 1 1 2 1 1 2 1 1 1 2 1 1 1 1 2 1	0 0 13 8 WP 0 0 0 1 1 2 0 0 0 0 0 0 0 0 0 0 0 0 0 0	.235 .458 .345 .326 .326 .326 .0 .0 .0 .0 .0 .0 .0 .0 .0 .0 .0 .0 .0	.600 .200 .791 .456 .454 AVG .083 .241 .800 .161 .230 .365 .345 .310 .231 .100 .000 .231 .100 .200 .200 .200 .200 .200 .200 .20
unino EAM PPONENTS AME Itavilla Itavil	.200 .395 .277 .289 W-L 0-1 0-0 0-0 0-2 0-1 0-0 1-1 0-0 0-0 0-0 0-0 0-0 0-0 0-0	12 177 32 32 1.699 7.36 5.40 4.97 9.00 6.75 12.86 4.50 3.00 0.00 0.00 2.08 3.60 27.00 27.00 0.568 0.00	15 43 1088 1115 G 11 7 7 1 5 5 9 8 8 3 10 2 2 7 1 1 2 7 1 1 5 5 9 8 3 3 1 1 1 5 2 7 1 1 7 1 7 1 1 1 1 2 7 1 1 1 1 2 7 1 1 1 1	3 164 168 GS 0 0 0 0 0 0 0 0 0 0 0 0 0	2 3 17 301 300 5V 1 0 0 1 0 0 0 0 0 0 0 0 0 0 0 0 0 0 0	0 64 63 IP 10.2 7.1 0.0 11.2 12.2 6.0 10.2 7.0 6.0 9.0 1.2 0.1 1.1 7.0 1.1 1.1 1.2 6.0 0.1 1.1 1.1 1.1 1.1 1.1 1.1 1.1 1.1 1	0 0 10 7 H 3 7 4 5 2 19 10 13 14 6 3 3 4 4 0 7 7 0 22 5 2 6	0 5 37 43 R 2 2 6 5 1 1 10 6 6 8 10 0 5 3 2 2 3 0 0 4 4 0 0 6 2 2 3 5 5 0 0 0	2 12 151 155 ER 2 6 3 1 1 7 6 8 10 3 3 2 2 3 0 4 4 0 0 6 6 2 1	0 13 13 10 HR 0 1 1 0 1 1 4 2 2 1 0 0 1 1 2 1 0 0 1 1 0 0 1 1 0 0 1 1 0 0 1 1 0 0 0 1 1 0	1 4 108 90 0 0 2 1 1 0 0 0 0 0 0 0 0 0 0 0 0 0 0	4 11 276 278 BB 2 6 0 3 3 1 1 2 2 0 2 7 7 1 3 0 0 0 1 1 0 0 0 0 0 0 0 0 0 0 0 0 0	1 0 30 222 S0 14 11 0 9 2 10 7 9 10 2 11 2 1 1 0 7 7 9 10 2 11 1 1 1 1 1 1 1 1 1 1 1 1 1 1 1 1	0 0 13 8 WP 0 0 0 0 0 0 0 0 0 0 0 0 0 0 0 0 0 0	.235 .458 .345 .326 BK 0 0 0 0 0 0 0 0 0 0 0 0 0 0 0 0 0 0	.600 .200 .200 .791 .456 .454 .454 .800 .161 .250 .365 .315 .345 .310 .305 .310 .231 .300 .231 .231 .231 .231 .231 .231 .231 .231
unino EAM PPONENTS AME Itavilla Varez MLB Iderson Innister Iderson Iderson Innister Iderson I	.200 .395 .277 .269 	12 177 32 32 168 7.36 0.96 5.40 4.97 9.00 6.75 12.86 4.50 3.00 0.00 0.00 2.00 2.00 2.00 0.00 0.0	15 43 1088 1115 G 11 7 7 1 7 1 5 5 9 8 3 3 10 2 2 1 2 7 7 7 7 7 7 7 7 7 7 7 7 7 7 7 7	3 3 164 168 0 0 0 0 0 0 0 0 0 0 0 0 0	2 3 17 300 SV 1 0 0 0 1 1 0 0 0 0 0 0 0 0 0 0 0 0 0	0 0 64 63 IP 10.2 7.1 0.0 9.1 1.2.2 6.0 9.0 10.2 7.0 6.0 9.0 1.1 7.0 6.0 9.0 1.1 2.1 6.0 6.0 6.0 6.0 6.0 6.0 6.0 6.0	0 10 7 H 3 7 4 5 2 19 10 13 14 6 3 3 4 4 0 7 0 2 2 5 2 2 5 2 2 2 2 3 1 3 1 3 1 3 1 3 1 3 1 3 1 3 1	0 0 5 37 43 R 2 6 5 1 1 10 6 8 10 5 3 2 2 3 0 4 4 0 6 6 2 3 5 5 0 0 0 4	2 2 151 155 ERR 2 6 6 3 3 1 1 7 7 6 6 8 8 100 6 6 2 2 1 4 4 0 0 0 3 3	0 1 13 10 HR 0 1 1 0 0 1 1 2 2 1 0 0 0 1 1 0 0 0 1 1 0 0 0 0	1 4 108 90 HBP 0 0 2 1 1 0 0 0 0 0 0 0 0 0 0 0 0 0 0 0	4 11 276 278 BB 2 6 0 0 3 1 1 2 0 0 2 7 7 1 3 0 0 1 0 0 0 0 0 0 0 0 0 0 0 0 0 0 0	10 30 22 SO 14 11 0 9 2 10 7 7 9 10 2 11 1 2 1 1 0 7 7 1 1 1 2 1 1 1 1 1 1 1 1 1 1 1 1 1 1	0 0 13 8 WP 0 0 0 0 0 0 0 0 0 0 0 0 0 0 0 0 0 0	.235 .458 .345 .326 BK 0 0 0 0 0 0 0 0 0 0 0 0 0 0 0 0 0 0	.600 .200 .791 .456 .454 .800 .161 .250 .365 .345 .345 .341 .100 .375 .800 .231 .100 .231 .231 .231 .231 .231 .231 .231 .231
unino EAM PPONENTS AME Itavilla Itavil	.200 .395 .277 .269 W-L 1-1 0-1 0-1 0-0 0-0 0-2 0-1 0-1 0-1 0-0 0-0 0-0 0-0 0-1 0-1 1-0 0-0 0	12 177 32 32 1.699 7.36 	15 43 1088 1115 G 11 7 7 1 1 5 5 9 8 3 3 10 2 2 1 1 2 7 7 1 7 7 1 7 1 7 7 1 7 7 1 7 7 1 7 7 1 7 7 1 7 7 1 7 7 2 7 1 7 7 7 7	3 3 164 168 GS 0 0 0 0 0 0 0 0 0 0 0 0 0	2 3 17 300 5V 1 0 0 0 1 1 0 0 0 0 0 0 0 0 0 0 0 0 0	0 2 64 63 IP 10:2 7.1 0.0 9.1 12.2 6.0 9.0 10.2 7.0 9.0 1.2 10.0 9.0 1.2 10.0 9.0 10.1 11.1 12.0 10.0 10.0 10.0 10.0 10	0 0 10 7 H 3 7 4 5 2 19 10 13 3 14 6 3 3 4 0 7 7 0 22 5 2 6 6 2 6 1 6 1 6 1 6 1 6 1 6 1 6 1 6 1	0 5 37 43 R 2 6 5 1 1 10 6 8 8 10 5 3 2 2 3 3 0 4 4 0 6 6 2 3 5 5 0 0 4 4 15	2 2 12 151 155 ERR 2 6 3 3 1 1 7 7 6 8 8 10 0 3 3 3 0 0 4 4 0 0 0 0 0 0 0 0 3 3 14	0 1 13 10 HR 0 1 1 0 0 1 1 2 2 0 0 1 1 0 0 1 1 0 0 1 1 0 0 1 1 0 0 0 1 1 0	1 4 108 90 0 0 0 0 0 0 0 0 0 0 0 0 0 0 0 0 0	4 11 276 278 BB 2 6 0 3 3 1 1 2 2 7 7 1 3 3 0 0 2 2 7 7 1 0 0 0 0 0 0 0 0 0 0 0 0 0 0 0 0 0	1 0 30 22 50 14 11 0 0 9 2 1 1 2 1 0 7 7 1 2 1 5 5 3 1 1 1 1 1 1 4 1 4	0 0 13 8 0 0 0 1 1 2 0 0 0 0 0 0 0 0 0 0 0 0 0 0	.235 .458 .345 .326 BK 0 0 0 0 0 0 0 0 0 0 0 0 0 0 0 0 0 0	.600 .200 .791 .456 .454 .800 .161 .250 .345 .310 .305 .345 .310 .231 .300 .231 .300 .231 .241 .000 .231 .250 .261 .261 .261 .261 .261 .261 .261 .261
unino EAM PPONENTS AME Ilavilla Ivarez MLB Idavilla Ivarez MLB Iderson Immistori Iderson Immistori Iderson Iderson Iderson Immistori Iderson	.200 .395 .277 .269 W-L 1-1 0-1 0-0 0-0 0-2 0-1 0-1 0-0 0-0 1-1 1-0 0-0 0-0 1-1 1-0 0-0 0	12 177 32 32 32 1.69 7.36 5.40 6.75 12.86 4.50 10.80 81.80 81.80 81.80 82.80 27.00 5.14 0.00 0.20 0.20 0.20 0.20 0.20 0.20 0.2	15 43 1088 1115 G 11 7 7 1 1 7 7 1 5 5 9 8 8 3 10 2 2 1 2 7 7 7 7 7 7 7 7 7 7 7 7 7 7 7 7	3 164 1688 0 0 0 0 0 0 0 0 0 0 0 0 0	2 3 3 17 300 5V 1 0 0 0 0 0 0 0 0 0 0 0 0 0 0 0 0 0 0	0 2 64 63 IP. 10.2 7.1 0.0 9.1 1.2.2 6.0 10.2 7.0 6.0 9.0 1.1 1.1 26.0 9.0 1.1 1.1 26.0 9.1 1.1 2.1 1.1 2.1 1.1 2.1 1.1 2.1 1.1 2.1 1.1 2.1 1.1 2.1 1.1 2.1 1.1 2.1 1.1 2.1 1.1 2.1 1.1 2.1 1.1 2.1 1.1 2.1 1.1 2.1 1.1 2.1 1.1 2.1 1.1 2.1 1.1 2.1 2	0 0 10 7 H 3 7 4 5 2 19 10 3 14 6 3 3 3 4 4 0 7 7 0 2 2 5 2 2 2 6 2 6 2 6 2 6 2 6 6 2 6 6 7 7 8 6 7 8 7 8 8 8 8 9 8 9 8 9 8 9 8 8 8 8 8 8	0 5 37 43 R 2 6 5 1 1 10 6 8 10 5 3 2 2 3 0 4 4 0 6 6 2 3 5 5 0 0 4 4 15 9	2 2 12 151 155 ER 2 6 6 3 1 1 1 7 7 6 6 8 8 0 1 1 1 4 0 0 0 0 3 3 14 4 8 8 8 1 1 4 8 8 8 1 1 4 8 8 8 1 1 4 8 8 8 1 1 4 8 8 8 1 1 4 8 8 8 1 1 4 8 8 8 1 1 4 8 8 8 1 1 4 8 8 8 1 1 4 8 8 8 1 1 4 8 8 8 1 1 1 1	0 1 13 10 HR 0 1 1 0 0 1 1 2 2 1 1 0 0 0 1 1 0 0 0 1 1 0 0 0 0	1 1 4 108 90 90 90 108 108 108 108 108 108 108 108 108 10	4 111 276 278 8B 2 6 6 0 3 1 1 2 0 2 7 1 1 0 0 0 1 0 0 0 0 0 0 0 0 0 0 0 0 0	1 0 30 22 50 14 11 0 0 9 10 2 2 11 2 1 0 0 7 1 1 2 1 5 5 3 3 1 17 11 10 10	0 0 13 8 WP 0 0 0 0 0 0 0 0 0 0 0 0 0 0 0 0 0 0	.235 .458 .345 .326 BK 0 0 0 0 0 0 0 0 0 0 0 0 0 0 0 0 0 0	.600 .200 .791 .456 .083 .241 .250 .345 .345 .345 .345 .345 .345 .345 .345
unino EAM PPONENTS AME Itavilla Itavil	.200 .395 .277 .269 W-L 1-1 0-1 0-1 0-0 0-0 0-2 0-1 0-1 0-1 0-0 0-0 0-0 0-0 0-1 0-1 1-0 0-0 0	122 177 322 322 ERA 450 0.96 6.75 5.12.86 4.50 0.00 0.00 27.00 0.00 0.5144 0.00 0.20 88 0.00 0.00 0.50 5.60 8.50 0.00 0.00 0.50 8.50 0.50 0.50 0.5	15 43 1088 1115 6 11 7 7 1 1 5 5 9 8 3 3 10 2 2 7 7 1 7 7 1 7 7 1 7 7 1 7 7 7 1 7 7 7 1 7 7 7 1 7	3 3 164 168 GS 0 0 0 0 0 0 0 0 0 0 0 0 0	2 3 17 300 5V 1 0 0 0 1 1 0 0 0 0 0 0 0 0 0 0 0 0 0	0 2 64 63 IP 10:2 7.1 0.0 9.1 12.2 6.0 9.0 9.0 1.2 0.1 1.1 7.0 0.1 1.1 1.2 1.3 1.2 1.3 1.2 1.3 1.2 1.3 1.3 1.3 1.3 1.3 1.3 1.3 1.3 1.3 1.3	0 0 10 7 H 3 7 4 5 2 19 10 10 13 14 6 3 3 3 4 0 0 7 0 0 12 15 15 2 2 2 2 6 2 2 6 2 6 2 6 2 6 2 6 2 6 2	0 5 37 43 R 2 6 5 1 1 10 6 8 8 10 5 3 2 2 3 0 4 4 0 6 6 2 2 3 5 5 0 0 0 4 15 5 9 3	2 2 12 151 155 ER 2 6 6 3 3 1 1 7 7 6 6 8 8 100 0 6 6 2 1 1 4 4 0 0 0 3 3 14 8 3 3	0 1 13 10 HR 0 1 1 0 0 1 1 2 2 0 0 1 1 0 0 1 1 0 0 1 1 0 0 1 1 0 0 0 1 1 0	1 4 108 90 0 0 0 0 0 0 0 0 0 0 0 0 0 0 0 0 0	4 11 276 278 BB 2 6 0 3 3 1 1 2 2 7 7 1 3 3 0 0 2 2 7 7 1 0 0 0 0 0 0 0 0 0 0 0 0 0 0 0 0 0	1 0 30 22 50 14 11 10 9 9 2 2 10 0 7 7 7 9 10 2 2 11 2 1 5 0 5 0 5 0 5 0 5 0 5 0 5 0 5 0 5 0 5	0 0 13 8 0 0 0 1 1 2 0 0 0 0 0 0 0 0 0 0 0 0 0 0	.235 .458 .345 .326 BK 0 0 0 0 0 0 0 0 0 0 0 0 0 0 0 0 0 0	6000 200 .791 .456 .454 .480 .800 .365 .345 .345 .340 .300 .365 .345 .340 .300 .375 .300 .231 .100 .231 .100 .231 .100 .231 .375 .335 .345 .345 .345 .345 .345 .345 .34
unino EAM PPONENTS AME Itavilla Varez MLB Iderion Iderion Instrong Iderion Instrong Iderion I	.200 .395 .277 .269 W-L 1-1 0-1 0-1 0-0 0-0 0-0 0-1 0-1 0-0 0-0	12 177 32 32 32 1.69 7.36 5.40 6.75 12.86 4.50 10.80 81.80 81.80 81.80 82.80 27.00 5.14 0.00 0.20 0.20 0.20 0.20 0.20 0.20 0.2	15 43 1088 1115 G 11 7 7 1 1 7 7 1 5 5 9 8 8 3 10 2 2 1 2 7 7 7 7 7 7 7 7 7 7 7 7 7 7 7 7	3 3 164 168 GS 0 0 0 0 0 0 0 0 0 0 0 0 0	2 3 3 17 300 5 5 0 0 0 0 0 0 0 0 0 0 0 0 0 0 0 0	0 2 64 63 1P 10.2 7.1 10.2 11.2 12.2 12.2 12.2 12.2 10.2 10	0 0 10 7 H 3 7 4 5 2 19 10 3 14 6 3 3 3 4 4 0 7 7 0 2 2 5 2 2 2 6 2 6 2 6 2 6 2 6 6 2 6 6 7 7 8 6 7 8 7 8 8 8 8 9 8 9 8 9 8 9 8 8 8 8 8 8	0 5 37 43 R 2 6 5 1 1 10 6 8 10 5 3 2 2 3 0 4 4 0 6 6 2 3 5 5 0 0 4 4 15 9	2 2 12 151 155 ER 2 6 6 3 1 1 1 7 7 6 6 8 8 0 1 1 1 4 0 0 0 0 3 3 14 4 8 8 8 1 1 4 8 8 8 1 1 4 8 8 8 1 1 4 8 8 8 1 1 4 8 8 8 1 1 4 8 8 8 1 1 4 8 8 8 1 1 4 8 8 8 1 1 4 8 8 8 1 1 4 8 8 8 1 1 4 8 8 8 1 1 1 1	0 1 13 10 HR 0 1 1 0 1 1 2 2 0 0 1 1 2 1 0 1 1 1 0 1 1 1 0 1 1 1 1	1 4 4 108 90	4 111 276 278 BB 2 6 0 0 3 3 1 1 2 2 0 2 7 1 3 0 0 1 0 0 0 0 1 0 0 0 0 0 0 0 0 0 0	1 0 30 22 50 14 11 0 0 9 10 2 2 11 2 1 0 0 7 1 1 2 1 5 5 3 3 1 17 11 10 10	0 0 13 8 0 0 0 1 1 2 0 0 0 0 0 0 0 0 0 0 0 0 0 0	235 458 345 328 BK 0 0 0 0 0 0 0 0 0 0 0 0 0 0 0 0 0 0	.600 .200 .791 .456 .083 .241 .250 .365 .345 .345 .365 .345 .365 .345 .365 .345 .365 .345 .365 .365 .365 .365 .365 .365 .365 .36
unino EAM PPONENTS AME Itavilla Varez MLB Iderina Ide	.200 .395 .277 .269	12 17 32 2 17 32 2 17 32 2 17 32 2 17 32 2 17 32 32 32 32 32 32 32 32 32 32 32 32 32	15 43 1088 1117 7 7 1 1 7 7 1 5 5 9 8 8 3 10 2 2 2 7 7 1 1 7 7 2 1 1 5 3 3 2 6 6 6 7 7 3 3 5 2 2 4	3 8 8 164 168	2 3 3 17 300 SV 1 0 0 0 0 1 1 0 0 0 0 0 0 0 0 0 0 0 0	0 2 2 64 63 1P 1P 102 7.1 0.0 9.1 1.2 12.2 0.1 1.2 12.2 0.1 1.1 1.1 1.2 26.0 0.1 1.1 1.1 1.2 26.0 0.1 1.2 15.0 0.1 1.4 1.4 4.4 4.4	0 0 0 10 7 H 3 7 7 4 4 5 2 2 19 10 13 3 4 4 6 3 3 3 4 4 0 0 7 0 0 1 2 1 2 1 2 1 2 1 2 1 3 1 6 1 1 1 1 1 1 1 1 1 1 1 1 1 1 1 1	0 5 37 43 R 2 6 5 5 1 1 10 6 6 8 10 5 3 2 2 3 5 5 0 0 4 4 15 5 9 3 3 6 6 2 2 0	2 12 151 155 ER 2 6 3 1 1 1 7 7 6 6 8 8 10 0 3 3 4 4 0 0 6 6 2 2 1 1 4 4 0 0 0 3 3 4 14 8 8 3 6 6 1 0 0	0 1 1 3 3 10 0 1 1 0 0 1 1 1 1 1 1 1 1 1	1 4 4 108 90	4 11 276 278 8B 26 6 6 0 3 1 1 2 2 2 7 7 7 7 7 7 1 0 0 2 2 0 0 0 0 0 0 0 0 0 0 0 0 0 0 0	1 0 30 22 50 14 111 10 9 9 2 10 7 7 9 10 2 11 2 11 11 10 7 7 11 11 11 11 10 10 10 10 10 10 10 10 10	0 0 0 13 8 8 WP 0 0 0 0 1 1 2 0 0 0 0 0 0 0 1 1 0 0 0 0	235 458 8K 0 0 0 0 0 0 0 0 0 0 0 0 0 0 0 0 0 0	.6000 .791 .456
unino EAM PPONENTS AME Tativilla Varez MLB Mderson mistrong annister ergman onnell andiscop eddel MLB MLB MLB MLB MLB MLB MLB ML	.200 .395 .2777 .2689 W-L 1-1 0-1 0-0 0-0 0-2 0-1 0-0 0-0 0-0 0-1 0-0 0-1 1-0 0-0 0-1 1-0 0-0 0	122 FRA 1.689 7.366 6.75 5.40 4.97 7.00 6.75 5.40 0.00 6.75 12.86 8.00 0.00 5.14 4.50 4.50 4.50 4.50 4.50 6.75 5.27 9.00 3.600 3.600 3.600 3.600 3.600 3.600 3.600 0.00 9.72 9.00 9.72 9.72 9.72 9.72 9.72 9.72 9.72 9.72	15 43 1088 1115 6 11 7 1 1 7 1 1 7 1 5 5 9 8 8 3 3 10 2 2 1 1 2 2 1 1 2 2 1 5 3 2 6 6 6 6 7 7 7 7 7 7 7 7 7 7 7 7 7 7 7	3 8 8 168 68 68 60 0 0 0 0 0 0 0 0 0 0 0 0 0 0	2 2 3 3 17 301 300 SV 1 0 0 0 0 0 0 0 0 0 0 0 0 0 0 0 0 0 0	0 2 2 64 63 63 1P 1P 102 2 122 2 122 2 122 2 122 2 122 2 122 2 122 2 122 2 122 2 122 2 122 2 122 2 122 2 122 2 122 2 123 12 12 12 12 13 2 12 13 2 14 4 4 4 4 4 8 1 8 1	0 0 0 0 0 0 0 0 0 0 0 0 0 0 0 0 0 0 0	0 5 37 43 8 2 6 5 5 1 1 1 1 1 1 1 1 1 1 1 1 1 1 1 1 1	2 2 12 151 155 ERR 10 10 3 3 3 14 4 8 3 3 6 6 1 0 9	0 1 1 3 3 10 0 1 1 1 0 0 1 1 2 2 1 0 0 0 1 1 0 0 1 1 1 0 0 0 0	1 1 4 108 900	4 11 276 278 8B 2 6 6 0 3 3 1 1 2 2 7 7 1 3 0 0 2 7 7 1 0 0 0 0 0 0 0 0 0 0 0 0 0 0 0 0 0	10 30 30 22 50 50 14 11 10 9 9 10 0 7 7 9 10 2 2 11 2 1 5 0 5 0 7 1 1 1 2 1 1 2 1 1 1 1 2 1 1 1 1 1 1 1	0 0 0 13 3 8 WP 0 0 0 0 0 0 0 0 0 0 0 0 0 0 0 0 0 0	235 458 345 328 BK 0 0 0 0 0 0 0 0 0 0 0 0 0 0 0 0 0 0	.6000 .791 .456 .6000 .791 .456 .6000 .791 .456 .6000 .791 .456 .454 .454 .800 .1611 .800 .1611 .800 .3655 .3655 .345 .3310 .4000 .231 .1000 .228 .356 .261 .167 .2000 .228 .250 .262 .268 .250 .268 .250 .277 .071 .333 .333
unino EAM PPONENTS AME Itavilla Varez MLB Iderion Ide	.200 .395 .277 .289 W-L 1-1 0-0 0-0 0-2 0-1 0-1 0-0 0-0 1-1 0-0 0-1 1-1 0-0 0-1 1-1 0-0 0-1 1-1 0-0 0-0	122 FRA 1.699 7.366 4.500 0.000 0.000 1.800 5.400 2.7.00 6.75 4.00 1.000 0.000 0.000 1.800 0.000 1.800 0.000 1.800 0.000 1.800 0.000 1.800 0.000 1.800 0.000 1.800 0.000 1.800 0.000 1.800 1.800 0.000 1.800	15 43 1088 1115 6 117 7 1 7 1 5 5 9 8 3 3 10 2 2 7 7 1 1 5 5 9 8 8 3 1 2 2 7 7 1 7 2 1 5 3 2 6 6 6 7 7 3 8 4 8 4 8 4 8 4 8 4 8 4 8 4 8 4 8 4 8 4	3 8 8 1684 1688 6S 0 0 0 0 0 0 1 1 0 0 0 0 0 0 0 0 0 0 0	2 2 3 3 17 301 300 SV 1 0 0 0 1 1 0 0 0 0 0 0 0 0 0 0 0 0 0	0 2 2 54 54 54 54 54 54 54 54 54 54 54 54 54	0 0 10 7 H 3 7 7 4 5 2 19 10 13 3 4 4 6 3 3 3 4 4 4 0 7 7 0 2 2 5 2 6 6 2 0 13 3 366 6 3 3 15 1 1 1 1 1 1 1 1 1 1 1 1 1 1 1 1	0 5 5 37 43 8 2 6 5 5 1 1 1 1 0 6 8 8 10 5 5 3 2 3 3 0 0 4 4 0 0 6 2 3 3 5 5 0 0 0 4 15 9 9 3 6 6 2 0 9 9 7	2 12 151 155 ER 2 6 3 1 1 1 7 7 6 6 8 8 10 0 3 3 3 2 2 3 3 0 4 4 0 0 0 0 3 14 1 4 8 8 3 3 6 6 1 1 0 9 9 7	0 1 1 1 3 3 10 0 1 1 1 1 1 3 3 0 0 0 4 4 2 2 1 1 1 1 1 1 3 3 2 2 1 1 1 1 1 2 2 1 1 1 1	1 1 4 4 108 900	4 11 1276 8BB 2 2 6 6 6 0 3 3 1 1 2 2 0 0 0 1 1 1 1 1 2 2 1 1 1 1 1 1	1 0 30 22 50 14 111 10 0 9 2 10 7 7 9 10 2 11 12 11 10 7 7 11 11 11 10 10 10 10 10 10 10 10 10 10	0 0 0 1133 8 8 WP 0 0 0 0 1 1 2 2 0 0 0 0 0 0 0 0 0 0 0 0	2355 458 8K 0 0 0 0 0 0 0 0 0 0 0 0 0 0 0 0 0 0	.6000 .791 .456
unino EAM PPONENTS AME Tativilla Varez MLB Mderson mistrong annister ergman onnell andisco e Jong e Jong	.200 .395 .277 .289 .289 .295 .297 .289 .295 .297 .297 .297 .297 .297 .297 .297 .297	122 FRA 1.699 7.20 1.00 1.00 1.00 1.00 1.00 1.00 1.00 1	15 43 1088 1115 G 11 7 7 1 1 7 7 1 5 5 9 8 3 3 10 2 2 7 7 1 7 1 7 2 7 1 7 1 7 2 7 1 7 1 7	3 8 8 1684 1688 6\$ 0 0 0 0 0 0 0 0 0 0 0 0 0 0 0 0 0 0	2 2 3 3 17 301 300 SV 1 0 0 0 0 0 0 0 0 0 0 0 0 0 0 0 0 0 0	0 2 2 64 4 10 10 2 10 10 2 10 10 2 10 10 2 10 10 2 10 10 2 10 10 10 10 10 10 10 10 10 10 10 10 10	0 0 0 0 0 0 0 0 0 0 0 0 0 0 0 0 0 0 0	0 5 37 43 8 2 6 5 5 1 1 1 1 1 1 1 1 1 1 1 1 1 1 1 1 1	2 2 12 151 155 ERR 10 10 3 3 3 14 4 8 3 3 6 6 1 0 9	0 1 1 1 3 3 0 0 0 4 4 2 2 1 1 1 1 1 1 2 2 2 1 1 1 1 1 1 1	1 1 4 108 900	4 11 276 278 8B 2 6 6 0 3 3 1 1 2 2 7 7 1 3 0 0 2 7 7 1 0 0 0 0 0 0 0 0 0 0 0 0 0 0 0 0 0	1 1 0 30 30 30 30 30 30 30 30 30 30 30 30 3	0 0 0 13 3 8 WP 0 0 0 0 0 0 0 0 0 0 0 0 0 0 0 0 0 0	.235	.600
unino EAM PPONENTS AME Itavilla Varez MLB Iderion Ide	.200 .395 .277 .289 W-L 1-1 0-0 0-0 0-2 0-1 0-1 0-0 0-0 1-1 0-0 0-1 1-1 0-0 0-1 1-1 0-0 0-1 1-1 0-0 0-0	122 FRA 1.699 7.366 4.500 0.000 0.000 1.800 5.400 2.7.00 6.75 4.00 1.000 0.000 0.000 1.800 0.000 1.800 0.000 1.800 0.000 1.800 0.000 1.800 0.000 1.800 0.000 1.800 0.000 1.800 0.000 1.800 1.800 0.000 1.800	15 43 1088 6 11115 6 1115 5 5 5 5 5 2 2 4 4 4 7 2 9	3 8 8 1684 1688 6S 0 0 0 0 0 0 1 1 0 0 0 0 0 0 0 0 0 0 0	2 3 301 300 5V 1 0 0 0 0 0 0 0 0 0 0 0 0 0 0 0 0 0 0	0 2 2 54 54 54 54 54 54 54 54 54 54 54 54 54	0 0 0 10 10 17 14 15 2 2 19 19 10 13 14 6 6 3 3 3 4 4 0 7 7 0 2 2 2 6 2 2 0 13 3 3 6 16 6 16 13 11 13 11 1 0 0	0 5 5 37 43 8 2 6 5 5 1 1 1 1 1 1 1 1 1 1 1 1 1 1 1 1 1	2 2 12 151 155 ER 2 6 3 3 1 1 7 7 6 8 8 10 0 6 6 2 2 1 4 4 0 0 0 3 3 14 8 3 3 6 6 1 1 0 9 9 7 7 0	0 1 1 1 3 3 1 0 0 1 1 1 1 3 3 0 0 0 4 4 2 2 0 0 1 1 1 1 1 1 2 0 0 0 0 1 1 1 1 1	1 1 4 4 108 900	4 11 276 BB 2 2 6 0 0 0 1 1 1 1 1 1 1 2 1 1 1 1 1 1 1 1 1	1 0 30 22 50 14 111 10 0 9 2 10 7 7 9 10 2 11 12 11 10 7 7 11 11 11 10 10 10 10 10 10 10 10 10 10	0 0 0 13 3 8 WP 0 0 0 0 0 1 1 1 0 0 0 0 0 0 0 0 0 0 0	2355 458 8K 0 0 0 0 0 0 0 0 0 0 0 0 0 0 0 0 0 0	.6000 .791 .456
unino EAM PPONENTS AME Tativilla Varez MLB Mderson mistrong annister ergman onnell andiscon mistrong annister ergman onnell illes geddel MLB geddel TM onzales ermandez erman minian oval uzuminsky awrence aske ablanc MLB illisewicz loll TM oore loore loorin TM oore	200 201 395 277 2789 W-L 1-1 1-1 0-1 0-1 0-2 0-1 0-1 0-1 0-1 0-1 0-1 0-1 0-1 0-1 0-1	122 FRA 1.699 7.096 6.75 6.75 6.75 6.75 6.75 6.75 6.75 6.7	15 43 1088 6 11115 6 1117 7 7 1 7 7 1 5 5 5 9 8 8 3 3 100 2 2 1 1 7 7 7 2 2 6 6 6 7 7 3 5 5 2 4 4 4 7 7 2 9 5 9	3 8 8 1684 1688 6\$ 0 0 0 0 0 0 0 0 0 0 0 0 0 0 0 0 0 0	2 3 3 17 3010 3000 SV 1 1 0 0 0 0 0 0 0 0 0 0 0 0 0 0 0 0 0	0 2 2 54 54 54 54 54 54 54 54 54 54 54 54 54	0 0 0 100 100 100 100 100 100 100 100 1	0 5 5 37 43 8 2 6 5 5 1 1 1 10 6 8 8 10 0 6 6 2 3 3 2 2 3 3 6 4 4 15 9 3 6 6 2 0 9 7 7 0 1 16 4 4	2 12 151 155 ER 2 6 3 1 1 7 7 6 6 8 8 10 0 9 9 7 7 0 1	0 0 1 1 1 3 3 0 0 0 0 0 1 1 1 1 1 1 1 1	1 1 4 4 108 90	4 11 1276 BB 2 6 6 0 3 3 1 2 2 0 2 7 1 1 3 3 0 0 1 1 1 1 7 2 2 1 1 4 4 2 1 1	1 1 0 30 30 30 30 30 30 30 30 30 30 30 30 3	0 0 0 1133 8 8 WP 0 0 0 0 1 1 2 2 0 0 0 0 0 0 0 0 0 0 0 0	.235	.600
unino EAM PPONENTS AME Tativilla Ivarez MLB Iderson Instrong Instruction Instr	2000 395 2277 1-1-1 1-1-1 1-1-1 1-1-1 1-1 1-1 0-1 0-1	122 FRA 1.659 FRA 2.736 FR	15 43 1088 11115 6 11115 7 1 1 5 5 9 8 8 3 3 1 1 2 2 7 7 1 7 7 2 1 1 5 5 3 3 2 2 6 6 6 7 7 3 3 5 2 2 4 4 4 4 7 7 2 9 5 5 9 5 5	3 8 8 164 6 6 6 6 6 6 6 6 6 6 6 6 6 6 6 6 6 6	2 2 3 3 177 3000 5 V 1 0 0 0 0 1 1 0 0 0 0 0 0 0 0 0 0 0 0	0 2 2 64 4 10 10 2 10 2 10 2 10 2 10 2 10 2 10	0 0 0 10 10 10 10 10 10 10 10 10 10 10 1	0 5 5 37 43 43 43 45 6 5 5 1 1 1 10 6 6 8 8 10 5 3 2 2 3 3 5 5 0 0 0 4 4 5 10 16 6 2 2 3 3 5 6 2 0 9 9 7 7 0 1 16 4 5 5	2 2 12 151 155 ER 2 6 3 3 1 1 1 7 7 6 8 8 100 6 6 2 2 1 1 1 1 0 9 9 7 0 0 1 1 5 4 4 4 4 4 4 4 4 4 6 6 6 6 6 6 6 6 6 6	0 1 1 1 3 3 1 0 0 1 1 1 1 1 1 1 1 1 1 1	1 4 4 108	4 4 111 276 6 0 0 3 3 1 1 1 2 2 0 0 1 1 1 1 1 1 1 1 1 1 1 1 1	1 1 0 300 300 222 \$\text{SO}\$ 111 1 0 9 9 2 10 7 7 1 12 2 1 10 0 7 7 1 14 100 4 4 8 17 11 5 5	0 0 133 8 8 WP 0 0 0 0 0 0 0 0 0 0 0 0 0 0 0 0 0 0 0	2355 458 8K 0 0 0 0 0 0 0 0 0 0 0 0 0 0 0 0 0 0	.600
unino EAM PPONENTS AME Itavilla Itavil	200 201 395 277 269 W-L 1-1 1-1 0-1 0-1 0-2 0-1 0-1 0-0 0-2 0-1 1-1 1-1 1-1 0-0 0-0 0-0 0-0 0-0 0-0	122 FRA 1.699 7.900 7.90	15 43 1088 6 11115 6 1117 7 7 1 7 7 5 5 5 3 3 100 2 2 7 7 7 3 5 5 2 4 4 4 7 7 2 9 5 5 9 5 5 1	3 8 8 164 6	2 2 3 3 17 300	0 2 2 64 4 10 10 12 12 12 12 12 12 12 12 12 12 12 12 12	0 0 10 7 H 3 7 7 4 5 5 2 2 9 10 10 13 14 6 6 3 3 3 4 4 0 7 7 0 0 22 2 5 5 2 6 2 2 0 13 13 16 16 16 16 16 16 16 16 16 16 16 16 16	0 5 5 37 43 8 2 6 5 5 1 1 1 1 1 1 1 1 1 1 1 1 1 1 1 1 1	2 12 151 155 ER 2 6 3 3 1 1 1 7 7 6 6 8 10 0 3 3 2 2 3 3 4 1 1 4 4 4 4 1 1	0 0 1 1 1 3 3 1 0 0 0 0 1 1 1 1 1 1 1 1	1 1 4 4 90 90 90 90 90 90 90 90 90 90 90 90 90	4 11 276 BB 2 2 6 0 3 3 1 1 2 2 0 2 7 7 1 1 1 1 1 7 7 7 1 1 2 1 1 4 2 1 1 1 5 7 7 1 1 2 2 1 1 2 2 1 1 1 5 7 7 1 1 2 2 1 1 2 2 1 1 1 1 5 7 7 1 1 2 2 1 1 1 1 5 7 7 1 1 2 2 1 1 1 1 5 7 7 1 1 2 2 1 1 1 1 5 7 7 1 1 2 2 1 1 1 1 1 1 1 1 1 1 1 1 1 1	1 0 300 222 \$\frac{320}{300}\$ \$\frac{1}{14}\$ \$\frac{1}{10}\$ \$\frac{1}{15}\$ \$\frac{1}{10}\$ \$\frac{1}{15}\$ \$\frac	0 0 0 133 8 WP 0 0 0 0 0 0 0 0 0 0 0 0 0 0 0 0 0 0	2355 458	.6000
unino EAM PPONENTS AME Itativilla Itavilla Itav	200 395 277 2789 WLL 1-1-1 1-1-1 0-1 0-0 0-0 0-0 0-0 0-1 0-1	122 FRA 1.659 FRA 2.736 FR	155 43 1088 11115 6 117 7 1 7 1 5 5 9 8 3 3 102 2 1 7 7 2 1 5 5 3 2 6 6 7 3 5 5 2 4 4 4 7 7 2 9 5 9 5 1 1 3	3 8 8 184 6 8 8 0 0 0 0 0 0 0 0 0 0 0 0 0 0 0 0 0	2 3 3 17 300 SW 10 10 10 10 10 10 10 10 10 10 10 10 10	0 2 2 64 4 10 2 2 10 2 2 10 2 2 10 2 2 10 2 2 12 2 2 12 2 2 10 2 10 2 2 10 2 2 10 2 2 10 2 2 10 2 2 10 2 2 10 2 2 10 2 2 10 10 2 2 10 10 2 2 10 10 2 2 10 10 2 2 10 10 10 10 10 10 10 10 10 10 10 10 10	0 0 0 10 10 10 10 10 10 10 10 10 10 10 1	0 5 5 37 43 43 43 45 65 51 1 1 10 6 6 8 8 10 5 3 2 2 3 3 5 5 0 0 0 4 4 5 10 6 6 2 2 3 3 5 5 6 6 6 6 6 6 6 6 6 6 6 6 6 6 6 6	2 2 12 151 155 ER 2 6 3 3 1 1 1 7 7 6 8 8 100 3 3 3 2 2 3 3 6 6 2 2 1 1 1 1 0 9 9 7 7 0 1 15 4 4 4 1 1 1	0 1 1 1 3 3 1 0 0 1 1 1 1 1 1 1 1 1 1 1	1 1 4 90 90 90 90 90 90 90 90 90 90 90 90 90	4 4 111 276 6 0 0 3 3 1 1 2 2 0 0 1 1 0 2 2 2 7 1 1 3 0 0 2 2 2 7 1 1 1 1 1 1 1 1 1 1 1 1 1 1 1 1	1 1 0 300 300 300 300 300 300 300 300 30	0 0 133 8 8 WP 0 0 0 0 0 0 0 0 0 0 0 0 0 0 0 0 0 0 0	2355 458 8K 0 0 0 0 0 0 0 0 0 0 0 0 0 0 0 0 0 0	.600 .200 .7911
unino EAM PPONENTS IAME ILIEVIIIa ILIEVIIa ILIEVIIIa IL	200 201 395 277 269 W-L 1-1 1-1 0-1 0-1 0-2 0-1 0-1 0-0 0-2 0-1 1-1 1-1 0-0 0-0 0-0 0-0 0-0 0-0 0-0	122 FRA 4.00 4.97 4.00 4.00 4.00 4.00 4.00 4.00 4.00 4.0	15 43 1088 6 11115 6 11115 5 5 5 5 3 3 10 2 2 2 7 7 7 2 2 1 5 5 3 2 2 4 4 4 7 7 2 2 9 5 5 5 1 3 3 1	3 8 8 164 6	2 2 3 3 177 3000	0 2 2 64 4 10.0 10.0 10.0 10.0 10.0 10.0 10.0 1	0 0 10 7 17 4 5 5 2 2 2 9 10 10 13 14 6 6 3 3 3 4 4 0 7 7 7 2 2 2 2 2 2 2 2 2 1 3 1 1 1 1 1 1 1 1 1	0 5 5 37 43 8 2 6 5 5 1 1 1 10 6 8 8 100 6 6 5 5 2 3 2 3 3 6 6 2 0 0 4 4 5 1 1 16 4 4 5 1 1 1 1 1 1 1 1 1 1 1 1 1 1 1 1 1	2 2 12 151 155 ER 2 6 3 3 1 1 7 7 6 6 8 8 10 0 0 0 1 1 1 1 1 1 1 1 1 1 1 1 1	0 0 1 1 1 3 3 1 0 0 0 0 1 1 1 1 1 1 1 1	1 1 4 90 90 90 90 90 90 90 90 90 90 90 90 90	4 111 276 88 2 6 6 0 3 3 1 1 2 2 6 0 0 1 1 1 0 0 2 2 1 1 1 1 1 7 7 2 1 1 4 4 2 2 1 1 1 5 7 7 1 1 2 5 0 0	1 0 300 222 \$\frac{320}{300}\$ \$\frac{1}{14}\$ \$\frac{1}{10}\$ \$\frac{1}{2}\$ \$\frac{1}{2}\$ \$\frac{1}{2}\$ \$\frac{1}{2}\$ \$\frac{1}{11}\$ \$\frac{1}{2}\$ \$\frac{1}{2	0 0 0 133 8 WP 0 0 0 0 0 0 0 0 0 0 0 0 0 0 0 0 0 0	.2355	.600 .200 .7911 .456 .454 .456 .800 .365 .310 .365 .310 .365 .310 .365 .310 .365 .310 .365 .310 .365 .310 .365 .310 .365 .310 .365 .310 .365 .310 .365 .310 .365 .310 .365 .365 .375 .375 .375 .375 .375 .375 .375 .37
unino EAM PPONENTS IAME Itativilia Itavilia Itavilia Ivarez MLB Inderson Irmstrong Inderson Irmstrong Itavilia Ivarez Itavilia Itav	200 201 395 277 1-1 1-1 0-0 0-0 0-0 0-1 0-1 0-0 0-1 0-1	122 FRA 1.659 FRA 2.736 FR	15 43 1088 11115 6 11115 5 5 9 8 8 3 3 10 2 2 1 2 7 7 7 7 2 1 5 5 3 3 2 2 6 6 6 7 7 3 5 5 2 2 4 4 4 7 7 2 9 5 5 9 5 5 1 1 3 1 9 5 5	3 8 8 184 6 8 8 0 0 0 0 0 0 0 0 0 0 0 0 0 0 0 0 0	2 3 3 17 301 300 5 W 1 1 0 0 0 0 0 0 0 0 0 0 0 0 0 0 0 0 0	0 2 2 64 4 10 2 2 10 2 2 10 2 2 10 2 2 10 2 2 12 2 2 12 2 2 10 2 10 2 2 10 2 2 10 2 2 10 2 2 10 2 2 10 2 2 10 2 2 10 2 2 10 10 2 2 10 10 2 2 10 10 2 2 10 10 2 2 10 10 10 10 10 10 10 10 10 10 10 10 10	0 0 10 7 17 4 5 5 2 2 2 9 10 10 13 14 6 3 3 3 4 4 0 7 7 7 2 2 2 2 2 2 2 2 1 3 1 1 1 1 1 1 1 1 1 1	0 5 5 37 43 43 43 45 65 51 1 1 10 6 6 8 8 10 5 3 2 2 3 3 5 5 0 0 0 4 4 5 10 6 6 2 2 3 3 5 5 6 6 6 6 6 6 6 6 6 6 6 6 6 6 6 6	2 2 12 151 155 ER 2 6 3 3 1 1 1 7 7 6 8 8 100 3 3 3 2 2 3 3 6 6 2 2 1 1 1 1 0 9 9 7 7 0 1 15 4 4 4 1 1 1	0 0 1 1 1 3 3 1 0 0 0 0 1 1 1 1 1 1 1 1	1 1 4 90 90 90 90 90 90 90 90 90 90 90 90 90	4 11 276 BB 2 2 6 0 3 3 1 1 2 2 2 7 7 1 1 3 3 0 1 1 1 1 7 7 2 1 1 4 4 2 2 1 1 1 5 7 7 7 1 1 2 5 0 0 2 2 1 1	1 0 300 222 \$\frac{320}{300}\$ \$\frac{1}{141}\$ \$\frac{1}{0}\$ \$\frac{1}{2}\$ \$\frac{1}{2}\$ \$\frac{1}{1}\$ \$\frac{1}{0}\$ \$\frac{1}{7}\$ \$\frac{1}{7}\$ \$\frac{1}{1}\$ \$\frac{1}{2}\$ \$\frac{1}{1}\$ \$\frac{1}{1}	0 0 133 8 8 WP 0 0 0 0 0 0 0 0 0 0 0 0 0 0 0 0 0 0 0	2355 458 8K 0 0 0 0 0 0 0 0 0 0 0 0 0 0 0 0 0 0	.600 .200 .7911 .456 .454 .454 .2411 .800 .365 .365 .310 .2311 .000 .201 .375 .345 .310 .231 .302 .345 .310 .231 .302 .345 .345 .310 .231 .302 .345 .345 .345 .345 .345 .345 .345 .345
Lunino EAM PPONENTS IAME Itavilia Iutavilia	200 200 395 277 2789 2789 W.L. 1111 1-10 1-10 1-10 1-10 1-10 1-10 1-1	122 177 322 177 322 177 322 177 322 177 322 177 327 329 17.366 17	155 43 1088 11115 6 117 7 1 7 1 5 5 9 8 3 10 2 2 7 7 1 7 2 1 5 5 5 9 8 8 3 10 10 2 4 4 4 7 2 9 5 9 5 1 1 1 1 9 5 5 2 2 4 4 4 7 2 9 5 9 5 1 1 1 9 5 2 2 7 2 1 2 7 2 1 2 1 5 2 7 2 1 2 1 2 7 2 1 5 3 2 6 6 6 7 3 3 2 6 6 7 3 5 5 2 8 4 8 9 5 7 8 9 5 7 8 9 5 7 8 8 8 8 8 8 8 8 8 8 8 8 8 8 8 8 8 8	3 8 8 184 6 8 8 0 0 0 0 0 0 0 0 0 0 0 0 0 0 0 0 0	2 3 3 17 3000 SW 10 0 0 0 0 0 0 0 0 0 0 0 0 0 0 0 0 0 0	0 2 2 64 4 10 2 6 6 10 11 12 12 2 6 6 6 0 1 1 1 1 1 1 1 1 1 1 1 1 1 1 1 1	0 0 0 10 10 10 10 10 10 10 10 10 10 10 1	0 5 5 37 43 43 43 45 1 1 10 6 6 8 8 10 5 5 3 2 3 3 0 4 4 0 6 6 2 2 3 3 5 6 6 2 2 9 9 7 7 0 1 6 4 4 5 5 1 1 1 1 3 3 0 1	2 2 12 151 155 ER 2 6 3 1 1 1 7 7 6 8 8 10 0 0 6 6 2 2 1 1 4 4 4 1 1 1 1 1 3 3 0 1 1	0 1 1 1 1 1 1 1 1 1 1 1 1 1 1 1 1 1 1 1	1 1 4 1088 90 90 90 90 90 90 90 90 90 90 90 90 90	4 4 111 276 6 0 0 3 3 1 1 2 2 0 0 2 2 7 7 1 1 3 0 0 2 2 1 1 1 1 5 7 7 1 2 5 0 0 2 2 1 1 0 0 2 2 1 1 1 1 5 7 7 1 2 5 0 0 2 2 1 1 0 0 2 2 1 1 1 1 5 7 7 1 1 2 5 0 0 2 2 1 1 0 0 0 0 0 0 0 0 0 0 0 0 0 0	10 300 300 301 311 00 22 20 111 00 10 7 7 10 12 12 11 21 10 4 4 4 4 4 10 11 11 15 16 16 16 16 16 16 16 16 16 16 16 16 16	0 0 0 0 1 1 2 2 0 0 0 0 0 0 0 0 0 0 0 0	.2355	.6000
umino EAM PPONENTS IAME ILIEVIII ILIEVII ILIEVIII ILIEVIII ILIEVIII ILIEVII ILIE	200 201 395 277 1-1 1-1 0-0 0-0 0-0 0-1 0-1 0-1 0-1 0-1	122 FRA 4.50 4.97 4.50 4.97 4.50 4.97 4.50 4.97 4.50 4.97 4.50 4.97 4.50 4.50 4.50 4.50 4.50 4.50 4.50 4.50	15	3 8 8 164 6	2 3 3 17 301 300 5	0 2 2 64 4 65 63 PP 10.2 6.0 6.0 6.0 6.0 6.0 6.0 6.0 6.0 6.0 6.0	0 0 10 7 17 4 5 5 2 2 9 10 10 13 14 6 3 3 3 4 4 0 7 7 7 2 2 2 2 2 2 1 3 1 1 1 1 1 1 1 1 1 1 1 1	0 5 5 377 43 8 2 6 5 5 1 1 1 1 1 1 6 8 8 10 0 6 6 2 2 3 3 3 6 6 5 5 1 1 1 1 1 6 4 4 5 1 1 1 1 1 3 0 0 1 4 4 5 1 1 1 1 3 0 0 1 4 4 5 1 1 1 1 3 0 0 1 4 4 5 1 1 1 1 1 3 0 0 1 1 4 1 1 1 1 1 1 1 1 1 1 1 1 1 1 1	2 2 12 151 155 ER 2 6 3 3 1 1 1 7 7 6 8 8 10 0 6 6 2 2 1 1 1 1 1 1 5 5 1 1 1 1 1 1 1 1 1 3 3 0 1 1 3 1 3 1 3 1	0 0 1 1 1 3 3 1 0 0 0 0 1 1 1 1 1 1 1 1	1 1 4 90	4 111 276 88 2 6 6 0 3 3 1 1 2 2 6 7 7 1 1 3 3 1 1 2 2 7 7 7 1 1 1 1 1 5 7 7 7 1 1 2 2 5 0 0 2 2 1 1 1 0 0 2 2 1 1 1 1 2 5 7 7 7 1 1 2 5 0 0 2 2 1 1 1 0 0 2 2 1 1 1 1 1 2 2 1 1 1 1	1 0 300 222 \$\frac{320}{141} 10 0 77 7 11 21 11 6 6 4 8 8 17 11 15 5 1 6 6 1 10 5 5 0 4	0 0 0 133 8 WP 0 0 0 0 0 0 0 0 0 0 0 0 0 0 0 0 0 0	.2355	6000 7.911 4556 4054 4056 4056 4056 4056 4056 4056
Lunino EAM PPONENTS IAME Itavilia Iutavilia	200 201 395 277 2789 WLL 111 101 001 001 002 001 001 001 001 001	122 177 322 177 322 177 322 177 322 177 322 177 327 329 17.366 17	155 43 1088 11115 6 11115 5 5 9 8 8 3 3 100 2 1 1 2 7 7 1 7 7 2 1 1 5 5 5 9 9 8 8 3 3 100 2 2 4 4 4 4 7 7 2 2 9 5 5 2 2 4 4 4 4 7 7 2 2 9 5 5 2 2 4 4 4 4 7 7 2 2 9 5 5 2 2 4 4 4 4 7 7 2 9 5 5 2 2 4 4 4 4 7 7 2 9 5 5 2 2 4 5 5 5 2 2 4 4 5 5	3 8 8 164 6 8 8 100 0 0 0 0 0 0 0 0 0 0 0 0 0 0 0 0	2 3 3 17 3000 SW 10 0 0 0 0 0 0 0 0 0 0 0 0 0 0 0 0 0 0	0 2 2 64 4 10 10 10 10 10 10 10 10 10 10 10 10 10	0 0 0 10 10 10 10 10 10 10 10 10 10 10 1	0 5 5 37 43 43 43 11 10 6 6 5 5 1 1 1 10 6 6 8 8 10 5 3 2 3 3 0 4 4 0 6 6 2 2 3 3 5 0 0 0 4 4 15 9 9 3 3 6 6 2 0 9 9 7 7 0 1 1 1 1 1 1 3 3 0 1 1 4 4 5 1 1 1 1 1 3 3 0 1 1 4 4 1 3 1 3 1 3 1 3 1 3 1 4 1 3 1 3	2 2 12 151 155 ERR 2 6 3 3 3 3 2 3 3 0 4 4 0 0 0 0 1 1 1 1 1 1 1 1 1 1 1 1 1	0 0 1 1 1 3 3 0 0 0 1 1 1 1 1 2 2 0 0 1 1 1 1 1 1 2 2 0 0 1 1 1 1	1 1 4 1088 90 90 90 90 90 90 90 90 90 90 90 90 90	4 4 111 276 6 0 0 3 3 1 1 2 2 0 0 2 2 7 7 1 1 2 2 5 5 2 2 7 1 1 2 2 5 7 2 2 7 1 1 2 2 5 7 2 2 7 1 1 2 2 5 7 2 2 7 1 1 2 2 5 7 7 1 2 2 5 7 7 1 1 2 2 5 7 7 1 1 2 2 5 7 7 1 1 2 2 5 7 7 1 1 2 2 5 7 7 1 1 2 2 5 7 7 1 1 2 2 5 7 7 1 1 2 2 5 7 7 1 1 2 2 5 7 7 1 1 2 2 5 7 7 1 1 2 2 5 7 7 1 1 2 2 5 7 7 1 1 1 1 1 1 1 1 1 1 1 1 1 1 1 1 1	1 0 300 222 \$\text{SO}\$ 111 0 0 2 2 1 1 1 2 1 0 1 2 1 1 2 1 1 1 2 1 1 2 1 1 2 1 1 2 1 1 2 1 1 2 1 1 2 1 1 2 1 1 1 1 2 1	0 0 0 1 1 2 2 0 0 0 0 0 1 1 1 1 1 4 4 0 0 0 0 0 0 0 0	.2355	.6000 .7911
Junino EAM FEMM JPPONENTS JAME Litavilla Litav	200 201 395 277 1-1 1-1 0-0 0-0 0-0 0-1 0-1 0-1 0-1 0-1	122 FRA 4.50 4.97 4.50 4.97 4.50 4.97 4.50 4.97 4.50 4.97 4.50 4.97 4.50 4.50 4.50 4.50 4.50 4.50 4.50 4.50	15	3 8 8 164 6	2 3 3 17 301 300 5	0 2 2 64 4 65 63 PP 10.2 6.0 6.0 6.0 6.0 6.0 6.0 6.0 6.0 6.0 6.0	0 0 10 7 17 4 5 5 2 2 9 10 10 13 14 6 3 3 3 4 4 0 7 7 7 2 2 2 2 2 2 1 3 1 1 1 1 1 1 1 1 1 1 1 1	0 5 5 377 43 8 2 6 5 5 1 1 1 1 1 1 6 8 8 10 0 6 6 2 2 3 3 3 6 6 5 5 1 1 1 1 1 6 4 4 5 1 1 1 1 1 3 0 0 1 4 4 5 1 1 1 1 3 0 0 1 4 4 5 1 1 1 1 3 0 0 1 4 4 5 1 1 1 1 1 3 0 0 1 1 4 1 1 1 1 1 1 1 1 1 1 1 1 1 1 1	2 2 12 151 155 ER 2 6 3 3 1 1 1 7 7 6 8 8 10 0 6 6 2 2 1 1 1 1 1 1 5 5 1 1 1 1 1 1 1 1 1 3 3 0 1 1 3 1 3 1 3 1	0 0 1 1 1 3 3 1 0 0 0 0 1 1 1 1 1 1 1 1	1 1 4 90	4 111 276 88 2 6 6 0 3 3 1 1 2 2 6 7 7 1 1 3 3 1 1 2 2 7 7 7 1 1 1 1 1 5 7 7 7 1 1 2 2 5 0 0 2 2 1 1 1 0 0 2 2 1 1 1 1 2 5 7 7 7 1 1 2 5 0 0 2 2 1 1 1 0 0 2 2 1 1 1 1 1 2 2 1 1 1 1	1 0 300 222 \$\frac{320}{141} 10 0 77 7 11 21 11 6 6 4 8 8 17 11 15 5 1 6 6 1 10 5 5 0 4	0 0 0 133 8 WP 0 0 0 0 0 0 0 0 0 0 0 0 0 0 0 0 0 0	.2355	.6000

T-MOBILE PARK GROUND RULES

Photographer's Areas

The ball is "in play" if it hits any of the railings defining the photographer wells and bounces back onto the playing field.

Ball Hitting Roof Trusses

A batted ball hitting a roof truss in fair territory shall be judged fair or foul in relation to where it lands or is touched by a fielder. If a batted ball if caught by a fielder, the batter is out and base runners advance at their own risk.

A batted ball hitting a roof truss in foul territory is a dead ball, regardless of where it lands or is caught by a fielder.

Outfield Area

Netting in the right field corner in foul territory is above and beyond the wall. A batted ball that bounds into the netting is a dead ball whether or not it rebounds onto the playing field: Two Bases.

Dugouts

A ball must enter the dugout to be considered a dead ball.

Movement of Roof

If a game is started with the roof closed, it may be opened when, in the opinion of the home club, climactic conditions warrant such opening. However, roof may be opened only once during a game and shall commence only between innings after the umpire crew chief has been notified. Prior to opening of roof, the visiting club may challenge the opening if it feels a competitive imbalance will arise. The crew chief will make a final decision based on the merits of the challenge.

If a game is started with the roof open, it may be closed during the game. The decision to close the roof shall be made by the home club, and may be made solely for the comfort of its fans. Play will continue during roof closure if possible. However, the umpires have the right to stop play during this process if they determine it is necessary to do so.

KINGDOME FAREWELL

After 22-and-a-half years, the Seattle Mariners said farewell to the Kingdome on Sunday, June 27, 1999. A sold-out crowd of 56,530 fans watched the Mariners defeat the Texas Rangers 5-2. A post-game ceremony featured a ceremonial "final pitch" in the Kingdome, as Bob "Scrap Iron" Stinson caught a pitch tossed by Cory Segui, the grandson of Diego Segui. Segui and Stinson made up the starting battery of the Mariners inaugural game on April 6, 1977. Mariners Legends who participated in the post-game ceremony included Hall of Famer Gaylord Perry, Ruppert Jones, Alvin Davis, Julio Cruz and Harold Reynolds.

	MARINERS MOS	ST HOME RUNS IN A GAME
BATTI	ER HR	DATE
Mike C	Cameron 4	May 2, 2002 at Chicago (AL)
Jeff Bu	urroughs 3	Aug. 14, 1981 at Minnesota
Gorma	an Thomas 3	April 11, 1985 vs. Oakland
Jim Pr		Sept. 1, 1986 vs. Detroit
Mickey	y Brantley 3	Sept. 14, 1987 vs. Cleveland
Dan W	/ilson 3 riffey Jr. 3	April 11, 1996 at Detroit
Ken G	riffey Jr. 3	May 24, 1996 vs. New York (AL)
Edgar	Martinez 3	July 6, 1996 at Texas
Ken G	riffey Jr. 3	April 25, 1997 at Toronto
Edgar	Martinez 3	May 18, 1999 vs. Minnesota
Alex R	lodriguez 3	April 16, 2000 at Toronto
Jose L	opez 3	Sept. 22, 2010 at Toronto

HOME OF THE MARINERS





BROADCASTERS



RICK RIZZS, the Mariners primary voice on radio, is in his 34th season with the broadcast team in 2019 after rejoining the team in 1995. His 34 years with the club match Dave Niehaus as the Mariners longest-tenured broadcaster. Rick is the recipient of the 2017 Keith Jackson Award from the Seattle Sports Commission for excellence in communicating the sports stories of the state of Washington.

Rick is a 1975 graduate of Southern Illinois University in Carbondale. From 1975-80, he handled double-A baseball play-by-play duties for Alexandria, Amarillo and Memphis. He became the sports director at WBNS radio in Columbus, Ohio in 1981, where he called Ohio State

football and triple-A baseball for two seasons. He was named the Ohio "Sportscaster of the Year" in 1981 by the Ohio Sportscasters Association. Rick was originally hired to broadcast Mariners games in 1983 and spent nine seasons with the club. In 2000, Rick was named the Chicago-area sportscaster of the year by the Chicago Pitch and Hit Club. He also spent three seasons calling the play-by-play with Bob Rathbun on radio for the Detroit Tigers from 1992-94.

Throughout the year, Rick also heads Toys For Kids, a non-profit he co-founded in 1995. Last year, Toys for Kids donated toys for more than 11,000 homeless and hospitalized children and presented four \$5,000 educational scholarships. Rick resides in Issaquah. He has one son, Nick, two grandsons, Jaxon and Braedon, and one granddaughter, Ryan.



DAVE SIMS is in his 13th season with the Mariners broadcast team. He grew up in Philadelphia and attended Bethany College in West Virginia. Sims, who has play-by-play duties on Mariners television broadcasts, is familiar to sports fans for calling MLB and college basketball games on ESPN, as well as NCAA Basketball and NFL play-by-play on Westwood One/CBS Radio Sports. The two-time Emmy Award won the American Football Foundation's Outstanding Sportscaster Award in 2003 and the Big East Media Award in 2005. In 2018, he was named Washington Sportscaster of the Year by the National Sports Media Association. Sims began his career as a sportswriter for the New York Daily News prior to

becoming a weekend sports anchor at WCBS-TV. In 1991, he joined ESPN as a play-by-play announcer for college basketball. In 2005, he did play-by-play for Westwood One/CBS Radio Sports' Sunday night NFL broadcast. He co-hosts "Basketball & Beyond with Coach K" for Sirius XM Satellite Radio with Duke University coach Mike Krzyzewski, is a correspondent for MLB Network and calls Big East college basketball on FS1.

From 1998-2007, Sims and his wife Abby ran "AthletiSense," an athletes media coaching program that worked with football and basketball teams in the PAC-12, Big East, Big 12, Atlantic 10, and Mountain West. They have two sons, and one granddaughter.



MIKE BLOWERS, who enters his 13th season as the Mariners television analyst, is a long-time fan favorite who did three tours with the Mariners (1992-1995, 1997, 1999). Prior to joining the Mariners broadcast team in 2007, Blowers spent four years as the pre- and postgame analyst on KOMO 1000 News broadcasts of Mariners games. Blowers was a stand-out at Bethel High School in Spanaway, WA, and was a Pac-10 Triple Crown winner while with the University of Washington. During his 11-year MLB career, Blowers also played for the Yankees (1989-91), Dodgers (1996) and Athletics (1998). He played in the postseason with the Mariners in 1995 and 1997. During Seattle's

memorable 1995 season, he set career highs in almost every statistical category, including 113 hits, 24 doubles, 23 homers and 96 RBI. He tied a Major League record with three grand slams in a single month in August of '95, when he hit .283 with nine homers and a club-record tying 33 RBI. Blowers received the first-ever "Unsung Hero" award from the Seattle chapter of the Baseball Writers Association of America in 1993. He was originally selected by the Montreal Expos in the 10th round of the 1986 June draft. After being traded to the Yankees on Aug. 29, 1989, Blowers made his Major League debut with the Yankees on Sept. 1 vs. California. He made his first ML start against the Mariners on Sept. 5, 1989. Blowers lives in Graham, with his wife Nicole and their four children.



AARON GOLDSMITH enters his seventh season with the Mariners broadcast team in 2019. Goldsmith calls Mariners baseball on radio and TV, and is actively involved in non-game related broadcasting, including the Mariners Hot Stove Show, Cactus League Report and Sunday Mariners Magazine. He also hosts *The Wheelhouse with Jerry Dipoto*, a weekly podcast with the Mariners General Manager. Aaron broadcasts Major League Baseball, college football and college basketball on FOX and FS1.

A St. Louis, Mo., native, Aaron graduated from Principia College in Elsah, IL, with a BA in history. After college he attended the Broadcast Center in St. Louis, earning a certificate in Radio Broadcasting and Production. He spent the 2012 season as the lead announcer for the AAA Pawtucket Red Sox. Prior to joining Pawtucket, Goldsmith spent the 2010 and 2011 seasons as the radio broadcaster for the Frisco RoughRiders, the Double-A affiliate of the Texas Rangers. He also served as the team's Manager of Broadcasting/Media Development. In 2009, Aaron was the broadcaster/studio host for the Portland Sea Dogs, the Red Sox AA affiliate in the Eastern League. Goldsmith began his broadcast career in 2007 with the Gateway Grizzlies in the independent Frontier League, and called the Bourne Braves games in the Cape Cod Baseball League in 2008. Aaron lives in Kirkland with his wife and two children.



GARY HILL JR. enters his second season as the Executive Producer/ Engineer for all Mariners radio broadcasts in 2019. The Tacoma native joins the club full-time after spending the past 8 seasons in a variety of roles with the Mariners Radio Network.

Since 2010, Gary has hosted Mariners pre- and post-game shows, filled in on play-by-play duties, hosted the Mariners official daily podcast and contributed to the Sunday Mariners Magazine. In his new role, he will continue to have an on-air presence as a member of the Mariners broadcast team. After graduating from Washington State University in 2000, Gary has been a fixture on local sports radio,

covering baseball, basketball and football. He is also currently the voice of University of Washington women's basketball. Gary resides in Burien, Wash., with his wife, Mary, son, Baker and daughter, Finley.



JIM ARMINTROUT is in his third full season with Mariners television in 2019. He serves as the director for telecasts on ROOT SPORTS™ Northwest.

Born and raised in Edmonds, Wash., Jim has been working in the television industry for more than 30 years, including the last 25 years as a producer or director with MLB, NBA, NFL and NHL clubs. He directed Mariners telecasts for NHK (Japan) from 2001-2003, and since 2013 has directed a partial schedule of Mariners telecasts. Most recently, he has directed Colorado Rockies telecasts on ROOT SPORTS™ Rocky Mountain and Los Angeles Lakers telecasts on Spectrum SportsNet.

He resides in West Seattle with his wife Guadalupe. They have two daughters, Alea and Kiera.

SPANISH BROADCASTER



ALEX RIVERA is in his 13th season as Spanish play-by-play voice of the Mariners broadcast team in 2019. The former Latin and Reggae musician, brings flavor and soul to the Mariners Spanish Broadcast Team. Since making the cross-country move, the New York native has built up a wealth of experience in the Seattle area. On top of collaborating on previous Spanish broadcasts with the Mariners, Alex has also worked for Spanish publications El Mundo and La Voz as well as Radio Sol during his career in print and on the airwaves. Alex lives in Edmonds with his wife Cindy and daughters, Gloria and Alexis.

RADIO/TELEVISION INFORMATION



710 ESPN Seattle (AM) is the flagship station for Mariners Baseball, broadcasting every Mariners regular season game and 22 spring training games (6 on a delayed basis) in 2019.

The Mariners have a year-round presence on 710 ESPN Seattle including play-by-play, as well as pre-game and post-game programming, a Sunday magazine feature program during the baseball season, the Hot Stove Show during the off-season

and the Cactus League Report during Spring Training.

RADIO NETWORK STATIONS (as of Jan. 15, 2019)

Washington
KXRO 1320 AM / 101.7 FM
KPUG 1170
KELA 1470
KMAX 840
KCRK 92.1 FM
KXLE 1240 / 95.3 FM
KBDB 96.7 HD2 FM
KLOG 1490 / 100.7 FM
KWIQ 1020 (ESPN)
KBRC 1430 / 102.9 FM
KONP 1450
KMAS 1030
KXLY 920 / KXLX 700 (ESPN)
KJOX 1340 (ESPN)
KGDC 1320
KKRT 900 (ESPN)
KBBO 1390 AM / 104.5 FM

Idaho Aberdeen **KRLC 1350** Lewiston Bellingham **KLER 1300** Orofino Centralia/Chehalis Alaska Colfax Colville **KTZN 550** Anchorage Ellensburg **KINY 800** Juneau Forks **KTKN 930** Ketchikan Kelso/Lonaview KIFW 1230 Sitka Moses Lake Mt. Vernon/Anacortes **British Columbia**

TSN 1040/1410

Port Angeles Shelton/Olympia Spokane Tri-Cities Walla Walla Wenatchee Yakima

Albany/Corvalis

Pendleton

Portland

Seattle Mariners Radio Rightsholders

Vancouver, BC

1977-1984 KVI 1985-2002 KIRO 2003-2008 KOMO 2009- 710 ESPN Seattle



KXTG 750 AM / 102.9 FM

KEJO 1240

KTIX 1240

Oregon

SPORTSROOT SPORTS Northwest is the television home of Mariners Baseball, carrying every Mariners regular season game (except games restricted by MLB national agreements) as well as 14 spring training games in 2019.

ROOT SPORTS Northwest is distributed to approximately 3.2 million homes through the states of Washington, Oregon, Idaho, Montana and Alaska. All games are produced in high definition. For six consecutive years, the regional sports network has been the recipient of EMMY Awards for the quality of its production.

In addition to spring training and regular season games, Mariners programming includes pre and post-game shows, the Batting Practice Show before most Saturday home games, and the weekly Mariners All-Access, which includes behind-the-scenes features, instruction and other unique aspects of Mariners Baseball.

All games televised by **ROOT SPORTS Northwest** are available in high definition.

SPANISH AUDIO FEED: ROOT SPORTS Northwest provides a Spanish-language feed of all Mariners home games telecasts. The feed is available to all ROOT affiliates (cable, satellite, etc.) which provide Secondary Audio Programming (SAP) to their subscribers.

PRE-GAME WORKOUT SCHEDULE

For home games, the Mariners clubhouse opens 3 hours, 50 minutes prior to game time and closes when the Mariners take the field for batting practice.

	12:10	12:40	1:10	6:10	7:10
Mariners hit	9:30	10:00	10:30	3:30	4:30
Visitors hit	10:30	11:00	11:30	4:30	5:30
Field preparation	11:15	11:45	12:15	5:15	6:15

A CAPSULE HISTORY OF PROFESSIONAL BASEBALL IN SEATTLE

- **1890:** The first professional baseball team in Seattle was organized. The Seattle Reds played in the Class-C Pacific Northwest League.
- **1892:** The Reds (first-half champions) won the PNL Pennant when the Portland club declined to enter the playoffs because of financial problems.
- **1896:** Club was re-named "Braves" and moved into its first stadium (Athletic Park 14th and Yesler).
- 1903: The AAA Pacific Coast League was formed and Seattle was a charter member. Thus, Seattle had two professional baseball teams for one season (the Braves played in the Pacific National League and folded after one year).
- 1906-17: Seattle ended its membership in the PCL and joined the Class-B Northwestern League.
- 1919: Seattle re-joined the PCL. The club was named "Indians" and played a 225-game schedule (the extended season format continued through the 1957 PCL season).
- 1937: Emil Sick bought the Seattle franchise for \$115,000 and immediately changed the nickname to "Rainiers" (Mr. Sick also owned and operated the Rainier Brewing Company).
- **1938:** On June 15, the Rainiers moved into Sick's Seattle Stadium (capacity of 11,500). Local sports hero Fred Hutchinson went 25-7 in his rookie season.
- 1939-41: The Rainiers won three consecutive PCL pennants.
- **1946:** Seattle Steelheads of West Coast Negro Baseball League played the inaugural game of their only season on June 1 vs. San Diego Tigers at Sicks' Stadium.
- **1955:** Hutchinson returned as manager of the Rainiers and led the club to another PCL crown. In addition, the first official proposal for a domed stadium in Seattle was made (bond issues for the project failed in 1960 and 1964).
- 1960: Sick sold the club to the Boston Red Sox. Seattle became the Red Sox AAA affiliate.
- **1965-68:** The California Angels purchased the club and Bob Lemon managed Seattle to its last PCL baseball championship in 1966.
- **1967:** Public approval was given for funds needed to build a domed stadium (completion was scheduled to be prior to the 1972 season).
- **1969:** An expansion team, the Seattle Pilots came into existence and began play in the American League. Sicks Stadium was expanded to seat 28,500.
- **1970:** On March 31, financial difficulties resulted in the Pilots moving to Milwaukee (club was re-named "Brewers"). Plans to build a domed stadium were temporarily interrupted.
- 1972-76: Seattle fielded a team in the Class-A Northwest League.
- 1977: On April 6, Major League Baseball returned to Seattle when the Mariners played the California Angels before a Kingdome crowd of 57,762. The Mariners starting pitcher that night was Diego Segui, a member of the 1969 Pilots.
- **1979:** The 50th MLB All-Star Game was played at the Kingdome on July 17. The NL defeated the Al. 7-6.
- 1995: On October 2, Seattle won its first American League West pennant.
- 1999: On June 27, Mariners played their last game in Kingdome, defeating Texas 5-2.
- **1999:** On July 15, Seattle played its first game in the new outdoor ballpark, T-Mobile Park, against the San Diego Padres, losing 3-2.
- 2001: On October 6, Seattle tied a ML record by recording its 116th win of the season.
- 2012: On August 15 vs. Tampa Bay, Felix Hernandez threw the first perfect game in club history.
- 2016: On July 24 in Cooperstown, NY, Ken Griffey Jr. became the first player inducted into the National Baseball Hall of Fame as a Mariner.
- 2019: On July 21 in Cooperstown, NY, Edgar Martinez became the second Mariner to be inducted into the National Baseball Hall of Fame.

SCOUTS



Emanuel Sifuentes West Player Personnel Manager



Jason Karegeannes Midwest Player Personnel Manager



Brendan Domaracki East Coast Player Personnel Manager



Andrew Herrera Scouting Coordinator



Ty Bowman Assistant Amateur Scouting Coordinator



Mark Lummus Special Assignment Scout



Bill Masse Special Assignment Scout



Howard McCullough Special Assignment Scout



Taylor Cameron West Coast Crosschecker



Jesse Kapellusch Southeast Crosschecker



Devitt Moore Northeast Crosschecker



David Brito International

Cross-Checker



Kevin Fox International Cross-Checker



Ted Heid Coordinator Special Projects Int'l



Eddy Toledo Supervisor, Dominican Republic



Jordan Bley Midwest Dallas, TX



Ben Collman Upper Midwest German Valley, IL



Dan Holcomb Southeast Birmingham, AL



Ryan Holmes West Moorpark, CA



Tyler Holub Northeast Durham, NC



Chris Hom West Benicia, CA



Amanda Hopkins West Phoenix, AZ



Robert Keller Southeast Mobile, AL



Jackson Laumann Northeast Florence, KY



Canada Lethbridge, Alberta



Derek Miller Midwest Sugar Land, TX



Rob Mummau Southeast Palm Harbor, FL



Patrick O'Grady Northeast Conshohocken, PA



Gary Patchett West Wildomar, CA



Dave Pepe Northeast Caldwell, NJ

SCOUTS



Alex Ross West Kirkland, WA



Dan Rovetto Southeast Cooper City, FL



Rafael Santa Domingo Puerto Rico San Juan, Puerto Rico



John Wiedenbauer Southeast Cumming, GA



Tim Ballard International Scout Victoria, Australia



Felipe Burin International Scout Sao Paulo, Brazil



Alfredo Celestin International Scout Santo Domingo, DR



Emilio De Los Santos International Scout Boca Chica, DR



Sam Kao International Scout Taipei, Taiwan



Tristan Loetzsch International Scout Queensland, Australia



Luis Martinez International Scout Anzoategui, Venezuela



Diego Mina International Scout Cali, Colombia



Manabu Noto International Scout Saitama, Japan



Rigoberto Rangel International Scout Los Alamos, Panama



Frederick Rioux Assistant, International Scouting & Informatics



Ismael Rosado International Scout Santiago, DR



Francisco Rosario International Scout Santiago, DR



Illich Salazar International Scout Maracay, Venezuela



Karel Williams International Scout Oranjestad, Aruba



Audo Vicente International Scout PD Liasion



John Hester Pro Scout



Preston Higbe Pro Scout



Pro Scout



Pro Scout



Pro Scout



Chris Pelekoudas Pro Scout



Tyler Warmoth Pro Scout



Ross Vecchio Independent League Scout

Not Pictured

Luis Fuenmayor International Scout Maracaibo, Venezuela

> Chris Rosenbaum Pro Scout

2019 SPECIAL EVENTS

	2019	SPECIAL EVENTS
Date	Орр	Event
March 28	Red Sox	Opening Day Magnetic Schedules +
March 29	Red Sox	College Night #
March 31	Red Sox	Boeing Kids Opening Day T-shirt ++
April 1	Angels	Mariners Value Game #
April 2 April 12	Angels Astros	Mariners Value Game # Mariners Hoodie Night *
April 12	Adii 03	College Night #
April 13	Astros	Boeing Salute to Armed Forces Night – Military Cap **
April 14	Astros	Mariners Reusable Tote Bag Day presented by MLB Network ***
		Bark at the Park #
April 1E	Indiana	Mariners Value Game #
April 15 April 16	Indians Indians	Mariners Value Game # Mariners Value Game #
April 25	Rangers	Mariners Value Game #
April 26	Rangers	Fanny Pack Night *
•	•	College Night #
April 27	Rangers	KeyBank Mitch Haniger "Five Tool" Bobblehead Night ***
April 28	Rangers	Aquafina Little League Day – Mariners Sunglasses ++ Mariners Value Game #
May 13 May 14	Athletics Athletics	Mariners Value Game #
May 16	Twins	Mariners Value Game #
May 17	Twins	Mariners Trucker Hat presented by Stihl*
-		College Night #
May 18	Twins	ROOT Sports Ken Griffey Jr. "Rookie Year" Bobblehead Night ***
May 19	Twins	EQC 2nd Chance Mother's Day – Mariners Infinity Scarf ^
May 28	Dangare	Aquafina Little League Day – Mariners Arm Sleeve ++ Mariners Value Game #
May 28	Rangers	Bark at the Park #
May 30	Angels	Mariners Value Game #
May 31	Angels	T-Mobile Fireworks Night
		College Night #
June 1	Angels	Sonics 40th Anniversary Championship Celebration
June 2 June 3	Angels Actros	Little League Day – Mariners Bat & Ball Set ++ Mariners Value Game #
June 4	Astros Astros	Mariners Value Game #
June 5	Astros	Mariners Value Game #
June 17	Royals	Mariners Value Game #
June 18	Royals	Mariners Value Game #
June 20	Orioles	Mariners Value Game #
June 21 June 22	Orioles Orioles	Lou-Au-Lou Piniella Hawaiian Shirt Night * Turn Back the Clock Day – Seattle Pilots Caps ***
June 23	Orioles	FOC 2nd Chance Father's Day — Rick Rizzs Talking Bottle Opener ***
04.10 20	0110100	EQC 2nd Chance Father's Day — Rick Rizzs Talking Bottle Opener *** Aquafina Youth Baseball Day — Mariners Socks ++
July 3	Cardinals	T-Mobile Fireworks Night
July 4	Cardinals	Patriotic Mariners Tank Top Day *
July 5	Athletics	Mariners Value Game #
July 6 July 7	Athletics Athletics	Mariners Value Game # Mariners Value Game #
ouly 1	Autotics	KeyBank Run Around the Bases (postgame) ++
July 19	Angels	EQC Guys Night Out #
July 21	Angels	Edgar Martinez Hall of Fame Placard ***
11.00		KeyBank Run Around the Bases (postgame) ++
July 22	Rangers	Mariners Value Game # Bark at the Park #
July 23	Rangers	Mariners Value Game #
ouly 20	nangoro	Stitch 'n Pitch Night #
July 25	Tigers	Mariners Value Game #
July 26	Tigers	T-Mobile Fireworks Night
11.07	-	EQC Girls Night Out #
July 27	Tigers	Mariners Beach Towel Day * Boeing Salute to Kids Day – Mariners Backpack ++
July 28	ligers	KeyBank Run Around the Bases (postgame) ++
August 6	Padres	Mariners Value Game #
August 9	Rays	ROOT SPORTS Edgar Martinez Hall of Fame Bobblehead Night ****
August 10	Rays	Edgar Martinez HOF Celebration & Replica Plague Giveaway
		presented by Alaska Airlines ****
August 11	Rays	Edgar Martinez Dr. Replica Street Sign Day **** KovPank Bun Around the Bassa (postgams)
August 23	Blue Jays	KeyBank Run Around the Bases (postgame) ++ T-Mobile Fireworks Night
August 25	Blue Jays	KeyBank Run Around the Bases (postgame) ++
September 10		Mariners Value Game #
September 11	Reds	Mariners Value Game #
September 12	Reds	Mariners Value Game #
Contombor 12	White Cov	Bark at the Park #
September 13 September 14		T-Mobile Fireworks Night ROOT SPORTS Bobblehead Night ***
September 15		Salute to Latin American Béisbol Day
		KeyBank Run Around the Bases (postgame) ++
September 24	Astros	Mariners Value Game #
September 25		Mariners Value Game #
September 26		Mariners Value Game #
September 27	Auneucs	Fan Appreciation Night – Team Poster + T-Mobile Fireworks Night
		College Night #
September 29	Athletics	Oktoberfest #
		Season Ticket Holder Appreciation Night
September 30	Athletics	Kids Appreciation Day – Moose Posters ++

Giveaway Quantities:

- + All Fans
- ++ All Kids 14 & Under
 - * First 10,000 Fans
- ** First 15,000 Fans
- *** First 20,000 Fans
- **** First 40,000 Fans
- ^ First 10,000 Moms
- ^^ First 10,000 Dads
 - # Special ticket required. Purchase at Mariners.com/ Promotions

Mariners Value Games presented by BECU: Fans can purchase select \$15 Bleachers/View seats or \$30 Main/Terrace Club seats.

Military Ticket Special Pres. by EQC: U.S. Military receive 10% off select Main, Terrace and View Level seats at all regular season home games, excluding Opening Day. Limit four tickets per ID. Valid military ID required. For more information visit, Mariners.com/Specials.

Senior Ticket Special: Fans 60+ receive 10% off select Main, Terrace and View Level seats at all regular season home games, excluding Opening Day. Limit one ticket per ID. Valid ID required. Available in-person only at Mariners Team Stores and T-Mobile Park Box Office. Cannot be combined with any other offer.

College Night Ticket Special: College students can get a ticket for one low price with valid ID.

Girls & Guys Night Out Ticket Special Pres. by EQC: Get a ticket, a giveaway item and your first drink for one low price!





NAME PRONUNCIATION GUIDE

Ruben Alaniz (ah-lah-NIECE)

Dan Altavilla (all-tuh-VIL-uh)

Gerson (GURR-shawn) Bautista (BAU-tee-stah)

Roenis (roh-EN-ees) Elías (ehl-LEE-us)

David Freitas (FRAY-tus)

Cory Gearrin (GEAR-in)

Yusei (you-say) Kikuchi (key-koo-chee)

Omar Narváez (nar-VIE-ez)

Kristopher Negrón (nay-GROWN)

Scott Servais (service)

Justus ("justice") Sheffield

Mallex (rhymes with "Alex") Smith

Daniel Vogelbach (VOE-gull-back)



2019 SEATTLE MARINERS SCHEDULE

SUN	MON	TUE	WED	THU	FRI	SAT
MAR. APR.	OPENING SERIES: SEA VS. OAK MAR. 20-21 TOKYO, JAPAN			MARCH 28 BOS 4:10	BOS 7:10	BOS 6:10
BOS 1:10	APRIL 1 LAA 7:10	² LAA 7:10	3	CWS 11:10	5	CWS 11:10
CWS 11:10	* KC 5:15	⁹ КС 5:15	KC 5:15	11 KC 10:15	HOU 7:10	HOU 6:10
HOU T 1:10	CLE 7:10	CLE 7:10	CLE 3:40	LAA 7:07	LAA 7:07	LAA 6:07
LAA 1:07	22	23 SD 7:10	24 SD T	25 T EX	TEX T	TEX T
28 T TEX 1:10	29	30 CHC 7:10	12:40	7:10	7:10	6:10

SUN	MON	TUE	WED	THU	FRI	SAT
	LAA 4:15					
LAA 1:10	3 HOU 7:10	HOU 7:10	⁵ HOU [™] 7:10	HOU 12:40	7 LAA 7:07	LAA 7:07
9 LAA 1:07	10 T	MIN 5:10	MIN 5:10	MIN 10:10	0AK 6:37	0AK 6:07
OAK 1:07	¹⁷ KC 7:10	18 KC 7:10	KC 3:40	BAL 7:10	BAL 7:10	BAL 1:10
23 TE BAL 1:10 30 T HOU 11:10	24 TE	MIL 5:10	26 E MIL 5:10	27 E MIL 11:10	HOU 5:10	HOU 5:15

SUN	MON	TUE	WED	THU	FRI	SAT
-	AUG	US	1 T	HOU 5:10	3 HOU 4:10	
4 TE HOU 11:10	5 T	\$D 7:10	7 SD 3:40	8	, TB 7:10	TB 7:10
11 E TB 1:10	12 E	DET 4:10	DET 4:10	DET 10:10	TOR 4:07	TOR 12:07
TOR 10:07	TB 4:10	TB 4:10	TB 10:10	22 TE	TOR 7:10	TOR 6:10
TOR 1:10	NYY F 7:10	NYY 7:10	NYY 1:10	TEX 5:05	TEX 5:05	TEX 5:05

	T=Tacoma @ Home
Road	E=Everett @ Home

All times Pacific

Subject to change



SUN	MON	TUE	WED	THU	FRI	SAT
	MAY		CHC 3:40	2	CLE 4:10	CLE 1:10
5 CLE 10:10	⁶ NYY [™] 3:35	⁷ NYY ^T 3:35	8 NYY T 3:35	9 NYY T 3:35	BOS 4:10	BOS 10:05
BOS 10:05	0AK 7:10	0AK 7:10	15	MIN 7:10	MIN 7:10	¹⁸ MIN 7:10
¹⁹ MIN 1:10	TEX 5:05	TEX 5:05	TEX 11:05	23 T	OAK 7:07	OAK 1:07
OAK 1:07	TEX 6:10	TEX 7:10	TEX 12:40	LAA 7:10	LAA 7:10	

SUN	MON	TUE	WED	THU	FRI	SAT
	1 TE	STL 7:10	3 TE STL 7:10	STL 1:10	⁵ OAK 7:10	OAK 7:10
⁷ OAK 1:10	8	9 All-Star Game at Cleveland	10	11 TE	12 TE LAA 7:07	13 TE LAA 6:07
LAA 1:07	15 T	0AK 7:07	OAK 12:37	18 T	LAA 7:10	LAA 6:10
21 TE LAA 1:10	TEX F 7:10	TEX 7:10	TEX 12:40	DET 7:10	DET F 7:10	DET E 1:10
DET 1:10	29	TEX 5:05	TEX 5:05	J	IUL	Y

SUN	MON	TUE	WED	THU	FRI	SAT
1 TEX 12:05	CHC 11:20	3 CHC 5:05	4	⁵ HOU 5:10	HOU 5:10	7 HOU 4:10
8 HOU 11:10	9	CIN 7:10	CIN 7:10	CIN 7:10	CWS 7:10	CWS 6:10
CWS 1:10	16	PIT 4:05	PIT 4:05	PIT 9:35	BAL 4:05	BAL 4:05
BAL 10:05	23	HOU 7:10	HOU 7:10	OAK 7:10	OAK 7:10	OAK 6:10
OAK 12:10	30	SEPTEMBER				

FOLLOW THE MARINERS

ROOT Watch the Mariners all season long on ROOT SPORTS™

ZIDAM) Listen to the Mariners all season long

on 710 ESPN Seattle



Facebook.com/Mariners



Mariners









