



/ASHINGTON NATIONALS 2020 MEDIA GUIDE	
9	
DIA	
胼	
)20	
S 20	
AL	
<u>é</u>	
M	
NO	
/ASHINGTON NATIONALS 2020 MEDIA GUIDE	
Æ	

2019 POSTSEASON	3
COMMUNITY RELATIONS	13
NATIONALS PHILANTHROPIES	22
WASHINGTON NATIONALS YOUTH BASEBALL ACADEMY	25
OWNERSHIP & FRONT OFFICE	29
EXECUTIVES	51
MANAGER & COACHING STAFF	75
PLAYERS	91
2019 SEASON IN REVIEW	231
HISTORY AND RECORDS	241
SCOUTING, RESEARCH, & PLAYER DEVELOPMENT	335
MEDIA	405

Photos courtesy of the Washington Nationals, Major League Baseball, Getty Images, Fresno Grizzlies, Harrisburg Senators, Potomac Nationals, Hagerstown Suns and the National Baseball Hall of Fame and Museum.

Statistical information and support provided by the Elias Sports Bureau, STATS LLC, MLB Information Systems, Player Profiles, MLB. com, MiLB.com, FanGraphs.com and Baseball-Reference.com





2019 POSTSEASON

COMMUNITY RELATIONS

NATIONALS PHILANTHROPIES

2019 IN REVIEW

HISTORY AND RECORDS

W



From a 19-31 record to start the 2019 season, to the National League Wild Card game against the Milwaukee Brewers, to Game 7 of the World Series against the Houston Astros, Washington's historic path to its first World Series Championship can best be described by what Nationals manager Dave Martinez said following Game 4 of the National League Championship Series:

Often bumpy roads lead to beautiful places. And this is a beautiful place."

HISTORY MADE

On that bumpy road to winning the World Series, the Washington Nationals had many memorable moments and made some history along the way...

- They became the first team in Major League history to win the World Series by winning all four games on the road.
- The Nationals faced elimination five times in the 2019 Postseason. They trailed in all five and came back to win all five. They are the first team in Major League history to have five comeback wins when facing elimination in a single Postseason.
- The pitchers they beat in those games included Josh Hader, Rich Hill, Clayton Kershaw, Justin Verlander and Zack
- In those five contests, the Nationals outscored opponents 19-0 from the seventh inning on.
- From Game 4 of the NLDS to Game 3 of the World Series, the Nationals put together an eight-game winning streak. The eight-game winning streak matched the longest winning streak by any Club in a single Postseason, joining the 2014 Kansas City Royals, the 2005 Chicago White Sox and 2004 Boston Red Sox.













OCTOBER 1, 2019

MILWAUKEE BREWERS WASHINGTON NATIONALS


NATIONAL LEAGUE WILD CARD GAME vs. MILWAUKEE BREWERS =

After capping the 2019 regular season with a season-long eight-game winning streak, the Washington Nationals hosted the Milwaukee Brewers in their first ever appearance in the National League Wild Card game.

Trailing 3-1 in the bottom of the eighth inning, the Nationals loaded the bases against relief ace Josh Hader. Michael A. Taylor reached on a hit by pitch, Ryan Zimmerman singled and Anthony Rendon worked a walk. With two outs, Juan Soto singled to right field, plating Taylor and pinch-runner Andrew Stevenson. Thanks to a fielding error by right fielder Trent Grisham, Anthony Rendon was able to score from first base to put the Nationals ahead, 4-3.

Daniel Hudson closed the game out and the Nationals moved on to face the Los Angeles Dodgers in the National League Division Series.







0

10



OCTOBER 3-9, 2019

LOS ANGELES DODGERS WASHINGTON NATIONALS

The Nationals embarked on their fifth appearance in the NLDS, facing off against their 2016 NLDS foe, the Los Angeles Dodgers. Washington dropped Game 1, 6-0, but evened the series at one game apiece by taking Game 2, 4-2, behind Stephen Strasburg and his 10 strikeouts in 6.0 innings of one-run ball. To much surprise, Dave Martinez summoned Max Scherzer from the bullpen, and he went on to strike out the side in the eighth inning.

NATIONAL LEAGUE DIVISION SERIES vs. LOS ANGELES DODGERS =

After a 10-4 loss in Game 3, the Nationals faced elimination in Game 4. Max Scherzer allowed one earned run in 7.0 innings, while Anthony Rendon (1-for-2, 3 RBI, R) and Ryan Zimmerman (2-for-4, HR, 3 RBI, R) led Washington to the 6-1 victory, forcing a Game 5 in Los Angeles.

Game 5 saw the Nationals fall behind, 3-0, after two innings. Washington scored a run in the sixth inning and, in the eighth inning, Anthony Rendon and Juan Soto clubbed back-to-back home runs off Clayton Kershaw to tie the game at 3-3. The game extended into extra innings and in the top of the 10th, Adam Eaton walked, Rendon doubled and the Dodgers intentionally walked Juan Soto, bringing Howie Kendrick to the plate. Kendrick took an 0-1 offering from Joe Kelly over the fence in center field, a grand slam to give the Nationals the 7-3 advantage. A diving catch by Michael A. Taylor in the bottom half of the inning sealed the win for Washington and sent the organization to the National League Championship Series for the first time.









LAD 10 04 19

GAME 2 @LAD

10.06.19

GAME 3 @WSH

GAME 4 @WSH

10 09 19 GAME 5 @LAD (10 INN.)







OCTOBER 11-15, 2019

ST. LOUIS CARDINALS WASHINGTON NATIONALS

NATIONAL LEAGUE CHAMPIONSHIP SERIES vs. ST. LOUIS CARDINALS =

10.11.19 GAME 1 @STL **WSH 2** STL 0 Aníbal Sánchez's masterful performance in Game 1 at Busch Stadium set the tone for the 2019 NLCS. He took a no-hitter into the eighth inning before allowing a one-out single to José Martinez. Sánchez handed the ball to Sean Doolittle, who tossed 1.1 perfect innings to earn the save and secure Washington's 2-0 win.

10.12.19 GAME 2 @STL **WSH** 3 STL 1

10.14.19 GAME 3 @WSH STL 1 WSH 8

10.15.19 GAME 4 @WSH STL 4 WSH 7





In Game 2, Max Scherzer attempted to match Sánchez's outing from the night before. Scherzer tossed 6.0 no-hit innings before allowing a single to Paul Goldschmidt in the seventh. He finished the outing striking out 11 batters in 7.0 innings of one-hit, shutout ball. Adam Eaton recorded two RBI and Michael A. Taylor clubbed a solo homer in the third inning to help Washington to the 3-1 win.

N

The series shifted to Washington for Game 3, and while Stephen Strasburg (7.0 IP, 7 H, R, 12 SO) was magnificent once again, the Nationals offense broke out to lead them to the 8-1 win. Howie Kendrick recorded three doubles and three RBI, while Ryan Zimmerman had a double and two RBI, as well. Victor Robles clubbed a sixth-inning solo home run and the Nationals found themselves one win away from the World Series.

In Game 4, the Nationals plated seven runs in the first inning behind multi-RBI efforts from Trea Turner (2) and Yan Gomes (2). Patrick Corbin struck out 12 batters in 5.0 innings, and despite the Cardinals plating four runs between the fourth and fifth innings, the Nationals held on for the 7-4, NLCS-clinching victory.





OCTOBER 22-30, 2019

HOUSTON ASTROS WASHINGTON NATIONALS

WORLD SERIES vs. HOUSTON ASTROS =

Representing Washington, D.C. in the World Series for the first time since 1933, the Washington Nationals took Game 1 of the 2019 World Series, 5-4, over the Houston Astros. Trailing 2-0 after the bottom of the first, Ryan Zimmerman clubbed the first home run in Nationals World Series history to put Washington on the board in the second inning. The Nationals tied it in the fourth and took the lead in the fifth inning on an RBI-single by Adam Eaton and a two-run double by Juan Soto. Sean Doolittle closed it out with 1.1 perfect innings to seal the 5-4 victory.

In Game 2, the Nationals and Astros were tied at 2-2 after one inning before the Nationals went on to plate 10 runs from the sixth through ninth innings to take the commanding 2-0 lead in the World Series. Kurt Suzuki and Adam Eaton each clubbed their first career World Series home runs, while Asdrúbal Cabrera went 2-for-5 with three RBI.

GAME	10.22. @H0		WASHINGTON NATIONALS HOUSTON ASTROS STARTING PITCHERS: WSH - Scherzer: HOU - Cole	0	1 0	0	1 0	3 0	6 0 0		8 0 1	9 0 0		9 10	0
	WSH HOU	5 4	WP - Scherzer (1-0)	SAVE - Dool	little ((1)									
GAME	10.23.	19	WASHINGTON NATIONALS	1	2	3	4	5	6	7	8	9	R 12	H 14	

GAME	10.23	10			1	2	3	4	5	6	7	8	9	R	Н	E
GAME			WASHINGTON NATIONAL	S	2	0	0	0	0	0	6	3	1	12	14	2
	@H()U	HOUSTON ASTROS								0	0		3		
			STARTING PITCHERS: WSH - Stra	sburg; HOU - Verlander												
	WSH	12	WP - Strasburg (1-0)	LP - Verlander (0-1)	SAVE - N	lone										
		12	HOME RUNS: WSH - Eaton (1), St	ızuki (1), Taylor (1); HOU - Bregman ((1), Maldonado	(1)										
	HOU	3	ATTENDANCE: 43.357													







GAME 3	10.25.19 @WSH HOU 4 WSH 1	HOUSTON ASTROS WASHINGTON NATIONALS STARTING PITCHERS: HOU - Greinke; WSH - Sanchez WP - James (1-0) LP - Sánchez (0-1) HOME RUNS: HOU - Chirinos (1); WSH - None ATTENDANCE: 43,876	1 0 0 0	1	3 1 0	4 0 1	5 1 0	6 1 0	7 0 0	8 0 0	9 0 0	R 4 1	H 11 9	E 0 2
GAME 4	10.26.19 @WSH HOU 8 WSH 1	HOUSTON ASTROS WASHINGTON NATIONALS STARTING PITCHERS. HOU - Urquidy; WSH - Corbin WP - Urquidy (1-0)	1 2 0 SAVE - N	0	3 0 0	4 2 0	5 0 0	6 0 1	7 4 0	0 0	9 0 0	8 1	13 4	
GAME 5	10.27.19 @WSH HOU 7 WSH 1	HOUSTON ASTROS WASHINGTON NATIONALS STARTING PITCHERS: HOU - Cole; WSH - Ross WP - Cole (1-1) HOME RUNS: HOU - Springer (2), Alvarez (1), Correa (1); WSH - Soto (2) ATTENDANCE: 43,910	1 0 0 0	2 0 one	3 0 0	2 0	5 0 0	6 0 0	7 0 1	1 0	9 2 0	7 1	10 4	

Washington's 2-0 lead did not last long. Houston won games three through five at Nationals Park, sending the series back to Minute Maid Park with the Astros leading, 3-2.

In Game 6, Stephen Strasburg capped his historic 2019 Postseason, becoming the only pitcher to go 5-0 in a Postseason in Major League history. He tossed 8.1 innings of five-hit, two-run ball to lead the Nationals. After trailing 2-1 after the first inning, Juan Soto, Adam Eaton and Anthony Rendon homered, and Rendon recorded five RBI on his own to power Washington's offense. Sean Doolittle finished off the ninth inning in relief of Strasburg and the Nationals topped the Astros, 7-2, to force a Game 7.

CAME	10.29	19		1	2	3	4	5	6	7	8	9	R	Н	E
GAME			WASHINGTON NATIONALS	1	0	0	0	2	0	2	0	2	7	9	0
	@H0	U	HOUSTON ASTROS	2	0	0	0	0	0	0	0	0	2	6	0
			STARTING PITCHERS: WSH - Strasburg; HOU - Verlander												
	WSH	7	WP - Strasburg (2-0) LP - Verlander (0-2) HOME RUNS: WSH - Eaton (2), Rendon (1), Soto (3); HOU - Bregman (3)	SAVE - I	Vone										
	HOU	2	ATTENDANCE: 43,384												







After being scratched from his Game 5 start with neck spasms, Max Scherzer returned to full strength to take the hill in Game 7. He worked around seven hits and four walks to allow just two earned runs in 5.0 innings of work before handing the ball to rotation mate Patrick Corbin. The first-year National allowed just two hits with three strikeouts in 3.0 shutout innings of relief.

Trailing 2-0 heading to the top of the seventh inning, Anthony Rendon finally got to Astros pitcher Zack Greinke with a solo home run to left field. Juan Soto drew a walk and the Astros replaced the dealing Greinke with Will Harris. Howie Kendrick added to his already clutch Postseason with a two-run home run off the right field foul pole to give the Nationals the 3-2 lead.

The Nationals added a run in the eighth inning thanks to an RBI-single by Juan Soto, and plated two more in the ninth on a bases loaded, two-run single by Adam Eaton to extend the lead to 6-2. Dave Martinez summoned Daniel Hudson for the ninth inning. After inducing a popup by George Springer, Hudson struck out Jose Altuve and Michael Brantley to give the Washington Nationals their first World Series Championship.


CAME	10.30	10		1	2	2 3	4	5	6	7	8	9	F		Н	Ε
GAME			WASHINGTON NATIONALS	0	C) 0	0	0	0	3	1	2	6	. !	9	0
	@HO)U	HOUSTON ASTROS	0	1	. 0	0	1	0	0	0	0	2	: !	9	1
			STARTING PITCHERS: WSH - Scherzer; HOU - Greinke													
	WSH	6	WP - Corbin (1-1) LP - Harris (0-1)	SAVE - N	lone	е										
		2	HOME RUNS: WSH - Rendon (2), Kendrick (1); HOU - Gurriel (1)													
	HOU	2	ATTENDANCE: 43,326													













The Washington Nationals are committed to enhancing the quality of life for citizens in the Washington, D.C. region. Our primary focus is on initiatives that honor military families, encourage youth participation in baseball and softball, and support K-12 education in our community.

MILITARY INITIATIVES =

The Washington Nationals are proud to work with the large community of military bases, installations and hospitals that serve as permanent or temporary homes to military service members and their families living in the Washington D.C. metropolitan area.

» NATS ON BASE

Through the Nats on Base initiative, the Nationals aim to provide year-round experiences that contribute to the quality of life for service members and their families in the Washington D.C. region, reaching them where they live and work - as well as in-park. The team works with regional and base leadership to develop programming and identify outreach opportunities at local installations.

Leadership Exchange

Nationals front office executives and coaching staff will offer non-military perspectives to service members on a variety of topics, including leadership specialty areas (security/planning, field maintenance, etc.)

Employee Recognition

The Nationals align with base recognition programs, providing prizes and recognition for employees of the quarter and the year.

Uniform Program

More than 130 softball teams from bases across the region participated in the Nats on Base Uniform Program. In 2019, the Washington Nationals provided, at no cost to the service branches, a Nationals-branded jersey and cap to each man or woman participating in the base-affiliated intramural softball league. Teams are differentiated through the use of a variety of styles and colors of jerseys and caps.

Battle of the Bases

The Battle of the Bases softball tournament serves as an extension of the intramural season at each of the military bases in the National Capital Region. The preliminary rounds of the inaugural Battle of the Bases tournament were held on Joint Base Anacostia-Bolling in August 2019 to determine which base champions would play in the September 14 championship game at Nationals



Park following the Nationals game against the Atlanta Braves. Congratulations to "The President's Own" U.S. Marine Band team from Marine Barracks Washington, D.C. on winning the inaugural Battle of the Bases tournament!

Summer Reading

The Washington Nationals and DoD-MWR Libraries worked together to make reading even more fun throughout the summer. Each library or participating CYP program received Elementary-aged activity books with puzzles and games to play, reading lists, as well as prize vouchers good for two complimentary tickets to a Nationals game for program completion. In 2019, military families attended a private pregame event with Nationals closer, Sean Doolittle, who read aloud to the group following a Q&A with the children.

» IN-PARK RECOGNITIONS

Salute To Service

The Nationals offer premium seating for select military groups and their families during every home game. At the end of the third inning, honorees are recognized on NatsHD and receive a standing ovation.

Tickets are allocated through military hospitals and support organizations and are not available for individual distribution.

Families of Valor (TAPS)

Sean Doolittle, Howie Kendrick, and their families strive to make the Salute to Service experience as special as possible on days when the Nationals host surviving family members. During Salute to Service games that honor TAPS (Tragedy Assistance Program for Survivors) families, Sean and Howie invite the group to view batting practice from the field and meet with them privately before the game. Participants share stories of their lost loved ones, take photos with the players, receive autographs and a gift, and see pictures of their loved ones on NatsHD during the Salute.



Patriotic Series presented by SAIC

This series encourages fans to celebrate the American spirit while enjoying a day at Nationals Park by utilizing on-field programming and pregame assets, themed giveaways, and patriotic uniforms to honor service members, first responders, and all those who serve our country.

The 2020 Patriotic Series presented by SAIC schedule:

Military Appreciation Day - April 22

Independence Day - July 4

Memorial Day - May 25

Heroes Day (Sept. 11 Remembrance) — Sept. 3

Branch Nights presented by SOSi

The Nationals dedicate one game per year to each of the branches of the military. The team works closely with its military partners to highlight the individuals and ideals that are unique to each branch.

The 2020 Branch Nights schedule:

US Navy Day - May 6

US Army Day - June 16

US Marine Corps Day – July 27

US Coast Guard Day - Aug. 10

US Air Force Day - Sept. 1

Military Ceremonies

Military service members looking to reenlist, enlist, be promoted, or retire can host their ceremonies at Nationals Park. Along with the ceremony, service members and their guests will get a special, behind-the-scenes look of the ballpark. For more information about the team's military ceremony program, please con-



tact Nationals Park Tours at 202.640.7369, or email ballparktours@nationals.com. Dates are subject to availability.

» TICKETS

Home Away From Home Team - In partnership with the USO of Metropolitan Washington-Baltimore

The Washington Nationals are proud to partner with USO of Metropolitan Washington-Baltimore to support military families.

Children's program - Every Sunday home game of the season, military families can enjoy a Nationals game together and receive front-of-line privileges for Kids Run the Bases after the game.

Date Night - The Nationals and USO-Metro host a "Date Night at the Ballpark" every month, giving active duty service members and their significant others the opportunity to connect while socializing with fellow military couples.

Penfed Military Section

In 2018, the Nationals & PenFed Credit Union announced the creation of a dedicated military appreciation section in right field at Nationals Park. For all regular season home games, the Nationals and PenFed have made a select number of tickets available to military members for free.

Discounted Game Tickets

Military service members receive deeply discounted Nationals tickets available exclusively to them and their families. Tickets can be purchased through MWR and ITT offices at area bases and the Pentagon. Most ticket levels also include a food and beverage credit to reduce the total cost of the outing.

For more information, please call 202.675.NATS(6287) or email ticketinfo@nationals.com.

YOUTH BASEBALL AND SOFTBALL =

The Nationals are committed to promoting youth baseball and softball through Team UP, a progressive, multi-faceted Youth Baseball Uniform Program, hosting clinics, coordinating player visits, and recognizing significant youth baseball and softball championship achievements.

» Team UP

In 2015, the Nationals launched Team UP. In an ongoing effort to support and promote kids playing baseball and softball in the region, the Nationals continue to provide, at no cost, a Nationals T-shirt or jersey and cap to EVERY child playing baseball or softball in a District of Columbia or Northern Virginia-sanctioned youth baseball and softball league, and the District of Columbia Parks and Recreation Rookie League. In conjunction with Inova Health System, the program expanded in 2017 into Northern Virginia and now includes youth baseball organizations from Virginia District 4 Little League, Virginia District



10 Little League and Virginia District 7 Cal Ripken Babe Ruth. In 2020, the program will expand to include three Maryland RBI leagues, and youth programs from Quantico Marine Corps Base and Fort Belvoir.

By providing the uniforms at no cost to the leagues and families, the Nationals aim to break down and minimize financial barriers that can prevent kids from playing baseball and softball. Youth players are also given the opportunity to experience a Major League game at Nationals Park through a complimentary ticket offer, and connect with Nationals players when they visit the leagues during the season.

» WASHINGTON NATIONALS YOUTH BASEBALL CLINICS

Youth baseball and softball athletes from the District of Columbia, Maryland, and Virginia, as well as local military children, take part in free clinics at Nationals Park throughout the season. Participants receive hands-on instruction from Nationals coaches and other baseball leaders, who offer tips on the art of batting, fielding, pitching and base running.

Inova Youth Baseball Clinics

The Nationals host a series of clinics as part of the team's efforts to increase participation and interest in baseball and softball. Nationals coaches lead the clinics designed for children ages 8-14. Clinics are free and include on-field instruction, a post-clinic autograph session with a Nationals player, and four tickets to a Nationals home game. Registration is not open to the public.

PLAY Clinic

Developed by the Professional Baseball Athletic Trainers Society (PBATS) in 2004, PLAY (Promoting a Lifetime of Activity for Youth) is designed to encourage youth throughout the country to be active, eat right, sustain a healthy lifestyle and stay away from performance enhancing drugs. During the clinic, local youth ages 8-12 participate in baseball training and receive lessons on health and conditioning from Nationals players and trainers as well as PLAY staff. Registration is not open to the public.

MLB Pitch, Hit and Run Competition

The MLB Pitch, Hit and Run (PHR) program provides children ages 7-14 the opportunity to showcase their baseball and softball talents in a free nationwide skills competition. The winners move on to the national finals at the MLB All-Star Game. Contact your local youth baseball or softball organization for further details.



Major League Baseball Players Alumni Association Clinic

In coordination with the MLBPAA, the Nationals Youth Baseball Academy hosts the Legends for Youth Clinic for D.C.-area youth, ages 8-14. Registration is available closer to the clinic date via www.mlbpaa.com.

» WASHINGTON NATIONALS CHAMPIONS DAY

The Champions Day series is a Washington Nationals program recognizing area teams who have won championship titles. On two pre-selected dates during the season, eligible teams are invited to Nationals Park to participate in an on-field, pregame recognition ceremony. Teams receive complimentary tickets, a digital copy of the Champions Day pregame ceremony, a team picture at Nationals Park and a Washington Nationals Champions Day T-shirt.

High School Champions Recognition - June 23

Youth Baseball (12U) Champions Recognition — Sept. 2

EDUCATION INITIATIVES=

» GRAND SLAM SCHOOLS

The Nationals have expanded their cornerstone education initiative, Grand Slam Schools, which gives elementary schools in the D.C. Metro area an opportunity to team up with the Washington Nationals. This program follows an adopt-a-school model to emphasize consistent, meaningful interactions with entire school communities during both the school year and the summer. Grand Slam Schools programing focuses on STEM, student attendance and supporting individual school needs. There are 15 schools from across D.C. and Montgomery County, Md. participating in the program.

» WASHINGTON NATIONALS STEM EDUCATION

Washington Nationals STEM Education is designed to translate the love of America's pastime into an appreciation and understanding of and a passion for the science and mathematics underlying the sport. By demonstrating the natural connection between baseball, science and mathematics, students better appreciate real-world applications while learning through fun, hands-on projects. Area teachers receive training and lesson plans tied to Common Core and Next Generation Science Standards, as well as all of the supplies necessary to assist with conducting a STEM Fair for in class research.

» CORNERSTONES

In 2019, the Washington Nationals partnered with DC Public Schools on a Cornerstones project. Cornerstones are designed to create equity and shared experiential learning opportunities for students in every grade in every curricular



area. The Nationals' Cornerstones was part of a first grade English Language Arts lesson. In class, students learned about American symbols through the lens of baseball and especially baseball in the students' own backyard via a co-designed curriculum. Then the Nationals welcomed every DCPS first grade student to the ballpark for a unique experience including presentations by the Smithsonian Institution and Discovery Theater, hot dogs and popcorn, games, and the opportunity to run the bases. Every student in attendance also received a voucher for two tickets to return to the ballpark for a game.

» SUMMER READING

In 2019, to expand on a successful six years sponsoring the DC Public Library Summer Challenge reading program, the Washington Nationals partnered with the Arlington Public Library and area military bases through the Nats on Base program to promote, support, and encourage summer reading throughout the National Capital region. Nationals pitchers Sean Doolittle and Aníbal Sánchez served as player ambassadors for the 2019 reading programs and made appearances at kickoff events at local libraries, as well as at an event here at Nationals Park with young readers and families from the local military bases.



MANAGER COACHING STAFF

» SUMMER SLUGGER

Summer Slugger, a Nationals education initiative, helps prevent the 'summer slide' by offering kids ages 8-12 baseball themed games that reinforce key math and literacy skills. Kids get to create their own customized avatar that guides them through fun, interactive games as they earn points and progress-based rewards-including Nationals tickets-as they successfully complete the program. Best of all, it is free! Visit summerslugger.com/nationals to learn more and sign up today.



» FUN AT BAT

The Nationals have partnered with USA Baseball to bring Fun At Bat to DMV-area schools and physical education professionals. Fun at Bat is an entry level program for kids with an emphasis on character development, functional movement, active play and fun. The initiative stems from meticulous research on introductory youth sport programs and is supported by Major League Baseball, USA Baseball and industry professionals.

CHARITABLE DRIVES =

» BASEBALL EQUIPMENT DRIVE

On June 7, the Nationals will collect new or gently-used baseball and softball equipment as part of the annual Baseball Equipment Drive. Hosted in conjunction with the Baseball Tomorrow Fund, BTF also provides a local youth organization with a \$5,000 grant to purchase additional new equipment.

» BLOOD DRIVE

The Nationals and Inova Blood Donor Services host two blood drives each season. Fans who help save a life by donating blood receive two tickets to a Nationals home game, as well as opportunities to take a behind-the-scenes tour of Nationals Park and win autographed memorabilia.

» HARRIS TEETER FOOD DRIVE

The Nationals will collect non-perishable food items for the annual Harris Teeter Food Drive outside the Center Field Gates on July 27 and 28. Fans who donate four or more items will receive two tickets to a Nationals home game, while supplies last. All items collected benefit the Capital Area Food Bank.

OTHER GOODWILL PROGRAMS =

» COMMUNITY TICKET GRANTS

Each season, the Nationals Community Relations department awards ticket grants to local area nonprofits, community organizations and youth groups to enable citizens - who may not otherwise have the means - to connect with the team by experiencing the excitement of Nationals baseball at Nationals Park. For more information visit www.nationals.com/communityticketgrants.

» DONATIONS

Year-round, the Nationals support area charities and their fundraising efforts through in-kind donations of tickets and memorabilia. For more information or to request an item, visit **www.nationals.com/donations**.

PLAYER PROGRAMS :

» SEAN DOOLITTLE

Sean is active in veteran's affairs issues. He is particularly passionate about "bad paper" veterans and the subsequent denial of VA medical/mental health services to veterans because of that designation. He also supports Operation Finally Home, an organization that constructs homes for wounded veterans and their families.

Additionally, Sean actively pursues opportunities to support marginalized individuals and groups.

» ADAM EATON

Rev Up The Park is Adam Eaton's fundraiser benefiting the Dragonfly Foundation which provides support to pediatric cancer patients and their families. The charity car show brings together Adam's love of cars and his passion for baseball in a unique setting at Nationals Park.

» HOWIE KENDRICK

Howie donates a percentage of his annual salary to charity. Beneficiaries include the Nationals Youth Baseball Academy and the Alzheimer's Association. Howie's mother-in-law suffers from early onset Alzheimer's disease.

» MAX SCHERZER

Max Scherzer, and his wife Erica support the Nationals Youth Baseball Academy through personal visits and their annual fantasy football fundraiser. This event offers participants a once-in-a-lifetime opportunity to play fantasy football with their favorite Washington Nationals players and other local celebrities. Max and Erica also actively support the Humane Rescue Alliance.

» STEPHEN STRASBURG

In 2018, Stephen partnered with Pujols Family Foundation to host the inaugural Strike Out Slavery (SOS) game at Nationals Park. SOS is designed to educate baseball fans about modern-day slavery and includes a pre-game awareness festival and post-game concert.

» RYAN ZIMMERMAN

Ryan Zimmerman's commitment to the community is best illustrated through his work with the ziMS Foundation, which he founded in 2006. The ziMS Foundation raises money and awareness for programs benefiting those afflicted with Multiple Sclerosis. Multiple Sclerosis is a disease close to Ryan's heart. In 1995, his mother, Cheryl, was diagnosed with MS, a chronic and unpredictable disease that affects the central nervous system. Though it remains staffed entirely by volunteers, including friends and family, the foundation has donated \$3.5 million to organizations dedicated to the fight against MS.

	MLB	COMMUNITY AWARDS	
YEAR	ROBERTO CLEMENTE Nominee	HEART AND HUSTLE Nominee	BOB FELLER ACT OF VALOR Nominee (Est. 2013)
2005	Jamey Carroll	_	_
2006	Chad Cordero	Alfonso Soriano	_
2007	Ryan Zimmerman	Ryan Zimmerman	_
2008	Joel Hanrahan	Jesus Flores	<u>—</u>
2009	John Lannan	Ryan Zimmerman	<u>—</u>
2010	Josh Willingham	lan Desmond	<u>—</u>
2011	lan Desmond	lan Desmond	<u>—</u>
2012	Ryan Zimmerman	Bryce Harper	<u>—</u>
2013	Ryan Zimmerman	lan Desmond	Ross Detwiler
2014	lan Desmond	lan Desmond	Adam LaRoche
2015	Denard Span	lan Desmond	Craig Stammen
2016	Ryan Zimmerman	Daniel Murphy	<u>—</u>
2017	Ryan Zimmerman	Anthony Rendon	_
2018	Ryan Zimmerman	Trea Turner	Sean Doolittle (Winner)
2019	Anthony Rendon	Howie Kendrick (Winner)	<u>—</u>

» ROBERTO CLEMENTE AWARD

Since 1972, Major League Baseball has annually presented an award (originally known as The Commissioner's Award) to the player who best exemplifies the game of baseball, sportsmanship, community involvement, and the individual's contribution to his team.

In 1973, following the tragic death of Roberto Clemente, the award was renamed to honor the man whose spirit and goodwill will always be remembered. The award recognizes those individuals who truly understand the value of helping others.

A panel of baseball dignitaries, including Vera Clemente and MLB Commissioner Rob Manfred, annually select a winner from a list of 30 nominees, one from each Major League Baseball club.

» HEART AND HUSTLE AWARD

Created by the Major League Baseball Players Alumni Association in 2005, the Heart & Hustle Award is voted on by Alumni and active Major League players and is presented annually to an active player who demonstrates a passion for the game of baseball and best embodies the values, spirit and traditions of the game.

The MLBPAA formed 30 committees, comprised of Alumni players with established relationships to each team. One player from each Major League team is chosen by the committees based on the passion, desire, and work ethic demonstrated both on and off the field. These players are recognized prior to a late-season home game. As the season draws to a close, fans, all Alumni, and active players vote to select the final winner from the 30 team nominees.

After his outstanding 2019 season - and his many heroics to the Nationals to the 2019 World Series Championship - infielder Howie Kendrick was named the winner of the Heart and Hustle Award by the MLBPAA.

» BOB FELLER ACT OF VALOR AWARD

The Bob Feller Act of Valor Foundation, through the unique intersection of baseball and the US Navy, recognizes and honors those who support service men and women with the Bob Feller Act of Valor Award. The award uses Bob Feller's story to educate the youth of today on lessons of citizenship, service to one's country, and sacrifice in times of great national need. Teaching the legacy of the Greatest Generation to the youngest generation helps instill in them the virtues of service to others. Sean Doolittle was chosen as the league-wide, national winner in 2018.





THE NATIONALS AND THE USO TOUR =

On several occasions, the Washington Nationals have been personally invited to join the General Martin E. Dempsey, former Chairman of the Joint Chiefs of Staff, on his annual Chairman's USO Holiday Tour. Nationals participants have included Aaron Barrett (2020) and Adam Eaton (2020), as well as former players Doug Fister (2014), Adam LaRoche (2013), Ross Detwiler (2012) and Craig Stammen (2012).

The trip is a whirlwind tour across several countries that is calculated down to the second. For safety reasons, little is known about the trips ahead of time. Past tours have included visits with service members all over the world, including Poland, Romania, Greece, Afghanistan, Italy, Germany, the United Kingdom, Turkey, Bahrain and Kyrgyzstan. Though it's an exhausting stretch of days, every participating player has returned home inspired and with a changed perspective.

"I'll tell you, this won't be my last USO tour. They've touched our hearts. They put their lives on the line over here every single day. Hopefully, we were able to put a smile on their faces."

-Adam Eaton, 2020

"It's humbling. It has been such an amazing journey to be able to give these men and women thanks and to tell them how much we appreciate what they do. We wouldn't be able to play this great game without them, and it's amazing."

-Aaron Barrett, 2020

"The Chairman's USO holiday tour really opened my eyes to the world—and the war. The sacrifice, the threats, the teamwork and chemistry needed between individuals, are just a few of the many things that we were shown throughout this experience."

-Doug Fister, 2014

"I can't say I ever really looked at the flag and thought, 'Somebody paid the price for that.' I will now. I hope it's going to be a lot easier to not take those things for granted like we typically do."

-Adam LaRoche, 2013

"This trip was truly life changing and I will never look at this war or the soldiers the same."

-Ross Detwiler, 2012









PHILANTHROPIC VISION

The Washington Nationals strive to become a civic partner to every Washingtonian interested in making a positive difference in our region and a leading philanthropic organization in professional sports.

In the spirit of #Nats4Good, Washington Nationals Philanthropies catalyzes the energy of Nationals fans and the generosity and philanthropic goals of Nationals players, corporate champions, and community partners to fuel even greater good for a better Washington. Our philanthropic platform allows our Nationals family and DMV residents and stakeholders to invest charitable dollars with us, through us, and to us with a common purpose to create tangible and positive impact on and in our community.

Philanthropic efforts are highlighted by our programmatic arm, the Washington Nationals Youth Baseball Academy, which implements holistic youth development programming and hosts games and community events serving thousands of young people and other area residents throughout the year at its nine-acre education and recreation campus in Ward 7's Ft. Dupont Park.

Informed by continuous and thoughtful engagement with residents, community leaders, funders, local officials, and other stake-holders, our Office of Collective Impact invests time and resources into strategies that lead to holistic and coordinated community development outcomes for low-opportunity neighborhoods, including safe and affordable housing, first-class cradle-to-college education pipelines, and quality amenities and support services that promote community wellness.

Nationals Philanthropies also leverages the reach of our brand by activating Citizen-Fans through targeted calls to action that support local programs. A variety of activations managed by Nationals Philanthropies allow and encourage DMV residents to donate money and/or time to vetted organizations. Many such activations will involve partnership with Nationals Players, for whom Nationals Philanthropies provides dedicated support to achieve philanthropic objectives.

Nationals Philanthropies also continues to make grants to local non-profits and provide philanthropic support for projects designed to improve access to youth baseball and softball. Each of these donations and projects are aligned to create impact consistent with the civic leadership vision of #Nats4Good.

More updates about new projects, events, and initiatives will be available throughout the season. For information, please contact Shannon Donohoe at **shannon.donohoe@nationals.com**.

MORE ABOUT GRANT MAKING =

» DELTA DREAM GRANTS

Nationals Philanthropies conducts the Delta Dream Grants program to provide monetary support for local organizations that implement direct services for children and teens in the Washington, D.C. region. Grants support nonprofit organizations doing work with a focus on academics, the arts, nutrition, and sports. Additional grants support nonprofits that refurbish youth baseball fields. Sponsored by Nationals corporate partner, Delta Air Lines, funds provide local organizations with targeted support for effective programming in accordance with the shared commitment of the Nationals and Delta Air Lines to give back to the communities where employees live and work. To date, more than \$500,000 from Nationals Philanthropies and Delta have been granted to worthy organizations. Learn more at nationals.com/deltadreamgrants.

» WASHINGTON NATIONALS LEGACY FIELDS

Through the Legacy Field program, Nationals Philanthropies partners with local municipalities and other stakeholders to renovate youth baseball and/or softball fields in the Washington, D.C. region. Current and former Nationals players and other front office officials partner with Nationals Philanthropies to execute these projects. Thus far, fields have been named in honor of Ryan Zimmerman, Iván "Pudge" Rodríguez, and Bryce Harper.

» COMMUNITY IMPACT GRANTS

Additional grant-making activities have been aligned to create impact consistent with the civic leadership vision of Nationals Philanthropies. Leveraging dollars generated



through fundraising levers such as corporate partnerships, in-park fundraising activities, citizen-fan activations, and more to demonstrate tangible community impact, in 2019 Nationals Philanthropies delivered more than \$630,000 in grant funding to nonprofits. For example, in January 2019, Nationals Philanthropies delivered a \$100,000 donation to the Capital Area Food Bank, closing its funding shortfall as a result of the government shutdown. With the support of the Nationals front office and through the advocacy of our players and their families, Nationals Philanthropies also activated the Nationals fan base to raise an additional \$26,000 for the food bank in just one day.

2020 EVENT CALENDAR =

» NATIONALS HOMECOMING GALA

The Nationals Homecoming Gala is the team's premier off-the-field event, celebrating the return of baseball season to Washington as we welcome home the 2019 World Series Champions and introduce Nationals Philanthropies' strategic vision. Held at The Anthem at The District Wharf, the annual event celebrates the "Power of Baseball" and raises funds in support of Nationals Philanthropies' regional mission.

The event includes a red carpet, activations around the District Wharf, and a cocktail reception followed by a dinner, program, live auction, and musical performance. Visit **nationals.com/gala** for more information.



» PHILANTHROPIES DAY — July 5

Fans will learn more about Nationals Philanthropies work in the community and take part in an exciting fundraising event in partnership with MASN.

» JERSEYS OFF THEIR BACKS RAFFLE - Sept. 27

A fan favorite and one of the organization's longest-running fundraisers, this raffle gives fans the chance to win a game-worn, autographed jersey "off the back" of a Nationals player or coach in an on-field ceremony following the last Sunday home game of the season.

» REV UP THE PARK

The charity car show, hosted by the foundation in partnership with Washington Nationals outfielder Adam Eaton, brings car enthusiasts and baseball fans together to showcase their vehicles in Geico Garage at Nats Park. All proceeds benefit the Dragonfly Foundation, which provides support to pediatric cancer patients, families, and caregivers.

2020 FUNDRAISERS =

» 50/50 RAFFLE — All Season

Conducted during every home game throughout the regular season. The fan with the winning ticket wins 50% of the raffle proceeds, with the other half benefiting #Nats4Good programs and initiatives. Visit nationals.com/5050 for more information.

» WALL OF DREAMS

Nationals fans can purchase custom-inscribed baseballs, permanently displayed at Nationals Park on the Wall of Dreams, located on the Main Concourse. Learn more at nationals.com/wallofdreams.


» SCOREBOARD MESSAGES

Fans can order personalized scoreboard messages at **nationals.com/scoreboardmessages**, with proceeds benefiting Nationals Philanthropies.

» LICENSE PLATES

License plates bearing the Curly W logo are available in D.C., Maryland, and Virginia. A portion of Maryland and Virginia license plate application fees benefit the foundation. Visit **nationals.com/licenseplates** to learn more.





WASHINGTON NATIONALS YOUTH BASEBALL ACADEMY



MISSION STATEMENT AND OVERVIEW :

The signature program of Washington Nationals Philanthropies, the Washington Nationals Youth Baseball Academy uses baseball and softball as vehicles to foster positive character development, academic achievement, and improved health among youth living in underserved communities in Washington, D.C.

Conceived as part of a public-private partnership between the District government and Major League Baseball in the deal that brought the Nationals to Washington, D.C., the Academy operates out of a state-of-the-art, nine-acre education and recreation campus constructed in the Ft. Dupont Park neighborhood in Ward 7. The Academy became its own 501c3 nonprofit in 2012, began programming in 2013, and opened its facility in 2014 – programs are designed to make a holistic and lasting impact on the lives of children and families living east of the Anacostia River.

In 2019, 160 third through eighth grade Scholar Athletes enrolled in the Academy's core enrichment program, more than 1,500 families joined adult education and community engagement activities, and more than 1,200 six-to-12-year olds participated in "YBA PLAY," a program designed to offer access for all young people to positive and life-changing experiences through baseball. Program participants consistently report that they are excited to come to Academy programs, trust their coaches and mentors, and show an increased belief that they will graduate from high school and go to college.

For more information visit www.nationalsacademy.org, or to arrange a visit to the Academy, please contact Moira Kennedy at moira.kennedy@nationals.com.

PROGRAMMING =

The Academy opened in March 2014 and features an 18,000 square foot "education clubhouse" complete with seven classrooms, a teaching kitchen, and multi-purpose training and education space. The grounds include three lighted, turf fields — two multi-purpose youth baseball/softball diamonds and a full 90-foot diamond.

The culture at the Academy is grounded in the positive values of sports — instilling in our Scholar Athletes a love of physical activity as well as the qualities of determination, resiliency, teamwork, and goal setting. Our model depends on two cohorts of key personnel: a talented, committed staff of full- and part-time coaches and classroom coordinators who work with Academy youth each day, and community volunteers who serve as tutors, mentors, and coaches. The Academy and its partners train these committed individuals in positive coaching and education methodologies, allowing them to support Scholar Athletes in developing the skills necessary to reach their full academic potential and lead long and healthy lives. In addition to core programming modules, through the activities listed below, the Academy offers innovative, impactful engagements that improve educational, health, and social-emotional outcomes for children, families, and the community as a whole.

Scholar Athletes who participate in base programming at the Academy are offered tutoring and academic support three days a week during the academic year. The program serves 160 third through eighth grade boys and girls each year. After-school programming provides direct academic support to Scholar Athletes through strategic partnerships with a number of D.C. Public and Public Charter schools. In addition, volunteer tutors and mentors offer Scholar Athletes one-on-one assistance with homework and skills development, as well as long-term assignments and projects.

Baseball/softball training is offered year-round to Scholar Athletes. During the academic year, Scholar Athletes participate in a mixture of practices, games and innovative drills developed specifically for players who are new to the game. Scholar Athletes are then able to test out their new abilities in games and scrimmages that happen multiple times per week.

During the summer months, the Academy program offers a full day experience to the same Scholar Athletes, combining a rigorous academic curriculum (which infuses Common Core math, science, and literacy standards) with experiential, on-field learning. The summer program also provides additional exposure to holistic food and nutrition education, field trips, and more.

» YBA PLAY

This program provides high-quality, structured, consistent, and fun developmental opportunities for youth to learn the games of baseball and softball. With a focus on underserved D.C. neighborhoods, "YBA PLAY" immerses youth ages six to 12 in the "The Academy Way" — a culture focused on effort, continual learning, teamwork, and a love of baseball/softball — by exposing them to multiple, relentlessly positive opportunities to learn the game. The program also identifies, recruits, trains, and supports community-based coaches, delivers additional exposure to holistic food and nutrition education, offers field trips, and more.

» COMMUNITY PROGRAMMING

The Academy aims to provide all members of our community with the opportunity to strengthen life skills and overcome the pervasive challenges that hinder their potential to succeed. Through our food education programs, community partners provide cooking and nutrition courses — emphasizing the use of locally-grown food and teaching habits that combat disease, poor health, and obesity. Another partner offers courses in financial wellness. Participants in these courses receive eight weeks of hands-on practice in real-life scenarios for budgeting, developing savings plans, and generating creative approaches to attacking debt.



2020 EVENTS AND FUNDRAISING CALENDAR

» ACADEMY GRADUATION — May 23

The graduating eighth grade class of Academy Scholar Athletes will participate in a ceremony at the Academy and be acknowledged at Nationals Park for their hard work and determination.

» MUSHBALL CLASSIC FUNDRAISERS - Legal Industry (June 27) & Fall Classic (Sept. 12)

These industry fundraising events at the Academy feature a fun and competitive tournament, family-friendly activities, food and drink, and professional networking while directly supporting the Academy's programs. Each tournament includes twenty corporate teams and hundreds of spectators.

» ACADEMY YEARBOOK DAY/PLAYER VISIT — Aug. 7

Nationals players visit the Academy to run drills with the Scholar Athletes, help them in the classroom, and hand out and sign their yearbooks.

» ACADEMY DAY at NATIONALS PARK — Aug. 15

Fans will learn about the Academy's work in Wards 7 and 8, meet our Scholar Athletes, staff, and mentors.

» FANTASY FOOTBALL SHOWDOWN — Aug. 30

The Showdown has become D.C.'s premier fantasy football event. A live fantasy football draft offers participants the unique opportunity to interact with their favorite Washington Nationals players and other local sports celebrities. All proceeds directly benefit Academy programs.

*Dates subject to change.

For more information, or to arrange a visit to the Academy, please contact Moira Kennedy at moira.kennedy@nationals.com.

Additional information is available at nationalsacademy.org



FRONT OFFICE & OWNERSHIP







Dear Washington Nationals Fans,

Welcome to another season of Washington Nationals baseball! We are so excited to officially kick off our season as the defending "World Series Champion Washington Nationals!"

Before we turn to the season ahead, we wanted to take a minute to thank all of you again for your amazing support last season.

We appreciate how all of you poured your heart and soul into helping the team Finish the Fight.

You showed up in the rain and cold when the team was on the road; you showed your Nats pride wearing red and the Curly W all over the DMV; you joined us for the joyful parade celebration down Constitution Avenue, and you kept the celebration going throughout the winter — from trophy photos to new Winterfest memories!

The playoff atmosphere that you all created last fall at the ballpark, around the neighborhood, and across the DMV was electric! We need you to bring that same enthusiasm and passion - your Natitude - to Nats Park this season as we cheer on our team!

2020 will bring more thrilling baseball to Nationals Park, with a mix of old and new faces on the field. We made it a priority to bring back World Series MVP Stephen Strasburg and NLCS MVP Howie Kendrick, as well as familiar faces in Asdrúbal Cabrera, Daniel Hudson and, of course, the Face of the Franchise — Ryan Zimmerman.

Mike Rizzo and his staff again looked for veterans to fill some of the gaps in our roster this offseason. We are very excited about the additions of right-handed pitcher Will Harris (one of the best relievers in baseball the last three years), Starlin Castro (a professional hitter who always gave us fits as an opponent), and Eric Thames (a lefty with A LOT of pop).

These additions supplement the already incredibly talented group of players we have coming back. Max Scherzer is one of the best pitchers in the game, while rotation mates Patrick Corbin and Aníbal Sánchez fit right in during their first season in Washington last year. Juan Soto, Trea Turner, Kurt Suzuki, and Adam Eaton will continue to pace the offense and we cannot wait to see what Victor Robles has in store for us this season. His future is incredibly bright.

As we embark on the 2020 season — the 16th season of Nationals baseball — let's continue to savor how special 2019 truly was!

Thank you so much for your continued support of your team, and Go Nats!

Theodore N. Lerner

Mark D. Lerner

Edward L. Cohen

Robert K. Tanenbaum

Chines-s

Jelovo

/ C

Annette M. Lerner

Judy L. Lerner Debra Lerner Cohen

Marla Lerner Tanenbaum

WASHINGTON NATIONALS

WASHINGTON NATIONALS FRONT OFFICE DIRECTORY



WASHINGTON NATIONALS BASEBALL CLUB

Nationals Park 1500 South Capitol Street, S.E. Washington, DC 20003 202.640.7000 nationals.com I @nationals

PRINCIPAL OWNERS

Managing Principal Owner	Mark D. Lerner
Founding Principal Owner	
Principal Owner	Annette M. Lerner
Principal Owner	
Principal Owner	
Principal Owner	Robert K. Tanenbaum
Principal Owner	
Principal Owner	

FOUNDING PARTNERS

Paxton K. Baker James T. Brown Alphonso Maldon, Jr. B. Doyle Mitchell Raul R. Romero Rodney E. Slater

PARTNERS

Fredrick D. Schaufeld; Clifford A. White; Anthony P. Nader; Jonathan Ginns; David Dupree; John W. "Squire" Galbreath; Arthur N. Fuccillo; Jacob K. Schwalb; Harris L. Schwalb; Alan H. Gottlieb; Lori A. Creasy; Margaret M. Mekenie; Fred S. Zeidman

EXECUTIVE MANAGEMENT

Chief Operating Officer, Lerner Sports	lan H. Gottlieb
Executive Vice President, Business Operations	Jake Burns
Senior Vice President	Elise Holman

	ī	
3	<u>_</u>	Ī
_		Ī
,	Į	_

President of Baseball Operations & General Manager	Mike Riz
Assistant General Manager & Vice President, Player Personnel	
Assistant General Manager & Vice President, Scouting Operations	Kris Kli
Vice President & Assistant General Manager, Finance	Ted Tow
ajor League Operations	DIMD
Vice President, Clubhouse Operations & Team Travel	
Senior Advisor to the General Manager	
Assistant, Major League Administration	
Assistant General Manager, Baseball Operations	
Senior Analyst, Baseball Operations	
Advance Scout	Jim Cuthl
Manager, Advance Scouting	
Coordinator, Advance Scouting	
Clubhouse & Equipment Manager	
Clubhouse Manager - Visiting Clubhouse	
Equipment Manager	
Coordinator, Baseball Operations	
Baseball Operations Video Coordinator	
Assistant, Major League Video/Technology	
Clubhouse Assistant	
Clubhouse Assistant	
Assistant, Clubhouse & Team Travel	
Assistant General Manager, Baseball Research & Development	
Director, Baseball Research	Lee Mendelov
Director, Baseball Research	Lee Mendelo Isaac Gerhart-Hi
Director, Baseball Research	Lee Mendelo Isaac Gerhart-Hi Scott Van Ler
Director, Baseball Research	Lee Mendelor Isaac Gerhart-Hi Scott Van Ler Max Ehrr
Director, Baseball Research Director, Software Development Senior Analyst, Baseball Research & Development Senior Analyst, Baseball Research & Development Analyst, Baseball Research & Development	Lee Mendelo Isaac Gerhart-Hi Scott Van Ler Max Ehrr David Hig
Director, Baseball Research Director, Software Development Senior Analyst, Baseball Research & Development Senior Analyst, Baseball Research & Development Analyst, Baseball Research & Development Analyst, Baseball Research & Development	Lee Mendelo Isaac Gerhart-Hi Scott Van Ler Max Ehrr David Higg Saul For
Director, Baseball Research Director, Software Development Senior Analyst, Baseball Research & Development Senior Analyst, Baseball Research & Development	Lee Mendelo Isaac Gerhart-Hi Scott Van Ler Max Ehrr David Higi Saul Forr David Gag
Director, Baseball Research Director, Software Development Senior Analyst, Baseball Research & Development Senior Analyst, Baseball Research & Development Senior Developer, Baseball Research & Development Senior Developer, Baseball Research & Development	Lee Mendelo Isaac Gerhart-Hi Scott Van Ler Max Ehri David Higi Saul For David Gag Jordan Rassm
Director, Baseball Research Director, Software Development Senior Analyst, Baseball Research & Development Senior Analyst, Baseball Research & Development Senior Developer, Baseball Research & Development Senior Developer, Baseball Research & Development	Lee Mendelon Isaac Gerhart-Hi Scott Van Ler Max Ehrr David Higg Saul For David Gag Jordan Rassm
Director, Baseball Research Director, Software Development Senior Analyst, Baseball Research & Development Senior Analyst, Baseball Research & Development	Lee Mendelov Isaac Gerhart-Hi Scott Van Len Max Ehrn David Higg Saul Forn David Gag Jordan Rassm Jay Ted Ló
Director, Baseball Research Director, Software Development Senior Analyst, Baseball Research & Development Senior Analyst, Baseball Research & Development Senior Developer, Baseball Research & Development	Lee Mendelon Isaac Gerhart-Hi Scott Van Ler Max Eri David Higg Saul Forr David Gag Jordan Rassm Jay Ted Ló Chris Jor
Director, Baseball Research Director, Software Development Senior Analyst, Baseball Research & Development Senior Analyst, Baseball Research & Development Senior Developer, Baseball Research & Development Data Engineer edical Services Executive Director, Medical Services	Lee Mendelo Isaac Gerhart-Hi Scott Van Ler Max Ehrr David Higi Saul Forr David Gag Jordan Rassm Jay Ted LC Chris Jor
Director, Baseball Research Director, Software Development Senior Analyst, Baseball Research & Development Senior Analyst, Baseball Research & Development Senior Developer, Baseball Research & Development	Lee Mendelon Isaac Gerhart-Hi Scott Van Ler Max Ehrr David Higg Saul Forr David Gag Jordan Rassm Jay Ted Lé Chris Jor Harvey Sharr Dr. Robin W
Director, Baseball Research Director, Software Development Senior Analyst, Baseball Research & Development Senior Analyst, Baseball Research & Development Senior Developer, Baseball Research & Development Developer, Baseball Research & Development Developer, Baseball Research & Development Data Engineer edical Services Executive Director, Medical Services Lead Team Physician Director, Mental Conditioning	Lee Mendelo Isaac Gerhart-Hi Scott Van Lee Max Ehrr David Higg Saul Forr David Gag Jordan Rassm Jay Ted LC Chris Jor Harvey Sharr Dr. Robin V Mark Camp
Director, Baseball Research Director, Software Development Senior Analyst, Baseball Research & Development Senior Analyst, Baseball Research & Development Senior Developer, Baseball Research & Development Developer, Baseball Research & Development Data Engineer	Lee Mendelo Isaac Gerhart-H Scott Van Let Max Ehri David Higi Saul Fori David Gag Jordan Rassm Jay Ted Lo Chris Jor Harvey Shari Dr. Robin V Mark Camp Paul Les
Director, Baseball Research Director, Software Development Senior Analyst, Baseball Research & Development Senior Analyst, Baseball Research & Development Senior Developer, Baseball Research & Development Deta Engineer edical Services Executive Director, Medical Services Lead Team Physician Director, Mental Conditioning Director, Athletic Training Head Athletic Trainer	Lee Mendelo Isaac Gerhart-Hi Scott Van Ler Max Ehrr David Higg Saul Forr David Gag Jordan Rassm Jay Ted Ló Chris Jor Harvey Sharr Mark Camp Paul Less Dale Gil
Director, Baseball Research Director, Software Development Senior Analyst, Baseball Research & Development Senior Analyst, Baseball Research & Development Senior Developer, Baseball Research & Development Developer, Baseball Research & Development Data Engineer edical Services Executive Director, Medical Services Lead Team Physician Director, Mental Conditioning Director, Athletic Training	Lee Mendelon Isaac Gerhart-Hi Scott Van Ler Max Ehr David Higg Saul Forr David Gag Jordan Rassm Jay Ted Ló Chris Jor Harvey Sharr Dr. Robin V Mark Camp Paul Less Dale Gill Greg Bare
Director, Baseball Research Director, Software Development Senior Analyst, Baseball Research & Development Senior Analyst, Baseball Research & Development Senior Developer, Baseball Research & Development Director, Baseball Research & Development Director Services Executive Director, Medical Services Lead Team Physician Director, Athletic Training Head Athletic Trainier Athletic Trainer Team Physician and Internist	Lee Mendelon Isaac Gerhart-Hi Scott Van Ler Max Ehrr David Higg Saul Forr David Gag Jordan Rassm Jay Ted Lé Chris Jor Harvey Sharr Dr. Robin W Mark Camp Paul Less Dale Gill Greg Bars Dr. Dennis Cu
Director, Baseball Research Director, Software Development Senior Analyst, Baseball Research & Development Senior Analyst, Baseball Research & Development Senior Developer, Baseball Research & Development Developer, Baseball Research & Development Developer, Baseball Research & Development Data Engineer	Lee Mendelon Isaac Gerhart-Hi Scott Van Ler Max Ehrr David Higg Saul Forr David Gag Jordan Rassm Jay Ted LG Chris Jor Harvey Sharr Dr. Robin V Mark Camp Paul Less Dale Gill Greg Bara Dr. Dennis Cu Dr. Bruce Thor
Director, Baseball Research Director, Software Development Senior Analyst, Baseball Research & Development Senior Analyst, Baseball Research & Development Senior Developer, Baseball Research & Development Director Baseball Research & De	Lee Mendelon Isaac Gerhart-Hi Scott Van Ler Max Ehrr David Higg Saul Forr David Gag Jordan Rassm Jay Ted Ló Chris Jor Harvey Sharr Dr. Robin W Mark Camp Paul Less Dale Gill Greg Bare Dr. Bruce Tho
Director, Baseball Research Director, Software Development Senior Analyst, Baseball Research & Development Senior Analyst, Baseball Research & Development Senior Developer, Baseball Research & Development Director, Gedical Services Lead Team Physician Director, Mental Conditioning Director, Mental Conditioning Director, Athletic Trainer Athletic Trainer Team Physician and Internist. Team Physician, Minor League and Florida Operations Strength & Conditioning Coach Assistant Major League Strength Coach Corrective Exercise Specialist	Lee Mendelon Isaac Gerhart-Hi Scott Van Ler Max Ehrr David Higg Saul Forr David Gag Jordan Rassm Jay Ted Ló Chris Jor Harvey Sharr Dr. Robin W Mark Camp Paul Less Dale Gill Greg Bara Dr. Dennis Cu Dr. Bruce Tho Matt Ei Brett He
Director, Baseball Research Director, Software Development Senior Analyst, Baseball Research & Development Senior Analyst, Baseball Research & Development Senior Developer, Baseball Research & Development Director, Medical Services Lead Team Physician Director, Mental Conditioning Director, Athletic Training Head Athletic Trainer Athletic Trainer Team Physician and Internist Team Physician, Minor League and Florida Operations Strength & Conditioning Coach Strength & Conditioning Coach Strength & Conditioning Coach Corrective Exercise Specialist Team Chiropractor	Lee Mendelon Isaac Gerhart-Hi Scott Van Ler Max Ehrr David Higg Saul Forr David Gag Jordan Rassm Jay Ted Ló Chris Jor Harvey Sharr Dr. Robin W Mark Camp Paul Less Dale Gill Greg Bara Dr. Dennis Cu Dr. Bruce Thor Matk Ei Brett He
Director, Baseball Research Director, Software Development Senior Analyst, Baseball Research & Development Senior Analyst, Baseball Research & Development Senior Developer, Baseball Research & Development Director, Gedical Services Lead Team Physician Director, Mental Conditioning Director, Mental Conditioning Director, Athletic Trainer Athletic Trainer Team Physician and Internist. Team Physician, Minor League and Florida Operations Strength & Conditioning Coach Assistant Major League Strength Coach Corrective Exercise Specialist	Lee Mendelov Isaac Gerhart-Hi Scott Van Len Max Ehrn David Hige Saul Forn David Gag Jordan Rassm: Jay Ted Ló Chris Jorn Harvey Sharn Dr. Robin W Mark Camp Paul Less Dale Gill Greg Bara Dr. Dennis Cu Dr. Bruce Thor Matt Ei Brett He Patrick Par Dr. Keith Smithson, .6

oconting ————————————————————————————————————	
Vice President, Assistant General Manager, International Operations	
Director, International Operations	
Director, Player Procurement	
Director, Scouting Operations	
Director, Latin America Scouting	
Special Assistant to the General Manager	
Special Assistant to the General Manager	
Special Assistant to the General Manager	
Special Assistant to the General Manager	
Special Assistant to the General Manager	
Special Assistant to the General Manager	
Special Assistant to the General Manager	
Special Assistant to the General Manager	
Special Assistant to the General Manager	
Special Assistant to the General Manager	
Special Assistant to the General Manager	
Assistant Director of Amateur Scouting	Mark Baca
National Crosschecker, East, Special Assistant to the General Manager	Jeff Zona
National Crosschecker, West	
National Crosschecker, Central	
International Crosschecker	
East Coast Crosschecker	
Southeast Crosschecker	
Latin America Crosschecker	
Latin America Crosschecker	
Assistant, International Scouting	Taisuke Sato
Independent League Coordinator/Area Supervisor	Eric Robinson
Player Development —	
Vice President, Senior Advisor to the General Manager	Bob Boone
Assistant General Manager, Player Development	Mark Scialabba
Director, Minor League Operations	Rvan Thomas
Senior Advisor, Player Development	Spin Williams
Roving Coordinator	
Field Coordinator	
Field Coordinator	
Hitting Coordinator	
Pitching Coordinator	
Outfield/Baserunning Coordinator	
Catching Coordinator	Michael Barrett
Rehab and DR Pitching Coordinator	
Medical & Rehab Coordinator	
Assistant Minor League Medical Coordinator	Jeff Allred
Strength & Conditioning Coordinator	Tony Rogowski
Quality Control Coordinator	Matt LeCrov
Player Education and Cultural Development Coordinator	
Major/Minor League Clubhouse & Equipment Coordinator	
Minor League Clubhouse & Equipment Manager	
Assistant, Clubhouse	Scott Paguin
Manager, Minor League Operations	
Manager, Florida Operations	
managor, i fortua oporationo	

SCOUTING | RESEARCH | PLAYER DEV.

BALLPARK OPERATIONS	
Senior Vice President, Ballpark Operations	
Coordinator, Ballpark Operations	
Groundskeeping —	
Director, Field Operations	John Turnou
Field Manager	Matt Coate
Assistant Field Manager	Ryan Anderso
Assistant Field Manager	
Retail —	
General Manager, Retail	
Assistant Manager, Retail	
Assistant Manager, Retail	
Buyer, Retail	Leah Kelle
Assistant Buyer, Retail	
Program Manager, Authentics	
Authentics Associate	Abigail Ulewic
210 III O POTATIONO	
Vice President, Event Operations	
Senior Manager, Events	
Manager, Events	
Coordinator, Events	
Senior Manager, Venue Services	
Manager, Ballpark Operations	
Lead, Logistics	
Lead, Logistics	
Logistics Specialist	
Logistics Specialist	-
Guest Experience	
Director, Guest Experience	
Manager, Guest Experience & Ballpark Tours	
Guest Experience Coordinator	Jillian Pekosk
occurry —	
Vice President, Public Safety & Security	
Manager, Public Safety & Security	
Coordinator, Security	
Coordinator, Security	
Coordinator, Loading Dock	
Supervisor, Special Police	
Officer, Special Police	
Officer, Special Police	
Officer, Special Police	
Officer, Special Police	
Officer, Special Police	
Officer, Special Police	
Officer, Special Police	
Officer, Special Police	
Officer, Special Police	
Officer, Special Police	
Officer, Special Police	
Officer, Special Police	Angela Harr
Officer, Special Police	Maya Johnso
Officer, Special Police	Maya Johnso
Officer, Special Police Officer, Special Police Officer, Special Police	Maya Johnso Tanya Jone Kendra Motle
Officer, Special Police Officer, Special Police	

Officer, Special Police	Stewart Port
Officer, Special Police	
acility Management —	
Executive Director, Facilities	Vassie Hollam
Facilities Operations Manager, Ballpark Operations	
Electrician	
Electrician	lames Morela
Electrician.	
Electrician	•
Manager, HVAC	
HVAC Technician	
HVAC Technician	
HVAC Technician	
Plumber	
Plumber	
Lead, Carpentry	
Carpenter	
Junior Carpenter	
Painter, Team Lead	
Painter	
Painter	
Maintenance Mechanic	
Manager, Facilities	Samantha Kaufma
EXPERIENCE & HOSPITALITY	
Vice President, Experience & Hospitality	
Guest Support Specialist	Hussein Heshm
OMMUNICATIONS	
Senior Vice President, Chief Communications Officer	
Senior Executive Director, Communications	
Director, Communications	
Manager, Communications	Melissa Stroz
Manager, Communications	Christopher Brow
Coordinator, Communications	Devon Bridg
OMMUNITY RELATIONS	
Senior Vice President, Community Engagement	Gregory McCarl
Executive Director, Player & Community Relations	Shawn Berta
Director, Community Relations.	
Director, Community Relations.	
Manager, Community Relations	
INANCE & HUMAN RESOURCES	
Chief Financial Officer	Laui Ouan

SCOUTING | RESEARCH | PLAYER DEV.

Vice President & Assistant General Manager, Finance	Ted Tow
Vice President, Accounting	
Coordinator, Accounting	Teddy Dw
Director, Accounting	Michael Pa
Manager, Accounting	Rachel Proc
Manager, Financial Reporting	Michael Sulliv
Senior Accountant, Foundation	Megan Gony
Financial Accounting Analyst	Erin Ba
Manager, Payroll	Nico Z
Director, Purchasing	
Manager, Purchasing	0,
Manager, Accounts Payable	
Senior Accounts Payable Specialist	
Coordinator, Accounts Payable	
Coordinator, Accounts Payable	
Staff Accountant	
Financial Accounting Analyst	Jenniter Pical
UMAN RESOURCES	
Vice President, Human Resources	Alexa Hernd
Senior Director, Human Resources	Kelvin Sc
Director, Benefits	
Manager, HR & Payroll Systems	
Manager, Recruiting	
Coordinator, Human Resources	
FORMATION TECHNOLOGY	
FORMATION TECHNOLOGY Chief Technology Officer	lason 7achari
Director, Application Service	
Manager, Network Operations	
Technical Project Manager	
IT Operations Site Manager	
Cyber Security Analyst	
Systems Administrator	
Systems Administrator	Shaun I
Network Engineer	Jerry Du
Network Engineer	Ezugo Offod
Technical Analyst	Ashley Ayı
Technical Analyst	LaKisha Bro
Technical Analyst	Imran Kh
Technical Analyst	Anthony La
Coordinator, IT	
GAL	
Deputy General Counsel	Retsy Philn
Associate Counsel	, ,
FFICE SERVICES	
Senior Vice President	
Coordinator, VIP Services	
Coordinator, Office Services	Warren Johns
Coordinator, Mailroom	
Receptionist	

BRAND MARKETING	
Senior Director, Content Creation	
Senior Director, Marketing & Advertising	
Senior Creative Director	
Director, Brand Marketing	
Senior Designer	
Senior Designer	
Designer	
Senior Manager, Advertising	
Manager, New Media	
Manager, Digital Marketing	
Manager, Marketing Campaigns	Kyan Mill
BROADCASTING & GAME PRESENTATION	
Senior Vice President, Marketing, Broadcasting & Game Presentation	
Director, Promotions & Events	Lindsey Norri
Coordinator, Promotions & Events	
Vice President, Production & Broadcasting	Dave Lundin
Director, Game Production	Michael Masin
Director, Video & Broadcast Engineering	Benjamin Smit
Manager, Video Production	
Production & Broadcasting Specialist	
Videographer & Editor	
Videographer & Editor	
Animator	
Motion Graphic Designer & Editor	
Digital Signage Designer & Traffic Manager	
Director, Entertainment	
Coordinator, Entertainment	
ONSUMER REVENUE	
usiness Strategy & Analytics —	
Senior Vice President, Business Strategy & Operations	
Senior Director, Ticket Strategy & Marketing Analytics	
Executive Director, Business Strategy & Analytics	
Director, Strategic Initiatives	
Senior Manager, Revenue Strategy	
Manager, Business Intelligence	
Manager, Marketing Strategy & Analytics	
Manager, Ticket Strategy & Analytics	Kevin Zmozynsk
icket Sales ————————————————————————————————————	
Vice President Ticket Cales & Carrico	
	Ryan Bringge
Senior Director, Ticket Sales	Ryan Bringge Joseph Dellw
Senior Director, Ticket Sales	Ryan Bringge Joseph Dellw Melissa Elguer
Senior Director, Ticket Sales	Ryan Bringge Joseph Dellw Melissa Elguer
Senior Director, Ticket Sales	Ryan Bringge Joseph Dellw Melissa Elguer Kevin Nawrock
Senior Director, Ticket Sales	Ryan Bringge Joseph Dellw Melissa Elguer Kevin Nawrock Bryan Mille
Senior Director, Ticket Sales	Ryan Bringge Joseph Dellw Melissa Elguer Kevin Nawrock Bryan Mille Adam Dantu
Senior Director, Ticket Sales	Ryan Bringge Joseph Dellw Melissa Elguer Kevin Nawrock Bryan Mille Adam Dantu Riley Ange
Senior Director, Ticket Sales Manager, Sales Operations Manager, Business Development Senior Account Executive, Membership Sales Senior Account Executive, Membership Sales Account Executive, Membership Sales Account Executive, Membership Sales Account Executive, Membership Sales	Ryan Bringge Joseph Dellw Joseph Dellw Melissa Elguer Kevin Nawrock Bryan Mille Adam Dantu Riley Ange — Harry Falbe Richard Lemieu
Senior Director, Ticket Sales Manager, Sales Operations Manager, Business Development Senior Account Executive, Membership Sales Senior Account Executive, Membership Sales Account Executive, Membership Sales Account Executive, Membership Sales Account Executive, Membership Sales	Ryan Bringge Joseph Dellw Joseph Dellw Melissa Elguer Kevin Nawrock Bryan Mille Adam Dantu Riley Ange — Harry Falbe Richard Lemieu
Senior Director, Ticket Sales	Ryan Bringge Joseph Dellw Melissa Elguer Kevin Nawrock Bryan Mille Adam Dantu Riley Ange Harry Falge Richard Lemieu Rachel McCarrihe
Senior Director, Ticket Sales Manager, Sales Operations Manager, Business Development Senior Account Executive, Membership Sales Senior Account Executive, Membership Sales	Ryan Bringge Joseph Dellw Melissa Elguer Kevin Nawroch Bryan Mille Adam Dantu Riley Ange Harry Falbe Richard Lemieu Rachel McCarrihe
Senior Director, Ticket Sales Manager, Sales Operations Manager, Business Development Senior Account Executive, Membership Sales Senior Account Executive, Membership Sales	Ryan Bringg Joseph Dellw Melissa Elguer Kevin Nawroci Bryan Mille Adam Dantu Riley Ange Harry Falbe Richard Lemieu Rachel McCarrihe William Vizcarr
Senior Director, Ticket Sales Manager, Sales Operations Manager, Business Development Senior Account Executive, Membership Sales Senior Manager, Group Sales	Ryan Bringg Joseph Dellw Melissa Elguer Kevin Nawroci Bryan Mille Adam Dantu Riley Ange Harry Falbe Rachel McCarrihe William Vizcarr
Senior Director, Ticket Sales Manager, Sales Operations Manager, Business Development Senior Account Executive, Membership Sales Senior Manager, Group Sales Senior Account Executive, Group Sales	Ryan Bringg Joseph Dellw Melissa Elguer Kevin Nawroci Bryan Mille Adam Dantu Riley Ange Harry Falb Richard Lemieu Rachel McCarrine William Vizcarr Tom Bresli John Manzoia
Senior Director, Ticket Sales Manager, Sales Operations Manager, Business Development Senior Account Executive, Membership Sales Account Executive, Gmembership Sales Senior Manager, Group Sales Senior Account Executive, Group Sales Account Executive, Group Sales	Ryan Bringge Joseph Dellw Melissa Elguer Kevin Nawrock Bryan Mille Adam Dantu Riley Ange Richard Lemieu Rachel McCarrihe William Vizcarr Tom Bresli John Manzoia
Senior Director, Ticket Sales Manager, Sales Operations Manager, Business Development Senior Account Executive, Membership Sales Senior Account Executive, Membership Sales Secount Executive, Membership Sales Account Executive, Membership Sales Senior Account Executive, Group Sales Senior Account Executive, Group Sales Senior Account Executive, Group Sales	Ryan Bringg Joseph Dellw Melissa Elguer Kevin Nawrocl Bryan Mille Adam Dantu Riley Ange Harry Falbe Rachel McCarrine William Vizcarr Tom Bresli Jack Doher
Senior Director, Ticket Sales Manager, Sales Operations Manager, Business Development Senior Account Executive, Membership Sales Senior Account Executive, Membership Sales Senior Manager, Group Sales Senior Account Executive, Group Sales Senior Account Executive, Group Sales Senior Account Executive, Group Sales Senior Manager, Group Sales Senior Manager, Group Sales Senior Account Executive, Group Sales Account Executive, Group Sales	Ryan Bringg Joseph Dellw Melissa Elguer Kevin Nawrocl Bryan Mille Adam Dantu Riley Ange Harry Falbe Richard Lemiet Rachel McCarrihe William Vizcarr Tom Bresli John Manzoia Jessica Kaufma
Senior Director, Ticket Sales. Manager, Sales Operations Manager, Business Development Senior Account Executive, Membership Sales Senior Account Executive, Membership Sales Secount Executive, Membership Sales Account Executive, Membership Sales Senior Account Executive, Group Sales	Ryan Bringge Joseph Dellw Melissa Elguer Kevin Nawrock Bryan Mille Adam Dantu Riley Ange Harry Falbe Richard Lemieu Rachel McCarrihe William Vizcarr Tom Bresli John Manzoia Jack Dohert Jessica Kaufma Jennifer McCart Kiersten McGree

Account Manager, Premium Sales	
Senior Account Executive, Premium Services	
Account Executive, Premium Services	•
Ticket Services —	
Director, Client Retention	
Manager, Client Retention	
Manager, VIP Services	
Account Executive, Membership Services	
Account Executive, Membership Services	
Senior Account Executive, Membership Services	
Senior Account Executive, Membership Services	
Senior Account Executive, Membership Services	
Account Executive, Membership Services	
Senior Account Executive, Membership Services	
Account Executive, Membership Services	
Account Executive, Membership Services	
Account Executive, Membership Services	
Inside Sales —	7
Manager, Inside Sales	
Representative, Inside Sales	
Representative, Inside Sales	
Representative, Inside Sales	
Representative, Inside Sales	
Representative, Inside Sales	
Representative, Inside Sales	
Representative, Inside Sales	
Representative, Inside Sales	
Representative, Inside Sales	
Representative, Inside Sales	
Representative, Inside Sales	
Representative, Inside Sales	
Representative, Inside Sales	
Representative, Inside Sales	
Representative, Inside Sales	
Representative, Inside Sales	
Representative, Inside Sales	
Representative, Inside Sales	
Inside Service—	
Manager, Inside Service	
Representative, Inside Service	
Representative, Inside Service	
Representative, Inside Service	
Ticket Operations	
Senior Director, Ticket Operations	Thomas Kilda
Director, Ticket Operations	
Senior Manager, Sales Analytics & Optimization	
Manager, Box Office	
Assistant Ticket Manager	

CORPORATE PARTNERSHIPS	
Senior Vice President, Business Development	Vito laia
Vice President, Corporate Partnerships	Matt Lemire
Director, Corporate Sales and Service	Ara Sarajian
Senior Manager, Corporate Partnerships	Juan Aguilera
Senior Manager, Corporate Partnerships	Fred Jordan
Senior Manager, Corporate Partnerships Sales and Service	Chris Weiner
Manager, Corporate Partnerships Sales and Service	Maggie Barbush
Executive Director, Sponsorship Activation	Kevin Hill
Director, Sponsorship Activation	Sarah Keep Perucci
Senior Manager, Sponsorship Activation	Stephen Morgan
Manager, Sponsorship Activation	Alexandra Cruz
Manager, Sponsorship Activation	Joe DaSilva
Manager, Sponsorship Activation	Zaid Abdullah
Senior Account Executive, Premium Services	Matt Hayes
Ballpark Enterprises ———————————————————————————————————	
Vice President, Corporate Strategy	
Senior Director, Event Sales	
Senior Manager, Event Sales	
Manager, Event Sales	
Manager, Event Marketing & Administration	
WASHINGTON NATIONALS DREAM FOUNDATION	
Chair	
Chief Executive Officer	
Executive Assistant	
Chief Development and Marketing Officer	
Chief Operating Officer	
Executive Director, Collective Impact	
Manager, Marketing	Kelly Decerbo
Manager, Operations	Shannon Donohoe
Coordinator, Development	Moira Kennedy
Coordinator, Marketing	Brenna Saucier

WASHINGTON NATIONALS YOUTH BASEBALL ACADEMY	
Executive Director	Jennifer Cartland
Executive Assistant	Nathan Kolker
Director, Advocacy & Community Engagement	Charles Sperduto
Director, Operations	Jordan Jones
Director, Softball & Baseball Operations	Nick Sussman
Manager, Facilities	Corey Johnson
Manager, Health and Nutrition Programs	Maya Walker
Assistant Manager, Operations	Andrew Gilbert
Program Associate, Advocacy & Community Engagement	Chris Henderson
Program Associate, Events & Mentoring	
Program Associate, Baseball Operations	Peter Harbolick
Program Associate, Softball Operations	Gabriela Elvina
Security Coordinator	Michael Hatcher
Officer, Special Police	DeCarlos Bennett
Officer, Special Police	Tyree Bethea
Kitchen Coordinator	Shirley Gomillion
Softball/Baseball Development Coordinator	Jalen Burks
3rd Grade Classroom Coordinator	Kayleen Johnson
4th Grade Classroom Coordinator	Khadija Lodge
5th Grade Classroom Coordinator	Jaime Arbesfeld
6th Grade Classroom Coordinator	Marsha Williams
7th Grade Classroom Coordinator	
8th Grade Classroom Coordinator	Andre Short
6th Grade Coordinator, Baseball Softball Programs	Wells Jones
Coordinator, Baseball Softball Programs	Crawford Harris
Coordinator, Baseball Softball Programs	Sydney Broderick
Coordinator, Baseball Softball Programs	

THE LERNER FAMILY

PRINCIPAL OWNERS

Theodore N. Lerner

Annette M. Lerner

Mark D. Lerner


Judy Lenkin Lerner

Edward L. Cohen

Debra Lerner Cohen

Robert K. Tanenbaum

Marla Lerner Tanenbaum





For a lifelong baseball fan who paid 25 cents to sit in the bleachers at Griffith Stadium to watch the Senators, and worked as an usher in the ballpark as a teenager, owning the Washington Nationals is the realization of a lifetime dream.

Since becoming the Managing Principal Owner of the Nationals on May 3, 2006, Ted Lerner and his family have worked non-stop to build the Nationals into a world-class baseball team in their hometown.

Knowing how important baseball is to the Nation's Capital, Ted Lerner and the Lerner family are dedicated to making the team a winner and Nationals Park a success for the fans.

Born and raised in Washington, D.C., Ted Lerner founded Lerner Enterprises in 1952, and it is the largest private real estate development company in the metropolitan Washington, D.C. area. Lerner Enterprises is based in Rockville, Md., and was voted Family Business of the Year by the Kogod School of Business at The American University in 1999, and in 2008 was named Visionaries of the Year and Most Influential Commercial Real Estate Company in the Washington area by Bisnow Real Estate. In February 2015, Transwestern awarded Lerner Enterprises the 2015 Private Company TrendSetter of the Year award for their dedication to growth and innovation in the Washington D.C., Maryland and Virginia region. He is a graduate of The George Washington University and has a law degree from The George Washington University National Law Center.

Mr. Lerner has served on the Board of Trustees and Executive Committee of The George Washington University. Two buildings have been donated to the University - the Annette and Theodore Lerner Family Health and Wellness Center and the Theodore N. Lerner Hall at the GWU National Law Center. Their private foundation, The Annette M. and Theodore N. Lerner Family Foundation, provides support to many local and international organizations, including the Hebrew University of Jerusalem, the Weizmann Institute of Science, Junior Achievement of the Greater Washington Area, Georgetown Day School, Charles E. Smith Jewish Day School, The Jewish Federation of Greater Washington, B'nai Brith Youth Organization (BBYO), Washington Hospital Center Foundation, the Anti-Defamation League, the Jewish Community Centers of Greater Washington and District of Columbia, Imagination Stage of Bethesda, Food and Friends, YouthAids, The John F. Kennedy Center for the Performing Arts, and many more. Adding to this history of community involvement in the Washington area, the Lerner family is pleased to be able to expand their active participation in the region through the Washington Nationals Dream Foundation.

Mr. Lerner is a founding member of the United States Holocaust Memorial Museum. In 1990, the American Academy of Achievement awarded him the Golden Plate Award of Excellence. He was elected to the Washington Business Hall of Fame by Junior Achievement in 2003, in 2007 was honored as the charter inductee in The George Washington University School of Business Sports Executives Hall of Fame and the Jewish Community Center of Greater Washington Sports Hall of Fame, in 2014 he was inducted into the Washington D.C. Sports Hall of Fame and received the Thomas G. Corcoran Award by the University Club of D.C, and in 2015 he was awarded the Urban Land Institute Lifetime Achievement Award.

In November 2018, The Lerner · Cohen · Tanenbaum family received the Irene and Abe Pollin Humanitarian Award from the Bender Jewish Community Center of Greater Washington.



LERNER

PRINCIPAL OWNER

Annette Morris Lerner was born in Washington, D.C., and grew up in the Silver Spring, Md., area and the eastern shore of Maryland. She has participated in many community projects and supported numerous philanthropic organizations. Mrs. Lerner is both an artist and a collector of fine arts, and is presently on the board of the Palm Springs Art Museum, where she and her husband have a winter home.





Mark D. Lerner is a native Washingtonian and Managing Principal Owner and Vice Chairman of the 2019 World Series Champion Washington Nationals. He is also a Principal of Lerner Enterprises, the largest private real estate developers in the Washington, D.C. area. The company was founded in 1952 by Mark's father, Theodore N. Lerner, and is involved in all phases of real estate including planning, development, construction, leasing, asset and property management. The Lerner organization has developed millions of square feet of office buildings, retail centers, hotels and residential communities in the Washington, D.C., Maryland and Virginia area. The principals of the company include Mark's father Ted, and his brothers-in-law, Edward L. Cohen and Robert K. Tanenbaum. He received his BBA from The George Washington University in 1975.

An enthusiastic sports fan since childhood, Mark also represents the Lerner, Cohen and Tanenbaum families as a partner in Monumental Sports & Entertainment — the sports investment group that owns the 2018 NHL Stanley Cup Champion Washington Capitals, NBA Washington Wizards, 2019 WNBA Champion Washington Mystics and the Capital One Arena. Mark holds numerous volunteer positions within the community. He is currently on the Council of Advisors of the Bender Jewish Community Center of Greater Washington, a member of the Board of Directors of Hillel at The George Washington University, a member of the Advisory Board of Israel Bonds, a member of the New York University I DC Center Steering Committee, a member of the board of the Washington D.C. Sports Hall of Fame, vice president of The Annette M. and Theodore N. Lerner Family Foundation, a board member of the Washington Nationals Youth Baseball Academy, and an officer of the Washington Nationals Dream Foundation. In 2007, he received the prestigious Chadesh Yameinu Award from the Charles E. Smith Jewish Day School in Rockville, Maryland, where he previously served as a member of the Board of Directors and as chair of the Building & Grounds Committee. He was also co-chair of the 2004 JCC Maccabi Games of Greater Washington. In 2015, he was awarded Trendsetter of the Year in commercial real estate by Transwestern and Delta Associates. Mark also sits on Major League Baseball's Competition Committee.

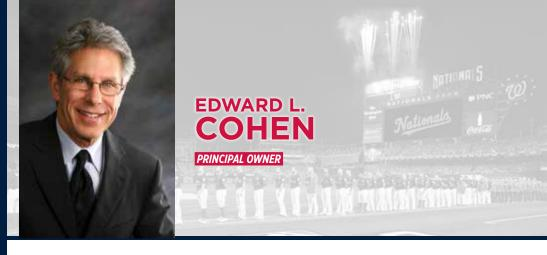
Adding to this history of community involvement in the Washington area, the Lerner family is pleased to expand their participation in the region through the Washington Nationals Dream Foundation. This includes major projects such as the state-of-the-art Washington Nationals Youth Baseball Academy in Ward 7 and the Washington Nationals Diabetes Care Complex at Children's National Medical Center. In addition, the Lerner and Nationals charitable foundations helped to create the Washington Nationals Miracle Field in Germantown, MD, to encourage disabled children to play baseball. The team also hosts player trips to visit active military and veterans at Walter Reed National Military Medical Center in Bethesda, MD, and hosts and honors returning veterans at each of their home games.

Mark resides in Washington with his wife of 41 years, Judy Lenkin Lerner. They have three children and two grandchildren.



Judy Lenkin Lerner is a native Washingtonian. She works for many community and educational volunteer programs in the Washington area.

She is also President of the Judy and Mark Lerner Family Foundation which supports many local organizations.



Ed Cohen is Vice Chairman and a Principal Owner of the Washington Nationals Baseball Club. He graduated from the University of Pennsylvania and Georgetown University Law Center.

Ed is a Principal of Lerner Enterprises and Executive Vice President, Secretary and Treasurer of Lerner Corporation.

Ed serves on the following Boards: The Congressional Award; The Ellington Fund; Georgetown University Law Center Board of Visitors; and Junior Achievement of the National Capital Area.



Debra Lerner Cohen is a Principal of Lerner Enterprises and an Officer of The Annette M. and Theodore N. Lerner Family Foundation, supporting numerous charitable causes in and around Washington, D.C. She is an Officer of the Washington Nationals Dream Foundation, serving the youth of the city by focusing on their education, health and recreation. She was born and raised in the Washington, D.C. area, and earned her BA from The American University.

Ms. Cohen served as a Presidential appointment to the council of the United States Holocaust Memorial Museum and as chairman for its Committee on Collections and Acquisitions. Additionally, she is a former chairman of the board of the American Committee for the Weizmann Institute of Science in Washington. She is a former member of the board of Imagination Stage, a theater arts center serving the area's youth and was also the co-chair of the Capital Campaign for Georgetown Day High School. In 2007, Ms. Cohen was the recipient of the Washington D.C. Jewish Community Center President's Award following long service on its board. In 2019 she was honored to be listed in Washingtonian magazine as one of Washington's Most Powerful Women in Business as a Principal Owner of the Washington Nationals.



ROBERT K. **TANENBAUM**

PRINCIPAL OWNER

Robert Tanenbaum is a Principal in Lerner Enterprises, the largest privately held real estate development and management company in the Washington, D.C. area. He also is a Principal Owner and Vice Chairman of the Washington Nationals Major League Baseball Club.

Born in Rochester, NY, Mr. Tanenbaum is a summa cum laude graduate of Union College, where he was elected to Phi Beta Kappa. He moved to Washington in 1979 to attend law school at The George Washington University and earned a J.D. in 1982. He is a member of the Federal City Council and is a Trustee of the George Washington University. Additionally, Bob is a member of the Vassar College Investments Committee and MLB's Legislative Affairs Committee. He and his wife are also involved in a variety of other educational, political and community activities.



MARLA LERNER TANENBAUM

PRINCIPAL OWNER

Marla Lerner Tanenbaum serves as Chairperson of the Washington Nationals Dream Foundation, Co-Chair of the Washington Nationals Youth Baseball Academy Board and as president of her family's philanthropic foundation, The Annette M. and Theodore N. Lerner Family Foundation, which has distributed millions of dollars in the capital region.

Since 2007, the Dream Foundation has harnessed the power of baseball to deliver tangible opportunities for youth throughout the greater D.C. metro area. In 2014, the organization proudly opened the doors to the gleaming Washington Nationals Youth Baseball Academy, exponentially increasing those opportunities through the direct implementation of holistic programming. With a focus on children living in D.C.'s Wards 7 and 8, the nine-acre facility has three baseball/softball fields and a 16,000 square-foot clubhouse facility, including seven classrooms and a teaching kitchen for out-of-school-time enrichment and academic support. The foundation has also funded the construction of the Washington Nationals Diabetes Care Complex at Children's National Medical Center, which opened in 2013.

The foundation has long recognized the important role of local nonprofit organizations in the lives of children and teens. Each year, the organization makes tens of thousands of dollars in grants to local non-profits — a capacity that was expanded in 2016 through the Delta Dream Grants, sponsored by Delta Air Lines, which awards annual grants to local nonprofits that directly serve children and teens in the areas of academics, the arts, nutrition and sports.

Marla, who sits on Major League Baseball's Diversity Committee, is also a past chair of the board for the Koby Mandell Foundation, which sponsors healing programs and camps for children who have lost family to acts of terror in Israel; past chair of the Anti-Defamation League's Washington, D.C. region; and a member of the National Board of the Hebrew University of Jerusalem. She is presently serving on the Anti-Defamation League's Sports Leadership Council.

FOUNDING PARTNERS

Paxton K. Baker

James T. Brown

Alphonso Maldon, Jr.

B. Doyle Mitchell

Raul R. Romero

Rodney E. Slater







Alan Gottlieb is the longtime Chief Operating Officer of Lerner Enterprises and its affiliated entities. He is responsible for the day-to-day operation of its businesses, which include real estate and sports.

Mr. Gottlieb oversees an operating real estate portfolio consisting of over 20 million square feet and is comprised of high- and low-rise office buildings, large regional malls, retail centers, rental residential communities, hotels and other income producing assets. He also oversees new homebuilding, as well as the Washington Nationals Baseball Club.

A life-long resident of the Baltimore/Washington region, he has served with a variety of community organizations, including as a board member for the Capital Children's Museum.



Mike Rizzo was the first and most significant hire made by the Lerner family after assuming control of the Nationals franchise in July of 2006. Brought on first as Assistant General Manager, Rizzo's arrival in The District signaled a renewed emphasis on amateur talent and building a successful organization from the bottom up.

Rizzo was promoted to President of Baseball Operations and General Manager on Aug. 1, 2013, continuing his swift ascension within the organization and reflecting his strong working relationship with the Lerner Family.

On April 5, 2018, Rizzo agreed to a two-year contract extension through the 2020 season. He enters the 2020 season as the fourth-longest tenured General Manager in Major League Baseball.

Rizzo had served the organization as Executive Vice President of Baseball Operations and General Manager for the previous two-plus years (since Oct. 19, 2010). Rizzo, who is also a member of the Board of Directors at the Nationals' Youth Baseball Academy, was appointed Senior Vice President and General Manager on Aug. 20, 2009, and has acted as the team's General Manager since earlier that year.

Under Rizzo's leadership, the Nationals are 938-843 (.527) since the start of the 2009 season. That marks the sixth-best record in Major League Baseball over the last 11 seasons. With a 2-0 win on July 24, 2019 vs. Colorado, Rizzo recorded his 900th win since taking over the club during 2009 Spring Training.

Since 2012, the Nationals are 730-566 (.562), the second-best regular season record in Major League Baseball over this span, behind only the Los Angeles Dodgers (757-540, .584).

In 2019 — after 11 seasons as the head of Washington's baseball operations — Rizzo guided the Washington Nationals to their first World Series title. On the stage at Minute Maid Park in Houston, Rizzo held the Commissioners Trophy and exclaimed:

"For our 94-year-old Owner, for my 90-year-old Dad — special assistant to the GM. To all of the scouts and player development people out there, to the players who make it all happen, we're World Champs tonight!"

And at the World Series parade a few days later, he reminded the hundreds of thousands that lined Constitution Avenue:

"To the Nationals fan base: You are the district of champions and I couldn't be more humbled to be the President of Baseball Operations and General Manager for this franchise."

Under Rizzo's leadership, the Nationals have transformed into one of Major League Baseball's perennially elite clubs, winning a World Series in 2019, earning four National League East titles (2012, 2014, 2016, 2017) and one Wild Card berth (2019) in the last eight seasons.

For his efforts in leading the Nationals, Rizzo has been honored with several awards during his tenure. He was named Executive of the Year by Baseball America and the Boston Chapter of the BBWAA in 2019. The Boston Chapter of the BBWAA also honored him with the same award following the 2012 season. He also garnered Executive of the Year honors in 2012 from the Pitch and Hit Club of Chicago, which followed 2011 Man of the Year honors from the Lido Civic Club of Washington, D.C.

En route to the World Series Championship, the 2019 Washington Nationals finished the regular season with a 93-69 (.574) record and were winners of the top Wild Card spot in the National League. The 2019 season marked Washington's eighth consecutive winning season, the fourth-longest active winning streak in Major League Baseball. Only the New York Yankees (27 seasons), St. Louis Cardinals (12 seasons) and the Los Angeles Dodgers (9 seasons) have longer active consecutive winning streaks in Major League Baseball.

Following the 2018 season, Rizzo and his baseball operations staff made 11 moves from October through February impacting the 40-man roster. The additions of catchers Kurt Suzuki and Yan Gomes, as well as pitchers Patrick Corbin and Aníbal Sánchez, brought talent, experience and leadership to Washington's roster. Rizzo brought first baseman Matt Adams back to Washington D.C. and added veteran second baseman Brian Dozier's steady glove and power bat to the lineup.

As the Nationals battled through the early portion of the 2019 season, Rizzo's additions of Gerardo Parra, Javy Guerra and Fernando Rodney helped stabilize the roster as the Nationals waited for their regulars to return from the Injured List. In early August, Rizzo signed a familiar face in Asdrúbal Cabrera to provide a switch-hitting, versatile infielder to help the Nationals down the stretch.

The 2019 Trade Deadline saw significant additions to Washington's roster, specifically the bullpen. As the deadline neared, Rizzo acquired Daniel Hudson from the Toronto Blue Jays, as well as Hunter Strickland and Roenis Elias from the Seattle Mariners. Rizzo acquired all three pitchers without surrendering any current Major League talent or top prospects.

Utilizing his systematic approach — making moves he feels will better the club for the immediate future, as well as the long-term — Rizzo has guided the Nationals to solidify their Major League team, in conjunction with the impeccable farm system that feeds it.

While scouting and player development have been hallmarks of Rizzo's approach, with 20 members of the 2019 roster homegrown, so too have been shrewd trades and free agent signings. Whether the deals have been to help build up the farm system, or to utilize some of that prospective talent to yield significant Major League contributors, Rizzo has proven himself a deft dealmaker.

Following the 2019 season, Rizzo and his baseball operations staff went to work assembling the 2020 Washington Nationals, making 12 moves impacting the 40-man roster:

- Nov. 20 Selected the contract of left-handed pitcher Ben Braymer
- Dec. 8 Signed free-agent right-handed pitcher Kyle Finnegan
- Dec. 9 Signed right-handed pitcher Stephen Strasburg to a seven-year contract
- Dec. 10 Signed infielder Howie Kendrick to a one-year contract
- Dec. 10 Signed catcher Yan Gomes to a two-year contract
- Jan. 3 Signed right-handed pitcher Will Harris to a three-year contract
- Jan. 7 Signed infielder Starlin Castro to a two-year contract
- Jan. 8 Signed first baseman Eric Thames to a one-year contract
- Jan. 8 Signed infielder Asdrúbal Cabrera to a one-year contract
- Jan. 14 Signed right-handed pitcher Daniel Hudson to a two-year contract
- Jan. 28 Signed first baseman Ryan Zimmerman to a one-year contract
- Jan. 29 Acquired right-handed pitcher Ryne Harper from the Minnesota twins

Over the course of Rizzo's tenure with the Nationals, there have been several seminal moments. Here are just a few:

- In November of 2009, Rizzo convinced Davey Johnson to sign on as Senior Advisor and help revamp the Nationals' on-field operations. In June of 2011, Rizzo appointed him field manager and Johnson stewarded the team to its first playoff appearance and through the 2013 season.
- On December 5, 2010, Rizzo signed right fielder Jayson Werth to a seven-year contract that immediately changed the perception of the Nationals, especially within the industry. Little more than a year later, Rizzo was instrumental in signing franchise cornerstone, Ryan Zimmerman, to a six-year contract extension.

- From 2009-12 Rizzo's Nationals won at least 10 more games than the season prior: 59 wins in 2009, 69 in '10, 80 in '11, 98 in '12. The last team to do this was the Boston Red Sox from 1906-09, making the Nationals the first team in over 100 years to complete such a feat without the benefit of an artificially deflated win total associated with a work stoppage.
- Solidifying arguably the best rotation on the Major Leagues, Rizzo and the Lerner Family signed 2013 American
 League Cy Young Award winner, right-handed pitcher Max Scherzer to a seven-year contract and introduced him
 to D.C. on January 21, 2015.
- In Dec. of 2015, Rizzo pulled off a three-team trade that yielded shortstop Trea Turner and right-handed pitcher
 Joe Ross from the San Diego Padres and sent outfielder Steven Souza Jr. to the Tampa Bay Rays.
- With the 2016 Baseball Winter Meetings taking place at nearby National Harbor, Md., Rizzo acquired outfielder
 Adam Eaton from the White Sox in December in exchange for top prospects Lucas Giolito, Reynaldo Lopez and
 Dane Dunning.
- With Washington ahead in the division by nearly 10.0 games following the 2017 All-Star break, Rizzo saw the opportunity to get a jump on the trade market as the non-waiver trade deadline was nearly two weeks away. On July 16 in Cincinnati, with the club trying to complete the four-game sweep of the Reds that afternoon, Rizzo fortified Washington's bullpen by acquiring relievers Sean Doolittle and Ryan Madson from the Oakland Athletics. From July 17 through the end of the season, the Nationals paced the National League with a 3.36 bullpen ERA.
- Rizzo was not finished improving the club in 2017, as he made two more deals as the deadline neared. On
 July 28, he solidified Washington's bench by acquiring veteran Howie Kendrick from the Philadelphia Phillies.
 Moments before the July 31 deadline, Rizzo strengthened Washington's bullpen even further with the acquisition
 of Minnesota Twins closer and American League All-Star, Brandon Kintzler.
- When Howie Kendrick went down with an Achilles injury on May 19, 2018, Mike Rizzo made the call to bring
 the 19-year-old Juan Soto to the Major Leagues. From that day Soto put together one of the best seasons by a
 teenager in Major League history.
- On Dec. 7, 2018, Rizzo inked the top free agent pitcher on the market, Patrick Corbin, to a six-year contract
 that immediately provided dividends in the 2019 regular season and on Washington's run to the 2019 World
 Series title.
- Rizzo continued to invest in starting pitching the bedrock of his team building philosophy by signing Stephen Strasburg to a seven-year contract in the winter of 2019. Although Strasburg opted out of his contract following the 2019 World Series, Rizzo convinced the World Series MVP to become a Washington National for life and solidify his mark on D.C. Baseball history.
- Other notable contributors Mike Rizzo has brought in via trade during his tenure include Gio Gonzalez, Tanner Roark, Blake Treinen, Mark Melancon, Wilson Ramos, Denard Span, Kurt Suzuki, Michael Morse, and Sean Burnett, among others.

Rizzo's impact on the organization has been wide-ranging and was felt immediately. The Nationals' 2007 First-Year Player Draft -- Rizzo's first with the organization -- was rated as the best in baseball by Baseball America. In the spring of 2008 as a newly appointed General Manager, Rizzo steadied the Nationals' operation in the Dominican Republic, moving their complex to Boca Chica. The team's Dominican operations have grown exponentially since that time.

Rizzo joined the Nationals after seven seasons with the Arizona Diamondbacks, primarily as Director of Scouting, where he helped transform the Diamondbacks farm system with exceptionally successful drafts. Following the 2005 campaign Rizzo was promoted to Vice President of Scouting Operations. That same year, the Diamondbacks were named Topps' Organization of the Year.

Rizzo earned a World Series ring with Arizona in 2001, and the organization brought an astounding number of homegrown players through to the Major Leagues during his tenure. Brandon Webb (2006 Cv Young Award winner). Carlos Gonzalez, Chad Tracy, Justin Upton, Stephen Drew, Dan Uggla, Micah Owings, Tony Pena, Mark Reynolds, Conor Jackson, Miguel Montero, Chris Snyder, Carlos Quentin, Max Scherzer and Brett Anderson were all signed by Arizona under Rizzo's watch.

Rizzo, who is entering his 37th season of pro ball, joined the Diamondbacks in 1998. He previously enjoyed stints with the Boston Red Sox (1992-1998, area supervisor, international scout and major league advance scout) and the Chicago White Sox (1986-1992, Midwest and Southeast territorial scout). While with the White Sox, Rizzo signed 2014 Hall of Fame inductee and two-time American League MVP Frank Thomas.

Raised in Chicago, Rizzo is a third-generation scout. He learned the game from his father, Phillip, who spent 50 years in professional baseball, and his grandfather, Vito, who was a semi-pro player before founding the family business: scouting. Phil continued his scouting career with the Nationals as a Senior Advisor to the GM until his recent passing on February 1, 2020.

Rizzo spent four seasons as a minor league infielder in the Angels organization. Upon retiring as a player, he served as an assistant coach at the University of Illinois while earning a Bachelor of Arts in Communications.

Rizzo lives in Washington, D.C., with his wife, Jodi. His son, Michael Jr. works in the film industry in Los Angeles, Calif.



Johnny DiPuglia enters his first season as Vice President, Assistant GM International Operations, a position to which he was elevated in November of 2019 — marking his fourth promotion within the organization. DiPuglia, who was named the Nationals' Vice President of International Operations in November 2015 also served in roles as the Nationals' Director of Latin American Operations and Director of International Scouting dating back to 2009.

During his time with the Nationals, DiPuglia has had a hand in the signing and development of Juan Soto, Victor Robles, Wander Suero, Jefry Rodriguez, Reynaldo Lopez, Wilmer Difo, Pedro Severino, Rafael Bautista, Raudy Read, Rafael Martin, and Yunesky Maya, all of whom reached the Major Leagues with the Nationals. DiPuglia was also instrumental in signing top prospects Luis Garcia, Yasel Antuna, Jose Sanchez, Anderson Franco among many others.

DiPuglia came to the Nationals on the heels of 11 seasons (1999-2009) with the Boston Red Sox, during which he was part of two World Series Championship seasons (2004 & 2007). While with the Red Sox, DiPuglia, who finished his tenure in Boston as the team's Latin American Scouting Coordinator, was responsible for coverage in the Dominican Republic, Venezuela, Panama, Mexico, Curacao, Nicaragua, Aruba, Colombia, and all of Central and South America.

DiPuglia has also worked with the San Francisco Giants (1998-1999) and St. Louis Cardinals (1990-1998).

In addition to the impact he's had with Washington, over the course of his career, DiPuglia was involved in the signings of Jose Iglesias, Xander Bogaerts, Hanley Ramirez, Anibal Sanchez, Placido Polanco, Felix Diaz, Angel Chavez, Jorge De La Rosa, Rick Ankiel, Eli Marrero, and Rene Arocha, among many others. In 1997 he received the Danny Monzon Scout of the Year South Florida Award for his work with the Red Sox and in 2005 he received the Redsox International Scout of the Year Award. At the 2019 Winter Meetings, DiPuglia was awarded the Professional Scouts International Scout of Year Award.

DiPuglia resides in Miami, Fla. with his wife, Kimberly, and his daughters: Jessica, Summer, Kayla and Katie, as well as his grandchildren: Zoey and Rocko.



DOUG HARRIS

ASSISTANT GENERAL MANAGER & VICE PRESIDENT, PLAYER PERSONNEL

Doug Harris begins his 11th season with the Nationals, joining the organization on Oct. 16, 2009 after being appointed as the Director of Player Development. He shifted into his current role following the 2015 season, continuing his ascension in the organization. Harris was promoted to Assistant General Manager and Vice President of Player Development on Nov. 21, 2013, and the oversight of the Pro Scouting department was added to his duties on Dec. 23, 2014.

Harris brought with him more than 25 years of baseball experience as a player, amateur scout and professional scout, and he has overseen the Nationals' farm system for the previous eight seasons. With the additional responsibility of leading the organization's Pro Scouting efforts, Harris' role in the organization has expanded exponentially and significantly in a short amount of time — reflecting his profound impact.

Harris has been integral in the development of the Nationals' amateur players. Harris helped talents such as Bryce Harper, Anthony Rendon, Trea Turner, Michael A. Taylor, Brian Goodwin, Erick Fedde, Koda Glover, Wilmer Difo, among many others, see their development through to the Major Leagues.

Prior to joining the Nationals, Harris spent the 2009 season as a Major League scout and advance scout with the Cleveland Indians, but his lone season with the Indians came at the conclusion of 13 years with the Texas Rangers in various scouting capacities. Among the players Harris helped draft and sign during his time with the Rangers is former Major League outfielder Kevin Mench.

A right-handed pitcher, Harris was selected in the fourth round of the 1990 First-Year Player Draft by Kansas City and played seven professional seasons with three organizations, including the Royals, Baltimore Orioles and Florida Marlins. The Royals named Harris as the organization's 1991 Player of the Year after he posted a 2.39 ERA across Low and High Class-A.

Harris, attended James Madison University in Harrisonburg, Va., and currently resides in Carlisle, Pa., with his wife, Lisa, and three daughters: Alex, Sydney and Jordyn.



KRIS KLINE

ASSISTANT GENERAL MANAGER & VICE PRESIDENT, SCOUTING OPERATIONS

Kris Kline enters his seventh season as Assistant General Manager and Vice President of Scouting Operations after being promoted to that spot on Nov. 21, 2013. Kline spent the previous four seasons as the Nationals' Director of Scouting, a position to which he was appointed to on October 16, 2009.

A scout for more than 20 years, Kline has been with the Nationals since the fall of 2006. He spent his first three seasons in Washington first as a Special Assignment Scout, then as the Western Crosschecker.

Under his watch as the head of Washington's amateur scouting operation, the Nationals have drafted and signed 51 eventual Major Leaguers — an average of more than four big leaguers per draft from Ross Detwiler in 2007 (first round) to the most recent debuts of Carter Kieboom (first round), Tres Barrera (6th round) and Jake Noll (8th round) from the 2016 Draft. In addition to Detwiler, Kline has led drafts that yielded first-round talents and eventual Major League players Stephen Strasburg, Drew Storen, Bryce Harper, Anthony Rendon, Alex Meyer, Brian Goodwin, Lucas Giolito and Erick Fedde. Recent first-rounders include Seth Romero (2017), Mason Denaburg (2018) and Jackson Rutledge (2019).

Kline came to the Nationals after spending seven years with the Arizona Diamondbacks, the final three of which were spent as the Diamondbacks' Western Supervisor — where he worked under Nationals President of Baseball Operations and General Manager Mike Rizzo, then the Diamondbacks' Director of Scouting. Kline earned a World Series ring in 2001 as the Diamondbacks topped the New York Yankees in seven games.

During his time in Arizona, Kline was part of a scouting team that brought an astounding 75 players through the system to the Major Leagues.

Among the many players Kline has had a hand in drafting and signing are former Cy Young winner Brandon Webb, a Diamondbacks product, and right-hander John Lackey, who remains one of the youngest pitchers in history to win Game 7 of the World Series.

Before joining the Diamondbacks, Kline spent 10 years working for the California Angels as a scout after he completed his four-year professional playing career in their Minor League system.



TOWNE

ASSISTANT GENERAL MANAGER & VICE PRESIDENT, FINANCE

Ted Towne is entering his 13th season with the Nationals, his sixth with the additional responsibilities of an Assistant General Manager. He was elevated to his current post on Aug. 19, 2014, expanding his role as the Vice President of Finance.

Towne is primarily responsible for overseeing all accounting, purchasing, and financial reporting functions. He took on a greater role within baseball operations during the 2015 season, assisting President of Baseball Operations and General Manager Mike Rizzo with budgeting and other financial matters.

Towne came to the Nationals in January of 2008, just prior to the opening of Nationals Park.

Before joining the Nationals, Towne was Director of Construction and Development Accounting for Lerner Enterprises, a role he took after working for Forrester Construction as their Assistant Controller. Towne started with Forrester Construction shortly after relocating from Maine, where he'd spent the previous 28 years of his life.

Before moving to D.C., Towne was an Audit Manager for PricewaterhouseCoopers.

Towne has an undergraduate degree in accounting from Husson University (ME) and a Masters in Business Administration from the University of Maryland. He resides in Silver Spring, Md., with his wife, Sarah, daughter, Madelynn, and son, Cuyler.



DeBARTOLO

ASSISTANT GENERAL MANAGER, BASEBALL OPERATIONS

DeBartolo, entering his ninth season with the Nationals, serves as Assistant General Manager, Baseball Operations, where he assists in synthesizing information from across the organization to aid in decisions affecting the 40-man roster. These decisions range from salary arbitration and contract extensions to free agency, trades and other matters concerning baseball operations.

Prior to his current role, DeBartolo served as Director, Baseball Operations from 2016 to 2018, Manager of Baseball Research & Development in 2015 and as a Baseball Operations Analyst in 2014. He joined the Nationals in 2012 as an intern in baseball operations.

Prior to joining the Nationals, DeBartolo worked at Cambridge Associates, an investment advisory firm headquartered in Boston, Ma. from 2006-11. DeBartolo graduated from Tufts (MA) University in 2006 and Columbia Business School in 2013. He is a Boston native and lives with his wife, Kate and son Will, in Washington, D.C.



Sam Mondry-Cohen enters his 12th season with the club and second season as an Assistant General Manager. In this position, he leads Baseball Operations' implementation of baseball data and development of department-wide baseball systems.

Mondry-Cohen works closely with the R&D department of analysts and developers on projects including projection of player performance, strategic planning, and the use of data to optimize on-field performance. Mondry-Cohen was promoted to his current role after spending five seasons as the Director of Baseball Research & Development.

He spent four seasons (2010-2013) as a the organization's first analyst in baseball operations before the creation of a full-fledged research and development department. Mondry-Cohen started with the Nationals as an intern in baseball operations in 2009. He graduated from the University of Pennsylvania in 2010. From 2004-08, he worked as a batboy in the visiting clubhouse of the San Francisco Giants.

Mondry-Cohen is a San Francisco native and now resides in Washington, D.C. where he sits on the Board of Directors for the Washington Legal Clinic for the Homeless.



Scialabba, entering his 15th season with Washington, was promoted to his current role of Assistant General Manager, Player Development in November of 2019 after serving the previous six years as Washington's Director of Player Development. In this new position, Scialabba's responsibilities will expand to the Major League operation assisting Mike Rizzo, the front office and Major League staff.

He continues to work in conjunction with Doug Harris overseeing all aspects of the player development system, including player plans, player personnel decisions, analytics, contract negotiations, budgets, Dominican Academy operations, and medical/training programs.

Scialabba spent 2010-2013 as the director of minor league operations and 2007-09 as Washington's assistant director of player development. He joined the Nationals in 2006 as a baseball operations assistant. Scialabba spent the summer of 2005 as Assistant GM of the Cape Cod League's Brewster Whitecaps. He played baseball and graduated with a degree in economics from Williams (MA) College and subsequently earned an MBA and master's in sport management from the University of Massachusetts, Amherst in 2006.

Scialabba lives in Washington, D.C. with his wife Meredith and daughter Sydney.



BOONE

VICE PRESIDENT & SENIOR ADVISOR TO THE GENERAL MANAGER

Bob Boone joined the Nationals upon being appointed as Special Assistant to the General Manager on Dec. 11, 2004. He shifted into his current role as Vice President & Senior Advisor to the GM following the 2015 season, after serving as Assistant General Manager & Vice President, Player Development from 2006-2013, and Vice President of Player Personnel from 2014-2015.

Boone has played a vital role in all of the Nationals' Major League evaluations, both internal and external, and helped "recruit" a new wave of talent to join the Nationals' scouting and player development ranks. His presence has also helped secure several Player Development Contracts over the years.

One of the premier catchers of his generation, Boone was named to four All-Star teams ('76, '78-79, '83) and won seven Rawlings Gold Gloves ('78-79, '82, '86-89) during his 19-year career. Only Ivan Rodriguez (13) and Johnny Bench (10) have won more Gold Gloves for catching.

Selected by the Phillies as a third baseman out of Stanford University—where he graduated with a degree in psychology—Boone spent the first 10 years of his Major League career with Philadelphia (1972-81), which won four division titles and a World Series Championship in 1980. From there, Boone played for Anaheim (1982-88) and Kansas City (1989-90). Upon retirement, he held the Major League record for games caught in a career (2225, later broken by Carlton Fisk) and most seasons (15) catching at least 100 games.

In October of 1994, Boone was named manager of the Kansas City Royals, a position he held until July of 1997. Following his tenure with Kansas City, Boone joined Cincinnati as a special assistant, before serving as manager of the Reds from 2001 until July of 2003.

Boone was born on November 19, 1947 in San Diego, Calif. and resides in San Marcos, Calif. with his wife, Sue. Two of their sons played in the big leagues and achieved All-Star status: Bret (three-time All-Star, retired) and Aaron (2003 NL All-Star, retired). Aaron will embark on his second season in the dugout after being hired as the manager of the New York Yankees. Their youngest son, Matt, played six seasons of pro ball after being drafted by the Mariners in the third round of the 1997 First-Year Player Draft.

His father, the late Ray Boone, was an All-Star infielder during his 13-year career in the big leagues (1948-60). Bob's brother, Rodney, played in the Kansas City and Houston farm systems from 1972-75. The Boones are one of only four three-generation baseball families, along with the Bells (Gus, Buddy and David), the Colemans (Joe, Joe and Casey) and the Hairstons (Sam, Jerry Sr. and Jerry Jr.).



ROB McDONALD

VICE PRESDIENT, CLUBHOUSE OPERATIONS & TEAM TRAVEL

Rob McDonald begins his 19th season with the Nationals' organization as the Vice President of Clubhouse Operations & Team Travel. He was elevated to his current position in July of 2011 after previously serving as Director of Team Travel.

McDonald was named the 2003 Don Davidson Memorial Award winner, as voted by his peers, as MLB's Traveling Secretary of the Year, and was the recipient of the fourth annual Wahoff award for the 2015 Traveling Secretary of the Year. In 2018, he was selected by MLB to assist with the MLB All-Star Japan Series.

After attending Northern Illinois University on a football scholarship, McDonald later earned his Bachelor's Degree in Political Science from the University of Arizona. McDonald resides in Washington, D.C.



Phil Rizzo spent 11 seasons as a Senior Advisor to his son, Mike Rizzo, Washington's President of Baseball Operations and General Manager. He was named to the position on Dec. 3, 2009, at the time bringing more than 40 years of scouting experience to the organization.

Phil joined his son for the second time in their respective careers when he was hired by the Nationals in 2009. The two also worked together for seven seasons (1999-2005) with Arizona, where Phil was a Diamondbacks Special Assignment Scout.

While with the Diamondbacks, Rizzo made the first call and filed the first report on University of Kentucky right-hander Brandon Webb, who won the 2006 NL Cy Young Award and represented Arizona in three All-Star Games.

In addition to his time with the Nationals and Diamondbacks, Rizzo's 50-year career in baseball included stints as a scout in the Chicago area for the Chicago White Sox, Los Angeles Angels, Milwaukee Brewers and New York Yankees.

Rizzo is also credited with signing, among others, right-handed pitcher Bob Wickman, left-handed pitcher Bob Kipper, catcher Mike Matheny, infielder Dick Schofield and infielder Mark Loretta.

In May of 2008, Rizzo was one of eight scouts to comprise the inaugural class of the Professional Baseball Scouts Hall of Fame.

Phillip "Butch" Rizzo passed away at age 90 on Feb. 1, 2020. Phil led his family with the values of hard work, grit and loyalty. His impact on the Washington Nationals and the professional baseball scouting community will not be forgotten.



McKEON

SENIOR ADVISOR TO THE GENERAL MANAGER, MAJOR LEAGUE OPERATIONS

Jack McKeon was hired by the Nationals in January of 2019, bringing nearly 70 years of professional baseball experience to Washington's front office. He joins the Nationals after serving 12 seasons (2006-17) as a special assistant for the Miami Marlins. A World Series Champion in 2003 and a two-time National League Manager of the Year (2003, 1999), McKeon compiled a 1,051-990 (.515) record across 16 seasons as a Major League manager. He skippered the Florida Marlins (2003-05, 2011), Cincinnati Reds (1997-2000), San Diego Padres (1988-90), Oakland Athletics (1977-78) and Kansas City Royals (1973-75).

On June 20, 2011, he was named interim manager of the Marlins, making him the second-oldest manager in Major League history behind Connie Mack, who managed at 87 years old in 1950. He became the Marlins all-time winningest manager on Sept. 16, 2011 with a win over the Washington Nationals.

McKeon joined the Cincinnati Reds in January 1993 and prior to returning to the dugout on July 25, 1997, he served as Cincinnati's senior advisor for player personnel, consulting on trades, player evaluations and special assignments. In three-plus seasons with Reds, he compiled a 291-259 (.529) record.

From 1980-90, McKeon held roles with the San Diego Padres, starting as an assistant to the general manager before moving in the role himself during the 1980 All-Star break. During his time with the Padres, he earned the nickname "Trader Jack" for his penchant to make trades. McKeon took over as the manager of the Padres on May 28, 1988 and remained in that position until the 1990 All-Star break.

McKeon spent parts of two seasons (1977 and 1978) as the manager of the Oakland Athletics, going 71-105 (.403). Around those stints in the dugout, he served Oakland as an assistant general manager, scouting director, scout and coach.

At the age of 42, McKeon earned his first Major League managing job with the Kansas City Royals, going 215-205 (.512) from 1973 to 1975.

Prior to joining the Royals and between Major League front office and managerial stints, McKeon accumulated a 1146-1123 (.505) record across 17 seasons as a Minor League manager, including stints in the Washington Senators farm system in 1962 and 1963.

McKeon was signed by the Pittsburgh Pirates in 1949 and spent time both as a player and a player/manager during his Minor League career. He played for ten seasons from 1949-59, save for the 1951 season when he was in military service.

A native of South Amboy, NJ, Jackson Aloysius McKeon attended The College of Holy Cross and Seton Hall University before graduating from Elon College. He is married to his wife, Carol Isley. They have two daughters Krist and Kori and two sons, Kelly and Kasey.



HAROLYN CARDOZO

SPECIAL ASSISTANT TO THE GENERAL MANAGER, MAJOR LEAGUE OPERATIONS

Harolyn Cardozo, a native Washingtonian, is entering her 15th season with the Washington Nationals.

Brought on in 2006 by former General Manager Jim Bowden, Cardozo brought a unique blend of abilities from both sports and politics to this high-profile office. Her skills in sports management were honed over 12 years in competitive tennis at the Bollettieri Tennis Academies, now IGM. Having served two administrations as a member of the White House Staff, Cardozo's political background brought a sense of order and diplomacy to the Nationals' baseball operations.

Until his departure in Feb. 2008, Harolyn served as Bowden's Executive Assistant, a role unexpectedly expanded when a surprise staff shake-up resulted in trial-by-fire job training. Mike Rizzo, who assumed the reigns as GM after Bowden's departure, credits Cardozo with maintaining an orderly and professional transition.

Now one of Rizzo's closest aides, Cardozo was promoted in 2011 to Special Assistant to the GM, Major League Operations, a role unique in the organization.

Cardozo is a 1978 graduate of Sophie Newcomb College of Tulane University, married for 39 years to Michael H. Cardozo V, an attorney and founding partner of a D.C.-based merchant banking firm.

Daughter, Eden, is a physician in Boston, daughter, Julia, is an assistant state's attorney in Maryland, and son, Michael, is in the licensed medical Cannabis business in Maryland. Cardozo is also the proud grandmother of Jack, 4 and Gabe, 2.



Lori Creasy serves as Chief Financial Officer, overseeing all finance, risk management, human resources and information technology functions for the Washington Nationals and its non-profit charitable entities, while also collaborating across the organization on financial, human resources and IT matters.

Entering her 30th year as an employee with the Lerner and Nationals organizations, Creasy concurrently serves as Senior Vice President/Corporate Controller for Lerner Enterprises with responsibility for the same functional areas that she handles for the Nationals.

In addition to her core duties, Creasy is also a Trustee for Major League Baseball's league-wide Health Trust, serves as Treasurer of the Washington Nationals Youth Baseball Academy Board of Directors and volunteers her time teaching in a local, volunteer-run English as a Second Language program.

Creasy grew up in Pennsylvania and graduated with High Distinction from Pennsylvania State University Smeal College of Business with a BS in Accounting. Creasy resides in Vienna, Va. with her husband Dave.



Jason Zachariah begins his 15th season with the Nationals, serving as the organization's Chief Technology Officer. In this role, he provides technical oversight and strategic guidance for all technology functions for the Nationals, as well as Lerner Enterprises, of which he has been a part for 18 years.

Over the past 15 years, Zachariah has been responsible for the technology involved in numerous team projects, including the construction and opening of Nationals Park, the implementation of the Fortress fan loyalty and digital ticketing system, and the construction and opening of the Washington Nationals Youth Baseball Academy.

Zachariah joined the Nationals in 2006, while overseeing the technology operations for the Lerner real estate company. He joined Lerner in January, 2002, as a consultant responsible for modernizing the organization's technology operations, but quickly became a full-time employee responsible for helping to build and oversee the organization's technology team. Prior to Lerner he was an independent technology consultant, providing network installation and upgrade services for several D.C. metro area businesses.

Zachariah lives in Tracy's Landing, Md., with his wife, Valerie, and daughter, Destiny.



JAKE BURNS

EXECUTIVE VICE PRESIDENT, BUSINESS OPERATIONS

Jake Burns is entering his fifth season with the Nationals. In his role as the Executive Vice President, Business Operations, he is responsible for all functions related to revenue generation, including corporate partnerships, licensing, ticket and suite sales, broadcasting, marketing, brand management, game entertainment, retail, food and beverage, and non-baseball events at Nationals Park.

Prior to joining the Nationals, Jake spent eight years with Booz Allen Hamilton, a strategy and technology consulting firm based out of McLean, Va.

While at Booz Allen Hamilton, Jake served as a Senior Associate in the firm's Defense and Intelligence Group where he was responsible for business development, account leadership, client delivery, and career management for a team of consultants who helped organizations envision, design, and implement major transformations. He also served as a leader for the firm's Organization Design capability, and was a subject-matter expert in strategic planning, human capital management, change management, performance management, decision analytics, and operational/process improvement.

Prior to working for Booz Allen Hamilton, Jake interned in the National Basketball Association's Management and Team Business Operations Group, and spent five years providing Systems Engineering and Technical Assistance support to the Defense Advanced Research Projects Agency.

Jake grew up in Columbus, Ohio and attended St. Charles Preparatory high school before earning his Bachelor of Science in Systems Engineering and a Masters in Business Administration from the University of Virginia. Jake resides in Herndon, Va., with his wife Katherine, son Jackson, and daughter Charlotte.



Mike Carney joined the Nationals in February, 2015, as Senior Director of Strategy and currently leads the Business Strategy & Analytics department. In this role, he focuses on developing and implementing data-driven strategies to improve business operations and fan experience.

Prior to joining the Nationals, Carney spent nearly a decade in consulting in Chicago and Washington, D.C., for Accenture Interactive and A.T. Kearney. He worked in a broad array of industries and functions, including technology strategy, specialty retail, merchandising, and sports marketing for major retail and consumer brands.

Mike is a D.C. native and earned a bachelor of science degree in Electrical Engineering from Northwestern University and a MBA from University of Chicago Booth School of Business. He resides in Falls Church, VA, with his wife, Iulianna



JACQUELINE COLEMAN

SENIOR VICE PRESIDENT, MARKETING, BROADCASTING & GAME PRESENTATION

Jacqueline Coleman begins her 13th season with the Washington Nationals, her first as Senior Vice President of Marketing, Broadcasting, Promotions and Game Presentation.

With her new role in marketing she oversees, Social Media, Creative Service and Content.

Prior to joining the Nationals, Coleman served as Vice President of Arena Operations, Broadcasting & Radio for the Washington Mystics. With the Mystics, Coleman's team was responsible for in-arena videoboard, TV partner content and technical set-up, as well as serving as the liaison between various departments within Monumental Sports. Coleman also served as the Vice President of Programming and Production for the Charlotte Bobcats' (NBA) Regional Sports Network, CSET from 2004-06. There, she helped lead the production operations formation, content, and launch of the first 24-hour Regional Sports and Entertainment Network programmed exclusively for North Carolina and South Carolina.

Prior to moving into sports full-time, Coleman was Vice President of Sports, Specials and Primetime at Black Entertainment Television where she managed staffs in Los Angeles, New York and Washington, D.C.

Coleman earned two NAACP Image Awards during her time at BET, and received various awards and accolades for original programming in sports specials, boxing, comedy, and entertainment.

Coleman grew up in Denver, Co. and currently resides in Washington, D.C.



Frank Gambino serves as Senior Vice President, Ballpark Operations, a role in which he oversees the operations, facilities, security, guest experience and grounds keeping departments at Nationals Park.

Prior to joining the Nationals in December of 2010, Gambino worked for Lerner Enterprises, where he held positions in property management and construction, and most recently served as Vice President of Tenant Services.

During his 21-year tenure at Lerner, Gambino worked on a variety of projects, including the Corporate Office Park at Tysons II, Flint Hill Office Park, Dulles Town Center Mall, Washington Square, White Flint, the Nuclear Regulatory Commission Building and Nationals Park. Before joining Lerner Enterprises, he worked for DBI Architects and subsequently the real estate firm of Mason Hirst.

Gambino graduated from the University of Maryland, School of Architecture, with a Bachelor of Architecture degree.



JENNIFER MASTIN GIGLIO

SENIOR VICE PRESIDENT, CHIEF COMMUNICATIONS OFFICER

Jennifer Giglio joined the Nationals in July, 2014 as Vice President of Communications. In her role, she oversees baseball communications, crisis and issues management, corporate communications and publicity around major events at Nationals Park.

Prior to joining the Nationals, Giglio served as Senior Vice President of Corporate and Public Affairs for Ogilvy Washington where she counseled an array of corporations, non-profit organizations, governments and associations, including Eli Lilly, Susan G. Komen, Lance Armstrong, Dikembe Mutombo, Mexico and the USO. Her work earned her the prestigious Emerging Leader Award from Washington Women in Public Relations in 2011.

Before Ogilvy, Giglio served as Deputy Press Secretary and Director of Operations for the Rudy Giuliani Presidential Committee, and was a political appointee in the Bush Administration. She also held positions with the Republican National Committee and the Presidential Inaugural Committee.

Giglio earned bachelor's degrees in Communications and Marketing Management from Virginia Tech and a master of arts in Political Management from The George Washington University. Jennifer serves on the Board of Directors for Fort Hunt Little League, where she is responsible for public relations. She resides in Alexandria, Va., with her husband, Brian, son, Carter and daughter, Grace.



Elise Holman serves as Senior Vice President of the Washington Nationals and has been a member of the Nationals' executive team since 2009. She oversees an array of operations including risk management, as well as the creation and implementation of policies and procedures throughout the organization.

Holman ensures the departments' operating requirements are effectively met while also establishing improvement efforts that seek to benefit the entire organization.

Before joining the Nationals, Holman worked for Lerner Enterprises, where she held positions in the finance and construction/development groups. During her 10-year tenure, Holman worked on a variety of projects including land use and new construction for office, retail, residential, and mixed-use properties. Her role in the planning and opening of Nationals Park in 2008 led to her becoming a key member of the Nationals front office team.



GREGORY McCARTHY

SENIOR VICE PRESIDENT, COMMUNITY ENGAGEMENT

Gregory McCarthy serves as the Nationals' Senior Vice President, Community Engagement, working with local civic, business, community, and neighborhood institutions to create lasting and meaningful linkages with the Nationals and the sport of baseball. He also works in tandem with the Mayor's Office, City Council, the United States Congress, and various city, federal and government agencies to ensure that Nationals Park successfully operates and serves the citizens of the Washington metropolitan area.

McCarthy is President of the Board of Trustees of the D.C. Public Library system and former board chair of Destination DC, the official convention and tourism promotion agency for the city.

Prior to joining the Nationals, McCarthy was the Deputy Chief of Staff in the Executive Office of the Mayor, serving as Mayor Anthony Williams' primary adviser on the City Council, U.S. Congress, Office of Management and Budget, and the White House.

McCarthy was appointed to three terms on the city's Historic Preservation Review Board and is a former chairman of the board of directors of DC Action for Children and the National Conservatory for the Dramatic Arts. He also serves on the board of the Capitol Riverfront Business Improvement District, which includes the area in which Nationals Park is located.

A graduate of Georgetown University, McCarthy earned his Bachelor of Science Degree in Foreign Service. An avid runner, he is one of a small number of people to have completed a marathon on all seven continents.



Ryan Bringger begins his fourth season with the Washington Nationals, joining the organization as the Vice President of Ticket Sales and Service. In this role, Bringger oversees the Nationals' ticket sales and renewal strategies including: NATS PLUS Membership, Premium Plan Packages, Group Nights, Theme Events, Flexible Plans and Single-Game ticketing programs.

Prior to joining the Nationals, Bringger was the Senior Director of New Business development with the NHL's Tampa Bay Lightning where he was responsible for growing the season ticket and premium seating bases for the Lightning, Tampa Bay Storm and Amalie Arena.

Bringger attended John Carroll University, where he earned a Bachelor of Arts in Communications and played football, earning Captain's honors during his junior and senior seasons.

Bringger resides in Alexandria, Va., with his wife, Cristy, and their three children: Kendall, Jackson and Mason.



FEAR

VICE PRESIDENT, PUBLIC SAFETY AND SECURITY

Scott Fear joined the Nationals in November 2018 as Vice President of Public Safety and Security. In his role, he is responsible for the safety of guests and staff while at Nationals Park and the security of the stadium and team. After the 2019 Championship season, Fear participated on the USO Tour taking the World Series Trophy (Commissioners Trophy) to our military abroad. "A very humbling experience to witness the joy in the eyes of our service men and woman protecting our freedom."

Prior to joining the Nationals, he had a career in law enforcement that began in 1990 as a federal law enforcement officer with the United States Park Police. As Assistant Chief, he was responsible for all law enforcement operations for the agency including Presidential, Foreign Dignitary, and Cabinet level protection in designated areas of Washington DC and the USPP New York and San Francisco Field Offices. He played a vital role in protecting the nation's monuments and memorials and the millions of visitors who frequented them and who attended the myriad of events that occur on the National Mall, such as the annual Independence Day Celebration on July Fourth and the Presidential Inaugural Events.

Fear earned a bachelor's degree in Criminal Justice from Shippensburg University. He is also a graduate of the Federal Bureau of Investigations (FBI), 41st Session of the National Executive Institute, the FBI National Academy (FBINA) 230th Session, and the 75th Session of the FBI Law Enforcement Executive Development Seminars (LEEDS).



Alexa Herndon is set to begin her eighth season as Vice President, Human Resources. She is responsible for leading the organization's human resources strategy, including talent acquisition, compensation, benefits, talent management, and employee relations.

Prior to joining the Nationals, Herndon held human resources roles of increasing responsibility with Thermo Fisher Scientific in Pittsburgh, Pa., and San Jose, Calif.

She started her career in baseball as an HR Generalist with the Pittsburgh Pirates from 2005-07.

Herndon received her J.D. and MBA from Duquesne University in Pittsburgh, Pa., and her B.S. in Business Administration from West Virginia University.

Born in Wheeling, W.Va., Herndon now resides in Northern Virginia with her husband, Steve Jeran, and their two children.



David Lundin is entering his 14th season with the Nationals. He is responsible for leading scoreboard production, audiovisual production for non-game day events, broadcasting and Curly W Productions, the Nationals in-house video production team.

Prior to joining the Nationals, Lundin was the Video Production & Entertainment Manager for the Aberdeen IronBirds, the single-A short season affiliate of the Baltimore Orioles, which is owned by Ripken Baseball. He also worked with the Baltimore Ravens.

Lundin graduated from Towson University in 1999 earning a Bachelor of Science with a double major in Psychology and Jazz Performance. He returned to Towson University in 2002 and obtained another Bachelor of Science in Electronic Media & Film in 2003.

Originally from Baltimore, Md., Lundin now lives in Alexandria, Va. with his wife, Diane and son, Peter.



Jonathan H. Stahl is entering his first season as the Vice President of Experience and Hospitality after spending the previous three season as the Vice President of Ballpark Operations and Guest Experience (2016-19). In his current roles, Stahl oversees the Nationals' guest experience department, food service, parking & transportation, cleaning, and event execution.

Joining the Nationals just before the opening of Nationals Park in 2008, Stahl has been instrumental in developing the team's customer service initiatives. He also oversees the Nationals Park food & beverage program, where he helped create many of Nationals Park's original food concepts, including Enzo's Pizza and Chesapeake Crab Cake Co., and introduced local craft beer and locally-sourced meats and vegetables to the ballpark.

Prior to working for the Nationals, Stahl worked for Kimpton Hotels and Renaissance Hotels in various front office positions.

A native of Fairfax, Va., Stahl earned his Bachelor's degree in Hospitality from Syracuse University. He currently resides in Washington, D.C.





MARTINEZ DAVE

MANAGER

BORN / 2020 OPENING DAY AGE 9/26/64 New York, NY / 55

> RESIDES Nashville, TN

NATIONALS TENURE THIRD SEASON PRO BASEBALL

TENURE 32ND SEASON

RESUME

Dave Martinez is entering his third season as the manager of the Washington Nationals after being named the seventh field manager in team history on Oct. 30, 2017...Through a steady, unwavering approach, consistent strategy and never-ending positivity and support for the players, Martinez led the Washington Nationals on an improbable run to the 2019 World Series Championship...He navigated a 19-31 (.380) start to become the second team in Major League history to win a World Series after being 12 games under .500 at any point during a season, joining the 1914 Boston Braves...From May 24 through the end of the 2019 season, Martinez led the Nationals to a 74-38 (.661) record, tied for the second-best record in Major League Baseball from that point through the end of the season...En route to Washington's first World Series championship since 1924, Martinez led Washington to become the first team in Major League history to record five comeback wins when facing elimination in a single Postseason...From Game 4 of the National League Division Series against Los Angeles through Game 2 of the World Series against Houston, the Nationals won eight straight games...The eight-game winning streak matched the longest winning streak by any Club in a single Postseason, joining the 2014 Kansas City Royals, the 2005 Chicago White Sox and 2004 Boston Red Sox...The 2020 season marks Martinez's 32nd season in professional baseball, including 10 years (2008-17) as a Major League bench coach...From 2015-17, he served as the bench coach for the Chicago Cubs where he played an integral role in three Postseason appearances, two National League Central Division titles and the Cubs' 2016 World Series Championship...Prior to joining the Cubs, Martinez spent seven seasons (2008-14) as the bench coach for the Tampa Bay Rays... Martinez joined the Rays in 2008 after serving as a Spring Training instructor for them in 2006 and 2007...Then-manager Joe Maddon offered Martinez the role of bench coach and Martinez went on to serve as Maddon's right-hand man for the next 10 seasons.

		COACHING HIS	TORY			
YEAR	CLUB	LEAGUE	W	L	PCT	FINISH
2008	Tampa Bay*	Bench Coach	97	65	.565	1st
2009	Tampa Bay	Bench Coach	84	78	.529	3rd
2010	Tampa Bay**	Bench Coach	96	66	.596	1st
2011	Tampa Bay***	Bench Coach	91	71	.564	2nd
2012	Tampa Bay	Bench Coach	90	72	.586	3rd
2013	Tampa Bay****	Bench Coach	92	71	.564	2nd
2014	Tampa Bay	Bench Coach	77	85	.475	4th
2015	Chicago (NL)^	Bench Coach	97	65	.599	3rd
2016	Chicago (NL)^^	Bench Coach	103	58	.640	1st
2017	Chicago (NL)^^^	Bench Coach	92	70	.568	1st
2018	Washington	Manager	82	80	.506	2nd
2019	Washington#	Manager	93	69	.574	2nd
MANA	GERIAL RECORD	-	175	149	.540	
CUVCE	IING DECODO		010	701	567	

- * Won the American League East Division title, lost to the Philadelphia Phillies (1-4) in the World Series
- ** Won the American League East Division title, lost to the Texas Rangers (2-3) in the American League Division Series
- *** Won the American League Wild Card, lost to the Texas Rangers (1-3) in the American League Division Series
- **** Won the American League Wild Card, lost to the Boston Red Sox (1-3) in the American League Division Series

 Non the National League Wild Card, lost to the New York Mets (0-4) in
- the National League Championship Series
- ^^ Won the National League Central Division, beat the Cleveland Indians (4-3) in the World Series
- ^^^ Won the National League Central Division, lost to the Los Angeles Dodgers (1-4) in the National League Championship Series
- # Won the National League Wild Card, beat the Houston Astros (4-3) in the World Series

PLAYING CAREER =

A veteran of 16 Major League seasons, Martinez broke into the big leagues with the Chicago Cubs in 1986 at the age of 21...During the 1986 season, he

AWARDS AND HONORS

2019..... World Series Champion (WSH) 2016..... World Series Champion (CHI)

was the 10th-youngest player in Major League Baseball...He made his debut on June 15, 1986 vs. St. Louis and recorded his first hit on June 23 at Philadelphia, a ninth-inning single off Shane Rawley...Martinez played in 1,918 games while amassing 1,599 hits for nine clubs across his 16-year career...Following two-plus seasons with the Cubs (1986-88), Martinez was acquired by the Montreal Expos, where he played from 1988-91...He spent the 1992 season with the Cincinnati Reds before stints with the San Francisco Giants (1993-94) and Chicago White Sox (1995-97)...He was a key member of the 1993 Giants club that won 103 games, but missed out on the Postseason...Following the 1997 season, he signed with the expansion Tampa Bay Devil Rays and in 1998, he recorded the first hit in Devil Rays history, a single off Justin Thompson (DET)...Martinez returned to the Cubs in 2000, while also spending time with the Texas Rangers and Toronto Blue Jays during the 2000 season...He capped his career with the Atlanta Braves, spending the 2001 season with the eventual National League East Division champions.

PERSONAL =

Born in Brooklyn, N.Y., David "Davey" Martinez moved to Florida as a youth and attended Lake Howell High School in Winter Park, Fla....He attended Valencia Community College in Orlando, Fla. before being selected by the Chicago Cubs in the 1983 MLB January Draft-Secondary Phase...Is an avid outdoorsman and bike rider...Has four children: Josh, Jagger, Dalton, and Angelica and two granddaughters, Everly Ann and Amora Grace.

MARTINEZ CAREER RECORD

YEAR	CLUB	AVG	G	AB	R	Н	TB	2B	3B	HR	RBI	SH	SF	HP	BB	SO	SB	CS	OBP	SLG	E
1983	Quad Cities	.244	44	119	17	29	39	6	2	0	10	0	2	1	26	30	10	8	.378	.328	1
	Geneva	.261	64	241	35	63	97	15	2	5	33	1	2	0	40	52	16	6	.364	.402	8
1984	Quad Cities	.220	12	41	6	9	15	2	2	0	5	0	0	1	9	13	3	4	.373	.366	1
1985	Winston-Salem	.342	115	386	52	132	169	14	4	5	54	1	2	3	62	35	38	14	.435	.438	7
1986	lowa	.289	83	318	52	92	128	11	5	5	32	4	3	1	36	34	42	5	.360	.403	2
	Chicago (NL)	.139	53	108	13	15	21	1	1	1	7	0	1	1	6	22	4	2	.190	.194	1
1987	Chicago (NL)	.292	142	459	70	134	192	18	8	8	36	- 1	1	2	57	96	16	8	.372	.418	6
1988	Chicago (NL)	.254	75	256	27	65	89	10	1	4	34	0	4	2	21	46	7	3	.311	.348	5
	Montreal	.257	63	191	24	49	68	3	5	2	12	2	1	0	17	48	16	6	.316	.356	1
1989	Montreal	.274	126	361	41	99	138	16	7	3	27	7	1	0	27	57	23	4	.324	.382	7
1990	Montreal	.279	118	391	60	109	165	13	5	11	39	3	2	1	24	48	13	11	.321	.422	6
1991	Montreal	.295	124	396	47	117	166	18	5	7	42	5	3	3	20	54	16	7	.332	.419	4
1992	Cincinnati	.254	135	393	47	100	139	20	5	3	31	6	4	0	42	54	12	8	.323	.354	6
1993	San Francisco	.241	91	241	28	58	87	12	1	5	27	0	0	0	27	39	6	3	.317	.361	1
	Phoenix	.467	3	15	4	7	7	0	0	0	2	0	0	0	1	1	1	0	.500	.467	3
1994	San Francisco	.247	97	235	23	58	85	9	3	4	27	2	0	2	21	22	3	4	.314	.362	3
1995	Chicago (AL)	.307	118	303	49	93	132	16	4	5	37	9	4	1	32	41	8	2	.371	.436	3
1996	Chicago (AL)	.318	146	440	85	140	206	20	8	10	53	2	1	3	52	52	15	7	.393	.468	6
1997	Chicago (AL)	.286	145	504	78	144	208	16	6	12	55	5	6	3	55	69	12	6	.356	.413	7
1998	Tampa Bay	.256	90	309	31	79	99	11	0	3	20	0	1	2	35	52	8	7	.334	.320	1
1999	Tampa Bay	.284	143	514	79	146	199	25	5	6	66	10	5	5	60	76	13	6	.361	.387	8
2000	Tampa Bay	.260	29	104	12	27	38	4	2	1	12	1	2	0	10	17	1	4	.319	.365	0
	Chicago (NL)	.185	18	54	5	10	13	1	1	0	1	0	0	0	2	8	1	0	.214	.241	1
	Texas	.269	38	119	14	32	44	4	1	2	12	0	0	1	14	20	2	1	.351	.370	0
	Toronto	.311	47	180	29	56	74	10	1	2	22	0	1	1	24	28	4	2	.393	.411	2
2001	Atlanta	.287	120	237	33	68	91	11	3	2	20	0	0	1_	21	44	3	3	.347	.384	0
MLB TO		.276	1918	5795		1599	2254	238	72	91	580	53	37	28	567	893	183	94	.341	.389	68
MINOR	S TOTALS	.296	321	1120	166	332	455	48	15	15	136	6	9	6	174	165	110	37	.391	.406	19
0004																					


2001 POSTSESASON

2001	. 001020110011																				
RD.	CLUB, OPP.	AVG	G	AB	R	Н	TB	2B	3B	HR	RBI	SH	SF	HP	BB	SO	SB	CS	OBP	SLG	E
NLDS	ATL vs. HOU	.000	1	1	0	0	0	0	0	0	0	0	0	0	0	0	0	0	.000	.000	0
NLCS	ATL vs. ARI	.200	4	5	0	1	1	0	0	0	0	0	0	0	0	1	0	0	.200	.200	0
TOTAL	,	167	5	6	n	1	1	n	n	n	n	n	n	n	n	1	n	n	167	167	



					FRANCH	IISE HISTORY						
YEARS	W	L	T	PCT	GAMES	MANAGER	YEARS	W	L	T	PCT	GAMES
1969-75	499	627	1	.443	1127	Felipe Alou	1992-01	691	717	1	.490	1409
1976	43	85	0	.336	128	Jeff Torborg	2001	47	62	0	.431	109
1976	12	22	0	.353	34	Frank Robinson	2002-06	385	425	0	.475	810
1977-81	380	347	0	.523	727	Manny Acta	2007-09	158	252	0	.385	410
1981-82, 1984	116	103	0	.530	219	Jim Riggleman	2009-11	140	172	0	.449	312
1983-84	146	147	1	.497	294	Davey Johnson	2011-13	224	183	0	.550	407
1985-91	520	499	1	.510	1020	Matt Williams	2014-15	179	145	0	.552	324
1991-92	68	81	0	.456	149	Dusty Baker	2016-17	192	132	0	.593	324
						Dave Martinez	2018-	175	149	0	.540	324
			W	ASHING	TON NATION	ALS HISTORY (2005-p	ires.)					
YEARS	W	L	T	PCT	GAMES							
2005-06	152	172	0	.469	324							
2007-09	158	252	0	.385	410							
2009-11	140	172	0	.449	312							
2011-13	224	183	0	.550	407							
2014-15	179	145	0	.552	324							
2016-17	192	132	0	.593	324							
2018-	175	149	0	.540	324							
	1969-75 1976 1977-81 1977-81 1981-82, 1984 1983-84 1985-91 1991-92 YEARS 2005-06 2007-09 2009-11 2011-13 2014-15 2016-17	1969-75 499 1976 43 1976 12 1977-81 380 1981-82, 1984 116 1983-84 146 1985-91 520 1991-92 68 YEARS W 2005-06 152 2007-09 158 2009-11 140 2011-13 224 2014-15 179 2016-17 192	1969-75	1969-75	1969-75	YEARS	1969-75	VEARS	VEARS	VEARS	VEARS	VEARS





BENCH COACH

NATIONALS **TENURE**

THIRD SEASON. FIRST AS BENCH COACH

PRO BASEBALL **TENURE**

RESUME =

Bogar moves into the dugout in 2020 to serve as Dave Martinez's bench coach... He spent the previous two seasons as Washington's first base coach...2020 will mark Bogar's 11th season as a Major League coach...Under Bogar's guidance at first base, the Nationals led the National League with 116 stolen bases in 2019...In 2018, the club ranked second in the National League in stolen bases (119) and stolen base percentage (78.3%)...He also serves as Washington's infield instructor...Bogar came to the Nationals after spending two seasons (2016-17) as the Seattle Mariners' bench coach... A veteran Major League coach, Minor League manager, and one-time interim manager for the Texas Rangers (2014), Bogar last manned the first base coaches box for the Boston Red Sox in 2009...Bogar spent the 2015 season as a Special Assistant to the General Manager with the Los Angeles Angels...He served as the bench coach for the Rangers in 2014, and eventually manager...In 2013, he managed Los Angeles Angels' Double-A Arkansas to a 73-66 record and a second-half Northern Division championship...Bogar spent four seasons on the Major League coaching staff with the Red Sox (2009-12), as first base coach (2009), third base coach (2010-11). and bench coach (2012)...Bogar filled the role of quality assurance coach for the Tampa Bay Rays in 2008, working alongside Dave Martinez, after four seasons

		MANAGERIAL REC	ORD			
YEAR	CLUB	LEAGUE	W	L	PCT	FINISH
2004	Greenville	Appalachian League	41	26	.612	1st
2005	Lexington	South Atlantic League	81	58	.583	1st
2006	Akron	Eastern League	87	55	.613	1st
2007	Akron	Eastern League	80	61	.567	3rd
2013	Arkansas	Texas League	73	66	.525	3rd
2014	Texas	American League	14	8	.636	5th
MINOF	RS TOTALS		362	266	.576	
MLB T	OTALS		14	8	.636	

AWARDS AND HONORS

2019	World	Series	Champion	(WSH

Texas League Northern Division Championship (second half)

Eastern League Manager of the Year Appalachian League Championship

2004..... Appalachian League Manager of the Year

managing in the Minor Leagues – where he took teams to championship series four times, including winning the Appalachian League title in 2004.

PLAYING CARFFR =

Bogar played parts of nine Major League seasons, appearing in 701 games for the New York Mets (1993-96), Houston Astros (1997-2000) and the Los Angeles Dodgers (2001)...He was a part of three consecutive National League Central titles with the Astros...Primarily a shortstop during his nine-year Major League playing career, Bogar appeared at shortstop, third base, first base, second base, left field, and even pitched twice...He was selected by the New York Mets in the eighth round of the 1987 Draft and went on to hit .228 with 69 doubles, nine triples, 24 homers, 161 RBI, 143 walks and 180 runs scored in his career.

PERSONAL =

Timothy Paul Bogar is a native of Indianapolis, Ind. and graduated from Buffalo Grove (IL) High School...He attended Eastern Illinois University where he was named Mid-Continent Conference MVP in 1987...Bogar resides in Trophy Club, Tex. with his wife, Wendy, and their four children: sons T.J. and Ty, and daughters Aralee Anne and Jesse Lynn.




BOGAR CAREER RECORD

YEAR	CLUB	AVG	G	AB	R	Н	TB	2B	3B	HR	RBI	SH	SF	HP	ВВ	SO	SB	CS	OBP	SLG	E
1987	Little Falls	.234	58	205	31	48	57	9	0	0	23	0	2	3	18	39	2	2	.303	.278	24
1988	St. Lucie	.275	76	236	34	65	80	7	1	2	30	4	1	2	34	57	9	7	.370	.339	19
	Columbia	.282	45	142	19	40	57	4	2	3	21	1	2	3	22	29	5	3	.385	.401	8
1989	Jackson	.266	112	406	44	108	143	13	5	4	45	3	5	7	41	57	8	3	.340	.352	29
1990	Tidewater	.162	33	117	10	19	21	2	0	0	4	4	0	1	8	22	1	1	.222	.179	10
1991	Tidewater	.257	65	218	23	56	70	11	0	1	23	4	2	1	20	35	1	0	.320	.321	11
	Williamsport	.251	63	243	33	61	83	12	2	2	25	2	4	2	20	44	13	8	.309	.342	8
1992	Tidewater	.279	129	481	54	134	183	32	1	5	38	5	0	3	14	65	7	7	.303	.380	15
1993	New York (NL)	.244	78	205	19	50	72	13	0	3	25	1	1	3	14	29	0	1	.300	.351	9
1994	New York (NL)	.154	50	52	5	8	14	0	0	2	5	2	1	0	4	11	1	0	.211	.269	1
	Norfolk	.105	5	19	0	2	2	0	0	0	1	0	0	0	1	4	0	0	.150	.105	0
1995	New York (NL)	.290	78	145	17	42	52	7	0	1	21	2	1	0	9	25	1	0	.329	.359	6
1996	New York (NL)	.213	91	89	17	19	23	4	0	0	6	3	2	2	8	20	1	3	.287	.258	1
1997	Houston	.249	97	241	30	60	94	14	4	4	30	3	4	3	24	42	4	1	.320	.390	6
1998	Houston	.154	79	156	12	24	33	4	1	1	8	1	1	2	9	36	2	1	.208	.212	3
1999	Houston	.239	106	309	44	74	106	16	2	4	31	0	3	4	38	52	3	5	.328	.343	9
2000	Houston	.207	110	304	32	63	97	9	2	7	33	5	4	3	35	56	1	1	.292	.319	12
2001	Los Angeles (NL)	.333	12	15	4	5	13	2	0	2	2	0	0	0	2	1	0	0	.412	.867	0
	Las Vegas	.250	16	52	8	13	18	5	0	0	4	0	0	0	3	11	0	1	.291	.346	3
2002	Colorado Springs	.163	13	43	2	7	8	1	0	0	1	0	0	0	1	6	0	2	.182	.186	2
MINOR	S TOTALS	.256	615	2162	258	553	722	96	11	17	215	23	16	22	182	369	46	34	.318	.334	129
MLB T	DTALS	.228	701	1516	180	345	504	69	9	24	161	17	17	17	143	272	13	12	.298	.332	47

1999 POSTSESASON

RD.	CLUB, OPP.	AVG	G	AB	R	Н	TB	2B	3B	HR	RBI	SH	SF	HP	BB	SO	SB	CS	OBP	SLG	E
NLDS	HOU vs. ATL	.750	2	4	0	3	4	1	0	0	1	0	0	0	1	0	0	0	.800	1.000	0
TOTALS	3	750	2	4	0	3	Δ	1	0	0	1	0	0	0	1	0	0	0	800	1 000	0



29TH SEASON

RESUME =

Henley enters his 26th season with the Nationals/Expos organization, 18th as a coach and seventh on the Major League staff...2020, however, will mark his first season as Washington's first base coach...Henley joined the MLB staff as third base coach for the 2014 season...In 2018, he added additional responsibilities as Washington's outfield instructor...Henley served the Nationals organization as Minor League field coordinator from 2010 to 2013...He spent 2006 through 2009 as catching coordinator, as well as manager of the Rookie-level Gulf Coast League Nationals, and guided the GCL Nationals to a league championship in 2009, posting a 36-19 mark before going a perfect 3-0 in the playoffs...Henley held previous managerial posts in the Nationals' system as well, including stints with Single-A Potomac (2005), Single-A Savannah (2004) and the GCL Expos (2003).

		MANAGERIAL RECORD				
YEAR	CLUB	LEAGUE	W	L	PCT	FINISH
2003	GCL Expos	Rookie-level Gulf Coast League	25	33	.431	4
2004	Savannah	Single-A South Atlantic League	58	80	.420	7
2005	Potomac	Single-A Carolina League	63	77	.450	4/3
2006	GCL Nationals	Rookie-level Gulf Coast League	23	31	.426	4
2007	GCL Nationals	Rookie-level Gulf Coast League	23	31	.426	4
2008	GCL Nationals	Rookie-level Gulf Coast League	33	22	.600	1
2009	GCL Nationals	Rookie-level Gulf Coast League	36	19	.655	2
MINO	RS TOTALS		261	293	.471	

Mobile, AL

AWARDS AND HONORS

2019..... World Series Champion (WSH)

PLAYING CAREER =

Selected by the Montreal Expos in the 26th round of the 1991 First-Year Player Draft, Henley appeared in 41 games for the Expos in 1998, hitting .304 with three home runs and 18 RBI...He made his MLB debut on July 19, 1998 in Montreal against the Pittsburgh Pirates and made the first start of his MLB career the next night, July 20 vs. Philadelphia and singled to center field off Curt Schilling in his first career at-bat...Taxed Pedro Astacio for his first career big league home run on Aug. 12 at Coors Field...Once considered a significant Major League catching talent, Henley was unfortunately hit particularly hard by injuries (shoulder, elbow), which led to the end of his playing career.

PERSONAL =


Robert "Bobby" Clifton Henley...Attended Okaloosa-Walton (FL) Junior College...Graduated from Mobile County (AL) High in 1991...Resides in Grand Bay, Ala., with his wife, Catina and two children: Anna and Joe.

HENLEY CAREER RECORD

YEAR	CLUB	AVG	G	AB	R	Н	TB	2B	3B	HR	RBI	SH	SF	HP	BB	SO	SB	CS	OBP	SLG	E
1993	Jamestown	.257	60	206	25	53	92	10	4	7	29	1	1	1	20	60	0	1	.325	.447	4
1994	Burlington	.301	98	346	72	104	186	20	1	20	67	1	3	10	49	91	1	2	.400	.538	11
1995	Albany	.281	102	335	45	94	125	20	1	3	46	1	2	11	83	57	1	2	.436	.373	14
1996	Harrisburg	.228	103	289	33	66	89	12	1	3	27	9	2	3	70	78	1	2	.382	.308	9
1997	Harrisburg	.304	79	280	41	85	140	19	0	12	49	0	4	5	32	40	5	1	.380	.500	3
1998	Jupiter	.340	13	50	10	17	26	3	0	2	14	0	1	2	5	5	1	1	.414	.520	1
	0ttawa	.246	37	126	13	31	51	6	1	4	20	1	2	1	12	34	1	1	.312	.405	2
	Montreal	.304	41	115	16	35	54	8	1	3	18	2	1	3	11	26	3	0	.377	.470	1
1999	GCL Expos	.250	2	4	0	1	1	0	0	0	1	0	1	0	1	1	0	0	.333	.250	1
2002	Hickory	.000	1	3	0	0	0	0	0	0	0	0	0	0	1	1	0	0	.250	.000	0
MINOR	S TOTALS	.275	495	1639	239	451	710	90	8	51	253	13	16	33	273	367	10	10	.386	.433	45
MLB TO	OTALS	.304	41	115	16	35	54	8	1	3	18	2	1	3	11	26	3	0	.377	.470	1







CHIP HALE

BORN / 2020 OPENING DAY AGE

12/2/64 San Jose, CA / 55

RESIDESTucson, AZ

15

THIRD BASE COACH

NATIONALS TENURE

THIRD SEASON, FIRST AS THIRD BASE COACH

PRO BASEBALL TENURE

34TH SEASON

RESUME =

Chip Hale moves to the role of third base coach in 2020 after spending the previous two seasons as Dave Martinez's bench coach...He came to Washington after spending the 2017 season as third base coach of the Oakland Athletics... Hale brings managerial experience, as he led the Arizona Diamondbacks for two seasons (2015-16), compiling a 148-176 (.457) record as a manager... From 2012-14. Hale served as bench coach on Bob Melvin's Oakland A's staff. and, prior to that, he spent two seasons (2010-11) as the New York Mets' third base coach...From 2007-09, Hale played a prominent role as third base coach and infield instructor for the Arizona Diamondbacks, including the club's 2007 National League West Division championship run...Prior to his Major League coaching roles, Hale spent six seasons as a manager in Arizona's Minor League system...He capped off his Minor League managing career by leading the Triple-A Tucson Sidewinders to the 2006 Pacific Coast League title and the Triple-A National Championship with a franchise-best 91-53 record...His 233 wins and .540 winning percentage as Tucson's manager from 2004-06 stand as all-time franchise records...He led Double-A El Paso to the 2002 Texas League championship and he skippered the Rookie-League Missoula Osprey to the Pioneer League's Northern Division second-half championship in 2001...Following the 2001 season, he was named Baseball America's Rookie-Level Manager of the Year.

		MANAGERIAL REC	ORD			
YEAR	CLUB	LEAGUE	W	L	PCT	FINISH
2000	Missoula	Pioneer League	44	32	.579	2nd
2001	Missoula	Pioneer League	52	24	.684	2nd
2002	El Paso	Texas League	76	62	.551	2nd
2004	Tucson	Pacific Coast League	74	70	.514	7th
2005	Tucson	Pacific Coast League	68	76	.472	T11th
2006	Tucson	Pacific Coast League	91	53	.632	1st
2015	Arizona	National League	79	83	.488	3rd
2016	Arizona	National League	69	93	.426	4th
MINOR	RS TOTALS		405	317	.561	
MLB T	OTALS		148	176	.457	

AWARDS AND HONORS

2019...... World Series Champion (WSH)
2006...... Pacific Coast League Manager of the Year

2006..... Pacific Coast League Champion

2006..... Triple-A National Champion

2002..... Texas League Champion

2001..... Rookie Level Manager of the Year (Baseball America)

2001..... Pioneer League Northern Division Champion

PLAYING CAREER =

Hale played parts of seven Major League seasons for Minnesota (1989-96) and the Los Angeles Dodgers (1997)...He hit .277 with 27 doubles, one triple, seven homers, 78 RBI, 58 walks and 62 runs scored in 333 games...He appeared at second base (64 G), third base (59 G), first base (17 G), right field (4 G) and shortstop (1 G)...Hale was originally selected by Minnesota in the 17th round of the 1987 Draft.

PERSONAL =

Walter William (Chip) Hale III was born in San Jose, Calif. and graduated from Campolindo (CA) High School...He attended the University of Arizona where he started every game of his collegiate career, setting a record that would not be broken until 2001...Hale established school career marks for most hits and walks, and batted .345 for the 1986 Wildcat team that won the College World Series...He was co-captain of that squad...Hale and his wife, Judith, have three children: Jack, Edward and Sabrina.





YEAR	CLUB	AVG	G	AB	R	Н	TB	2B	3B	HR	RBI	SH	SF	HP	BB	SO	SB	CS	OBP	SLG	Ε
1987	Kenosha	.345	87	339	65	117	164	12	7	7	65	0	7	4	33	26	3	3	.402	.484	10
1988	Orlando	.261	133	482	62	126	181	20	1	11	65	5	3	3	64	31	8	3	.350	.376	23
1989	Minnesota	.209	28	67	6	14	17	3	0	0	4	1	2	0	- 1	6	0	0	.214	.254	1
	Portland	.273	108	411	49	112	152	16	9	2	34	5	2	1	35	55	3	2	.330	.370	10
1990	Minnesota	.000	1	2	0	0	0	0	0	0	2	0	2	0	0	1	0	0	.000	.000	0
	Portland	.280	130	479	71	134	171	24	2	3	40	7	7	1	68	57	6	6	.366	.357	13
1991	Portland	.241	110	352	45	85	110	16	3	1	37	5	5	0	47	22	3	3	.327	.313	10
1992	Portland	.285	132	474	77	135	179	25	8	1	53	4	6	0	73	45	3	3	.376	.378	9
1993	Minnesota	.333	69	186	25	62	79	6	1	3	27	2	1	6	18	17	2	1	.408	.425	4
	Portland	.280	55	211	37	59	83	15	3	1	24	3	1	0	21	13	2	1	.343	.393	11
1994	Minnesota	.263	67	118	13	31	43	9	0	1	11	1	2	1	16	14	0	2	.350	.364	3
1995	Minnesota	.262	69	103	10	27	37	4	0	2	18	0	0	0	11	20	0	0	.333	.359	0
	Salt Lake	.286	16	49	5	14	18	4	0	0	2	0	0	0	7	5	0	1	.375	.367	0
1996	Minnesota	.276	85	87	8	24	32	5	0	1	16	0	1	0	10	6	0	0	.347	.368	0
1997	Los Angeles (NL)	.083	14	12	0	1	1	0	0	0	0	0	0	0	2	4	0	0	.214	.083	0
	Albuquerque	.267	88	247	43	66	88	16	0	2	30	4	2	2	58	26	3	3	.408	.356	3
1998	Memphis	.268	132	411	60	110	155	21	0	8	66	4	3	0	62	37	1	3	.361	.377	7
MINOR	S TOTALS	.277	991	3455	514	958	1301	169	33	36	416	37	36	11	468	317	32	28	.362	.377	96
MLB TO	OTALS	.277	333	575	62	159	209	27	1	7	78	4	8	7	58	68	2	3	.346	.363	8





KEVIN LONG

BORN / 2020 OPENING DAY AGE 12/30/66 Van Nuys, CA / 53

RESIDES

Scottsdale, AZ

HITTING COACH

NATIONALS TENURE THIRD SEASON

PRO BASEBALL **TENURE** 31ST SEASON

RESUME =

Long embarks on his third season as the hitting coach with Washington after a 2019 campaign that saw the Nationals lead the National League in on-base percentage (.342) for the second consecutive season...Washington also ranked second in runs scored (873), batting average (.265) and OPS (.796)...In 2018, Washington's offense ranked in the top five in the National League in on-base percentage (1st, .335), runs scored (3rd, 771), OPS (3rd, .753), slugging percentage (4th, .419) and batting average (T4th, .254) in 2018...He joined the Nationals in 2018 after three seasons (2015-17) in the same role with the New York Mets and eight seasons (2007-14) in that role with the New York Yankees... Under Long's tutelage, the Mets hit a franchise-record 218 home runs in 2016... The Yankees led the Major Leagues in runs scored in three of his seven seasons with the club, and over the totality of his eight seasons, New York led the Major

		MANAGERIAL RI	ECORD			
YEAR	CLUB	LEAGUE	W	L	PCT	FINISH
1998	Wilmington	Carolina League	86	54	.614	1st
1999	Spokane	Northwest League	44	32	.579	1st
MINOR	RS TOTALS		216	130	.602	

AWARDS AND HONORS

2019 World Series Champion (WSH)
2009 World Series Champion (NYY)
1000 Northwest League on Manager of the Ven

Leagues in home runs (1,584), RBI (6,206), and ranked second in runs scored (6,485)...From 2004-06, Long served as the Yankees' hitting coach at Triple-A Columbus, and in the same role for Triple-A Omaha (2002-03), and Double-A Wichita (2000-01)...Long began his coaching career in 1998 as the manager of the Carolina League Wilmington Blue Rocks...In 1999, he was named Northwest League co-Manager of the Year after leading the

PLAYING CAREER =

Spokane Indians to the Northwest League title.

Long was selected by the Kansas City Royals in the 31st round of the 1989 Draft...He played eight seasons in the Royals' Minor League system, hitting .273 with 137 doubles, 21 triples, 14 home runs, 241 RBI, 288 walks and 361 runs scored in 671 games.

PERSONAL :

Kevin Richard Long is a native of Van Nuys, Calif., but graduated from Thunderbird High School in Phoenix, Ariz....He attended the University of Arizona where he was a second-team All-American and a first-team Pac-10 selection in 1989...Long and his wife, Marcey have one daughter, Britney, and two sons Tracy and Jaron...Long is a published author, writing Cage Rat a guide to hitting that was published in 2011.

LONG CAREER RECORD

YEAR	CLUB	AVG	G	AB	R	Н	TB	2B	3B	HR	RBI	SH	SF	HP	BB	SO	SB	CS	OBP	SLG	E
1989	Eugene	.312	69	260	54	81	111	19	1	3	45	1	6	1	36	40	15	3	.389	.427	5
1990	Baseball City	.282	85	308	53	87	120	17	5	2	33	7	2	0	32	28	22	6	.348	.390	5
1991	Memphis	.275	106	407	60	112	143	18	2	3	35	6	3	2	45	63	27	10	.348	.351	5
1992	Omaha	.228	88	312	28	71	96	16	3	1	29	2	3	0	29	41	9	5	.291	.308	4
1993	Omaha	.255	17	51	7	13	15	2	0	0	4	1	1	0	2	13	3	0	.278	.294	0
	Memphis	.272	79	301	47	82	111	14	6	1	20	2	2	5	37	56	7	11	.359	.369	3
1994	Memphis	.208	10	24	5	5	8	3	0	0	1	0	0	0	5	2	2	0	.345	.333	1
1995	Omaha	.250	22	64	7	16	19	3	0	0	0	1	0	0	5	8	1	2	.304	.297	0
	Wichita	.292	67	250	38	73	92	14	1	1	26	0	0	2	41	29	9	6	.396	.368	3
1996	Wichita	.273	128	436	62	119	165	31	3	3	48	3	5	0	56	36	9	14	.352	.378	5
MINOR	S TOTALS	.273	671	2413	361	659	880	137	21	14	241	23	22	10	288	316	104	57	.350	.365	31



AWARDS AND HONORS

2019..... World Series Champion (WSH)

RESUME =

Menhart returns for his second season as Washington's pitching coach after being named to the role on May 1, 2019, replacing Derek Lilliquist... He joined the Major League club after serving as the organization's

Minor League pitching coordinator since 2015...The 2020 season marks his 15th season in the Nationals organization...Prior to serving as pitching coordinator, Menhart spent the 2014 season as the pitching coach at Triple-A Syracuse...He also enjoyed stints as pitching coach at Double-A Harrisburg (2012-13), Single-A Potomac (2009-11), Single-A Hagerstown (2007-08) and Single-A Savannah (2006)...During his tenure, Menhart has influenced the development and has had consistent exposure to nearly every pitcher in Washington's organization...Menhart joined the organization from Western Carolina University where he spent three years (2003-05) as their pitching coach.

PLAYING CAREER =

Menhart was selected in the eighth round of the 1990 First-Year Player Draft out of Western Carolina University...He appeared in 41 games across three Major League seasons with San Diego (1997), Seattle (1996) and Toronto (1995).

PERSONAL =

Paul Gerard Menhart...Graduated from Fitch High School in Groton, Conn. and Western Carolina University...He and his wife of 28 years, Bitsy, have three kids: Alison (25), Jamie (23) and Michael (20).

MENHART CAREER RECORD

YEAR	CLUB	W	L	ERA	G	GS	CG	SHO	SV	IP	Н	R	ER	HR	НВ	BB	SO	SO/9	WP	BK	BAA
1990	Myrtle Beach	3	0	0.59	5	4	1	0	0	30.2	18	5	2	1	0	5	18	5.3	1	0	_
1990	St. Catharines	0	5	4.05	8	8	0	0	0	40.0	34	27	18	2	5	19	38	8.6	6	2	_
1991	Dunedin	10	6	2.66	20	20	3	0	0	128.1	114	42	38	3	3	34	114	8	4	1	_
1992	Knoxville	10	11	3.85	28	28	2	1	0	177.2	181	85	76	14	11	38	104	5.3	12	1	_
1993	Syracuse	9	10	3.64	25	25	4	0	0	151.0	143	74	61	16	7	67	108	6.4	8	1	_
1994									DI	D NOT PIT	CH / Inj	ured									
1995	Toronto	1	4	4.92	21	9	1	0	0	78.2	72	49	43	9	6	47	50	5.7	6	0	.248
	Syracuse	2	4	6.31	10	10	0	0	0	51.1	62	42	36	5	0	25	30	5.3	3	1	_
1996	Seattle	2	2	7.29	11	6	0	0	0	42.0	55	36	34	9	2	25	18	3.9	1	0	.327
	Tacoma	0	3	11.08	6	6	0	0	0	26.0	53	33	32	4	1	16	12	4.2	3	0	_
1997	San Diego	2	3	4.70	9	8	0	0	0	44.0	42	23	23	6	0	13	22	4.5	4	0	.256
	Tacoma	4	7	6.16	15	10	0	0	1	61.1	76	46	42	11	4	34	51	7.5	4	1	_
	Las Vegas	0	7	5.97	11	11	1	0	0	66.1	78	46	44	7	2	21	44	6	2	1	_
1998	Las Vegas	7	6	5.34	49	2	0	0	4	64.0	79	45	38	10	5	39	50	7	3	2	_
1999	Buffalo	2	1	4.85	7	0	0	0	0	13.0	18	7	7	0	1	4	10	6.9	2	0	_
	Edmonton	3	3	6.80	9	9	0	0	0	42.1	58	34	32	10	1	14	21	4.5	0	0	_
	Calgary	2	2	4.89	8	8	0	0	0	38.2	48	26	21	0	0	23	30	7	2	0	_
2000	Colorado Springs	2	1	5.75	14	0	0	0	1	20.1	29	19	13	3	1	12	20	8.9	3	0	_
	Solano (IND)	2	2	3.68	18	0	0	0	3	22.0	18	10	9	0	0	7	18	7.4	2	0	_
2001	Solano (IND)	1	2	7.03	5	5	0	0	0	24.1	33	26	19	3	2	9	22	8.1	2	0	_
MINOF	RS TOTALS	54	66	4.54	215	141	11	1	6	911.0	991	531	460	86	41	351	650	6.4	53	10	_
MLB T	OTALS	5	9	5.47	41	23	1	0	0	164.2	169	108	100	24	8	85	90	4.9	11	0	.272









RESUME =

Blanco returns as the Nationals bullpen coach in 2020...He joined the Nationals staff after serving as the Chicago Cubs' quality assurance coach for three seasons (2015-17) alongside Dave Martinez...The 2020 season will mark his seventh season as a coach, adding a year as an assistant coach/bullpen catcher for the Arizona Diamonthacks in 2014, and his 31st in professional baseball.

AWARDS AND HONO

2019...... World Series Champion (WSH) 2016...... World Series Champion (CHI)


for the Arizona Diamondbacks in 2014, and his 31st in professional baseball...Blanco joined the coaching ranks after a 16-year Major League career.


PLAYING CAREER =

A catcher during his playing career, Blanco appeared with 11 different Major League teams...Originally signed by the Dodgers as a non-drafted free agent in November, 1989, Blanco appeared in the Major Leagues for the Dodgers (1997), Rockies (1999), Brewers (2000-01), Braves (2002-03), Twins (2004), Cubs (2005-08), Padres (2009), Mets (2010), Diamondbacks (2011-12), Blue Jays (2013), and Mariners (2013)...Blanco finished his Major League career with a 40.5 percent caught-stealing percentage (245-for-605), and was 29 games shy of becoming the eighth player from Venezuela to appear in 1,000 MLB games.

PERSONAL =

Henry Blanco is a native of Caracas, Venezuela and attended Antonio Jose de Sucre High School in Venezuela...Blanco is a participant in the Garth Brooks Teammates for Kids Foundation, which helps raise money for Child Life programs in pediatric hospitals, sports and recreational programs in inner cities, and educational opportunities for the underprivileged.





BLANCO CARFFR RECORD

DLAN	OU CAREER REGU	JKU																			
YEAR	CLUB	AVG	G	AB	R	Н	TB	2B	3B	HR	RBI	SH	SF	HP	BB	SO	SB	CS	OBP	SLG	E
1990	Dodgers	.219	60	178	23	39	50	8	0	1	19	0	4	1	26	41	7	2	.316	.281	11
1991	Vero Beach	.143	5	7	0	1	1	0	0	0	0	0	0	0	2	0	0	0	.333	.143	0
	Great Falls	.255	62	216	35	55	79	7	1	5	28	2	3	1	27	39	3	6	.336	.366	8
1992	Bakersfield	.234	124	401	42	94	134	21	2	5	52	10	9	9	51	91	10	6	.328	.334	14
1993	San Antonio	.195	117	374	33	73	124	19	1	10	42	2	1	4	29	80	3	3	.260	.332	16
1994	San Antonio	.230	132	405	36	93	138	23	2	6	38	5	3	2	53	67	6	6	.320	.341	21
1995	Albuquerque	.227	29	97	11	22	34	4	1	2	13	1	2	0	10	23	0	0	.294	.351	2
	San Antonio	.255	88	302	37	77	139	18	4	12	48	0	0	4	29	52	1	1	.328	.460	11
1996	Albuquerque	.167	2	6	1	1	1	0	0	0	0	0	0	0	0	3	0	0	.167	.167	0
	San Antonio	.267	92	307	39	82	113	14	1	5	40	3	5	0	28	38	2	3	.324	.368	13
1997	Los Angeles (NL)	.400	3	5	1	2	5	0	0	1	1	0	0	0	0	1	0	0	.400	1.000	0
	Albuquerque	.313	91	294	38	92	132	20	1	6	47	1	3	1	37	63	7	4	.388	.449	3
1998	Albuquerque	.269	48	134	19	36	59	11	0	4	23	0	2	0	22	27	2	0	.367	.440	4
	San Bernardino	.316	7	19	5	6	13	1	0	2	3	0	0	0	4	6	1	0	.435	.684	0
1999	Colorado	.232	88	263	30	61	97	12	3	6	28	3	2	1	34	38	1	1	.320	.369	5
	Colorado Springs	.333	15	57	8	19	32	4	0	3	12	1	1	0	1	12	0	1	.339	.561	1
2000	Milwaukee	.236	93	284	29	67	112	24	0	7	31	0	4	0	36	60	0	3	.318	.394	5
	Indianapolis	.333	1	3	1	1	2	1	0	0	0	0	0	0	1	0	0	0	.500	.667	0
2001	Milwaukee	.210	104	314	33	66	108	18	3	6	31	5	2	2	34	72	3	1	.290	.344	6
2002	Atlanta	.204	81	221	17	45	74	9	1	6	22	2	5	1	20	51	0	2	.267	.335	3
2003	Atlanta	.199	55	151	11	30	41	8	0	1	13	3	1	1	10	21	0	0	.252	.272	1
2004	Minnesota	.206	114	315	36	65	116	19	1	10	37	11	3	3	21	56	0	3	.260	.368	7
2005	Chicago (NL)	.242	54	161	16	39	63	6	0	6	25	4	2	0	11	24	0	0	.287	.391	1
2006	Chicago (NL)	.266	74	241	23	64	101	15	2	6	37	4	2	0	14	38	0	0	.304	.419	1
2007	Chicago (NL)	.167	22	54	3	9	12	3	0	0	4	1	1	0	2	12	0	0	.193	.222	0
	lowa	.200	3	10	2	2	2	0	0	0	1	0	0	0	0	3	0	0	.200	.200	0
	Peoria	.316	8	19	3	6	10	1	0	1	5	0	1	1	3	3	0	0	.417	.526	0
2008	Chicago (NL)	.292	58	120	15	35	47	3	0	3	12	2	0	0	6	22	0	0	.325	.392	2
2009	San Diego	.235	67	204	21	48	78	12	0	6	16	1	1	0	26	50	0	0	.320	.382	0
2010	New York (NL)	.215	50	130	10	28	39	5	0	2	8	0	3	0	11	26	1	0	.271	.300	1
2011	Arizona	.250	37	100	12	25	54	3	1	8	12	0	0	0	12	21	0	1	.330	.540	1
2012	Arizona	.188	21	64	6	12	18	3	0	1	7	0	0	0	3	18	1	0	.224	.281	2
2013	Toronto	.184	15	38	3	7	10	3	0	0	0	1	0	0	4	10	0	0	.262	.263	0
	Seattle	.125	35	96	8	12	23	2	0	3	14	0	0	1	10	26	0	0	.215	.240	3
	RS TOTALS	.247	884	2829	333	699	1063	152	13	62	371	25	34	23	323	548	42	32	.326	.376	104
MLB T	UTALS	.223	971	2761	274	615	998	145	11	72	298	37	26	9	254	546	6	11	.288	.361	38

2002 POSTSESASON

RD.	CLUB, OPP.	AVG	G	AB	R	Н	TB	2B	3B	HR	RBI	SH	SF	HP	ВВ	SO	SB	CS	OBP	SLG	E
NLDS	ATL vs. SFG	.167	2	6	0	1	1	0	0	0	0	0	0	0	0	2	0	0	.167	.167	0
TOTALS	•	.167	2	6	0	1	1	0	0	0	0	0	0	0	0	2	0	0	.167	.167	0

2004 POSTSESASON

RD.	CLUB, OPP.	AVG	G	AB	R	Н	TB	2B	3B	HR	RBI	SH	SF	HP	BB	SO	SB	CS	OBP	SLG	E
ALDS	MIN vs. NYY	.250	4	8	1	2	5	0	0	1	2	1	1	0	0	2	0	0	.222	.625	0
TOTALS	3	.250	4	8	1	2	5	0	0	1	2	1	1	0	0	2	0	0	.222	.625	0

2011 POSTSESASON

RD.	CLUB, OPP.	AVG	G	AB	R	Н	TB	2B	3B	HR	RBI	SH	SF	HP	BB	SO	SB	CS	OBP	SLG	E
NLDS	ARI vs. MIL	.000	1	1	0	0	0	0	0	0	0	0	0	0	0	0	0	0	.000	.000	0
TOTALS	S	.000	1	1	0	0	0	0	0	0	0	0	0	0	0	0	0	0	.000	.000	0



RESUME =

Roessler returns to the dugout after spending the 2019 season as a player development advisor for the New York Yankees...He was promoted to the role of hitting coach with the New York Mets in 2018 after serving as the assistant hitting coach from 2014-17...Prior to his stint with the New York Mets, he worked as the director of player development for the New York Yankees for 10 seasons (2004-13)...At various points during that stint with the Yankees, he served as their field coordinator and hitting coordinator...In 2006, he took over as the manager of Single-A Charleston from July 12 through the end of the season...Prior to joining the Yankees, he served as the Minor League hitting coordinator for the Houston Astros from 2002-04... In 2000 and 2001, was the Major League hitting coach for the Montreal Expos...In addition, he served as the minor league hitting coordinator for the Expos from 1995-97...He worked in the Chicago White Sox organization from 1988-94...Was the hitting coach for Single-A South Bend in 1994, for Single-A Sarasota in 1993 and 1989 and for Double-A Birmingham from 1990-92...He was a roving hitting instructor in 1988...From 1983-88, he was an assistant baseball coach with Old Dominion (VA) University.

PERSONAL =

Pat Roessler graduated from the University of Arizona in 1983 where he received a B.A. degree in Physical Education and was a member of their 1980 College World Series Championship team...He received his master's degree in sports management from Old Dominion (VA) University in 1987... Is married to wife, Cindi Roessler, Daughter Tori is a lawyer who lives and works in Washington D.C.



CLUBHOUSE STAFF / NATIONALS PARK



Mike Wallace



Matt Rosenthal



Dan Wallin



Ryan Wiebe

MIKE WALLACE — Clubhouse Manage

Mike Wallace begins his 48th season in Major League Baseball, his 19th with the Washington Nationals franchise. An everyday presence, Wallace capped a streak of 3,418 consecutive games worked during the 2015 season. The streak came to a close in Game No. 85 of the Nationals' 2015 season at Baltimore, and a new streak began one day later. Wallace's baseball career includes stops with Montreal (2002-04), Florida (1992-01, was the first equipment manager in Marlins history), Kansas City (1989-91) and Texas (1973-88). Wallace graduated from the University of Texas-Arlington and resides in Sterling, Va.

MATT ROSENTHAL Visiting Clubhouse Manager

Entering his 33rd season in professional baseball, Matt Rosenthal begins his 19th year with the Washington Nationals franchise. He embarked on his career in 1987, working at the Atlanta Braves Instructional League in West Palm Beach, Fla. He then transitioned into working at the Spring Training and Minor League facility for the Montreal Expos, who shared the complex with the Braves. In 1993 he joined the Marlins as a clubhouse assistant for Florida's inaugural season, and was appointed Marlins visiting clubhouse manager in Nov., 1997. Rosenthal is a 1992 graduate of Palm Beach (Fla.) Community College and attended Florida Atlantic University.

DAN WALLIN — Equipment Manager

This season marks Dan Wallin's 16th with the Washington Nationals, and his 28th year in baseball. A member of the Nationals' clubhouse staff during the club's inaugural campaign in 2005, Wallin previously worked with Montreal (2002-03), Florida (2001), Arizona (1999-2000) and Milwaukee (1992-98). He attended Itasca (MN) CC and graduated from the University of Minnesota-Duluth. The Minneapolis native currently resides in Martinsburg, W. Va.



Andrew Melnick



Greg Melnick



Mike Gordon

RT STAFF



Octavio Martinez (8th season)
Field Staff, Coordinator/Interpreter



Ali Modami (9th season)
Batting Practice Pitcher (L)



Brett Austin (1st season)
Bullpen Catcher





FERNANDO ABAD

@fabad58

BORN / 2020 OPENING DAY AGE

12/17/85 La Romana, DOM / 34

MLB SERVICE

6.119

ACQUIRED

Signed as a free agent, Dec. 29, 2019

LHP

BATS LEFT

THROWS LEFT

HEIGHT 6'2"

WEIGHT 235

ABAD CAREER RECORD

ADAD	OAKLLK KLOOP	עו																			
YEAR	CLUB	W	L	ERA	G	GS	CG	SHO	SV	IP	Н	R	ER	HR	HB	BB	SO	SO/9	WP	BK	BAA
2006	DSL Astros	5	2	1.32	15	11	0	0	1	61.1	50	18	9	1	6	7	64	9.4	0	1	.221
2007	Greeneville	6	4	4.14	17	4	0	0	1	50.0	47	29	23	6	2	12	54	9.7	2	3	.246
	Tri-City	0	0	6.00	2	0	0	0	0	3.0	2	2	2	0	0	2	5	15.0	0	0	.182
2008	Lexington	2	7	3.30	45	0	0	0	3	76.1	78	31	28	9	4	13	94	11.1	1	2	.259
2009	Lancaster	4	6	4.14	41	0	0	0	6	82.2	78	42	38	8	5	8	79	8.6	3	0	.252
	Corpus Christi	0	1	3.21	3	3	0	0	0	14.0	12	7	5	1	0	3	13	8.4	1	0	.222
2010	Corpus Christi	4	3	2.50	14	4	0	0	0	39.2	48	16	11	3	0	6	33	7.5	2	1	.306
	Houston	0	1	2.84	22	0	0	0	0	19.0	14	6	6	3	0	5	12	5.7	0	0	.200
	Round Rock	0	0	1.42	5	0	0	0	0	6.1	5	1	1	1	0	2	9	12.8	0	0	.208
2011	Houston	1	4	7.32	29	0	0	0	0	19.2	28	18	16	5	1	9	15	6.9	0	0	.326
	Oklahoma City	2	3	4.80	29	0	0	0	0	30.0	32	16	16	4	0	6	31	9.3	1	0	.271
	GCL Astros*	0	0	0.00	2	0	0	0	0	2.0	1	0	0	0	0	0	2	9.0	0	0	.143
2012	Houston	0	6	5.09	37	6	0	0	0	46.0	57	27	26	6	3	19	38	7.4	4	0	.311
	Oklahoma City*	2	0	3.90	13	3	0	0	2	27.2	33	12	12	3	1	7	28	9.1	0	2	.303
2013	Syracuse	0	0	1.06	17	0	0	0	0	17.0	17	2	2	0	0	2	12	6.4	0	0	.254
	Washington	0	3	3.35	39	0	0	0	0	37.2	42	14	14	3	1	10	32	7.7	0	0	.271
2014	Oakland	2	4	1.57	69	0	0	0	0	57.1	34	11	10	4	4	15	51	8.0	0	0	.175
2015	Oakland	2	2	4.15	62	0	0	0	0	47.2	45	23	22	11	1	19	45	8.5	4	0	.251
2016	Minnesota	1	4	2.65	39	0	0	0	1	34.0	27	11	10	2	0	14	29	7.7	0	1	.220
	Boston	0	2	6.39	18	0	0	0	0	12.2	13	9	9	2	1	8	12	8.5	1	0	.255
2017	Boston	2	1	3.30	48	0	0	0	1	43.2	40	18	16	4	1	14	37	7.6	0	1	.242
2018	Long Island (IND)	1	0	0.48	19	0	0	0	2	18.2	15	2	1	0	0	5	23	11.1	0	1	_
2019	Richmond	1	0	0.00	3	0	0	0	0	6.0	3	0	0	0	0	1	6	9.0	0	0	.143
	Sacramento	2	3	3.07	38	0	0	0	13	44.0	49	17	15	3	0	4	49	10.0	5	1	.277
	San Francisco	0	2	4.15	21	0	0	0	0	13.0	9	6	6	2	0	3	9	6.2	1	0	.196
	RS TOTALS	8	29	3.67	384	6	0	0	2	330.2	309	143	135	42	12	116	280	9.4	10	2	.247
MLB T	OTALS	29	29	3.17	244	25	0	0	26	460.0	455	193	162	39	18	73	479	7.6	15	10	.257

* - Rehab Assignment

2014 POSTSEASON

RD. CLUB, OPP	W	L	ERA	G	GS	CG	SHO	GF	SV	IP	H	R	ER	HR	НВ	BB	SO	WP	BK	BAA
ALWC OAK at KCR	0	0	0.00	1	0	0	0	0	0.1	0	0	0	0	0	0	0	0	0	0	.000
TOTALS	0	0	0.00	1	0	0	0	0	0.1	0	0	0	0	0	0	0	0	0	0	.000

CAREER

Lefty reliever returns to the Nationals on a Minor League contract with an invite to 2020 Spring Training...Appeared in 39 games for Washington in 2013...Over the last four seasons (2016-19), has held opposing lefties to a .186/.233/.299 slash line.

AWARDS AND HONORS

2019..... Pacific Coast League All-Star (mid-season)
2011..... Houston's No. 16 prospect, per *Baseball America*2010..... Houston's No. 14 prospect, per *Baseball America*

2019 =

Had his contract selected by San Francisco on Aug. 15 and made 21 appearances out of the bullpen for the Giants, posting a 4.15 ERA (6 ER/13.0 IP)...Opposing batters hit .196 (6-for-46) with two homers off of him...Struck out 49 batters against just four walks in 38 Triple-A games.

2018

Played the entire season with the Long Island Ducks of the Independent Atlantic League... Went 1-0 with a 0.48 ERA (1 ER/18.2 IP) in 19 games.

2017

Made 48 appearances with Boston and posted a 3.30 ERA (16 ER/43.2IP) with 37 strikeouts.

2016

Posted a 3.66 ERA (19 ER/46.2 IP) in 57 combined games between Minnesota and Boston...Began the season in Minnesota before being acquired by Boston on Aug. 1.

2016

Spent the entire season with Oakland and led the team with 62 appearances.

2014

Set a then career-high with 69 appearances for Oakland in his first full Major League season...Ranked among American League relievers in ERA (5th, 1.57,), opponents' slugging percentage (7th, .253) and percentage of inherited runners scored (3rd, 13.2%).

2013

Appeared in 39 games for Washington in his first season in the Nationals organization...Began the season at Triple-A Syracuse and fashioned a 1.06 ERA in 17 relief outings.

2012

Made his second Opening Day roster with Houston and had a 5.09 ERA in 37 games for the Astros.

2011

Made his first career Opening Day roster with Houston and pitched in 29 games for the Astros...Recorded his first MLB win on April 7 at Cincinnati.

2010

Made Major League debut with Houston on July 28 vs. Chicago (NL)

2009

Began the year at Single-A Lancaster, where he made 41 appearances, all in relief, posting a 4-6 record with six saves and a 4.14 ERA (38 ER/82.2 IP)...Earned a promotion to Double-A Corpus Christi in late August and made three starts for the Hooks.

2008

Spent the entire season at Single-A Lexington, posting a 2-7 record and a 3.30 ERA (28 ER/76.1 IP).

2007

Began his first year playing in the United States with Rookie-level Greeneville...Made two starts to begin the season before being moved to the bullpen.

Career / P

2006

In his fourth and final season playing in the Dominican Republic, posted a 5-2 record and a 1.32 ERA (9 ER/61.1 IP) in 11 starts.

PERSONAL =

Fernando Antonio Abad

	CAREER TRANSACTIONS
	2002 Signed with HOU as a non-drafted free agent, Dec. 12
	2012 Signed with Washington as a free agent, Nov. 29.
	2013 Acquired by OAK in exchange for INF/OF John Wooten, Nov. 25.
ABAD	2015 Signed with MIN as a free agent, Dec. 17.
25	2016 Acquired by BOS in exchange for RHP Pat Light, Aug. 1.
⋖	2018 Signed with PHI as a free agent, Feb. 17.
	2019 Signed with SFG as a free agent, Feb. 19.
	2019 Signed with Washington as a free agent, Dec. 29.

SIGNED BY								
Julio Linares and Ad	riano Rodrigu	ez (Astro	ns)					
			,					
CAREER FIELDING								
CAREER FIELDING								
YEAR / POS.	PCT.	G	P0	Α	Ε	TC	DP	
2019 / P		21	0	0	Λ	Λ	n	
2013/1		21						

.957 384

37

The Market of the Control of the Con				
	Carrier sources in	TOUS OF CONTROL OF THE STATE OF THE	CONCIE DO 11 TOUS US DI	INIE DE 11 TENT



DAKOTA BACUS

dakota bacus

BORN / 2020 OPENING DAY AGE

4/2/91 Moline, IL / 28

MLB SERVICE 0.000

ACQUIRED

AWARDS AND HONORS

2019...... Pacific Coast League All-Star (mid-season)

2015..... Carolina League Pitcher of the Week (May 18) 2012..... Arizona Leauge All-Star (post-season)

Signed as a free agent, Dec. 26, 2019

RHP

BATS RIGHT

THROWS RIGHT

HEIGHT 6'2"

WEIGHT 220

BACUS CAREER RECORD		

DAGG	O ONNEEN NEU	OILD																			
YEAR	CLUB	W	L	ERA	G	GS	CG	SHO	SV	IP	Н	R	ER	HR	HB	BB	SO	SO/9	WP	BK	BAA
2012	AZL Athletics	3	0	1.20	18	1	0	0	7	30.0	12	4	4	0	0	5	35	10.5	2	0	.121
2013	Beloit	9	5	3.56	26	16	0	0	0	121.1	124	55	48	6	5	38	90	6.7	10	0	.263
	Hagerstown	1	0	0.00	2	1	0	0	0	8.1	2	0	0	0	0	4	5	5.4	1	0	.069
2014	Potomac	7	6	4.41	27	20	0	0	1	128.2	143	70	63	9	3	40	89	6.2	7	0	.285
2015	Potomac	2	0	2.33	8	5	0	0	3	27.0	23	8	7	1	2	10	29	9.7	2	0	.219
	Harrisburg	6	3	3.51	22	11	1	1	0	89.2	87	38	35	7	1	29	53	5.3	6	0	.259
	Syracuse	0	0	5.40	2	0	0	0	0	5.0	4	3	3	1	1	3	2	3.6	1	0	.222
2016	Harrisburg	1	1	7.80	9	0	0	0	1	15.0	16	15	13	1	1	14	13	7.8	0	0	.276
	Potomac	3	2	3.77	13	6	0	0	0	45.1	39	22	19	1	0	18	49	9.7	2	0	.224
	GCL Nationals	1	0	1.50	2	0	0	0	0	6.0	4	1	1	0	0	0	6	9.0	0	0	.190
2017	Potomac	1	0	1.27	12	0	0	0	3	21.1	21	6	3	1	0	3	16	6.8	1	0	.259
	Harrisburg	1	2	2.41	11	0	0	0	2	18.2	18	5	5	2	0	4	17	8.2	0	0	.247
2018	Harrisburg	2	1	3.89	26	0	0	0	2	37.0	36	19	16	1	0	13	48	11.7	4	0	.261
2019	Harrisburg	0	0	0.00	1	0	0	0	0	1.0	0	0	0	0	0	0	1	9.0	0	0	.000
	Fresno	5	5	3.58	46	0	0	0	9	55.1	50	28	22	3	3	28	52	8.5	4	1	.239
MINO	RS TOTALS	42	25	3.53	225	60	1	1	28	609.2	579	274	239	33	16	209	505	8.5	40	1	.250

Right-handed reliever will take part in his first Major League Spring Training in 2020... Was originally acquired by the Nationals from Oakland in exchange for current Washington catcher Kurt Suzuki on Aug. 23, 2013.

Returned to Triple-A for the first time since 2015...Went 5-5 with nine saves and a 3.58 ERA for Triple-A Fresno...Ranked among Nationals farmhands in games (T3rd, 47) and saves (T4th, 9).

Spent the entire season at Double-A Harrisburg...Struck out 48 batters in 37.0 innings across 26 appearances.

Recorded a 1.80 ERA (8 ER/40.0 IP) in 23 relief appearances between Single-A Potomac and Double-A Harrisburg...Converted five saves...Walked just seven batters while striking out 33...Following the season, appeared in eight games For the Mesa Solar Sox in the Arizona Fall League.

Went 5-3 with a 4.48 ERA in 24 games (six starts) between Double-A Harrisburg, Single-A Potomac and the GCL Nationals.

Went 8-3 with a 3.33 ERA across three levels of Washington's system...His 3.33 ERA ranked sixth among qualified pitchers in Washington's chain.

Made a career-high 20 starts for Single-A Potomac...Led the P-Nats with 128.2 IP.

Went 10-5 with a 3.33 ERA in 28 games (17 starts) between Single-A Beloit and Single-A Hagerstown.

Named Arizona Rookie League post-season All-Star

Dakota John Bacus...Graduated from Moline (IL) High School and attended Indiana State University.

2012 Selected by OAK in ninth round of First-Year Player Draft. 2013 Acquired by Washington in exchange for C Kurt Suzuki, Aug. 23.

.. Signed as a free agent, Dec. 26.

Rich Sparks (Athletics)



ighthal barrera_113

梦 @TresBarrera13

BORN / 2020 OPENING DAY AGE

9/15/94 Eagle Pass, TX / 25

MLB SERVICE 0.022

0.022

AWARDS AND HONORS

. Washington's No. 16 prospect, per Baseball America

2020..... Washington's No. 11 prospect, per Baseball America

Eastern League All-Star (mid-season)

. World Series Champion (WSH)

2018..... Carolina League All-Star (mid-season)

2018..... MiLB.com Organization All-Star

2019...

2019

ACQUIRED
Selected in the sixth round of the 2016
First-Year Player Draft

BATS RIGHT

THROWS RIGHT

HEIGHT 6'0"

WEIGHT 215

BARRERA CAREER RECORD

YEAR	CLUB	AVG	G	AB	R	Н	TB	2B	3B	HR	RBI	SH	SF	HP	BB	SO	SB	CS	OBP	SLG	OPS	E
2016	Auburn	.244	48	164	19	40	60	9	1	3	17	0	2	9	15	22	0	0	.337	.366	.703	3
2017	Hagerstown	.278	67	237	28	66	110	18	1	8	27	0	2	6	23	58	1	0	.354	.464	.818	3
2018	Potomac	.263	68	259	36	68	100	14	0	6	24	1	0	6	22	53	3	0	.334	.386	.721	5
2019	Harrisburg	.249	101	357	42	89	136	23	0	8	46	1	4	5	36	69	1	2	.323	.381	.704	7
	Washington	.000	2	2	0	0	0	0	0	0	0	0	0	0	0	0	0	0	.000	.000	.000	0
MINO	RS TOTALS	.259	284	1017	125	263	406	64	2	25	114	2	8	26	96	202	5	2	.336	.399	.735	18
MLB T	OTALS	.000	2	2	0	0	0	0	0	0	0	0	0	0	0	0	0	0	.000	.000	.000	0

CAREER

A sixth-round selection in the 2016 First-Year Player Draft out of the University of Texas...Enters his fifth professional season...Made his Major League debut in 2019... For the last two seasons (2019, 2020), has been rated as the "Best Defensive Catcher" in Washington's Minor League system according to Baseball America.

2019

Spent the majority of the season with Double-A Harrisburg where he hit .249 with 23 doubles, eight homers, 46 RBI, 36 walks and 42 runs scored in 101 games...He recorded a .323 on-base percentage and a .381 slugging percentage and threw out 29% (30-

for-104) of would-be base stealers in 93 games (91 starts) behind the plate...Was named an Eastern League mid-season All-Star after hitting .321 (35-for-109) with nine doubles, two homers, 15 RBI, eight walks and 13 runs scored in the first 30 games of the season...Had his contract selected on Sept. 8 and made his Major League debut as a pinch hitter on Sept. 14 vs. Atlanta.

2018

Spent the entire season with Single-A Potomac...Threw out 25 of 51 (49%) would-be base stealers...Was named a Carolina League mid-season All-Star and an Organization All-Star by MLBPipeline.com following the season...Hit .255 (12-for-47) with two doubles, six RBI, one walk and five runs scored in 14 games for the Salt River Rafters of the Arizona Fall League.

2017

Advanced to Single-A Hagerstown...Clubbed a career-high eight home runs...Entered the season rated as the No. 23 prospect in Washington's system, per MLB.com.

2016 =

Reported to short-season Single-A Auburn following the 2016 First-Year Player Draft...Led the Doubledays with three home runs and ranked fourth on the club with 17 RBI.

PERSONAL :

Felipe (Tres) Barrera...Pronounced "Tress"...Graduated from Mission Sharyland (TX) High School and attended the University of Texas...Earned numerous high school honors in both baseball and football (quarterback)...Was a three-year starter at the University of Texas...Hit .289 with 17 doubles, six homers, 37 RBI, 28 walks and 35 runs scored in 57 games as Texas' primary backstop in 2016...He was named honorable mention All-Big 12 following the season.

BARRERA

CAREER TRANSACTIONS

2016....... Selected by Washington in sixth round of the First-Year Player Draft.

SIGNED BY

Tyler Wilt (Nationals)



BARR	ETT CAREER R	RECOR	D																		
YEAR	CLUB	W	L	ERA	G	GS	CG	SHO	SV	IP	Н	R	ER	HR	HB	BB	SO	SO/9	WP	BK	BAA
2010	Vermont	0	5	9.43	10	4	0	0	0	21.0	26	25	22	3	1	22	25	10.7	9	0	.299
2011	Auburn	1	2	4.05	19	0	0	0	9	26.2	16	12	12	2	0	20	32	10.8	5	0	.172
2012	Hagerstown	3	2	2.60	31	0	0	0	16	34.2	25	12	10	2	0	11	52	13.5	6	1	.197
	Potomac	0	0	1.06	11	0	0	0	1	17.0	9	2	2	0	2	3	21	11.1	2	0	.153
2013	Harrisburg	1	1	2.15	51	0	0	0	26	50.1	40	14	12	2	0	15	69	12.3	3	0	.215
2014	Washington	3	0	2.66	50	0	0	0	0	40.2	33	17	12	1	1	20	49	10.8	6	1	.220
	Syracuse	1	0	0.00	10	0	0	0	2	10.1	5	0	0	0	0	1	8	7.0	0	0	.139
2015	Washington	3	3	4.60	40	0	0	0	0	29.1	28	15	15	1	3	7	35	10.7	1	0	.248
	Potomac*	0	0	0.00	4	3	0	0	0	3.0	3	1	0	0	0	1	6	18.0	0	0	.273
2016									D	ID NOT PIT	CH / Inj	ured									
2017									D	ID NOT PIT	CH / Inj	ured									
2018	Auburn	2	0	1.74	20	0	0	0	0	20.2	13	6	4	0	1	8	26	11.3	5	0	.171
2019	Harrisburg	0	2	2.75	50	0	0	0	31	52.1	39	20	16	6	5	16	62	3.9	1	0	.199
	Washington	0	0	15.43	3	0	0	0	0	2.1	5	4	4	1	0	4	1	10.7	1	0	.417
MINO	RS TOTALS	8	12	2.97	206	7	0	0	85	236.0	176	92	78	15	9	97	301	11.5	31	1	.202
MLB T	OTALS	2	4	2.86	8	8	0	0	0	34.2	25	12	11	1	2	7	38	10.6	4	1	.197

2014 POSTSEASON

RD. CLUB, OPP.	W	L	ERA	G	GS	CG	SHO	SV	IP	Н	R	ER	HR	НВ	BB	SO	SO/9	WP	BK	BAA
NLDS WSH vs. SFG	0	0	0.00	2	0	0	0	0	0.1	1	0	0	0	0	2	0	0.0	1	0	1.000
TOTALS	0	0	0.00	2	0	0	0	0	0.1	1	0	0	0	0	2	0	0.0	1	0	1.000

CAREER

Power right-hander who affectionately earned the nickname "The Bear" during his 2014 rookie campaign in which he became a reliable member of Washington's bullpen...In 2019 he returned to the Major Leagues for the first time since 2015...He appeared in 90 games across two Major League seasons in 2014 and 2015...Underwent Tommy John ligament replacement surgery in Sept. 2015 and suffered a fractured right elbow in July 2016...Owned one of the noteworthy bullpen arms in the Nationals' system, boasting a slider that was touted as the best in Washington's Minor League system by Baseball America for two straight years (2013-14).

AWARDS AND HONORS

2019 World Series Champion (WSH)
2019 Eastern League All-Star (post-season)
2019 Eastern West All-Star (mid-season)
2019 MiLB.com Organization All-Star
2013 MiLB.com Organization All-Star
2013 Eastern League All-Star (mid-season)

2012..... South Atlantic League All-Star (mid-season) 2012..... Arizona Fall League Rising Star Game

2019

Began the season with Double-A Harrisburg where he recorded 31 saves and a 2.75 ERA with 62 strikeouts in 50 games (52.1 IP)...His 31 saves led Washington's Minor League system, the Eastern League and ranked second in all of Minor League Baseball...Was promoted on Sept. 4 and made an appearance on a Major League mound on Sept. 7 at Atlanta for the first time since 2015, tossing 1.0 IP with one strikeout and one walk.

2018

Returned to the mound for the first time since 2015...Made 20 appearances for short-season Single-A Auburn...Went 2-0 with a 1.74 ERA.

2017

Missed the season recovering from a fractured right elbow.

2016

Missed the season recovering from Tommy John ligament replacement surgery.

2015

Started the season strong, going 2-0 with a 1.46 ERA (2 ER/12.1 IP) in his first 15 appearances...Struck out 19, walked two, held opposing batters to a .182 avg...Was placed on the 15-day disabled list, June 12 (right bicep strain)...Returned on July 10 and in his next nine games, tossed 7.2 scoreless innings, allowing four hits, one walk and seven strikeouts...Allowed 8-of-27 inherited runners to score (29.6%)...Underwent Tommy John ligament replacement surgery, Sept. 3 (Dr. James Andrews).

2014

Made the Major League club out of Spring Training...Earned the win in his MLB debut on Opening Day...Entered the game in the bottom of the ninth of a 5-5 tie with New York (NL) and proceeded to retire the side (K, F9, K)...Ranked fourth among rookie relievers in strikeouts per 9.0 innings (10.84)... Surrendered just one home run in 51.0 innings between Washington and Triple-A Syracuse...Right-handed batters hit just .192/.2777.253 against him...Did not allow an earned run in his final 12 MLB appearances...Was optioned to Triple-A Syracuse on Aug. 1 to allow him to get rest and prepare for the 2014 Postseasom...Was recalled to Washington when rosters expanded on Sept. 1.

2013

Posted a career-high 26 saves and fanned 12.3 batters per 9.0 innings for Harrisburg in first Double-A campaign...26 saves ranked second in both the Eastern League and Washington's system...Following the season, was named the "Best Reliever" in the Eastern League by Baseball America.

2012

Posted a 1.06 ERA in 11 appearances with Potomac of the Single-A Carolina League, but spent the majority of the summer as Hagerstown's closer... Posted 16 saves for the Suns to rank fourth in the Single-A South Atlantic League...Struck out a career-best 73 batters for the two clubs (12.7 per 9.0 innings)...Was touched for only two home runs in 51.2 innings...Following the season, pitched for Salt River in the prestigious Arizona Fall League.

2011 -

Worked exclusively in relief and posted nine saves, a 4.05 ERA and 10.8 strikeouts per 9.0 innings in 10 appearances with Auburn of the short-season Single-A New York-Penn League...Participated in the Nationals' Extended Spring Training program.

2010

Pitched in 10 games, including four starts (0-4), for Vermont of the short-season Single-A New York-Penn League in pro debut.

PERSONAL

Aaron James Barrett...Is a University of Mississippi alum...Went 7-6 with a 5.41 ERA in two seasons for Ole Miss...As a junior, anchored the Rebels weekend rotation with Drew Pomeranz and pocketed victories at the expense of No. 2 Florida, No. 8 Louisville, No. 9 Arkansas and No. 20 Kentucky... Pitched at Wabash Valley (IN) College before signing with Ole Miss...Is a 2006 graduate of Central (IN) High School...He and his wife, Kendyl, have one daughter (Kollyns).

	CAREER TRANSACTIONS	SIGNED BY								
	2006 Selected by LAD in 44th round of First-Year Player Draft (did not sign).	Eric Robinson (Nationa	ıls)							
	2008 Selected by MIN in 20th round of First-Year Player Draft (did not sign).									
ш	2009 Selected by TEX in 27th round of First-Year Player Draft (did not sign).	CAREER FIELDING								
쫉	2010 Selected by Washington in ninth round of First-Year Player Draft.	YEAR / POS.	PCT.	G	P0	А	Ε	TC	DP	
ੋਂ ∣	2017 Signed as a free agent, April 5.	2019 / P		3	0	0	0	0	0	
		Career / P	.786	93	4	7	3	14	1	



NATIONALS



BONIFÁCIO BONIFÁCIO

@elboni2307

梦 @Elboni 1

BORN / 2020 OPENING DAY AGE 4/23/85 Santo Domingo, DOM / 34

> MLB SERVICE 7.135

AWARDS AND HONORS

MiLB Organizational All-Star

2005..... Midwest League All-Star (mid-season)

2008 2008.

2008.

2007.

2007

2006

2011..... National League Player of the Month (July)

SiriusXM All-Star Futures Game at NYY

Southern League All-Star (post-season)

Southern League All-Star (mid-season) Arizona's No. 12 prospect, per Baseball America California League All-Star (post-season)

Pacific Coast League All-Star (mid-season)

. Arizona's No. 6 prospect, per Baseball America

Arizona's No. 27 prospect, per Baseball America

ACQUIRED Signed as a free agent, Jan. 28, 2020

INF/OF

BATS SWITCH

THROWS RIGHT

HEIGHT 5'10"

WEIGHT 200

RONIFÁCIO CARFER RECORD

BONI	FACIO CAREER R	ECOR	D																			
YEAR	CLUB	AVG	G	AB	R	Н	TB	2B	3B	HR	RBI	SH	SF	HP	BB	SO	SB	CS	OBP	SLG	OPS	Ε
2003	Missoula	.199	54	146	20	29	32	1	1	0	16	4	1	3	18	43	15	3	.298	.219	.517	97
2004	South Bend	.260	120	411	59	107	131	9	6	1	37	9	2	3	25	122	40	10	.306	.319	.625	0
2005	South Bend	.270	127	522	81	141	172	14	7	1	44	7	4	2	56	90	55	17	.341	.330	.671	23
2006	Lancaster	.321	130	546	117	175	245	35	7	7	50	8	4	6	44	104	61	14	.375	.449	.824	21
2007	Mobile	.285	132	551	84	157	194	21	5	2	40	4	1	2	38	105	41	13	.333	.352	.685	21
	Arizona	.217	11	23	2	5	6	1	0	0	2	0	0	0	4	3	0	1	.333	.261	.594	1
2008	Tucson	.302	85	367	49	111	142	18	5	1	29	6	2	0	27	64	17	8	.348	.387	.735	10
	Arizona	.167	8	12	3	2	3	1	0	0	2	0	0	0	0	5	1	0	.167	.250	.417	0
	Columbus	.452	8	31	9	14	16	2	0	0	3	0	1	0	4	4	4	2	.500	.516	1.016	1
	Washington	.248	41	157	26	39	54	5	5	0	12	0	3	0	14	41	6	4	.305	.344	.649	7
2009	Florida	.252	127	461	72	116	142	11	6	1	27	8	4	2	34	95	21	9	.303	.308	.611	17
2010	Florida	.261	73	180	30	47	59	6	3	0	10	1	3	0	17	42	12	0	.320	.328	.648	2
	New Orleans	.274	40	164	19	45	59	8	3	0	11	2	0	0	16	33	8	4	.339	.360	.699	7
2011	Florida	.296	152	565	78	167	222	26	7	5	36	11	5	1	59	129	40	11	.360	.393	.753	13
2012	Miami	.258	64	244	30	63	77	3	4	1	11	4	0	1	25	52	30	3	.330	.316	.646	0
	Jupiter	.167	9	30	6	5	6	1	0	0	4	0	0	0	6	9	3	1	.306	.200	.506	0
2013	Toronto	.218	94	262	33	57	84	16	1	3	20	3	2	2	13	66	12	6	.258	.321	.579	7
	Kansas City	.285	42	158	21	45	55	6	2	0	11	3	- 1	0	17	37	16	2	.352	.348	.700	3
2014	Chicago (NL)	.279	69	276	35	77	103	14	3	2	18	6	0	0	16	49	14	6	.318	.373	.691	5
	AZL Cubs	.300	3	10	1	3	3	0	0	0	0	0	0	0	1	2	1	0	.364	.300	.664	0
	Tennessee	.250	4	16	1	4	4	0	0	0	0	0	0	0	0	2	0	1	.250	.250	.500	1
	Atlanta	.212	41	118	12	25	33	3	1	1	6	0	0	0	10	36	12	2	.273	.280	.553	1
2015	Chicago (AL)	.167	47	78	5	13	15	2	0	0	4	1	0	1	2	27	1	4	.198	.192	.390	3
	Charlotte	.364	3	11	0	4	6	2	0	0	1	0	0	0	0	2	0	0	.364	.545	.909	1
	lowa	.469	13	49	12	23	25	2	0	0	3	0	0	0	8	6	6	1	.544	.510	1.054	3
2016	Gwinnett	.298	107	420	57	125	155	14	5	2	40	7	4	1	39	70	37	9	.356	.369	.725	2
	Atlanta	.211	24	38	6	8	8	0	0	0	3	2	0	0	3	12	1	0	.268	.211	.479	0
2017	Atlanta	.132	38	38	2	5	8	1	1	0	3	4	1	0	1	9	0	0	.150	.211	.361	0
	Jackson	.286	24	91	15	26	38	5	2	1	5	4	1	0	4	15	5	4	.313	.418	.731	3
	Reno	.400	4	15	5	6	7	1	0	0	2	0	0	0	2	1	4	1	.471	.467	.938	1
2018	Long Island (IND)	.348	70	273	42	95	125	17	2	3	36	2	6	4	16	38	20	2	.348	.458	.842	_
	Colorado Springs	.231	5	13	2	3	5	2	0	0	2	0	0	0	0	0	0	0	.231	.385	.616	0
2019	Durham	.286	76	259	48	74	123	19	3	8	36	2	0	2	25	63	15	6	.353	.475	.828	3
	RS TOTALS	.288	944	3652	585	1052	1363	154	44	23	323	53	20	19	313	735	312	94	.346	.373	.719	97
MLB T	OTALS	.256	831	2610	355	669	869	95	33	13	165	43	19	7	215	603	166	48	.313	.333	.645	59

Veteran of 11 Major League seasons joins the Nationals on a Minor League contract with an invite to 2020 Major League Spring Training...Has MLB experience playing second base (213 G), center field (180 G), third base (142 G), shortstop (101 G), left field (92 G) and right field (36 G).

Spent the entire season with Triple-A Durham...Clubbed a career-high eight home runs... Was in Major League Spring Training with the Tampa Bay Rays.

Began the season with the Long Island Ducks of the Independent Atlantic League... Was signed by Milwaukee and assigned to Triple-A Colorado Springs.

Made Atlanta's Opening Day roster, but was released on June 6...Signed with Arizona Diamondbacks and spent time at Double-A and Triple-A.

2016

Spent most of the season with Triple-A Gwinnett...Led the International League with 37 stolen bases and ranked eighth with a .298 batting average.

2015

Made Chicago's Opening Day roster... Placed on the disabled list on July 29 (strained left oblique)... Was reinstated on Aug. 14 and released on Aug. 16.

2014

Began the season with the Cubs before being traded to Atlanta at the non-waiver trade deadline with James Russell for catcher Victor Caratini.

2013

Hit .243 with 22 doubles, three triples, three homers, 31 RBI and 28 stolen bases in 136 games between Toronto and Kansas City...Was acquired by the Royals on Aug. 14.

2012 =

In his final season with Miami, he ranked second in the National League with a 90.9% stolen base rate (30-for-33).

2011

Ranked second in the National League with a career-high 40 stolen bases...Led the NL with 16 bunt hits and 45 infield hits...Received the Jeff Conine Mr. Marlin Award from the South Florida Chapter of the BBWAA for his commitment to the game, integrity and unselfish play.

2010

Enjoyed two stints with the Florida Marlins, hitting .261 with six doubles, three triples, 10 RBI and 12 stolen bases in 73 games.

2009

Made his first career Opening Day roster...On Opening Day vs. Washington, hit his first career homer - an inside-the-park homer, in the fourth inning off Julián Tavárez...Was the first player with an inside-the-park homer for the first of his career since Toronto's César Izturis on July 7, 2001 vs. Montreal...Was the first inside-the-park homer on Opening Day since Boston's Carl Yastrzemski in 1968.

2008

Began the season with Arizona before being acquired by Washington in exchange for Jon Rauch in July...Selected to the Futures Game roster.

2007

Led the Southern league with 157 hits and 41 stolen bases...Made his Major League debut on Sept. 2 vs. Colorado...On Sept. 10 at San Francisco, recorded his first career hit, a fifth-inning single off Tim Lincecum.

2006

Led the California League with 60 stolen bases and ranked second with 117 runs and 175 hits.

200

Spent the entire season with Single-A South Bend...Ranked second in the league with 55 stolen bases.

2004

In his first full pro season, hit .260 with nine doubles, six triples, one homer, 37 RBI and 40 stolen bases in 127 games with Single-A South Bend.

2003

Made his professional debut with Rookie-level Missoula.

PERSONA

Emilio Jose Bonifácio...Attended Lovola High School in Santo Domingo, Dominican Republic.

ı		CAREER TRANSACTIONS	SIGNED BY								
		2001 Signed by Arizona as a non-drafted free agent, Dec. 27.	Junior Noboa (Diam	ondbacks)							
		2008 Acquired by Washington in exchange for Jon Rauch, July 22.									
		2008 Acquired by FLA with RHP P.J. Dean and INF Jake Smolinsk in exchange for LHP	CAREER FIELDING								
		Scott Olsen and OF Josh Willingham, Nov. 11.	YEAR / POS.	РСТ.	G	P0	Α	Ε	TC	DP	
		2012 Acquired by TOR along with RHP Josh Johnson, LHP Mark Buehrle, INF Jose	CAREER / 2B	.968	213	336	498	28	862	134	
		Reyes, C John Buck and cash considerations from the Miami Marlins for RHP	CAREER / CF	.989	180	355	4	4	363	1	
		Henderson Alvarez, INF Yunel Escobar, INF Adeiny Hechavarria, C Jeff Mathis,	CAREER / 3B	.946	142	72	225	17	314	25	
		LHP Justin Nicolino, RHP Anthony Desclafani and OF Jake Marisnick on Nov. 19.	CAREER / SS	.962	101	126	206	13	345	42	
	0	2013 Acquired by KCR in exchange for cash considerations or a player to be named	CAREER / LF	.992	92	122	3	1	126	0	
	Ę	later on Aug. 13.	CAREER / RF	1.000	36	54	3	0	57	0	
	`₽	2014 Signed with CHI as a free agent, Feb. 19.									
	BONIF	2014 Acquired by ATL with LHP James Russell from CHI in exchange for C Victor	CAREER BESTS								
	ō.	Caratini, July 31.	SINGLE-GAME HITS		5, 4/2/	14 at Pl	T				
		2015 Signed with CWS as a free agent, March 1.	SINGLE-GAME RBI.		3, 5x, I	ast: 9/1	/11 at NY	M			
		2015 Signed with CHI as a free agent, Aug. 25.	HITTING STREAK		26 g, 6	/26/11-	7/28/11				
		2015 Signed with ATL as a free agent, Dec. 9.	MULTI-HR GAMES		None						
		2016 Signed with ATL as a free agent, Dec. 9.	CAREER GRAND SLA	MS	None						
		2017 Signed with ARI as a free agent, Aug. 1	CAREER PINCH HOM	ERS	None						
		2018 Signed with MIL as a free agent, Aug. 31.	CAREER WALK-OFF I	HOMERS	None						
		2019 Signed with TBR as a free agent, Jan. 28.									
		2020 Signed with Washington as a free agent, Jan. 28.									



RHP

BATS LEFT

THROWS RIGHT

HEIGHT 6'5"

WEIGHT 240

BONN			

			_																		
YEAR	CLUB	W	L	ERA	G	GS	CG	SHO	SV	IP	Н	R	ER	HR	HB	BB	SO	SO/9	WP	BK	BAA
2015	GCL Rays	0	0	4.50	2	0	0	0	0	4.0	5	4	2	0	0	0	0	0.0	1	0	.313
	Princeton	2	1	4.24	15	1	0	0	2	34.0	37	18	16	3	1	8	21	5.6	5	0	.285
2016	Bowling Green	4	2	4.59	24	0	0	0	2	51.0	49	26	26	5	4	23	63	11.1	5	0	.259
2017	Charlotte	0	2	4.09	9	0	0	0	4	11.0	11	5	5	2	0	1	10	8.2	0	0	.275
	Modesto	3	2	3.64	32	2	0	0	3	59.1	62	31	24	6	1	17	51	7.7	3	1	.268
2018	Arkansas	3	3	3.17	32	0	0	0	2	48.1	52	22	17	6	2	12	38	7.1	5	0	.274
2019	Arkansas	1	0	4.26	10	0	0	0	0	19.0	18	9	9	2	1	4	19	9.0	0	0	.243
	Potomac	0	1	4.26	4	0	0	0	2	6.1	6	3	3	0	0	3	5	7.1	0	0	.261
	Harrisburg	3	6	2.83	27	1	0	0	0	41.1	33	19	13	5	1	9	39	8.5	1	0	.223
	Fresno	1	0	6.00	1	0	0	0	0	3.0	5	2	2	2	0	1	3	9.0	0	0	.333
MINO	RS TOTALS	17	17	3.80	156	4	0	0	15	277.1	278	139	117	31	10	78	249	8.1	20	1	.263

Right-handed reliever enters his second season in Washington's organization after signing as a Minor League free agent on May 14, 2019...Began his professional career in the Tampa Bay system before being acquired by Seattle on May 9, 2017...Has been a reliever his entire professional career, but has tossed more than 1.0 inning in 107 of his 156 professional outings.

Began the season with Double-A Arkansas before joining Washington's system...Went 4-7 with a 3.20 ERA in 32 games between Single-A Potomac, Double-A Harrisburg and Triple-A Fresno...Struck out 47 batters...Tossed more than 1.0 inning in 19 of the 32 outings.

Appeared in 32 games for Double-A Arkansas.

Spent majority of season with Single-A Modesto after being acquired by the Mariners on May 9.

Went 4-2 with a 4.59 ERA and 11.1 strikeouts per 9.0 innings in 24 games for Single-A Bowling Green.

Began his first professional season with the GCL Rays before being promoted to Single-A Princeton.

Bryan Lindsey Bonnell...Graduated from Centennial (NV) High School in 2012 and attended the University of Nevada-Las Vegas from 2012-15.

	CAREER	TRANSA	CTIC
--	--------	--------	------

2012

2015.

Selected by CHI in 31st round of the First-Year Player Draft (did not sign).
Selected by TBR in 36th round of the First-Year Player Draft.
Acquired by SEA in exchange for International Bonus Slot, May 9. 2017.. Signed with Washington as a Minor League free agent, May 14.

. Signed with WashIngton as a Minor League free agent, Dec. 22.

Ryan Henderson (Rays)



RHP

BATS RIGHT

THROWS RIGHT

HEIGHT 6'4"

WEIGHT 215

AWARDS AND HONORS

2020..... Washington's No. 22 prospect, per Baseball America

2019..... Washington's No. 18 prospect, per Baseball America

2019..... World Series Champion (WSH)

2018..... MiLB.com Organization All-Star

RUUK	LUUE GAKEE	K KEGUKU

YEAR	CLUB	W	L	ERA	G	GS	CG	SHO	SV	IP	Н	R	ER	HR	НВ	BB	SO	SO/9	WP	BK	BAA
2014	GCL Nationals	0	0	0.00	1	1	0	0	0	2.0	1	0	0	0	0	1	2	9.0	0	0	.143
	Auburn	3	5	4.19	11	10	0	0	0	43.0	52	33	20	1	6	16	31	6.5	7	1	.294
2015									DI	D NOT PIT	CH / Inj	ured									
2016	Hagerstown	5	6	5.03	17	13	0	0	0	68.0	81	44	38	10	4	23	55	7.3	12	0	.293
2017	Hagerstown	5	7	5.07	23	20	0	0	0	113.2	123	76	64	8	5	35	90	7.1	16	0	.273
2018	Potomac	3	2	2.16	26	0	0	0	5	33.1	19	10	8	3	3	12	52	14.0	3	0	.170
	Harrisburg	1	0	0.92	15	0	0	0	1	19.2	11	2	2	0	0	14	24	11.0	3	0	.167
2019	Harrisburg	3	0	1.33	14	0	0	0	6	20.1	17	5	3	1	1	6	33	14.6	0	0	.224
	Washington	0	0	54.00	1	0	0	0	0	0.2	3	4	4	0	0	2	0	0.0	0	0	.750
	Fresno	4	1	5.56	33	0	0	0	3	43.2	41	29	27	6	4	30	53	10.9	8	1	.247
MINOR	RS TOTALS	24	21	4.24	140	44	0	0	15	343.2	345	199	162	29	23	137	340	8.9	49	2	.259
MLB T	OTALS	0	0	54.00	1	0	0	0	0	0.2	3	4	4	0	0	2	0	0.0	0	0	.750

CAREER

Tall, lanky right-handed pitcher made his Major League debut out of the Nationals' bullpen in 2019...Owns the "Best Curveball" in Washington's Minor League system, per Baseball America...A 14th-round pick in the 2014 First-Year Player Draft out of Michigan, he began his professional career as a starter before moving to the bullpen in 2018.

2019

Began the season with Double-A Harrisburg before being recalled on May 25 and

made his MLB debut on May 26 vs. Miami...Went 3-0 with six saves and a 1.33 ERA (3 ER/20.1 IP) in 14 appearances out of Harrisburg's bullpen... Was optioned to Triple-A Fresno and went 4-1 with three saves, a 5.56 ERA (27 ER/43.2 IP) and struck out 53 batters in 33 games with the Grizzlies... Tossed more than 1.0 inning in 21 of his 47 Minor League outings.

2018

Converted to the relief role full-time...Went 4-2 with six saves and a 1.70 ERA (10 ER/53.0 IP) in 41 games between Single-A Potomac and Double-A Harrisburg in 2018...He led all Nationals Minor Leaguers (min. 50.0 IP) in strikeouts per 9.0 innings (12.91) and hits allowed per 9.0 innings (5.09) while ranking third in the system in ERA (1.70)...Recorded 76 strikeouts, 26 walks and a .169 opponent batting average...He was promoted to Harrisburg on July 13 and went on to allow just two earned runs in 19.2 innings pitched (0.92 ERA), while striking out 24 batters.

2017

Returned to Single-A Hagerstown...Made a career-high 20 starts.

2016

Returned to the mound after missing the 2015 season due to injury.

2015

Missed the season after undergoing Tommy John ligament-replacement surgery.


2014 -

Went 3-5 with a 4.00 ERA in 12 games (11 starts) between the GCL Nationals and short-season Single-A Auburn in his first professional season.

PERSONAL

James Buchanan Bourque...Graduated from Huron High School in Ann Arbor, Mich. where in addition to baseball, excelled in water polo and swimming...
Was a member of the 2008 state championship and 2010 regional championship water polo team...Twice lettered in swimming (2007, 2008)...Was
a member of the Division I state championship swimming team...Attended the University of Michigan.

ш	CAREER TRANSACTIONS	CAREER FIELDING								
	2014 Selected by Washington in 14th round of the First-Year Player Draft.	YEAR / POS.	PCT.	G	P0	Α	Ε	TC	DP	
S S		2019 / P	_	27	3	10	2	15	0	
	SIGNED BY	Career / P	.913	76	9	33	4	46	1	
8	Steve Arnieri (Nationals)	-								



BRAYMER

6 b braymer

3 @B Braymer

4/28/94 Baton Rouge, LA / 25

BORN / 2020 OPENING DAY AGE

MLB SERVICE 0.000

ACQUIRED

Selected in the 18th round of the 2016 First-Year Player Draft

LHP

BATS LEFT

THROWS LEFT

HEIGHT 6'2"

WEIGHT 220

BRAYMER CAREER RECORD

YEAR	CLUB	W	L	ERA	G	GS	CG	SHO	SV	IP	Н	R	ER	HR	НВ	ВВ	SO	SO/9	WP	BK	BAA
2016	GCL Nationals	0	2	4.12	8	2	0	0	0	19.2	13	9	9	0	1	13	24	11.0	2	0	.194
2017	Auburn	2	0	2.28	6	6	0	0	0	27.2	24	10	7	1	3	13	39	12.7	2	0	.226
	Hagerstown	3	2	5.26	7	7	0	0	0	37.2	46	25	22	3	3	8	37	8.8	2	0	.295
2018	Hagerstown	3	0	1.75	7	0	0	0	0	25.2	18	5	5	2	3	5	25	8.8	0	0	.205
	Potomac	6	3	2.43	21	11	0	0	2	89.0	73	27	24	4	8	29	93	9.4	2	0	.223
2019	Harrisburg	4	4	2.51	13	13	0	0	0	79.0	56	28	22	7	0	21	69	7.9	2	0	.194
	Fresno	0	6	7.20	13	13	0	0	0	60.0	81	50	48	18	2	35	47	7.1	2	0	.328
MINO	RS TOTALS	18	17	3.64	75	52	0	0	2	338.2	311	154	137	35	20	124	334	8.9	13	0	.243

Selected in the 18th round of the 2016 First-Year Player Draft...Was added to the 40-Man roster on Nov. 19, 2019....Was Washington's 2018 co-Minor League Pitcher of the Year.

Began the season with Double-A Harrisburg where he went 4-4 with a 2.51 ERA (22 ER/79.0 IP) and 69 strikeouts in 13 starts...He allowed two earned runs or fewer in 11 of those 13 outings...Was selected to the Eastern League All-Star Game...Held opposing batters to a .190 batting average (56-for-294) with just seven home runs, including just two homers across his final eight Eastern League starts...Was promoted to Triple-A Fresno and went 0-6 with a 7.20 ERA (48 ER/60.0 IP) in 13 starts...Finished the season posting

AWARDS AND HONORS

2020..... Washington's No. 20 prospect, per Baseball America Eastern League All-Star (mid-season)

.... Eastern League Pitcher of the Week (June 16)

Washington's co-Minor League Pitcher of the Year . MiLB.com Organizational All-Star

. Arizona Fall League Rising Star

2018.... Southern Atlantic League Pitcher of the Week (April 15) 2017..... New York-Penn League Pitcher of the Week (July 2)

a 3.43 ERA (8 ER/21.0 IP) and recording 17 strikeouts in his last four starts...Entered the season rated as the No. 20 prospect in Washington's system by Baseball America and led Washington's Minor League system with 26 starts, ranked third with 139.0 innings pitched and sixth with 116 strikeouts.

Was named Washington's co-Minor League Pitcher of the Year...Led Nationals Minor Leaguers with a 2.28 ERA while going 9-3 with two saves in 28 games (11 starts) between Single-A Hagerstown and Single-A Potomac...He struck out 118 batters - third-most in Washington's system...His nine wins were tied for third...He opened the season by pitching to a 1.75 ERA (5 ER/25.2 IP) in seven relief appearances for Hagerstown...He earned South Atlantic League Pitcher of the Week honors on April 15....Was promoted to Potomac on May 10, where he made 11 starts in addition to 10 appearances out of the bullpen...In those 11 starts, he went 5-2 with a 2.43 ERA (17 ER/63.0 IP) and 65 strikeouts...In his final five starts, he pitched to a 0.96 ERA (3 ER/28.0 IP) with 33 strikeouts and a .146 opponents' batting average...Was named an Organization All-Star by MLBPipeline.com...Appeared in nine games for the Salt River Rafters of the Arizona Fall League (1-0, 5.40 ERA).

Began the season with short-season Single-A Auburn before joining Single-A Hagerstown early Aug., Went 5-2 with a 3.99 ERA in 13 starts between the two stops...Was named New York-Penn League Pitcher of the Week on July 2.

Reported to the GCL Nationals following the 2016 Draft...Struck out 24 batters in 19.2 IP.

Benjamin Jon Braymer...Graduated from Catholic High School in Baton Rouge, La...He attended Auburn (AL) University after transferring from Louisiana State Univeristy at Eunice.

œ	
111	
Σ	
>-	
⋖ .	

CAREER TE	RANSACTIONS	
2016	. Selected by Washington in 18th round of the First-Year Player Draft.	

SIGNED BY Eric Robinson (Nationals)



BORN / 2020 OPENING DAY AGE

11/13/85 Puerto La Cruz, VEN / 34

MLB SERVICE 12.027

ACQUIRED

Signed as a free agent, Jan. 8, 2020

INF

BATS SWITCH

> THROWS RIGHT

HEIGHT 6'0"

WEIGHT 205

CAR	RFRA	CARFFR	RECORD
עתט	NENA	OWITTH	KEGGKE

YEAR	CLUB	AVG (i <i>l</i>	∖B R	Н	TB	2B	3B		HR	RBI	SH	SF	HP	, в	B S	:O	SB	CS	OBP	SLG	OPSE
2004	Everett	.272	63	239	44	65	102	16	3	5	41	7	5	2	21	43	7	5	.330	.427	.757	0
2005	Wisconsin	.318	51	192	26	61	91	12	3	4	30	2	3	1	30	32	2	6	.407	.474	.881	4
	Inland Empire	.284	55	225	31	64	94	15	6	1	26	1	3	0	15	47	3	1	.325	.418	.743	10
	Tacoma	.217	6	23	4	5	7	0	1	0	3	1	0	0	1	4	0	0	.250	.304	.554	0
2006	Tacoma	.236	60	203	27	48	73	12	2	3	22	1	2	3	24	51	7	5	.323	.360	.683	4
	Buffalo	.263	52	190	26	50	64	11	0	1	14	4	6	3	8	39	5	4	.295	.337	.632	14
2007	Akron	.310	96	368	78	114	167	23	3	8	54	2	7	3	45	42	23	7	.383	.454	.837	15
	Buffalo	.316	9	38	6	12	15	3	0	0	3	0	0	0	2	8	2	0	.350	.395	.745	0
	Cleveland	.283	45	159	30	45	67	9	2	3	22	5	3	2	17	29	0	0	.354	.421	.775	1
2008	Cleveland	.259	114	352	48	91	129	20	0	6	47	11	5	4	46	77	4	4	.346	.366	.712	8
	Buffalo	.326	34	141	25	46	67	7	1	4	13	0	0	4	7	25	2	2	.375	.475	.850	10
2009	Cleveland	.308	131	523	81	161	229	42	4	6	68	10	3	1	44	89	17	4	.361	.438	.799	10
	Akron*	.250	4	16	5	4	5	1	0	0	0	0	0	1	1	2	2	0	.333	.313	.646	1
2010	Cleveland	.276	97	381	39	105	132	16	1	3	29	11	3	5	25	60	6	4	.326	.346	.672	12
	Mahoning Valley*		2	6	0	2	3	1	0	0	2	0	0	0	1	1	0	0	.429	.500	.929	0
	Akron*	.357	4	14	4	5	10	2	0	1	1	0	0	0	3	3	2	0	.471	.714	1.185	0
2011	Cleveland	.273	151	604	87	165	278	32	3	25	92	4	4	11	44	119	17	5	.332	.460	.792	15
2012	Cleveland	.270	143	555	70	150	235	35	1	16	68	1	2	6	52	99	9	4	.338	.423	.761	19
2013	Cleveland	.242	136	508	66	123	204	35	2	14	64	6	5	8	35	114	9	3	.299	.402	.701	9
2014	Cleveland	.246	97	378	54	93	146	22	2	9	40	0	4	7	27	79	7	2	.305	.386	.691	14
	Washington	.229	49	175	20	40	68	9	2	. 5	21	1	2	0	22	29	3	0	.312	.389	.701	1
2015	Tampa Bay	.265	143	505	66	134	217	28	5	15	58	1	6	3	36	107	6	3	.315	.430	.745	9
2016	New York (NL)	.280	141	521	65	146	247	30	1	23	62	0	2	7	38	103	5	1	.336	.474	.810	7
	St. Lucie*	.333	2	6	2	2	4	2	0	0	2	0	1	0	0	2	0	0	.286	.667	.953	1
2017	New York (NL)	.280	135	479	66	134	208	32	0	14	59	1	5	5	50	83	3	2	.351	.434	.785	17
	Binghamton*	.400	2	5	0	2	2	0	0	0	0	0	0	0	0	0	0	0	.400	.400	.800	1
0010	St. Lucie*	.375	2	8	1	3	3	0	0	0	1	0	0	0	0	0	0	0	.375	.375	.750	0
2018	New York (NL)	.277	98	375	48	104	183	23	1	18	58	0	2	1	29	81	0	0	.329	.488	.817	5
0010	Philadelphia -	.228	49	171	20	39	67	13	0	5	17	0	0	2	12	38	0	0	.286	.392	.678	1
2019	Texas	.235	93	323	45	76	127	15	0	12	51	0	4	3	38	85	4	0	.318	.393	.711	7
MINO	Washington	.323	38	124	24	40	70	10	10	6	40	10	3	0	19	18	0	0	.404	.565	.969	0
	RS TOTALS	.289	442	1674	279	483	707	105	19	27	212	18	27	17	158	299	55	30	.351	.422	.773	
MLB T		.268	1660	6133	829	1646	2607	371	25	180	796	51	53	65	534	1210	90	32	.331	.425	.756	135
^ - Ke	hab Assignment																					

2007 POSTSEASON

2007 I OUTOLAGON																					
RD. CLUB, OPP	AVG	G	AB	R	Н	TB	2B	3B	HR	RBI	SH	SF	HP	BB	SO	SB	CS	OBP	SLG	OPS	E
ALDS CLE vs. NYY	.176	4	17	3	3	6	0	0	1	2	3	0	0	1	4	0	0	.222	.353	.575	1
ALCS CLE vs. BOS	.241	7	29	2	7	7	0	0	0	4	0	1	0	1	8	0	0	.258	.241	.499	1
TOTALS	.217	11	46	5	10	13	0	0	1	6	3	1	0	2	12	0	0	.245	.283	.528	2

2013 POSTSEASON

KU. GLUB, UPP	AVG	ե	AD	ĸ	п	ID	ZD	JD	пк	KDI	ЭΠ	эг	пР	DD	20	90	ьs	UDP	Տ Լե	urs	
ALWC CLE vs. TBR	.000	1	4	0	0	0	0	0	0	0	0	0	0	0	1	0	0	.000	.000	.000	0
TOTALS	.000	1	4	0	0	0	0	0	0	0	0	0	0	0	1	0	0	.000	.000	.000	0
0014 D0070540011																					

2014 POSTSEASON

KU.	CLUB, UPP	AVG	li	AB	K	H	IR	28	3B	HK	KRI	2H	2F	HP	RR	20	28	เร	URL	SLG	UPS	E
NLDS	WSH vs. SFG	.200	4	15	2	3	7	1	0	1	2	0	0	0	0	5	0	0	.200	.467	.667	0
TOTAL	LS.	200	4	15	2	3	7	1	0	1	2	0	0	0	0	5	0	0	.200	.467	.667	0

2016 POSTSEASON

RD. CLUB, OPP	AVG	G	AB	R	Н	TB	2B	3B	HR	RBI	SH	SF	HP	BB	SO	SB	CS	OBP	SLG	OPS	E
NLWC NYM vs. SFG	.333	1	3	0	1	1	0	0	0	0	0	0	0	1	0	0	0	.500	.333	.833	0
TOTALS	.333	1	3	0	1	1	0	0	0	0	0	0	0	1	0	0	0	.500	.333	.833	0

2019 POSTSEASON

RD.	CLUB, OPP	AVG	G	AB	R	Н	TB	2B	3B	HR	RBI	SH	SF	HP	BB	SO	SB	CS	OBP	SLG	OPS	Е
NLWC	WSH vs. MIL	.000	1	3	0	0	0	0	0	0	0	0	0	0	0	0	0	0	.000	.000	.000	0
NLDS	WSH vs. LAD	.167	4	6	0	1	1	0	0	0	2	0	1	0	0	1	0	0	.143	.167	.310	0
NLCS	WSH vs. STL	_	0	0	0	0	0	0	0	0	0	0	0	0	0	0	0	0	_	_	_	0
WS	WSH vs. HOU	.286	7	21	1	6	7	1	0	0	3	1	0	0	1	9	0	0	.318	.333	.652	0
TOTAL	S	.233	12	30	1	7	8	1	0	0	5	1	1	0	1	10	0	0	.250	.267	.517	0

ALL-STAR GAME RECORD

YEAR CLUB, SITE	AVG	G	AB	R	Н	TB	2B	3B	HR	RBI	SH	SF	HP	BB	SO	SB	CS	OBP	SLG	OPS	E
2011 CLE, ARI	.000	1	2	0	0	0	0	0	0	0	0	0	0	0	1	0	0	.000	.000	.000	0
2012 CLE, KCR	.000	1	1	0	0	0	0	0	0	0	0	0	0	1	0	0	0	.500	.000	.500	0
TOTALS	.000	2	3	0	0	0	0	0	0	0	0	0	0	0	0	0	0	.250	.000	.250	0

CAREER

Slick fielding, dependable, versatile infielder returns to the Nationals on a one-year contract after signing with the club on Aug. 6, 2019...Is a two-time All-Star (2011, 2012)...Has played shortstop (1078 G), second base (365 G), third base (165 G) and first base (3 G) in his 13 Major League seasons.

201

Hit .323 with 10 doubles, one triple, six home runs, 40 RBI, 19 walks and 24 runs scored in 38 games with the Nationals after signing with the club on Aug. 6 of last season... In 131 games between the Texas Rangers and the Nationals, Cabrera recorded 91 RBI, just one short of his career-best of 92 RBI in 2011...His 40 RBI from Aug. 6 through the end of the season were tied for third in the National League and tied for seventh in all of Major League Baseball...He also ranked in the National League in on-base percentage (7th, .404) and batting average (8th, .323) from Aug. 6 through the end of

AWARDS AND HONORS

2019..... World Series Champion (WSH)
2016.... National League Player of the Week (Aug. 28)
2012..... American League All-Star at KCR
2011.... American League All-Star at ARI
2011.... Cleveland's Heart and Hustle Award Winner (MLBPAA)
2011.... American League Player of the Week (April 10)
2008... American League Player of the Week (Sept. 14)
2007.... Cleveland's Minor League Player of the Year
2007... Cleveland's No. 15 prospect, per Baseball America
2006.... Seattle's No. 6 prospect, per Baseball America

2005..... Seattle's No. 11 prospect, per Baseball America

the season...Posted a .452 slugging percentage from the left side of the plate in 2019...Of his 44 extra-base hits, 33 (17 2B, 3B, 15 HR) came as a left-handed batter...Appeared exclusively at third base during his time with Texas, appearing in 93 games (90 starts)...In 38 games with Washington, he spent time at second base (31 G), third base (5 G) and first base (3 G).

2018

Combined to hit .262 with a career-high 36 doubles, one triple, 23 homers, 75 RBI, 41 walks and 68 runs scored in 147 games between New York and Philadelphia...His 36 doubles ranked 10th in the National League...Tied a career-high with 60 extra-base hits...Was one of nine MLB players with at least five HR and 17 RBI in both March/April and May (Baez, Betts, Harper, Judge, Machado, J.D. Martinez, Story, Trout).

201

Hit. 280 with 32 doubles, 14 homers, 59 RBI, 50 walks and 66 runs scored in his second season with the Mets...Hit .307 with 21 doubles, six homers and 35 RBI in 72 games after the All-Star break...Recorded a .392 average vs. LHP, 2nd-best in NL vs. lefties behind Nolan Arenado (.420).

2016

Produced career highs in slugging percentage (.474) and OPS (.810) in his first season with the Mets...His 23 HR were most since 2011...Hit 22 HR as a shortstop (one as pinch-hitter on 9/1 vs. MIA) to set a Mets franchise record at the position (prev. 19 by José Reyes in 2006).

2015

In his lone season with the Tampa Bay Rays, hit .265 with 28 doubles, five triples, 15 homers, 58 RBI, 36 walks and 66 runs scored in 143 games... Recorded 1,000th career hit on May 13 vs. New York (AL) and 500th career RBI on Sept. 20 vs. Baltimore.



2014 =

Began his eighth season with the Cleveland Indians before being acquired by the Nationals at the non-waiver trade deadline...Hit .241 with 31 doubles, four triples, 14 homers, 61 RBI, 49 walks and 74 runs scored in 146 games between the two stops...Recorded a .995 fielding pct. (1 E/206 TC) at second base after the trade, this after not playing the position since 2009.

2013

In final full season with Cleveland, ranked second among American League shortsops with 14 homers and ranked fifth with 60 RBI...Missed 19 G due to right quad strain sustained June 3 at New York (AL) running out a ground ball...Played for Venezuela in 2013 World Baseball Classic.

2012

Earned his second consecutive American League All-Star nod...Ranked first among American League shortstops in slugging (.425) and OPS (.765), tied for first in doubles and second in home runs.

2011

Named an American League All-Star for the first time and earned his first career Silver Slugger award...Set career highs in hits (165), runs (87), HR (25), RBI (92), and total bases (278).

2010 :

Was limited to 97 games after missing two months (5/19-7/20) with a fractured left forearm suffered on May 17 at Tampa Bay when colliding with Jhonny Peralta...Hit .276 with 16 doubles, one triple, three homers, 29 RBI, 25 walks and 39 runs scored.

2009

Set career high with 42 doubles, and also posted personal bests with a .308 batting average and .361 on-base percentage...His 42 doubles were T11th in the American League...Spent most of June on the DL with a left shoulder subluxation, missing 22 games after suffering the injury on June 2 at Minnesota.

2008 =

Made the Opening Day roster for the first time, but was optioned to Triple-A Buffalo on June 9...Was recalled at All-Star break and batted .320 the rest of the way...On May 12 vs. Toronto (G2), recorded the 14th unassisted triple play in MLB history...While playing second base, he made a diving catch of a Lyle Overbay liner on a double steal...He stepped on second to retire Kevin Mench and tagged out Marco Scutaro.

2007

Made his MLB debut on Aug. 8 at Chiacgo (AL)...Recorded his first hit (double) off Mike Mussina on Aug. 11 vs. New York (AL) and first HR on Aug. 18 at Tampa Bay (Hammel)...Was named Indians Minor League Player of the Year (Lou Boudreau Award).

2006

Began the season with Triple-A Tacoma in Seattle's system before being acquired by the Cleveland Indians...Hit .249 with 23 doubles, four homers, 36 RBI, 32 walks and 53 runs scored in 112 games between the two stops.

2005

Hit .295 with 27 doubles, 10 triples, 5 homers, 59 RBI, 46 walks and 61 runs scored in 112 games between SIngle-A Wisconsin, Single-A Inland Empire and Triple-A Tacoma.

200

Appeared in 63 games for Rookie-level Everett in his first professional season.

PERSONA

Asdrúbal Jose Cabrera...Graduated from Placida Maneiro High School (VZ)...He and his wife, Lismar, have three children: sons Meyer and Liam, and daughter Ashley.

	CAREER TRANSACTIO	NS							CAREER BESTS
	2002 Signed by	SEA as a n	on-draft	ed free	agent, Au	ıg. 26.			SINGLE-GAME HITS
	2006 Acquired b	y CLE in ex	change	for INF 8	Eduardo I	Perez, Ji	une 30.		SINGLE-GAME RBI
	2014 Acquired b	y Washing	ton in ex	change	for INF Z	ach Wa	lters, July	y 31.	HITTING STREAK
	2015 Signed by	TBR as a f	ree agen	t, Jan. 1	0.				MULTI-HR GAMES (9)
	2015 Signed by	NYM as a	free ager	nt, Dec.	11.				8/1/11 at BOS (2)
	2018 Acquired b	y PHI in ex	change t	for RHP	Franklyn	Kilome,	July 27.		5/6/13 vs. OAK (2)
	2019 Signed by	TEX as a fi	ree agen	t, Jan. 2	4.				7/1/16 vs. CHI (2)
	2019 Claimed b	y Washingt	ton off w	aivers, A	Aug. 6.				8/26/16 vs. PHI (2)
	2020 Signed by	Washingto	n as a fr	ee agen	t, Jan. 8.				6/12/17 vs. CHI (2)
l ∢ l									4/10/18 at MIA (2)
<u> 22</u>	SIGNED BY								5/29/18 at ATL (2)
CABRER/	Emilio Carrasquel (Ma	ariners)							5/20/19 vs. SEA (2)
9									CAREER GRAND SLAMS (3) 4/18/09 at NYY (Claggett)
3	CAREER FIELDING								9/30/12 vs. KCR (Teaford)
	YEAR / POS.	РСТ.	G	P0	Α	Ε	TC	DP	9/25/16 vs. PHI (Hermann)
	2019/3B	.972	98	66	174	7	247	25	CAREER PINCH HOMERS (3) 9/1/16 vs. MIA (Rodney)
	2019 / 2B	1.000	31	32	59	0	91	13	9/17/17 at ATL (Ramirez)
	2019 / 1B	1.000	3	19	2	0	21	2	5/20/18 vs. ARI (De La Rosa)
	CAREER / SS	.975	1078	1465	2798	111	4373	651	CAREER WALK-OFF HOMERS (5) 8/28/10 vs. KCR (Chavez)
	CAREER / 2B	.993	365	651	961	11	1623	263	6/19/12 vs. CIN (Chapman)
	CAREER / 3B	.965	165	97	259	13	369	32	6/4/14 vs. BOS (Mujica)
	CAREER / 1B	1.000	3	19	2	0	21	2	9/22/16 vs. PHI (Ramos)
									8/31/18 vs. CHI (Cishek)



WELINGTON CASTILLO

@wellington_castillo

BORN / 2020 OPENING DAY AGE 4/24/87 San Isidro, DOM / 32

MLB SERVICE

7.104

Signed as a free agent, Jan. 30, 2020

ι

BATS RIGHT

THROWS RIGHT

HEIGHT 5'10"

WEIGHT 215

LITZAS	101	CAD	CCD	DEC	nnn

ILLU CAKEEK H	KEGOKD																				
CLUB	AVG	G	AB	R	Н	TB	2B	3B	HR	RBI	SH	SF	HP	BB	SO	SB	CS	OBP	SLG	OPS	E
Boise	.167	3	6	1	1	1	0	0	0	0	1	0	0	1	0	0	0	.286	.167	.453	0
AZL Cubs	.192	7	26	4	5	5	0	0	0	0	0	0	1	1	6	0	0	.250	.192	.442	2
Peoria	.271	98	317	41	86	134	11	2	11	44	3	2	8	23	77	1	3	.334	.423	.757	15
Daytona	.273	33	121	15	33	41	8	0	0	12	0	1	1	4	23	1	0	.299	.339	.638	6
Tennessee	.298	57	198	25	59	82	11	0	4	24	2	0	6	14	50	0	0	.362	.414	.776	2
lowa	.200	1	5	0	1	1	0	0	0	1	0	0	0	0	1	0	0	.200	.200	.400	0
Tennessee	.232	95	319	27	74	123	16	0	11	39	1	0	4	15	71	1	0	.275	.386	.661	6
lowa	.255	69	239	35	61	119	17	1	13	59	1	7	6	19	58	0	2	.317	.498	.815	7
Chicago (NL)	.300	7	20	3	6	13	4	0	1	5	0	0	0	1	7	0	0	.333	.650	.983	0
Daytona	.238	12	42	6	10	16	3	0	1	7	0	1	0	6	9	0	0	.327	.381	.708	2
lowa	.286	61	227	38	65	119	9	0	15	35	0	1	3	20	57	0	0	.351	.524	.875	4
Chicago (NL)	.154	4	13	0	2	2	0	0	0	0	0	0	0	0	4	0	0	.154	.154	.308	2
AZL Cubs	.667	2	6	2	4	7	3	0	0	0	0	0	0	3	0	0	0	.778	1.167	1.945	0
lowa	.260	44	146	22	38	62	6	0	6	22	0	2	5	23	37	0	0	.375	.425	.800	8
Chicago (NL)	.265	52	170	16	45	71	11	0	5	22	0	1	2	17	51	0	0	.337	.418	.755	7
Tennessee*	.364	5	11	3	4	10	0	0	2	6	0	0	1	5	3	0	0	.588	.909	1.497	0
Chicago (NL)	.274	113	380	41	104	151	23	0	8	32	1	2	11	34	97	2	0	.349	.397	.746	10
Chicago (NL)	.237	110	380	28	90	148	19	0	13	46	2	2	7	26	102	0	0	.296	.389	.685	6
lowa*	.375	2	8	0	3	3	0	0	0	1	0	0	0	2	0	1	0	.500	.375	.875	0
Chicago (NL)	.163	24	43	5	7	15	2	0	2	5	0	0	1	3	12	0	0	.234	.349	.583	2
Seattle	.160	6	25	3	4	4	0	0	0	2	0	2	0	1	5	0	0	.179	.160	.339	0
Arizona	.255		274	34	70	136	13	1	17	50	0	3	5	21	75	0	0	.317	.496	.813	5
Arizona	.264		416	41	110	176	24	0	14	68	0	4	4	33	121	2	0	.322	.423	.745	7
	.282	96	341	44	96	167	11	0	20	53	0	2	0	22	97	0	0		.490	.813	4
Bowie*	.200	4	10	0	2	2	0	0	0	0	0	0	1	1	2	0	0	.333	.200	.533	0
Chicago (AL)	.259	49	170	17	44	69	7	0	6	15	0	0	2	9	46	1	0	.304	.406	.710	1
Charlotte*	.189	10	37	2	7	8	1	0	0	3	0	0	0	3	11	0	0	.250	.216	.466	0
Chicago (AL)	.209	72	230	19	48	96	12	0	12	41	0	2	3	16	74	0	0	.267	.417	.684	4
Birmingham*	.143	2	7	0	1	2	1	0	0	0	0	0	0	0	2	0	0		.286	.429	0
Charlotte*	.286	3	14	1	4	7	0	0	1	5	0	0	0	0	4	0	0		.500	.786	0
	.263							-			8	14			411	4	5				52
OTALS	.254	726	2462	251	626	1048	126	1	98	339	3	18	35	183	691	5	0	.313	.426	.738	48
	Boise Boise Peoria Daytona Tennessee Iowa Tennessee Iowa Chicago (NL) Daytona Iowa AZL Cubs Iowa Chicago (NL) Chicago (NL) Tennessee* Chicago (NL)	Boise	CLUB AVG B Boise .167 3 AZL Cubs .192 7 Peoria .271 98 Daytona .273 33 Tennessee .298 57 Iowa .200 1 Tennessee .232 95 Iowa .255 69 Chicago (NL) .300 7 Daytona .286 61 Chicago (NL) .154 4 AZI Cubs .667 26 Lowa .260 44 Chicago (NL) .274 113 Chicago (NL) .274 113 Chicago (NL) .237 110 Iowa* .255 52 Chicago (NL) .237 110 Chicago (NL) .237 110 Chicago (NL) .237 110 Chicago (NL) .163 24 Seattle .160 6 Arizona	CLUB AVG G AB Boise .167 3 6 AZL Cubs .192 7 26 Peoria .271 98 317 Daytona .273 33 121 Tennessee .298 57 198 Iowa .200 1 5 Tennessee .232 95 319 Iowa .255 69 239 Chicago (NL) .300 7 20 Daytona .238 12 42 Iowa .266 61 227 Chicago (NL) .154 4 13 AZL Cubs .667 2 6 Iowa .260 44 146 Chicago (NL) .274 113 380 Chicago (NL) .274 113 380 Chicago (NL) .274 113 380 Chicago (NL) .163 24 33	CLUB AVG G AB R Boise .167 3 6 1 AZL Cubs .192 7 26 1 AZL Cubs .192 7 26 1 Peoria .271 98 317 41 Daytona .273 33 121 15 Tennessee .298 57 198 25 Iowa .200 1 5 0 Tennessee .232 95 319 27 Iowa .255 69 239 35 Chicago (NL) .300 7 20 38 Daytona .286 61 227 38 Chicago (NL) .154 4 13 0 AZI Cubs .667 2 6 2 Iowa .265 52 170 16 Tennessee* .364 5 11 3 Chicago (NL) <td>CLUB AVG G AB R H Boise .167 3 6 1 1 AZL Cubs .192 7 26 4 5 Peoria .271 98 317 41 86 Daytona .273 33 121 15 33 Tennessee .298 57 198 25 59 Iowa .200 1 5 0 1 Tennessee .232 95 319 27 74 Iowa .255 69 239 35 61 Chicago (NL) .300 7 20 3 6 Daytona .286 61 227 38 65 Chicago (NL) .154 4 13 0 2 AZIL Cubs .667 2 6 2 4 Iowa .265 52 170 16 45</td> <td>CLUB AVG G AB R H TB Boise .167 3 6 1 1 1 1 AZL Cubs .192 7 26 4 5 1 1 1 Peoria .271 98 317 41 86 134 134 134 134 134 134 134 134 141 86 134 134 141 86 134 134 141 86 134 141 86 134 141 86 134 141 86 134 141 186 134 141 186 134 141 186 134 141 186 134 141 186 134 141 186 134 141 186 134 141 128 128 180 13 41 123 120 120 120 120 120 120 120 120 120</td> <td>CLUB AVG 6 AB R H TB 2B Boise .167 3 6 1 1 1 0 AZL Cubs .192 7 26 4 5 5 5 0 Peoria .271 98 317 41 86 134 11 Daytona .273 33 121 15 33 41 8 Iowa .200 1 5 0 1 1 0 Tennessee .232 95 319 27 74 123 16 Iowa .255 69 239 35 61 119 17 Chicago (NL) .300 7 20 3 6 13 4 Daytona .286 61 227 38 65 119 9 Chicago (NL) .154 4 13 0 2 2 0</td> <td>CLUB AVG G AB R H TB 2B 3B Boise .167 3 6 1 1 1 0 0 AZL Cubs .192 7 26 4 5 5 0 0 Peoria .271 98 317 41 86 134 11 2 Daytona .273 33 121 15 33 41 8 0 Tennessee .298 57 198 25 59 82 11 0 0 Iowa .205 59 319 27 74 123 16 0 Iowa .255 69 239 35 61 119 17 1 Chicago (NL) .300 7 20 3 61 13 4 0 Daytona .286 61 227 38 65 119 9 0<td>CLUB AVG 6 AB R H TB 2B 3B HR Boise .167 3 6 1 1 1 0 0 0 AZL Cubs .192 7 26 4 5 5 0 0 0 AZL Cubs .192 7 26 4 5 5 0 0 0 0 Peoria .271 98 317 41 86 134 11 2 11 Daytona .273 33 121 15 33 41 8 0 0 Iowa .200 1 5 0 1 1 0 0 0 Tennessee .232 95 319 27 74 123 16 0 11 Iowa .255 69 239 35 61 119 17 1 13 Chicago (NL</td><td>CLUB AVG G AB R H JB 2B 3B HR RBI Boise .167 3 6 1 1 1 0 0 0 0 AZL Cubs .192 7 26 4 5 5 0 0 0 0 Peoria .271 98 317 41 86 134 11 2 11 44 Daytona .273 33 121 15 33 41 8 0 0 12 Tennessee .298 57 198 25 59 82 11 0 4 24 Iowa .2055 69 239 35 61 119 17 1 13 39 Chicago (NL) .300 7 20 3 6 13 4 0 1 5 Chicago (NL) .344 413 0</td><td>CLUB AVG G AB R H TB 2B 3B HR RBI SH Boise .167 3 6 1 1 1 0 12 0 1 0 0 0 1 2 0 1 0 0 0 1 2 0 0 1 2 0 0 0 1 2 0 0 0 1 3 0 0</td><td> CLUB</td><td> CLUB</td><td> CLUB</td><td> Club</td><td> CLUB</td><td> CLUB</td><td> Club</td><td> Club</td><td> Club</td></td>	CLUB AVG G AB R H Boise .167 3 6 1 1 AZL Cubs .192 7 26 4 5 Peoria .271 98 317 41 86 Daytona .273 33 121 15 33 Tennessee .298 57 198 25 59 Iowa .200 1 5 0 1 Tennessee .232 95 319 27 74 Iowa .255 69 239 35 61 Chicago (NL) .300 7 20 3 6 Daytona .286 61 227 38 65 Chicago (NL) .154 4 13 0 2 AZIL Cubs .667 2 6 2 4 Iowa .265 52 170 16 45	CLUB AVG G AB R H TB Boise .167 3 6 1 1 1 1 AZL Cubs .192 7 26 4 5 1 1 1 Peoria .271 98 317 41 86 134 134 134 134 134 134 134 134 141 86 134 134 141 86 134 134 141 86 134 141 86 134 141 86 134 141 86 134 141 186 134 141 186 134 141 186 134 141 186 134 141 186 134 141 186 134 141 186 134 141 128 128 180 13 41 123 120 120 120 120 120 120 120 120 120	CLUB AVG 6 AB R H TB 2B Boise .167 3 6 1 1 1 0 AZL Cubs .192 7 26 4 5 5 5 0 Peoria .271 98 317 41 86 134 11 Daytona .273 33 121 15 33 41 8 Iowa .200 1 5 0 1 1 0 Tennessee .232 95 319 27 74 123 16 Iowa .255 69 239 35 61 119 17 Chicago (NL) .300 7 20 3 6 13 4 Daytona .286 61 227 38 65 119 9 Chicago (NL) .154 4 13 0 2 2 0	CLUB AVG G AB R H TB 2B 3B Boise .167 3 6 1 1 1 0 0 AZL Cubs .192 7 26 4 5 5 0 0 Peoria .271 98 317 41 86 134 11 2 Daytona .273 33 121 15 33 41 8 0 Tennessee .298 57 198 25 59 82 11 0 0 Iowa .205 59 319 27 74 123 16 0 Iowa .255 69 239 35 61 119 17 1 Chicago (NL) .300 7 20 3 61 13 4 0 Daytona .286 61 227 38 65 119 9 0 <td>CLUB AVG 6 AB R H TB 2B 3B HR Boise .167 3 6 1 1 1 0 0 0 AZL Cubs .192 7 26 4 5 5 0 0 0 AZL Cubs .192 7 26 4 5 5 0 0 0 0 Peoria .271 98 317 41 86 134 11 2 11 Daytona .273 33 121 15 33 41 8 0 0 Iowa .200 1 5 0 1 1 0 0 0 Tennessee .232 95 319 27 74 123 16 0 11 Iowa .255 69 239 35 61 119 17 1 13 Chicago (NL</td> <td>CLUB AVG G AB R H JB 2B 3B HR RBI Boise .167 3 6 1 1 1 0 0 0 0 AZL Cubs .192 7 26 4 5 5 0 0 0 0 Peoria .271 98 317 41 86 134 11 2 11 44 Daytona .273 33 121 15 33 41 8 0 0 12 Tennessee .298 57 198 25 59 82 11 0 4 24 Iowa .2055 69 239 35 61 119 17 1 13 39 Chicago (NL) .300 7 20 3 6 13 4 0 1 5 Chicago (NL) .344 413 0</td> <td>CLUB AVG G AB R H TB 2B 3B HR RBI SH Boise .167 3 6 1 1 1 0 12 0 1 0 0 0 1 2 0 1 0 0 0 1 2 0 0 1 2 0 0 0 1 2 0 0 0 1 3 0 0</td> <td> CLUB</td>	CLUB AVG 6 AB R H TB 2B 3B HR Boise .167 3 6 1 1 1 0 0 0 AZL Cubs .192 7 26 4 5 5 0 0 0 AZL Cubs .192 7 26 4 5 5 0 0 0 0 Peoria .271 98 317 41 86 134 11 2 11 Daytona .273 33 121 15 33 41 8 0 0 Iowa .200 1 5 0 1 1 0 0 0 Tennessee .232 95 319 27 74 123 16 0 11 Iowa .255 69 239 35 61 119 17 1 13 Chicago (NL	CLUB AVG G AB R H JB 2B 3B HR RBI Boise .167 3 6 1 1 1 0 0 0 0 AZL Cubs .192 7 26 4 5 5 0 0 0 0 Peoria .271 98 317 41 86 134 11 2 11 44 Daytona .273 33 121 15 33 41 8 0 0 12 Tennessee .298 57 198 25 59 82 11 0 4 24 Iowa .2055 69 239 35 61 119 17 1 13 39 Chicago (NL) .300 7 20 3 6 13 4 0 1 5 Chicago (NL) .344 413 0	CLUB AVG G AB R H TB 2B 3B HR RBI SH Boise .167 3 6 1 1 1 0 12 0 1 0 0 0 1 2 0 1 0 0 0 1 2 0 0 1 2 0 0 0 1 2 0 0 0 1 3 0 0	CLUB	Club	Club						

^{* -} Rehab Assignment

CAREER =

A veteran of 10 Major League seasons signed a Minor League contract with an invite to 2020 MLB Spring Training at the end of January...2020 marks his return to the National League after three seasons with American League clubs...His 84 home runs since the start of 2014 are tied for seventh among Major League catchers.

2019

Endured two stints on the Injured List, limiting him to 72 games for the White Sox...Was on the seven-day concussion list from May 25-June 1 and the 10-day Injured List from June 17-July 15 (strained left oblique)...Recorded his fifth 10+ home run season...Hit .209 with 12 doubles, 12 homers, 41 RBI, 16 walks and 19 runs scored.

AWARDS AND HONORS

2012..... Chicago's No. 6 prospect, per Baseball America
2011..... Pacific Coast League All-Star (mid-season)
2011..... Pacific Coast League Player of the Week (June 20)
2011..... Chicago's No. 17 prospect, per Baseball America
2010..... Chicago's No. 27 prospect, per Baseball America
2008..... Florida State League All-Star (mid-season)
2008..... SiriusXM All-Star Futures Game at NYY
2008..... Chicago's No. 15 prospect, per Baseball America

2018

Hit .249 with seven doubles, six homers, 15 RBI, nine walks and 17 runs scored in 49 games for the White Sox...Was limited after receiving an 80-game suspension for violating terms of Major League Baseball's Joint Drug Prevention and Treatment Program.

2017

Clubbed a career-high 20 home runs in 96 games during his lone season in Baltimore...His .292/.323/.490 slash line was a career best.

Set career marks in hits (110), doubles (24), RBI (68) and games played (113) in his second season with Arizona.

Hit .237 with 15 doubles, one triple, 19 homers, 57 RBI, 25 walks and 42 runs scored in 110 games between Chicago (NL), Seattle and Arizona...Began his sixth Major League season with the Cubs before being traded to the Mariners on May 19...Was acquired by Arizona on June 3.

Recorded double-digit home runs (13) for the first time in his career...Hit .237 with 19 doubles and 46 RBI, 110 games for the Cubs.

In his first full Major League season, hit .274 with 23 doubles, eight homers, 32 RBI, 34 walks and 41 runs scored for the Chicago Cubs.

Opened the season with Triple-A lowa before being recalled to Chicago at the end of April...Enjoyed two stints with the Cubs.

Spent the majority of the season with Triple-A lowa...Was named a Pacific Coast League All-Star.

Made his Major League debut on Aug. 11 at San Francisco...Collected his first hit in his first career plate appearance, a double off Barry Zito...Hit his first big league homer on Sept. 19 at Florida off Burke Badenhop.

Clubbed 11 home runs and 39 RBI in 95 games for Double-A Tennessee.

Hit .287 with 19 doubles, four homers, 37 RBI and 40 runs scored in 91 games between Single-A Daytona, Double-A Tennessee and Triple-A lowa.

Spent the entire season with Single-A Peoria...Clubbed 11 doubles and 11 home runs in 98 games.

In his first professional season, appeared in 10 games between Rookie-level Boise and the AZL Cubs.

Wellington Andres Castillo...Attended San Isidro El Bonito High School in Santo Domingo, Dominican Republic...Is married to wife, Kissairy and they have two sons: Wellington Jr. and Jeremiah.

CAREER TRANSACTIONS	
2004 Signed with CHI as a non-drafted free agent, Dec. 8.	Ī

2015. Acquired by SEA in exchange for RHP Yoervis Medina, May 19. Acquired by ARI with OF Gabriel Guerrero, RHP Dominic Leone and INF Jack Reinheimer in exchange for LHP Vidal Nuño and INF Mark Trumbo, June 3.

2016 Signed with BAL as a free agent, Dec. 16. 2017. Signed with CWS as a free agent, Dec. 1.

. Signed with Washington as a free agent, Jan. 30.

SIGNED BY

José Serra (Cubs)

CATCHEDS THROWING STATS

CASTILLO

YEAR	GS (W-L)	CCS	SBA	CS%	PB	CATCHER'S ERA
2019	46 (15-31)	7	37	18.9	9	5.61 (246 ER/395.0 IP)
CAREER	625 (253-372)	123	435	25.8	55	4.74 (2,910 ER/5526.0 IP)

CAREER FIFLDING

YEAR / POS.	PCT.	G	P0	Α	Ε	TC	DP	PB
2019 / C	.989	48	354	19	4	377	4	9
CAREER / C	.991	649	4620	397	48	5065	39	55
CAREER / 1B	_	1	0	0	0	0	0	_
_								

CAREER BESTS

. 4. 3x. last: 8/30/17 vs. SEA SINGLE-GAME HITS SINGLE-GAME RBI 5, 9/15/19 at SEA 10 games, 7/24/17-8/10/17 HITTING STREAK MIJITI-HR GAMES (7) 9/10/13 at CIN (2) 7/29/15 at SFA (2) 4/22/16 vs. PIT (2) 5/19/17 vs. TOR (2) 9/3/17 vs. TOR (2) 4/2/18 at TOR (2) 5/8/18 vs. PIT (2)

CAREER GRAND SLAMS (3). . 6/14/17 vs. BAL (Gonzalez) 6/11/19 vs. WSH (Corbin) 9/15/19 at SEA (Brennan)

CAREER PINCH HOMERS (2) 4/14/15 vs. CIN (Gregg) 8/30/19 at ATL (Jackson) CAREER WALK-OFF HOMERS (1) ... 5/19/17 vs. TOR (Grilli)



STARLIN CASTRO

Starlincastro1424

BORN / 2020 OPENING DAY AGE

3/24/90 Monte Cristi, DOM / 30

MLB SERVICE

9.150

ACQUIRED

Signed as a free agent, Jan. 7, 2020

INF

BATS RIGHT

THROWS RIGHT

HEIGHT 6'2"

WEIGHT 220

CASTRO CAREER RECORD

NO OMNEEM MEG																					
CLUB	AVG	G	AB	R	Н	TB	2B	3B	HR	RBI	SH	SF	HP	BB	SO	SB	CS	OBP	SLG	OPS	E
DSL Cubs	.299	60	221	47	66	82	6	2	2	31	2	3	4	23	24	13	2	.371	.371	.742	7
AZL Cubs	.311	51	196	33	61	91	11	5	3	22	1	1	3	14	33	6	5	.364	.464	.828	12
Daytona	.302	96	358	45	108	140	17	3	3	35	5	2	3	19	41	22	11	.340	.391	.731	32
Tennessee	.288	31	111	11	32	44	6	3	0	14	1	0	0	10	12	6	0	.347	.396	.743	7
Tennessee	.376	26	109	20	41	62	8	5	1	20	0	2	1	9	11	4	5	.421	.569	.990	5
Chicago (NL)	.300	125	463	53	139	189	31	5	3	41	4	4	6	29	71	10	8	.347	.408	.755	27
Chicago (NL)	.307	158	674	91	207	291	36	9	10	66	0	4	2	35	96	22	9	.341	.432	.773	29
Chicago (NL)	.283	162	646	78	183	278	29	12	14	78	0	5	4	36	100	25	13	.323	.430	.753	27
Chicago (NL)	.245	161	666	59	163	231	34	2	10	44	1	1	7	30	129	9	6	.284	.347	.631	22
Chicago (NL)	.292	134	528	58	154	231	33	1	14	65	0	2	4	35	100	4	4	.339	.438	.777	15
Chicago (NL)	.267	151	547	53	146	207	24	2	11	68	1	4	5	21	91	5	5	.298	.378	.676	24
New York (AL)	.270	151	577	63	156	250	29	1	21	70	- 1	5	3	24	118	4	0	.300	.433	.733	12
New York (AL)	.300	112	443	66	133	201	18	1	16	63	0	3	4	23	93	2	0	.338	.454	.792	11
Trenton*	.286	2	7	0	2	3	1	0	0	0	0	0	0	0	2	0	0	.286	.429	.715	0
Scranton/WB*	.333	6	24	4	8	11	0	0	1	2	0	0	0	1	4	0	0	.360	.458	.818	1
Miami	.278	154	593	76	165	237	32	2	12	54	0	6	0	48	124	6	4	.329	.400	.729	12
Miami	.270	162	636	68	172	277	31	4	22	86	0	9	3	28	111	2	2	.300	.436	.736	13
RS TOTALS	.310	272	1026	160	318	433	49	18	10	124	9	8	11	76	127	51	23	.361	.422	.783	64
OTALS	.280	1470	5773	665	1618	2392	297	39	133	635	7	43	38	309	1033	89	51	.319	.414	.733	192
	CLUB DSL Cubs AZL Cubs Daytona Tennessee Tennessee Chicago (NL) Tenicago (NL) New York (AL) New York (AL) Trenton* Scranton/WB* Miami Miami RS TOTALS	DSL Cubs .299 AZI. Cubs .311 Daytona .302 Tennessee .288 Tennessee .376 Chicago (NL) .300 Chicago (NL) .283 Chicago (NL) .245 Chicago (NL) .267 Chicago (NL) .267 Chicago (NL) .267 New York (AL) .270 New York (AL) .300 Trenton* .288 Scranton/WB* .333 Miami .278 Miami .278 RS TOTALS .310	CLUB AVG G DSL Cubs 299 60 AZL Cubs 311 51 Daytona 302 96 Tennessee 288 31 Tennessee 288 31 Tennessee 376 26 Chicago (NL) 300 125 Chicago (NL) 307 158 Chicago (NL) 283 162 Chicago (NL) 292 134 Chicago (NL) 292 134 Chicago (NL) 267 151 New York (AL) 300 112 Trenton* 286 2 Scranton/WB* 333 6 Miami 278 154 Miami 270 162 RS TOTALS 310 272	CLUB AVG G AB DSL Cubs 299 60 221 AZL Cubs 3311 51 196 Daytona 302 96 358 Tennessee 288 31 111 Tennessee 288 31 125 Chicago (NL) 300 125 463 Chicago (NL) 283 162 646 Chicago (NL) 245 161 666 Chicago (NL) 292 134 528 Chicago (NL) 297 151 547 New York (AL) 270 151 577 New York (AL) 300 112 443 Trenton* 286 2 7 Scranton/WB* 333 6 24 Miami 278 154 593 Mismi 270 152 636 St TOTALS 310 272 1026	CLUB AVG G AB R DSL Cubs 299 60 221 47 AZL Cubs 311 51 196 33 Daytona 302 96 358 45 Tennessee 288 31 111 11 Tennessee 376 26 109 20 Chicago (NL) 300 125 463 30 Chicago (NL) 307 158 674 91 Chicago (NL) 283 162 646 78 Chicago (NL) 283 162 646 78 Chicago (NL) 292 134 528 58 Chicago (NL) 292 134 528 58 Chicago (NL) 267 151 547 53 New York (AL) 300 112 443 66 Trenton* 286 2 7 0 Scranton/WB* 333 6 24 <	CLUB AVG G AB R H DSL Cubs .299 60 .221 47 66 AZL Cubs .311 51 .196 .33 .61 Daytona .302 .96 .358 .45 .108 Tennessee .288 .31 .111 .11 .32 Tennessee .376 .26 .109 .20 .41 Chicago (NL) .300 .125 .463 .53 .139 Chicago (NL) .283 .162 .646 .78 .183 Chicago (NL) .245 .161 .666 .78 .183 Chicago (NL) .245 .161 .666 .78 .183 Chicago (NL) .292 .134 .528 .58 .154 Chicago (NL) .267 .151 .547 .53 .146 New York (AL) .270 .151 .547 .53 .156 New York (AL)	CLUB AVG G AB R H TB DSL Cubs 299 60 221 47 66 82 AZL Cubs .311 51 96 33 3 61 91 Daytona .302 96 358 45 108 140 Tennessee .288 31 111 11 32 44 Tennessee .276 26 109 20 41 62 Chicago (NL) .300 125 463 53 139 189 Chicago (NL) .307 158 674 91 207 291 Chicago (NL) .283 162 646 78 183 278 Chicago (NL) .245 161 666 59 163 231 Chicago (NL) .270 134 528 58 154 231 Chicago (NL) .270 151 547 53 146	CLUB AVG G AB R H TB 2B DSL Cubs .299 60 221 47 66 82 6 AZL Cubs .311 51 196 33 61 91 11 Daytona .302 96 358 45 108 140 17 Tennessee .288 31 111 11 32 44 6 Tennessee .288 31 111 11 32 44 6 Chicago (NL) .300 125 463 53 139 189 31 Chicago (NL) .307 158 674 91 207 291 36 Chicago (NL) .283 162 646 78 183 278 29 Chicago (NL) .245 161 666 59 163 231 34 Chicago (NL) .292 134 528 58 154	CLUB AVG G AB R H TB 2B 3B DSL Cubs 299 60 221 47 66 82 6 2 AZL Cubs .311 51 196 33 61 91 11 5 Daytona .302 96 358 45 108 140 17 3 Tennessee .288 31 111 11 32 44 6 3 Tennessee .376 26 109 20 41 62 8 5 Chicago (NL) .300 125 463 53 139 189 31 6 9 Chicago (NL) .307 158 674 91 207 291 36 9 Chicago (NL) .283 162 646 78 183 278 29 12 Chicago (NL) .245 161 666 59 163	CLUB AVG G AB R H TB 2B 3B HR DSL Cubs .299 60 221 47 66 82 6 2 2 AZL Cubs .311 51 196 33 61 91 11 5 3 Daytona .302 96 358 45 108 140 17 3 3 Tennessee .288 31 111 11 32 44 6 3 0 Tennessee .376 26 109 20 41 62 8 5 1 Chicago (NL) .300 125 463 53 139 189 31 5 3 10 Chicago (NL) .307 158 674 91 207 291 36 9 10 Chicago (NL) .283 162 646 78 183 278 29 12	CLUB AVG G AB R H TB 2B 3B HR RBI DSL Cubs 299 60 221 47 66 82 6 2 2 31 AZL Cubs .311 51 196 33 61 91 11 5 3 22 Daytona .302 96 358 45 108 140 17 3 3 3 3 3 3 14 62 8 5 1 20 14 62 8 5 1 20 Chicago (NL) .300 125 463 53 139 189 31 5 3 41 60 8 5 1 20 Chicago (NL) .300 125 463 53 139 189 31 5 3 14 60 60 60 18 231 34 2 20 10 66 60	CLUB AVG G AB R H TB 2B 3B HR RBI SH DSL Cubs .299 60 221 47 66 82 6 2 2 31 2 AZL Cubs .311 51 196 33 61 91 11 5 3 22 12 Daytona .302 96 358 45 108 140 17 3 3 22 1 Tennessee .288 31 111 11 32 44 6 3 0 14 1 Tennessee .376 26 109 20 41 62 8 5 1 20 0 Chicago (NL) .300 125 463 53 139 189 31 5 3 41 4 Chicago (NL) .307 158 674 91 207 291 36	CLUB AVG G AB R H TB 2B 3B HR RBI SH SF DSL Cubs .299 60 221 47 66 82 6 2 2 31 2 3 AZL Cubs .311 51 196 33 61 91 11 5 3 22 1 1 Daytona .302 96 358 45 108 140 17 3 3 22 1 1 Jennessee .288 31 111 11 32 44 6 3 0 14 1 0 Tennessee .376 26 109 20 41 62 8 5 1 20 0 2 2 1 40 0 2 0 2 1 1 4 4 0 0 2 1 1 0 0 <td< th=""><th>CLUB AVG 6 AB R H TB 2B 3B HR RBI SF HP DSL Cubs .299 60 221 47 66 82 6 2 2 31 2 3 4 AZL Cubs .311 51 196 33 61 91 11 5 3 22 1 1 3 Daytona .302 96 358 45 108 140 17 3 3 35 5 2 3 1 10 0 0 1 4 6 3 0 14 1 0 0 0 1 6 8 5 1 20 0 2 1 1 0 0 1 6 3 0 14 1 0 0 0 0 0 0 4 4 2 2 1 2 1</th><th>CLUB AVG G AB R H TB 2B 3B HR RBI SH FF HP BB DSL Cubs 2.99 60 221 47 66 82 6 2 2 31 2 3 4 23 AZL Cubs .311 51 196 33 61 91 11 5 3 22 1 1 3 14 Daytona .302 96 358 45 108 140 17 3 3 25 5 2 3 14 Tennessee .288 31 111 11 32 44 6 3 0 14 1 0 0 10 Tennessee .3876 26 109 20 41 62 8 5 1 20 0 2 1 9 Chicago (NL) .300 158 674</th><th>CLUB AVG G AB R H TB 28 3B HR RBI SH SF HP BB SO DSL Cubs .299 60 221 47 66 82 6 2 2 31 2 3 4 23 24 AZL Cubs .311 51 196 33 61 91 11 5 3 22 1 1 3 14 33 Daytona .302 96 358 45 108 140 17 3 3 35 5 2 3 19 41 Tennessee .288 31 111 11 32 44 6 3 0 14 1 0 0 12 12 Tennessee .287 26 109 20 41 62 8 5 1 20 0 2 1 9 11</th><th>CLUB AVG G AB R H TB 2B 3B HR RBI SI HP BB SO SB DSL Cubs 2.99 60 221 47 66 82 6 2 2 31 2 3 4 23 24 13 AZL Cubs .311 51 196 33 61 91 11 5 3 22 1 1 3 14 32 24 12 Daytona .302 96 358 45 108 140 17 3 3 5 5 2 3 19 41 22 Tennessee .288 31 111 11 32 44 6 3 0 14 1 0 0 10 12 6 Tennessee .380 125 48 5 1 20 0 2 1 9</th><th>CLUB AVG G AB R H TB 2B 3B HR RBI SH F HP BB SO SB CS DSL Cubs 299 60 221 47 66 82 6 2 2 31 2 3 4 23 24 13 2 AZL Cubs .311 51 196 33 61 91 11 5 3 22 1 1 31 14 33 6 5 Daytona .302 96 358 45 108 140 17 3 3 5 5 3 19 41 22 11 Tennessee .288 31 111 11 32 44 6 3 0 14 1 0 0 10 12 6 0 Chicago (NL) .300 158 674 91 207 23</th><th>CLUB AVG G AB R H TB 2B 3B HR RBI SF HP BB SO SB CS OBP DSL Cubs 2.99 60 221 47 66 82 6 2 2 31 2 3 4 23 24 13 2 374 AZL Cubs 3.31 51 196 33 61 91 11 5 3 22 1 1 3 14 23 24 13 3 6 5 364 Daytona 302 96 358 45 108 140 17 3 3 5 5 3 19 41 62 3.47 Tennessee 288 31 111 11 32 44 6 3 0 14 1 0 0 10 12 6 0 347 Tennessee</th></td<> <th>CLUB AVG G AB R H TB 2B 3B HR RBI SH FR BB SO SB CS OBP SLG DSL Cubs 2.99 60 2.21 47 66 82 6 2 2 31 2 3 4 23 24 13 2 3.71 .371 AZL Cubs .311 51 196 33 61 91 11 5 3 22 1 1 3 6 5 .364 .464 Daytona .302 96 358 45 108 140 17 3 3 5 5 3 19 41 22 11 .344 .62 8 5 1 20 0 2 1 9 11 4 5 .421 .569 Chicago (NL) .300 125 463 53 139 189</th> <th>CLUB AVG G AB R H IB 2B 3B HR RBI SH FHP BB SO SB CS 0BP SLG OPS DSL Cubs 299 60 221 47 66 82 6 2 2 31 2 3 4 23 24 13 2 371 .712 .712 AZL Cubs .311 51 196 33 61 91 11 5 3 22 1 1 3 14 33 6 5 .364 .464 .828 Daytona .302 96 358 45 108 140 17 3 3 25 5 3 19 41 4 .60 3 0 14 1 0 0 10 12 6 0 .347 .396 .743 Tennessee .288 31 111 11</th>	CLUB AVG 6 AB R H TB 2B 3B HR RBI SF HP DSL Cubs .299 60 221 47 66 82 6 2 2 31 2 3 4 AZL Cubs .311 51 196 33 61 91 11 5 3 22 1 1 3 Daytona .302 96 358 45 108 140 17 3 3 35 5 2 3 1 10 0 0 1 4 6 3 0 14 1 0 0 0 1 6 8 5 1 20 0 2 1 1 0 0 1 6 3 0 14 1 0 0 0 0 0 0 4 4 2 2 1 2 1	CLUB AVG G AB R H TB 2B 3B HR RBI SH FF HP BB DSL Cubs 2.99 60 221 47 66 82 6 2 2 31 2 3 4 23 AZL Cubs .311 51 196 33 61 91 11 5 3 22 1 1 3 14 Daytona .302 96 358 45 108 140 17 3 3 25 5 2 3 14 Tennessee .288 31 111 11 32 44 6 3 0 14 1 0 0 10 Tennessee .3876 26 109 20 41 62 8 5 1 20 0 2 1 9 Chicago (NL) .300 158 674	CLUB AVG G AB R H TB 28 3B HR RBI SH SF HP BB SO DSL Cubs .299 60 221 47 66 82 6 2 2 31 2 3 4 23 24 AZL Cubs .311 51 196 33 61 91 11 5 3 22 1 1 3 14 33 Daytona .302 96 358 45 108 140 17 3 3 35 5 2 3 19 41 Tennessee .288 31 111 11 32 44 6 3 0 14 1 0 0 12 12 Tennessee .287 26 109 20 41 62 8 5 1 20 0 2 1 9 11	CLUB AVG G AB R H TB 2B 3B HR RBI SI HP BB SO SB DSL Cubs 2.99 60 221 47 66 82 6 2 2 31 2 3 4 23 24 13 AZL Cubs .311 51 196 33 61 91 11 5 3 22 1 1 3 14 32 24 12 Daytona .302 96 358 45 108 140 17 3 3 5 5 2 3 19 41 22 Tennessee .288 31 111 11 32 44 6 3 0 14 1 0 0 10 12 6 Tennessee .380 125 48 5 1 20 0 2 1 9	CLUB AVG G AB R H TB 2B 3B HR RBI SH F HP BB SO SB CS DSL Cubs 299 60 221 47 66 82 6 2 2 31 2 3 4 23 24 13 2 AZL Cubs .311 51 196 33 61 91 11 5 3 22 1 1 31 14 33 6 5 Daytona .302 96 358 45 108 140 17 3 3 5 5 3 19 41 22 11 Tennessee .288 31 111 11 32 44 6 3 0 14 1 0 0 10 12 6 0 Chicago (NL) .300 158 674 91 207 23	CLUB AVG G AB R H TB 2B 3B HR RBI SF HP BB SO SB CS OBP DSL Cubs 2.99 60 221 47 66 82 6 2 2 31 2 3 4 23 24 13 2 374 AZL Cubs 3.31 51 196 33 61 91 11 5 3 22 1 1 3 14 23 24 13 3 6 5 364 Daytona 302 96 358 45 108 140 17 3 3 5 5 3 19 41 62 3.47 Tennessee 288 31 111 11 32 44 6 3 0 14 1 0 0 10 12 6 0 347 Tennessee	CLUB AVG G AB R H TB 2B 3B HR RBI SH FR BB SO SB CS OBP SLG DSL Cubs 2.99 60 2.21 47 66 82 6 2 2 31 2 3 4 23 24 13 2 3.71 .371 AZL Cubs .311 51 196 33 61 91 11 5 3 22 1 1 3 6 5 .364 .464 Daytona .302 96 358 45 108 140 17 3 3 5 5 3 19 41 22 11 .344 .62 8 5 1 20 0 2 1 9 11 4 5 .421 .569 Chicago (NL) .300 125 463 53 139 189	CLUB AVG G AB R H IB 2B 3B HR RBI SH FHP BB SO SB CS 0BP SLG OPS DSL Cubs 299 60 221 47 66 82 6 2 2 31 2 3 4 23 24 13 2 371 .712 .712 AZL Cubs .311 51 196 33 61 91 11 5 3 22 1 1 3 14 33 6 5 .364 .464 .828 Daytona .302 96 358 45 108 140 17 3 3 25 5 3 19 41 4 .60 3 0 14 1 0 0 10 12 6 0 .347 .396 .743 Tennessee .288 31 111 11

^{* -} Rehab Assignment

2015 POSTSEASON

RD.	CLUB, OPP	AVG	G	AB	R	Н	TB	2B	3B	HR	RBI	SH	SF	HP	BB	SO	SB	CS	OBP	SLG	OPS	E
NLWC	CHI vs. PIT	.000	1	4	0	0	0	0	0	0	0	0	0	0	0	0	0	0	.000	.000	.000	0
NLDS	CHI vs. STL	.286	4	14	2	4	7	0	0	1	1	0	0	0	1	0	0	0	.333	.500	.833	0
NLCS	CHI vs. NYM	.125	4	16	0	2	3	1	0	0	1	0	0	0	0	1	0	0	.125	.188	.313	0
TOTAL	.S	.176	9	34	2	6	10	1	0	1	2	0	0	0	1	1	0	0	.200	.294	.494	0

2017 POSTSEASON

RD.	CLUB, OPP	AVG	G	AB	R	Н	TB	2B	3B	HR	RBI	SH	SF	HP	ВВ	SO	SB	CS	OBP	SLG	OPS	Е
ALWC	NYY vs. MIN	.000	1	4	0	0	0	0	0	0	0	0	0	0	0	1	0	0	.000	.000	.000	0
ALDS	NYY vs. CLE	.273	5	22	3	6	8	2	0	0	1	0	0	0	1	5	0	0	.304	.364	.668	0
ALCS	NYY vs. HOU	.208	7	24	2	5	6	1	0	0	0	0	0	1	1	8	0	0	.269	.250	.519	2
TOTAL	2	220	13	50	5	11	14	3	0	0	1	n	n	1	2	14	Λ	Λ	264	280	544	2

ALL-STAR GAME RECORD

YEAR CLUB, SITE	AVG	G	AB	R	Н	TB	2B	3B	HR	RBI	SH	SF	HP	BB	SO	SB	CS	OBP	SLG	OPS	E
2011 NL, ARI	.000	1	1	0	0	0	0	0	0	0	0	0	0	0	1	2	0	.000	.000	.000	0
2012 NL, KC	.000	1	1	0	0	0	0	0	0	0	0	0	0	0	0	0	0	.000	.000	.000	0
2014 NL, MIN	.000	1	1	0	0	0	0	0	0	0	0	0	0	0	1	0	0	.000	.000	.000	0
2017 AL, MIA	_	0	0	0	0	0	0	0	0	0	0	0	0	0	0	0	0	_	_	_	0
TOTALS	.000	3	3	0	0	0	0	0	0	0	0	0	0	0	2	2	0	.000	.000	.000	0

CAREER

Veteran, consistent, versatile infielder signed a two-year contract with the Nationals in early January 2020...Is a four-time All-Star...Although a veteran of 10 Major League seasons, the 2020 campaign will be his age-30 season...Castro made his Major League debut in 2010 at the age of 20 years old...Entering 2020, his 1,617 career hits are tied for the fourth-most among active Major Leaguers since the start of the 2010 season...After spending his first five Major League seasons (2010-14) as the everyday shortstop for the Cubs, Castro saw brief action at second base in 2015 (38 games) before transitioning to the position full-time for the 2016 season...Over the last four seasons (2016-19), Castro has appeared at second base (526 games), third base (45 games) and shortstop (6 games).

AWARDS AND HONORS

2017 American League All-Star at I	MIA
2014 National League All-Star at M	IIN
2012 National League All-Star at K	C

2011..... National League Player of the Week (Aug. 7)

2011..... National League All-Star at ARI

2011..... National League Player of the Week (April 3) 2010..... Chicago's No. 1 prospect, per *Baseball America* 2009..... Chicago's No. 7 prospect, per *Baseball America*

2009..... SiriusXM All-Star Futures Game at STL

2019 =

Set career marks with 22 home runs and 86 RB1...Hit .270 with 31 doubles, four triples, 28 walks, 68 runs scored, a .300 on-base percentage and a .436 slugging percentage in his 10th Major League season...Was one of five players in Major League Baseball to appear in all 162 games...Led the Miami Marlins and ranked tied for 10th in the National League with 172 hits...From July 2 through the end of the season, he ranked in Major League Baseball in batting average (7th, .313) and in the National League in slugging percentage (5th, .565), RBI (T9th, 53) and home runs (T11th, 17).

2018

In his first season with Miami, hit .278 with 32 doubles, two triples, 12 homers, 54 RBI, 48 walks and 76 runs scored in 154 games...His 165 hits, ranked 14th in the National League...Recorded 25 infield hits, tied for fourth-most in the National League, and tied for ninth in MLB...Finished second among NL second basemen in hits, behind Scooter Gennett (178)...His average (.280) ranked second among NL second basemen, behind Gennett (.314)... Led the Marlins with 47 multi-hit games, which ranked tied for 12th in the National League...Hit his 100th career home run on May 5 at Cincinnati.

2017

Earned his fourth career All-Star selection, first in the American League...Was first All-Star selection as a second baseman, as three previous were as shortstop...Did not participate due to injury...Hit. 300 with 18 doubles, one triple, 16 homers, 63 RBI, 23 walks and 66 runs scored in 112 games...Recorded at-least one hit in 24 of team's first 28 games (through May 6), becoming first Yankee to do so since Derek Jeter (24) and Alex Rodriguez (24) in 2007.

2016

Hit a then career-high 21 home runs in his first season with the Yankees...Hit .270 with 29 doubles, 21 home runs and 70 RBI in 151 games...Led team in hits, multi-hit games (41) and three-plus hit games (12), and tied for team lead in RBI (also Didi Gregorius)...Recorded his highest extra-base hit total (51, 29 doubles, 1 triple, 21 HR) since 2012 (55)...Became fourth second baseman in Yankees history to hit 20 home runs in a season (Robinson Canó-5 times, Joe Gordon-4 times, Alfonso Soriano-twice).

2015

Hit .265 with 23 doubles, two triples, 11 homers, 69 RBI, 21 walks and 52 runs scored in 151 games in his final season with the Chicago Cubs... Recorded three walk-off hits: an 11th-inning single on April 18 vs. San Diego, a ninth-inning single on June 13 vs. Cincinnati and an 11th-inning single on June 14 vs. Cincinnati...Became first Cub to record walk-off RBI in consecutive team games since Hall of Famer Ron Santo in 1966.

201

Earned his third career National League All-Star nod... Named to three All-Star Games as a Cub (2011, '12 and '14), becoming only the third shortstop in franchise history to be selected to at least three All-Star teams, joining Ernie Banks (nine times as a SS) and Don Kessinger (six times)...Hit .292 with 33 doubles, one triple, 14 homers, 35 walks and 58 runs scored...His .438 slugging percentage was a then career high.

2013

Led NL in at-bats (666), hitting .245 with 34 doubles, 10 home runs, 44 RBI and 59 runs scored in 161 games...Led NL in at-bats in three consecutive seasons from 2011-13, becoming just one of three NL players since 1900 to do so, joining Philadelphia's Dave Cash (1974-76) and the Cubs' Sparky Adams (1925-27)...Did not play on June 25, snapping streak of 269 consecutive games played since Aug. 23, 2011...Was longest streak by a Cub since Sammy Sosa played in 388 straight games from 1998-2000.

2012

Selected to his second consecutive All-Star team...Played in all 162 games...Hit .283 with 29 doubles, 12 triples, 14 homers, 78 RBI, 36 walks, 25 stolen bases and 78 runs scored...His 78 RBI led Major League shortstops and were most by a Cubs shortstop since Ernie Banks in 1961 (80)... Became first player in franchise history to play at shortstop in all 162 games in a season and set franchise record with 161 starts at position (surpassing previous single-season mark of 158 starts at SS by Ivan DeJesus in 1978 and Don Kessinger in 1968)...Was first Cubs infielder to appear in all 162 games in a season since Hall of Fame third baseman Ron Santo in 1968.

2011

Named to first career All-Star Game...At age 21, became youngest All-Star in Cubs history and youngest player to ever lead the National League in hits... Established career highs in average (.307), runs scored (91), hits (207) and doubles (36) in his first full season with Cubs in 2011...Led NL and ranked fourth in Majors in hits...Tallied 57 multi-hit games, ited for NL lead the Matt Kemp, Hunter Pence and Jose Reyes...Among NL leaders, led in at-bats, tied for fifth in triples and ranked ninth with 291 total bases...Began season as youngest player in Majors...Became 10th player in Modern Era (since 1900) to collect at least 200 hits at age 21-years-or-younger.

2010

Made his Major League debut and finished fifth in the National League Rookie of the Year voting...Hit .300 with 31 doubles, five triples, three homers, 41 RBI, 29 walks, 10 stolen bases and 53 runs scored in 125 games...Had contract selected on May 7 and made Major League debut that night at Cincinnati...Hit a three-run home run off Homer Bailey in first career plate appearance...Also hit a three-run triple en route to a six-RBI game, the most RBI recorded by any player in his first Major League game...Was the first player born in 1990s to appear in a Major League game.

Hit .296 with 23 doubles, six triples, three homers, 49 RBI, 29 walks, 28 stolen bases and 56 runs scored in 127 games between Single-A Daytona and Double-A Tennessee...Was selected to participate in the SiriusXM All-Star Futures Game.

In his first domestic season, hit .311 with 11 doubles, five triples, three homers, 22 RBI and 33 runs scored in 51 games with the Arizona Cubs.

2007

In his first professional season, hit .299 in 60 games with the DSL Cubs.

Starlin de Jesús Castro...Has two sons and one daughter...His former Cubs' teammate Alfonso Soriano, is his son Starlin Jr.'s godfather.

	CAREER TRANSACTI	ONS													
	2006 Signed b	y CHI as a no	n-draft	ed free a	gent, Oc	t. 25.									
	2015 Acquired	by NYY in ex	change	for RHP	Adam W	arren ai	nd a play	er to be							
	named I	ater (INF Brer	ndan Ry	an), Dec	. 8.										
	2017 Acquired	by MIA along	with R	HP Jorge	Guzmar	and IN	F Jose D	evers in							
	exchang	e for OF Gian	carlo St	anton, D	ec. 11.										
	2020 Signed with Washington as a free agent, Jan. 7.														
		Ť													
,	SIGNED BY														
1	José Serra (Cubs)														
	Jose Serra (Cubs)														
	CAREER FIELDING														
	CAREER FIELDING YEAR / POS.	PCT.	G	P0	A	E	TC	DP							
		<i>PCT.</i> .979	<i>G</i> 117	<i>P0</i>	A 249	<i>E</i> 9	<i>TC</i> 435	<i>DP</i> 63							
	YEAR / POS.														
	YEAR / POS. 2019 / 2B	.979	117	177	249	9	435	63							
	YEAR / POS. 2019 / 2B 2019 / 3B	.979 .963	117 45	177 27	249 76	9	435 107	63							
	YEAR / POS. 2019 / 2B 2019 / 3B 2019 / SS	.979 .963 1.000	117 45 3	177 27 2	249 76 3	9 4 0	435 107 5	63 8 0							

ITTING STREAK		
NULTI-HR GAMES (5)		
	4/27/14 at MIL (2)	
	9/18/15 vs. STL (2)	
	8/22/16 at SEA (2)	
	8/23/19 vs. PHI (2)	
AREER GRAND SLAMS (1)		
AREER PINCH HOMERS	None	
AREER WALK-OFF HOMER	S (1) 6/22/16 vs. COL (Motte)	
	.,,,	





CORBIN

@patrickcorbin46

@PatrickCorbin46

er dariekeorbiir ro

BORN / 2020 OPENING DAY AGE 7/19/89 Clay, NY / 30

MLB SERVICE

7.105

ACQUIRED

Signed as a free agent, Dec. 7, 2018

LHP

BATS LEFT

THROWS LEFT

HEIGHT 6'3"

WEIGHT 210

CORBIN	

OUND	IN CANEER REC	UILL	,																		
YEAR	CLUB	W	L	ERA	G	GS	CG	SHO	SV	IP	Н	R	ER	HR	HB	BB	SO	SO/9	WP	BK	BAA
2009	Orem	4	2	5.05	13	12	0	0	0	46.1	59	34	26	6	0	11	46	8.9	6	1	.291
2010	Cedar Rapids	8	0	3.86	9	9	0	0	0	58.1	52	28	25	2	3	10	42	6.5	4	1	.245
	Rancho Cucamonga	5	3	3.88	11	11	0	0	0	60.1	57	29	26	7	1	18	64	9.5	6	0	.247
	Visalia	0	1	1.38	8	8	0	0	0	26.0	17	4	4	1	0	9	30	10.4	0	0	.189
2011	Mobile	9	8	4.21	26	26	1	1	0	160.1	172	78	75	15	12	40	142	8.0	16	1	.275
2012	Mobile	2	0	1.67	4	4	0	0	0	27.0	22	5	5	0	1	8	25	8.3	2	0	.234
	Arizona	6	8	4.54	22	17	0	0	1	107.0	117	56	54	14	4	25	86	7.2	1	0	.280
	Reno	3	2	3.44	9	9	0	0	0	52.1	57	24	20	4	1	15	55	9.5	1	0	.274
2013	Arizona	14	8	3.41	32	32	3	0	0	208.1	189	81	79	19	9	54	178	7.7	13	0	.240
2014									D	ID NOT PIT	CH / Inj	ured									
2015	Visalia*	0	1	54.00	1	1	0	0	0	0.2	4	4	4	0	0	2	0	0.0	0	0	.667
	Mobile*	1	0	2.76	3	3	0	0	0	16.1	13	6	5	1	1	5	11	6.1	1	0	.220
	Arizona	6	5	3.60	16	16	0	0	0	85.0	91	34	34	9	2	17	78	8.3	4	0	.272
2016	Arizona	5	13	5.15	36	24	0	0	1	155.2	177	109	89	24	5	66	131	7.6	9	0	.286
2017	Arizona	14	13	4.03	33	32	0	0	0	189.2	208	97	85	26	3	61	178	7.5	10	0	.276
2018	Arizona	11	7	3.15	33	33	1	1	0	200.0	162	70	70	15	5	48	246	11.1	8	0	.218
2019	Washington	14	7	3.25	33	33	1	1	0	202.0	169	81	73	24	3	70	238	10.6	4	0	.227
MINO	RS TOTALS	32	17	3.82	84	83	1	1	0	447.2	453	212	190	36	19	118	415	8.3	36	3	.262
MLB T	OTALS	70	61	3.80	205	187	5	2	2	1147.2	1113	528	484	131	31	341	1135	8.9	49	0	.253

^{* -} Rehab Assignment

CAREER BATTING RECORD

ONKEEK DATTING KE	LUUIND																				
YEAR CLUB	AVG	G	AB	R	Н	TB	2B	3B	HR	RBI	SH	SF	HP	BB	SO	SB	CS	OBP	SLG	OPS	Ε
2019 Washington	.092	31	65	3	6	7	1	0	0	4	4	0	0	3	27	0	0	.132	.108	.240	0
MLB TOTALS	.154	198	357	29	55	70	9	3	0	23	31	0	1	18	145	0	1	.197	.196	.393	4

2019 POSTSEASON

RD. CLUB, OPP.	W	L	ERA	G	GS	CG	SHO	SV	IP	Н	R	ER	HR	HB	BB	SO	SO/9	WP	BK	BAA
NLWC WSH vs. MIL	0	0	0.00	0	0	0	0	0	0.0	0	0	0	0	0	0	0	0.0	0	0	.000
NLDS WSH vs. LAD	0	2	7.88	3	1	0	0	0	8.0	7	8	7	0	1	7	14	15.8	0	0	.219
NLCS WSH vs. STL	1	0	6.75	2	1	0	0	0	5.1	4	4	4	1	0	3	12	20.3	0	0	.200
WS WSH vs. HOU	1	1	3.60	3	1	0	0	0	10.0	10	4	4	1	0	2	10	9.0	0	0	.263
TOTALS	2	3	5.79	8	3	0	0	0	23.1	21	16	15	2	1	12	36	13.9	0	0	.233

ALL-STAR GAME RECORD

YEAR CLUB, SITE	W	L	ERA	G	GS	CG	SHO	GF	SV	IP	Н	R	ER	HR	HB	BB	SO	WP	BK	BAA
2013 NL at NYM	0	1	9.00	1	0	0	0	0	0	1.0	2	1	1	0	0	0	0	0	0	.500
2018 NL at WSH									DI	D NOT P	ITCH									
TOTALS	0	1	9.00	1	0	0	0	0	0	1.0	2	1	1	0	0	0	0	0	0	.500

CAREER =

Left-handed pitcher signed a six-year contract with the Nationals on Dec. 7, 2018...In his first season with the Nationals, he matched a career-high with 14 wins and his 3.25 ERA was the second-best of his career...Is a two-time National League All-Star (2018, 2013)...In six seasons with the Arizona Diamondbacks, he went 56-54 with a 3.91 ERA in 172 games (154 starts)...He left Arizona ranked third in Diamondbacks history in starts, strikeouts (897) and innings pitched (945.2)...His 56 wins ranked fourth in the club's history.

STRIKEOUTS - MLB SINCE 2018								
Rk.	Player	Strikeouts						
1.	Gerrit Cole	602						
2.	Justin Verlander	590						
3.	Max Scherzer	543						
4.	Jacob deGrom	524						
5.	Patrick Corbin	484						

STR	IKEOUTS BY MLB LH	P - SINCE 2018
Rk.	Player	Strikeouts
1.	Patrick Corbin	484
2.	Chris Sale	455
3.	Robbie Ray	400
4.	Matthew Boyd	397
5.	James Paxton	394

ERA BY MLB LHP - SINCE 2018									
Rk.	Player	ERA							
1.	Clayton Kershaw	2.89							
2.	Patrick Corbin	3.20							
3.	Chris Sale	3.21							
4.	Madison Bumgarner	3.66							
5.	Dallas Keuchel	3.74							

2019

Ranked in the National League in strikeouts (4th, 238), innings (5th, 202.0), fWAR (6th, 4.8), ERA (8th, 3.25) and strikeouts per 9.0 IP (8th, 10.60)...His 238 strikeouts ranked first among National League left-handed pitchers...In 16 starts at home, he went 8-2 with a 2.40 ERA and 125 strikeouts...He gave up two earned runs or less in 13 of the 16 starts...His 2.40 home ERA ranked sixth in Major League Baseball, fifth in the National League and third in a season in Nationals history (2005-pres.)... Held opposing left-handed hitters to a .248 slugging percentage (2 2B, 2 HR) and .190 batting average (26-for-137), the best marks among Major League left-handed starting pitchers...Went 7-2 with a 3.15 ERA in 15 starts post All-Star break...According to Statcast, he threw his slider 37.1% of the time in 2019, an average of 37 per start (most: 51 on 5/4 at PHI and 7/19 at ATL)...161 of his 238 strikeouts were via the slider, the most in MLB in 2019 (Justin Verlander, 2nd/127)...Generated 342 swings and misses with the slider, the most of any pitcher (Matthew Boyd, 2nd/231)...Made his career Postseason debut, starting in Game 1 of the NLDS...Went on to make two more starts (Game 4 NLCS, Game 4 WS) and five relief appearances...In Game 4 of the NLCS against St. Louis he struck out 12 batters in 5.0 innings pitched and allowed four earned runs on four hits with three walks...He matched Stephen Strasburg for the most

AWARDS AND HONORS

2019..... World Series Champion (WSH)
2019..... National League Warren Spahn Award
2018..... Arizona's Most Valuable Pitcher (ARI BBWAA)

2018..... National League All-Star at WSH
2018..... National League Player of the Week (April 22)
2013..... Arizona's Most Valuable Pitcher (ARI BBWAA)
2013..... Rawlings Gold Glove Award Finals (NL P)

2013..... National League All-Star at NYM 2013.... National League Pitcher of the Month (May) 2012..... Arizona's No. 9 prospect, per *Baseball America* 2011..... Southern League All-Star (mid-season)

2011..... Southern League Pitcher of the Week (July 11)
2011..... Southern League Pitcher of the Week (June 13)
2011..... Southern League Pitcher of the Week (June 6)
2011..... Arizona's No. 9 prospect, per *Baseball America*2010..... MiLB.com Organization All-Star

2010..... Los Angeles' No. 9 prospect, per Baseball America

strikeouts in a Postseason game in franchise history and became the first pitcher in MLB Postseason history to log 12 strikeouts while not pitching more than 5.0 innings...He also became first pitcher in Postseason history to start a potential series-clinching game with four straight strikeouts... Tossed 1.1 scoreless innings in Game 5 of the NLDS and tossed 0.1 scoreless inning in Game 2 of the NLCS...Earned the win after tossing 3.0 innings of scoreless ball in Game 7 of the World Series.

2018

Went 11-7 with a 3.15 ERA and 246 strikeouts in 33 starts in his final season in Arizona...He set career marks in nearly every category, ncluding ERA, strikeouts, games started, innings pitched (200.0), WHIP (1.05), hits allowed per 9.0 innings (7.29), home runs allowed per 9.0 innings (0.68), strikeouts, games started, innings pitched (200.0), WHIP (1.05), hits allowed per 9.0 innings (7.29), home runs allowed per 9.0 innings (11.07) and strikeout-to-walk ratio (5.13)...Ranked in the top five in the National League in home runs per 9.0 innings (20.68), strikeouts per 9.0 innings (3rd, 11.07), strikeouts (3rd, 246), strikeout-to-walk ratio (3rd, 5.13), opponent on-base percentage (4th, .270), WHIP (4th, 1.05) and opponent OPS (5th, .607)...Became just the fifth left-handed pitcher since 1990 (10th season overall) to record a season with at least 200.0 innings, 200 strikeouts and fewer than 15 home runs allowed...Led Major League Baseball with a 34.6% swing and miss rate, according to Stats LLC., and according to FanGraphs.com, he ranked behind only Max Scherzer with a 15.6% swinging strike rate...Trailed only Scherzer in the National League with 54 three-pitch strikeouts and 211 strikeouts swinging...Limited right-handed batters to a .324 slugging percentage, the lowest mark by a left-handed pitcher in the National League...His .259 opp. on-base percentage and .213 opponent batting average against righties were both good for second-lowest in the National League...Joined Randy Johnson (6 times) as the only lefty pitcher in Arizona club history with 10+ wins in at least three seasons...Became the eighth pitcher in Major League history (fourth in the NL) with 200.0 innings to not allow an unearmed run (STL Ed Wilks, 1944, ATL Dick Ruthven, 1976, CHI Rick Sutcliffe, 1988, ANA Kelvim Escobar, 2004, BOS Curt Schilling, 2006, BOS Daisuke Matsuzaka, 2007 and CLE Carlos Carrasco, 2017)...Tossed a one-hit shutout on April 17 vs. San Francisco, his first career shutout...He began the game with 7.2 hitless innings before s

2017

Went 14-13 with a 4.03 ERA in 33 games (32 starts)...Tied his career highs in wins (14), starts (32) and strikeouts (178), all matching his numbers from his 2013 All-Star season...Ranked seventh in ground ball pct. (51.5) and eighth in ground ball-to-fly ball ratio (2.01)...In 15 starts after the All-Star break, went 8-4 with a 3.26 ERA...Among NL starters after the break, was tied for first in wins (8) and was sixth in innings pitched (88.1)... Posted a career-high 20.1-inning scoreless streak from Aug. 6-22, the seventh-longest streak in the National League...In 17 home starts, he went 9-4 with a 3.15 ERA (37 R-36 ER in 103.0 IP), a .269 opponent average and 97 strikeouts...The Diamondbacks went 12-5 in his home starts...His nine home wins were tied for second-most in the National League.

2016

In his fourth season with Arizona, went 5-13 with one save and a 5.15 ERA in 36 games (24 starts)...Went 1-1 with one save and a 2.70 ERA (7 ER/23.1 IP) in relief...Moved to the bullpen on Aug. 14...Induced a career-high 15 double plays...Led the MLB with 20 unearned runs, the second-highest total in franchise history, trailing Brandon Webb's 28 in 2003...Posted a 2.49 groundball/flyball ratio, the fourth-best mark in the NL (min 150.0 IP)...Led all pitchers with a .313 average (15-for-48) and .327 on-base percentage and ranked second with a .417 slugging percentage...His 15 hits were a career high and tied for second in the Majors (also: Madison Bumgarner), trailing only Jake Arrieta (17)...Recorded his second career save on Sept. 15 vs. Dodgers (0 ER in 3.0 IP), the 11th 3.0+ inning save in franchise history.

2015

Worked his way back from March 2014 Tommy John ligament-replacement surgery...Went 6-5 with a 3.60 ERA in 16 starts...Was 5-2 with a 1.58 ERA (10 ER/57.0 IP) in nine starts when throwing at least 6.0 innings...Won his first start after being reinstated from the 60-day disabled list on July 4 vs. Colorado...Tied his career high with 10 strikeouts on July 24 vs. Milwaukee (fourth time)...Tossed five straight quality starts with 85 pitchers or fewer from Aug. 26-Sept. 19, the first pitcher to accomplish the feat since Bryn Smith in 1988.

2014

Missed the season following Tommy John ligament-replacement surgery on his left elbow...(March 25, Dr. James Andrews)...Left his final Spring Training start on March 15 at Cleveland with elbow discomfort...Was scheduled to be the club's Opening Day starter vs. Los Angeles in Australia.

2013

Was named to his first National League All-Star team...Went 14-8 with a 3.41 ERA (79 ER in 208.1 IP) and 178 strikeouts in his first full Major League season...Ranked among NL leaders in first-pitch strikes (1st, 70%), complete games (T3rd, 3), quality starts (T6th, 23), innings pitched (9th), starts (T9th) and wins (T10th)...Arizona went 23-9 in his starts, including winning his first 13...The 23 team wins tied for most in NL...Tied the club record with a 9-0 start to the season (also Brandon Webb from March 31-May 15, 2008)...Opened the season with a club-record nine straight starts of at least 6.0 innings pitched and two runs allowed or less...The only other pitcher since 1916 to accomplish the feat in nine or more starts was Colorado's Ubaldo Jimenez in 2010 (12)...Tossed his first complete game on May 20 at Colorado...His 10 straight quality starts from April 6-May 26 marked the second-longest streak by a D-back to start a season, trailing Daniel Hudson's 11 from Aug. 1-Sept. 25, 2010...Struck out 10 in back-to-back starts on July 7 vs. Colorado and July 12 vs. Milwaukee, the first D-back to do so since Dan Haren and Max Scherzer in 2009 and first lefty since Randy Johnson in 2004.

2012

Enjoyed three stints with the Diamondbacks during his rookie season...Went 6-8 with a 4.54 ERA in 22 games (17 starts)...Ranked among NL rookies in wins (4th), strikeouts (4th, 86) and innings pitched (T5th, 107.0)...Went 5-2 with a 2.84 ERA in 13 combined starts with Double-A Mobile and Triple-A Reno...Had his contract selected on April 30 and earned the win in his debut that night at Miami...Was the youngest pitcher (22 years, 286 days) to make his first MLB start as a D-back since Edgar Gonzalez on June 1, 2003 at San Diego (20 years, 98 days).

2011

Spent the entire season with Double-A Mobile, going 9-8 with a 4.21 ERA...Led the Southern League in strikeouts (142) and innings pitched.

2010

Combined to go 13-4 with a 3.42 ERA in 28 starts between Single-A Cedar Rapids and Single-A Rancho Cucamonga in the Angels' organization and Single-A Visalia...Was traded to Arizona with LHP Joe Saunders, LHP Tyler Skaggs and RHP Rafael Rodriguez for RHP Dan Haren on July 25.

2009


Went 4-2 with a 5.05 ERA in 13 games (12 starts) during his first professional season.

PERSONAL

Patrick Alan Corbin...Is a 2007 graduate of Cicero North Syracuse (NY) High School...Played basketball and baseball at Mohawk Valley (NY) Community College before transferring to Chipola (FL) Junior College...Is married to wife, Jen.

	CAREER TRANSACTION	ONS							CAREER BESTS
	2009 Selected	by LAA in se	cond roui	nd of 20	09 First-1	ear Pla	yer Draf	t	LONGEST START
	2010 Acquired	by ARI along	with LHI	P Joe Sa	unders, L	HP Tyle	r Skaggs	and RHP Rafael	WINNING STREAK
	Rodrigue	z in exchang	e for RHF	Dan H	aren. July	25.	-		MOST SINGLE-GAME K'S
	2018 Signed w								CAREER 10-K GAMES (10)
									6/22/18 at PIT (12)
	SIGNED BY								4/22/18 vs. SDP (11)
	Tom Kotchman (Ange	els)							4/12/19 vs. PIT (11)
									5/15/19 vs. NYM (11)
Z	CAREER FIELDING								7/7/19 vs. KC (11)
CORBII	YEAR / POS.	PCT.	G	P0	А	Ε	TC	DP	9/19/19 at STL (11)
1 8	2019 / P	1.000	33	12	30	0	42	0	5/20/13 at COL (10)
ŭ	Career / P	.983	205	52	183	4	239	9	7/7/13 vs. COL (10)
									7/12/13 vs. MIL (10)
									8/20/13 at CIN (10)
									7/24/15 vs. MIL (10)
									8/6/17 at SFG (10)
									5/30/18 vs. CIN (10)
									7/13/19 at PHI (10)
									HOME RUNS HITNone





CROWE

梦 @WilCrowe15

BORN / 2020 OPENING DAY AGE 9/9/94 Kingston, TN / 25

> MLB SERVICE 0.000

> > ACQUIRED

AWARDS AND HONORS

Washington's No. 4 prospect, per Baseball America

. Washington's No. 5 prospect, per Baseball America

Washington's co-Minor League Pitcher of the Year

... Washington's No. 7 prospect, per Baseball America

Carolina League Pitcher of the Year

2018..... Carolina League All-Star (post-season) ... Carolina League All-Star (mid-season)

Selected in the second round of the 2017 First-Year Player Draft

2018.

2018.

RHP

BATS RIGHT

THROWS RIGHT

HEIGHT 6'2"

WEIGHT 228

CROWE CAREER RECORD

YEAR	CLUB	W	L	ERA	G	GS	CG	SHO	SV	IP	Н	R	ER	HR	HB	BB	SO	SO/9	WP	BK	BAA
2017	GCL Nationals	0	0	4.91	2	2	0	0	0	3.2	3	2	2	0	0	1	2	4.5	0	0	.250
	Auburn	0	0	2.61	7	7	0	0	0	20.2	18	6	6	3	1	3	15	6.5	1	0	.234
2018	Potomac	11	0	2.69	16	15	0	0	0	87.0	71	32	26	6	4	30	78	8.1	9	0	.222
	Auburn	0	0	0.00	1	1	0	0	0	3.0	2	0	0	0	0	2	1	3.0	0	0	.220
	Harrisburg	0	5	6.15	5	5	0	0	0	26.1	31	25	18	4	1	16	15	5.1	1	0	.307
2019	Harrisburg	7	6	3.87	16	16	0	0	0	95.1	85	43	41	8	2	22	89	8.4	4	0	.241
	Fresno	0	4	6.17	10	10	0	0	0	54.0	66	43	37	7	1	26	41	6.8	5	0	.303
MINO	RS TOTALS	18	15	4.03	57	56	0	0	0	290.0	276	151	130	28	9	100	241	7.5	20	0	.253

@wil crowe

CAREER :

Washington's second-round pick in the 2017 First-Year Player Draft has climbed Washington's top prospect list in each of his three years in the system...Was Washington's co-Minor League Pitcher of the Year and the Carolina League Pitcher of the Year in 2018...Is best known for his changeup, which was cited by Baseball America as the "Best Changeup" in Washington's system prior to the 2020 season.

Went 7-10 with a 4.70 ERA in a career-high 26 starts between Double-A Harrisburg and Triple-A Fresno...His 26 starts and 149.1 innings pitched were the most among

Washington's farmhands...He struck out 130 batters between the two stops, the second most in Washington's Minor League system...Crowe began the season in Harrisburg before being promoted to Fresno on July 11.

Named Washington's co-Minor League Pitcher of the Year and Carolina League Pitcher of the Year...Went 11-5 with a 3.40 ERA in 22 games (21 starts) between three levels of Washington's system...His 11 wins were tied for the most among Nationals farmhands, while his 3.40 ERA ranked fourth among full-season Nationals Minor Leaguers...Began the season 11-0 with a 2.60 ERA through his first 17 games (16 starts) between Single-A Potomac and Double-A Harrisburg...Was named a Carolina League mid-season All-Star before being promoted to Harrisburg on Aug. 7...Entered the season rated as the No. 7 prospect in Washington's system according to Baseball America and the No. 6 prospect by MLB.com...Was cited by Baseball America as having the "Best Curveball" among Nationals Minor Leaguers.

Reported to the GCL Nationals following the Draft...Was promoted to short-season Single-A Auburn on July 27...Did not allow a run in his first two New York-Penn League starts.

William Chandler Crowe...Attended Pigeon Forge (TN) High School and the University of South Carolina...Was rated the No. 36 overall prospect in the Nation in the 2017 Draft by MLB.com...Went 6-5 with a 3.41 ERA in 15 starts for the Gamecocks as a junior...Struck out a career-high 90 batters during the 2017 season and walked just 31...Was rated as the No. 6 prospect in the Southeastern Conference for the 2017 MLB Draft by Baseball America, and was a 2017 Preseason All-America third team selection by Baseball America.

ш	
₹	
6	
œ	

CAREER	TRANSACTI	ONS				
2013	Selected	by CLE in 31st	round of the	First-Year Pl	ayer Draft (did not sign).
2016	Selected	by CLE in 21st	round of the	First-Year Pl	ayer Draft (did not sign).
2017	Selected	by Washington	in 2nd roun	d of the First	-Year Player	Draft.

SIGNED BY

Paul Faulk (Nationals)

WILMER DIFO @wilmerdifo01 **BORN / 2020 OPENING DAY AGE** 4/2/92 Santiago de los Caballeros, DOM / 27 MLB SERVICE 3.016 ACQUIRED

Signed as a non-drafted free agent, June 3, 2010 INF

BATS SWITCH

THROWS RIGHT

HEIGHT 5'11"

WEIGHT 200

DIFO	CAREER	RECORD
------	--------	--------

YEAR	CLUB	AVG	G	AB	R	Н	TB	2B	3B	HR	RBI	SH	SF	HP	BB	SO	SB	CS	OBP	SLG	OPS	E
2010	DSL Nationals	.209	45	148	18	31	41	2	4	0	11	2	1	2	16	27	12	4	.293	.277	.570	20
2011	DSL Nationals	.297	39	145	31	43	60	4	5	1	7	1	0	3	27	20	26	8	.417	.414	.831	11
	GCL Nationals	.273	25	88	10	24	34	4	3	0	8	5	1	0	10	8	5	3	.343	.386	.729	11
2012	GCL Nationals	.263	54	198	33	52	65	7	3	0	13	0	1	2	34	35	19	5	.374	.328	.702	16
2013	Potomac	.222	6	18	2	4	5	1	0	0	1	0	0	0	2	3	0	1	.300	.278	.578	2
	Hagerstown	.220	16	50	7	11	19	2	0	2	11	0	1	0	5	13	4	1	.286	.380	.666	5
	Auburn	.217	33	120	15	26	40	3	4	1	6	2	1	3	10	17	3	2	.291	.333	.624	5
	GCL Nationals	.211	6	19	6	4	8	1	0	1	3	0	0	0	4	3	2	0	.348	.421	.769	0
2014	Hagerstown	.315	136	559	91	176	263	31	7	14	90	2	6	6	37	65	49	9	.360	.470	.830	18
2015	Potomac	.320	19	75	13	24	40	7	0	3	14	0	0	0	8	13	4	1	.386	.533	.919	2
	Harrisburg	.279	87	359	48	100	139	21	6	2	39	0	3	7	12	79	26	1	.312	.387	.699	12
	Washington	.182	15	11	1	2	2	0	0	0	0	0	0	0	0	2	0	0	.182	.182	.364	0
2016	Harrisburg	.259	104	410	59	106	145	15	3	6	41	2	2	3	34	59	28	11	.318	.354	.672	19
	Washington	.276	31	58	14	16	22	3	0	1	7	0	0	0	8	12	3	0	.276	.364	.743	2
	Syracuse	.200	1	5	0	1	1	0	0	0	0	0	0	0	0	2	0	0	.200	.200	.400	1
2017	Washington	.271	124	332	47	90	123	10	4	5	21	5	3	1	24	74	10	1	.319	.370	.689	7
	Syracuse	.175	10	40	5	7	9	2	0	0	1	0	0	0	5	6	0	0	.267	.225	.492	2
2018	Washington	.230	148	408	55	94	143	14	7	7	42	3	4	2	39	82	10	3	.298	.350	.648	5
2019	Washington	.252	43	131	15	33	41	2	0	2	8	1	0	0	12	29	0	1	.315	.313	.628	2
	Fresno	.300	61	233	48	70	102	14	3	4	30	1	1	1	25	51	13	5	.369	.438	.807	11
	GCL Nationals*	.056	6	18	2	1	1	0	0	0	2	0	0	1	5	5	0	1	.292	.056	.348	1
	RS TOTALS	.274	648	2485	388	680	972	114	38	34	277	15	17	28	234	406	191	52	.341	.391	.732	137
MLB T	OTALS	.250	361	940	132	235	331	29	11	15	78	9	7	3	83	199	23	5	.311	.352	.663	16

^{* -} Rehab Assignment

2016 POSTSEASON

RD. CLUB, OPP	AVG	G	AB	R	Н	TB	2B	3B	HR	RBI	SH	SF	HP	BB	SO	SB	CS	OBP	SLG	OPS	E
NLDS WSH vs. LAD	.000	2	2	0	0	0	0	0	0	0	0	0	0	0	0	1	0	.000	.000	.000	0
TOTALS	.000	2	2	0	0	0	0	0	0	0	0	0	0	0	0	1	0	.000	.000	.000	0

2017 POSTSEASON

RD. CLUB, OPP	AVG	G	AB	R	Н	TB	2B	3B	HR	RBI	SH	SF	HP	BB	SO	SB	CS	OBP	SLG	OPS	Ε
NLDS WSH vs. CHI	.000	1	1	0	0	0	0	0	0	0	0	0	0	0	0	0	0	.000	.000	.000	0
TOTALS	.000	1	1	0	0	0	0	0	0	0	0	0	0	0	0	0	0	.000	.000	.000	0

CAREER :

Speedy, switch-hitting middle infielder is a product of Washington's revamped scouting efforts in the Dominican Republic...Is 23-for-28 (82.1%) in stolen-base attempts in the big leagues...Possesses a strong throwing arm and versatility that has allowed him to appear at shortstop, second base, and third base as a pro...Exploded onto the scene in 2014, earning him recognition and inclusion on Baseball America's Top 10 Prospect List for the Nationals (No. 7), Washington's "Bob Boone Award" that year and was cited by Baseball America as the "Best Defensive Infielder" among Nationals farmhands.

Opened the season with the Nationals before being optioned to Triple-A Fresno on May 17...Returned to Washington when rosters expanded in September...Hit .300 with 14 doubles, three triples, four home runs, 30 RBI, 25 walks, 13 stolen bases and 48 runs scored in 61 games with Triple-A Fresno...Hit .422/.500/.689 in his last 10 games

with the Grizzlies...Clubbed his first MLB HR on of the season, a two-run go ahead homer, April 6 at New York (Familia)...Went 9-for-28 (.321) with a .345 on-base percentage and a .429 slugging percentage as a right-handed batter...Hit .304 (7-for-23) with one homer and seven RBI with runners in scoring position.

AWARDS AND HONORS

2019.... World Series Champion (WSH) Pacific Coast League Player of the Week (Sept. 3) . Washington's No. 4 prospect, per Baseball America

Washington's No. 6 prospect, per Baseball America 2015. . MiLB.com Organization All-Star

2015..... Washington's No. 7 prospect, per Baseball America

2014... Washington's "Bob Boone Award" winner 2014 South Atlantic League MVP

2014..... South Atlantic League All-Star (mid-season) 2014 South Atlantic League All-Star (post-season)

2014..... MiLB.com Organization All-Star 2014..... Baseball America All-Star

2018

Appeared in a career-high 148 games and was called upon to be Washington's everday second baseman in late Aug...Recorded career-highs in nearly every offensive category...Appeared at second base (112 G), third base (20 G), shortstop (9 G) and center field (1 G)...Following the trade of Daniel Murphy, posted a .571 slugging percentage (3 2B, 3B 4 RH) from Aug. 21-Sept. 5...Ranked tied for eighth in the National League with eight triples in 2018...Posted his best splits at home (.289/.351/.484, 9 2B, 4 3B, 5 HR, 22 RBI) and as a left-handed batter (.252/.319/.385, 10 2B, 7 3B, 6 HR, 38 RBI)...Recorded his first walk-off hit on May 6 vs. Philadelphia...Posted a nine-game hitting streak from April 28-May 6, the second-longest streak of his career...Ranked fourth among National League middle infleiders (7th in MLB) with a .988 fielding percentage.

2017

Made his first Opening Day roster... Appeared at shortstop (57 G), second base (24 G), third base (6 G) and outfield (6 G)... Was thrust into everyday duty when Trea Turner went down with a fractured wrist at the end of June...Hit .339 (56-for-165) with six doubles, three triples, three homers, 14 RBI, seven stolen bases and 31 runs scored in 43 starts in the absence of Turner... Posted a .381 OBP and a .467 SLG during that stretch... Recorded a career-best 11-game hitting streak from Aug. 5 to Aug. 16... Among shortstops with at least 450.0 innings played, ranked first in the NL (third in MLB) in FanGraphs. Com UZR/150 (9.9)... On July 7 vs. Milwaukee, he joined Brian Goodwin, Ryan Zimmerman and Bryce Harper in clubbing back-to-back-to-back home runs -- tying a Major League record for consecutive home runs (joining seven other clubs)... Following the season, hit .317 (32-for-101) with five doubles, a triple, two homers, 10 RBI four stolen bases and 15 runs scored in 26 games for Aguilas Cibaenas of the Dominican Winter League.

2016

Enjoyed two stints with Washington...Was recalled on July 27 and appeared in 18 games before being optioned to Triple-A Syracuse...Was recalled on Sept. 6 and remained with the club through the end of the 2016 season...Clubbed his first MLB home run, Sept. 29 vs. Arizona (Ray)...Recorded his first MLB RBI, Aug. 1 at Arizona...Reached safely in nine of the last 10 games of the 2016 season...Recorded six hits, five walks and seven runs in that stretch (.423 on-base percentage)...Collected two hits and four walks in 14 pinch hit appearances (.429 OBP)...Appeared at second base (9 G), shortstop (5 G) and third base (3 G)...Was on Washington's Postseason roster...Hit .258 with 15 doubles, three triples, six homers, 41 RBI, 28 stolen bases and 59 runs scored in 105 games between Double-A Harrisburg and Triple-A Syracuse....Ranked fourth among Nationals farmhands and ninth in the Eastern League with 28 stolen bases...Following the season, was rated by Baseball America as having the "Best Infield Arm" in the Eastern League...Following the season, hit .333 with three doubles, one home run, 11 RBI, three stolen bases and nine runs scored in 14 games with Gigantes del Cibao of the Dominican Winter League.

2015

Began the season with Single-A Potomac before being promoted to Double-A Harrisburg on April 30...Was recalled from Double-A Harrisburg on May 19 and made his MLB debut, notched first MLB hit, a sharply-struck pinch-hit single, that night vs. New York (AL)...Hit .286 with 28 doubles, six triples, five homers, 53 RBI, 20 walks, 30 stolen bases and 61 runs in 106 games between Potomac and Harrisburg...Ranked tied for second among Nationals farmhands in stolen bases (30) and seventh in batting average (.286).

2014

Named the South Atlantic League's Most Valuable Player after leading the league with 176 hits while ranking second in total bases (263), second in stolen bases (49), fourth in RBI (90) and fourth in runs scored (91)...90 RBI were the most among Nationals farmhands, while his .315 average was good for second...Recipient of the "Bob Boone Award"...Named an Organizational All-Star by MiLB.com.

2013

Hit a combined .217 with seven doubles, four triples, four home runs 21 RBI, 21 walks and 30 runs scored in 61 games between four levels.

2012

In his first full domestic season, led the Gulf Coast League with 34 walks and ranked among hitters with 19 stolen bases (2nd) and 33 runs scored (3rd).

201

Began the season with the DSL Nationals before being promoted to the Gulf Coast League in mid-July...His 31 stolen bases were tied for third among Nationals farmhands and were good for sixth in the DSL.

2010

Signed with the Nationals on June 3, 2010 and reported to the DSL Nationals shortly thereafter...Tied for the team lead with four triples.

PERSONAL :

Wilmer Francisco Difo...Pronounced DEE-foh...Signed with the Nationals at the age of 18...Often practiced without a glove growing up...Was eventually given one by one of his mother's clients at her salon...Caught the eye of Nationals scout Modesto Ulloa after Difo volunteered to catch bullpen sessions following the workout.

CADEED TRANSACTIONS

	CAREER FIELDING								
	YEAR / POS.	РСТ.	G	P0	Α	Ε	TC	DP	
	2019 / SS	.990	33	30	68	1	99	11	
	2019 / 3B	.900	6	2	7	1	10	1	
	2019 / 2B	1.000	2	2	3	0	5	2	
	CAREER / 2B	.989	150	177	272	5	454	54	
0	CAREER / SS	.979	104	121	254	8	383	39	
DIF0	CAREER / 3B	.950	35	14	43	3	60	4	
◪	CAREER / RF	1.000	3	7	0	0	7	0	
	CAREER / CF	1.000	2	3	0	0	3	0	
	CAREER / LF	_	2	0	0	0	0	0	

2010 Signed by Washingt	on as a non-drafted free agent, June 3, 2010.
SIGNED BY	
Modesto Ulloa (Nationals)	
CAREER BESTS	
SINGLE-GAME HITS	3, 3x; Last: 7/30/17 vs. COL
SINGLE-GAME RBI	3, 8/28/18 at NYM
HITTING STREAK	11 games, 8/5/17 - 8/16/17
MULTI-HR GAMES	None
CAREER GRAND SLAMS	None
CAREER PINCH HOMERS	None
CAREER WALK-OFF HOMERS	None



DOOLITTLE CAREER RECORD

LHP

BATS LEFT

THROWS LEFT

HEIGHT 6'2"

WEIGHT 204

	OLUB		עאנ	EDA	0	0.0	00	CHO	CV	ID.			ED	ш	ш	D.D.	co	CO /O	WD	DV.	DAA
YEAR 2007	CLUB Vancouver	W	- 1	ERA	G	GS	CG	SHO	SV	D NOT PIT	li `∐ / Dlav	R vod Eire	ER	HR	НВ	BB	SO	SO/9	WP	BK	BAA
2007	Kane County									D NOT PIT											
2008	Stockton									D NOT PIT											
2008	Midland									D NOT PIT											
2000																					
2009	Sacramento									D NOT PIT			Base								
2010	Sacramento		^	0.00	1					D NOT PIT			1	0			0	10.0	0	0	000
2011		0	0	9.00	1	0	0	0	0	1.0	0	1	1	0	0	1	2	18.0	0	0	.000
2012	Stockton	0	0	0.87	6	0	0	0	0	10.1	5	2	1	0	2	2	21	18.3	0	0	.143
	Midland	0	0	0.82	8	0	0	0	1	11.0	2	2	1	0	1	4	19	15.5	0	0	.056
	Sacramento	0	0	0.00	2	0	0	0	0	3.2	1	0	0	0	0	1	8	19.6	0	0	.083
	Oakland	2	1	3.04	44	0	0	0	1	47.1	40	18	16	3	0	11	60	11.4	0	0	.22
2013	Oakland	5	5	3.13	70	0	0	0	2	69.0	53	24	24	4	2	13	60	7.8	2	0	.214
2014	Oakland	2	4	2.73	61	0	0	0	22	62.2	38	19	19	5	0	8	89	12.8	0	0	.169
2015	Stockton*	0	1	12.00	3	0	0	0	0	3.0	5	4	4	2	0	0	2	6.0	0	0	.385
	Midland*	0	0	0.00	1	0	0	0	0	1.0	1	0	0	0	0	0	0	0.0	0	0	.250
	Nashville*	0	0	3.00	6	0	0	0	0	6.0	3	2	2	2	0	0	13	19.5	0	0	.143
	Oakland	1	0	3.95	12	0	0	0	4	13.2	12	6	6	1	0	5	15	9.9	0	0	.235
2016	Oakland	2	3	3.23	44	0	0	0	4	39.0	33	14	14	6	0	8	45	10.4	1	0	.231
	Nashville*	0	0	1.50	6	0	0	0	0	6.0	4	1	1	1	0	1	10	15.0	0	0	.182
2017	Oakland	1	0	3.38	23	0	0	0	3	21.1	12	8	8	3	0	2	31	13.1	1	0	.158
	Stockton*	0	0	0.00	2	0	0	0	0	2.0	0	0	0	0	0	0	3	13.5	0	0	.000
	Nashville*	0	0	0.00	1	0	0	0	0	1.0	0	0	0	0	0	0	2	18.0	0	0	.000
	Washington	1	0	2.40	30	0	0	0	21	30.0	22	10	8	2	0	8	31	9.3	2	0	.204
2018	Washington	3	3	1.60	43	O	O	0	25	45.0	21	8	8	3	2	6	60	12.0	1	0	.135
2019		6	5	4.05	63	Ō	Ō	Ö	29	60.0	63	27	27	11	2	15	66	9.9	Ò	Ō	.260
	Potomac*	0	0	0.00	1	0	0	0	0	1.0	0	0	0	0	0	0	0	0.0	0	0	.000
MINO	RS TOTALS	0	1	1.96	37	0	0	0	1	46.0	21	12	10	5	3	9	80	15.7	0	0	.133
	OTALS	23	21	3.02	390	0	0	0	111	388.0	294	134	130	38	6	76	457	10.6	7	0	.206
* - Re	hab Assignment																				
CADE	ER BATTING RE	· coni	n																		
	CLUB	AV		G	AB	R	Н	TB	2B	3B H	R RB	I SH	SF	HP	ВВ	SO	SB CS	OBP	SLG	OP:	S I
	Washington	.00		61	3	0	0	0	0			0 0	0	0	0	2	0 0		.000	.00	
	OTALS	.00		145	4	0	0	0	0			0 0	0	0	0	2	0 0		.000	.00	
IIILD I	UIALS	.00	10	143	4	U	U	U	U	U	0 1	U U	U	U	U	2	0 0	.000	.000	.00	,
2012	POSTSEASON																				
	CLUB, OPP.	W		ERA	G	GS	CG	SHO	SV	IP	Н	R	ER	HR	НВ	ВВ	SO	SO/9	WP	BK	BAA
	OAK vs. DET	0	0	3.38	3	0	0	0	0 0	2.2	5	3	1 1	0	0	0	50 5	16.9	W P	0	.385
TOTAL		0	0	3.38	3	0	0	0	0	2.2	5	3	1	0	0	0	5	16.9	0	0	.385
IUIAL	3	U	U	3.30	3	U	U	U	U	2.2	J	3	1	U	U	U	3	10.5	U	U	.300
2013	POSTSEASON																				
	CLUB, OPP.	W	- 1	ERA	G	GS	CG	SHO	SV	IP	н	P	ER	HR	НВ	ВВ	SO	SO/9	WP	BK	BAA
	OAK vs. DET	0	1	4.15	4	0	0	0	0	4.1	3	2	2	1	0	2	6	12.5	0	0	.176
TOTAL		0	1	4.15	4	0	0	0	0	4.1	3	2	2	1	0	2	6	12.5	0	0	.176
		J	1	4.13	+	U	U	U	U	7.1	J	_	_	1	U	2	U	12.0	U	U	.170
2014	POSTSEASON																				
	CLUB, OPP.	W	L	ERA	G	GS	CG	SHO	SV	IP	H	R	ER	HR	НВ	ВВ	SO	SO/9	WP	BK	BAA
	OAK vs. KCR	0	0	4.50	1	0	0	0	0	2.0	2	1	1	0	0	0	0	0.0	0	0	.400
TOTAL		0	0	4.50	1	0	0	0	0	2.0	2	1	1	0	0	0	0	0.0	0	0	.400
	POSTSEASON																				
2017 Rd.	POSTSEASON CLUB, OPP.	W	L	ERA	G	GS	CG	SHO	SV	IP	Н	R	ER	HR	НВ	ВВ	S0	SO/9	WP	BK	BAA
RD. NLDS	CLUB, OPP. WSH vs. CHI	0	L 0	0.00	3	0	0	0	1	3.0	H 1	R 0	0	0	0	0	4	12.0	0	0	BAA .111
RD.	CLUB, OPP. WSH vs. CHI		L 0		-						H 1 1	R 0									

2019 POSTSFASON

RD.	CLUB, OPP.	W	L	ERA	G	GS	CG	SHO	SV	IP	Н	R	ER	HR	НВ	BB	SO	SO/9	WP	BK	BAA
NLWC	WSH vs. MIL	0	0	_	0	0	0	0	0	0.0	0	0	0	0	0	0	0	0.0	0	0	_
NLDS	WSH vs. LAD	0	0	2.70	3	0	0	0	0	3.1	1	1	1	1	0	0	3	8.1	0	0	.091
NLCS	WSH vs. STL	0	0	2.25	3	0	0	0	1	4.0	3	1	1	0	0	0	3	6.8	0	0	.200
WS	WSH vs. HOU	0	0	0.00	3	0	0	0	1	3.0	2	0	0	0	0	1	2	6.0	0	0	.200
TOTAL	S	0	0	1.74	9	0	0	0	2	10.1	6	2	2	1	0	1	8	6.9	0	0	.167

ALL-STAR GAME RECORD

YEAR C	CLUB, SITE	W	L	ERA	G	GS	CG	SHO	GF	SV	ΙP	Н	R	ER	HR	HB	BB	SO	WP	BK	BAA
2014 A	AL at MIN	0	0	0.00	1	0	0	0	0	0	0.2	1	0	0	0	0	0	2	0	0	.333
2018 N	NL at WSH									DII	O NOT P	PITCH									
TOTALS		0	0	0.00	1	0	0	0	0	0	0.2	1	0	0	0	0	0	2	0	0	.333

CARFFR

Hard-throwing left-handed reliever has been a staple in Washington's bullpen, clubhouse and community since joining the club via mid-July 2017 trade that helped solidify Washington's bullpen en route to the 2017 National League East Division championship...Ranks tied for third in Nationals history (2005-pres.) with 75 saves since joining the organization...Began his career with the Oakland Athletics, where he was a first baseman before converting to the relief role...Made his MLB debut in 2012 after just 17 professional games on the mound.

2019

Ranked sixth in the National League with 29 saves despite a short stint on the Injured List in August...Offered scoreless relief in 47 of 63 appearances...Started the season strong, going 3-1 with six saves, a 0.95 ERA (2 ER/19.0 IP) and 22 strikeouts in his first 18 games...Following his return from the Injured List on Sept. 1, opposing batters went 3-for-27 (.111) with seven strikeouts and two walks against him...Tossed more than 1.0 IP in seven games in 2019...Posted a 0.00 ERA with 12 strikeouts and two walks in those seven outings...Recorded his 100th career save on June 30 at Detroit... Appeared in nine Postseason games...Recorded saves in Game 1 of the NLCS and Game 1 of the World Series.

AWARDS AND HONORS

2019 World Series Champion (WSH)
2019 "Good Guy" Award (D.C. Media)
2018 "Good Guy" Award (D.C. Media)
2018 Bob Feller Act of Valor Award
2018 National League All-Star at WSH
2017 National League Reliever of the Month (Sept.)
2014 American League All-Star at MIN
2013 Oakland Athletics Dave Stewart Service Award
2012 MiLB.com Organization All-Star
2011 Oakland's No. 17 prospect, per Baseball America
2010 Oakland's No. 10 prospect, per Baseball America
2009 Oakland's No. 11 prospect, per Baseball America
2008 Arizona Fall League All-Prospect Team
2008 Arizona Fall League Rising Star

California League All-Star (mid-season)

Oakland's No. 17 prospect, per Baseball America

Earned his second career All-Star selection after a very strong first half...Was one of the top relievers in MLB to start the season, recording 22 saves and a 1.45 ERA in 35 games before being placed on 10-day disabled list on July 10...Missed 54 games with left-toe inflammation...Returned from the DL on Sept. 2...All told in 2018, put together one of the most historic seasons by a relief pitcher in Major League history...According to Baseball-Reference. com, his combination of 0.60 WHIP and 10.00 strikeout-to-walk ratio was the second-best in Major League history, joining Boston's Koji Uehara in 2013...Doolittle and Uehara are the only two relievers in Major League history to put up those numbers in a season...Offered scoreless relief in 37 of 43 appearances...Led National League relievers in opp. on-base percentage (.178), opp. slugging percentage (.213), opp. OPS (.391), WHIP (0.60) and save percentage (96.2%)...Ranked seventh in the NL with 25 saves...Trailed only Cleveland's Dan Otero (5) for the fewest walks (6) among pitchers with at least 45.0 innings pitched...On April 11 at Atlanta, he intentionally walked Freddie Freeman in the 10th innings...Did not issue another walk until Sept. 11 at Philadelphia (9th inn., Santana), a span of 30 games (32.0 IP), striking out 39 batters during this span...Following the season, was named a recipient of the 2018 Bob Feller Act of Valor Award for his values, integrity, and dedication to serving our country that Bob Feller himself displayed.

2008.

201

Began the season with Oakland before being acquired by Washington, along with RHP Ryan Madson, on July 16...Went 21-for-22 in save opportunities with Washington...Converted 21-of-21 SVO before his last outing, Sept. 28 vs. Pittsburgh...Went 1-0 with a 2.40 ERA, 31 strikeouts and eight walks in 30 games with Washington...The Nationals posted a 30-0 record in games he pitched following the trade...Including his first half of the season, with Oakland, ranked ninth among all MLB relievers in WHIP (0.86), and 11th in SO/BB ratio (6.25)...Was particularly tough against left-handed batters, limiting them to a .146 average (6-for-41) with one double, three walks and 14 strikeouts...Ranked second in the National League (tied for third m MLB) in saves after the All-Star break with 21, trailing only Milwaukee's Corey Knebel (25) in the National League...Was named National League Reliever of the Month in September after posting a 1.64 ERA (2 ER/11.0 IP), 14 strikeouts, three walks and was 8-for-9 in save opportunities...From July 30 through the end of the season, ranked fourth among MLB relievers with a 1.38 ERA (4 ER/26.0 IP)...Recorded his first career Postseason save, closing out Game 2 of the NLDS as Washington won, 6-3...Also closed out the win in Game 4, but was not credited with the save as Washington won, 5-0.

2010

Was 2-3 with four saves and a 3.23 ERA in 44 games in a season shortened by a two-month stint on the disabled list with a strained left shoulder... Recorded a 5.63 strikeout-to-walk ratio, tied for ninth among American League relievers....Allowed at least one run in three of his first six appearances through April 15, then did not allow a run in 22 of his next 24 games from April 16 to June 12...Compiled a 1.33 ERA and .132 opponents batting average over that span...Made his 200th career appearance April 29 against Houston...Stranded each of his 10 inherited runners over a 24-game stretch from May 4 to Sept. 11...Did not issue a walk over his final 16 games, 14.2 innings and 61 batters faced...Recorded his fourth save of the season and the 33rd of his career on June 23 at Los Angeles (AL), setting an Oakland record for career saves by a left-handed pitcher, breaking the previous mark of 32 held by Rick Honeycutt and Paul Lindblad.

2015 =

Missed 121 games due to two stints on the disabled list...Began the season on the 15-day DL with a strained left rotator cuff...Was reinstated May 26 and pitched the next day against Detroit before returning to the DL May 30 retroactive to May 28 with a strained left shoulder...Went 1-0 with four saves, a blown save and a 3.95 ERA in 12 relief appearances overall...Surrendered just one home run in 13.2 innings but it was to a left-handed hitter (Calhoun, LAA on Sept. 30), which was his first against a lefty since April 28, 2013 (Davis, BAL).

2014

Took over as the A's closer in May in just his third professional season as a pitcher and saved a team-leading 22 games en route to being named an American League All-Star...Set an Athletics record for saves by a left-hander, breaking the previous mark of 17 set by Alan Embree in 2007...Had three career saves entering the season...His strikeout-to-walk ratio of 11.13 was the highest among Major League relievers and at the time, it was second highest in Athletics history (Eckersley, 18.25 in 1990) and tied for sixth highest in MLB since 1900 (min. 60.0 ip)...Averaged 1.15 walks per 9.0 innings, which ranked third among American League relievers and fifth lowest in Athletics history at the time among pitchers with 60 or more innings...Had a career-high 26.1-inning scoreless streak from April 29 through June 27...The streak was fourth longest in Oakland history by a reliever and third longest by any AL pitcher in 2014...Issued his first walk of the season May 20 at Tampa Bay (Hanigan)...It was his first walk since Aug. 31, 2013 against Tampa Bay, snapping a 30-game, 33.0-inning, 124-batter streak without a walk...The 33.0-inning streak was second longest in Oakland history (50.1, Dennis Eckersley, Aug. 17, 1989-June 12, 1990).

2013 =

Went 5-5 with two saves and a 3.13 ERA in 70 relief appearances...Allowed just 2-of-32 (6.3%) inherited runners to score, which was the lowest mark in the Majors Leagues...Dating back to 1974, the first year inherited runner data is available, that was the lowest mark in Oakland history and the eighth best mark in MLB...Issued two walks April 22 at Boston, the first time he walked more than one batter in an outing in his career.

2012 =

Was converted to pitcher late in 2011 and had just one professional appearance on the mound entering the season...Pitched for Single-A Stockton, Double-A Midland and Triple-A Sacramento before he was promoted to Oakland June 4...Spent the rest of the season with the A's, posting a 2-1 record with a save and a 3.04 ERA in 44 appearances in his Major League debut...Was recalled from Triple-A Sacramento June 4 and made his Major League debut June 5 against Texas...Struck out the first three batters he faced...The last A's pitcher to strike out the first three batters he faced in his career was Blake Stein May 10, 1998 against Chicago...Earned his first MLB save on July 21 against New York.

2011

Missed nearly the entire season...Was placed on Sacramento's disabled list April 7 as he continued to recover from surgery on a torn left patella...While on the disabled list, he began to work out as a pitcher...Was both a pitcher and hitter in college at the University of Virginia...Was reinstated from the disabled list Aug. 29 and transferred to the A's affiliate in the Arizona Rookie League...Made his professional debut as a pitcher that day.

2010

Spent the entire season on the disabled list at Triple-A Sacramento as he recovered from knee surgery to repair a tear in his left patella tendon... Was added to the 40-man roster Nov. 19.

2009

Appeared in just 28 games in his first season at Triple-A Sacramento because of knee problems...Batted .267 with four home runs and 14 RBI...Added 15 walks for a .364 on-base percentage...Did not commit an error in 24 games in right field and three at third base.

2008

Split his first full professional season between Single-A Stockton and Double-A Midland and hit a combined .286 with 40 doubles, three triples, 22 home runs and 91 RBI in 137 games...Tied for ninth in all of minor league baseball with 65 extra base hits...Led the A's farm system in hits (153) and doubles, ranked second in extra-base hits and total bases (265), tied for second in runs (89), tied for third in RBI, tied for fourth in walks (63) and tied for fifth in home runs.

2007

Made his professional debut with Single-A Vancouver of the Northwest League and batted .283 with no home runs and four RBI in 13 games before he was transferred to Kane County of the Midwest League July 3...Hit .233 in with four home runs and 29 RBI in 55 games with the Cougars.

PERSONAL

Sean Robert Doolittle...Graduated from Shawnee (NJ) High School...Attended the University of Virginia and left as the school's career RBI leader (167)...

Also compiled 21 wins as a pitcher, which is the best in Cavaliers history...Named ACC Player of the Year as a sophomore in 2006 and also earned

All-ACC honors in 2007...Was inducted into UVA's Hall of Fame in January of 2018...Along with his wife, Eireann, is involved in numerous charities.

	CAREER TRANSACTIONS 2004 Selected by ATL in 39th round of First-Year Player Draft (did not sign).
	2007 Selected by OAK in first round (No. 41) of First-Year Player Draft.
OFII IFE	2017 Acquired by Washinton along with RHP Ryan Madson in exchange for RHP Blake Treinen, LHP Jesus Luzardo, and INF Sheldon Neuse, July 31.
1	SIGNED BY
2	Neil Avent (Athletics)

CAREER FIELDING								
YEAR / POS.	PCT.	G	P0	Α	Ε	TC	DP	
2019 / P		63	0	0	0	0	0	
Career / P	.943	390	7	26	2	35	2	

CAKEEK RE212	
LONGEST START	None
WINNING STREAK	None
MOST SINGLE-GAME K'S	5, 6/10/12 at A
CAREER 10-K GAMES	None
HOME DUNC HIT	Mana

NATIONALS



ADAM EATON

⊘ adam eaton2

Y @AdamSpankyEaton

BORN / 2020 OPENING DAY AGE

12/6/88 Springfield, OH / 31

MLB SERVICE

7.030

ACQUIRED

Acquired from Chicago (AL) in exchange for RHP Lucas Giolito, RHP Reynaldo Lopez and RHP Dane Dunning, Dec. 7, 2016

0F

BATS LEFT

THROWS LEFT

HEIGHT

5'9"

WEIGHT 176

EATON CAREER RECORD

LAIU	N OAKEEK KED	שאט																				
YEAR	CLUB	AVG	G	AB	R	Н	TB	2B	3B	HR	RBI	SH	SF	HP	BB	SO	SB	CS	OBP	SLG	OPS	E
2010	Missoula	.385	68	226	48	87	130	14	4	7	37	0	2	19	35	44	20	8	.500	.575	1.075	5
2011	Visalia	.332	65	244	54	81	120	15	3	6	39	0	1	14	42	41	24	8	.455	.492	.947	2
	Mobile	.302	56	212	31	64	91	7	4	4	28	3	1	9	30	35	10	6	.409	.429	.838	2
2012	Mobile	.300	11	40	11	12	13	1	0	0	3	0	0	5	6	8	6	1	.451	.325	.776	0
	Reno	.381	119	488	119	186	263	46	5	7	45	5	1	15	53	68	38	10	.456	.539	.995	6
	Arizona	.259	22	85	19	22	35	3	2	2	5	1	0	3	14	15	2	3	.382	.412	.794	1
2013	Reno	.143	10	35	5	5	10	2	0	1	5	0	1	1	3	8	0	0	.225	.286	.511	0
	Visalia	.321	15	53	12	17	23	3	0	1	6	0	0	1	10	6	8	1	.438	.434	.872	0
	AZL D-backs	.500	1	2	1	1	1	0	0	0	2	0	1	1	1	1	0	0	.600	.500	1.100	0
	Arizona	.252	66	250	40	63	90	10	4	3	22	3	1	6	17	44	5	2	.314	.360	.674	4
2014	Chicago (AL)	.300	123	486	76	146	195	26	10	1	35	2	2	5	43	83	15	9	.362	.401	.763	4
	Charlotte*	.313	4	16	2	5	6	1	0	0	2	0	0	0	0	4	2	0	.313	.375	.688	0
2015	Chicago (AL)	.287	153	610	98	175	263	28	9	14	56	5	2	14	58	131	18	8	.361	.431	.792	5
2016	Chicago (AL)	.284	157	619	91	176	265	29	9	14	59	7	3	14	63	115	14	5	.362	.428	.790	5
2017	Washington	.297	23	91	24	27	42	7	1	2	13	0	1	1	14	18	3	1	.393	.462	.855	0
2018	Washington	.301	95	319	55	96	131	18	1	5	33	2	0	11	38	64	9	1	.394	.411	.805	3
	Harrisburg*	.000	2	5	0	0	0	0	0	0	0	0	0	0	1	1	0	0	.167	.000	.167	0
	Potomac*	.250	3	12	3	3	6	0	0	1	3	0	0	1	2	3	0	0	.400	.500	.900	0
2019	Washington	.279	151	566	103	158	242	25		15	49	9	3	13	65	106	15	3	.365	.428	.793	6
MINOF	RS TOTALS	.346	354	1333	286	461	663	89	16	27	170	8	7	66	183	219	108	34	.447	.497	.944	15
MLB T	OTALS	.285	790	3026	506	863	1263	146	43	56	272	29	12	67	312	576	81	32	.363	.417	.781	28

^{* -} Rehab assignment

2019 POSTSEASON

RD.	CLUB, OPP	AVG	G	AB	R	Н	TB	2B	3B	HR	RBI	SH	SF	HP	BB	SO	SB	CS	OBP	SLG	OPS	Ε
NLWC	WSH vs. MIL	.000	1	3	0	0	0	0	0	0	0	0	0	0	0	1	0	0	.000	.000	.000	0
NLDS	WSH vs. LAD	.188	5	16	3	3	3	0	0	0	1	1	0	0	5	2	0	0	.381	.188	.568	0
NLCS	WSH vs. STL	.235	4	17	3	4	8	2	1	0	3	0	0	0	1	4	0	0	.278	.471	.748	0
WS	WSH vs. HOU	.320	7	25	5	8	14	0	0	2	6	2	0	1	4	2	1	0	.433	.560	.993	0
TOTAL	S	.246	17	61	11	15	25	2	1	2	10	3	0	1	10	9	1	0	.361	.410	.771	0

Right fielder with consistent offensive approach was acquired from the Chicago White Sox, Dec. 7, 2016... Has emerged as a leader and mentor to Juan Soto and Victor Robles... Clubbed two home runs in the 2019 World Series...In three seasons with Washington, has hit .288/.377/.425 with 50 doubles, nine triples, 22 homers, 95 RBI, 117 walks, and 182 runs scored...Was a finalist for the Rawlings Gold Glove in 2016 (right field) and 2014 (center field)...Prior to the 2015 season, signed a five-year contract extension which includes club options for 2020 and 2021.

Clubbed a career-high 15 home runs in his first full season since 2016...Ranked tied for ninth in the National League with a career-high 103 runs scored...Ranked among National League outfielders in triples (T2nd, 7), runs (4th, 103), on-base percentage (8th, .365), batting average (10th, .279) and walks (10th, 65)...Clubbed five home runs in the month of August, his most of any month in his career...Homered in three consecutive games from Aug. 17 through Aug. 19...From June 1- Aug. 31, hit .308/.403/.485 with 15 doubles, five triples, seven homers, 27 RBI, 36 walks, eight stolen bases and 57 runs...Posted season-long 11-game hitting streak, April 13- April 26...From June 27-end of the season, hit .322 (19-for-59) with RISP...Hit .186 (11-for-59) with RISP prior to that date...Posted a .524 slugging percentage in 11 games between the NLCS and World Series...Hit .286 (12-for-42) with two doubles, one triple, two homers, nine RBI, five walks and eight runs scored in those 11 games.

AWARDS AND HONORS

2019 World Series Champion (WSH)	
2018 National League Player of the Week (April	1

Rawlings Gold Glove Finalist (AL Right Field) 2015... American League Player of the Week (Aug. 3)

Rawlings Gold Glove Finalist (AL Center Field) 2014 MI RPAA Heart and Hustle Award (CWS)

2013. Arizona's No. 4 prospect, per Baseball America

2012 MiLB Organization All-Star

2012 Topps Triple-A All-Star 2012. Baseball America Minor League All-Star

Pacific Coast League Most Valuable Player 2012 Pacific Coast League Rookie of the Year

2012. Pacific Coast League All-Star (post-season)

Pacific Coast League All-Star (mid-season) 2012..... Arizona's No. 12 prospect, per Baseball America

Arizona Fall League All-Prospect Team California League All-Star (mid-season)

Topps Short-Season/Rookie All-Star 2011...

2011. Arizona's No. 30 prospect, per Baseball America

2010..... Pioneer League All-Star (post-season)

2018 =

Returned to Washington's lineup after an 11-month recovery and rehabilitation following left-knee surgery in 2017...Opened the season very strong, going 8-for-13 (.615) with two doubles, two homers, five RBI and seven runs during the season opening series at Cincinnati...Earned National League Player of the Week for the effort...Hit .300 for second time in his career (.300 in 2014)...Capped the 2018 season strong, hitting .325/432/479 with 01 doubles, one triple, two homers, 13 RBI, 19 walks, five stolen bases and 22 runs scored in the final 36 games...Posted a .314/.411/.434 line vs. RHP...22 of his 24 extra-base hits came against righties...Grounded into just two double plays (first of the season: 7/1 at PHI)...Was placed on the 10-day disabled list on April 11 (left ankle bone bruise) and returned on June 9.

2017

Had his initial season in Washington cut short when he injured his left knee at first base on April 28 against the New York Mets...Underwent seasonending surgery on May 9....Hit safely in 17 of 23 games before the injury.. At the time of the injury, he ranked third in MLB with 24 runs scored...Scored 10 runs in a six-game stretch from April 22-27...Also ranked tied for ninth in the National League with 14 walks prior to injury...He was also tied for third in MLB with a .500 batting average with runners in scoring position...Clubbed his first home run as a National in the third game of the season, April 6 vs. Miami (Koehler)...Did not record an error in 23 games and tallied two assists along the way...Hit leadoff 16 times, hit second six times and ninth on one occasion...Appeared in center field (19 starts), left field (two starts) and right field (one start).

2016


In his third and final season with the White Sox, appeared in a career-high 157 games, starting 110 games in right field and 43 in center...Led MLB with 18 outfield assists and ranked second with 22 defensive runs saved, according to FanGraphs.com...Serving primarily as a right fielder, Eaton posted the best Ultimate Zone Rating in the American League (23.1), and his 25.5 UZR 150 ranked tops in MLB, ahead of Cubs right fielder Jason Heyward (22.4)...His 18 assists were the most by a Sox outfielder since Jim Rivera's 22 and Minnie Minoso's 19 in 1955...Was a finalist for the 2016 Gold Glove in right field...At the plate, he ranked among American League hitters in triples (1st, 9), infield hits (1st, 30), bunt hits (1st, 10), hit by pitch (3rd, 14); multi-hit games (T5th, 56) and on-base percentage (T13th, .362)...Connected on five leadoff home runs, the most by a White Sox player since 2001 (Ray Durham - 6)...13 of his 14 home runs came off right-handers...Matched his 2015 total with 14 hit-by-pitches...On Aug. 17 at Cleveland, clubbed his first career grand slam, a ninth-inning shot off RHP Cody Allen to put the Sox ahead, 10-7.

2015

Established career highs in nearly every offensive category in his second season with the White Sox...He ranked among American League hitters in hit by pitches (4th, 14), triples (T6th, 9) and runs scored (8th, 98)...Hit a career-high 14 home runs, the sixth-most by a Sox leadoff hitter and the most since Alejandro De Aza hit 17 in 2013...His four leadoff homers were the first of his career and tied for the fifth-most by a White Sox in a season...His 98 runs scored were the most by a member of the White Sox since Jim Thome (108) and Jermaine Dye (103) both scored 100-plus in 2006...Hit .335 (95-for-284) with 15 doubles, two triples, eight home runs, 38 RBI, 52 runs scored and a .904 OPS in the second half...Ranked among the American League leaders after the break in OBP (3rd, .418), HBP (T3rd, 7), hits (4th), runs scored (T5th), average (T6th) and doubles (T7th, 19)...Earned AL Co-Player of the Week honors for July 27 to Aug. 2 (shared with teammate Jose Abreu), his first career honor...Hit .517 (15-29) with three doubles, a triple, home run, four RBI, 10 runs scored and three stolen bases.

2014

In his first season with the White Sox, ranked among American League hitters in triples (T1st, 10), average w/RISP (3rd, .355), batting average (10th, .300), on-base percentage (12th, .362)...Became the first White Sox player to lead the AL in triples since Lance Johnson from 1991-94...Reached base safely in 100 of 123 games...Ranked among the AL leaders after the break in average (3rd, .347) and on-base percentage (74th, .396)...Led MLB in August with a .408 (20-for-49) average and ranked third with a .473 on-base percentage...Was on the disabled list from May 3 to 17 with a strained right hamstring suffered on May 2 at Cleveland, including two rehab games at Triple-A Charlotte...Was on the disabled list from Aug. 9 to 26 with a strained right oblique, including two rehab games with Charlotte.



2013 =

Opened the season on the disabled list with a left elbow strain...Was reinstated on July 9...Appeared in 40 games in center field, 35 in left and four in right with the Diamondbacks...Hit his first career walk-off homer on Aug. 12 vs. Baltimore (Darren O'Day)...Went 4-for-10 and drove in the game-winning run with an RBI double in the 18th inning on Aug. 24...The 10 at-bats were a single-game, franchise record...Scored a run in seven straight games from Aug. 21-27.

2012

Appeared in 22 games with Arizona after his contract was purchased from Triple-A Reno on Sept. 4...Made his major-league debut on Sept. 4 at San Francisco, going 2-for-6, including a double off Ryan Vogelsong for his first hit...Was 2-for-5 with two runs scored on Sept. 5 at San Francisco., becoming the first D-back with multi-hit efforts in his first two career games...Hit his first career home run on Sept. 20 vs. San Diego (Brad Brach)...Led all of MiLB in average (.375), hits (198), doubles (47), runs scored (130), ranked second in on-base percentage (.456) and eighth in total bases (276) in 130 combined games between Double-A Mobile and Reno...His 198 combined hits were the most in the Minor Leagues since Single-A High Desert's Mike Stoner in 2003 (203)...Was named Pacific Coast League Most Valuable Player after hitting .381 with 46 doubles, a .456 on-base percentage, .539 slugging percentage, 38 stolen bases and 119 runs scored in 119 games with Reno...His 186 hits were the most in the PCL since 2002...Became the first PCL player to hit above .380 since 2005 and the first to be named PCL MVP and ROY since Robb Quinlan in 2002...Was named in Baseball America's Best Tools issue as the Most Exciting Player and Best Baserunner in the PCL.

2011

Combined to hit .318 with 22 doubles, seven triples, 10 home runs and 67 RBI over 121 games between Single-A Visalia and Double-A Mobile... Ranked third among all full-season minor leaguers in on-base percentage (.434) and fifth in hit-by-pitches (.23)...Was named to the California League mid-season All-Star team...Was named to the Arizona Fall League All-Prospect Team after hitting .344 (.42-for-122) in 30 games with Salt River... Ranked among AFL leaders in runs scored (1st, 31), hits (2nd), games (3rd), stolen bases (5th, 8) and average (10th)...Recorded a 17-game hitting streak from 10/21-11/15 (.365, 27-for-74), tied for the longest in the AFL.

2010

Was named to the Pioneer League post-season All-Star Team and Topps' Short-Season/Rookie All-Star Team in his pro debut with Advanced Rookie Missoula...Led the PL in average (.385), on-base percentage (.500) and OPS (1.075) and ranked among the leaders in stolen bases (T6th, 20) and total bases (8th. 130).

PERSONAL :

EATON

Adam Cory Eaton...He and his wife, Katie, have two sons: Brayden and Maverick...Attended Miami (OH) University and was selected to the All-Mideast Region Second Team in 2009-10...Is a 2007 graduate of Kenton Ridge (OH) High School.

CAREER TRANSACTIONS

2010 Selected by ARI in the 19th round of First-Year Player Draft.

2013 Acquired by CWS in exchange for OF Brandon Jacobs and LHP Hector
Santiago, Dec. 10.

2016 Acquired by Washington in exchange for RHP Lucas Giolito, RHP
Revnaldo Lopez and RHP Dane Dunning, Dec. 7.

SIGNED BY

Frankie Thon (Diamondbacks)

iubucks)							
РСТ.	G	P0	Α	Ε	TC	DP	
.978	139	267	3	6	276	1	
1.000	7	10	0	0	10	0	
.985	385	891	28	14	933	5	
.989	194	449	17	5	471	3	
.959	52	69	2	3	74	1	
	PCT. .978 1.000 .985 .989	PCI. G .978 139 1.000 7 .985 385 .989 194	PCT. G PO .978 139 267 1.000 7 10 .985 385 891 .989 194 449	PCI. G PO A .978 139 267 3 1.000 7 10 0 .985 385 891 28 .989 194 449 17	PCT. G PO A E .978 139 267 3 6 1.000 7 10 0 0 .985 385 891 28 14 .989 194 449 17 5	PCT. G PO A E TC .978 139 267 3 6 276 1.000 7 10 0 0 10 .985 385 891 28 14 931 .989 194 449 17 5 471	PCT. G PO A E TC DP .978 139 267 3 6 276 1 1.000 7 10 0 0 10 0 .985 385 891 28 14 933 5 .989 194 449 17 5 471 3

CAREER BESTS	
SINGLE-GAME HITS	5, 3/31/18 at CIN
SINGLE-GAME RBI	4, 8/17/16 at CLE
HITTING STREAK	13 games, 9/24/15 to 4/7/1
MULTI-HR GAMES	None
CAREER GRAND SLAMS (1)	8/17/16 at CLE (Allen)
CAREER PINCH HOMERS	None
CAREER WALK-OFF HOMERS (2)	8/12/13 vs RAI (O'Day)

7/8/15 vs. TOR (Osuna)





© roeniselias

BORN / 2020 OPENING DAY AGE 8/1/88 Guantanamo, Cuba / 31

> MLB SERVICE 4.069

ACQUIRED

Acquired from Seattle with RHP Hunter Strickland in exchange for LHP Aaron Fletcher, RHP Elvis Alvarado and LHP Taylor Guilbeau, July 31, 2019 LHP

BATS LEFT

THROWS LEFT

HEIGHT 61"

WEIGHT 205

FLÍAS CARFER RECORD

ELIA	O CAREER REGI	UKD																			
YEAR	CLUB	W	L	ERA	G	GS	CG	SHO	SV	IP	Н	R	ER	HR	HB	BB	SO	SO/9	WP	BK	BAA
2011	AZL Mariners	0	0	0.00	1	0	0	0	0	1.0	1	0	0	0	0	0	0	0.0	0	0	.333
	Pulaski	1	0	0.82	3	1	0	0	0	11.0	11	4	1	0	2	3	8	6.5	0	0	.262
	Clinton	4	2	5.45	7	7	0	0	0	36.1	41	24	22	7	1	18	33	8.2	4	0	.289
2012	High Desert	11	6	3.76	26	26	0	0	0	148.1	136	80	62	19	8	41	128	7.8	2	8	.245
2013	Jackson	6	11	3.18	22	22	0	0	0	130.0	112	57	46	9	4	50	121	8.4	2	3	.232
2014	Seattle	10	12	3.85	29	29	1	1	0	163.2	151	77	70	16	11	64	143	7.9	6	4	.248
	Tacoma	1	0	0.00	1	1	0	0	0	5.0	0	0	0	0	0	1	6	10.8	0	0	.000
2015	Tacoma	4	2	7.34	12	12	0	0	0	61.1	80	54	50	9	4	18	47	6.9	5	3	.310
	Seattle	5	8	4.14	22	20	0	0	0	115.1	106	57	53	15	9	44	97	7.6	1	1	.245
2016	Pawtucket	10	5	3.60	21	19	1	0	0	125.0	115	56	50	10	6	57	113	8.1	2	1	.250
	Boston	0	1	12.91	3	1	0	0	0	7.2	15	11	11	2	0	5	3	3.5	0	0	.417
2017	Salem*	0	1	15.75	1	1	0	0	0	4.0	10	9	7	1	0	2	1	2.3	0	0	.435
	Lowell*	0	0	0.00	1	1	0	0	0	2.0	0	0	0	0	0	0	2	9.0	0	0	.000
	Portland*	0	1	3.38	1	1	0	0	0	2.2	2	1	1	1	0	1	1	3.4	0	2	.200
	Pawtucket*	1	4	6.62	7	7	0	0	0	34.0	43	25	25	9	4	9	25	6.6	1	2	.305
	Boston	0	0	0.00	1	0	0	0	0	0.1	0	0	0	0	0	1	1	27.0	0	0	.000
2018	Pawtucket	1	0	1.23	4	0	0	0	1	7.1	2	2	1	1	3	2	9	11.0	1	1	.083
	Tacoma*	2	4	4.54	10	7	0	0	0	33.2	32	20	17	1	4	15	31	8.3	2	0	.248
	Seattle	3	1	2.65	23	4	0	0	0	51.0	46	17	15	1	1	16	34	6.0	3	0	.242
2019	Seattle	4	2	3.64	44	0	0	0	14	47.0	41	28	19	8	1	17	45	8.6	1	1	.224
	Washington	0	0	9.00	4	0	0	0	0	3.0	5	4	3	2	0	1	2	6.0	0	0	.417
MINO	RS TOTALS	41	36	4.22	117	105	1	0	1	601.2	585	332	282	67	36	217	525	7.9	19	20	.256
MLB T	OTALS	22	24	3.97	126	54	1	1	14	388.0	364	194	171	44	22	148	325	7.5	11	6	.249

^{* -} Rehab Assignment

A veteran of six Major League seasons, Roenis (roh-EN-ees) Elías (ehl-LEE-us) was acquired by the Nationals at the 2019 Trade Deadline after spending his career with the Seattle Mariners (2014-15, 18-19) and the Boston Red Sox (2016-17)...A native of Guantanamo, Cuba, Elías was originally signed by the Mariners as a non-drafted free agent, May 3, 2011.

AWARDS AND HONORS

2019..... World Series Champion (WSH)

Southern League All-Star (mid-season) 2013.....

... California League All-Star (post-season)

Appeared in just four games for Washington...His arrival was hampered by a strained right hamstring suffered his first outing with the Nationals, Aug. 2 at Arizona...Joined the Nationals at the Trade Deadline after going 4-2 with 14 saves, a 4.40 ERA (23 ER/47.0 IP) and 45 strikeouts in 44 games for the Seattle Mariners...His 14 saves ranked tenth in the American League at the time of the trade...With the Mariners, he worked more than 1.0 inning on seven occasions and at least 2.0 innings in five outings...When pitching more than one inning, opposing batters went 5-for-49 (.102) with one double and one home run...He struck out 20 batters, issued five walks and posted a 0.68 WHIP in those seven outings (14.2 IP).

Went 3-1 with a 2.65 ERA with 34 strikeouts and 16 walks in 23 appearances (4 starts) with the Mariners...In four starts, was 1-1 with a 4.11 ERA (7 ER/15.1 IP) with 15 strikeouts and five walks...Went 2-0 with a 2.02 ERA (8 ER/35.2 IP) with 19 strikeouts and 11 walks in 19 relief appearances... From Aug. 22 through the end of the regular season, went 1-0 with a 0.78 ERA (2 ER/23.0 IP) with 14 strikeouts and six walks in nine games.

Made only big league appearance on Sept. 4 vs. Toronto after spending most of season on the disabled list (right oblique strain).

Made three appearances across three stints with the Red Sox, going 0-1 with a 12.91 ERA.

Was 5-8 with a 4.14 ERA with 97 strikeouts and 44 walks in 22 games (20 starts) in two stints with Seattle...Matched a career-high with 10 strikeouts on June 19 vs. Houston...From July 21, 2014-May 25, 2015, allowed three-or-fewer runs in 16 straight starts.

Made his first career Opening Day roster despite not having pitched above Double-A... Went 10-12 with a 3.85 ERA with 143 strikeouts and 64 walks in 29 starts...Became seventh rookie pitcher in club history with at least 10 wins in a season...Among AL rookie pitchers, ranked third in starts and innings, tied for fourth in strikeouts and seventh in wins...Made his big league debut April 3 at Oakland, posting a no-hitter through 4.2 innings.

Spent entire season with Double-A Jackson, making 22 starts, 14 quality starts...Named to the Southern League All-Star team.

2012 =

Led Single-A High Desert in wins...Was only the fourth pitcher in franchise history to start at least 25 games and have an ERA under 4.00 in a single season.

2011

Began pro career with Peoria in the Arizona League, appearing in one game before transferring to Pulaski on July 18...Recorded first career win July 24 at Danville.

PERSONAL =

Roenis Leliebre Elías...Resides in Austin, TX with wife, Vanessa, son, Roenis Jr., and daughter, Romina...Defected from Cuba to Mexico in late 2010 after playing for Guantanamo in la Serie Nacional.

	CAREER TRANSACTIONS	SIGNED BY								
	2011 Signed by SEA as a non-drafted free agent, May 3.	Ted Heid and Patrick (Guerrero (M	ariners)						
	2015 Acquired by BOS in along with RHP Carso Smith in exchange for LHP Wade									
S	Miley and RHP Jonathan Aro, Dec. 7.	CAREER FIELDING								
I <u>°</u> ∃	2018 Acquried by SEA in exchange for cash considerations, April 23.	YEAR / POS.	РСТ.	G	P0	А	Ε	TC	DP	
	2019 Acquired by Washington along with RHP Hunter Strickland in exchange for LHP	2019 / P	.625	38	1	4	3	8	0	
	Taylor Guilbeau, RHP Elvis Alvarado and LHP Aaron Fletcher, July 31.	Career / P	.927	126	6	45	4	55	2	



PAOLO @ paoloespino @PaoloEspino10 **BORN / 2020 OPENING DAY AGE** 1/10/87 Panama City, PAN / 33 MLB SERVICE

0.059

AWARDS AND HONORS

2011..... International League Pitcher of the Week (Aug. 29)

2010..... International League Pitcher of the Week (Aug. 16) Eastern League All-Star (mid-season)

2009...... Carolina League Pitcher of the Week (Aug. 17)

2010..

ACQUIRED Signed as a free agent, Jan. 16, 2019

RHP

BATS RIGHT

THROWS RIGHT

HEIGHT 5'10"

WEIGHT 215

ECDIN	п слрі	CED D	ECORD
LOT IN	U UAN	LLNN	LUUND

ESTINU CHREEN RECORD VEAR CLUB W L ERA G GS CG SHO SV IP H R ER HR HB BB SO SO/9 WP BK BAA 2007 Lake County A 5 3.66 33 13 0 0 0 1081 95 53 MA 20 5 31 116 96 5 0 231																					
			L																		
2007	Lake County	4	5	3.66	33	13	0	0	0	108.1	95	53	44	20	5	31	116	9.6	5	0	.231
2008	Kinston	0	2	8.49	7	6	0	0	0	29.2	39	31	28	5	5	11	20	6.1	1	0	.312
	Lake County	2	0	3.16	19	0	0	0	1	37.0	35	13	13	4	1	12	48	11.7	2	0	.252
2009	Akron	0	1	3.00	1	0	0	0	0	3.0	2	2	1	1	0	0	2	6.0	0	0	.167
	Lake County	2	1	6.75	5	2	0	0	0	13.1	19	10	10	1	3	2	14	9.5	0	0	.339
	Kinston	9	6	2.59	22	21	0	0	1	118.1	89	41	34	9	8	34	101	7.7	3	0	.206
2010	Akron	9	4	4.00	21	15	0	0	0	101.1	95	49	45	13	7	35	92	8.2	6	1	.245
	Columbus	3	3	5.62	7	7	0	0	0	41.2	43	26	26	7	2	12	32	6.9	2	0	.259
2011	Akron	6	0	2.44	22	5	0	0	1	81.0	66	22	22	8	3	18	78	8.7	4	0	.224
	Columbus	2	1	3.43	12	5	0	0	0	39.1	35	16	15	3	1	7	41	9.4	2	0	.229
2012	Columbus	0	1	6.75	2	2	0	0	0	6.2	10	8	5	2	1	4	5	6.8	1	0	.333
	Akron	7	3	3.09	22	20	0	0	0	116.1	116	42	40	7	4	34	106	8.2	3	0	.265
2013	Akron	2	5	5.35	15	13	0	0	0	79.0	90	52	47	10	5	27	73	8.3	1	1	.283
	Columbus	4	6	3.92	17	8	0	0	0	62.0	66	30	27	6	3	17	68	9.9	0	1	.269
2014	Harrisburg	6	5	3.98	24	16	0	0	0	113.0	98	52	50	12	11	23	112	8.9	1	0	.229
	Syracuse	0	0	1.35	1	1	0	0	0	6.2	2	1	1	0	0	1	4	5.4	0	0	.091
2015	Harrisburg	0	3	4.26	8	7	1	0	0	38.0	35	18	18	3	0	11	32	7.6	1	0	.245
	Syracuse	8	6	3.21	20	19	0	0	0	117.2	116	47	42	13	4	19	88	6.7	1	0	.260
2016	Syracuse	8	11	3.30	26	24	1	0	0	152.2	146	60	56	13	6	29	133	7.8	4	0	.248
2017	Colorado Springs	4	2	4.52	16	14	0	0	0	75.2	86	40	38	12	1	14	73	8.7	1	0	.285
	Milwaukee	0	0	6.11	6	2	Ó	0	0	17.2	17	13	12	5	3	8	13	6.6	0	0	.243
	Round Rock	1	0	3.00	1	0	0	0	0	3.0	1	1	1	0	0	1	4	12.0	0	0	.111
	Texas	0	0	5.68	6	O	0	0	0	6.1	6	4	4	2	0	2	7	9.9	0	0	.240
2018	Round Rock	0	0	15.00	3	0	0	0	0	6.0	10	11	10	2	0	4	6	9.0	1	0	.370
	Colorado Springs	4	5	4.83	19	10	0	0	0	54.0	62	31	29	7	3	22	52	8.7	0	0	.292
2019	Fresno	8	4	5.65	17	17	0	0	0	92.1	97	61	58	15	5	24	93	9.1	1	0	.266
_010	GCL Nationals	0	0	4.15	2	0	0	0	0	4.1	4	2	2	0	0	1	9	18.7	0	0	.250
MINO	RS TOTALS	89	74	3.97	342	225	2	0	3	1500.1	1457	719	662	173	78	393	1402	8.4	40	3	.253
	OTALS	0	0	6.00	12	2	0	0	0	24.0	23	17	16	7	3	10	20	7.5	0	0	.242

CAREER :

Right-hander returns to the Nationals organization in 2020 after spending the 2019 season with Triple-A Fresno...Was also in Washington's system from 2014-16...Appeared in 12 Major League games (two starts) between Milwaukee and Texas in 2017.

His eight wins were tied for sixth-most in Washington's chain...Struck out 102 batters against 25 walks across 96.2 innings between Triple-A Fresno and the GCL Nationals.

Went 4-5 with a 5.85 ERA in 22 games (10 starts) between Triple-A Round Rock and Triple-A Colorado Springs.

Saw his first Major League action, posting no record with a 6.00 ERA in 12 games for Milwaukee and Texas...Had five total stints in the Majors.

Had a 3.30 ERA with Syracuse in the International League, his lowest since 2012...Surpassed 150 innings for a second straight season, the secondhighest total of his career (152.2 IP).

Began the season with Double-A Harrisburg before joining Triple-A Syracuse in late May...Went 8-9 with a 3.47 ERA in 28 games (26 starts) between the two stops...His 120 strikeouts ranked third among Nationals farmhands, while his 3.47 ERA ranked seventh.

2014

In his first season in Washington's system, spent most of the year with Double-A Harrisburg before making one start with Triple-A Syracuse...Ranked second among Nationals farmhands and sixth in the Eastern League with 116 strikeouts.

2013

Began the season with Double-A Akron before being promoted to Triple-A Columbus in late May...Went 6-11 with a 4.72 ERA in 32 games (21 starts) between the two clubs.

2012

His 3.29 ERA and 111 strikeouts between Double-A Akron and Triple-A Columbus ranked fourth in Cleveland's organization...Following the season, played for Panama in the World Baseball Classic Qualifiers.

2011

Owned the fourth-best ERA (2.77) amongst Indians farmhands...Named International League Pitcher of the Week on Aug. 29.

2010

Earned Eastern League mid-season All-Star honors...Named International League Pitcher of the Week on Aug. 16

2009

Led the Carolina League in ERA (2.59) and WHIP (1.04) and was tied for fifth in wins (9)...Named Carolina League Pitcher of the Week on Aug. 17.

2008

Went 2-2 with one save and a 5.53 ERA in 26 games (six starts) between Single-A Kinston and Single-A Lake County.

2007

Ranked third among Indians farmhands in strikeouts (116) and ranked fourth in ERA (3.66).

PERSONAL


ESPINO

CARFER TRANSACTIONS

Paolo Alesandro Espino...Born in Panama City, Panama but attended Pendelton High School in Bradenton, Fla.

	OARLER TRANSACTIONS
	2006 Selected by CLE in 10th round of the First-Year Player Draft.
	2013 Signed with CHI as a free agent, Nov. 18.
,	2014 Signed with WSH as a free agent, April 10.
1	2016 Signed with MIL as a free agent, Nov. 10.
	2017 Acquired by TEX in exchange for cash considerations, Aug. 26.
1	2017 Signed with TEX as a free agent, Dec. 21.
	2018 Signed with MIL as a free agent, May 1.
	2019 Signed with Washington as a free agent, Jan. 16.

SIGNED BY								
Mike Soper (Indians)								
CAREER FIELDING								
YEAR / POS.	РСТ.	G	P0	Α	Ε	TC	DP	
Career / P	1 000	12	1	2	0	3	0	



ERICK FEDDE @ erickfedde @ErickFedde **BORN / 2020 OPENING DAY AGE** 2/25/93 Las Vegas, NV / 27 MLB SERVICE 1.099 ACQUIRED Selected in the first round (No. 18 overall) of the 2014 First-Year Player Draft

RHP

BATS RIGHT

THROWS RIGHT

HEIGHT 6'4"

WEIGHT 200

AWARDS AND HONORS

2018..... Washington's No. 3 prospect, per Baseball America 2017..... Washington's No. 2 prospect, per Baseball America

2016..... Washington's No. 4 prospect, per Baseball America

2015..... Washington's No. 4 prospect, per Baseball America

2019..... World Series Champion (WSH)

2016..... MiLB.com Organization All-Star

FEDDE CAREEK RECORD	Kυ
---------------------	----

YEAR	CLUB	W	L	ERA	G	GS	CG	SHO	SV	IP	Н	R	ER	HR	HB	BB	SO	SO/9	WP	BK	BAA
2014									D	ID NOT PIT	CH / Inj	ured									
2015	Auburn	4	1	2.57	8	8	0	0	0	35.0	38	16	10	1	1	8	36	9.3	1	0	.264
	Hagerstown	1	2	4.34	6	6	0	0	0	29.0	24	14	14	1	3	8	23	7.1	2	0	.224
2016	Potomac	6	4	2.85	18	17	0	0	0	91.2	85	35	29	7	4	19	95	9.3	3	0	.244
	Harrisburg	2	1	3.99	5	5	1	0	0	29.1	33	13	13	1	1	10	28	8.6	0	0	.284
2017	Harrisburg	3	3	3.04	17	7	0	0	0	56.1	45	21	19	4	1	18	54	8.6	4	0	.215
	Syracuse	1	2	4.76	12	6	0	0	0	34.0	37	18	18	3	1	5	25	6.6	1	0	.276
	Washington	0	1	9.39	3	3	0	0	0	15.1	25	16	16	5	1	8	15	8.8	0	0	.385
2018	Syracuse	3	3	4.41	13	13	0	0	0	67.1	78	34	33	3	1	18	70	9.4	0	0	.298
	Washington	2	4	5.54	11	11	0	0	0	50.1	55	31	31	8	0	22	46	8.2	0	1	.286
	Harrisburg*	0	1	2.25	1	1	0	0	0	4.0	4	1	1	0	0	2	4	9.0	0	0	.267
2019	Harrisburg	2	0	2.55	5	4	0	0	0	24.2	18	9	7	2	1	5	27	9.9	1	0	.200
	Washington	4	2	4.50	21	12	0	0	0	78.0	81	39	39	11	2	33	41	4.7	- 1	0	.276
	Fresno	1	1	12.60	2	2	0	0	0	10.0	19	14	14	5	1	4	10	9.0	0	0	.413
MINO	RS TOTALS	23	18	3.73	87	69	1	0	0	381.1	381	175	158	27	14	97	372	8.8	12	0	.259
MLB T	OTALS	6	7	5.39	35	26	0	0	0	143.2	161	86	86	24	3	63	102	6.4	1	1	.293

^{* -} Rehab Assignment CAREER BATTING DECORD

OANLEN DATTING N	LUUND																				
YEAR CLUB	AVG	G	AB	R	Н	TB	2B	3B	HR	RBI	SH	SF	HP	BB	SO	SB	CS	OBP	SLG	OPS	E
2019 Washington	.133	20	15	1	2	2	0	0	0	0	5	0	0	0	6	0	0	.133	.133	.266	0
MLB TOTALS	.086	33	35	2	3	3	0	0	0	0	6	0	0	1	14	0	0	.111	.086	.197	0

CAREER :

Former first-round pick (No. 18) in the 2014 First-Year Player Draft made his Major League debut in 2017...Has often been cited by Baseball America as having the "Best Slider" in Washington's system and throughout the various leagues along the way.

Opened the season with Double-A Harrisburg but went on to have four stints with Washington...Spent Major League time as a starter (4-2, 4.48 ERA, 31 SO) and as a

reliever (9 G, 4.58 ERA, 17.2 IP, 10 SO)...Began season as a reliever before moving to

rotation...Made a career-high 12 Major League starts...Was strong away from Nationals Park, going 1-0 with a 2.17 ERA (7 ER/29.0 IP) in seven road games (5 starts)...Was strong against opposing right-handed batters (.217/.309/.371)...Allowed three earned runs or fewer in nine of his 12 starts... Was 3-0 with a 2.36 ERA in those nine starts.

Began the season with Triple-A Syracuse...Was first recalled from Triple-A on May 23...Made his first Major League start of 2018 that night vs. San Diego (5.2 IP, 6 H, 3 ER, BB, 6 SO)... Recorded his first career win on June 29 at Philadelphia (5.0 IP, 8 H, 5 ER, 3 BB, 3 SO)... Was on the 10-day and then the 60-day disabled list from July 5-Sept. 4 with right shoulder inflammation...Made his best start of the season on Sept. 11 at Philadelphia (5.2 IP, 2 H, 2 BB, 9 SO)...Allowed just one home run in four starts from Sept. 4-23...Went 3-4 with a 4.29 ERA in 14 starts between Double-A Harrisburg and Triple-A Syracuse...Allowed three homers in 14 starts for Syracuse...All three came in one start.

Began the season with Double-A Harrisburg before being promoted to Triple-A Syracuse on June 13...Had his contract selected from Syracuse on July 30...Made his MLB debut that day against Colorado (4.0 IP, 10 H, 7 ER, 2 BB, 3 SO)...Struck out Trevor Story for his first MLB strikeout...In his second start, Aug. 6 at Chicago (NL), he struck out seven batters in 5.1 innings of work...Enjoyed four MLB stints with Washington...Made seven starts for Harrisburg (2-3, 3.16 ERA, 35 SO, 14 BB, 3 HR) and 10 appearances out of the bullpen (1-0, 2.63 ERA, 19 SO, 4 BB, HR)...Began his stint with Syracuse in the bullpen (6 G, 1-0, 3.86 ERA, 7 SO, BB) before moving to the rotation (6 GS, 0-2, 5.11 ERA, 18 SO, 4 BB)...Placed on the 60-day DL on Sept. 4 with a right forearm flexor strain, ending his 2017 season.

2016

Went 8-5 with a 3.12 ERA in 23 games (22 starts) between Single-A Potomac and Double-A Harrisburg...Ranked second among Nationals farmhands in ERA (3.12) and fourth in strikeouts (123)...Posted a 4.24 strikeout-to-walk ratio (123 SO/29 BB)...Was named Carolina League Pitcher of the Week on July 17...From May 23 to Aug. 5, posted a 0.62 ERA (4 ER/57.2 IP), struck out 60 batters and walked just 10 while posting a 4-1 record over 11 games (10 starts)...Following the season, was cited by Baseball America as the No. 9 prospect in the Carolina League and as having the best "Breaking Ball" in the league...Entered the season rated as the No. 82 prospect in all of baseball, according to Baseball America...For the second straight season, boasted the "Best Slider" in the organization, per BA.

2015

Made his professional debut...Began the season with short-season Single-A Auburn before being promoted to Single-A Hagerstown...Went 5-3 with a 3.38 ERA in 14 starts between the two stops...Posted an 8.3 SO/9.0 IP ratio (59 SO, 16 BB)...Allowed just two home runs all season...Recorded a 1.10 WHIP in six starts for Hagerstown...Following the season, was rated by Baseball America as the No. 4 prospect in the New York-Penn League... Entered the season rated as the No. 90 prospect in all of baseball, according to Baseball America.

2014

Sat out the remainder of the season after undergoing Tommy John ligament replacement surgery following the 2014 Draft.

PFRSONAL

Erick James Fedde...Attended the University of Nevada-Las Vegas...Was named the 2014 Mountain West Pitcher of the Year and to the All-Mountain West First Team...Named a Louisville Slugger Second-Team All-American by *Collegiate Baseball* and to the midseason Golden Spikes Award watch list...A graduate of Las Vegas High School where he played alongside outfielder Bryce Harper...Was also an all-state soccer player and helped lead LVHS to a soccer state championship in 2009...Was selected by San Diego in the 24th round of the 2011 First-Year Player Draft but chose to attend UNLV.

CAREER TRANSACTIONS
2011 Selected by SDP in 24th round of First-Year Player Draft (did not sign).
2014 Selected by Washington in first round (No. 18) of First-Year Player Draft.
SIGNED BY

Mitch Sokol (Nationals)

PCT.	G	P0	А	Ε	TC	DP	
1.000	21	13	12	0	25	1	
1.000	35	17	20	0	37	1	
	1.000	1.000 21	1.000 21 13	1.000 21 13 12	1.000 21 13 12 0	1.000 21 13 12 0 25	1.000 21 13 12 0 25 1

CAREER BESTS





@KyleFinnegan22

9/4/91 Detroit, MI / 28

MLB SERVICE 0.000

ACQUIRED

AWARDS AND HONORS

. California League Pitcher of the Week (May 18) 2015..... Oakland's No. 25 prospect, per Baseball America

2019..... Texas League All-Star (mid-season)

Texas League All-Star (mid-season)

Midwest League All-Star (mid-season)

2014..... Oakland's No. 16 prospect, per Baseball America

2017

2014...

Signed as a free agent, Dec. 8, 2019

RHP

BATS RIGHT

THROWS RIGHT

HEIGHT 6'2"

WEIGHT 200

FINNEGAN CAREER RECORD

YEAR	CLUB	W	L	ERA	G	GS	CG	SHO	SV	IP	Н	R	ER	HR	НВ	BB	SO	SO/9	WP	BK	BAA
2013	Vermont	3	3	2.70	11	11	0	0	0	50.0	43	18	15	0	1	12	35	6.3	2	0	.231
	Beloit	1	1	9.82	2	2	0	0	0	7.1	12	8	8	1	0	6	5	6.1	0	0	.375
2014	Beloit	7	9	3.69	23	23	1	1	0	119.2	99	53	49	12	4	52	55	4.1	3	0	.227
	Midland	0	1	11.81	1	1	0	0	0	5.1	10	7	7	3	1	1	6	10.1	1	0	.455
2015	Stockton	9	9	5.44	28	24	0	0	0	127.1	139	83	77	19	2	41	96	6.8	10	0	.275
2016	Stockton	1	0	3.32	13	0	0	0	1	21.2	19	8	8	1	0	12	28	11.6	3	0	.235
	Midland	1	3	2.14	30	0	0	0	6	42.0	31	13	10	3	1	20	41	8.8	1	0	.208
2017	Midland	1	3	3.19	29	0	0	0	9	36.2	36	13	13	4	1	8	36	8.8	5	0	.254
	Nashville	1	1	4.94	17	0	0	0	3	23.2	25	18	13	4	0	17	21	8.0	2	0	.275
2018	Nashville	0	2	7.13	13	0	0	0	1	17.2	22	16	14	2	0	7	17	8.7	2	0	.297
	AZL Athletics	0	0	18.00	2	2	0	0	0	2.0	4	4	4	0	0	1	3	13.5	2	0	.400
	Midland	1	1	2.16	21	0	0	0	13	25.0	18	11	6	0	0	11	28	10.1	1	0	.207
2019	Midland	0	1	1.59	21	0	0	0	9	22.2	16	5	4	0	1	7	36	14.3	4	0	.190
	Las Vegas	3	1	2.89	21	0	0	0	5	28.0	23	10	9	3	0	12	36	11.6	4	0	.228
MINOF	RS TOTALS	28	35	4.03	232	63	1	1	47	529.0	497	267	237	52	11	207	443	7.5	40	0	.249

Signed with the Nationals in Dec. 2019 after seven seasons in Oakland's system...Will be under team control for six years...Since the start of the 2018 season, is 28-for-30 in save opportunities while posting a 3.49 ERA and 11.3 strikeouts per 9.0 innings (120 SO in 95.1 IP)...He began his career as a starter, but converted to the relief role in 2016.

Went 3-2 with a 2.31 ERA (13 ER/50.2 IP) in 42 appearances between Triple-A Las Vegas and Double-A Midland...14 saves led Oakland's Minor League system...Opposing

batters hit .210 (39-for-186) against him...Posted career marks in strikeouts per 9.0 IP (12.8), SO/BB (3.79), WHIP (1.14) and hits per 9.0 IP (6.9).

Went 14-for-14 in save opportunities while going 1-3 with a 4.84 ERA in 36 games...He struck out 48 batters and surrendered just two home runs.

Advanced to Triple-A for the first time...Went 2-4 with 12 saves and a 3.88 ERA in 46 games between Double-A Midland and Triple-A Nashville.

In his first season in the bullpen, went 2-3 with seven saves and a 2.54 ERA in 43 games between Single-A Stockton and Double-A Midland.

Went 9-9 with a 5.44 ERA in 28 games (24 starts) for Single-A Stockton.

Began the season with Single-A Beloit before joining Double-A Midland...Went 7-10 with a 4.03 ERA in 24 starts between the two stops.

In his first professional season, went 4-4 with a 3.61 ERA in 13 games between Single-A Vermont and Single-A Beloit.

Kyle Edward Finnegan...Graduated from Kingwood (TX) High School...Attended Texas State University.

-	
a	
G	
-	
=	
-	,

CAREER TR	ANSACTIONS
2013	Selected by OAK in sixth round of First-Year Player Draft.
2010	Cigned with Machington on a free agent Dec 0

SIGNED BY

Armann Brown (Athletics)



FREEMAN

BORN / 2020 OPENING DAY AGE

6/24/87 Houston, TX / 32

MLB SERVICE 4.071

ACQUIRED

Signed as a free agent, Dec. 10, 2019

LHP

BATS RIGHT

THROWS LEFT

HEIGHT 5'11"

WEIGHT 180

			C						

YEAR	CLUB	W	L	ERA	G	GS	CG	SHO	SV	IP	Н	R	ER	HR	НВ	BB	SO	SO/9	WP	BK	BAA
2008	Johnson City	4	1	3.70	20	0	0	0	2	24.1	23	15	10	2	1	12	34	12.6	4	0	.250
	Palm Beach	0	0	0.00	1	0	0	0	0	2.0	0	0	0	0	0	1	4	18.0	0	0	.000
2009	Palm Beach	2	1	1.64	26	0	0	0	1	33.0	18	7	6	0	0	13	30	8.2	2	0	.157
	Springfield	0	1	3.52	15	0	0	0	1	23.0	19	9	9	6	1	14	17	6.7	2	0	.241
2010									DI	D NOT PIT	CH / Inj	ured									
2011	Palm Beach	0	0	4.00	7	0	0	0	0	9.0	8	5	4	0	0	4	7	7.0	0	0	.258
	Springfield	2	2	3.03	52	0	0	0	3	59.1	53	28	20	5	2	28	52	7.9	3	1	.240
2012	Springfield	1	3	1.56	15	0	0	0	1	17.1	12	5	3	1	1	4	12	6.2	2	0	.190
	Memphis	2	2	2.08	27	0	0	0	0	30.1	25	7	7	3	0	12	27	8.0	2	0	.227
	St. Louis	0	2	5.40	24	0	0	0	0	20.0	17	13	12	2	1	10	18	8.1	0	0	.230
2013	Memphis	7	2	2.97	49	0	0	0	2	69.2	57	25	23	4	3	27	66	8.5	3	0	.218
	St. Louis	1	0	2.19	13	0	0	0	0	12.1	8	3	3	0	0	5	8	5.8	2	0	.182
2014	Memphis	0	1	3.54	16	0	0	0	0	20.1	25	12	8	1	1	7	26	11.5	4	0	.291
	St. Louis	2	0	2.61	44	0	0	0	0	38.0	34	13	11	2	4	19	35	8.3	3	0	.236
2015	Round Rock	0	0	1.13	8	0	0	0	0	8.0	5	1	1	0	0	6	8	9.0	0	0	.185
	Texas	0	0	3.05	54	0	0	0	0	38.1	31	13	13	4	3	25	40	9.4	0	0	.218
2016	Milwaukee	0	0	12.91	7	0	0	0	0	7.2	13	11	11	2	0	9	8	9.4	1	0	.394
	Colorado Springs	2	1	5.20	30	3	0	0	2	55.1	63	34	32	4	3	28	46	7.5	3	0	.293
2017	Gwinnett	3	1	0.87	9	0	0	0	1	10.1	5	2	1	1	0	6	8	7.0	0	0	.147
	Atlanta	2	0	2.55	58	0	0	0	0	60.0	48	19	17	3	3	27	59	8.9	2	0	.216
2018	Atlanta	3	5	4.29	63	0	0	0	0	50.1	41	26	24	3	2	32	58	10.4	4	0	.229
	Rome	0	0	13.50	1	0	0	0	0	0.2	1	1	1	0	0	2	1	13.5	1	0	.333
	Gwinnett	1	0	0.00	2	0	0	0	0	2.0	1	0	0	0	0	2	3	13.5	0	0	.143
2019	Salt Lake	1	1	7.01	35	0	0	0	2	52.2	77	48	41	11	0	29	42	6.2	5	0	.350
	Los Angeles (AL)	0	0	4.50	1	0	0	0	0	2.0	3	1	1	1	0	2	0	0.0	0	0	.333
	Fresno	0	0	0.00	5	0	0	0	1	6.0	4	0	0	0	1	1	11	16.5	0	0	.190
	RS TOTALS	25	16	3.53	318	3	0	0	16	423.1	396	199	166	38	13	196	394	8.4	31	1	.249
MLB T	UIALS	8	/	3.62	264	0	0	U	U	228.2	195	99	92	17	13	129	226	8.9	12	0	.230

2014 POSTSFASON

ZUITI USISENSUN																				
RD. CLUB, OPP	W	L	ERA	G	GS	CG	SHO	GF	SV	ΙP	H	R	ER	HR	HB	BB	SO	WP	BK	BAA
NLDS STL vs. LAD	0	0	_	1	0	0	0	0	0	0.0	0	0	0	0	0	2	0	0	0	_
ZIATOT	0	n		1	n	0	Λ	0	0	0.0	Λ	0	n	n	0	2	0	0	0	

Left-handed reliever is a veteran of 264 Major League games across eight Major League seasons...Returns to the Nationals on a Minor League contract with an invite to 2020 Spring Training after finishing the 2019 season with Triple-A Fresno...In his last two full Major League seasons (2017-18), opposing left-handed batters hit .208/.306/.298 with six doubles and three home runs...Has allowed just 17 home runs in his Major League career.

AWARDS AND HONORS

2013 St. Louis' No. 22 prospect, per Baseball America
2012 Arizona Fall League Rising Stars Game
2012 St. Louis' No. 30 prospect, per Baseball America
2011 Texas League All-Star (mid-season)
2010 Ot Louis No Comment of Break WAsseries

2010...... St. Louis' No. 20 prospect, per *Baseball America* 2009...... Florida State League All-Star (mid-season)

Began season with Triple-A Salt Lake before having his contract selected by the Angels on April 24...Made one appearance for Los Angeles before being outrighted back to Salt Lake on April 27...Was released by Salt Lake on Aug. 19 and signed a Minor League contract with Washington on Aug. 21...Made five appearances for Triple-A Fresno, tossing 6.0 scoreless innings with 11 strikeouts against one walk.

In his second season with Atlanta, appeared in a career-most 63 games despite missing 20 games on the 10-day disabled list with left shoulder inflammation...Did not receive a decision in his first 13 appearances, running his streak of games without a loss to 190...Freeman's run, which ended on April 23 at Cincinnati, was the second-longest in MLB history and dated to Oct. 3, 2012...Only Trevor Miller (240 games, 2006-09) compiled a longer streak in MLB history.

2017 =

In his first season with the Braves' organization, finished with career-high totals in appearances (58), innings (60.0) and strikeouts (59)... Began the year with Triple-A Gwinnett before tossing 1.0 inning in his Braves debut on May 5 vs. St. Louis...From that date through the end of the season, led Braves relievers in games, innings and strikeouts.

2016

Went to spring training with Texas before being designated for assignment on March 29... Was acquired by MIL on April 5, and appeared in seven games before being designated for assignment again on May 9... Spent the remainder of the year with Triple-A Colorado Springs.

2015

Spent his first season with Texas after the club acquired him from St. Louis in exchange for cash considerations on March 28...Compiled a 0.79 ERA (2 ER/22.2 IP) with 28 strikeouts and a .193 opponent average over 31 games from June 17-Aug. 18.

2014

Went 2-0 with a 2.61 ERA in 44 relief outings with St. Louis...Set career marks in nearly every category.

2013

Made 13 appearances over two stints with St. Louis...Earned his first MLB win on Aug. 13 vs. Pittsburgh.

2012

Saw first MLB action over two stints with St. Louis...Split the remainder of the season between Triple-A Memphis and Double-A Springfield...Recalled for the first time on June 1 and made his debut that night at New York (NL)

2011

Made a career-high 59 appearances between Single-A Palm Beach and Double-A Springfield.

2010

Invited to Major League Spring Training as a non-roster invite...Sat out entire season after undergoing Tommy John surgery on March 10.

2009

Made 41 appearances between Single-A Palm Beach and Double-A Springfield...His 41 appearances ranked fourth among Cardinals minor league left-handed pitchers...Was selected to the 2009 Florida State League All-Star Game.

2008

Began season with Rookie League Johnson City where he made 20 relief appearances...Was promoted to Single-A Palm Beach in first professional season making one relief appearance.


PERSONAL :

Samuel Douglas Freeman...Graduated from Hebron High School in Carrollton, Texas where he played both baseball and football...Attended North Central Texas College and the University of Kansas...He and his wife Jaime have two daughters. Ryan Leigh and Reese Avery.

	CAREER TRANSACTIONS	SIGNED BY
	2008 Selected by STL in 32nd round of the 2008 First-Year Player Draft.	Joe Almaraz (C
l z	2015 Acquired by TEX in exchange for cash considerations, March 28.	
IZ	2016 Acquired by MIL in exchange for cash considerations, April 5.	CAREER FIELD
. Σ	2016 Signed with ATL as a free agent, Oct. 25.	YEAR / POS.
FREEMAN	2019 Signed with LAA as a free agent, March 27.	2019 / P
I e	2019 Signed with Washington as a free agent, Aug. 21.	Career / P
	2019 Signed with Washington as a free agent, Dec. 9.	

SIGNED BY								
Joe Almaraz (Cardii	nals)							
CAREER FIELDING								
YEAR / POS.	РСТ.	G	P0	А	Ε	TC	DP	
2019 / P		1	0	0	0	0	0	
Career / P	.936	264	9	35	3	47	3	





GARCÍA

O luisgarcia jr17

BORN / 2020 OPENING DAY AGE 5/16/00 New York, NY / 19

> MLB SERVICE 0.000

> > ACQUIRED

Signed as a non-drafted free agent, July 2, 2016

BATS LEFT

THROWS RIGHT

HEIGHT 6'2"

WEIGHT 211

GARCÍA CARFFR RECORD

uniii oi	TO CONTRACT THE	0110																				
YEAR	CLUB	AVG	G	AB	R	Н	TB	2B	3B	HR	RBI	SH	SF	HP	BB	SO	SB	CS	OBP	SLG	OPS	Е
2016								DII	D NOT F	PLAY / S	Signed L	ate										
2017	GCL Nationals	.302	49	199	25	60	77	8	3	1	22	2	1	0	9	32	11	2	.330	.387	.717	4
2018	Hagerstown	.297	78	296	48	88	119	14	4	3	31	4	4	0	19	49	8	5	.335	.402	.737	18
	Potomac	.299	49	204	34	61	84	7	2	4	23	2	2	1	12	33	4	1	.338	.412	.750	6
2019	Harrisburg	.257	129	525	66	135	177	22	4	4	30	7	3	1	17	86	11	5	.280	.337	.617	16
MINOR	S TOTALS	.281	305	1224	173	344	457	51	13	12	106	15	10	2	57	200	34	13	.312	.373	.685	44

One of the top prospects in Washington's system...Left-handed hitting infielder with an advanced approach for his young age... Enters the 2020 season as a 20-year old ... According to Baseball America, is Washington's No. 2 prospect, the "Best Hitter for Average," the "Best Defensive Infielder" and owns the "Best Infield Arm" in Washington's system.

Spent the season with Double-A Harrisburg and led them with 129 games played, 135 hits, four triples (tied), 11 stolen bases and 66 runs scored...At 19 years old, was the youngest player in the Eastern League, where he ranked tied for second in hits and

AWARDS AND HONORS

2020...... Washington's No. 2 prospect, per Baseball America Washington's Minor League Defensive Player of the Year Washington's No. 3 prospect, per Baseball America

2019..... Arizona Fall League Rising Star SiriusXM All-Star Futures Game at WSH

.. Washington's No. 6 prospect, per Baseball America 2017..... Washington's No. 7 prospect, per Baseball America

seventh in runs scored...From May 30 through the end of the season, he hit .282 with 17 doubles, three triples, four homers, 22 RBI and 43 runs scored in 81 games...Was selected by the Nationals as the Minor League Defensive Player of the Year.

Ranked fifth among Nationals farmhands, hitting .298 in 127 games between Single-A Hagerstown and Single-A Potomac...Was promoted to Potomac on July 4...At the time of his promotion, was leading Hagerstown with 31 RBI...Was selected to participate in the 2018 SiriusXM All-Star Futures Game...Was the youngest player in both the South Atlantic League (17 years old) and Carolina League (18 years old)...Following the season, was rated by Baseball America as the No. 3 prospect in the Carolina League and the No. 2 prospect in the South Atlantic League...Entered the season rated by Baseball America as the No. 6 prospect in Washington's system.

As the second-youngest player in the Gulf Coast League in 2017, ranked 10th in the league with a .302 batting average and third with 60 hits... Also ranked second among Nationals farmhands with that .302 average...Entered the season rated as the No. 7 prospect in Washington's system, per Baseball America.

Was rated by Baseball America as the No. 3 prospect and as the No. 7 prospect by MLB.com in the 2016 international signing class...According to Baseball America, he was considered the "most exciting player" in the 2016 class.

Luis Victoriano García...Was born in New York, García moved to the Dominican Republic when he was three years old...His father, Luis García, is a former Major League player.



CAREER TRANSACTIONS
2016.....Signed with

Signed with Washington as a non-drafted free agent, July 2.

Carlos Ulloa (Nationals)



JHONATAN GERMAN

BORN / 2020 OPENING DAY AGE

1/24/95 Peravia, DOM / 25

MLB SERVICE 0.000

ACQUIRED

Signed as a non-drafted free agent, July 16, 2015

RHP

BATS RIGHT

THROWS RIGHT

> HEIGHT 6'4"

WEIGHT 238

GERMAN CAREER RECORD

YEAR	CLUB	W	L	ERA	G	GS	CG	SHO	SV	IP	Н	R	ER	HR	НВ	BB	SO	SO/9	WP	BK	BAA
2015	DSL Nationals	0	0	10.38	5	0	0	0	0	4.1	5	8	5	1	1	8	7	14.5	8	0	.250
2016	DSL Nationals	2	0	0.50	11	0	0	0	4	18.0	6	3	1	0	3	4	28	14.0	3	1	.105
	GCL Nationals	1	2	4.70	8	0	0	0	0	15.1	18	8	8	0	2	10	23	13.5	2	1	.295
2017	Auburn	0	1	6.75	2	2	0	0	0	9.1	7	7	7	0	2	8	5	4.8	4	0	.212
	GCL Nationals	1	4	3.27	8	8	0	0	0	33.0	22	18	12	1	2	17	27	7.4	9	0	.179
2018	Auburn	1	1	2.63	7	0	0	0	2	13.2	6	5	4	0	1	7	16	10.5	4	0	.128
	Hagerstown	2	1	2.95	11	0	0	0	2	21.1	14	9	7	0	2	6	22	9.3	2	1	.179
2019	Hagerstown	1	1	1.96	12	0	0	0	3	18.1	12	5	4	1	1	5	22	10.8	5	2	.188
	Potomac	2	2	3.51	23	0	0	0	6	33.1	25	14	13	4	4	8	27	7.3	1	0	.210
	Harrisburg	2	0	2.08	9	0	0	0	2	13.0	11	4	3	0	1	1	9	6.2	1	0	.234
MINOR	RS TOTALS	12	12	3.21	96	10	0	0	19	179.2	126	81	64	7	19	74	186	9.3	40	5	.194

CARFFR =

Hard-throwing right handed reliever will take part in his first Major League Spring Training in 2020...Has fanned more than a batter per inning in 96 games across his first five professional seasons...Has allowed just seven home runs in 179.2 professional innings (0.35 HR/9.0 IP; MLB average for relievers: 1.35 HR/9.0 IP).

Went 5-3 with a 2.78 ERA and 58 strikeouts in a career-high 44 games between Single-A Hagerstown, Single-A Potomac and Double-A Harrisburg... His career-high 11 saves were second-most among Nationals Minor Leaguers.

Posted a 2.83 ERA with four saves in 18 outings between short-season Single-A Auburn and Single-A Hagerstown...Struck out 38 batters and did not allow a home run between the two stops.

Went 1-5 with a 4.04 ERA in 10 games (all starts) between the GCL Nationals and short-season Single-A Auburn...Allowed just one home run...Pitched as a starter for the only time in his career.

Went 3-2 with four saves and a 2.43 ERA in 19 games between the DSL Nationals and GCL Nationals.

In his first professional season, appeared in five games for the DSL Nationals.

Jhonatan Ariel German...Signed with the Nationals as a 20-year-old out of Bani, Dominican Republic.

Z	
ıa	
Σ	
~	
ш	_

CAREER TRANSACTIONS 2015...... Signed with V

.... Signed with Washington as a non-drafted free agent, July 16, 2015.

SIGNED BY Pablo Arias (Nationals)

NATIONALS PHILANTHROPIES



GOMES

Yan_AGomes **™**

BORN / 2020 OPENING DAY AGE 7/19/87 Sao Paulo, BRA / 32

MLB SERVICE

7.083

ACQUIRED Signed as a free agent, Dec. 10, 2019

BATS RIGHT

THROWS RIGHT

HEIGHT 6'2"

WEIGHT 215

GOMES	CARFFR	RECORD

YEAR	CLUB	AVG	G	AB	R	Н	TB	2B	3B	HR	RBI	SH	SF	HP	BB	SO	SB	CS	OBP	SLG	OPS	Е
2009	GCL Blue Jays	.357	4	14	1	5	5	0	0	0	2	0	0	0	3	2	0	0	.471	.357	.828	0
	Auburn	.296	60	223	22	66	99	23	2	2	44	0	1	2	22	37	0	2	.363	.444	.807	2
2010	Dunedin	.275	68	233	37	64	114	21	1	9	40	0	1	4	9	64	0	0	.312	.489	.801	2
	Lansing	.231	7	26	2	6	8	2	0	0	8	0	2	0	3	11	0	0	.290	.308	.598	0
2011	New Hampshire	.250	79	276	34	69	128	18	1	13	51	0	4	4	25	75	0	0	.317	.464	.781	6
	Las Vegas	.214	4	14	1	3	4	1	0	0	1	0	0	0	1	4	0	0	.267	.286	.553	1
2012	Las Vegas	.328	79	305	44	100	170	29	1	13	59	0	2	2	25	72	4	0	.380	.557	.937	12
	Toronto	.204	43	98	9	20	36	4	0	4	13	1	3	3	6	32	0	0	.264	.367	.631	1
2013	Columbus	.300	6	20	2	6	10	4	0	0	3	0	0	0	4	4	0	0	.417	.500	.917	2
	Cleveland	.294	88	293	45	86	141	18	2	11	38	0	4	7	18	67	2	0	.345	.481	.826	3
2014	Cleveland	.278	135	485	61	135	229	25	3	21	74	0	6	3	24	120	0	0	.313	.472	.785	14
2015	Cleveland	.231	95	363	38	84	142	22	0	12	45	0	6	7	13	104	0	0	.267	.391	.658	3
	Lake County*	.500	2	4	1	2	2	0	0	0	0	0	0	0	1	0	0	0	.600	.500	1.100	0
	Columbus*	.333	4	12	2	4	4	0	0	0	1	0	1	1	1	3	0	0	.400	.333	.733	0
2016	Cleveland	.167	74	251	22	42	82	11	1	9	34	0	2	2	9	69	0	0	.201	.327	.528	3
	Akron*	.444	3	9	3	4	5	1	0	0	2	0	0	0	1	2	0	0	.500	.556	1.056	0
2017	Cleveland	.232	105	341	43	79	136	15	0	14	56	1	2	8	31	99	0	0	.309	.399	.708	9
2018	Cleveland	.266	112	403	52	107	181	26	0	16	48	0	3	8	21	119	0	0	.313	.449	.762	9
2019	Washington	.223	97	314	36	70	122	16	0	12	43	0	1	5	38	84	2	0	.316	.389	.705	4
	RS TOTALS	.290	316	1136	149	329	549	99	5	37	211	0	11	13	95	274	4	2	.348	.483	.831	25
MLB T	OTALS	.245	749	2548	306	623	1069	137	6	99	351	2	27	43	160	694	4	0	.297	.420	.717	46

* - Rehab Assignment

2013 POSTSEASON

RD. CLU	JB, OPP	AVG	G	AB	R	Н	TB	2B	3B	HR	RBI	SH	SF	HP	BB	SO	SB	CS	OBP	SLG	OPS	E
ALWC CLE	vs. TB	.500	1	4	0	2	3	1	0	0	0	0	0	0	0	0	0	0	.500	.750	1.250	0
TOTALS		.500	1	4	0	2	3	1	0	0	0	0	0	0	0	0	0	0	.500	.750	1.250	0

2016 POSTSEASON

RD.	CLUB, OPP	AVG	G	AB	R	Н	TB	2B	3B	HR	RBI	SH	SF	HP	BB	SO	SB	CS	OBP	SLG	OPS	E
ALDS	CLE vs. BOS	_	0	0	0	0	0	0	0	0	0	0	0	0	0	0	0	0	_	_	_	0
ALCS	CLE vs. TOR	_	0	0	0	0	0	0	0	0	0	0	0	0	0	0	0	0	_	_	_	0
WS	CLE vs. CHI	.000	4	4	0	0	0	0	0	0	0	0	0	0	0	2	0	0	.000	.000	.000	1
TOTAL	.S	.000	4	4	0	0	0	0	0	0	0	0	0	0	0	2	0	0	.000	.000	.000	0

2017 POSTSEASON

RD.	CLUB, OPP	AVG	G	AB	R	Н	TB	2B	3B	HR	RBI	SH	SF	HP	BB	SO	SB	CS	OBP	SLG	OPS	E
ALDS	CLE vs. NYY	.333	3	6	1	2	3	1	0	0	1	0	0	0	2	2	0	0	.500	.500	1.000	0
TOTAL	.S	.333	3	6	1	2	3	1	0	0	1	0	0	0	2	2	0	0	.500	.500	1.000	0

2018 POSTSEASON

RD. CLUB, OPP	AVG	G	AB	R	Н	TB	2B	3B	HR	RBI	SH	SF	HP	BB	SO	SB	CS	OBP	SLG	OPS	E
ALDS CLE vs. HOU	.250	3	8	2	2	2	0	0	0	0	0	0	0	1	4	0	0	.333	.250	.583	0
TOTALS	.250	3	8	2	2	2	0	0	0	0	0	0	0	1	4	0	0	.333	.250	.583	0

2019 POSTSEASON

RD.	CLUB, OPP	AVG	G	AB	R	Н	TB	2B	3B	HR	RBI	SH	SF	HP	BB	SO	SB	CS	OBP	SLG	OPS	E
NLWC	WSH vs. MIL	_	0	0	0	0	0	0	0	0	0	0	0	0	0	0	0	0	_	_	_	0
NLDS	WSH vs. LAD	.167	3	6	0	1	1	0	0	0	0	0	0	0	1	4	0	0	.286	.167	.452	0
NLCS	WSH vs. STL	.429	3	7	1	3	4	1	0	0	3	0	0	0	1	3	0	0	.500	.571	1.071	1
WS	WSH vs. HOU	.188	5	16	2	3	4	1	0	0	0	0	0	0	0	2	0	0	.188	.250	.438	0
TOTAL	.S	.241	11	29	3	7	9	2	0	0	3	0	0	0	2	9	0	0	.290	.310	.601	1

ALL-STAR GAME RECORD

YEAR CLUB, SITE	AVG	G	AB	R	Н	TB	2B	3B	HR	RBI	SH	SF	HP	BB	SO	SB	CS	OBP	SLG	OPS	E
2018 AL at WSH	.000	1	3	0	0	0	0	0	0	0	0	0	0	0	2	0	0	_	_	_	0
TOTALS	.000	1	3	0	0	0	0	0	0	0	0	0	0	0	2	0	0	_	_	_	0

CAREER =

Veteran All-Star catcher was acquired from Cleveland on Nov. 30, 2018...Signed a two-year contract in Dec. 2019, keeping him with the Nationals through the 2021 season...Has recorded double-digit home runs in six of his last seven full Major League seasons...Also brings leadership and presence behind the plate...Has appeared in 22 Postseason games, including the 2019 and 2016 World Series.

2019

In his first season in Washington, hit .233 with 16 doubles, 12 homers, 43 RBI, 38 walks and 36 runs scored in 97 games...From Aug. 18 through the end of the season,

2017..... Rawlings Gold Glove Finalst (AL C)
2014.... Louisville Slugger Silver Slugger (AL C)
2013..... Wilson Defensive Player of the Year (AL C)
2013.... Cleveland's No. 27 prospect, per *Baseball America*2010..... Florida State League All-Star (mid-season)

American League All-Star at WSH

2019..... World Series Champion (WSH)

AWARDS AND HONORS

Gomes led Major League catchers (min. 100 PA) in slugging percentage (.564) and OPS (.900)...He ranked tied for first in doubles (9), tied for third in home runs (6) and tied for fourth in RBI (17) over this stretch...Between Gomes and Kurt Suzuki (63), the Nationals got 106 RBI from the catcher spot, tied for the second-most in the National League and the most out of the catcher spot in team history (2005-pres.)...The previous high was 98 RBI from the catchers on the 2008 Nationals...Gomes appeared in 11 of Washington's 17 Postseason games, hitting .241 (7-for-29) with two doubles, three RBI, two walks and three runs scored along the way.

2018

Earned his first career All-Star Game selection in 2018 after being chosen by the Office of the Commissioner...Hit .266 with 26 doubles, 16 home runs, 48 RBI, 21 walks and 52 runs scored in 112 games...He led American League catchers (min. 400 PA) in slugging percentage (.449), OPS (.757), doubles (26), runs scored (T1st, 52) and batting average (.266), while ranking second in on-base percentage (.313)...His 26 doubles marked a career-high, while his 16 home runs were his most since he clubbed 21 in 2014...Was his most consistent offensive season since 2014 while helping to lead one of the best pitching staffs in Major League Baseball...Threw out 18 of the 67 (27%) runners attempting to steal off him as the Indians pitchers recorded an ERA of 3.83 with him behind the plate...Hit his third career grand slam on July 2 at Kansas City and recorded his 500th career hit that night as well...Also hit his third career "walk-off" homer on April 8 vs. Kansas City (Maurer)...From July 27 - end of the season, he batted .312 (44-for-141) with nine doubles, six homers and 15 RBI (.841 OPS)...Recorded an OPS of .784 after May 31...Recorded an .840 OPS vs. left-handed pitching...From Aug. 1-end of the season batted .320 (41-for-128) in 35 games, leading all Major League catchers in batting average in that span.

2017

Finished tied for ninth among American League catchers in walks (31) and fifth in RBI (56)...Threw out 40% of baserunners (22-for-50), the top mark in MLB...Was a top-three finalist for the Rawlings Gold Glove Award...Started the year 2-for-30, but went on to bat .248 (77-for-311) the remainder of the season...Recorded his second career walk-off home run on Aug. 8 vs. Colorado off Greg Holland...Increased his walk total to 31 in 2017 from nine in 264 plate appearances in 2016...From July 23 - end of the season he recorded 34 RBI over his last 40 games played.

2016

Endured a two-month stint on the disabled list in July and August...His 32 RBI at the time of his shoulder injury ranked tied for fourth among AL catchers at the time...Suffered separated right shoulder on July 17...Rehabbed with Akron and Columbus in their respective September Postseasons before being hit by a pitch in his final rehab game of Sept. 4 vs. Trenton in the Eastern League finals, sustaining a broken right wrist...Was on all three Postseason rosters and appeared in four games in the World Series as a pinch-hitter or defensive replacement in the middle innings.



2015

Sprained the MCL ligament in his right knee on April 12 and was placed on the 15-day disabled list the following day...Was on the 15-day DL from April 13- May 23...Threw out 18 of 57 potential base stealers on the year (31.6%) as the staff recorded an ERA of 3.56 with Yan behind the plate... From Sept. 10 through the end of the season he hit .297 (19-for-64) over his last 16 games with nine doubles, one homer and six RBI and ended the year with a season-long 10-game hitting streak.

2014

Recorded the best offensive season of his career...Hit .278 with 25 doubles, 21 homers, 74 RBI, 24 walks and 61 runs scored in 135 games...Earned his first career American League Silver Slugger Award, becoming the first catcher in Indians history to win the award outright (Victor Martinez shared the award in 2004)...He led all AL catchers in average (.278), OPS (.785) and extra base hits (49) and was second in RBI (74) and third in homers (21) among AL players who played in 80% of their games at catcher...He was second among MLB catchers in OPS...Among all AL qualifying batters he was 12th in slugging pct (.472), 19th in OPS (.785) and ninth in average vs. LHP (.331)...Season OPS of .879 off LHP was 12th-highest in the AL...Was a finalist for the Rawlings Gold Glove Award...Tossed out 27-of-93 (29%) of the runners attempting to steal off him, the second-highest percentage among AL catchers.

2013

Opened the season at Triple-A Columbus before joining the Indians...Was Cleveland's recipient of the Wilson Defensive Player of the Year Award... Finished second among Major League catchers with at least 275 plate appearances in slugging pct (.491) and third in OPS (.837) and batting average (.298) as 31 of his 86 base hits went for extra bases....From June 28 through the end of the season he hit .317 (59-for-186) with 14 doubles, five home runs and 20 RBI in 56 games...Enjoyed a career day on May 20 vs. Seattle, connecting for a career-high two home runs and 4 RBI, including his first career "walk-off' home run in the 10th inning off Charlie Furbush.

2012 =

Split the season between Triple-A Las Vegas and Toronto...Enjoyed five stints with the Blue Jays...His batting average (.328), slugging pct (.557) and OPS (.938) all would have ranked in the top 10 in the Pacific Coast League had it not been for his big league stints...Started the year in Las Vegas and was recalled for the first time on May 17, collecting his first Major League hit that day vs. New York (AL) off Phil Hughes...Homered the next day (5/18) for the first time off Jonathon Niese...Played for Team Brazil in WBC qualifier in November, leading the club to a 1-0 victory over Panama with the game's lone RBI to advance to the 16-team WBC field held in March.

2011

Hit .248 with 19 doubles, one triple, 13 homers, 52 RBI, 26 walks and 35 runs scored in 83 games between Double-A New Hampshire and Triple-A Las Vegas.

2010

Spent the season between Single-A Dunedin and Single-A Lansing.

2009

Hit .300 with 23 doubles, two triples, two homers, 46 RBI, 25 walks and 23 runs scored in 64 games during his first professional season.

PERSONA

Yan Gomes...Pronounced (GOHM-ss)...Attended Miami Southridge High School...Played two years at the University of Tennessee before transferring to Barry (FL) University...Is married to wife, Jenna...They have a daughter, Brooklyn Mae and son, Grayson...Was the first Brazilian-born player in MLB history and now one of five all-time...Brother, Juan, was a 37th round pick in the 2014 Draft out of Odessa (TX) College...Father-in-law, Atlee Hammaker, pitched 12 years in the Majors from 1982-95 and was an NL All-Star with San Francisco in 1983.

	CAREER TRANSACTIONS 2008Selected by BOS in 39th round of First-Year Player Draft (did not sign). 2009Selected by TOR in 10th round of First-Year Player Draft. 2012Acquired by CLE with NF Mike Aviles in exchange for RHP Esmil Rogers, Nov. 3. 2018Acquired by Washington in exchange for OF Daniel Johnson, RHP Jefry Rodriguez and INF Andruw Monasterio, Nov. 30. 2019Signed with Washington as a free agent, Dec. 10.	CAREER BESTS SINGLE-GAME HTS
	Carlos Rodríguez (Blue Jays)	CAREER GRAND SLAMS (3)
GOMES	CATCHERS THROWING STATS YEAR GS (W-L) CCS SBA CS% PB CATCHER'S ERA	7/3/18 at KCR (Duffy) CAREER PINCH HOMERS (1)
ĝ	2019 90 (50-40) 12 53 22.6 10 4.04 (353 ER/787.0 IP)	CAREER WALK-OFF HOMERS (3) 5/20/13 vs. SEA (Furbush)
	CAREER 651 (360-291) 125 401 31.2 40 3.68 (2378 ER / 5815.1 IP)	8/8/17 vs. COL (Holland) 4/8/18 vs. KCR (Maurer)
	CAREER FIELDING	
	YEAR / POS. PCT. G PO A E TC DP PB	
	2019/C .995 93 842 41 4 887 3 10	
	2019/1B 1.000 1 1 0 0 1 0 CAREER/C .993 691 5809 378 45 6232 35 40	
	CAREER/IB .992 22 113 7 1 121 7	
	CAREER / 1B	
	CAREER / OF — 4 0 0 0 0 0	

JAVY GUERRA @avyguerra54 🄰 @JavyGuerra54 10/31/85 Denton, TX / 34

BORN / 2020 OPENING DAY AGE

MLB SERVICE 4.145

ACQUIRED Signed as a free agent, Dec. 17, 2019

RHP

BATS RIGHT

THROWS RIGHT

HEIGHT 61"

WEIGHT 216

	R RECORD

UULI	NA VANLEN NEC		_																		
YEAR	CLUB	W	L	ERA	G	GS	CG	SHO	SV	IP	Н	R	ER	HR	HB	BB	SO	SO/9	WP	BK	BAA
2004	GCL Dodgers	4	1	3.38	11	9	0	0	0	40.0	31	18	15	3	3	19	36	8.1	9	0	.214
2005	Columbus	2	5	4.96	11	11	0	0	0	52.2	51	35	29	3	10	23	40	6.8	2	1	.249
2006	GCL Dodgers	0	1	4.15	4	4	0	0	0	8.2	10	4	4	0	0	4	11	11.4	1	0	.278
	Ogden	1	3	4.82	7	7	0	0	0	28.0	37	18	15	1	4	20	22	7.1	6	0	.330
2007	Inland Empire	6	9	6.27	27	24	0	0	1	117.2	139	98	82	10	14	80	121	9.3	16	0	.296
2008	Inland Empire	5	4	4.07	31	3	0	0	2	66.1	68	34	30	0	4	44	63	8.5	5	0	.262
2009	Great Lakes	3	1	1.54	28	0	0	0	16	41.0	23	7	7	1	1	15	55	12.1	8	0	.161
	Chattanooga	3	1	4.13	23	0	0	0	0	28.1	32	15	13	2	0	16	29	8.9	2	0	.291
2010	AZL Dodgers	0	1	4.50	2	0	0	0	0	2.0	2	1	1	1	1	0	3	13.5	0	0	.250
	Chattanooga	2	0	2.33	28	0	0	0	5	27.0	24	12	7	1	1	22	27	9.0	5	0	.240
2011	Chattanooga	1	0	1.06	14	0	0	0	3	17.0	8	2	2	1	0	5	15	7.9	3	0	.145
	Los Angeles (NL)	2	2	2.31	47	0	0	0	21	46.2	37	12	12	2	3	18	38	7.3	2	0	.218
2012	Rancho Cuca.*	0	0	4.50	2	2	0	0	0	2.0	1	1	1	0	0	0	1	4.5	0	0	.125
	Albuquerque*	0	0	8.31	3	0	0	0	0	4.1	7	4	4	0	0	1	3	5.2	0	0	.368
	Los Angeles (NL)	2	3	2.60	45	0	0	0	8	45.0	44	13	13	1	1	23	37	7.4	1	0	.265
2013	AZL Dodgers	0	0	0.00	1	1	0	0	0	3.0	1	0	0	0	0	0	2	6.0	0	0	.100
	Albuquerque	0	4	3.66	27	4	0	0	12	39.1	46	18	16	6	2	14	36	8.2	3	0	.301
	Los Angeles (NL)	0	0	6.75	9	0	0	0	0	10.2	15	9	8	1	1	6	12	10.1	0	0	.319
2014	Charlotte	1	1	2.33	14	0	0	0	3	19.1	19	8	5	1	2	8	11	5.1	4	0	.271
	Chicago (AL)	2	4	2.91	42	0	0	0	1	46.1	41	15	15	3	5	20	38	7.4	2	0	.246
2015	Charlotte*	0	0	17.18	4	0	0	0	0	3.2	8	7	7	1	0	1	4	9.8	1	0	.421
	Chicago (AL)	0	0	0.00	3	0	0	0	0	1.2	2	0	0	0	0	1	0	0.0	0	0	.333
2016	Salt Lake	3	2	4.35	43	1	0	0	12	51.2	48	30	25	5	0	31	57	9.9	5	0	.239
	Los Angeles (AL)	0	0	5.68	7	0	0	0	0	6.1	5	4	4	1	1	7	4	5.7	1	0	.227
2017	New Orleans	2	4	4.70	35	0	0	0	2	51.2	46	29	27	7	0	21	44	7.7	3	0	.242
	Miami	1	1	3.00	16	0	0	0	0	21.0	23	8	7	2	0	7	12	5.1	0	0	.288
2018	New Orleans	3	0	0.00	12	0	0	0	5	16.2	9	1	0	0	0	3	24	13.0	1	0	.161
	Miami	1	1	5.55	32	0	0	0	1	35.2	42	27	22	4	3	12	30	7.6	3	0	.292
2019	Buffalo	0	1	2.45	5	0	0	0	1	7.1	4	2	2	0	0	4	6	7.4	0	0	.167
	Toronto	0	0	3.86	11	0	0	0	1	14.0	12	6	6	1	1	5	15	9.6	0	0	.231
	Washington	3	1	4.86	40	Ō	Ō	Ö	1	53.2	55	30	29	9	Ö	12	42	7.0	3	Ō	.256
MINOF	RS TOTALS	36	37	4.21	327	66	0	0	61	620.1	610	342	290	43	42	327	604	8.7	74	1	.257
MLB T	OTALS	11	12	3.72	252	0	0	0	33	281.0	276	124	116	24	15	111	228	7.3	12	0	.258

* - Rehab Assignment

2019 POSTSEASON

20101	OUTULAUUN																				
RD.	CLUB, OPP	W	L	ERA	G	GS	CG	SHO	GF	SV	IP	Н	R	ER	HR	HB	BB	SO	WP	BK	BAA
NLWC	WSH vs. MIL	0	0	_	0	0	0	0	0	0	0.0	0	0	0	0	0	0	0	0	0	_
NLDS	WSH vs. LAD	0	0	_	0	0	0	0	0	0	0.0	0	0	0	0	0	0	0	0	0	_
NLCS	WSH vs. STL	0	0	_	0	0	0	0	0	0	0.0	0	0	0	0	0	0	0	0	0	_
WS	WSH vs. HOU	0	0	3.00	2	0	0	0	0	0	3.0	6	1	1	1	0	0	1	0	0	.400
TOTALS		0	0	3.00	2	0	0	0	0	0	3.0	6	1	1	1	0	0	1	0	0	.400

CAREER =

Veteran reliever was claimed off waivers on May 20, 2019 and returns in 2020 as a non-roster invite to Spring Training.

2019 =

Joined Washington on May 20...Recorded career-highs in wins (3), innings pitched (67.2), appearances (51) and strikeouts (57)...Appeared in 40 games for Washington going 3-1 with one save, 4.86 ERA (29 ER/53.2 IP), 42 strikeouts, 12 walks and four holds...Appeared in Game 2 and Game 4 of the World Series...Posted a 3.86 ERA with 15 strikeouts in 14.0 innings pitched across 11 appearances out of Toronto's bullpen.

AWARDS AND HONORS

2019	World	Series	Champion (WSH)	

2011..... Los Angeles' (NL) No. 26 prospect, per Baseball America 2010..... Los Angeles' (NL) No. 16 prospect, per Baseball America

Midwest League All-Star (mid-season)

2009 . Arizona Fall League Rising Star

2009..... Los Angeles' (NL) No. 25 prospect, per Baseball America . Los Angeles' (NL) No. 20 prospect, per Baseball America 2005..... Los Angeles' (NL) No. 26 prospect, per Baseball America 2018

Began his campaign with Triple-A New Orleans where he went 3-0 without allowing an earned run over 16.2 innings...Held opponents to a .161 average (9-for-56) and went 5-for-6 in save opportunities for the Baby Cakes...Had his contract selected by Miami on July 9 and spent the rest of the season with the Marlins...Made 32 appearances from July 9 to the end of the season, tied for 13th most in the NL over that time.

2017

Spent the majority of the year with Triple-A New Orleans...Went 1-1 with a 3.00 ERA (7 ER/21.0 IP) in two stints (16 games) for the Marlins.

2016

Appeared in seven big-league games for the Angels (6.1 IP) and 43 games for Triple-A Salt Lake (51.2 IP).

2015

Made just three appearances with the White Sox before being placed on disabled list with right shoulder inflammation on April 13...Was suspended 50 games by Major League Baseball in July and missed remainder of season.

2014

Each of his 42 MLB appearances were at least 1.0 IP (13 of 1.1+)...His seven holds and four losses were career highs, and 38 strikeouts matched a career high (also 2011).

2013

Made nine outings for the Dodgers, spending most of the season with Triple-A Albuquerque after his right knee rehab.

2012

Posted a 2.60 ERA (13 ER/45.0 IP) across 45 appearances...Allowed just one home run in 45.0 innings.

201

Led the Dodgers with 21 saves...His 91.3 save percentage (21-of-23) ranked fourth in the NL and the sixth best by any rookie all-time...Made his MLB debut on May 15, 2011 and threw a scoreless inning vs. Arizona, including his first strikeout (Kelly Johnson)...Earned his first save on May 24 at Houston...Picked up his first MLB win on June 4 at Cincinnati.

2010

Went 2-0 with 27 strikeouts, five saves and a 2.33 ERA (7 ER/27.0 IP) in 28 games for Double-A Chattanooga in 2010...Pitched for the Phoenix Desert Dogs in the Arizona Fall League following the season...Allowed two runs over 10.0 innings (1.80 ERA) in the AFL.

2009

Was a Midwest League All-Star going 3-1 with 16 saves and a 1.54 ERA (7 ER/41.0 IP) in 28 games for Single-A Great Lakes prior to the All-Star break...Pitched for the Peoria Javelinas of the Arizona Fall League after the 2009 season wrapped up, posting a 0.84 ERA (1 ER/10.2 IP)...Was selected to AFL's Rising Stars Game where he tossed a scoreless inning of relief for the West Division.

2008

In his second season with Inland Empire, went 5-4 with two saves and a 4.07 ERA in 31 games (three starts).

200.

In his final season as a full-time starter, appeared in 27 games (24 starts), going 6-9 with a 6.27 ERA.

2000

Went 1-4 with a 4.66 ERA in 11 starts between the GCL Dodgers and Single-A Ogden.

2005

Went 2-5 with a 4.96 ERA in 11 starts for Single-A Columbus.

2004

In his first pro season, went 4-1 with a 3.38 ERA in 11 games (nine starts) for the GCL Dodgers.

PERSONA

CARFER TRANSACTIONS

Luis Javier Guerra...Graduated from Billy Ryan High School in Denton, Tex...Was a 2004 All-State selection.

	2004 Selected by LAD in the fourth round of the First-Year Player Draft.
_	2014 Claimed off waivers by CWS, March 26.
≅	2016 Signed by LAA as a free agent, Feb. 4.
~	2017 Signed by MIA as a free agent, Jan. 3.
GUERRA	2019 Signed by TOR as a free agent, Jan. 10.
ច	2019 Claimed off waivers by Washington, May 20.
	2019 Signed with Washington as a free agent, Dec. 17.

CAREER FIELDING							
YEAR / POS.	PCT.	G	P0	А	Ε	TC	DP
2019 / P	.909	51	7	3	1	11	0
CARFFR / P	.906	252	22	26	5	53	1



insta gush

BORN / 2020 OPENING DAY AGE

12/19/93 Boca Raton, FL / 26 MLB SERVICE

0.000

ACQUIRED

Acquired from Pittsburgh in exchange for INF Christopher Bostick, Sept. 26, 2016

BATS SWITCH

THROWS RIGHT

HEIGHT 61"

WEIGHT 233

GUSHUE CAREER RECORD

YEAR	CLUB	AVG	G	AB	R	Н	TB	2B	3B	HR	RBI	SH	SF	HP	BB	SO	SB	CS	OBP	SLG	OPS	E
2014	Jamestown	.241	54	199	25	48	80	13	2	5	29	4	1	2	27	37	0	1	.336	.402	.738	3
2015	West Virginia	.231	99	360	35	83	123	17	4	5	47	2	3	5	25	79	1	2	.288	.342	.630	5
2016	Bradenton	.226	90	328	42	74	117	17	1	8	38	1	3	4	23	69	0	0	.282	.357	.639	4
2017	Potomac	.241	91	323	38	78	141	9	0	18	67	0	8	4	41	88	0	0	.327	.437	.764	6
	Harrisburg	.083	4	12	0	1	1	0	0	0	0	0	0	0	1	1	0	0	.154	.083	.237	1
2018	Harrisburg	.212	97	339	42	72	123	19	1	10	44	0	6	4	37	93	0	1	.293	.363	.656	3
	Syracuse	.250	1	4	1	1	2	1	0	0	0	0	0	0	0	1	0	0	.250	.500	.750	0
2019	Fresno	.312	74	263	35	82	136	19	1	11	39	0	4	1	20	63	0	0	.358	.517	.875	5
MINOR	RS TOTALS	.240	510	1828	218	439	723	95	9	57	264	7	25	20	174	431	1	4	.309	.396	.705	27

Power-hitting catcher takes part in his third Major League Spring Training in 2020... Was acquired from Pittsburgh at the end of the 2016 season.

Spent the season with Triple-A Fresno, his first full season at the Triple-A level.... Recorded career marks in batting average (.312), doubles (19), on-base percentage (.358), slugging percentage (.517) and OPS (.875).

AWARDS AND HONORS

2018..... Eastern League All-Star (mid-season) . Washington's No. 20 prospect, per Baseball America

2017..... Carolina League All-Star (post-season) 2017..... Carolina League All-Star (mid-season) 2016..... Florida State League All-Star (mid-season)

Named an Eastern League All-Star after clubbing all 10 of his home runs in the first half of the season...Recorded a career-high 20 doubles and a career-high 43 runs scored...Hit .203 (13-for-64) with four doubles, one homer, six RBI and five runs scored in 18 games for Gigantes del Cibao of the Dominican Winter League.

2017 =

Enjoyed a breakout season in his first campaign in Washington's organization...Ranked tied for second in the Carolina League and tied for fourth among Nationals farmhands with 18 home runs...Also ranked fourth in the Carolina League with 67 RBI, despite being promoted to Double-A Harrisburg late in the season...Following the season, appeared in 13 games for the Mesa Solar Sox of the Arizona Fall League...Hit .143 (7-for-49) with two homers and three RBI.

Spent the entire season with Bradenton of the Single-A Florida State League...Hit a then career-high eight home runs...Was named a Florida State League mid-season All-Star.

Tied for the South Atlantic League lead in games caught (99).

Hit four home runs in his first five professional games for short-season Single-A Jamestown.

Taylor Stone Gushue...Pronounced GUSH-ooh...Attended Calvary Christian (FL) High School and the University of Florida...Was named a second-team Louisville Slugger All-American in 2014 while also earning All-SEC first-team honors...Was a semi-finalist for the Johnny Bench Award in 2014, recognizing the nation's best catcher.

ш
=
Ŧ.
ᇙ
÷.

2014 Coloated by DIT in fourth round of the First Year Disyon Draft	CAREER TRANSACTIONS
2016 Acquired by Washington in exchange for INF Christopher Bostick, Sept. 26.	2014 Selected by PIT in fourth round of the First-Year Player Draft. Acquired by Washington in exchange for INF Christopher Rostick, Sept. 26

SIGNED BY Darren Mazeroski (Pirates)



RYNE HARPER

y @ryneharp

BORN / 2020 OPENING DAY AGE 3/27/89 Nashville, TN / 30

> MLB SERVICE 1.020

> > ACQUIRED

Acquired from Minnesota in exchange for RHP Hunter McMahon, Jan. 29, 2020

RHP

BATS RIGHT

THROWS RIGHT

HEIGHT 6'3"

WEIGHT 215

HARPER CAREER RECORD

YEAR	CLUB	W	L	ERA	G	GS	CG	SHO	SV	IP	Н	R	ER	HR	НВ	BB	SO	SO/9	WP	BK	BAA
2011	GCL Braves	1	0	0.00	6	0	0	0	2	8.2	3	0	0	0	0	2	11	11.4	0	0	.107
	Danville	2	0	0.83	11	0	0	0	1	21.2	12	2	2	1	0	4	26	10.8	1	0	.164
2012	Rome	0	2	4.32	15	0	0	0	5	25.0	30	12	12	5	2	7	41	14.8	4	0	.294
	Lynchburg	2	1	1.83	27	0	0	0	0	44.1	40	9	9	0	1	13	49	9.9	4	1	.244
2013	Mississippi	6	3	1.79	41	0	0	0	11	55.1	47	17	11	3	3	18	54	8.8	1	0	.223
2014	Mississippi	9	5	2.58	48	0	0	0	1	76.2	69	24	22	5	2	24	93	10.9	6	0	.242
2015	Rome	0	0	5.40	1	0	0	0	0	1.2	2	1	1	0	0	0	3	16.2	1	0	.286
	Mississippi	0	1	1.87	23	0	0	0	0	33.2	22	8	7	1	1	11	40	10.7	5	0	.186
2016	Jackson	4	5	2.51	42	0	0	0	6	68.0	52	23	19	2	2	25	95	12.6	2	1	.212
2017	Tacoma	3	2	3.88	37	0	0	0	3	46.1	42	21	20	5	1	21	45	8.7	0	0	.243
	Arkansas	1	0	0.00	4	0	0	0	0	7.1	2	0	0	0	0	0	10	12.3	0	0	.083
2018	Chattanooga	1	2	2.54	24	0	0	0	6	39.0	35	18	11	0	1	5	51	11.8	3	0	.241
	Rochester	0	3	5.19	14	0	0	0	0	26.0	26	16	15	2	1	5	35	12.1	0	0	.252
2019	Minnesota	4	2	3.81	61	0	0	0	1	54.1	54	25	23	7	1	10	50	8.3	5	0	.257
	Rochester	0	0	0.00	3	0	0	0	0	3.0	4	1	0	0	0	2	6	18.0	1	0	.286
	RS TOTALS	29	24	2.54	296	0	0	0	35	456.2	386	152	129	24	14	137	559	11.0	28	2	.228
MLB T	OTALS	4	2	3.81	61	0	0	0	1	54.1	54	25	23	7	1	10	50	8.3	5	0	.257

ryneharp

CAREER =

Right-handed reliever was acquired from the Minnesota Twins on Jan. 29...Has posted 11.0 strikeouts per 9.0 innings in his nine-year Minor League career...Made his Major League debut in 2019...The Atlanta Braves originally selected him in the 37th round of the 2011 First-Year Player Draft out of Austin Peay (TN) State University...Eventually spent time in Seattle's system (2016-17) before joining Minnesota's chain in 2018.

AWARDS AND HONORS

2018..... Southern League All-Star (mid-season)
2011..... Appalachian League Pitcher of the Week (Aug. 22)

2019

Went 4-2 with one save and a 3.81 ERA in his first Major League season...He struck out 50 batters and issued 10 walks in 61 appearances out of Minnesota's bullpen...His 61 appearances were the second-most on Minnesota's club...Started his rookie campaign in a strong fashion, offering scoreless relief in 17 of his first 18 appearances while pitching to a 1.42 ERA (3 ER/19.0 IP) from March 31 through May 18...Was particularly strong in the month of May, when he posted a 0.84 ERA (1 ER/10.2 IP) with 12 strikeouts in 11 outings...Opposing batters hit .158 (6-for-38) with one double during the month...Earned his first career save May 28 vs. Milwaukes...Earned first career win June 7 at Detroit.

2018

Spent first season in Twins organization after signing a Minor League contract Jan. 31...Split time between Double-A Chattanooga and Triple-A Rochester...Went 1-5 with a 3.60 ERA between the two stops.

2017

In his lone season in Seattle's system, spent most of the season with Triple-A Tacoma and four games for Double-A Arkansas in late August...13 of first 16 appearances for the Rainiers were scoreless, posting a 1.80 ERA.

2016

Spent the year with Double-A Jackson...Led Southern League relievers in strikeouts per 9.0 IP (12.57) and baserunners per 9.0 IP (10.46).

2015

In his final season in Atlanta's system made 23 of 24 appearances with Double-A Mississippi...Posted a 1.87 ERA with 40 strikeouts in 33.2 innings... Also appeared in one game with Single-A Rome.

2014 =

Recorded a career-high 48 appearances and 76.2 innings with Double-A Mississippi...Was 9-5 with a 2.58 ERA...Played for the Peoria Javelinas of the Arizona Fall League and went 2-0 with a 3.97 ERA in 11.1 innings...With Mississippi, established career-highs in wins (9), games (48), innings (76.2) and strikeouts (93).

2013 =

In first season with Double-A Mississippi, posted a career-high 15 saves with a 1.79 ERA...Selected as Mississippi's Pitcher of the Month in August after posting a 2.08 ERA (13.0 IP, 3 ERA) in 12 games, recording five saves.

2012

Split season between Single-A Rome and Single-A Lynchburg...Combined, posted an average of 11.68 strikeouts per 9.0 IP...Tossed 17.2 scoreless inning over 10 relief appearances August 5-September 1 with Lynchburg.

2011

Made professional debut with GCL Braves...Promoted to Rookie-Danville, where he posted a 0.83 ERA in 21.1 innings...Earned Appalachian League Pitcher of the Week Honors for the week ending August 21, going 1-0 with 6.1 scoreless innings and six strikeouts in two games.

PERSONAL

Ryne Richard Harper...Graduated from Clarksville (TN) High School...Played four seasons at Austin Peay (TN) State University.

-
I ##
<u> </u>
~
.

CAREER TRANSACTIONS	SIGNED BY												
2006 Selected by ATL in 37th round of the 2011 First-Year Player Draft.	Bill Bliss (Braves)												
2015 Acquired by SEA as a player to be named later, Dec. 11.													
2018 Signed with MIN as a free agent, Jan. 31.	CAREER FIELDING												
2020 Acquired by Washington in exchange for RHP Hunter McMahon, Jan. 29	YEAR / POS.	РСТ.	G	P0	Α	Ε	TC	DP					
	2019 / P	1.000	61	3	3	0	6	0					
	CAREER / P	1.000	61	3	3	0	6	0					





HARRIS

@ willharrislsu

BORN / 2020 OPENING DAY AGE 8/28/84 Houston, TX / 35

MLB SERVICE 6.102

ACQUIRED

Signed as a free agent, Jan. 3, 2020

RHP

BATS RIGHT

THROWS RIGHT

HEIGHT 6'4"

WEIGHT 240

	RIS CAREER REC																				
YEAR	CLUB	W	L	ERA	G	GS	CG	SHO	SV	IP	Н	R	ER	HR	HB	BB	SO	SO/9	WP	BK	BAA
2006	Tri-City	2	3	1.16	22	0	0	0	6	31.0	20	6	4	0	0	9	42	12.2	3	0	.183
2007	Asheville	1	2	1.32	38	0	0	0	1	47.2	38	10	7	2	1	13	68	12.5	6	0	.212
2008	Modesto	3	5	2.77	49	0	0	0	3	61.2	51	20	19	4	1	20	70	10.2	1	1	.221
2009	Tri-City	0	0	0.00	1	0	0	0	0	1.0	1	0	0	0	0	0	2	18.0	0	0	.250
2010									DI	D NOT PIT	CH / Inj	ured									
2011	Modesto	3	2	5.55	33	0	0	0	0	47.0	45	29	29	4	0	21	55	10.5	4	0	.254
2012	Tulsa	2	1	2.62	31	0	0	0	1	34.1	26	12	10	2	1	12	46	12.2	1	0	.205
	Colorado Springs	2	0	1.02	13	0	0	0	0	17.2	9	2	2	0	0	1	20	10.2	1	0	.145
	Colorado	1	1	8.15	20	Ō	Ō	Ō	Ö	17.2	27	18	16	3	1	6	19	9.7	4	Ō	.342
2013		0	0	4.63	12	0	0	0	2	11.2	12	7	6	1	0	6	23	17.7	0	0	.245
2010	Arizona	4	1	2.91	61	Ö	Ö	Ö	Õ	52.2	50	17	17	3	2	15	53	9.1	4	Õ	.255
2014		0	3	4.34	29	Ö	0	Ö	0	29.0	27	14	14	3	2	9	35	10.9	1	0	.252
2014		_						-	-											-	
0015	Reno	3	2	0.99	43	0	0	0	1	45.2	34	10	5	3	5	20	44	8.7	3	0	.207
2015	Houston	5	5	1.90	68	0	0	0	2	71.0	42	18	15	8	1	22	68	8.6	2	0	.168
2016	Houston	1	2	2.25	66	0	0	0	12	64.0	52	17	16	3	1	15	69	9.7	4	0	.220
2017	Houston	3	2	2.98	46	0	0	0	2	45.1	37	15	15	7	0	7	52	10.3	1	0	.218
	Buies Creek*	0	0	0.00	1	1	0	0	0	1.0	0	0	0	0	0	0	2	18.0	0	0	.000
	Corpus Christi*	0	0	0.00	1	0	0	0	0	1.0	0	0	0	0	0	0	1	9.0	0	0	.000
l	Fresno*	0	0	18.00	1	0	0	0	0	1.0	2	2	2	0	0	1	1	9.0	0	0	.400
2018	Houston	5	3	3.49	61	0	0	0	0	56.2	48	22	22	3	2	14	64	10.2	6	0	.226
2019	Houston	4	1	1.50	68	0	0	0	4	60.0	42	14	10	6	0	14	62	9.3	3	0	.196
MINO	RS TOTALS	16	15	2.51	245	1	0	0	14	300.2	238	98	84	16	8	103	374	11.1	19	1	.214
MLB T	TOTALS	23	18	2.84	419	0	0	0	20	396.1	325	135	125	36	9	102	422	9.6	25	0	.222
* - Re	ehab Assignment																				
	-																				
	POSTSEASON	147		EDA	0	0.0	0.0	CHO	O.F.	SV	IP		R	ED	ш	ш	D.D.	co	WP	DV.	DAA
RD.	CLUB, OPP	W	0	ERA	G	GS	CG	SHO	GF			H		ER	HR	НВ	BB	SO		BK	BAA
	HOU vs. NYY	0	0	0.00	1	0	0	0	0	0	1.0	0	0	0	0	0	0	0	0	0	.000
	HOU vs. KCR	0	1	18.00	3	0	0	0	0	0	2.0	8	5	4	0	0	0	2	0	0	.615
TOTAL	.S	0	1	12.00	4	0	0	0	0	0	3.0	8	5	4	0	0	0	2	0	0	.500
2017	POSTSEASON																				
RD.	CLUB, OPP	W	L	ERA	G	GS	CG	SHO	GF	SV	IP	Н	R	ER	HR	НВ	BB	SO	WP	BK	BAA
ALDS	HOU vs. BOS	0	0	0.00	1	0	0	0	0	0	0.2	2	0	0	0	0	0	0	0	0	.500
ALCS	HOU vs. NYY	0	0	6.75	2	0	0	0	0	0	1.1	2	1	1	1	0	1	1	1	0	.333
WS	HOU vs. LAD	0	0	0.00	3	0	0	0	0	0	2.0	2	0	0	0	0	0	2	1	0	.222
TOTAL	.S	0	0	2.25	6	0	0	0	0	0	4.0	6	1	1	1	0	1	3	2	0	.316
2018	POSTSEASON																				
RD.	CLUB, OPP	W	1-	ERA	G	GS	CG	SHO	GF	SV	IP	Н	R	ER	HR	НВ	ВВ	SO	WP	BK	BAA
	HOU vs. CLE	0	0	9.00	1	0	0	0.10	1	0	1.0	1	1	1	0	0	1	0	1	0	.333
	HOU vs. BOS	0	0	J.00	0	0	0	0	0	0	0.0	0	0	0	0	0	0	0	0	0	.555
TOTAL		0	0	9.00	1	0	0	0	1	0	1.0	1	1	1	0	0	1	0	1	0	.333
2010	POSTSEASON																				
2019 RD.	CLUB. OPP	W	L	ERA	C	GS	CG	SHO	GF	SV	IP	Н	R	ER	HR	НВ	ВВ	SO	WP	RK-	BAA
ALDS		0	0	0.00	3	0	0	0	2	3 V 1	2.0	2	0	0	0	0	0	3	0	0	.250
														0							
ALCS	HOU vs. NYY	0	0	0.00	4	0	0	0	0	0	3.2	1	0		0	0	1	4	0	0	.091
WS Total	HOU vs. WSH	0	1	4.50 1.86	5 12	0	0	0	2	0	9.2	5 8	2	2	2	0	0	11	0	0	.294
		٠	1	1.00	12	U	U	U	۷	1	J.L	0	۷	۷	۷.	U	1	11	U	U	.222
ALL-S	STAR GAME RECO	IRD		ERA	G	GS	CG	SHO	GF	CV	ID-				ш	ш		00	WB	D//	BAA
VEAD																					
YEAR		W	0							SV	IP 1.0	Н	R	ER	HR	НВ	BB	SO	WP	BK	
	AL at SDP	0	0	0.00	1	0	0	0	0	0 0	1.0	0	0 0	0 0	0 0	0 HB	0 BB	1	0 0	0 BK	.000

CAREER :

Veteran right-handed reliever signed a three-year contract with the Nationals in January 2020...An American League All-Star in 2016, Harris joins the Nationals after pitching parts of eight Major League seasons with the Houston Astros (2015-19), Arizona Diamondbacks (2013-14) and Colorado Rockies (2012)...Since joining the Astros in 2015, Harris ranks third among Major League relievers with a 2.36 ERA...He is 18-13 with 20 saves, 9.5 strikeouts per 9.0 innings and a 0.99 WHIP during this span...Harris

AWARDS AND HONORS

2019...... Darryl Kile Good Guy Award (Houston BBWAA)

2017..... World Series Champion (HOU)

2016..... American League All-Star at SDP 2012..... MiLB.com Organization All-Star

boasts considerable Postseason and World Series experience, with his 23 career Postseason appearances standing as the most in Astros history.

2019

Went 4-1 with four saves and a 1.50 ERA in 68 games for the Astros...Struck out 62 batters, walked 14 and posted a .196 opponents' batting average...His 1.50 ERA (10 ER/60.0 IP) led American League relievers and ranked second among all MLB relief pitchers...It also set a franchise record for a single season, topping Don McMahon, who posted a 1.53 ERA in 51 appearances for the Colt .45s in 1962...Harris also ranked among American League relievers in opponents' OPS (5th, .540), opponents' on-base percentage (6th, .246), opponents' slugging percentage (6th, .294), WHIP (8th, 0.93) and holds (8th, 26)...Allowed just three extra-base hits to left-handed hitters (125 batters faced, .264 slugging percentage)...From July 13 through the end of the season, he pitched to a 0.99 ERA (3 ER/27.1 IP) with four saves, 13 holds, 36 strikeouts, six walks and a .143 opponents' batting average...All three earned runs came via solo home runs, with the last one coming on Aug. 30 at Toronto...On Aug. 3 vs. Seattle, he combined with Aaron Sanchec (6.0 IP), Joe Biagini (1.0 IP) and Chris Devenski (1.0 IP) to toss the 12th no-hitter in Houston Astros franchise history...Tossed an immaculate inning on Sept. 27 at Los Angeles (AL), as he struck out the side on nine pitches...He recorded a 1.86 ERA (2 ER/9.2 IP) with 11 strikeouts and one walk in 12 Postseason outings as the Astros fell to the Nationals in the 2019 World Series.

2018 =

Made 61 relief appearances, tied for the second most on the club...Went 5-3 with a 3.49 ERA...Recorded a career-high 53.1% groundball rate...Also posted a career-high 31.9% swing and miss rate...Held right-handed hitters to a .187 batting average...Did not allow a run in his last 13 appearances of the season, spanning 13.1 innings pitched...Ended the season on a career-long tying four-game winning streak...Was on the Astros ALDS roster but did not make the ALCS roster...Pitched in Game 3 of the ALDS at Cleveland, his only appearance of the Postseason.

201

Went 3-2 with two saves, a 2.98 ERA and 52 strikeouts in 46 games...Was his third consecutive season with an ERA under 3.00, making him one of three AL pitchers to maintain an ERA under 3.00 in every year from 2015-17 (min. 45.0 IP), along with Andrew Miller and Cody Allen...Ranked fourth in the American League with 1.39 walks per 9.0 innings...Also ranked third in the AL strikeout to walk ratio (7.43)...Placed on the 10-day DL with with shoulder inflammation on July 11...Was activated on July 28 but did not pitch in a game and was placed back on the DL on July 30 (retro to July 28)...Was removed from the DL on Aug. 27...Threw 0.2 scoreless inning in Game 1 of the ALDS vs. Boston...pitched in Games 3 and 5 of the ALCS at New York (AL)...Was scoreless in all three of his World Series outings...Had a crucial seventh-inning outing in Houston's Game 2 win at Los Angeles... Stranded a runner at third base to keep Houston within one run of the Dodgers, striking out two in 1.0 inning pitched.

2016

Named to his first career All-Star team...Recorded a career-high 12 saves and posted a 2.25 ERA...Became the first Astros reliever to post an ERA below 2.30 in consecutive years since LaTroy Hawkins (2008-09)...Was tied for the AL lead in holds (28) with Dellin Betances and Nate Jones... Became one of two pitchers in Major League history (since holds became a stat) to have a season with at least 12 saves and 28 holds (also Dellin Betances in 2016)...Posted two franchise record streaks...Was scoreless in a club-record, 26 consecutive appearances from April 9-June 8...Also had a franchise-record, 37-game streak without allowing an extra-base hit from April 7-July 5...Was named an AL All-Star for the first time in his career, and tossed a scoreless 0.1 of an inning in the All-Star Game at Petco Park on July 12...Struck out Aledmys Diaz looking with two outs and the bases loaded in the 8th inning to help preserve a 4-2 lead for the AL.

2015 =

Led the Astros in appearances (68) and innings (71.0) while ranking fourth among AL relievers in ERA (1.90) and opponents' batting average (.168)... His 1.60 ERA was the lowest ERA by a Houston reliever since Brad Lidge posted a 1.90 mark in 2004...His opponents' batting average was the lowest produced by a right-handed reliever in a single season in club history...Ranked tied for ninth among AL relievers in wins (5)...Tossed a hitless eighth inning in the AL Wild Card Game at New York (AL)...Made three appearances in the ALDS against the Royals.

2014

Went 0-3 with a 4.34 ERA in 29 relief appearances across three stints with Arizona...Began the season with Arizona, appearing in seven games before being optioned to Triple-A Reno...Tossed 2.0 scoreless innings on Opening Day vs. Los Angeles (NL) in Sydney, Australia...Led all Minor League relievers (min. 40 games) in ERA at the time of his final promotion on Aug. 18.

2013

Went 4-1 with a 2.91 ERA in 61 games in his first full Major League season...Went to Spring Training with Colorado and was designated for assignment on March 29...Claimed off waivers by Oakland on April 3 and again by Arizona on April 6...Began the season with Triple-A Reno and appeared in 12 games...Had his contract selected by Arizona on May 10...Ranked tied for seventh among NL rookies in appearances.

2012

Went 1-1 with an 8.15 ERA in his first Major League season with the Rockies...Began the season at Triple-A Colorado Springs and was selected to the Major League roster on Aug. 11...Made his Major League debut on Aug. 13 vs. Milwaukee (1.0 IP, 3 ER, 2 H, HR, SO)...Earned his first Major League win Aug. 15 vs. Milwaukee with 2.0 perfect innings.

Returned to the mound after missing the 2010 season following Tommy John ligament-replacement surgery....Appeared in 32 games with Single-A Modesto, going 3-2 with a 5.55 ERA.

2010=

Missed the entire season following Tommy John ligament-replacement surgery on his right elbow on July 8, 2009.

2009=

Began the season on the disabled list with a sprained right elbow and made one rehab appearance with Tri-City on June 21...Underwent season-ending Tommy John ligament-replacement surgery on July 8, 2009.

2008

Went 3-5 with three saves, a 2.77 ERA and 70 strikeouts in 49 games with Single-A Modesto...Ranked among California League relievers in fewest base runners per 9.0 innings (2nd, 10.51), opponent batting average (5th, .221) and holds (5th, 11)...Placed on the disabled list on Aug. 25 with right elbow inflammation and missed the rest of the season

2007

Spent the entire season with Single-A Asheville, going 1-2 with a save and a 1.32 ERA and 68 strikeouts in 30 games.

2008

In his first professional season, went 2-3 with six saves and a 1.16 ERA in 22 games for Rookie-level Tri-City.

PERSONAL

William Taylor Harris...Graduated from Slidell (LA) High School and attended Louisiana State University...He and his wife, Caroline, reside in Baton Rouge, La., with their daughter, Lily, and son, Jack...Pitched and played first base in high school and college...As a freshman at LSU, Will and his brother Clay became the first tandem of brothers to start in the same game for LSU since Albert and Terry Belle did so in 1987...Helped LSU to a berth in the 2004 College World Series.

	CAREER TRANSACTIONS
	2006 Selected by COL in the ninth round of the 2006 First-Year Player Draft.
S	2013 Claimed off waivers by OAK, April 3.
I ≈	2013 Claimed off waivers by ARI, April 6.
1 ~	2014 Claimed off waivers by HOU, Nov. 3
HARRIS	2020 Signed with Washington as a free agent, Jan. 3.
_	

SIGNED BY								
Damon lannelli (Ro	ockies)							
CAREER FIELDING								
YEAR / POS.	PCT.	G	P0	А	Ε	TC	DP	
2019 / P	1.000	68	30	10	0	16	4	
CAREER / R	1 000	410	20	EO	0	00	0	





RHP

BATS RIGHT

THROWS RIGHT

HEIGHT 6'3"

WEIGHT 245

		CORD

	WEG	OIL	•																	
CLUB	W	L	ERA	G	GS	CG	SHO	SV	IP	Н	R	ER	HR	HB	BB	SO	SO/9	WP	BK	BAA
Aberdeen	1	2	3.89	12	8	0	0	0	41.2	41	21	18	2	7	17	47	10.2	3	1	.255
Delmarva	7	8	4.15	28	28	0	0	0	145.1	134	83	67	13	10	71	154	9.5	22	0	.244
Frederick	7	11	4.95	28	27	0	0	0	145.1	139	86	80	16	11	47	168	10.4	12	1	.249
Bowie	10	4	2.68	27	27	0	0	0	141.0	112	53	42	10	7	71	166	10.6	6	1	.217
Norfolk	3	2	3.30	11	11	0	0	0	57.1	42	26	21	5	2	18	79	12.4	3	0	.199
Baltimore	4	10	5.42	20	19	0	0	0	101.1	118	62	61	27	1	46	68	6.0	3	0	.288
Bowie*	0	0	2.25	1	1	0	0	0	4.0	2	1	1	0	0	1	4	9.0	0	0	.143
Baltimore	8	8	4.31	41	8	0	0	2	79.1	72	40	38	9	4	42	72	8.2	9	0	.242
Bowie	0	0	0.00	2	0	0	0	0	2.0	1	0	0	0	0	0	3	13.5	0	0	.143
Arizona	5	3	3.38	74	0	0	0	11	69.1	49	27	26	4	2	30	77	10.0	7	1	.193
Arizona	2	3	2.50	72	0	0	0	4	68.1	48	21	19	4	3	22	98	12.9	4	1	.190
Arizona	5	6	4.48	62	0	0	0	2	62.1	50	33	31	10	4	24	66	9.5	6	0	.215
Reno	0	0	0.93	9	0	0	0	2	9.2	6	1	1	0	2	5	12	11.2	0	0	.176
								D	ID NOT PIT	CH / Inj	ured									
Visalia*	0	0	0.00	2	0	0	0	0	2.0	1	0	0	0	0	0	3	13.5	0	0	.143
Mobile*	0	0	0.00	5	1	0	0	0	4.0	0	0	0	0	0	2	6	13.5	1	0	.000
Arizona	1	5	4.28	40	0	0	0	0	33.2	33	18	16	6	3	11	33	8.8	1	0	.256
Philadelphia	3	4	3.84	70	0	0	0	1	72.2	77	31	31	11	2	32	80	9.9	6	0	.270
Gwinnett	1	0	1.13	7	0	0	0	4	8.0	4	2	1	0	0	2	9	10.1	0	0	.148
Los Angeles (AL)	1	0	2.23	38	0	0	0	1	36.1	29	10	9	0	1	8	37	9.2	3	0	.223
Arizona	2	1	4.82	26	0	0	0	1	18.2	19	10	10	4	0	1	15	7.2	2	0	.268
Louisville*	0	0	19.29	3	0	0	0	0	2.1	6	5	5	0	1	0	3	11.6	0	0	.462
Cincinnati	5	2	2.53	57	0	0	0	0	64.0	46	20	18	6	5	17	65	9.1	3	2	.200
Cincinnati	2	5	8.02	47	0	0	0	2	42.2	53	39	38	7	1	20	53	11.2	1	0	.306
Scranton/WB	0	1	7.71	8	0	0	0	0	7.0	5	7	6	1	1	8	11	14.1	2	0	.200
RS TOTALS	29	28	3.82	143	103	0	0	6	569.2	493	285	242	47	41	242	665	10.5	49	3	.231
OTALS	38	47	4.12	547	27	0	0	24	648.2	594	311	297	88	26	253	664	9.2	45	4	.241
	CLUB Aberdeen Delmarva Frederick Bowie Norfolk Baltimore Bowie* Baltimore Bowie Arizona Arizona Arizona Reno Visalia* Mobile* Arizona Philadelphia Gwinnett Los Angeles (AL) Arizona Cincinnati Cincinnati Cincinnati Scranton/WB	Aberdeen	CLUB W L Aberdeen 1 2 Delmarva 7 8 Frederick 7 11 Bowie 10 4 Norfolk 3 2 Baltimore 4 10 Bowie 0 0 Arizona 5 3 Arizona 2 3 Arizona 5 6 Reno 0 0 Visalia* 0 0 Arizona 1 5 Philadelphia 3 4 Gwinnett 1 0 Louisville* 0 0 Cincinnati 5 2 Cincinnati 5 2 Scranton/WB 0 1 INTOTALS 29 2	Aberdeen	CLUB W L ERA G Aberdeen 1 2 3.89 12 Delmarva 7 8 4.15 28 Frederick 7 11 4.95 28 Bowie 10 4 2.68 27 Norfolk 3 2 3.30 11 Baltimore 4 10 5.42 20 Bowie* 0 0 2.25 1 Baltimore 8 4.31 41 Bowie 0 0 0.00 0 Arizona 2 3 2.50 72 Arizona 2 3 2.50 72 Arizona 5 6 4.48 62 Reno 0 0 0.00 2 Visalia* 0 0 0.00 2 Mobile* 0 0 0.00 5 Arizona 1 5	CLUB W L ERA G GS Aberdeen 1 2 3.89 12 8 Delmarva 7 8 4.15 28 28 Frederick 7 11 4.95 28 27 Bowie 10 4 2.68 27 27 Norfolk 3 2 3.30 11 11 Baltimore 4 10 5.42 20 19 Bowie* 0 0 2.25 1 1 Baltimore 8 8 4.31 41 8 Bowie 0 0 0.00 2 0 Arizona 5 3 3.38 74 0 Arizona 2 3 2.50 72 0 Reno 0 0 0.00 2 0 Visalia* 0 0 0.00 2 0 Mobile*	CLUB W L ERA G GS CG Aberdeen 1 2 3.89 12 8 0 Delmarva 7 8 4.15 28 28 20 0 Frederick 7 11 4.95 28 27 0 Bowie 10 4 2.68 27 27 0 Norfolk 3 2 3.30 11 11 0 Baltimore 4 10 5.42 20 19 0 Bowie 0 0 2.25 1 1 0 Baltimore 8 8 4.31 41 8 0 Bowie 0 0 0.00 2 0 0 Arizona 2 3 2.50 72 0 0 Arizona 5 6 4.48 62 0 0 Reno 0 0	CLUB W L ERA G GS CG SHO Aberdeen 1 2 3.89 12 8 0 0 Delmarva 7 8 4.15 28 28 0 0 Frederick 7 11 4.95 28 27 0 0 Bowie 10 4 2.68 27 27 0 0 Norfolk 3 2 3.30 11 11 0 0 Battimore 4 10 5.42 20 19 0 0 Baltimore 8 8 4.31 41 8 0 0 Bowie 0 0 0.00 2 0 0 0 Arizona 5 3 3.38 74 0 0 0 Arizona 5 6 4.48 62 0 0 0 Reno <td< td=""><td>CLUB W L ERA G GS CG SHO SV Aberdeen 1 2 3.89 12 8 0 0 0 Delmarva 7 8 4.15 28 28 0 0 0 Frederick 7 11 4.95 28 27 0 0 0 Bowie 10 4 26.88 27 27 0 0 0 Norfolk 3 2 3.30 11 11 0 0 0 Battimore 4 10 5.42 20 19 0 0 0 0 Bavice* 0 0 2.25 1 1 0 0 0 0 Bavice* 0 0 0.00 2 0 0 0 0 2 Browie 0 0 0.00 2 0 0 0</td><td>CLUB W L ERA G SS CG SHO SV IP Aberdeen 1 2 3.89 12 8 0 0 0 4.12 28 0 0 0 145.1 Frederick 7 11 4.95 28 27 0 0 0 145.1 Frederick 7 11 4.95 28 27 0 0 0 145.1 Bowie 10 4 26.8 27 27 0 0 0 141.0 Norfolk 3 2 3.30 11 11 0 0 0 157.1 Baltimore 4 10 5.42 20 19 0 0 0 101.1 10.1 0 0 4.0<td>CLUB W L ERA G GS CG SHO SV IP H Aberdeen 1 2 3.89 12 8 0 0 0 41.2 41 Delmarva 7 8 4.15 28 28 0 0 0 145.1 139 Bowie 10 4 2.68 27 7 0 0 0 145.1 139 Bowie 10 4 2.68 27 27 0 0 0 141.0 112 Norfolk 3 2 3.30 11 11 0 0 0 57.1 42 Baltimore 4 10 5.42 20 19 0 0 0 0 10.11 118 Bowie 0 0 0.00 2 0 0 0 2 79.1 72 Arizona 2 3</td><td>GLUB W L ERA G SS CG SHO SV IP H R Aberdeen 1 2 3.89 12 8 0 0 0 41.2 41 21 Delmarva 7 8 4.15 28 28 0 0 0 145.1 134 83 Frederick 7 11 4.95 28 27 0 0 0 145.1 132 86 Bowie 10 4 2.68 27 27 0 0 0 141.0 112 53 Borvie 4 10 5.42 20 19 0 0 0 101.1 118 62 Bowie* 0 0 2.25 1 1 0 0 0 4.0 2 1 Brizona 5 3 3.38 74 0 0 0 1</td><td> CLUB</td><td> CLUB</td><td> Club</td><td> CLUB</td><td> Club</td><td> Club</td><td> Club</td><td> Club</td></td></td<>	CLUB W L ERA G GS CG SHO SV Aberdeen 1 2 3.89 12 8 0 0 0 Delmarva 7 8 4.15 28 28 0 0 0 Frederick 7 11 4.95 28 27 0 0 0 Bowie 10 4 26.88 27 27 0 0 0 Norfolk 3 2 3.30 11 11 0 0 0 Battimore 4 10 5.42 20 19 0 0 0 0 Bavice* 0 0 2.25 1 1 0 0 0 0 Bavice* 0 0 0.00 2 0 0 0 0 2 Browie 0 0 0.00 2 0 0 0	CLUB W L ERA G SS CG SHO SV IP Aberdeen 1 2 3.89 12 8 0 0 0 4.12 28 0 0 0 145.1 Frederick 7 11 4.95 28 27 0 0 0 145.1 Frederick 7 11 4.95 28 27 0 0 0 145.1 Bowie 10 4 26.8 27 27 0 0 0 141.0 Norfolk 3 2 3.30 11 11 0 0 0 157.1 Baltimore 4 10 5.42 20 19 0 0 0 101.1 10.1 0 0 4.0 <td>CLUB W L ERA G GS CG SHO SV IP H Aberdeen 1 2 3.89 12 8 0 0 0 41.2 41 Delmarva 7 8 4.15 28 28 0 0 0 145.1 139 Bowie 10 4 2.68 27 7 0 0 0 145.1 139 Bowie 10 4 2.68 27 27 0 0 0 141.0 112 Norfolk 3 2 3.30 11 11 0 0 0 57.1 42 Baltimore 4 10 5.42 20 19 0 0 0 0 10.11 118 Bowie 0 0 0.00 2 0 0 0 2 79.1 72 Arizona 2 3</td> <td>GLUB W L ERA G SS CG SHO SV IP H R Aberdeen 1 2 3.89 12 8 0 0 0 41.2 41 21 Delmarva 7 8 4.15 28 28 0 0 0 145.1 134 83 Frederick 7 11 4.95 28 27 0 0 0 145.1 132 86 Bowie 10 4 2.68 27 27 0 0 0 141.0 112 53 Borvie 4 10 5.42 20 19 0 0 0 101.1 118 62 Bowie* 0 0 2.25 1 1 0 0 0 4.0 2 1 Brizona 5 3 3.38 74 0 0 0 1</td> <td> CLUB</td>	CLUB W L ERA G GS CG SHO SV IP H Aberdeen 1 2 3.89 12 8 0 0 0 41.2 41 Delmarva 7 8 4.15 28 28 0 0 0 145.1 139 Bowie 10 4 2.68 27 7 0 0 0 145.1 139 Bowie 10 4 2.68 27 27 0 0 0 141.0 112 Norfolk 3 2 3.30 11 11 0 0 0 57.1 42 Baltimore 4 10 5.42 20 19 0 0 0 0 10.11 118 Bowie 0 0 0.00 2 0 0 0 2 79.1 72 Arizona 2 3	GLUB W L ERA G SS CG SHO SV IP H R Aberdeen 1 2 3.89 12 8 0 0 0 41.2 41 21 Delmarva 7 8 4.15 28 28 0 0 0 145.1 134 83 Frederick 7 11 4.95 28 27 0 0 0 145.1 132 86 Bowie 10 4 2.68 27 27 0 0 0 141.0 112 53 Borvie 4 10 5.42 20 19 0 0 0 101.1 118 62 Bowie* 0 0 2.25 1 1 0 0 0 4.0 2 1 Brizona 5 3 3.38 74 0 0 0 1	CLUB							

* - Rehab Assignment

2011 POSTSEASON

RD. CLUB, OPP	W	L	ERA	G	GS	CG	SHO	GF	SV	IP	Н	R	ER	HR	HB	BB	SO	WP	BK	BAA
NLDS ARI vs. MIL	0	0	3.60	4	0	0	0	1	0	5.0	2	2	2	1	0	0	5	0	0	.118
TOTALS	0	0	3.60	4	0	0	0	1	0	5.0	2	2	2	1	0	0	5	0	0	.118

2017 POSTSFASON

RD. CLUB, OPP	W	L	ERA	G	GS	CG	SHO	GF	SV	ΙP	Н	R	ER	HR	HB	BB	SO	WP	BK	BAA
NLWC ARI vs. COL	0	0	_	0	0	0	0	0	0	0.0	0	0	0	0	0	0	0	0	0	_
NLDS ARI vs. LAD	0	0	0.00	2	0	0	0	0	0	1.2	1	0	0	0	0	0	1	0	0	.167
TOTALS	0	0	0.00	2	0	0	0	0	0	1.2	1	0	0	0	0	0	1	0	0	.167

CAREER =

Veteran right-hander joined the Nationals as a non-roster invite to 2020 Spring Training... Is 38-47 with 24 saves and a 4.12 ERA in 547 games across 10 Major League seasons...Over the last two years, has struck out 118 batters (10.0 SO/9.0 IP) and issued 37 walks (3.19 SO/BB) in 106.2 innings.

Went 2-5 with a 8.02 ERA in 47 games with the Cincinnati Reds...Was designated for assignment on Aug. 9 and eventually joined Triple-A Scranton/ Wilkes-Barre of the New York Yankees system.

In his first season with the Reds, he posted a 2.53 ERA, the second-lowest of his career, in 57 relief outings...Led the staff by stranding 25 of 28 inherited runners (89%).

2017 =

Posted a 3.11 ERA in 64 games between Los Angeles (AL) and Arizona...Struck out 52 batters and allowed just four home runs between the two stops... Went to spring training with the Giants as a non-roster invite...Signed a Minor League contract with the Braves following Spring Training... Was eventually traded to the Angels and then to the Diamondbacks at the Trade Deadline.

2016

In his lone season in Philadelphia, made 70 appearances, his most since he appeared in 72 games in 2012...Went 3-4 with one save, a 3.84 ERA and 80 strikeouts.

2015

Began the season rehabbing from 2014 Tommy John ligament-replacement surgery...Returned to the Major League mound on June 7 vs. New York.

2014

Missed the season following March 24 Tommy John ligament-replacement surgery.

2013

Went 5-6 with two saves and a 4.48 ERA in 62 games with the Diamondbacks.

2012

In his second season with Arizona, posted a 2.50 ERA in 72 games...Went 2-3 with four saves...Struck out 98 batters in 68.1 innings.

2011

Recorded a career-high 11 saves in a career-high 74 games in his first season with Arizona...Posted a 3.38 ERA and struck out 77 batters.

2010

Went 8-8 with two saves and a 4.31 ERA in 41 games (eight starts) in his second and final season with the Baltimore Orioles.

2009

In his rookie season, went 4-10 with a 5.42 ERA in 20 games (19 starts) with the Orioles.

2008

Recorded his best Minor League season, going 10-4 with a 2.68 ERA and 166 strikeouts in 27 starts with Double-A Bowie.

....

Went 7-11 with a 4.95 ERA in 28 games (27 starts) with Single-A Frederick.

2006

In his first full professional season, went 7-8 with a 4.15 ERA in 28 games with Single-A Delmarva.

2005

Went 1-2 with a 3.89 ERA in 12 games (eight starts) in his first professional experience with Single-A Aberdeen.

PERSONAL

David Jose Hernandez...Attended Elk Grove (CA) High School and Cosumnes River College in Sacramento, Calif.

	CAREER TRANSACTIONS
	2005 Selected by BAL in 16th round of First-Year Player Draft.
	2010 Acquired by ARI along with RHP Kam Mickolio in exchange for 3B Mark Reynolds
	and C Jon Hester, Dec. 6.
DERIVANDEZ	2015 Signed with PHI as a free agent, Dec. 9.
9	2017 Signed with SFG as a free agent, Feb. 14
7	2017 Signed with ATL as a free agent, March 27.
2	2017 Acquired by LAA in exchange for cash considerations, April 24.
1	2017 Acquired by ARI in exchange for RHP Luis Madero, July 31.
	2018 Signed with CIN as a free agent, Jan. 30.
	2019 Signed with NYY as a free agent, Aug. 14.

Signed with Washington as a free agent, Dec. 6.

SIGNED BY

James Keller (Orioles)

CAREER BESTS

LONGEST START	7.0 IP, 7/26/09 at BOS
WINNING STREAK	5 games, 2x, last: 4/27-8/17/1
MOST SINGLE-GAME K'S	7. 9/1/09 vs. NYY
CAREER 10-K GAMES	None
HOME RUNS HIT	None

YADIEL HERNANDEZ vadielhernandez22 BORN / 2020 OPENING DAY AGE 10/9/87 Matanzas, Cuba / 32 MLB SERVICE 0.000 ACQUIRED Signed as a Minor League free agent, Oct. 1, 2016

0F

BATS LEFT

THROWS RIGHT

HEIGHT 5'9"

WEIGHT 185

HERNANDEZ CAREER RECORD

HENN	INNULL UNIVERNI	KLUUI	שו																			
YEAR	CLUB	AVG	G	AB	R	Н	TB	2B	3B	HR	RBI	SH	SF	HP	BB	SO	SB	CS	OBP	SLG	OPS	E
2009	Matanzas	.328	75	253	50	83	130	17	3	8	34	2	2	3	39	51	1	0	.421	.514	.935	4
2010	Matanzas	.329	89	307	57	101	144	11	1	10	42	3	5	8	51	47	3	4	.431	.469	.900	5
2011	Matanzas	.330	95	297	66	98	157	23	6	8	67	2	1	5	80	46	1	4	.478	.529	1.006	0
2012	Matanzas	.270	84	293	54	79	116	7	0	10	48	2	2	3	64	56	3	1	.403	.396	.799	2
2013	Matanzas	.323	86	294	52	95	143	18	0	10	69	0	9	4	69	38	3	2	.447	.486	.933	0
2014	Matanzas	.369	85	282	64	104	151	20	3	7	51	0	3	7	77	47	5	4	.509	.535	1.045	4
2015										O NOT F												
2016								DII	D NOT F	PLAY / S	igned L	.ate										
2017	Harrisburg	.292	120	397	57	116	175	21	1	12	59	3	3	1	56	66	5	2	.379	.441	.820	4
2018	Harrisburg	.315	19	108	17	34	58	3	0	7	22	0	0	1	20	18	2	1	.426	.537	.963	1
	Syracuse	.277	95	325	45	90	140	15	1	11	46	1	1	0	36	88	2	1	.348	.431	.779	2
2019	Fresno	.323	126	439	87	142	265	22	1	33	90	0	5	1	63	106	7	5	.406	.604	1.009	2
MINO	RS TOTALS	.301	370	1269	206	382	638	61	3	63	217	4	9	3	175	278	16	9	.385	.503	.887	9
SERIE	NACIONAL TOTALS	.324	514	1726	343	560	841	96	13	53	311	9	22	30	380	285	16	15	.449	.487	.937	15

CAREER :

Power-hitting left-handed hitting outfielder will take part in his first Major League Spring Training in 2020...Is the "Best Power Hitter" in Washington's Minor League system, according to Baseball America...Has the ability to play left field (166 G) and right field (138 G).

AWARDS AND HONORS

2019..... Washington's Minor League Player of the Year 2019..... MiLB.com Organization All-Star

2019..... Pacific Coast League All-Star (mid-season) 2018..... MiLB.com Organization All-Star

2017..... Eastern League Player of the Week (Sept. 4)

Washington's 2019 Minor League Player of the Year...Paced Washington's Minor League

system in home runs (33), RBI (90), slugging percentage (.604), OPS (1.009), hits (142), extra-base hits (56) and runs scored (87) in his third season in Washington's Minor League system...Led Nationals full-season Minor Leaguers in batting average (.323), while his .406 on-base percentage ranked second...Was named Fresno's team Most Valuable Player and was selected to the Triple-A All-Star game in his first full Triple-A season...He capped the 2019 campaign in strong fashion, hitting .379 with a .464 on-base percentage and an .811 slugging percentage in the final 26 games of the season...He clubbed 13 home runs, 28 RBI, 15 walks and 21 runs scored from Aug. 4 through Sept. 1.

Ranked among Nationals minor leaguers in home runs (2nd, 18), RBI (3rd, 68) and batting average (9th, .286)... Began the season with Double-A Harrisburg before joining Triple-A Syracuse on May 14...Posted a .369 on-base percentage and a .457 slugging percentage in 124 games between the two stops.

In his first season in the United States, he ranked among Eastern League hitters in on-base percentage (3rd., 379), walks (7th, 56), and batting average (9th, .292)...His .292 average was good for sixth among Nationals farmhands...Was named Eastern League Player of the Week on Sept. 4.

From 2009-14, played for Cocodrilos de Matanzas of the Cuban Baseball Federation, breaking into the league as a 21-year old, more than four years younger than the league average age...Recorded more walks (380) than strikeouts (285) in his career...Was rated by Baseball America as the No. 16 Cuban prospect entering 2015...In his final season (2014), ranked among Cuban National Series hitters in batting average (2nd, .369), on-base percentage (2nd, .509), OPS (3rd, 1.045), runs scored (T3rd, 64) and doubles (4th, 20).



CAREER TRANSACTIONS
2016...... Signed as a M Signed as a Minor League free agent, Oct. 1.

Johnny DiPuglia (Nationals)



DANIEL HUDSON

BORN / 2020 OPENING DAY AGE 3/9/87 Lynchburg, VA / 33

> MLB SERVICE 9.106

5.100

ACQUIRED Signed as a free agent, Jan. 14, 2020

RHP

BATS RIGHT

THROWS RIGHT

HEIGHT 6'3"

WEIGHT 215

HUDSON CAREER RECORD

YEAR	CLUB	W	L	ERA	G	GS	CG	SHO	SV	ΙP	Н	R	ER	HR	НВ	BB	SO	SO/9	WP	BK	BAA
2008	Great Falls	5	4	3.36	14	14	0	0	0	69.2	52	30	26	6	3	22	90	11.6	3	0	.202
2009	Kannapolis	1	2	1.23	4	4	0	0	0	22.0	15	5	3	0	3	2	30	12.3	0	0	.190
	Winston-Salem	4	3	3.40	8	8	1	0	0	45.0	31	19	17	3	2	13	49	9.8	1	0	.195
	Birmingham	7	0	1.60	9	9	0	0	0	56.1	37	11	10	1	3	10	63	10.0	1	0	.188
	Charlotte	2	0	3.00	5	5	0	0	0	24.0	22	10	8	1	2	9	24	9.0	1	0	.247
	Chicago (AL)	1	1	3.38	6	2	0	0	0	18.2	16	9	7	3	1	9	14	6.8	1	0	.225
2010	Charlotte	11	4	3.47	17	17	1	0	0	93.1	81	41	36	13	4	31	108	10.4	3	0	.228
	Chicago (AL)	1	1	6.32	3	3	0	0	0	15.2	17	11	11	1	0	11	14	8.0	2	0	.293
	Arizona	7	1	1.69	11	11	0	0	0	79.2	51	15	15	7	4	16	70	7.9	3	0	.183
2011	Arizona	16	12	3.49	33	33	3	0	0	222.0	217	98	86	17	8	50	169	6.9	4	1	.255
2012	Arizona	3	2	7.35	9	9	0	0	0	45.1	62	37	37	9	0	12	37	7.4	2	0	.332
	Reno	1	0	3.60	1	1	0	0	0	5.0	5	2	2	0	0	1	2	3.6	1	0	.278
2013	Mobile	0	0	4.50	1	1	0	0	0	2.0	2	1	1	0	0	1	1	4.5	0	0	.250
2014	AZL D-backs	0	0	2.25	4	4	0	0	0	4.0	4	1	1	0	0	0	5	11.3	0	0	.250
	Reno	0	0	0.00	2	2	0	0	0	2.0	1	0	0	0	0	1	2	9.0	0	0	.167
	Arizona	0	1	13.50	3	0	0	0	0	2.2	4	4	4	0	0	0	2	6.8	0	0	.308
2015	Arizona	4	3	3.86	64	1	0	0	4	67.2	64	34	29	7	0	25	71	9.4	5	0	.245
2016	Arizona	3	2	5.22	70	0	0	0	5	60.1	65	40	35	6	4	22	58	8.7	5	0	.269
2017	Pittsburgh	2	7	4.38	71	0	0	0	0	61.2	57	34	30	7	5	33	66	9.6	4	0	.248
2018	Oklahoma City	1	0	0.00	5	0	0	0	0	4.2	0	0	0	0	1	4	5	9.6	0	0	.000
	Los Angeles (NL)		2	4.11	40	1	0	0	0	46.0	38	25	21	6	4	18	44	8.6	3	0	.217
2019	Toronto	6	3	3.00	45	1	0	0	2	48.0	38	18	16	5	3	23	48	9.0	1	0	.215
	Washington	3	0	1.44	24	0	0	0	6	25.0	18	7	4	3	1	4	23	8.3	1	0	.200
	RS TOTALS	32	13	2.85	70	65	2	0	0	328.0	250	120	104	24	18	94	379	10.4	10	0	.209
	OTALS	49	35	3.83	379	61	3	0	17	692.2	647	332	295	71	30	223	616	8.0	31	1	.246
* - Re	hab Assignment																				

2011 POSTSEASON

RD. CLUB, OPP	W	L	ERA	G	GS	CG	SHO	GF	SV	IP	Н	R	ER	HR	HB	ВВ	SO	WP	BK	BAA
NLDS ARI vs. MIL	0	1	8.44	1	1	0	0	0	0	5.1	9	5	5	1	0	0	6	0	0	.375
TOTALS	0	1	8.44	1	1	0	0	0	0	5.1	9	5	5	1	0	0	6	0	0	.375

2019 POSTSEASON

RD.	CLUB, OPP	W	L	ERA	G	GS	CG	SHO	GF	SV	IP	Н	R	ER	HR	HB	BB	SO	WP	BK	BAA
NLWC	WSH vs. MIL	0	0	0.00	1	0	0	0	1	1	1.0	1	0	0	0	0	0	1	0	0	.250
NLDS	WSH vs. LAD	1	0	0.00	3	0	0	0	2	1	2.2	3	0	0	0	0	2	4	0	0	.273
NLCS	WSH vs. STL	0	0	0.00	2	0	0	0	2	2	2.0	0	0	0	0	1	1	0	0	0	.000
WS	WSH vs. HOU	0	0	9.00	3	0	0	0	1	0	4.0	7	4	4	1	0	1	5	0	0	.368
TOTAL	S	1	0	3.72	9	0	0	0	6	4	9.2	11	4	4	1	1	4	10	0	0	.275

CAREER :

Veteran reliever returns to the Nationals on a two-year contract...Was acquired by Washington at the 2019 Trade Deadline, solidifying Washington's bullpen en route to the 2019 World Series Championship...Recorded the final out of the 2019 World Series, striking out Houston's Michael Brantley...Underwent Tommy John ligament-replacement surgery twice (2012 and 2013) and became the fourth pitcher in history to return to the Major Leagues after having the surgery twice...Began his career as a starter before moving to the bullpen following the surgeries...Over the last two seasons, opposing left-handed hitters have hit. 201 and a .277 on-base percentage...Is a native of Virginia Beach (Princess Anne High School)...Made his Major League debut in 2009 after just 41 Minor League Games...Attended Old Dominion University in Norfolk, Va.

AWARDS AND HONORS

2019 World Series Champion (WSH)
2016 "Good Guy" Award (ARI BBWAA)
2011 Louisville Slugger Silver Slugger (NL P)
2011 National League Player of the Week (May 22)
2010 Arizona's Rookie of the Year (ARI BBWAA)
2010 National League Rookie of the Month (Aug.)

2010..... National League Rookie of the Month (Aug **2010**..... SiriusXM All-Star Futures Game at LAA

2010..... MiLB Starting Pitcher of the Year

2010...... Chicago's No. 3 prospect, per *Baseball America* 2009...... Chicago's No. 24 prospect, per *Baseball America*

Began the season with Toronto before being acquired by the Nationals at the Trade Deadline...Went 3-0 with six saves and a 1.44 ERA in 24 games for the Nationals...He recorded the final out of Washington's World Series Championship run, striking out Houston's Michael Brantley to cap the 6-2 victory...Tossed scoreless relief in seven of nine Postseason outings and went 4-for-4 in Postseason save chances...Also recorded the final out of the Wild Card Game vs. Milwaukee and NLCS Game 4 vs. St. Louis...In 69 games between Toronto and Washington, he went 9-3 with eight saves and a 2.47 ERA...He struck out 71 batters, issued 27 walks and allowed eight home runs...He ranked third in Major League Baseball having allowed 16.7% (6-of-36) of his inherited runners to score...In the month of September, he went 5-for-5 in save opportunities while posting a 0.00 ERA (0 ER/10.2 IP), eight strikeouts and a 0.94 WHIP in nine appearances...From Aug. 25 through the end of the season, opposing left-handed batters went 3-for-22 (.136) with zero extra-base hits against him.

2018

Signed with the Los Angeles Dodgers after being released by the Tampa Bay Rays following Spring Training...Went 3-2 with a 4.11 ERA in 40 games (one start) for the Dodgers...Held left-handed hitters to a .194 (13-for-67) batting average...Made his only start on June 7 at Pittsburgh (1.0 IP, SO)... Was on the disabled list with right forearm tightness from August 7-16, and again on August 24 for the remainer of the season with the same injury.

2017

In his lone season with Pittsburgh, pitched in a career-high 71 games while going 2-7 with a 4.38 ERA...Posted a 2.75 ERA (11 ER/36.0 IP) in 39 games at home and a 6.66 ERA (19 ER/25.2 IP) in 32 road games.

2010

Went 3-2 with five saves and a 5.22 ERA in 70 games with the Arizona Diamondbacks...Tossed scoreless relief in 52 of his 70 outings, including in 21 of his final 25...Stranded a team-high 17 of his 22 inherited runners (77%)...Recorded a 2.75 ERA in 51 outings when pitching more than 1.0 inning.

2015

In his first full season following two Tommy John surgeries, went 4-3 with four saves and a 3.86 ERA in 64 games (one start)...Led Arizona with 20 holds...His start on May 10 vs. San Diego (3.1 IP, 0 ER) was his first since June 26, 2012 at Atlanta...Earned the win on May 19 at Miami (2.0 IP), his first victory since June 14, 2012 at Texas...Recorded his first career save on June 14 at San Francisco.

201/

Returned from two Tommy John surgeries...Began the season on the disabled list following his second ligament surgery in 2013 and was reinstated from the disabled list on Sept. 1...Threw 1.0 perfect inning on Sept. 3 at San Diego, his first big league outing since June 26, 2012 at Atlanta...Was the fourth pitcher to have ligament replacement surgery in consecutive years and return to the Majors: Doug Brocail, Mike Lincoln and Denny Stark (source: ESPN's Jeff Passan & @MLBPlayerAnalys).



Missed the entire season after re-tearing his ulnar collateral ligament in his right elbow...Underwent his second Tommy John surgery on June 18 in Birmingham, Ala. (performed by Dr. James Andrews)...Made one rehab start with Double-A Mobile...Left the game with right elbow soreness.

Made nine starts in his third season with the D-backs...Did not pitch after June 26 due to a torn ulnar collateral ligament in his right elbow...Underwent Tommy John surgery on July 9 in Los Angeles, Calif. (Dr. Lewis Yocum).

Went 16-12 with a 3.49 ERA and three complete games in 33 starts in his first full season with Arizona...Ranked among NL leaders in starts (T4th), innings (T5th), wins (T6th) and walks per 9.0 IP (9th, 2.03)...Won his first NL Silver Slugger Award, hitting, 277 (18-for-65) with three doubles, one home run and 14 RBI...Named co-NL Player of the Week, along with the Brewers' Shaun Marcum, for May 16-22 after going 2-0 with a 1.80 ERA.

Went 8-2 with a 2.45 ERA in 14 starts between the Chicago White Sox and Arizona Diamondbacks...Acquired from the White Sox on July 30 with David Holmberg for Edwin Jackson...Earned Rookie of the Year honors from the Arizona Chapter of the BBWAA after going 7-1 with a 1.69 ERA with the D-backs...Ranked among NL pitchers since Aug. 1 (date of first NL start) in opponents average (3rd, .183), ERA (3rd), winning pct. (T3rd, .875) and wins (T3rd)...His 0.997 combined WHIP with the White Sox and D-backs led all Major League pitchers (min. 10 starts)...Led all Major League rookie pitchers (min. 10 start) in ERA and opponents average (.202).

Went 14-5 with a 2.32 ERA and 166 strikeouts in 26 starts across four stops in the White Sox system (Single-A Kannapolis, Single-A Winston-Salem, Double-A Birmingham and Triple-A Charlotte)...Named Minor League Baseball's overall Starting Pitcher of the Year after leading the White Sox' organization in ERA and strikeouts...Made his Major League debut on Sept. 4 vs. Red Sox...Earned his first win on Sept. 27 vs. Detroit.

Went 5-4 with a 3.36 ERA in 14 games (14 starts) for Rookie-level Great Falls.

Nosanh

Daniel Claiborne Hudson...Graduated from Princess Anne High School in Virginia Beach, Va. and Old Dominion (VA) University...He and his wife, Sara have three daughters (Baylor, Parker and Millie)...Was named second-team All-Colonial Athletic Association in 2008 after leading the league with 107 strikeouts...Named first team All-CAA in 2007 and CAA All-Tournament Team...Also named Freshman All-American by Collegiate Baseball in 2006. Won the 2005 AAA State Championship at Princess Anne High School...Named first-team All-State as a pitcher and Second-Team All-State as a first baseman in 2005.

CAREER TRANSACTIONS

2008 Selected by CWS in the fifth round of the 2008 First-Year Player Draft
2010 Acquired by ARI with LHP David Holmberg in exchange for RHP Edwin Jackson,
July 30
2013 Signed with ARI as a free agent. Dec. 13

. Signed with ARI as a free agent, Dec. 13

Signed with PIT as a free agent, Dec. 21 2018 Acquired by TBR along with 2B Tristan Gray and cash considerations in exchange

for OF Corey Dickerson, Feb. 22 Signed with LAD as a free agent, April 2 2018

Signed with LAA as a free agent, Feb. 13 2019 Signed with TOR as a free agent, March 25

2019 Acquired by Washington in exchange for RHP Kyle Johnston, July 31.

2020.. ... Signed with Washington as a free agent, Jan. 14.

SIGNED BY

Chuck Fox and Nick Hostetler (White Sox)

CAREER FIELDING

HOME RUNS HIT (1) ..

YEAR / POS.	РСТ.	G	P0	Α	Ε	TC	DP	
2019 / P	.929	69	5	8	1	14	0	
Career / P	.928	379	37	66	8	111	8	

7/7/11 vs. LAD (Lilly)

CAREER BESTS

LONGEST START. 9.0 IP. 3x. last: 9/9/11 vs. SDF WINNING STREAK 4 games, 8/24-9/9/2011 MOST SINGLE-GAMF K'S 10, 2x, last: 4/15/11 vs. SFG CAREER 10-K GAMES (2). 8/17/10 vs. CIN (10) 4/15/11 vs. SFG (10)



MANAGER



Ohkendrick47

BORN / 2020 OPENING DAY AGE

7/12/83 Jacksonville, FL / 36

13.091

ACQUIRED

Signed as a free agent, Dec. 10, 2019

INF

BATS RIGHT

THROWS RIGHT

HEIGHT 5'11"

WEIGHT 225

			RECORD

YEAR	CLUB	AVG	G	AB	R	Н	TB	2B	3B	HR	RBI	SH	SF	HP	BB	SO	SB	CS	OBP	SLG	OPS	E
2002	AZL Angels	.318	42	157	24	50	64	6	4	0	13	1	1	6	7	11	12	6	.368	.408	.776	7
2003	Provo	.368	63	234	65	86	121	20	3	3	36	3	3	6	24	28	8	3	.434	.517	.951	17
2004	AZL Angels	.250	3	12	1	3	4	1	0	0	0	0	0	0	1	0	2	0	.308	.333	.641	0
	Cedar Rapids	.367	75	313	66	115	181	24	6	10	49	3	3	6	12	41	15	6	.398	.578	.976	8
2005	Rancho Cucamonga	.384	63	279	69	107	178	23	6	12	47	0	4	7	14	42	13	4	.421	.638	1.059	8
	Arkansas	.342	46	190	35	65	110	20	2	7	42	0	1	7	6	20	12	4	.382	.579	.961	6
2006	Salt Lake	.369	69	290	57	107	183	25	6	13	62	1	1	8	12	48	11	3	.408	.631	1.039	5
	Los Angeles (AL)	.285	72	267	25	76	111	21	1	4	30	0	3	4	9	44	6	0	.314	.416	.730	2
2007	Los Angeles (AL)	.322	88	338	55	109	152	24	2	5	39	1	1	4	9	61	5	4	.347	.450	.797	9
	Rancho Cucamonga*		1	4	0	1	1	0	0	0	0	0	0	0	0	0	0	0	.250	.250	.500	0
	Salt Lake*	.300	13	50	9	15	25	1	0	3	11	0	1	2	1	9	1	0	.333	.500	.833	0
2008	Los Angeles (AL)	.306	92	340	43	104	143	26	2	3	37	1	4	4	12	58	- 11	4	.333	.421	.754	4
	Rancho Cucamonga*		2	6	3	5	11	0	0	2	2	0	0	0	0	0	1	0	.833	1.833	2.666	1
	Salt Lake *	.200	2	5	0	1	1	0	0	0	1	0	0	0	0	1	0	0	.200	.200	.400	0
2009	Los Angeles (AL)	.291	105	374	61	109	166	21	3	10	61	2	0	4	20	71	11	4	.334	.444	.778	4
0010	Salt Lake	.346	20	78	11	27	41	6	1	2	11	0	0	2	7	12	4	2	.414	.526	.940	1
2010	Los Angeles (AL)	.279	158	616	67	172	251	41	4	10	75	4	5	5	28	94	14	4	.313	.407	.720	10
2011	Los Angeles (AL)	.285	140	537	86	153	249	30	6	18	63	3	0 5	10	33	119	14	6	.338	.464	.802	5
2012	Los Angeles (AL)	.287	147	550	57	158	220	32	3	8	67	6	•	4	29	115	14	6	.325	.400	.725	15
2013	Los Angeles (AL)	.297	122 157	478 617	55	142 181	210 245	21 33	4	13 7	54 75	3	3	6	23 48	89	6	3	.335	.439 .397	.774 .744	10
2014 2015	Los Angeles (AL)	.293	117	464	85 64	137	245 190	33 22	5 2	9	75 54	3	2	4	48 27	110 82	14 6	0	.347	.409	.745	11 5
2015	Los Angeles (NL) Los Angeles (NL)	.255	146	464 487	65	124	178	26	2	8	34 40	'n	3	3	50	96	10	2	.326	.366	.692	5 5
2010	Rancho Cucamonga*		4	15	2	5	8	20	0	0	40	0	0	ა 1	0	30	10	1	.375	.533	.908	0
2017	Philadelphia	.340	39	141	16	48	64	8	1	2	16	n	1	3	11	30	8	3	.397	.454	.851	3
2017	Reading*	.250	1	4	2	1	4	0	0	1	1	٥	0	0	0	0	0	0	.250	1.000	1.250	0
	Lehigh Valley*	.167	4	12	3	2	3	1	0	0	0	0	0	2	1	5	0	0	.333	.250	.583	1
	Washington	.293	52	164	24	48	81	8	2	7	25	Õ	1	2	11	38	4	2	.343	.494	.837	Ô
2018	Washington	.303	40	152	17	46	72	14	ñ	4	12	n	i	2	5	29	i	1	.331	.474	.805	5
2019	Washington	.344	121	334	61	115	191	23	1	17	62	Ö	5	4	27	49	2	i	.395	.572	.967	2
	RS TOTALS	.358	408	1649	347	590	935	130	28	53	279	8	14	47	85	220	80	29	.402	.567	.969	54
MLB T		.294	1596	5859	781	1722	2523	350	38	125	710	24	35	61	342	1085	126	47	.337	.431	.768	90

^{* -} Rehab Assignment

2007 POSTSEASON

RD. CLUB, OPP	AVG	G	AB	R	Н	TB	2B	3B	HR	RBI	SH	SF	HP	BB	SO	SB	CS	OBP	SLG	OPS	E
ALDS LAA vs. BOS	.200	3	10	0	2	2	0	0	0	1	0	1	0	0	1	2	0	.182	.200	.382	0
TOTALS	.200	3	10	0	2	2	0	0	0	1	0	1	0	0	1	2	0	.182	.200	.382	0

2008 POSTSEASON

KD. GLUD, UFF	AVU	u	AD	п	п	ID	ZD	JD	пп	KDI.	эπ	эг	пг	DD	οu	3D	U-S	UDF	3LU	UFS	- 6
ALDS LAA vs. BOS	.118	4	17	0	2	2	0	0	0	0	2	0	0	0	7	0	0	.118	.118	.235	0
TOTALS	.118	4	17	0	2	2	0	0	0	0	2	0	0	0	7	0	0	.118	.118	.235	0

2009 POSTSEASON

RD. CLUB, OPP	AVG	G	AB	R	Н	TB	2B	3B	HR	RBI	SH	SF	HP	BB	SO	SB	CS	OBP	SLG	OPS	E
ALDS LAA vs. BOS	.200	2	5	1	1	1	0	0	0	0	0	0	0	0	2	1	0	.200	.200	.400	0
ALCS LAA vs. NYY	.286	4	14	3	4	9	0	1	1	1	0	0	0	1	1	0	0	.333	.643	.976	1
TOTALS	.263	6	19	4	5	10	0	1	1	1	0	0	0	1	3	1	0	.300	.526	.826	1

2014 POSTSEASON

RD. CLUB, OPP	AVG	G	AB	R	Н	TB	2B	3B	HR	RBI	SH	SF	HP	BB	SO	SB	CS	OBP	SLG	OPS	E
ALDS LAA vs. KCR	.154	3	13	1	2	3	1	0	0	0	0	0	0	0	5	0	0	.154	.231	.385	0
TOTALS	.154	3	13	1	2	3	1	0	0	0	0	0	0	0	5	0	0	.154	.231	.385	0

\simeq
$\overline{}$
П
=
2

2015 POSTSEASON																					
RD. CLUB, OPP	AVG	G	AB	R	Н	TB	2B	3B	HR	RBI	SH	SF	HP	BB	SO	SB	CS	OBP	SLG	OPS	Е
NLDS LAD vs. NYM	.273	5	22	4	6	10	1	0	1	4	0	0	0	0	2	0	0	.273	.455	.727	0
TOTALS	.273	5	22	4	6	10	1	0	1	4	0	0	0	0	2	0	0	.273	.455	.727	0
2016 POSTSEASON																					
RD. CLUB, OPP	AVG	G	AB	R	Н	TB	2B	3B	HR	RBI	SH	SF	HP	BB	SO	SB	CS	OBP	SLG	OPS	Е
NLDS LAD vs. WSH	.333	4	9	1	3	4	1	0	0	0	0	0	0	1	1	0	0	.400	.444	.844	0
NLCS LAD vs. CHI	.154	5	13	1	2	3	1	0	0	0	0	0	0	0	3	1	0	.154	.231	.385	0
TOTALS	.227	9	22	2	5	7	2	0	0	0	0	0	0	1	4	1	0	.261	.318	.579	0
2017 POSTSEASON																					
RD. CLUB, OPP	AVG	G	AB	R	Н	TB	2B	3B	HR	RBI	SH	SF	HP	BB	SO	SB	CS	OBP	SLG	OPS	Е
NLDS WSH vs. CHI	.000	3	2	0	0	0	0	0	0	0	0	0	0	1	1	0	0	.333	.000	.333	0
TOTALS	.000	3	2	0	0	0	0	0	0	0	0	0	0	1	1	0	0	.333	.000	.333	0
2019 POSTSEASON																					
RD. CLUB, OPP	AVG	G	AB	R	Н	TB	2B	3B	HR	RBI	SH	SF	HP	BB	SO	SB	CS	OBP	SLG	OPS	E
NLWC WSH vs. MIL	.333	1	3	0	1	1	0	0	0	0	0	0	0	0	0	0	0	.333	.333	.667	0
NLDS WSH vs. LAD	.250	5	20	2	5	8	0	0	1	5	0	0	0	1	3	0	0	.286	.400	.686	3
NLCS WSH vs. STL	.333	4	15	4	5	9	4	0	0	4	0	0	0	2	4	0	0	.412	.600	1.012	0
WS WSH vs. HOU	.280	7	25	2	7	10	0	0	1	3	0	0	0	1	4	0	0	.308	.400	.708	0
TOTALS	.286	17	63	8	18	28	4	0	2	12	0	0	0	4	11	0	0	.328	.444	.773	3
ALL-STAR RECORD Year Club, Site	AVG	G	AB	R	Н	ТВ	2B	3B	HR	RBI	SH	SF	HP	ВВ	SO	SB	cs	OBP	SLG	OPS	E

TOTALS

2011 AL at ARI

World Series and Postseason hero...Steady bat, versatile defender and strong clubhouse presence returns for his third full season with the Nationals...Was acquired by Washington days before the 2017 non-waiver trade deadline and signed a two-year contract in January 2018...Agreed to a one-year contract for 2020 following the 2019 season...Is the winner of the 2019 Heart and Hustle Award presented by the Major League Baseball Players Alumin Association...Since joining the Nationals via trade, has hit .322/.367/.529 with 45 doubles, three triples, 28 homers, 99 RBI, 43 walks, seven stolen bases and 102 runs scored in 213 games...His .322 batting average since joining the Nationals leads Major League Baseball over that span.

2019

Hit .344 with 23 doubles, one triple, 17 home runs, 62 RBI, 27 walks and 61 runs scored in 121 games...After missing the majority of the 2018 season with a ruptured right Achilles, his .344 batting average ranked first among Major League players with at least 370 plate appearances...He also ranked among National League players (min. 370 PA) in on-base percentage (6th, .395), OPS (6th, .966), and slugging percentage (10th, .572)...His 17 home runs were his most since he hit 18 in 2011 and his 62 RBI were his most since he recorded 75 in 2014...He returned from a stint on the Injured

AWARDS AND HONORS

.000 .000

2019 National League Championship Series MVP
2019 Heart and Hustle Award Winner (MLBPAA)
2011 American League All-Star at ARI
2006 Baseball America Triple-A All-Star
2006 Pacific Coast League Rookie of the Year
2006 SiriusXM All-Star Futures Game at PIT
2006 Pacific Coast League All-Star (mid-season)
2006 Pacific Coast League Player of the Week (June 4)
2006 Los Angeles' No. 2 prospect, per Baseball America
2005 Baseball America Double-A All-Star
2005 Arizona Fall League All-Prospect Team

2019..... World Series Champion (WSH)

2005..... Texas League Player of the Week (Aug. 7)
2005..... California League All-Star (post-season)
2005..... California League All-Star (mid-season)
2005..... Los Angeles' No. 8 prospect, per Baseball America

2004..... Midwest League All-Star (post-season) 2004..... Los Angeles' No. 14 prospect, per *Baseball America*

List on Aug. 12 and through the end of the regular season, he hit .434 with seven doubles, one triple, five homers, 14 RBI, seven walks and 18 runs scored in 32 games...He hit safely in 11 straight starts and 15 of 17 starts during that stretch...Recorded his first two career pinch-hit homers (4/9 at PHI and 6/9 at SDP)...His pinch-hit homer at San Diego started a run of back-to-back-to-back home runs to put the Nationals ahead... Kendrick's two-run home run in the top of the seventh inning of Game 7 of the World Series (Harris) put Washington ahead of the Houston Astros for good...In addition to his World Series heroics, Kendrick was named National League Championship Series Most Valuable Player...He became the 16th player to record three doubles in a single Postseason game in Game 3 of the NLCS...The three doubles matched a League Championship Series record... His grand slam (Kelley) in Game 5 of the National League Division Series propelled the Nationals past the Los Angeles Dodgers.

2018

Began his 13th Major League season strong before having his season cut short by an Achilles injury suffered on May 19...Was hitting .303 with 14 doubles, four homers, 12 RBI, five walks, one stolen base and 17 runs scored in 40 games at the time of the injury... At the time of the injury, ranked tied for third in the National League with 14 doubles...Ranked among NL second baseman in batting average (2nd, .303), slugging percentage (4th, .477) and on-base percentage (5th, .331)...His .324 average vs. RHP ranked sixth in the NL at the time of his injury...In his last 20 games, hit 3471.3827.528 with seven doubles, two homers, four RBI, three walks, one stolen base and 11 runs scored...Appeared at second base (33 G), left field (6 G) and first base (2 G)...Hit .349 (15-for-43) with seven extra-base hits (6 2B, HR) in his first 10 starts...Hit safely in all 10.

Was acquired from Philadelphia on July 28, just days before the 2017 non-waiver trade deadline...Hit .293 with eight doubles, two triples, seven home runs, 25 RBI, 11 walks and 24 runs scored in 52 games for the Nationals...He hit .315 with a .368 on-base percentage and a .475 slugging percentage in 91 games between the two National League East clubs...Made 39 starts for the Nationals, appearing in left field (30 GS), right field (3 GS), second base (5 GS), and first base (1 GS) while not being charged with an error along the way...He went 5-for-14 (.357) with two doubles, two RBI, one walk and three runs scored as a pinch hitter...Made his mark with his new club right off the bat, going 10-for-21 (.476) with two doubles, a home run and two RBI in his first six games with the Nationals, including matching a career high with five hits on Aug. 1 at Miami..On Aug. 13 against San Francisco, he clubbed his first career grand slam and third career walk-off home run in the bottom of the 11th inning to give Washington the 6-2 wim...Just days later, he hit his 100th career home run, Aug. 15 vs. Los Angeles AL) as a part of his seventh career multi-home run game and first since April 18, 2014 at Detroit.

2016 =

Began the season on the disabled list with a strained left calf before being activated on April 12...Set a career high in walks (50) and led the team with 10 stolen bases...Ranked tied for first in the NL in four-hit games (5)...Became the second player in Dodgers history to appear in 10 or more games at first base, second base, third base and outfield in the same season...On May 4 at Tampa Bay, became the first Dodger to appear in left field, third base and second base in a single game since at least 1913...Recorded a 16-game hitting streak from July 4-24.

2015 =

In his first season with the Dodgers, hit .295 with 22 doubles, two triples, nine homers and 54 RBI in 117 games...Hit .360 with RISP, fifth-best in the NL...Hit .344 (32-for-93), 5 2B, 2 HR, 14 RBI in 23 games from July 28 through the remainder of the season...Batted .297 vs. RHP, the eighth-best mark by a RHH in the NL...Was on the DL, Aug. 10- Sept. 17 (strained left hamstring)...Started all five NLDS games vs. New York Mets

2014

Made his eighth consecutive Opening Day start at second base for the Angels, the most in club history...Established career highs in hits (181), walks (48) and OBP (.347); also matched career highs in RBI (75) and stolen bases (14)...Finished with the ninth-best AVG with RISP in the AL (.326)... Became the only second baseman in Angels history to score 85 runs and have 75 RBI in a single season...Appeared in his fourth postseason.

2013

Spent his eighth season with the Angels...Started the season strong...Hit .310 with 11 HR and 40 RBI in 91 games before the All-Star break...His 109 hits before the break were the most by a second baseman in Angels history...Was on the 15-day DL, Aug. 6-Sept. 9 (sprained left knee).

2012

Tied his career high with 14 stolen bases...Hit .296 in 126 games from May 1-end of season, which trailed only Robinson Cano (.320) among all American League second basemen...Finished the season with 11 hits in his final 20 at-bats (.550).

2011

Earned his first career All-Star selection...Posted the highest fielding percentage among all American League second basemen (.992, 4 E, 482 TC)...Hit six home runs in April, a career high for a single month...Made first-ever start and appearance in the outfield (LF), May 10 at Chicago (AL)...Started 20 total games in the outfield (0 E) and 11 at first base (1 E)...Was on the 15-day DL, May 20-June 3 (strained right hamstring).

2010

Ranked among American League second baseman in hits (2nd, 172), doubles (2nd, 41) and RBI (2nd, 75), trailing only Robinson Canó in each category.Led the club and was tied for eighth in the American League in games (158).

2009

Batted .231 over his first 51 games of the season before being optioned to Triple-A Salt Lake on June 13...Was recalled on July 4 and batted .351 in the second half of the season, third-best among all American League players (min. 150 AB)...Played in six Postseason games (5 GS).

2008

Was limited to just 92 games due to two separate stints on the disabled list with a strained left hamstring...Started all four games of ALDS at second base.

2007 =

Made his first career Opening Day roster...Hit .322 in his second season with the Angels, but missed 67 games due to two separate finger injuries...Made Postseason debut in ALDS vs. Boston...Started all three games of the series at second base.



Began the season with Triple-A Salt Lake and was named Rookie of Year in the Pacific Coast League...Was recalled on April 24...Made his Major League debut on April 26 vs. Detroit...Was selected to play in the MLB Futures Game (Team USA) during the All-Star break...Recalled on July 14 and remained with the team for the rest of the season...Collected first MLB hit on May 1 vs. Oakland (Zito), his first RBI on May 4 at Detroit, and his first HR on July 26 at Tampa Bay (Camp)...Among AL rookies, finished fourth in average (.285), fifth in slugging (.416) and sixth in hits (7).

2005

Split the season between Single-A Rancho Cucamonga and Double-A Arkansas...Hit .367 between both levels, the second-highest mark among all minor league players...Named Los Angeles' Minor League Co-Player of the Year with Brandon Wood...Selected to the California League mid-season and post-season All-Star teams, as well as *Baseball America's* High-A All-Star team...Was named the top prospect in the Texas League...Played for Scottsdale in the Arizona Fall League.

2004

Finished the season with a franchise-record .367 batting average at Single-A Cedar Rapids...Won the Midwest League batting title.

2003

Spent the entire season with Rookie-level Provo...Finished third in the league in both AVG (.368) and OBP (.434).

2002

Made his pro debut with the Arizona League Angels...Finished ninth in Arizona League and led the club with a .318 batting average.

PERSONAI

Howard Joseph Kendrick III...Graduate of West Nassau (FL) High School...Attended St. Johns River (FL) Community College...Named Conference Player of the Year at SJRCC...Was selected as one of 24 players to represent USA at the 2005 Olympic Qualifying Tournament in Phoenix, Ariz...Is married to wife, Jody...They have two sons, Owen and Tyson.

SIGNED BY
Tom Kotchm

ım Kotchman (Angels)

CAREER FIELDING								
YEAR / POS.	РСТ.	G	P0	Α	Ε	TC	DP	
2019 / 1B	.997	48	276	27	1	304	25	
2019 / 2B	.987	23	27	49	1	77	8	
2019 / 3B	1.000	15	5	15	0	20	2	
CAREER / 2B	.985	1183	1979	3197	80	5256	682	
CAREER / LF	.989	188	273	6	3	282	0	
CAREER / 1B	.994	143	897	75	6	978	95	
CAREER / 3B	.981	33	10	41	1	52	4	
CAREER / RF	1.000	3	5	0	0	5	0	
CAREER / CF	_	1	0	0	0	0	0	

CAREER BESTS

SINGLE-GAME HITS	5, 2x, last 8/1/17 at MIA
SINGLE-GAME RBI	5, 2x, last 9/20/09 at TEX
HITTING STREAK	18 games, 6/20/11 - 7/9/1
MULTI-HR GAMES (7)	7/10/08 at TEX (2)
	5/30/10 vs. SEA (2)
	4/30/11 at KCR (2)
	9/13/11 at OAK (2)
	4/23/13 vs. TEX (2)
	4/18/14 at DET (2)
	5/15/17 vs. LAA (2)
CAREER GRAND SLAMS (1)	8/13/17 vs. SFG (Suarez)
CAREER PINCH HOMERS (2)	4/9/19 at PHI (NoIa)
	6/919 at SDP (Stammen)
CAREER WALK-OFF HOMERS (3)	
	4/23/13 vs. TEX (Ortiz)
	8/13/17 vs. SFG (Suarez)





@carterkieboom

9/3/97 Marietta, GA / 22

MLB SERVICE 0.012

ACQUIRED

Selected in the first round (No. 28 overall) of the 2016 First-Year Player Draft INF

BATS RIGHT

THROWS RIGHT

HEIGHT 6'2"

WEIGHT 210

KIEBOOM CAREER RECORD

YEAR	CLUB	AVG	G	AB	R	Н	TB	2B	3B	HR	RBI	SH	SF	HP	BB	SO	SB	CS	OBP	SLG	OPS	E
2016	GCL Nationals	.244	36	135	22	33	61	8	4	4	24	0	3	5	12	43	1	2	.323	.452	.774	9
2017	Hagerstown	.296	48	179	36	53	89	12	0	8	26	0	0	3	28	40	2	2	.400	.497	.897	7
	GCL Nationals	.417	6	12	1	5	8	3	0	0	5	0	0	1	3	0	0	0	.563	.667	1.230	2
	Auburn	.250	7	28	4	7	11	1	0	1	4	0	0	0	1	2	1	0	.276	.393	.669	2
2018	Potomac	.298	61	245	48	73	121	15	0	11	46	0	3	1	36	50	6	1	.386	.494	.880	12
	Harrisburg	.262	62	248	36	65	98	16	1	5	23	0	1	2	22	59	3	1	.326	.395	.721	14
2019	Fresno	.303	109	412	79	125	203	24	3	16	79	0	5	9	68	100	5	2	.409	.493	.902	16
	Washington	.128	11	39	4	5	11	0	0	2	2	0	0	0	4	16	0	0	.209	.282	.491	4
MINOF	RS TOTALS	.287	329	1259	226	361	591	79	8	45	208	0	12	21	170	294	18	8	.378	.469	.847	62
MLB T	OTALS	.128	11	39	4	5	11	0	0	2	2	0	0	0	4	16	0	0	.209	.282	.491	4

CARFER

Washington's top prospect after making his Major League debut in 2019...According to Baseball America, is the "Best Power Hitter" and has the "Best Strike-Zone Discipline" among Nationals Minor Leaguers...Over his last two Minor League seasons combined (2018-19), has put together a .291/.381/.466 slash line...ls a natural shortstop, but has the ability to play second base and third base.

Made his Major League debut on April 26 vs. San Diego...Clubbed a home run for his first MLB hit that night, a solo homer off Craig Stammen...Led Washington's Minor League system with 68 walks and ranked in runs (3rd, 79), RBI (4th, 79), on-base percentage (4th, .409), slugging percentage (6th, .493), batting average (6th, .303), OPS (7th, .902) and home runs (7th, 16)...Ranked sixth in the Pacific Coast League in walks (68) and seventh in on-base percentage (.409)...Hit .367/.488/.694 with nine doubles, seven homers and 31 RBI in first 27 games of the season...Was selected as a Pacific Coast League post-season All-Star and played his second straight Futures Game.

AWARDS AND HONORS											
2020 Washington's No. 1 prospect, per Baseball America											

2019 World Series Champion (WSH)
2019 SiriusXM All-Star Futures Game at CLE
2019 Pacific Coast League All-Star (post-season)
2019 MilB.com Organization All-Star
2019 Washington's No. 2 prospect, per Baseball America
2018 Washington's Minor League Player of the Year
2018 MilB.com Organization All-Star/Player of the Year

2018..... Arizona Fall League Rising Stars Game 2018..... SiriusXM All-Star Futures Game at WSH Carolina League All-Star (mid-season)

2018..... Carolina League Player of the Week (May 13) 2018..... Washington's No. 4 prospect, per Baseball America .. MiLB.com Organization All-Star

2017..... Washington's No. 8 prospect, per Baseball America

Washington's Minor League Player of the Year...Hit .280 with 31 doubles, one triple, 16 homers, 69 RBI, 58 walks, nine stolen bases and 84 runs scored in 123 games between Single-A Potomac and Double-A Harrisburg...Was the second-youngest player in the Eastern League in 2018...He ranked in Washington's system in runs scored (1st, 84), doubles (2nd, 31), RBI (2nd, 69), hits (3rd, 138), home runs (3rd, 16), walks (3rd, 58), slugging percentage (4th, .444) and OPS (4th, 801)...At the time of his promotion to Harrisburg on June 21, he ranked among Carolina League hitters in home runs (T3rd, 11), RBI (3rd, 46), hits (3rd, 73) and batting average (7th, .298)...Was selected to represent the Nationals in the 2018 SiriusXM All-Star Futures Game... After joining the Senators, he hit .362 (25-for-69) with five doubles, two homers, seven RBI, six walks and 12 runs scored in his first 17 games in the Eastern League...He finished the season rated as the No. 34 prospect in all of baseball according to MLBPipeline.com and the No. 45 prospect according to Baseball America...MLBPipeline.com named him Washington's Organization Prospect of the Year and an Organization All-Star... Baseball America also cited him as the No. 5 prospect in the Eastern League following the season...Hit .295 (23-for-78) with one double, one triple. one homer, five RBI, 17 walks and 18 runs scored in 21 games for the Salt River Rafters of the Arizona Fall League.

2017 =

Began the season with Single-A Hagerstown...Hit .333 (37-for-111) with 10 doubles, six homers, 20 RBI and 21 runs scored in the first 29 games of the season prior to suffering a right leg injury on May 3...Returned to South Atlantic League play on Aug. 15.

2016

Reported to the GCL Nationals following the 2016 Draft...His .452 slugging percentage would have ranked seventh in the GCL, but he fell just short of qualifying...He ranked among team leaders in triples (1st, 4), doubles (T2nd, 8), home runs (3rd, 4), RBI (3rd, 25) and runs scored (3rd, 33).

PERSONAL

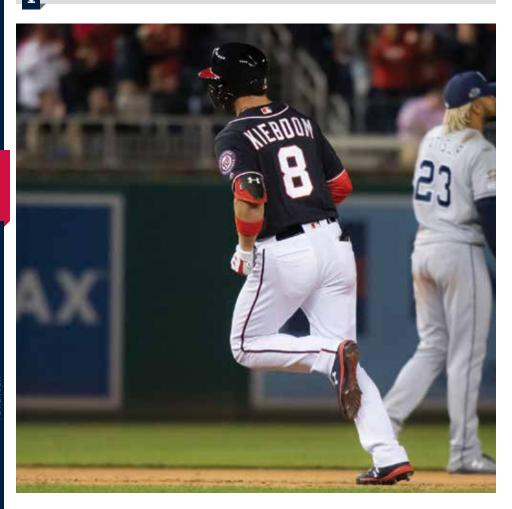
Carter Alswinn Kieboom...Attended Walton High School in Marietta, Ga...Was considered one of the best prep hitters in the 2016 First-Year Player Draft... Collected numerous prep All-America honors, including being named a 2016 Rawlings/Perfect Game preseason first-team All-American, 2016 Louisville Slugger first-team preseason All-American by Collegiate Baseball and the 2015 Under Armour All-American Game MVP...Also saw time on the mound for Walton as an ambidextrous pitcher...Led Walton to its first state title in 2016, as the school claimed the Georgia Class 6A championship...Signed a National Letter of Intent to play baseball at Clemson (SC) University but chose to sign with Washington...Pronounced KEY-boom.

	C
õ	20
ൠ	SI
۳	Er

ic Robinson (Nationals)

CAREER TRANSACTIONS											
2016 Se	elected	by Washington	in first	round	(No. :	28) of	First-Year	Player	Draft.		
SIGNED BY											

CAREER FIELDING								
YEAR / POS.	РСТ.	G	P0	Α	Ε	TC	DP	
2019 / SS	.900	10	15	21	4	40	4	
Career / SS	.900	10	15	21	4	40	4	





BORN / 2020 OPENING DAY AGE 11/27/91 Southampton, NY / 28

> MLB SERVICE 0.069

> > ACQUIRED

Acquired from Los Angeles (AL) with RHP Austin Adams in exchange for INF Danny Espinosa, Dec. 12, 2016

RHP

BATS RIGHT

THROWS RIGHT

HEIGHT 6'3"

WEIGHT 195

McGOWIN	CAREER	RECORD
---------	--------	--------

YEAR	CLUB	W	L	ERA	G	GS	CG	SHO	SV	IP	Н	R	ER	HR	НВ	BB	SO	SO/9	WP	BK	BAA
2013	0rem	1	1	6.28	9	1	0	0	0	14.1	12	11	10	2	1	5	12	7.5	1	0	.218
2014	Inland Empire	1	5	2.93	10	10	0	0	0	58.1	51	24	19	4	1	16	48	7.4	2	1	.236
	Arkansas	0	1	5.40	1	1	0	0	0	5.0	6	3	3	1	0	0	3	5.4	0	0	.286
	AZL Angels	0	0	0.00	1	1	0	0	0	2.0	2	0	0	0	0	1	2	9.0	0	0	.250
2015	Arkansas	9	9	4.38	27	27	0	0	0	154.0	148	80	75	16	7	50	125	7.3	8	0	.255
2016	Arkansas	3	2	4.56	5	5	1	1	0	25.2	22	17	13	4	1	9	32	11.2	2	0	.227
	Salt Lake	6	12	6.11	22	22	0	0	0	116.1	144	86	79	16	3	46	98	7.6	4	0	.308
2017	Syracuse	1	6	6.31	9	9	1	0	0	45.2	51	34	32	3	4	20	27	5.3	5	0	.288
	Harrisburg	1	5	6.54	8	8	0	0	0	42.2	58	35	31	12	2	16	39	8.2	3	0	.317
	Potomac	1	1	1.80	2	2	0	0	0	10.0	10	2	2	1	1	4	9	8.1	1	0	.263
2018	Potomac	1	1	4.09	2	2	0	0	0	11.0	8	6	5	2	1	3	14	11.5	1	0	.200
	Harrisburg	4	3	3.69	13	13	0	0	0	78.0	62	34	32	7	4	19	94	10.8	4	0	.212
	Syracuse	3	2	1.20	8	8	0	0	0	52.2	26	7	7	3	0	9	44	7.5	1	0	.147
	Washington	0	0	5.87	5	- 1	0	0	0	7.2	6	5	5	2	0	5	8	9.4	2	0	.214
2019	Fresno	7	2	3.86	11	11	0	0	0	60.2	59	28	26	8	4	17	68	10.1	0	0	.252
	Harrisburg	1	1	2.51	6	6	0	0	0	32.1	22	10	9	2	1	9	36	10.0	2	0	.195
	Washington	0	0	10.13	7	- 1	0	0	1	16.0	22	19	18	7	1	4	18	10.1	4	0	.319
MINO	RS TOTALS	39	51	4.36	134	126	2	1	0	708.2	681	377	343	81	30	224	651	8.3	34	1	.252
MLB T	OTALS	0	0	8.75	12	2	0	0	1	23.2	28	24	23	9	1	9	26	9.9	6	0	.289

CAREER :

Tall, right-handed reliever enjoyed four stints with the Nationals in 2019...Put together a superb Minor League season en route to his first career Major League assignment in 2018.

2019

Went 8-3 with a 3.39 ERA in 17 games (17 starts) between Double-A Harrisburg and Triple-A Fresno...Struck out 104 batters in 93.0 innings pitched...Appeared in seven games with the Nationals...Made his only start on May 24 vs. Atlanta (4.0 IP, 6 H, 5 ER, 2 HR, BB, 2 SO)... Earned his first Major League save on May 29 at Atlanta (3.0 IP, 5 H, 4 ER, HR, 6 SO)...Struck out a season-high 11 batters twice (5/12 vs. ALB, 8/30

AWARDS AND HONORS

2019..... World Series Champion (WSH)
2018..... International League Pitcher of the Week (Aug. 12)

2018..... Eastern League All-Star (mid-season)

2018..... Eastern League Pitcher of the Week (May 27)

2017..... Los Angeles' No. 22 prospect, per Baseball America 2016..... Los Angeles' No. 17 prospect, per Baseball America

2015..... Los Angeles' No. 10 prospect, per *Baseball America*

vs. ALT)...Pitched to a 0.76 ERA (2 ER/23.2 IP) in his last four Minor League games of the season with 25 strikeouts and a .163 AVG...Issued just 30 walks in 24 Minor and Major League outings.

2018

Put together his best professional season leading to a Sept. call-up to Washington...Went 8-6 with a 2.80 ERA in 23 Minor League starts...Led Washington's Minor League system with 152 strikeouts and ranked fourth with a 2.80 ERA...Led all of MiLB in WHIP (0.90)...Made his MLB debut on Sept. 5 vs. St. Louis...Made his first MLB start on Sept. 26 vs. Miami...Was superb into the fifth inning (4.0 IP, H, 3 BB, 4 SO) before exiting the game with a blister.

Appeared in 19 games across three levels of Washington's system.

Went 9-14 with a 5.83 ERA in 27 starts between Double-A Arkansas and Triple-A Salt Lake.

Led the Texas League and tied for fifth in the Angels Minor League system with 125 strikeouts.

Recorded a 3.03 ERA in 12 starts between Single-A Inland Empire, Double-A Arkansas and the Arizona League Angels.

In his first professional season, went 1-1 with a 6.28 ERA in nine games (one start) for Orem of the Rookie-Level Pioneer League.

CAREER FIELDING

CAREER 10-K GAMES

Kyle Keston McGowin...Graduated from Pierson High School in Sag Harbor, NY and attended Savannah State (GA) University.

7	
1	
>	
0	
יט	

CAREER TRANSACTIONS

2013 Selected by LAA in the fifth round of the First-Year Player Draft.	
2016 Acquired by Washington with RHP Austin Adams in exchange for	INF Danny
Espinosa, Dec. 12.	
SIGNED BY	
Todd Hogan (Angels)	

YEAR / POS.	РСТ.	G	P0	Α	Ε	TC	DP	
2019 / P	.667	7	2	0	1	3	0	
Career / P	.750	12	2	1	1	4	0	
CAREER BESTS								
LONGEST START		4.0 IP, 2	x, last: 5	/24/19	vs. MIA			
WINNING STREAK		None						
MOOT OINOUT OAME WE	1	C F (00	/10 I AT					





INE

AWARDS AND HONORS

World Series Champion (WSH)

2018..... Washington's Bob Boone Award winner . MiLB.com Organization All-Star

2018..... Carolina League All-Star (mid-season)

2017..... South Atlantic League All-Star (post-season)

RIGHT THROWS

BATS

RIGHT HEIGHT 6'2"

> WEIGHT 215

		N	U	L	L	U	A	K	E	Ł	K	ı	K	Ŀ	Ü	U	K	L	J
--	--	---	---	---	---	---	---	---	---	---	---	---	---	---	---	---	---	---	---

YEAR	CLUB	AVG	G	AB	R	Н	TB	2B	3B	HR	RBI	SH	SF	HP	BB	SO	SB	CS	OBP	SLG	OPS	E
2016	GCL Nationals	.240	7	25	3	6	10	1	0	1	6	1	1	1	6	2	0	0	.394	.400	.794	0
	Auburn	.318	18	66	7	21	28	2	1	1	7	0	1	1	2	8	1	0	.343	.424	.767	5
	Hagerstown	.259	32	116	21	30	45	4	1	3	15	0	1	2	7	16	2	0	.310	.388	.697	3
2017	Hagerstown	.270	108	400	51	108	179	19	2	16	67	2	8	8	20	64	12	4	.312	.448	.760	8
	Potomac	.190	17	58	5	11	18	2	1	1	7	1	1	0	5	12	0	1	.250	.310	.560	1
2018	Potomac	.302	66	265	47	80	122	12	3	8	46	0	2	3	19	51	3	1	.353	.460	.813	6
	Harrisburg	.278	66	237	35	66	85	8	1	3	26	1	3	5	14	39	4	1	.328	.359	.687	12
2019	Fresno	.285	118	456	69	130	187	24	0	11	54	0	3	4	26	89	5	2	.327	.410	.737	20
	Washington	.167	8	12	1	2	3	1	0	0	2	0	0	0	1	4	0	0	.231	.250	.481	1
MINOF	RS TOTALS	278	432	1623	238	452	674	72	9	44	228	5	20	24	99	281	27	9	.326	.415	.741	55
MLB T	OTALS	.167	8	12	1	2	3	1	0	0	2	0	0	0	1	4	0	0	.231	.250	.481	1

CARFFR .

A seventh-round pick in the 2016 First-Year Player Draft...Earned his first career invite to MLB Spring Training in 2019 and went on to make the team...Began his professional career as a second baseman, but made the move across the diamond to third base in 2018.

2019

Strong 2019 Spring Training led to his selection to the 2019 Opening Day roster...Drew a bases-loaded walk in the bottom of the ninth inning on April 3 vs. Philadelphia to

doubles, six RBI, two walks and 12 runs scored in his final 16 games.

2016..... MiLB.com Organization All-Star give Washington the walk-off, 9-8 victory...Recorded first Major League hit in first start on April 24 at Colorado, a double off German Marquez...Was optioned to Triple-A Fresno on May 11...Ranked fifth in Washington's system with 130 hits...Also ranked in runs (6th, 69), batting average (10th, .285) and total bases (10th, 187)...Finished the season hitting .319 (22-for-69) with five

Named the recipient of the "Bob Boone" Award...Hit .291 with 20 doubles, four triples, 11 home runs, 72 RBI, 33 walks, seven stolen bases and 82 runs scored in 132 games between Single-A Potomac and Double-A Harrisburg...His 72 RBI were the most in Washington's Minor League system, while his .291 batting average was good for eighth...He was named a Carolina League mid-season All-Star after ranking among league leaders in batting average (5th, .302), RBI (5th, 46) and hits (2nd, 80) during the season's first half...He was promoted to Harrisburg on June 21 and hit .324 with five doubles, three homers, 16 RBI, seven walks, three stolen bases and 22 runs scored in his first 37 games...Was named an Organization All-Star by MLBPipeline. com...Hit .265 (13-for-49) with two doubles, two homers, 14 RBI and six runs scored in 13 games for the Salt River Rafters of the Arizona Fall League.

Hit .260/.304/.430 with 21 doubles, 17 homers, and 74 RBI in 125 games between Single-A Hagerstown and Single-A Potomac...His 74 RBI were tied for third most in Washington's system...Was named a South Atlantic League post-season All-Star...His 16 home runs with the Suns were tied for fifth in the league despite playing only 108 games...His 67 RBI were good for ninth.

Reported to the GCL Nationals following the 2016 Draft...Was promoted to short-season Single-A Auburn on July 5 and to Single-A Hagerstown on Aug. 1...Hit .275 with seven doubles, two triples, five homers, 28 RBI and 31 runs scored in 57 games between the three stops...Following the season, was named a MiLB Organization All-Star.

Jacob Noll...Graduated from Charlotte High School in Punta Gorda, Fla...Attended Florida Gulf Coast University...Was the Atlantic Sun Player of the Year in 2016 after leading the conference in nearly every offensive category.

	CAREER TRANSACTIONS	CAREER FIELDING							
	2016 Selected by Washington in the seventh round of First-Year Player Draft.	YEAR / POS.	РСТ.	G	P0	А	Ε	TC	DP
		2019 / 1B	.833	2	5	0	1	6	0
ᅵᆕᅵ	SIGNED BY	2019 / 3B	1.000	1	2	1	0	3	0
ᅵ우ᅵ	Tyler Wilt (Nationals)	Career / 1B	.833	2	5	0	1	6	0
		Career / 3B	1.000	1	2	1	0	3	0



4	5
RH	IP

BATS RIGHT

THROWS RIGHT

HEIGHT 6'4"

WEIGHT 235

AWARDS AND HONORS

San Diego's No. 29 prospect, per Baseball America

2019..... Pacific Coast League All-Star (mid-season) International League Pitcher of the Week (July 1) International League All-Star (mid-season)

2014..... San Diego's No. 27 prospect, per Baseball America

Texas League All-Star (post-season)

.. Arizona Fall League All-Prospect Team

Arizona Fall League Rising Star 2012..... California League All-Star (post-season) 2012..... California League All-Star (mid-season)

2012..... MiLB Organization All-Star

2013

2012.

2012..

QUAC	KENBI	USH CAI	REER	RECORD
------	-------	---------	------	--------

QUAG	INCINDUOII UNIN	LLIN I	LUU	שאוי																	
YEAR	CLUB	W	L	ERA	G	GS	CG	SHO	SV	IP	Н	R	ER	HR	HB	BB	SO	SO/9	WP	BK	BAA
2011	Eugene	1	0	0.44	17	0	0	0	9	20.2	13	1	1	0	0	6	33	14.4	1	0	.188
	Fort Wayne	1	1	0.84	18	0	0	0	9	21.1	12	2	2	0	0	6	38	16.0	0	0	.158
2012	Lake Elsinore	3	2	0.94	52	0	0	0	27	57.2	42	9	6	1	0	22	70	10.9	3	0	.205
2013	San Antonio	2	0	0.29	29	0	0	0	13	31.0	16	4	1	1	3	10	46	13.4	0	1	.151
	Tucson	8	2	2.91	28	0	0	0	4	34.0	33	14	11	0	2	19	38	10.1	0	0	.256
2014	El Paso	0	0	1.26	13	0	0	0	6	14.1	9	2	2	0	0	4	12	7.5	0	0	.180
	San Diego	3	3	2.48	56	0	0	0	6	54.1	42	15	15	2	2	18	56	9.3	1	1	.212
2015	El Paso	1	0	0.77	9	0	0	0	2	11.2	6	1	1	0	0	2	14	10.8	0	0	.171
	San Diego	3	2	4.01	57	0	0	0	0	58.1	52	28	26	6	1	20	58	8.9	0	1	.240
2016	San Diego	7	7	3.92	60	0	0	0	2	59.2	55	27	26	8	0	22	42	6.3	2	0	.242
	El Paso	1	0	2.08	9	0	0	0	2	13.0	12	3	3	0	0	2	16	11.1	1	0	.240
2017	El Paso	4	1	3.90	22	0	0	0	4	27.2	28	15	12	4	1	9	24	7.8	1	0	.277
	San Diego	0	2	7.86	20	0	0	0	0	26.1	32	23	23	5	1	16	23	7.9	3	0	.299
2018	Cincinnati	0	1	11.00	10	0	0	0	0	9.0	13	11	11	3	0	6	7	7.0	0	0	.333
	Louisville	1	2	2.68	47	0	0	0	25	47.0	39	15	14	2	2	11	56	10.7	4	0	.225
2019	Oklahoma City	2	5	5.06	54	0	0	0	11	58.2	59	34	33	9	3	16	85	13.0	2	0	.257
MINO	RS TOTALS	24	13	2.30	298	0	0	0	112	337.0	269	100	86	17	11	107	432	11.5	12	1	.220
MLB T	OTALS	13	15	4.38	203	0	0	0	8	207.2	194	104	101	24	4	82	186	8.1	6	2	.246

Veteran reliever joins the Nationals on a Minor League contract with an invite to 2020 Major League Spring Training...Is a veteran of five Major League seasons.

Was a non-roster invite to Dodgers Spring Training...Spent the entire season with Triple-A Oklahoma city.

2018

Made Cincinnati's Opening Day roster and made 10 appearances with the Reds... Recorded 25 saves while pitching to a 2.68 ERA in 47 games with Triple-A Louisville.

In his final season with the Padres organization, split time between San Diego and Triple-A El Paso.

Appeared in a career-high 60 games and recorded a career-high seven wins with San Diego...Recorded two saves, his first in the Major Leagues since his rookie season of 2014.

Split time between Triple-A El Paso and the San Diego Padres...Went 3-2 with a 4.01 ERA in 57 Major League games...Recorded a career-high 58 strikeouts in 58.1 innings pitched.

Opened the season with Triple-A El Paso...Was promoted to San Diego on April 25 and made his Major League debut that night at Washington...Earned his first Major League win on May 27 at Arizona...Went 3-3 with six saves and a 2.48 ERA in 56 games for the Padres.

2013 =

Recorded a stellar 0.29 ERA in 29 games for Double-A San Antonio before being promoted to Triple-A Tuscon halfway through the season...Went 10-2 with17 saves and a 1.66 ERA between the two stops.

2012

Spent the entire season with Single-A Lake Elsinore, going 3-2 with 27 saves and a 0.94 ERA in 52 games.


2011 =

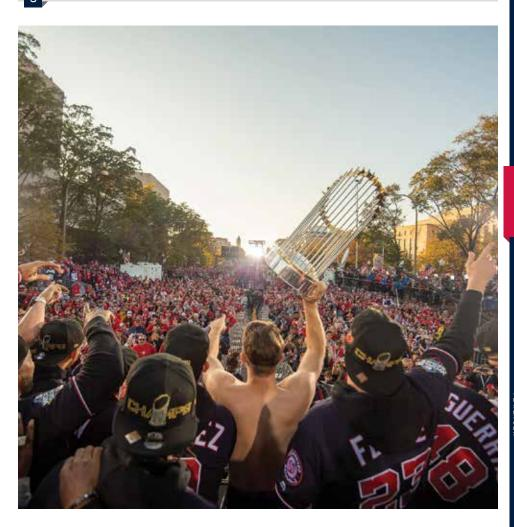
Recorded 18 saves in 35 games during his first professional season between Rookie-level Eugene and Single-A Fort Wayne.


PFRSONAL:

Kevin Robert Quackenbush...Graduated from Jesuit High School in Tampa, Fla...Attended the University of South Florida.

	CAREER TRANSACTIONS
ᇙ	2011 Selected by SDP in eighth round of the 2011 First-Year Player Draft.
ΙÄΙ	2017 Signed with CIN as a free agent, Oct. 30.
Z	2018 Signed with LAD as a free agent, Nov. 11.
ACKENBUSH	2020 Signed with Washington as a free agent, Jan. 27.
IĕI	







RAINEY

(in tanner.rainey

BORN / 2020 OPENING DAY AGE

12/25/92 Folsom, LA / 27

MLB SERVICE 0.158

ACQUIRED

Acquired from Cincinnati in exchange for RHP Tanner Roark, Dec. 12, 2018

RHP

BATS RIGHT

THROWS RIGHT

HEIGHT 6'2"

WEIGHT 235

RAINEY CAREER RECORD

YEAR	CLUB	W	L	ERA	G	GS	CG	SHO	SV	IP	Н	R	ER	HR	НВ	BB	SO	SO/9	WP	BK	BAA
2015	Billings	2	2	4.27	15	15	0	0	0	59.0	58	37	28	2	5	28	57	8.7	11	0	.258
2016	Dayton	5	10	5.57	29	20	0	0	1	103.1	109	70	64	9	8	66	113	9.8	25	1	.273
2017	Daytona	2	2	3.80	39	0	0	0	9	45.0	21	19	19	4	5	22	77	15.4	10	1	.136
	Pensacola	1	1	1.59	14	0	0	0	4	17.0	8	4	3	2	2	11	27	14.3	2	0	.145
2018	Louisville	7	2	2.65	44	0	0	0	3	51.0	25	18	15	2	1	35	65	11.5	3	0	.148
	Cincinnati	0	0	24.43	8	0	0	0	0	7.0	13	19	19	4	0	12	7	9.0	0	0	.406
2019	Fresno	2	2	4.00	16	0	0	0	2	18.0	16	8	8	1	1	12	32	16.0	3	0	.232
	Washington	2	3	3.91	52	0	0	0	0	48.1	32	22	21	6	4	38	74	13.8	7	0	.188
MINOR	RS TOTALS	19	19	4.20	157	35	0	0	19	293.1	237	156	137	20	22	174	371	11.4	54	2	.221
MLB T	OTALS	2	3	6.51	60	0	0	0	0	55.1	45	41	40	10	4	50	81	13.2	7	0	.223

2019 POSTSEASON

RD.	CLUB, OPP.	W	L	ERA	G	GS	CG	SHO	SV	IP	Н	R	ER	HR	НВ	BB	SO	SO/9	WP	BK	BAA
NLWC	WSH vs. MIL	0	0	_	0	0	0	0	0	0.0	0	0	0	0	0	0	0	0	0	0	_
NLDS	WSH vs. LAD	0	0	9.00	3	0	0	0	0	2.0	2	2	2	0	0	1	1	4.5	1	0	.250
NLCS	WSH vs. STL	0	0	0.00	2	0	0	0	0	2.0	0	0	0	0	0	0	3	13.5	0	0	.000
WS	WSH vs. HOU	0	0	10.13	4	0	0	0	0	2.2	1	3	3	1	0	4	2	6.8	0	0	.111
TOTAL	S	0	0	6.75	9	0	0	0	0	6.2	3	5	5	1	0	5	6	8.1	1	0	.130

CAREER =

Hard-throwing right-handed reliever was acquired by the Nationals during the 2018 Winter Meetings...His fastball/slider repertoire has yielded 13.2 strikeouts per 9.0 innings across two Major League seasons...From 2015-19 he ranked 15th among Minor League pitchers with 11.4 strikeouts per 9.0 innings (min. 275.0 IP).

2019

Began the season with Triple-AFresno before being recalled to Washington on May 18 for the remainder of the season...Made his Nationals debut on May 20 vs. New York Mets... Earned his first MLB win on June 1 at Cincinnati...Despite not joining the club until

AWARDS AND HONORS

2019..... World Series Champion (WSH)

2018..... International League All-Star (mid-season)

2018...... Cincinnati's No. 20 prospect, per Baseball America 2017...... Florida State League All-Star (mid-season)

2017..... Cincinnati's No. 25 prospect per Baseball America

2016..... Midwest League All-Star (mid-season)

2016..... Cincinnati's No. 17 prospect per Baseball America

May, his 74 strikeouts ranked second among Nationals relievers...Held opposing batters to a .188 average (32-for-170) and opposing right-handed batters to a .139 average (14-for-101)...Surrendered just four extra-base hits to right-handed batters (2B, 3B, 2 HR)...Became a reliable member of Washington's bullpen from Aug. 31 through the end of the season...Tossed scoreless relief in 12 of those 14 outings, including scoreless relief in his final eight outings of the season (7.1 IP, 2 BB, 13 SO, .125 opp. AVG)...In the Postseason, opposing batters hit .130 (3-for-23) with six strikeouts, five



Went 7-2 with three saves and a 2.65 ERA in 44 games out of the bullpen for Triple-A Louisville...He struck out 65 batters, issued 35 walks and posted a .148 opponent batting average en route to being named an International League All-Star...Surrendered just seven extra-base hits (5 doubles, 2 home runs) across 51.0 Minor League innings...Among International League pitchers with at least 50.0 innings pitched, ranked 10th with 11.5 strikeouts per 9.0 innings...Was particularly tough against right-handed batters, posting a .138/.266/.165 opponent slash line...He struck out 48 batters, walked 18 and allowed just three extra-base hits (3 doubles) along the way...Had his contract selected on April 10 and made his Major League debut that day against the Philadelphia Phillies...He went on to make eight relief appearances across four stints with the Reds.

Converted to reliever full-time...Combined to finish 3-3 with a 3.19 ERA while converting 13 saves between Single-A Daytona and Double-A Pensacola... His 13 saves were second-most by any Reds Minor League pitcher.

Went 5-10 with one save and a 5.57 ERA in 29 games (20 starts) for Single-A Dayton.

Appeared in 15 games during his first professional season.

Tanner Scott Rainey...Graduated from St. Paul High School in Covington, La. and attended the University of West Alabama...Began his college career at Southeastern Louisiana University.

OTUS AND THE NATIONALS

201 2018

REER TRANSACTIONS	CAREER FIELDING								
15 Selected by CIN in the second round of the First-Year Player draft.	YEAR / POS.	PCT.	G	P0	Α	Ε	TC	DP	
18 Acquired by Washington in exchange for RHP Tanner Roark, Dec. 12.	2019 / P	1.000	52	1	7	0	8	0	
	CAREER / P	1.000	60	1	8	0	9	0	
ENED BY									

Since baseball returned to the Nation's Capital in 2005, the Commander in Chief has taken in eight Nationals games, including four at Nationals Park. The Nationals went 3-2 with President Bush on site, winless in two games with President Obama attending and lost Game 5 of the 2019 World Series with President Trump looking on.

Thu., April 14, 2005 vs. Arizona Diamondbacks (43,861 attendance)

Arizona WASHINGTON

NOTE: President Bush threw out the ceremonial first pitch as MLB returned to nation's capital for first time since 1971

Fri., June 24, 2005 vs. Toronto Blue Jays (36,689 attendance)

WASHINGTON

NOTE: President Bush attended with Secretary of State Condoleezza Rice.

Sat., July 8, 2006 vs. San Diego Padres (27,060 attendance)

Final Score: San Diego WASHINGTON

NOTE: President Bush attended with Mrs. Bush and Secretary of State Condoleezza Rice. The contest marked Mrs. Bush's first visit to RFK Stadium for a Nationals game.

Thu., July 5, 2007 vs. Chicago Cubs (22,594 attendance,

Chicago (NL) WASHINGTON

NOTE: President Bush kick started his July 6 birthday with a final trip to RFK Stadium.

11

Sun., March 30, 2008 vs. Atlanta Braves (39,389 attendance)

Final Score: Atlanta

WASHINGTON NOTE: President Bush opened Nationals Park with the first pitch in front of a national-television audience as part of ESPN's Sunday Night Baseball. Ryan Zimmerman hit a game-ending solo home run in the ninth inning to give Washington its initial Nationals Park win

Mon., April 5, 2010 vs. Philadelphia Phillies (41,290 attendance)

Final Score Philadelphia WASHINGTON

NOTE: President Obama made his first appearance at Nationals Park and threw out the ceremonial first pitch while wearing a Nationals jacket and a White Sox cap. The Nationals jumped out to 1-0 lead in the first inning, but a five-run fourth inning sparked the Phillies to the win in Roy Halladay's NL debut.

Fri., June 18, 2010 vs. Chicago White Sox (40,325 attendance)


Final Score: Chicago (AL) 2 (11 inn.) WASHINGTON

NOTE: President Obama returned to Nationals Park to see Stephen Strasburg pitch against his favorite AL team. Strasburg did not disappoint, walking none and fanning 10 in 7.0 innings of four-hit, one-run ball. Alex Rios' infield single in the 11th snapped a 1-1 deadlock.

Sun., Oct. 27, 2019 vs. Houston Astros (43,910 attendance)

Final Score Houston

WASHINGTON NOTE: President Trump took in Game 5 of the 2019 World Series in which Max Scherzer was scratched that afternoon with neck stiffness. Joe Ross filled in admirably (5.0 IP, 5 H, 4 ER) but Houston's Gerrit Cole stymied the Nationals with 7.0 innings of one-run ball.



RAUDY READ

@RealRaudyRead

BORN / 2020 OPENING DAY AGE 10/29/93 San José de Ocoa, DOM / 26

> MLB SERVICE 0.063

> > ACQUIRED

AWARDS AND HONORS

Washington's No. 13 prospect, per Baseball America

Washington's No. 9 prospect, per Baseball America

Washington's No. 22 prospect, per Baseball America

2016...... Washington's No. 23 prospect, per Baseball America 2015..... Washington's No. 22 prospect, per Baseball America

2019..... World Series Champion (WSH)

2017..... Eastern League All-Star (mid-season)

MiLB.com Organization All-Star

2019.

2017

Signed as a non-drafted free agent, Jan. 24, 2011

BATS

RIGHT

THROWS RIGHT

HEIGHT 6'0"

WEIGHT 220

DEAD CADEED DECODE

KEAL	UAREER REGU	עא																				
YEAR	CLUB	AVG	G	AB	R	Н	TB	2B	3B	HR	RBI	SH	SF	HP	BB	SO	SB	CS	OBP	SLG	OPS	Ε
2011	DSL Nationals	.157	42	140	13	22	41	5	1	4	22	0	2	4	4	20	1	1	.200	.293	.493	8
2012	DSL Nationals	.251	62	227	33	57	100	16	0	9	47	0	3	8	18	33	3	3	.324	.441	.765	1
2013	GCL Nationals	.252	40	147	9	37	48	5	0	2	17	1	2	2	6	17	2	6	.287	.327	.614	1
2014	Auburn	.281	57	210	27	59	97	20	0	6	35	0	2	3	14	37	0	3	.332	.462	.794	7
2015	Hagerstown	.244	82	295	38	72	109	20	1	5	36	1	3	3	25	50	4	3	.307	.369	.676	3
	Potomac	.389	5	18	1	7	9	2	0	0	5	0	0	0	2	3	0	0	.450	.500	.950	1
2016	Potomac	.262	101	386	54	101	160	30	1	9	51	0	3	6	31	53	6	3	.324	.415	.739	7
2017	Harrisburg	.265	108	411	44	109	187	25	1	17	61	0	2	2	27	79	2	0	.312	.455	.767	10
	Washington	.273	8	11	1	3	3	0	0	0	0	0	0	0	0	3	0	0	.273	.273	.546	0
2018	Harrisburg	.286	40	147	14	42	64	9	2	3	24	0	2	1	11	30	0	0	.335	.435	.770	4
	Syracuse	.260	13	50	2	13	15	2	0	0	2	0	1	0	1	8	0	0	.269	.300	.569	1
2019	Fresno	.275	82	306	52	84	167	17	3	20	60	0	2	3	17	58	1	1	.317	.546	.863	4
	Washington	.091	6	11	0	1	1	0	0	0	0	0	0	0	0	5	0	0	.091	.091	.182	0
MINO	RS TOTALS	.258	632	2337	287	603	997	151	9	75	360	2	22	32	156	388	19	20	.311	.427	.737	47
MLB T	OTALS	.182	14	22	1	4	4	0	0	0	0	0	0	0	0	8	0	0	.182	.182	.364	0

@ raudyread

A veteran of nine professional seasons...Has clubbed 75 career Minor League home runs.

His 20 home runs at Triple-A ranked third among Nationals Minor Leaguers, while his 60 RBI were good for eighth in the organization...Enjoyed two stints with Washington.

Hit .279 with 11 doubles, two triples, three homers and 26 RBI in 53 games

Earned the first Major League call-up of his career on Sept. 1...His .455 SLG ranked third among Eastern League catchers.

Played in a career-high 101 games, setting career marks in nearly every offensive category...Ranked second on the club with 30 doubles.

Hit .252 with 22 doubles, one triple, five home runs, 41 RBI, 27 walks and 39 runs scored in 87 games.

Led the Doubledays in doubles (20), home runs (6), RBI (35), batting average (.281) slugging percentage (.462) and OPS (.794).

In his first domestic season, hit .252 with five doubles, two homers and 17 RBI in 40 games for the GCL Nationals.

His nine home runs were third-most in the Dominican Summer League and his 47 RBI were good for fourth.

In his first professional season, appeared in 42 games for the DSL Nationals.

PERSONAL =

Raudy Miguel Read.



CAREER TRANSACTIONS . Signed as a non-drafted free agent, Jan. 24

Moises de la Mota (Nationals)



JAKSON REETZ

@ jaksonreetz

❤ @jakson_1

BORN / 2020 OPENING DAY AGE

1/3/96 Hickman, NE / 24

MLB SERVICE 0.000

ACQUIRED

AWARDS AND HONORS

2019..... Washington's "Bob Boone" Award Winner

Carolina League All-Star (mid-season)

2018..... Washington's No. 24 prospect, per Baseball America

MiLB Organization All-Star

2014..... Baseball America Rookie All-Star

2019..

Washington's No. 28 prospect, per Baseball America

Washington's No. 27 prospect, per Baseball America

2016...... Washington's No. 14 prospect, per Baseball America 2015...... Washington's No. 14 prospect, per Baseball America

Selected in the third round of the 2014 First-Year Player Draft

BATS RIGHT

THROWS RIGHT

HEIGHT 6'0"

WEIGHT 205

REETZ CAREER RECORD

YEAR	CLUB	AVG	G	AB	R	Н	TB	2B	3B	HR	RBI	SH	SF	HP	BB	SO	SB	CS	OBP	SLG	OPS	E
2014	GCL Nationals	.274	43	117	20	32	43	6	1	1	15	1	3	8	26	30	6	3	.429	.368	.797	6
2015	Auburn	.212	36	113	18	24	28	4	0	0	5	0	0	6	13	37	3	0	.326	.248	.574	5
2016	Hagerstown	.230	88	283	41	65	101	24	0	4	38	1	5	15	38	79	4	1	.346	.357	.703	6
2017	Hagerstown	.238	37	122	16	29	42	7	0	2	11	1	0	5	15	41	1	2	.345	.344	.689	1
	Potomac	.236	26	89	8	21	33	6	0	2	11	1	0	3	9	32	2	1	.327	.371	.698	3
2018	Potomac	.224	69	232	25	52	75	8	0	5	27	1	1	7	35	46	1	4	.342	.323	.665	8
2019	Potomac	.253	96	324	54	82	143	18	2	13	55	1	1	15	46	95	3	1	.370	.441	.812	8
MINO	RS TOTALS	.238	395	1280	182	305	465	73	3	27	162	6	10	59	182	360	20	12	.357	.363	.720	37
									3			6	10				20	12				- <u>8</u> - 37

CAREER =

Washington's third-round pick in the 2014 First-Year Player Draft...Will take part in his first Major League Spring Training in 2020.

2019

Named a mid-season Carolina League All-Star...Recipient of the seventh-annual Bob Boone Award, given to the Nationals Minor League player who best demonstrates the professionalism, leadership, loyalty, passion, selflessness, durability, determination and work ethic required to play the game the "Washington Nationals Way."...Posted career bests in RBI (55), hits (82), runs scored (54) and walks (46).

201

Spent the entire season with Single-A Potomac...Clubbed a career-high five home runs.

2017

Began the season with Single-A Hagerstown before being promoted to Single-A Potomac on July 12...Hit .237 with 13 doubles, four homers, 22 RBI, 24 walks and 24 runs scored in 63 games between the two stops.

2016

Spent the entire season with Single-A Hagerstown...Ranked fourth on the club with 24 doubles despite playing in just 88 games.

2015

Spent the season with short-season Single-A Auburn.

2014

Posted a .429 on-base percentage in 43 games with the GCL Nationals...Fell just short of qualifying to be among the league leaders...Would have ranked second in the GCL.

PERSONAL :

Jakson Dale Reetz...Graduated from Norris High School in Firth, Neb...Was named the 2013-14 Gatorade Nebraska Baseball Player of the Year after hitting .487 with eight home runs, 37 RBI and 37 runs scored in 2014...Was rated by Baseball America as the top draft prospect (No. 1 in Nebraska) in the 2014 draft class...Signed a National Letter of Intent to play at the University of Nebraska...When he inked with the Cornhuskers, he was rated by one publication as the No. 28 overall recruit in the country, and was named a 2013 Perfect Game First-team Underclass All-American.

ш	2	
ш		
ш	ш	
ш		
	~	

CAREER TRANSACTIONS

...... Selected by Washington in the third round of the First-Year Player Draft.

SIGNED BY

Ed Gustafson (Nationals)



0F

1.052

BATS RIGHT

THROWS RIGHT

HEIGHT 6'0"

WEIGHT 205

DND	I E C	CAREE	D DE	rnon
NUD	LLJ	UMNLL	$\mathbf{n} \mathbf{n}_{\mathbf{L}}$	UUND

YEAR	CLUB	AVG	G	AB	R	Н	TB	2B	3B	HR	RBI	SH	SF	HP	BB	SO	SB	CS	OBP	SLG	OPS	E
2013								DI	D NOT I	PLAY / S	Signed L	ate										
2014	DSL Nationals	.313	47	182	46	57	88	14	4	3	25	2	0	13	16	26	22	9	.408	.484	.892	5
2015	GCL Nationals	.370	23	73	19	27	41	6	1	2	11	3	1	7	10	12	12	1	.484	.562	1.046	3
	Auburn	.343	38	140	29	48	67	5	4	2	16	2	3	14	8	21	12	4	.424	.479	.903	0
2016	Hagerstown	.305	64	233	48	71	107	9	6	5	30	11	1	22	18	38	19	8	.405	.459	.864	3
	GCL Nationals	.150	5	20	3	3	6	0	0	1	1	0	0	1	0	7	0	1	.190	.300	.490	0
	Potomac	.262	41	168	24	44	65	8	2	3	11	3	2	11	14	32	18	5	.354	.387	.741	1
2017	Potomac	.289	77	291	49	84	144	25	7	7	33	4	1	17	25	62	16	7	.377	.495	.872	1
	Harrisburg	.324	37	139	24	45	68	12	1	3	14	3	0	4	12	22	11	3	.394	.489	.883	3
	Washington	.250	13	24	2	6	11	1	2	0	4	1	0	2	0	6	0	- 1	.308	.458	.766	0
2018	Syracuse	.278	40	158	25	44	61	9	1	2	10	1	2	2	18	26	14	6	.356	.386	.742	0
	GCL Nationals	.333	8	18	7	6	7	1	0	0	1	0	0	2	7	4	4	1	.556	.389	.945	0
	Auburn	.188	4	16	0	3	3	0	0	0	3	0	0	0	1	2	1	0	.235	.188	.423	0
	Washington	.288	21	59	8	17	31	3	1	3	10	0	1	2	4	12	3	2	.348	.525	.873	0
2019	Washington	.255	155	546	86	139	229	33	3	17	65	6	5	25	35	140	28	9	.326	.419	.745	6
MINO	RS TOTALS	.300	384	1438	274	432	657	89	26	28	155	29	10	93	129	252	129	45	.392	.457	.849	16
MLB T	OTALS	.258	189	629	96	162	271	37	6	20	79	7	6	29	39	158	31	12	.327	.431	.758	6

2017 POSTSEASON

RD. CLUB, OPP.	AVG	G	AB	R	Н	TB	2B	3B	HR	RBI	SH	SF	HP	BB	SO	SB	CS	OBP	SLG	OPS	E
NLDS WSH vs. CHI	.000	2	1	1	0	0	0	0	0	0	0	0	0	0	1	0	0	.000	.000	.000	0
TOTALS	.000	2	1	1	0	0	0	0	0	0	0	0	0	0	1	0	0	.000	.000	.000	0

2019 POSTSEASON

RD.	CLUB, OPP	AVG	G	AB	R	Н	TB	2B	3B	HR	RBI	SH	SF	HP	BB	SO	SB	CS	OBP	SLG	OPS	E
NLWC	WSH vs. MIL	.333	1	3	0	1	1	0	0	0	0	0	0	0	0	2	0	0	.333	.333	.667	0
NLDS	WSH vs. LAD	.200	2	5	1	1	2	1	0	0	0	1	0	1	0	1	0	0	.333	.400	.733	0
NLCS	WSH vs. STL	.375	2	8	3	3	6	0	0	1	2	0	0	0	0	2	0	0	.375	.750	1.125	0
WS	WSH vs. HOU	.160	7	25	4	4	6	0	1	0	1	0	0	0	2	10	1	0	.222	.240	.462	0
TOTAL	S	220	12	41	8	9	15	1	1	1	3	1	0	1	2	15	1	0	273	366	639	0

CAREER

Washington's top prospect for three straight seasons, Robles graduated from prospect to arguably the top defensive center fielder in Major League Baseball...Was a finalist for the 2019 Rawlings Gold Glove in the outfield after leading Major League center fielders with 12 outfield assists and according to StatCast, leading all of Major League Baseball at 21 Outs Above Average... Has also gained notoriety for his ability to hit for average, and the excitement he brings to the field... Has appeared mainly in center field during his professional career.

In his first full Major League season, Robles finished sixth in National League Rookie of the Year voting...Was one of just three players in Major League Baseball (only rookie) to record at least 33 doubles, 17 home runs and 28 stolen bases this season, joining teammate Trea Turner and Jonathan Villar...He ranked among National League rookies in stolen bases (1st, 28), doubles (2nd, 33), runs (T2nd, 86), extra-base hits (4th, 53), RBI (4th, 65), walks (4th, 35) and homers (8th, 17)...He was fifth in National League with 28 stolen bases, second in Major League Baseball with 25 hit by pitch, the most in a season in Washington history (2005-pres.) and tied for second in MLB with nine bunt hits...Finished the season strong, hitting .280/.352/.409 with 15 doubles, three

AWARDS AND HONORS

2019..... . Rawlings Gold Glove Finalist (NL Outfield)

World Series Champion (WSH)

2019.. Washington's No. 1 prospect, per Baseball America

2018. . Washington's No. 1 prospect, per Baseball America

MiLB.com Organization All-Star

Arizona Fall League Rising Stars Game MVP 2017

2017 Baseball America Single-A All-Star Carolina League All-Star (post-season)

SiriusXM All-Star Futures Game at MIA 2017

2017

Carolina League All-Star (mid-season) Washington's No. 1 prospect, per Baseball America

2016 South Atlantic League All-Star (mid-season)

2016 MiLB.com Organization All-Star

2015..... MiLB.com Organization All-Star

. Baseball America short-season Single-A All-Star 2015...

... Washington's No. 3 prospect, per Baseball America

2015..... New York-Penn League Player of the Week (June 27)

homers, 19 RBI, 11 stolen bases and 28 runs scored in 51 games from Aug.1 through the end of the season...Hit a game-tying, two-out, two-strike solo home run on April 9 at Philadelphia (Ramos)...Clubbed go-ahead solo homer, May 4 at Philadelphia (Morgan)...Hit his first career Postseason home run in Game 3 of the NLCS, a solo shot off John Brebbia.

Began the season with Triple-A Syracuse...Suffered a hyperextended left elbow on April 10 and did not return to action until July 7...Was recalled by the Nationals on Sept. 4...Appeared in a career-high 21 Major League games...Clubbed his first Major League home run on Sept. 17 at Miami (Richards)... Went 16-for-51 (.314) with three doubles, one triple, three home runs, 10 RBI, two walks, three stolen bases and seven runs scored in 12 Major League starts...Finished the season strong, going 16-for-48 (.333) with seven extra-base hits (3 2B, 3B, 3 HR), 10 RBI and seven runs scored in his last 15 games of the season...In 12 games batting from the leadoff spot, hit .356/.400/.667...Recorderd a career-high four hits on Sept. 26 vs. Miami, going 4-for-5 with a double, home run and a career-high five RBI...Played for Aguilas Cibaeñas of the Dominican Winter League following the season...Hit .265 (26-for-98) with two doubles, one homer, six RBI, 11 walks and 15 runs scored in 25 games.

2017

Hit .300 with 37 doubles, eight triples, 10 homers, 47 RBI, 27 stolen bases and 73 runs scored in 114 games...Ranked among Washington Minor Leaguers in average (4th, .300) and stolen bases (2nd, 27)...Was tied for 11th in MiLB with 37 doubles...Had his contract selected on Sept. 7...Made his MLB debut that night vs. PHI...Tallied first MLB hit on Sept. 10 vs. PHI...Went 5-for-18 (.278) with a double, two triples, four RBI in five Major League starts...Hit .244 (10-for-41) with three homers in 13 games for Mesa of the Arizona Fall League.

2016

Hit .280 with 17 doubles, eight triples, nine home runs, 42 RBI, 32 walks, 37 stolen bases and 75 runs scored in 100 games...His 37 stolen bases ranked third among Nationals farmhands...Following the season, was cited by Baseball America as the No. 3 prospect in the Carolina League.

2015

Led Washington's Minor League system in hitting (.352) while ranking fifth in stolen bases (24)...Posted a .445 OBP and a .507 SLG.

2014

Ranked 10th in the Dominican Summer League with a .484 slugging percentage.

PERSONAL :


Victor Enrique Robles

CAREER TRANSACTIONS

	2013 Signed a	s a non-draft	ed free a	agent, Ju	ly 2.				
	SIGNED BY								
	Carlos Ulloa (Nation	als)							
KOBLES	CAREER FIELDING								
8	YEAR / POS.	РСТ.	G	P0	Α	Ε	TC	DP	
5	2019 / CF	.982	141	317	12	6	335	2	
2	2019 / RF	1.000	15	31	0	0	31	0	
	CAREER / CF	.984	158	347	12	6	366	2	
	CAREER / RF	1.000	23	42	1	0	43	1	
	CAREER / LF	1.000	4	6	0	0	6	0	

CAREER BESTS	
SINGLE-GAME HITS	4, 9/26/18 vs. MIA
SINGLE-GAME RBI	5, 9/26/18 vs. MIA
HITTING STREAK	9 games, 7/6/19 - 7/19/19
MULTI-HR GAMES	None
CAREER GRAND SLAMS	None
CAREER PINCH HOMERS	None
CAREER WALK-OFF HOMERS	None





ROSS

y @JoeRoss21

3 @30CN03321

BORN / 2020 OPENING DAY AGE 5/21/93 Berkeley, CA / 26

MLB SERVICE

4.018

ACQUIRED

Acquired with a player to be named later (INF Trea Turner) from San Diego in exchange for OF Steven Souza Jr. and LHP Travis Ott, both of whom went to Tampa Bay. San Diego acquired OF Wil Myers, C Ryan Hanigan, LHP Jose Castillo and RHP Gerado Reyes from Tampa Bay. Tampa Bay acquired C Rene Rivera, IB Jake Bauers, and RHP Burch Smith from San Diego, Dec. 18, 2014

RHP

BATS

RIGHT THROWS

RIGHT

HEIGHT 6'4"

WEIGHT 220

		CORD

11000	OARLER REGO																				
YEAR	CLUB	W	L	ERA	G	GS	CG	SHO	SV	IP	Н	R	ER	HR	HB	BB	SO	SO/9	WP	BK	BAA
2011	AZL Padres	0	0	0.00	1	0	0	0	0	1.0	2	0	0	0	1	0	0	0.0	0	0	.400
2012	Fort Wayne	0	2	6.26	6	6	0	0	0	27.1	33	21	19	2	0	11	27	8.9	0	0	.297
	AZL Padres	0	0	13.50	1	1	0	0	0	0.2	2	1	1	0	0	2	1	13.5	0	0	.500
	Eugene	0	2	2.03	8	8	0	0	0	26.2	16	6	6	1	1	9	28	9.5	3	0	.178
2013	Fort Wayne	5	8	3.75	23	23	0	0	0	122.1	124	55	51	7	5	40	79	5.8	4	0	.267
2014	Lake Elsinore	8	6	3.98	19	19	0	0	0	101.2	101	52	45	6	7	28	87	7.7	3	0	.256
	San Antonio	2	0	3.60	4	3	0	0	0	20.0	23	8	8	2	0	1	19	8.6	2	0	.277
2015	Harrisburg	2	2	2.81	9	9	0	0	0	51.1	46	18	16	3	3	12	54	9.5	1	0	.246
	Washington	5	5	3.64	16	13	0	0	0	76.2	64	33	31	7	2	21	69	8.1	1	0	.223
	Syracuse	3	1	2.19	5	5	0	0	0	24.2	15	6	6	2	0	7	15	5.5	2	0	.174
2016	Washington	7	5	3.43	19	19	0	0	0	105.0	108	43	40	9	6	29	93	7.9	2	0	.269
	Hagerstown*	0	0	0.00	1	1	0	0	0	3.0	2	0	0	0	0	0	3	9.0	1	0	.182
	Syracuse*	0	2	4.35	4	4	0	0	0	10.1	14	5	5	1	0	1	9	7.8	0	0	.318
2017	Syracuse	2	2	4.88	5	5	0	0	0	27.2	33	16	15	3	0	8	22	7.2	3	0	.297
	Washington	5	3	5.01	13	13	0	0	0	73.2	88	44	41	16	1	20	68	8.3	2	0	.297
2018	GCL Nationals*	0	0	0.00	2	2	0	0	0	6.0	0	0	0	0	0	3	8	12.0	0	0	.000
	Potomac*	0	0	0.00	1	1	0	0	0	3.2	1	0	0	0	2	1	1	2.5	0	0	.083
	Harrisburg*	0	1	5.40	1	1	0	0	0	5.0	4	3	3	1	1	0	6	10.8	0	0	.211
	Syracuse*	2	0	3.09	2	2	0	0	0	11.2	12	4	4	0	0	4	4	3.1	0	0	.250
	Washington	0	2	5.06	3	3	0	0	0	16.0	17	10	9	3	2	4	7	3.9	0	0	.274
2019	Washington	4	4	5.48	27	9	0	0	0	64.0	74	41	39	7	4	33	57	8.0	2	0	.291
	Fresno	2	3	4.28	8	8	0	0	0	40.0	48	21	19	2	4	8	32	7.2	4	0	.310
MINOR	RS TOTALS	26	29	3.69	100	98	0	0	0	483.0	476	216	198	30	24	135	395	7.4	23	0	.258
MLB T	OTALS	21	19	4.29	78	57	0	0	0	335.1	351	171	160	42	15	107	294	7.9	7	0	.270
* - Re	hab assignment																				

© jross21

CARFER BATTING RECORD

YEAR CLUB	AVG	G	AB	R	Н	TB	2B	3B	HR	RBI	SH	SF	HP	BB	SO	SB	CS	OBP	SLG	OPS	E
2019 Washington	.105	28	19	1	2	2	0	0	0	0	0	0	0	1	10	0	0	.150	.105	.255	1
MLB TOTALS	.168	89	125	6	21	25	4	0	0	2	5	0	1	5	55	0	0	.206	.200	.406	_3

2016 POSTSEASON

RD. CLUB, OPP	W	L	ERA	G	GS	CG	SHO	GF	SV	IP	Н	R	ER	HR	HB	ВВ	SO	WP	BK	BAA
NLDS WSH vs. LAD	0	0	13.50	1	1	0	0	0	0	2.2	3	4	4	1	2	2	3	0	0	.269
TOTALS	0	0	13.50	1	1	0	0	0	0	2.2	3	4	4	1	2	2	3	0	0	.269

2019 POSTSEASON

(BAA
.240
.240
0

CAREER

Tall, athletic right-handed pitcher enters his sixth Major League season and first full season following 2017 Tommy John ligament replacement surgery...Commands the strike zone, having issued 2.87 walks per 9.0 innings in five Major League seasons...Displays composure and mound presence beyond his years...Has posted a 3.91 ERA in 57 career Major League starts...Burst on the Major League scene in 2015 after being acquired as part of a three-team deal, that also yielded infielder Trea Turner in December of 2014.

AWARDS AND HONORS

2019..... World Series Champion (WSH)

2014..... San Diego's No. 4 prospect, per Baseball America

2014..... California League All-Star (mid-season)

2014..... California League Pitcher of the Week (May 5)

2013..... Midwest League All-Star (mid-season)

2013..... Midwest League Pitcher of the Week (April 15)

Enjoyed three stints with the Nationals in 2019...Opened the season in the bullpen, but was moved to the rotation following the All-Star break...Went 4-3 with a 3.83 ERA in 10 games (nine starts) from that point on...In his last eight starts of 2019: 4-1, 2.75 ERA (12 ER/39.1 IP), 32 strikeouts and two home runs...Allowed two earned runs or fewer in seven of the eight starts...Recorded a 17.1 scoreless inning streak from Aug. 2 to Aug. 13...It was the longest scoreless inning streak by a Nationals pitcher in 2019...Ross posted a 1.80 ERA (2 ER/10.0 IP) with 12 strikeouts and four walks in his final two regular season starts of the season...Made two Postseason appearances, both in the World Series...Tossed 2.0 innings of one-hit, scoreless relief in Game 3...Was called on to start Game 5 after Max Scherzer was scratched with neck spasms...Allowed four earned runs on five hits in 5.0 innings of work.

2018 =

Made his return to the mound after rehabbing from Tommy John ligament replacement surgery in July 2017...Began his rehab outings on Aug. 6 and returned to active roster on Sept. 4....Made six rehab starts, going 2-1 with a 2.39 ERA between the Gulf Coast League, Single-A Potomac, Double-A Harrisburg and Triple-A Syracuse...His first Major League start of the 2018 season came on Sept. 13 vs. New York (NL)...He threw 5.0 IP of two-run ball, giving up four hits and walking two...Made his final start of the season on Sept. 28.

2017

Had his third season in Washington cut short after undergoing Tommy John ligament replacement surgery in July...Made his final start of the season on July 9 vs. ATL...In previous four starts, was 2-1 with a 2.36 ERA (7 ER/26.2 IP), 22 strikeouts and eight walks...Struck out a career-high 12 batters on June 8 vs. BAL...Matched a career high with 8.0 innings on May 23 vs. SEA (8.0 IP, 5 H, ER, 6 SO)...Opened the season by receiving 62 runs of support, the most in MLB history through a pitcher's first four starts of the season, per *Elias*...His 10.14 average run support would have been first in MLB, if qualified...Opened the season with Triple-A Syracuse, but was recalled on April 19...Was optioned to Triple-A Syracuse on May 1 before being recalled on May 23.

2016

Began the season in Washington's rotation before being placed on the disabled list on July 3...Missed 66 games due to right shoulder inflammation... Posted a 2.79 ERA (3 ER/9.2 IP) with 14 strikeouts against just three walks in three games after reinstatement on Sept. 18...Posted a 19.2 scoreless innings streak from April 10 to April 30, the longest of any Washington pitcher and 13th-longest in the NL in 2016...Struck out 28 batters against just four walks (7.0 strikeout-to-walk ratio) over his five starts prior to his DL stint...Surrendered a home run to Nick Castellanos on May 10 vs. Detroit, the first home run he had allowed in 160 at bats, a streak that dated to August, 2015...He entered that game as the only qualified (3.09 batters faced/team game) starting pitcher in MLB to not allow a home run to that point in 2016, and, via the *Elias Sports Bureau*, his 160 at-bat streak was the third longest in MLB at that time behind only Cincinnait's RHP Blake Wood (174 at-bats) and Boston's RHP Carson Smith (172 at-bats)...Ross made his first Postseason appearance, starting Game 4 of the NLDS at Los Angeles.



In first season in Washington's system, started at Double-A Harrisburg before having his contract selected on June 6 and made his MLB debut that day vs. CHI (5.0 IP, 6 H, 3 ER, 4 SO)...Solidified with his next two starts, June 13 at MIL (8.0 IP, 7 H, 2 R, 2 ER, BB, 8 SO) and June 19 vs. PIT (7.1 IP, 6 H, R, ER, BB, 11 SO)...With that 11 K effort, Ross became just the third rookie to strike out at least 10 batters in a game in Nationals history, joining RHP Stephen Strasburg (14 - 6/8/10; 10 - 6/18/10) and LHP John Lannan (11- 4/7/08)...Allowed three or fewer earned runs in his first seven career starts, tying LHP Micah Bowie (7 GS, 5/20-6/22/2007) for the second-longest such streak by a starting pitcher to begin a career in Nationals history (2005-present). Made 13 starts before moving to the bullpen for the final three weeks of the season...Ranked among National League rookie starting pitchers (min. 13 GS) in on-base percentage (2nd, .280), WHIP (3rd, 1.11), fewest walks (4th, 21), strikeout-to-walk ratio (5th, 3.29) and strikeouts per nine innings (8th, 8.10)...Set a Nationals record (2005-present) by starting his career facing 51 consecutive batters before issuing his first walk (June 13 at MIL - A. Lind)...Prior to Yasiel Puig's home run on August 11 at LAD, Ross faced 100 right-handed batters before surrendering an extra base hit...Right-handed batters hit just .172 (26-for-151) with one double, one triple, three home runs, 14 RBI, six walks and 42 strikeouts... When promoted, Ross ranked among Eastern League pitchers in ERA (T10th, 2.81) and strikeouts (4th, 54)...His 54 strikeouts led Washington Minor Leaguers while his 2.81 ERA was good for fourth...Was rated by Baseball America as the No. 8 prospect in the Eastern League following the season... He entered the season rated as the No. 96 prospect in all of baseball...Prior to being traded to the Nationals, was rated by Baseball America as the No. 4 prospect in San Diego's chain.

2014

Earned an invite to San Diego's Major League Spring Training...Went a combined 10-6 with a 3.92 ERA in 23 games (22 starts) between Single-A Lake Elsinore and Double-A San Antonio...While with Lake Elsinore, he was named a California League mid-season All-Star and CL Pitcher of the Week on May 5...He was promoted to Double-A in mid-July...Following the season, was rated by Baseball America as the No. 6 prospect in the Single-A California League...Entered the season rated as the No. 10 prospect in San Diego's chain, per Baseball America.

2013

Spent the entire season with Single-A Fort Wayne, making a career-high 23 starts...Was named a Midwest League All-Star (mid-season) and Pitcher of the Week on April 15...Following the season, was rated by Baseball America as the No. 14 prospect in the Midwest League.

2012

In his first full professional season, appeared in 15 games (15 starts) between Single-A Fort Wayne, Single-A Eugene and the AZL Padres...Entered the season rated as the No. 10 prospect in San Diego's chain, per Baseball America.

PFRSONA

ROSS

Joseph Andrew Ross...Attended Bishop O'Dowd High School in Oakland, Calif...Went 5-4 with a 0.92 ERA during his senior season...Committed to play baseball at UCLA before signing with the San Diego Padres following the 2011 First-Year Player Draft...Older brother, Tyson, has appeared in 196 Major League games for Oakland (2010-12), San Diego (2013-16, 2018), Texas (2017), St. Louis (2018) and Detroit (2019).

CAREER TRANSACTIONS

2011 Selected by SDP in first round flox. 25 overall) of First-Year Player Draft.
2014 Acquired by Washington with a player to be named (INF Trea Turner) from SDP in exchange for OF Steven Souza Jr. and LHP Travis Ott, both of whom went to TBR.
SDP acquired OF WII Myers, C Ryan Hanigan, LHP Jose Castillo and RHP Gerade Reyes from TBR. TBR acquired C Rene Kivera, 1B Jake Bauers, and RHP Burch

Smith from SDP, Dec. 18.

SIGNED BY

Noah Jackson (Padres)

AR	EER	FIEL	DING

YEAR / POS.	PCT.	u	PO	А	Ŀ	TC	DP
2019 / P	.938	27	4	11	1	16	0
Career / P	.956	78	18	47	3	68	2

CAREER BESTS

 LONGEST START
 8.0 IP, 2x; Last: 5/23/17 vs. SEA

 WINNING STREAK
 4 games, 5/26/16 - 6/27/16

 MOST SINGLE-GAME K'S
 1,2 (6/8/17 vs. BAL (12)

 CAREER 10-K GAMES (2)
 6/8/17 vs. BAL (12)

 HOME RUNS HIT
 None





INF

BATS RIGHT

THROWS RIGHT

HEIGHT 6'0"

WEIGHT 208

i	SAN	CH	Ł۷	UA.	KEE	K KE	CUKD

SANG	NEZ VAKEEK KE	LUKU																				
YEAR	CLUB	AVG	G	AB	R	Н	TB	2B	3B	HR	RBI	SH	SF	HP	BB	SO	SB	CS	OBP	SLG	OPS	Е
2007	DSL Nationals	.269	42	145	21	39	55	11	1	1	19	4	0	7	12	25	4	3	.354	.379	.733	13
2008	DSL Nationals	.282	58	227	40	64	88	13	1	3	32	4	4	3	19	36	21	3	.340	.388	.728	7
2009	GCL Nationals	.246	24	65	13	16	23	7	0	0	5	4	2	0	3	6	3	0	.271	.354	.625	8
2010	GCL Nationals	.378	29	119	23	45	64	10	0	3	21	3	1	2	2	15	4	2	.395	.538	.933	8
	Hagerstown	.317	25	104	15	33	37	1	0	1	15	1	0	2	0	18	0	2	.330	.356	.686	8
2011	Hagerstown	.262	131	538	75	141	190	30	5	3	51	8	4	10	17	71	25	12	.295	.353	.648	20
2012	Potomac	.269	101	375	46	101	136	20	3	3	32	8	1	5	11	59	25	16	.298	.363	.661	10
2013	Potomac	.241	120	428	43	103	128	14	4	1	42	10	2	6	17	61	8	4	.278	.299	.577	18
2014	Potomac	.271	29	96	6	26	31	3	1	0	9	0	3	2	5	14	4	1	.311	.323	.634	6
	Harrisburg	.223	89	269	34	60	75	6	0	3	29	1	2	3	23	42	7	3	.290	.279	.569	11
2015	Harrisburg	.246	59	179	21	44	60	11	1	1	15	3	1	0	11	22	3	2	.288	.335	.623	6
	Potomac	.343	19	67	10	23	31	5	0	1	6	1	0	0	5	6	5	1	.389	.463	.852	0
	GCL Nationals	.455	4	11	3	5	8	0	0	1	1	0	0	0	0	0	1	1	.455	.727	1.182	0
2016	Harrisburg	.254	97	299	24	76	99	17	3	0	25	4	3	5	14	42	6	1	.296	.331	.627	6
	Syracuse	.216	14	51	4	11	12	1	0	0	3	0	0	0	1	7	1	0	.231	.235	.466	4
2017	Harrisburg	.250	5	16	4	4	7	0	0	1	3	0	0	0	1	3	0	0	.294	.438	.732	1
	Syracuse	.244	72	258	37	63	92	15	1	4	18	2	3	1	19	47	4	1	.295	.357	.652	13
	Washington	.268	34	71	6	19	26	7	0	0	11	2	0	1	1	25	0	2	.288	.366	.654	1
2018	Syracuse	.234	70	269	21	63	94	15	2	4	27	3	4	3	16	42	10	6	.281	.349	.630	9
	Washington	.276	28	58	8	16	20	2	1	0	3	0	0	0	1	8	0	0	.288	.345	.633	0
	GCL Nationals	.467	5	15	7	7	14	2	1	1	4	0	0	0	1	1	2	0	.500	.933	1.433	0
2019	Harrisburg	.316	69	256	43	81	120	19	1	6	36	0	4	3	19	39	11	5	.365	.469	.834	9
	Washington	.226	28	31	3		7	0	0	0	1_	0	0	0	1_	10	0	0_	.250	.226	.476	1
MINOR	RS TOTALS	.265	1063	3792	490	1005	1364	200	24	37	393	56	34	52	196	557	144	63	.308	.360	.667	157
MLB T	OTALS	.263	90	160	17	42	53	9	1	0	15	2	0	1	3	43	0	2	.280	.331	.612	2

Signed as a non-drafted free agent, Jan. 21, 2007

CAREER =

Slick-fielding, versatile infielder has proved to be a valuable member of Washington's roster since making his MLB debut during the 2017 season...Appeared in more than 900 Minor League games across 11 professional seasons before making that Major League debut...Was signed as a 16-year-old by then Assistant General Manager, Mike Rizzo at a tryout camp in Maracaibo, Venezuela.

AWARDS AND HONORS

2019..... World Series Champion (WSH)

2019..... Eastern League Player of the Month (June) 2015..... Carolina League Player of the Week (June 29)

2012..... Washington's No. 28 prospect, per Baseball America

2011...... Washington's No. 17 prospect, per Baseball America

Began the season with Triple-A Fresno before being recalled on April 3 when Trea Turner suffered a broken finger...Was optioned to Double-A Harrisburg on April 7...Enjoyed eight Major League stints with the Nationals in 2019... Went 5-for-17 (.294) with one RBI, one walk and one run scored as a pinch hitter...Was named Eastern League Player of the Month for June (.400, 5 2B, 5 HR, 16 RBI, 4 BB, 5 SB, 18 R).

Was first recalled on April 24 and eventually enjoyed four stints in D.C...Went 14-for-45 (.311) with two doubles, one triple, three RBI, one walk and seven runs scored in 13 Major League starts...Made appearances at second base (13 G) and third base (7 G)...Recorded a season-high three hits going 3-for-4 with two runs scored on Sept. 26 vs. Miami...Hit .246 with 17 doubles, three triples, five homers, 31 RBI, 17 walks, 12 stolen bases and 28 runs scored in 75 games between Triple-A Syracuse and the GCL Nationals...His 31 RBI were his most in a Minor League season since 2014...His five home runs matched a career-high.

Appeared in 77 games between Double-A Harrisburg and Triple-A Syracuse, hitting .245 with 15 doubles, one triple, five homers, 21 RBI, 20 walks and 41 runs scored... Five home runs were a career high... Had his contract selected on June 30 and eventually enjoyed two stints in D.C... Made his MLB debut on June 30 at St. Louis (Def. Replacement)...Made his first start on July 3 vs. New York (NL)...Recorded his first MLB hit and scored the game-winning run, July 7 vs. Atlanta...Hit 12-for-39 (.308) with six doubles and nine RBI in his final 11 MLB starts...Played stellar defense, appearing at second base (10 G), shortstop (8 G), and third base (7 G)...Went 8-for-16 (.500) with three doubles, 10 RBI and one walk with runners in scoring position.

Advanced to Triple-A Syracuse for the first time in his career...Played in 111 games, his most since 2014.

2015

Hit .280 with 16 doubles, one triple, three homers, 22 RBI and 34 runs scored in 82 games for Double-A Harrisburg, Single-A Potomac and the GCL Nationals.

2014 =

Advanced to Double-A Harrisburg for the first time after beginning the season with Single-A Potomac.

2013

Spent the entire season with Single-A Potomac, his second full season in the Carolina League.

2012

Advanced to Single-A Potomac for the first time in his career...Spent the entire season with the P-Nats.

2011

Played in a career-high 131, setting career marks in nearly every offensive category...Many of those marks still stand entering 2018.

2010

Began the season with the GCL Nationals before joining Single-A Hagerstown...Hit .350 with 11 doubles, four homers, 36 RBI and 38 runs scored in 54 games between the two stops.

2009

Played 24 games in his first domestic season with the GCL Nationals.

2008 =

Played his second professional season with the Dominican Summer League Nationals.

2007

Debuted for the Dominican Summer League Nationals.

PERSONAL

Adrián Arturo Sanchez...Resides in Lake Worth, Fla., with his wife Dariela and two children.

	CAREER TRANSACT	IONS as a non-drafte	ed free a	gent. Ja	n. 21.				
	SIGNED BY Mike Rizzo (Nationa	ls)							
	CAREER FIELDING								
	YEAR / POS.	PCT.	G	P0	Α	Ε	TC	DP	
	2019 / 3B	.857	6	1	5	1	7	1	
Ξ.	2019 / 2B	1.000	4	0	1	0	1	0	
우	2019 / SS	1.000	2	0	1	0	1	0	
SANCHEZ	2019 / LF	_	1	0	0	0	0	0	
S	2019 / 1B	1.000	1	8	0	0	8	0	
	CAREER / 2B	1.000	27	27	28	0	55	4	
	CAREER / 3B	.962	20	4	21	1	26	5	
	CAREER / SS	.967	10	10	19	1	30	4	
	CAREER / 1B	1.000	1	8	0	0	8	0	
	CARFER / LF	_	1	0	0	0	0	0	

CAREER BESTS	
SINGLE-GAME HITS	3, 3x, last 9/26/18 vs. MI/
SINGLE-GAME RBI	3, 8/26/17 vs. NYM
HITTING STREAK	5 games, 8/2/17 - 8/10/1
MULTI-HR GAMES	None
	At .





@AnibalSanchez19

MLB SERVICE

13.083

ACQUIRED

Signed as a free agent, Dec. 27, 2018

RHP

BATS RIGHT

THROWS RIGHT

HEIGHT 6'0"

WEIGHT 205

SÍ	Nr.	HF7	CARI	FFR	RFCC	IRN

YEAR	CLUB	W	L	ERA	G	GS	CG	SHO	SV	IP	Н	R	ER	HR	НВ	ВВ	SO	SO/9	WP	BK	BAA
2001	VSL Red Sox	4	3	3.19	24	1	0	0	3	53.2	40	23	19	0	0	23	64	10.7	0	1	_
2002	VSL Red Sox	5	3	3.50	11	11	1	0	0	61.2	50	31	24	3	5	11	73	10.7	3	0	.222
2003									D	ID NOT PI	ГСН / Inj	ured									
2004	Lowell	3	4	1.77	15	15	0	0	0	76.1	43	24	15	3	6	29	101	11.9	2	1	.160
2005	Wilmington	6	1	2.40	14	14	0	0	0	78.2	53	25	21	7	3	24	95	10.9	5	0	.187
	Portland	3	5	3.45	11	11	0	0	0	57.1	53	28	22	5	5	16	63	9.9	4	1	.244
2006	Carolina	3	6	3.15	15	15	2	1	0	85.2	82	41	30	7	2	27	92	9.7	4	0	.246
	Florida	10	3	2.83	18	17	2	1	0	114.1	90	39	36	9	4	46	72	5.7	4	1	.217
2007	Florida	2	1	4.80	6	6	0	0	0	30	43	17	16	3	2	19	14	4.2	3	0	.341
2008	GCL Marlins*	1	0	3.60	1	1	0	0	0	5.0	4	2	2	0	0	1	4	7.2	0	0	.250
	Jupiter*	0	0	1.80	2	2	0	0	0	10.0	7	2	2	0	0	4	9	8.1	0	0	.194
	Carolina*	1	0	3.46	2	2	1	0	0	13.0	12	5	5	0	0	5	12	8.3	1	0	.267
	Florida	2	5	5.57	10	10	0	0	0	51.2	54	35	32	7	6	27	50	8.7	1	0	.267
2009	Florida	4	8	3.87	16	16	0	0	0	86	84	39	37	10	1	46	71	7.4	0	1	.253
	Jupiter*	1	0	0.68	3	3	0	0	0	13.1	7	2	1	0	0	3	12	8.1	1	0	.156
	GCL Marlins*	0	0	3.38	1	1	0	0	0	2.2	3	1	1	0	0	2	0	0.0	1	0	.273
	Jacksonville*	1	0	2.61	2	2	0	0	0	10.1	5	3	3	1	0	3	8	7.0	0	0	.139
2010	Florida	13	12	3.55	32	32	1	1	0	195	192	89	77	10	7	70	157	7.2	7	0	.257
2011	Florida	8	9	3.67	32	32	3	2	0	196.1	187	85	80	20	5	64	202	9.3	4	5	.250
2012	Miami	5	7	3.94	19	19	0	0	0	121	119	59	53	12	2	33	110	8.2	4	1	.259
	Detroit	4	6	3.74	12	12	1	1	0	74.2	81	36	31	8	3	15	57	6.9	3	0	.275
2013	Lakeland*	0	0	0.00	1	0	0	0	0	1.2	2	0	0	0	0	0	0	0.0	0	0	.333
	Detroit	14	8	2.57	29	29	1	1	0	182	156	56	52	9	2	54	202	10	7	0	.229
2014	Detroit	8	5	3.43	22	21	0	0	0	126	108	55	48	4	3	30	102	7.3	5	0	.228
2015	Detroit	10	10	4.99	25	25	1	1	0	157	152	89	87	29	1	49	138	7.9	5	3	.252
2016	Detroit	7	13	5.87	35	26	0	0	0	153.1	171	108	100	30	5	53	135	7.9	7	2	.285
2017	Detroit	3	7	6.41	28	17	0	0	0	105.1	139	81	75	26	4	29	104	8.9	5	1	.313
	Toledo	0	2	4.60	4	4	0	0	0	15.2	17	9	8	3	0	5	20	11.5	0	0	.270
	West Michigan*	0	1	6.75	1	1	0	0	0	4.0	5	3	3	0	0	2	3	6.8	0	0	.333
2018	Atlanta	7	6	2.83	25	24	0	0	0	136.2	106	48	43	15	4	42	135	8.9	4	0	.213
	Gwinnett*	0	1	10.80	2	2	0	0	0	6.2	9	8	8	2	0	4	9	12.2	0	0	.333
2019	Washington	11	8	3.85	30	30	0	0	0	166.0	153	77	71	22	4	58	134	7.3	1_	3	.236
	RS TOTALS	19	20	2.86	74	73	3	1	0	380.1	302	153	121	28	16	125	428	10.1	18	2	.235
MLB T	UTALS	108	108	3.98	339	316	9	6	0	1895.1	1835	913	838	214	53	635	1683	8.0	60	17	.252

^{* -} Rehab Assignment

CAREER BATTING RECORD

Office Ett Ditt Title ite	.00110																				
YEAR CLUB	AVG	G	AB	R	Н	TB	2B	3B	HR	RBI	SH	SF	HP	BB	SO	SB	CS	OBP	SLG	OPS	E
2019 Washington	.115	27	52	1	6	6	0	0	0	1	4	0	0	0	24	0	0	.115	.115	.230	4
MLB TOTALS	.084	189	346	8	29	32	1	1	0	8	37	0	0	17	169	0	0	.127	.092	.219	27

2012 POSTSEASON

RD.	CLUB, OPP.	W	L	ERA	G	GS	CG	SHO	SV	IP	Н	R	ER	HR	HB	BB	SO	SO/9	WP	BK	BAA
ALDS	DET vs. OAK	0	1	2.84	1	1	0	0	0	6.1	5	2	2	1	0	2	3	4.3	0	0	.227
ALCS	DET vs. NYY	1	0	0.00	1	1	0	0	0	7.0	3	0	0	0	0	3	7	9.0	0	0	.125
WS	DET vs. SFG	0	1	2.57	1	1	0	0	0	7.0	6	2	2	0	0	1	8	10.3	1	0	.222
TOTAL	S	1	2	1.77	3	3	0	0	0	20.1	14	4	4	1	0	6	18	8.0	1	0	.192

2013 POSTSEASON

ND.	GLUD, UFF.	W		ERA	u	นง	ьu	эпи	3 V	II.	п	п	EK	пп	пр	DD	ას	3U/ J	AA L	DΝ	DAA
ALDS	DET vs. OAK	0	1	10.38	1	1	0	0	0	4.1	8	6	5	3	0	2	6	12.5	0	0	.381
ALCS	DET vs. BOS	1	1	2.25	2	2	0	0	0	12.0	9	4	3	1	0	6	17	12.8	3	0	.196
TOTAL	S	1	2	4.41	3	3	0	0	0	16.1	17	10	8	4	0	8	23	12.7	3	0	.254

2014 POSTSEASON

RD. CLUB, OPP.	W	L	ERA	G	GS	CG	SHO	SV	IP	Н	R	ER	HR	НВ	BB	SO	SO/9	WP	BK	BAA
ALDS DET vs. BAL	0	0	0.00	1	0	0	0	0	2.0	0	0	0	0	0	0	2	9.0	0	0	.000
TOTALS	0	0	0.00	1	0	0	0	0	2.0	0	0	0	0	0	0	2	9.0	0	0	.000

2018 POSTSEASON

RD. CLUB, OPP.	W	L	ERA	G	GS	CG	SHO	SV	IP	Н	R	ER	HR	НВ	BB	SO	SO/9	WP	BK	BAA
NLDS ATL vs. LAD	0	1	5.79	1	1	0	0	0	4.2	5	3	3	2	0	1	3	5.8	0	0	.263
TOTALS	0	1	5.79	1	1	0	0	0	4.2	5	3	3	2	0	1	3	5.8	0	0	.263

2019 POSTSEASON

RD.	CLUB, OPP.	W	L	ERA	G	GS	CG	SHO	SV	IP	Н	R	ER	HR	HB	BB	SO	SO/9	WP	BK	BAA
NLWC	WSH vs. MIL	0	0	0.00	0	0	0	0	0	0.0	0	0	0	0	0	0	0	0.0	0	0	.000
NLDS	WSH vs. LAD	0	0	1.80	1	1	0	0	0	5.0	4	1	1	1	0	2	9	16.2	0	0	.211
NLCS	WSH vs. STL	1	0	0.00	1	1	0	0	0	7.2	1	0	0	0	2	1	5	5.9	0	0	.116
WS	WSH vs. HOU	0	1	6.75	1	1	0	0	0	5.1	10	4	4	1	0	1	4	6.8	0	0	.221
TOTAL	S	1	1	2.50	3	3	0	0	0	18.0	15	5	5	2	2	4	18	9.00	0	0	.221

CAREER -

A veteran right-hander, Sánchez is 108-108 with a 3.98 ERA in 339 games (316 starts)... Joined Washington on a two-year contract after 13 Major League seasons with the Florida/ Miami Marlins (2006-12), Detroit Tigers (2012-17) and Atlanta Braves (2017-18)...He led the American League with a 2.57 ERA in 2013...His 1895.1 innings pitched in his career are fifth-most by a Venezuelan-born pitcher in Major League history...Tossed a no-hitter on Sept. 6, 2006 vs. Arizona...Sánchez has appeared in 11 Postseason games (10 starts), including a start in the 2012 and 2019 World Series...Made his professional debut with the Venezuelan Summer League Red Sox after signing with Boston as a non-drafted free agent on Jan. 3. 2001.

2019

Following an early stint on the Injured List, went 11-2 with a 3.42 ERA in 21 starts from May 29 through the end of the season...Recorded a career-best eight-game winning

AWARDS AND HONORS

2019..... World Series Champion (WSH)
2013.... American League ERA Title
2006.... National League Player of the Week (Sept. 10)
2006.... Florida's No. 3 prospect, per Baseball America
2005.... SiriusXM All-Star Futures Game at DET
2005.... Baseball America High Single-A All-Star
2005.... Carolina League All-Star (mid-season)
2005.... Carolina League Pitcher of the Week (May 8)
2005.... Carolina League Pitcher of the Week (April 17)
2005.... Boston's No. 5 prospect, per Baseball America
2004.... New York-Penn League All-Star (post-season)

streak from May 29 through Aug. 23...Posted a 1.82 ERA (10 ER/49.1 IP) with 34 strikeouts during the streak...Finished the season strong, going 3-1 with a 2.42 ERA (7 ER/26.0 IP) and a .200 opp. AVG in his final four starts...Tossed 7.0 IP in three of the four starts...Made three Postseason starts... In Game 1 of the NLCS at St. Louis he tossed 7.2 innings of one-hit ball...Did not allow a hit until the bottom of the eighth inning when Jose Martinez singled to center field...Became the first pitcher in League Championship Series history to toss at least 7.2 scoreless innings while not allowing more than one hit or one walk...He became the first pitcher in League Championship Series history to toss at least 7.2 scoreless innings while not allowing more than one hit or one walk...Per the Elias Sports Bureau, he became the first pitcher in Postseason history with multiple career no-hit bids of at least 6.0 innings (2013 ALCS Game 1).

2018

Went 7-6 with a 2.83 ERA in 25 games (24 starts) for the Atlanta Braves...His 2.83 ERA was the second-best mark of his career and the best since he posted a 2.57 ERA in 2013 as a member of the Detroit Tigers...He struck out 135 batters in 136.2 innings and posted a career-best 1.08 WHIP... He surrendered just 15 home runs, his fewest since 2014 with Detroit...Among National League pitchers with at least 24 starts, he ranked sixth in ERA (2.83), seventh in opponent batting average (.213), ninth in opponent on-base percentage (.278), ninth in WHIP (1.08) and tenth in opponent slugging percentage (.354)...He allowed the fifth-fewest home runs (15) and issued the ninth-fewest walks (42) among National League pitchers (min. 24 GS)...Held left-handed batters to a .191/279/.294 slash line...His .294 opponent slugging percentage against left-handed batters was the best among National League right-handed starting pitchers, while his .191 opponent average was good for third.

2017

Made 28 Major League appearances (17 starts), going 3-7 with a 6.41 ERA (75 ER/105.1IP) and 104 strikeouts...Surpassed 1,500 career innings with 4.0 innings on April 26 vs. Seattle...Made his 250th career start on July 16 vs. Toronto...Became the sixth Venezuelan born player to make 250 Major League starts, joining Felix Hernandez (369), Freddy Garcia (357), Carlos Zambrano (302), Johan Santana (284) and Wilson Alvarez (263).

2016

Split his season between Detroit's rotation and bullpen, appearing in 35 games (26 starts)...Went 5-12 with a 6.04 ERA (93 ER/138.2IP) and 124 strikeouts in 26 starts, while he was 2-1 with a 4.30 ERA (7 ER/14.2IP) and 11 strikeouts in nine relief appearances...Tossed 7.0 scoreless innings on Aug. 17 vs. Kansas City allowing one hit with two walks and eight strikeouts...Retired the first 12 batters he faced and carried a no-hitter into the seventh inning...According to the Elias Sports Bureau, it marked the seventh time in Sánchez's career that he had taken a no hitter into the seventh inning.

2015

In his third full season with Detroit, made 25 starts before his season ended early from a right rotator cuff strain...Made his 200th career start on May 3 at Kansas City to become the seventh Venezuelan-born player in Major League history to start 200 games on the mound...Struck out a season-high 11 batters on May 24 vs. Houston, marking his 11th career double-digit strikeout performance...Won seven consecutive decisions from June 9 to July 22 to tie the longest such streak of his career.

Was limited to just 22 games with Detroit due to two separate stints on the disabled list...Allowed just four home runs all season, the fewest among all Major League pitchers (min. 100 IP)...Fanned Alberto Callaspo in the fourth inning on June 30 vs. Oakland to record his 1,000th career strikeout... Became the seventh Venezuelan-born pitcher to strike out 1,000 batters in the Majors...Recorded a season-best 12 strikeouts on Aug. 3 vs. Colorado... Made his first career postseason appearance out of the bullpen for the Tigers during the ALDS.

2013

Recorded a career-high 14 wins and matched a career-high 202 strikeouts with Detroit...Led the American League with a 2.57 ERA and ranked among American League pitchers in strikeouts per 9.0 innings (3rd, 9.99), strikeouts (6th, 202), opponent batting average (6th, .229) and wins (8th, 14)... Set a career-high and franchise record with 17 strikeouts on April 26 vs. Atlanta...The 17 strikeouts set a record for most strikeouts by any one pitcher in an Interleague game...Struck out 12 batters and did not allow a hit in Game 1 of the ALCS against Boston.

2012 =

Began the season with Miami before being acquired by Detroit in a five player deal on July 23...Recorded a career-high with 14 strikeouts on April 28 vs. Arizona...Posted a 4-6 record with a 4.12 ERA in 17 starts prior to the All-Star break...Started in three games for the Tigers in the postseason.

2011

Finished sixth in the National League with a career-high 202 strikeouts for Florida...He ranked in strikeouts per 9.0 innings (3rd, 9.26) and complete games (75th, 3)...Tossed a one-hit shutout on Sept. 10 against Pittsburgh.

2010

Recorded a career-high with 13 wins with Florida...Tossed a one-hit shutout on July 29 at San Francisco.

2009

Limited to 16 starts with Florida due to two separate stints on the disabled list...Went 4-8 with a 3.87 ERA.

2008

Began the season on Florida's disabled list...Appeared in just 10 games as he missed a majority of the season with a right shoulder labrum tear.

2007

Started six games with Florida before landing on the disabled list for the remainder of the season with right shoulder tendinitis on May 4.

2006

Had his contract selected on June 25 by Florida and made his Major League debut that day at Yankee Stadium...Threw a no-hitter on Sept. 6 vs. Arizona...Became the 19th rookie in Major League history to toss a no hitter and the second native of Venezuela to toss a no-hitter, joining Wilson Alvarez.

200

Selected to the Carolina League's midseason All-Star squad...Earned a spot on the World Team for the Sirius XM Futures Game.

2004

Led the New York-Penn League with a 1.77 ERA and 101 strikeouts with Single-A Lowell.

2003

Sidelined for the season as he recovered from right elbow surgery.

PERSONA

CARFER TRANSACTIONS

Aníbal Alejandro Sánchez...Attended U.E. San Pedro Alesandrino (VEN) High School...He and his wife, Ana, have two children: Anabella and Aníbal Alejandro

CAREER FIFLDING

OAREER TRANSACTIONS	ORKEEK I IEEDING
2001 Signed by BOS as a non-drafted free agent on Jan. 3.	YEAR / POS. PCT. G PO A E TC DP
2005 Acquired by the Florida Marlins, along with INF Hanley Ramirez, RHP Jesus	2019 / P .897 30 17 18 4 39 0
Delgado and RHP Harvey Garcia from BOS in exchange for RHP Josh Beckett, 3B	Career / P .931 339 168 225 29 422 14
Mike Lowell and RHP Guillermo Mota on Nov. 28.	
2012 Acquired by DET, along with INF Omar Infante, from MIA in exchange for RHP	CAREER BESTS
Jacob Turner, C Rob Brantly and LHP Brian Flynn on July 23.	LONGEST START
2018 Signed with MIN as a free agent, Feb. 22.	WINNING STREAK 4 games, 2x, Last: 7/3/15- 7/22/15
2018 Signed with ATL as a free agent, Mar. 16.	MOST SINGLE-GAME K'S
2018 Signed with Washington as a free agent, Dec. 27.	CAREER 10-K GAMES (14)
	4/28/12 (14) vs. ARI
SIGNED BY	5/24/13 (12) vs. MIN
SIGNED BY Levi Ochoa (Red Sox)	8/3/14 (12) vs. COL
	5/8/11 (11) vs. WAS
5	9/10/11 (11) vs. PIT
	8/5/13 (11) vs. CLE
	5/24/15 (11) vs. HOU
	9/15/17 (11) vs. CWS
	9/25/12 (10) vs. KC
	9/11/13 (10) vs. CWS
	9/17/13 (10) vs. SEA
	7/19/16 (10) vs. MIN
	8/7/16 (10) vs. NYM
	HOME RUNS HITNone



SCHERZER MAX

@maxscherzer 31

梦 @Max_Scherzer

O ODENING DAY AGE

BORN / 2020 OPENING DAY AGE 7/27/84 St. Louis, MO / 35

MLB SERVICE 11.079

ACQUIRED

Signed as a free agent, Jan. 21, 2015

RHP

BATS RIGHT

THROWS RIGHT

HEIGHT 6'3"

WEIGHT 215

SCHE	RZER CAREER	RECO	IRN																		
YEAR	CLUB	W	L	ERA	G	GS	CG	SHO	SV	IP	Н	R	ER	HR	НВ	ВВ	SO	SO/9	WP	BK	BAA
2007	Ft. Worth	1	0	0.56	3	3	0	0	0	16.0	9	2	1	0	1	4	25	14.1	2	1	.164
	Visalia	2	0	0.53	3	3	0	0	0	17.0	5	1	1	0	1	2	30	15.9	0	0	.089
	Mobile	4	4	3.91	14	14	0	0	0	73.2	64	38	32	3	4	40	76	9.3	3	0	.235
2008	Tucson	1	1	2.72	13	10	0	0	0	53.0	35	19	16	2	2	22	79	13.4	1	0	.182
	Arizona	0	4	3.05	16	7	0	0	0	56.0	48	24	19	5	5	21	66	10.6	2	0	.234
2009	Visalia	0	0	1.93	1	1	0	0	0	4.2	1	2	1	0	1	4	5	9.6	0	0	.067
	Arizona	9	11	4.12	30	30	0	0	0	170.1	166	94	78	20	10	63	174	9.2	5	1	.253
2010	Detroit	12	11	3.50	31	31	0	0	0	195.2	174	84	76	20	7	70	184	8.5	8	0	.244
	*Toledo	2	0	0.60	2	2	0	0	0	15.0	4	1	1	0	0	2	17	10.2	0	0	.083
2011	Detroit	15	9	4.43	33	33	0	0	0	195.0	207	101	96	29	7	56	174	8.0	12	0	.272
2012	Detroit	16	7	3.74	32	32	0	0	0	187.2	179	82	78	23	5	60	231	11.1	2	1	.250
2013	Detroit	21	3	2.90	32	32	0	0	0	214.1	152	73	69	18	4	56	240	10.1	6	1	.198
2014	Detroit	18	5	3.15	33	33	1	1	0	220.1	196	80	77	18	6	63	252	10.3	10	1	.238
2015	Washington	14	12	2.79	33	33	4	3	0	228.2	176	74	71	27	5	34	276	10.9	10	1	.208
2016	Washington	20	7	2.96	34	34	1	0	0	228.1	165	77	75	31	6	56	284	11.2	2	1	.199
2017	Washington	16	6	2.51	31	31	2	0	0	200.2	126	62	56	22	11	55	268	12.0	4	0	.178
2018	Washington	18	7	2.53	33	33	2	1	0	220.2	150	66	62	23	12	51	300	12.2	4	1	.188
2019	Washington	11	7	2.92	27	27	0	0	0	172.1	144	59	56	18		33	243	12.7	0	0	.222
	RS TOTALS	9	5	2.81	33	30	0	0	0	163.1	109	61	51	5	8	70	207	11.4	4	0	.187
MLB T	OTALS	170	89	3.20	365	356	10	5	0	2290.0	1883	876	813	254	85	618	2692	10.6	65	7	.222

* - Rehab Assignment

	RECORD

YEAR CLUB	AVG	G	AB	R	Н	TB	2B	3B	HR	RBI	SH	SF	HP	ВВ	SO	SB	CS	OBP	SLG	OPS	E
2019 Washington	.182	28	55	6	10	10	0	0	0	2	6	0	0	0	27	2	0	.182	.182	.364	1
MLB TOTALS	.193	210	405	31	78	87	6	0	1	29	46	0	2	13	133	3	0	.221	.215	.436	15
2011 POSTSFASON																					

2011	LOSISTASON																				
RD.	CLUB, OPP	W	L	ERA	G	GS	CG	SHO	GF	SV	IP	Н	R	ER	HR	HB	BB	SO	WP	BK	BAA
ALDS	DET vs. NYY	1	0	1.23	2	1	0	0	0	0	7.1	4	1	1	0	1	4	7	0	0	.154
ALCS	DET vs. TEX	0	1	9.72	2	2	0	0	0	0	8.1	11	9	9	1	0	5	7	0	0	.306
TOTAL	S	1	1	5.74	4	3	0	0	0	0	15.2	15	10	10	1	1	9	14	0	0	.242

2012 POSTSFASON

2012	I GOIGENGON																				
RD.	CLUB, OPP	W	L	ERA	G	GS	CG	SHO	GF	SV	IP	Н	R	ER	HR	HB	BB	SO	WP	BK	BAA
ALDS	DET vs. OAK	0	0	0.00	1	1	0	0	0	0	5.1	3	1	0	0	0	1	8	1	0	.158
ALCS	DET vs. NYY	1	0	1.59	1	1	0	0	0	0	5.2	2	1	1	0	0	2	10	0	0	.100
WS	DET vs. SFG	0	0	4.26	1	1	0	0	0	0	6.1	7	3	3	1	0	1	8	0	0	.280
TOTAL	.S	1	0	2.08	3	3	0	0	0	0	17.1	12	5	4	1	0	4	26	1	0	.188

2013 POSTSEASON

RD.	CLUB, OPP	W	L	ERA	G	GS	CG	SHO	GF	SV	IP	H	R	ER	HR	HB	BB	SO	WP	BK	BAA
ALDS	DET vs. OAK	2	0	3.00	2	1	0	0	0	0	9.0	6	3	3	1	0	4	13	1	0	.188
ALCS	DET vs. BOS	0	1	2.70	2	2	0	0	0	0	13.1	6	4	4	0	2	7	21	1	0	.140
TOTAL	9	2	1	2 82	1	3	0	n	n	0	22.1	12	7	7	1	2	11	3/1	2		160

2014 POSTSEASON

RD. CLUB, OPP	W	L	ERA	G	GS	CG	SHO	GF	SV	IP	Н	R	ER	HR	НВ	BB	SO	WP	BK	BAA
ALDS DET vs. BAL	0	1	6.14	1	1	0	0	0	0	7.1	7	5	5	2	1	1	6	0	0	.259
TOTALS	0	1	6.14	1	1	0	0	0	0	7.1	7	5	5	2	1	1	6	0	0	.259

2016 POSTSEASON

ZUIUI USISEASUN																				
RD. CLUB, OPP	W	L	ERA	G	GS	CG	SHO	GF	SV	IP	Н	R	ER	HR	НВ	BB	SO	WP	BK	BAA
NLDS WSH vs. LAD	0	1	3.75	2	2	0	0	0	0	12.0	10	5	5	3	1	2	12	1	0	.233
TOTALS	0	1	3.75	2	2	0	0	0	0	12.0	10	5	5	3	1	2	12	1	- 0	.233

2017 POSTSFASON					
	201	7 D	CT	CE	COM

RD. CLUB, OPP	W	L	ERA	G	GS	CG	SHU	GF	SV	IP	Н	R	ER	HR	HB	BB	SO	WP	BK	BAA
NLDS WSH vs. CHI	0	1	3.68	2	1	0	0	0	0	7.1	4	5	5	0	2	4	8	0	0	.154
TOTALS	0	1	3.68	2	1	0	0	0	0	7.1	4	5	5	0	2	4	8	0	0	.154

2019 POSTSEASON

RD.	CLUB, OPP.	W	L	ERA	G	GS	CG	SHO	SV	IP	Н	R	ER	HR	HB	BB	SO	SO/9	WP	BK	BAA
NLWC	WSH vs. MIL	0	0	5.40	1	1	0	0	0	5.0	4	3	3	2	0	3	6	10.8	0	0	.222
NLDS	WSH vs. LAD	1	0	1.13	2	1	0	0	0	8.0	4	1	1	1	0	3	10	11.3	0	0	.143
NLCS	WSH vs. STL	1	0	0.00	1	1	0	0	0	7.0	1	0	0	0	0	2	11	14.1	0	0	.048
WS	WSH vs. HOU	1	0	3.60	2	2	0	0	0	10.0	12	4	4	1	0	7	10	9.0	1	0	.286
TOTAL	S	3	0	2.40	6	5	0	0	0	30.0	21	8	8	4	0	15	37	11.1	1	0	.193

ALL-STAR GAME RECORD

YEAR	CLUB, OPP.	W	L	ERA	G	GS	CG	SHO	SV	IP	Н	R	ER	HR	НВ	BB	SO	SO/9	WP	BK	BAA
2013	AL at NYM*	0	0	0.00	1	1	0	0	0	1.0	0	0	0	0	0	0	1	9.0	0	0	.000
2014	AL at MIN	1	0	0.00	1	0	0	0	0	1.0	1	0	0	0	0	0	2	18.0	0	0	.250
2015	NL at CIN								DID	NOT PITCH	ł										
2016	NL at SDP	0	0	0.00	1	0	0	0	0	1.0	0	0	0	0	0	0	1	9.0	0	0	.000
2017	NL at MIA*	0	0	0.00	1	1	0	0	0	1.0	1	0	0	0	0	0	2	18.0	0	0	.000
2018	NL at WSH*	0	0	4.50	1	1	0	0	0	2.0	2	1	1	1	0	1	4	18.0	0	0	.250
2019	NL at CLE								DID	NOT PITCH	ł										
TOTAL	.S	1	0	0.00	5	3	0	0	0	6.0	4	1	1	1	0	1	10	15.0	0	0	.182

CAREER

Polished veteran right-hander, three-time Cv Young Award Winner and seven-time consecutive All-Star signed a historic seven-year contract with Washington on Jan. 21, 2015...Joined the Nationals after seven Major League seasons with the Detroit Tigers (2010-14) and Arizona Diamondbacks (2008-09)...Went 3-0 with a 2.40 ERA in six games (five starts) in the 2019 Postseason...Made two starts in the World Series, including a Game 7 start just days after a neck injury forced him to miss his start in Game 5...Scherzer is one of just 10 pitchers in Major League history to take home the Cy Young Award three or more times, having claimed the 2013 American League Cy Young and the 2016 and 2017 National League awards... He joins Roger Clemens (7), HOF Randy Johnson (5), HOF Steve Carlton (4), HOF Greg Maddux (4), Clayton Kershaw (3), HOF Sandy Koufax (3), HOF Pedro Martinez (3), HOF Jim Palmer (3) and HOF Tom Seaver (3) on that list...Hall of Famers Gaylord Perry, Martinez, and Johnson, as well as Clemens and Roy Halladay join Scherzer as the only pitchers to win the award in both leagues...In his first two seasons in Washington, he became just the fifth pitcher in MLB history to throw two no-hitters in the same regular season (2015) and joined Hall of Famer Randy Johnson as the only pitchers in MLB history to have a no-hitter and a 20-strikeout game (2016) on their resume...Helped the Nationals become

AWARDS AND HONORS

AWARDS AND HOROKS
2019 All-MLB First Team
2019 World Series Champion (WSH)
2019 National League All-Star at CLE
2019 National League Pitcher of the Month (June)
2019 National League Player of the Week (July 30)
2018 National League Cy Young Award Runner Up (BBWAA)
2018 Nationals Pitcher of the Year Award (D.C. Media)
2018 National League All-Star at WSH
2018 National League Pitcher of the Month (May)
2018 National League Pitcher of the Month (April)
2018 National League Player of the Week (April 15)
2017 National League Cy Young Award (BBWAA)
2017 Sporting News Pitcher of the Year (NL)
2017 Nationals Pitcher of the Year Award (D.C. Media)
2017 Arizona Fall League Hall of Fame Member
2017 MLB Players Choice Most Outstanding Pitcher
2017 National League All-Star at MIA
2017 National League Pitcher of the Month (June)

2017	National	League	Pitcher o	f the M	onth (Ju	ıne)
2016	National	League	Cy Young	Award	(BBWA	A)
2016	Sporting	News Pi	tcher of	the Year	r (NL)	
	AL 12	D:1 1	C 11 V			

2016 Nationals Pitcher of the Year Award (D.C. Media) 2016 National League All-Star at SDP 2015

..... National League All-Star at CIN National League Pitcher of the Month (June) 2015 National League Pitcher of the Month (May)

..... National League Pitcher of the Week (October 4) 2015. National League Pitcher of the Week (June 21)

2014... American League All-Star at MIN American League Cy Young Award (BBWAA) 2013. 2013 MLB Players Choice Outstanding Pitcher (AL)

2013..... Sporting News Pitcher of the Year (AL) American League All-Star at NYM 2013.

2013. American League Pitcher of the Week (June 24) 2013.... MLB Players Choice Award (Outstanding Pitcher) 2008 ... Arizona's Rookie of the Year

2007..... Arizona Fall League Rising Star 2007..... Arizona's No. 4 prospect, per Baseball America

the first team since the Milwaukee Braves (Aug. 18, 1960 - April 28, 1961) to throw three no-hitters in a 162-game span (Jordan Zimmermann, Game No. 162, 2014; Scherzer, Games No. 69 & 161, 2015).

Player Strikeouts

1.	Noiali Kyali	3,714
21.	Mike Mussina	2,813
22.	Cy Young	2,798
23.	Frank Tanana	2,773
24.	Max Scherzer	2,692

ACTIVE STRIKEOUTS

Rk.	Player	Strikeouts_
1.	Justin Verlander	3,006
2.	Max Scherzer	2,692

	10+ STRIKEOUT	GAMES
Rk.	Player	Strikeouts
1.	Nolan Ryan	215
2.	Randy Johnson	212
3.	Roger Clemens	110
4.	Pedro Martinez	108
5.	Sandy Koufax	97
T6.	Curt Schilling	93
T6.	Max Scherzer	93

	10+ SO/0 BB GA	MES
Rk.	Player	Games
1.	Randy Johnson	36
2.	Curt Schilling	27
3.	Max Scherzer	25

10+ SO/0 ER GAMES		
Rk.	Player	Games
1.	Nolan Ryan	67
2.	Randy Johnson	49
T3.	Pedro Martinez	35
T3.	Roger Clemens	35
5.	Walter Johnson	33
6.	Chris Sale	26
7.	Clayton Kershaw	25
8.	Max Scherzer	24

STRIKEOUTS ARE SEXY

2019

Ranked in the National League in strikeouts per 9.0 IP (1st, 12.69), strikeout-to-walk ratio (1st, 7.36), strikeouts (3rd, 243), opp. OBP (4th, .266), WHIP (4th, 1.03) and walks per 9.0 IP (4th, 1.72)...In 17 starts from May 22 through the end of the season, Scherzer went 9-2 with a 2.44 ERA, 156 strikeouts, 19 walks and a .201 opp. AVG...Entering that start on May 22, he ranked 25th in the National League in ERA at 3.72...He finished the season ranked sixth at 2.92...On May 26th he recorded his 2,500th career strikeouts vs. San Diego (Margot)... Was named National League Pitcher of the Month for June and National League Player of the Week for the final week of the month...He went 6-0 with a 1.00 ERA (5 ER/45.0 IP) in six starts during the month...He recorded 68 strikeouts against just five walks (13.6 SO/BB), including a 24 strikeouts-to-zero-walks stretch spanning his last two starts...Turned in his strongest pitching performance of the year on June 2 to propel the Nationals to the 4-1 win and the series win over the Cincinnati Reds...He struck out 15 batters in 8.0 innings of three-hit, one-run ball to secure his third win of the season...It was the sixth time he struck out 15 or more batters in a game, tying him with Sam McDowell for the sixth-most in Major League Baseball history...Went 8-0 with a 1.86 ERA in 12 starts from June 2 to Sept. 8...Had 114 strikeouts, 13 walks and a .179 opp. AVG during the winning streak... It tied for the longest streak in the season by a Nationals player (Sánchez, 5/29-8/23) and tied for third-longest streak in the National League in 019...The Nationals won 11 of the 12 games...On Sept. 24th he recorded his 93rd, 10+ strikeout game of his career and his 11th of the season...Went 7-2 with a 2.64 ERA in 12 starts on the road this season...According to FanGraphs.com, Scherzer led all Major League Baseball pitchers in Fielding Independent Pitching (2.45) and ranked second in Wins Above Replacement (6.5)...In the 2019 Postseason he went 3-0 with a 2.40 ERA in six games (five starts)...The Nationals went 6-0 when he pitched...Opposing batters hit .193 with three doubles and four homers against him...Right-handed batters were just 10-for-59 (.169) with a double and two homers against him...Started Game 2 of the NLCS against the Cardinals...Struck out 11 batters in 7.0 innings of one-hit ball... Took a no-hitter into the seventh inning before allowing a hit to Paul Goldschmidt...Joined Roger Clemens (2000 ALCS Game 4) as the only pitchers in Postseason history to throw at least 7.0 innings with 11 strikeouts and one hit...According to the Elias Sports Bureau, he has taken a no-hitter into the fifth inning in five career Postseason starts, three more than the next closest pitcher...Earned the win in Game 1 of the World Series, tossing 5.0 innings of two-run, five-hit ball...Became the 12th pitcher in World Series history to amass at least seven punchouts while not pitching more than 5.0 innings...According to the Elias Sports Bureau, with his start against Zack Greinke, it marked the first time in World Series history that a pair of Cy Young Award winners faced off in Game 7 of the World Series...His 11.01 strikeouts per 9.0 innings in his Postseason career ranked first in MLB history among pitchers with at least 60.0 Postseason innings pitched.

A CLOSER LOOK AT WHAT MAX SCHERZER HAS ACCOMPLISHED WITH THE STRIKEOUT...

- Is one of 11 pitchers in MLB history (since 1900) to post at least eight seasons of 200+ strikeouts...His streak of eight 200+ strikeout seasons is tied for second in MLB history behind Hall of Famer Tom Seaver (9, 1968-76).
- Crossed the 250-strikeout mark for five consecutive years (2014-18)...He is the the second pitcher in MLB history to compile five consecutive seasons or more with 250+ strikeouts behind only Hall of Famer Randy Johnson (1997-2002).
- Is the only active pitcher with more than three seasons of at least 276 strikeouts (2015-16, 2018)
- Recorded 300 strikeouts in 2018, becoming the fifth pitcher since 2001 to hit the 300 strikeout mark in a season...He became the 17th pitcher since 1900 to record a 300-strikeout season - the 36th 300+ strikeout season overall...Also joined HOF Walter Johnson as the only pitcher in D.C. baseball history to record 300 strikeouts...Scherzer needed 220.1 innings pitched to record 300 strikeouts, the fifth-fewest innings needed to get to 300 among all pitchers to accomplish the feat according to Elias: HOF Randy Johnson (2001, 197.2 IP), HOF Pedro Martinez (1999, 203.2 IP), Chris Sale (2017, 209.1 IP) and HOF Randy Johnson (2000, 217.0 IP)...Scherzer allowed just 150 hits in 2018, the fewest ever allowed by a pitcher in a 300-strikeout season, besting Pedro Martinez's 158 hits allowed in 1997, according to Stats Inc.



Placed himself in consideration for yet another National League Cy Young Award...Finished second in the voting...Was named to his sixth consecutive All-Star Game...Started the game for the National League in his home park...Went 18-7 with a 2.53 ERA in 33 starts...He led Major League Baseball with 300 strikeouts and led National League pitchers in strikeouts per 9.0 IP (12.24), strikeout-to-walk ratio (5.88), WHIP (0.91), opp. AVG (.188), innings pitched (220.2), hits per 9.0 IP (6.12) and wins (T1st, 18)...Also ranked in the NL in opp. OBP (2nd, .247), ERA (3rd, 2.53) and opp. OPS (3rd, .580)... His 51 walks were his fewest since he walked 34 in 2015...Recorded his 1,000th strikeout with Washington on July 2 vs. Boston, becoming the 11th pitcher in MLB history to collect at least 1,000 strikeouts with two different clubs...Was named National League Pitcher of the Month in both April and May...In April, he went 5-1 with a 1.62 ERA (7 ER/39.0 IP) and 57 strikeouts and just nine walks...In three starts from April 9-20, he allowed just seven hits in 71 at-bats, yielding an opponent slash line of .099/.169/.183...He struck out 30 batters and issued just four walks during this stretch of games...On April 9 against Atlanta, he tossed his ninth career complete game (fifth career shutout) to end Washington's five-game losing streak... In May, he went 4-0 with a 2.21 ERA (10 ER/40.2 IP) and 63 strikeouts against just 10 walks...He led the NL in strikeouts (63) and strikeouts per 9.0 IP (13.9)...Recorded an MLB best nine-game winning streak from April 9 to June 5...In the month of April, he was called upon to help snap five-game (4/9 vs. ATL), three-game (4/14 vs. COL) and four-game (4/25 at SFG) losing streaks...He earned the victory in each start, pitching to a 1.64 ERA (4 ER/22.0 IP) with 31 strikeouts against just three walks...Did not earn the win, but struck out a season-high 15 batters on May 6 vs. Philadelphia... It was his fifth career 15+ strikeout game...On June 2 at Atlanta, as a pinch hitter he singled and scored from first base on a triple by Wilmer Difo to give the Nationals the lead in the 14th inning...He tossed a team-best 20.0 consecutive scoreless innings from Aug. 7 to Aug. 23...Recorded his 285th strikeout of the season on Sept. 20 vs. New York (NL) a then-new career-high and a then-Nationals (2005-pres.) record for most strikeouts in a season...He capped his season with his 300th strikeout on Sept. 25 vs. Miami (Dean)...For more on Scherzer's 300 strikeout-season, see the info box on the following page...Struck out at least 10 batters in 18 of his 33 starts...Struck out at least 10 batters in 10 of his first 15 starts and at least 10 in eight of his last 12 starts.

2017 =

In his third year in Washington, Scherzer - yet again - placed himself among the top pitchers in MLB and solidified his standing as one of the best in history with his third Cy Young Award...In doing so, he became the first pitcher to win his league's Cv Young Award in back-to-back seasons since Clayton Kershaw took home the honors in 2013 and 2014... Scherzer led the National League in a majority of the significant pitching categories (see info boxes that follow)...He went 16-6 with a 2.51 ERA in 31 starts...Was historically good in the season's first half...Went 10-5 with a 2.10 ERA in 18 starts prior to the All-Star break...Also posted a 0.78 WHIP...That was the fourth-best mark in MLB history (since 1913) among starting pitchers...From May 26 to June 21, he struck out at least 10 batters in six straight games...His six straight 10+ strikeout games was the longest streak in the NL this season, and in Nationals history (2005-pres.)...Was named to his fifth straight All Star Game...Started for the National League squad and tossed a dominant inning, coaxing a ground out from Jose Altuve, and striking out Aaron Judge and George Springer to strand Jose Ramirez...With 12.02 SO/9.0 IP for the season at 12.02, was just the fourth pitcher in MLB history to average as many as 12 SO/9.0 IP over a season of 200-plus innings: Randy Johnson did it six times (1995, 1997-2001), Pedro Martinez (1999) and Chris Sale (2017)...Scherzer (2nd, 2.51), along with Stephen Strasburg (3rd, 2.52) and Gio Gonzalez (5th. 2.96), helped the Nationals become the first team with three starting pitchers ranking in the top five in the National League in ERA in 21 years (since the 1996 Atlanta Braves), according to the Elias Sports Bureau...Struck out a season-high 14 batters on June 6 at Los Angeles Dodgers (7.0 IP, 3 H, R, 2 BB, 14 SO)...Tossed 9.0 dominant innings on May 31 at SFG (9.0 IP, 5 H, ER, 11 SO)...Clubbed his first career home run on Aug. 1 at MIA (O'Grady)...Tossed 6.1 strong innings in Game 3 of the NLDS...Struck out seven batters, walked three while allowing just one hit and one run along the way...Did not earn the win as the Cubs pulled away, 2-1...Endured his first disabled list stint since 2009 when he was placed on the 10-day DL with left neck inflammation from Aug. 19-28.

	2017 NATIONAL I	LEAGUE RANKS	
2017 NATIONAL LEAGUE CY YOUNG	CATEGORY	NUMBER	N.L. RANK
፷	Strikeouts	268	1st
×	WHIP	0.90	1st
Շ	Opp. AVG	.178	1st
щ	Opp. OPS	.566	1st
ಠ	Hits per 9.0 IP	5.65	1st
S	FanGraphs.com WAR	6.0	1st
3	Baseball-Reference.com WAR	7.2	1st
≸	Quality Starts	22	T1st
◙	Complete Games	2	T1st
Ħ	ERA	2.51	2nd
Ž	Strikeouts per 9.0 IP	12.02	2nd
Ξ	Opp. OBP	.247	2nd
2	Strikeout-to-walk Ratio	4.87	3rd

MOST STRIKEOUTS IN A SINGLE SEASON IN D.C. BASEBALL HISTORY (1900-2018)

PLAYER (SEASON)	STRIKEOUTS
1. Walter Johnson (1910)*	313
2. Walter Johnson (1912)*	303
3. Max Scherzer (2018)**	300
4. Max Scherzer (2016)**	284
5. Max Scherzer (2015)	276
6. Max Scherzer (2017)**	268
7. Stephen Strasburg (2019)	251
8. Walter Johnson (1913)*	244
9. Max Scherzer (2019)	243
10. Stephen Strasburg (2014)**	242
*=Led American League / **=led National League	

Put together a historic season en route to earning his second Cy Young Award...In doing so, he became the first player in Nationals history (2005-present) to take home baseball's top pitching honor and just the second in franchise history (Nationals/Expos), joining only Pedro Martinez (1997)...Scherzer led the National League in a majority of the significant pitching categories (see info boxes that follow)...He went 20-7 with a 2.96 ERA in a career-high 34 starts...He tallied a career-high and Nationals record (2005-pres.) 284 strikeouts...His season was highlighted by yet another historic performance, striking out 20 Detroit Tigers on May 11 to become just the fourth pitcher in MLB history to strike out 20 batters in a nine-inning game (see info box below)...Was named an All-Star for the fourth consecutive season...He was 10-3 with a 3.03 ERA in the season's first half, won at least 10 games before the All-Star break for the fourth consecutive season...Via the Elias Sports Bureau, over the last 20 years, only two other pitchers reached double digits in wins prior to the break in each of four consecutive seasons: Greg Maddux (1997-2001) and Roy Halladay (2005-11)...The NL's only

		2016 NATIONAL I	LEAGUE RANKS	
	ا ق	CATEGORY	NUMBER	N.L. RANK
	2016 NATIONAL LEAGUE CY YOUNG	Strikeouts	284	1st
	ᅙᅵ	WHIP	0.97	1st
	⊊I	Opponent On-Base Percentage	.254	1st
	<u>်</u>	Strikeout-to-Walk Ratio	5.07	1st
	≅ I	Quality Starts	26	T1st
	¥۱	Innings Pitched	228.1	1st
	" 	Hits allowed per nine innings	6.50	2nd
	₹I	Left on Base Percentage	81.7%	2nd
	ᇎᅵ	FanGraphs.com WAR	5.6	3rd
	≅I	Strikeouts per nine innings	11.19	3rd
	≸Ι	Win Probability Added	3.60	4th
	<u>ہ</u> ا	Fielding Independent Pitching	3.28	5th
ı	ᅙ	Opponent OPS	.619	5th
П	٦.	ERA	2.96	8th

20-game winner capped his 2016 on an eight-game winning streak...Washington was 10-0 in those 10 starts (8-0, 3.34 ERA)...From June 1 through the end of the season, he went 15-3 with a 2.44 ERA...Struck out 194 batters, walked 34 and posted a 0.91 WHIP in this 23-game span (0.91 WHIP).

ING HISTORY

- Scherzer joined an exclusive club on May 11, 2016 vs. the Detroit Tigers as he became just the fourth pitcher in Major League history
 to strike out 20 batters in a nine-inning game...He joined Randy Johnson (May 8, 2001), Kerry Wood (May 6, 1998) and Roger Clemens
 (Sept. 18, 1996 & April 29, 1986)...Scherzer, who in 2015 became just the fifth pitcher in MLB history to throw two no-hitters in the
 same regular season, joined Johnson as the only pitchers in MLB history to have a no-hitter and a 20-strikeout game on his resume.
- Scherzer's 20 K's marked a Nationals record (2005-pres.), a franchise record (Nationals/Expos) and the most in D.C.-baseball history since Tom Cheney struck out 21 batters on Sept. 12, 1962 at Baltimore, but in a 16-inning performance...In Scherzer's three historic performances with WSH (two no-hitters, 20-K game), he has combined for 47 strikeouts and no walks.
- According to the Elias Sports Bureau, Scherzer's 20 strikeouts against the Tigers, for whom he pitched from 2010-14, are the most any
 pitcher has recorded in a game against his former team in MLB history.

2015

In his first season with Washington, earned his third consecutive All-Star selection, going 14-12 with a 2.79 ERA in 33 starts...The 33 starts matched a career high...Became the fifth pitcher in Major League history to throw two no-hitters in the same regular season with his magnificent performances on June 20 vs. PIT and Oct. 3 at NYM...They were the second and third no-hitters in Nationals history (See page 299 in History and Records section for detailed accounts)...Joined Johnny Vander Meer (1938), Allie Reynolds (1951), Virgil Trucks (1952) and Nolan Ryan (1973) as the only pitchers ever to throw two no-hitters in the same regular season, and you can add Roy Halladay (2010) to that list if you include the postseason...His then-career-high 17 strikeouts in no-hitter on Oct. 3 at NYM set a Nationals single-game record...According to the *Elias Sports Bureau*, Scherzer's 17 strikeouts tied Nolan Ryan (vs. DET, 7/15/73) for the MLB record for strikeouts in a no-hitter...Is the first pitcher in MLB history to throw two no-hitters in the same season without walking a single batter in either outing...Is the first to throw no-hitters against two postseason-bound teams in the same season... Led Major League Baseball with a 7.62 strikeout-to-walk ratio...That number ranked 13th in MLB history (since 1914)...His then-career-high 276 strikeouts ranked second in MLB and broke RHP Stephen Strasburg's Nationals (2005-present) single-season mark of 242 in 2014...Also ranked among MLB pitchers in opponent OBP (4th, ..242) and WHIP (4th, 0..92)...Ranked in the NLI in complete games (T1st, 4), shutouts (T1st, 3), strikeouts per 9.0 innings (2nd, 10..9), innings pitched (3rd, 238.2), ERA (8th, 2.79), and opp. slugging percentage (11th, ..358)... Earned back-to-back National League Pitcher of the Month (May/June) and National League Player of the Week honors (June 15-21)...Tossed back-to-back complete games, June 14 at MIL and June 20 vs. PIT...Per Elias, is the fifth pitcher in the Modern Era to allow one hit or fewer in back-

2014

In his final season with the Tigers, went 18-5 with a 3.15 ERA en route to his second consecutive All-Star selection...Ranked among American League pitchers in wins (T1st, 18), winning percentage (2nd, .783), strikeouts per 9.0 innings (2nd, 10.29), strikeouts (3rd, 252), innings pitched (5th, 220.1 IP), quality starts (T8th, 22) and ERA (9th, 3.15)...2014 marked the second straight season in which he led the AL (or tied for the lead) in wins... Established new single-season career highs with 220.1 innings pitched and 252 strikeouts...His strikeout total ranked as the sixth-highest single-season total in DET club history...Finished the season with an 18-5 record, a 3.15 ERA and 252 strikeouts...According to the Elias Sports Bureau, this marked the second time in MLB history that a pitcher, in consecutive seasons: won at least 15 games, lost no more than five, and struck out 200 or more batters, joining Sandy Koufax in 1963 and 1964... Named one of six finalists for the 2014 Marvin Miller Man of the Year Award...Struck out at least seven batters in each of his first seven starts...Became the first player in Detroit history to do so and the first player in the majors to do so since SFG's Tim Lincecum in 2010... On July 12 at CWS, making his 179th career start, threw his first career complete game (9.0 IP, 3 H, 3 BB, 8 K)...Earned the win in the 2014 All-Star Game...Struck out a season-high 14 batters on Aug. 14 vs. Pittsburgh.

In his Cy Young Award-winning season, led the American League with 21 wins and ranked second with 240 strikeouts and 10.08 strikeouts per nine innings, while placing fifth with a 2.90 ERA and tied for fifth with 214. Innings pitched...Was selected to the American League All-Star squad for the first time in his career...Started for the American League (1.0 IP, K)...Struck out a season-high 12 batters on April 17 at SEA... Began the season winning his first 13 decisions, a DET franchise record...Established a franchise record going 19 straight starts without a loss from Sept. 23, 2012-July 8, 2013...Fanned six-or-more batters in each of his first 18 outings to begin the season...According to the Elias Sports Bureau, it was the second longest such streak in American League history, (BOS Pedro Martinez's 29 GM - 2000)...Recorded his 1,000th MLB strikeout, Aug. 8 at CLE...Compiled a 13-1 record and a 3.19 ERA (46 ER/129.2 IP) and 152 strikeouts in 19 starts prior to the All-Star break...Finished 8-2 with a 2.44 ERA (23 ER/84.2 IP) and 88 strikeouts in 13 starts after the break...Pitched the 1,000th inning of his MLB career, Sept. 15 vs. KCR, doing so with 71 wins and 1,045 strikeouts... According to Elias, is the only other pitcher in MLB history who accumulated both as many wins and as many strikeouts as Scherzer through his first 1,000 innings is Pedro Martinez (71 wins & 1,075 strikeouts)...Earned the win in Games 1 and 4 of the 2012 ALDS vs. OAK...In two starts vs. BOS in the ALCS, went 0-1 with a 2.70 ERA with 21 strikeouts in 13.1 IP...Established a DET franchise record with 34 strikeouts during the 2013 postseason.

2012

Completed his third season with the Tigers, establishing then-career highs with 16 wins and 231 strikeouts...Led the American league with 11.1 strikeouts per nine innings, while ranking second with 231 strikeouts and tied for sixth with 16 wins...Struck out nine-or-more batters in 13 of his starts, topping all Major League pitchers with 13 such outings...Struck out a career high 15 batters, May 20 vs. PIT (W, 7.0 IP, 4 H, 2 ER, BB)...All 15 of his strikeouts came on swinging strikes...According to the *Elias Sports Bureau*, he was the first Major League pitcher with 15 swinging strikeouts since MIN's Johan Santana posted 15 swinging strikeouts, Aug. 19, 2007 vs. TEX...Started three Postseason games, going 1-0 with a 2.08 ERA (4 ER/17.1 IP) in starts between the ALDS vs. OAK, the ALCS vs. NYY and the World Series vs. SFG...Earned the win while striking out 10 batters in Game 4 of the American League Championship Series vs. NYY...Started Game 4 of the World Series (6.1 IP, 7 H, 3 ER, BB, 8 K), a game eventually won by SFG, 4-3, giving them the series sweep.

2011 =

In his second season with Detroit, won a then career-high 15 games and ranked ninth in the American League with a .625 winning percentage... Earned the win in his first six decisions of the season April 3 to May 9, establishing a career-best winning streak...Compiled a 16.0-inning scoreless streak over a three-start stretch April 18-29... Fanned a season-high 10 batters, Aug. 13 at BAL...Made the 100th start of his MLB career, Sept. 21 at KCR...Opponents hit .188 (29-for-154) with runners in scoring position against him, fourth-best in the AL...Pitched in four postseason games.

2010

Completed his first season with the Tigers, going 12-11 with a 3.50 ERA in 31 starts...He struck out 184 batters and ranked sixth among AL pitchers with 8.5 strikeouts per nine innings...Was on the Opening Day roster, but was optioned to Triple-A Toledo on May 15...He made two starts for the Mud Hens before he was recalled to DET for the remainder of the season...Went 11-7 with a 2.46 ERA (42 ER/53.2IP) and 158 strikeouts in 23 starts after being recalled from Toledo on May 30...2.46 ERA ranked second in the AL and his 158 strikeouts were good for fourth over that stretch...Fanned a then career-high 14 batters in 5.2 innings on May 30 vs. OAK...According to *Elias*, he was the first pitcher in MLB history with as many as 14 strikeouts in a game while pitching fewer than six innings.

2009

In his first full season in the big leagues, went 9-11 with a 4.12 ERA in 30 starts for the Arizona Diamondbacks...Ranked eighth in the National League with 9.19 strikeouts per nine innings...Began the season on the disabled list with a right shoulder strain...Rehabbed at Single A Visalia on April 9 before he was reinstated from the disabled list by ARI on April 14...Earned his first Major League win on May 16 at ATL (6.0 IP, 4 H, 3 BB, 4 K)...Struck out 10 batters in back-to-back starts. May 21 at FLA and May 26 vs. SDP.



Opened the season with Triple-A Tucson but enjoyed two stints with the D-backs...Went 1-1 with a 2.72 ERA in 13 games/10 starts for Tucson...Struck out 79 batters in 53.0 lP... Tabbed the Pacific Coast League Pitcher of the Week on April 14...Recalled by ARI on April 27...Made his MLB debut, April 29 vs. HOU, striking out seven batters in 4.1 innings of relief...Established a D-backs record for the most strikeouts by a pitcher making his MLB debut...Made his first MLB start, May 5 vs. PHI (L, 4.0 lP, 8 H, 5 ER, 2 BB, 5 K)...Posted a 2.90 ERA (10 ER/31.0) IP in 10 games/three starts before being optioned back to Tucson on June 13...Was sidelined June 18-July 19 with right shoulder inflammation...Was recalled by ARI on Aug. 29...Named the third-best prospect in the Pacific Coast League following the season by Baseball America...Started four games with Phoenix in the Arizona Fall League following the season, posting a 1-0 record, 3.38 ERA and 24 strikeouts.

2007

Started three games with the Fort Worth Cats in the American Association before signing with the Diamondbacks on May 31, 2007...Assigned to Single-A Visalia...Was tabbed the California League Pitcher of the Week for June 11-17...Fanned a season-high 13 batters on June 12 at San Jose... Was promoted to Double-A Mobile on June 18...Recorded 11 strikeouts on June 27 versus West Tenn...Named the fourth-best prospect in the ARI organization and 15th-best prospect in the Southern League following the season by Baseball America...Saw action in eight games with Scottsdale in the Arizona Fall League following the season, posting a 1-1 record, 2.13 ERA and 18 strikeouts...Selected by Arizona in the first round (11th overall pick) of the June 2006 First-Year Player Draft.

PERSONAL:

Maxwell M. Scherzer...Native of Chesterfield, MO...Attended Parkway Central High School and the University of Missouri...Named the Big 12 Conference Pitcher of the Year as a sophomore at the University of Missouri in 2005 after going 9-4 with a 1.86 ERA in 16 starts...Pitched for Team USA in the Summer of 2005...Went 2-1 with a 2.70 ERA and 24 strikeouts in four outings...He and his wife, Erica, have two daughters, Brooklyn and Kacey.

CAREER TRANSACTIONS 2006 Selected by ARI in first round (11th overall) of First-Year Player Draft. 2009 Acquired by DET with LHP Daniel Schlereth in exchange for RHP Edwin Jacks	5/31/17 at SFG (11) 6/21/17 at MIA (11) on 4/14/18 vs. COL (11)
(from DET) and RHP lan Kennedy (from NYY), Dec. 9. 2015 Signed with Washington as a free agent, Jan. 21.	5/11/18 at ARI (11) 7/27/18 at MIA (11) 8/12/18 at CHI (11)
SIGNED BY	9/3/18 vs. STL (11)
Joe Robinson (Diamondbacks)	9/8/18 vs. CHI (11)
	7/6/19 vs. KC (11)
CAREER FIELDING	9/18/19 at STL (11)
YEAR / POS. PCT. G PO A E TC DP	5/21/09 at FLA (10)
2019 / P .958 27 10 13 1 24 1	5/26/09 vs. SDP (10)
Career / P .955 365 124 171 14 309 12	8/13/11 at BAL (10)
OADEED DECTO	8/15/12 at MIN (10)
CAREER BESTS LONGEST START	4/29/13 vs. MIN (10)
WINNING STREAK	5/31/13 at BAL (10)
MOST SINGLE-GAME K'S	6/17/13 vs. BAL (10)
CAREER 10-K GAMES (93)	9/25/13 at MIN (10)
10/3/15 at NYM (17)	4/13/14 at SDP (10)
5/20/12 vs. PIT (15)	4/24/14 vs. CWS (10)
6/14/15 at MIL (15)	5/1/15 at NYM (10) 5/6/15 vs. MIA (10)
5/6/18 vs. PHI (15)	6/20/15 at PIT (10)
6/2/19 at CIN (15)	8/9/15 vs. COL (10)
5/30/10 vs. OAK (14)	9/2/15 at STL (10)
8/14/14 vs. PIT (14)	9/28/15 vs. CIN (10)
6/30/19 at DET (14)	5/17/16 at NYM (10)
6/6/17 at LAD (14)	6/18/16 at SDP (10)
6/28/14 at HOU (13)	6/24/16 at MIL (10)
5/27/15 at CHI (13)	6/29/16 vs. NYM (10)
5/26/17 vs. SDP (13)	7/23/16 vs. SDP (10)
5/19/18 vs. LAD (13)	8/9/16 vs. CLE (10)
6/5/18 vs. TBR (13)	8/25/16 vs. BAL (10)
9/20/18 vs. NYM (13)	9/27/16 vs. ARI (10)
6/17/12 vs. COL (12)	4/12/17 vs. STL (10)
4/17/13 at SEA (12)	6/11/17 vs. TEX (10)
9/15/13 vs. KC (12)	6/16/17 at NYM (10)
9/23/15 vs. BAL (12) 7/2/17 at STL (12)	7/7/17 vs. ATL (10)
5/30/18 at BAL (12)	7/15/17 at CIN (10)
3/28/19 vs. NYM (12)	8/13/17 at SFG (10) 8/28/17 vs. MIA (10)
9/7/08 at LAD (11)	9/24/17 at NYM (10)
9/17/10 at CWS (11)	3/30/18 at CIN (10)
4/13/12 at CWS (11)	4/9/18 vs. ATL (10)
4/12/13 at OAK (11)	4/25/18 at SFG (10)
8/24/13 at NYM (11)	6/16/18 at TOR (10)
7/24/14 at LAA (11)	8/2/18 vs. CIN (10)
8/9/14 at TOR (11)	8/23/18 vs. PHI (10)
8/30/14 at CWS (11)	9/25/18 vs. MIA (10)
5/16/15 at SDP (11)	4/26/19 vs. SDP (10)
6/1/16 at PHI (11)	5/6/19 at MIL (10)
6/13/16 vs. CHI (11)	6/14/19 vs. ARI (10)
8/3/16 at ARI (11)	6/19/19 vs. PHI (10)
8/30/16 at PHI (11)	6/25/19 at MIA (10)
5/4/17 vs. ARI (11) 5/9/17 at BAL (11)	9/24/19 vs. PHI (10)
0/0/1/ 0t DNE (11/	HOME RUNS HIT (1)8/1/17 at MIA (0'Grady)



DEREK

@ captaindurrack

@CaptainDurrack

BORN / 2020 OPENING DAY AGE

1/14/90 Cave City, KY / 30

MLB SERVICE 0.000

AWARDS AND HONORS

2018..... Eastern League All-Star (mid-season) 2014..... Carolina League All-Star (mid-season)

ACQUIRED

Signed as a Minor League free agent, Dec. 6, 2019

RHP

BATS RIGHT

THROWS RIGHT

HEIGHT 6'3"

WEIGHT 225

SELF CAREER RECORD

OLLI	OHNEEK KEGO	ILD.																			
YEAR	CLUB	W	L	ERA	G	GS	CG	SHO	SV	IP	Н	R	ER	HR	НВ	BB	SO	SO/9	WP	BK	BAA
2012	Auburn	1	3	3.27	26	0	0	0	14	33.0	32	13	12	0	1	8	25	6.8	2	0	.260
2013	Potomac	4	2	6.29	23	0	0	0	4	24.1	30	18	17	3	1	10	20	7.4	6	0	.309
	Hagerstown	0	3	3.41	24	0	0	0	4	31.2	34	12	12	2	3	6	29	8.2	0	0	.281
2014	Potomac	3	0	1.69	17	0	0	0	3	26.2	19	5	5	1	2	5	30	10.1	2	0	.196
	Harrisburg	2	4	3.38	25	0	0	0	1	40.0	44	21	15	7	0	13	31	7.0	1	0	.273
2015	Harrisburg	1	0	5.14	8	0	0	0	0	14.0	23	8	8	3	0	7	13	8.4	0	0	.383
	Potomac	3	5	3.09	29	0	0	0	2	46.2	48	16	16	4	3	8	32	6.2	3	0	.262
2016	Potomac	0	0	0.00	5	0	0	0	1	7.2	3	0	0	0	0	2	4	4.7	0	0	.120
	Harrisburg	4	2	4.10	30	0	0	0	0	52.2	60	25	24	5	0	18	43	7.3	1	0	.293
	Syracuse	0	0	4.91	2	0	0	0	1	3.2	4	2	2	0	0	0	1	2.5	0	0	.286
2017	Harrisburg	4	3	3.86	36	2	0	0	1	58.1	58	27	25	7	0	18	36	5.6	0	0	.262
	Syracuse	1	0	2.70	1	0	0	0	0	3.1	3	1	1	0	0	2	1	2.7	0	0	.250
2018	Harrisburg	5	2	3.05	42	0	0	0	6	56.0	52	21	19	5	0	7	39	6.3	1	0	.252
	Syracuse	1	0	0.00	2	0	0	0	0	3.1	3	1	0	0	0	0	4	10.8	0	0	.231
2019	Fresno	4	2	5.91	48	1	0	0	8	74.2	96	57	49	15	5	16	55	6.6	3	0	.310
MINO	RS TOTALS	33	26	3.88	318	3	0	0	45	476.0	509	227	205	52	15	120	363	6.9	19	0	.275

Washington's ninth round pick in the 2012 First-Year Player Draft out of the University of Louisville...Will take part in his first Major League Spring Training in 2020.

Ranked sixth in the Nationals' system with eight saves.

Went 6-2 with a 2.88 ERA between Double-A Harrisburg and Triple-A Syracuse...Was named a mid-season Eastern League All-Star.

Made 37 appearances between Double-A Harrisburg and Triple-A Syracuse.

Appeared in 37 games between Single-A Potomac, Double-A Harrisburg and Triple-A Syracuse...Went 4-2 with two saves and a 3.66 ERA between the three stops...Made his first appearance in Triple-A.

2015

Went 4-5 with a 3.56 ERA in 37 games between Double-A Harrisburg and Single-A Potomac.

Was named a Carolina League mid-season All-Star (3-0, 1.69 ERA)...Was promoted to Double-A Harrisburg on June 13...Following the season, participated in the Arizona Fall League.

His eight saves were fourth among Nationals Minor Leaguers.

His 14 saves were tied for the most in the New York-Penn League and were fourth-most in the Nationals organization.

Derek Austin Self...Graduated from Caverna (KY) High School and attended the University of Louisville...Began the 2012 season as UL's setup man before taking over the closer role...Went on to collect a team-leading seven saves while posting a 2-2 record and a 3.41 ERA...Named third-team All-Big East.

	- 1
	я
ı.	4 1
C	7 I

CAREER TR	ANSACTIONS
2012	Selected by Washington in the ninth round of the First-Year Player Draft.
2010	Cigned with Washington on a free agent Dog C

SIGNED BY Reed Dunn (Nationals)





SHUCK

38

OF/LHP

BATS LEFT

THROWS LEFT

HEIGHT 5'11"

WEIGHT 195

BORN / 2020 OPENING DAY AGE

6/18/87 Westerville, OH / 32

MLB SERVICE 4.036

ACQUIRED

AWARDS AND HONORS

Pacific Coast League Player of the Week (Aug. 5)

Wilson Team Defensive Player of the Year (LAA)

..... Pacific Coast League All-Star (mid-season)
..... Texas League Player of the Week (May 17)

MLBPAA Heart and Hustle Award (LAA)

2010...... Texas League All-Star (mid-season)
2008..... New York-Penn League All-Star (mid-season)

Signed as a free agent, Jan. 15, 2020

SHUCK CAREER RECORD

01100	ONOON ONKEEN NEOOND																					
YEAR	CLUB	AVG	G	AB	R	Н	TB	2B	3B	HR	RBI	SH	SF	HP	BB	SO	SB	CS	OBP	SLG	OPS	E
2008	Tri-City Valley	.300	65	263	51	79	113	12	5	4	24	2	1	2	35	34	8	6	.385	.430	.815	2
2009	Lancaster	.315	133	556	98	175	230	30	11	1	36	4	0	4	64	55	18	9	.389	.414	.803	4
2010	Corpus Christi	.298	101	389	52	116	140	14	2	2	28	0	0	0	46	56	9	9	.372	.360	.732	3
	Round Rock	.273	36	139	15	38	44	2	2	0	7	1	0	0	16	15	7	3	.348	.317	.665	0
2011	Oklahoma City	.297	108	354	60	105	130	11	7	0	30	4	1	4	56	30	20	11	.398	.367	.765	5
	Houston	.272	37	81	9	22	26	2	1	0	3	0	0	0	11	7	2	0	.359	.321	.680	1
2012	Oklahoma City	.298	115	315	49	94	111	11	3	0	33	2	2	0	39	20	12	8	.374	.352	.726	2
2013	Los Angeles (AL)	.293	129	437	60	128	160	20	3	2	39	6	7	1	27	54	8	4	.331	.366	.697	2
2014	Salt Lake Bees	.320	102	406	64	130	181	18	9	5	57	4	9	3	43	30	9	6	.382	.446	.828	3
	Los Angeles (AL)	.167	22	84	10	14	21	1	0	2	9	1	0	0	3	11	2	0	.195	.250	.445	0
	Cleveland	.077	16	26	2	2	2	0	0	0	0	0	0	0	0	1	0	0	.077	.077	.154	0
2015	Chicago (AL)	.266	79	143	15	38	50	8	2	0	15	3	2	1	16	16	7	5	.340	.350	.690	0
	Charlotte	.100	3	10	2	1	1	0	0	0	0	0	0	0	1	2	0	0	.182	.100	.282	0
2016	Chicago (AL)	.205	80	224	27	46	67	5	2	4	14	3	1	- 1	12	21	3	3	.248	.299	.547	2
	Charlotte	.299	37	154	20	46	65	9	2	2	17	2	3	0	11	13	4	2	.339	.422	.761	0
2017	Rochester	.259	123	424	41	110	156	26	4	4	37	1	6	3	41	43	4	1	.325	.368	.693	3
2018	Miami	.192	70	130	10	25	30	3	1	0	4	1	0	- 1	10	22	2	2	.255	.231	.486	0
	New Orleans	.327	51	165	28	54	76	13	0	3	16	0	2	0	23	23	11	1	.405	.461	.866	0
2019	Pittsburgh	.213	27	47	4	10	12	0	1	0	2	1	0	1	8	10	1	1	.339	.255	.594	0
	Indianapolis	.268	53	142	17	38	63	12	2	3	14	0	0	0	16	17	3	1	.342	.444	.786	1
MINO	RS TOTALS	.297	927	3317	497	986	1310	158	47	24	299	20	24	16	391	338	105	57	.372	.395	.767	23
MLB T	OTALS	.243	460	1172	137	285	368	39	10	8	86	15	10	5	87	142	25	15	.296	.314	.610	5

CARFER PITCHING RECORD

• • • • • • • • • • • • • • • • • • • •																					
YEAR	CLUB	W	L	ERA	G	GS	CG	SHO	SV	IP	Н	R	ER	HR	НВ	BB	SO	SO/9	WP	BK	BAA
2012	Oklahoma City	0	0	0.00	1	0	0	0	0	1.0	0	0	0	0	0	0	0	0.0	0	0	.000
2016	Chicago (AL)	0	0	9.00	1	0	0	0	0	1.0	1	1	1	0	0	0	0	0.0	0	0	.250
2019	Pittsburgh	0	0	0.00	1	0	0	0	0	1.0	1	0	0	0	0	1	0	0.0	0	0	.250
	Indianapolis	0	0	3.79	14	2	0	0	0	19.0	15	8	8	3	2	17	23	10.9	2	0	.214
MINO	RS TOTALS	0	0	3.60	15	2	0	0	0	20.0	15	8	8	3	2	17	23	10.4	2	0	.208
MLB T	OTALS	0	0	4.50	2	0	0	0	0	2.0	2	1	1	0	0	1	0	0.0	0	0	.250

CAREER =

A veteran of 12 professional seasons, he joins the Nationals on a Minor League contract with an invite to 2020 MLB Spring Training as a two-way player...Was originally selected by Houston in the sixth round of the 2008 First-Year Player Draft...Made his Major League debut with Houston on Aug. 5, 2011...Has played left field (163 G), right field (95 G), center field (91 G) and pitcher (2 G) during his seven-year Major League career...Made his first career pitching appearance on June 8, 2016 vs. Washington.

2019

Began season with the Pirates and was the Opening Day starter in center field...Reached base safely in his first five games...From March 28 through April 13 he recorded a .483

on-base percentage and went 6-for-21 (.286) with seven walks and a hit-by-pitch...Made his second career appearance as a pitcher on April 22 vs. Arizona, tossing a scoreless ninth inning and giving up just one hit and one walk...Pitched in 14 games (2 starts) at Triple-A, pitching to a 3.79 ERA and giving up 15 hits, eight runs, 17 walks with 23 strikeouts.

2013.....

2018

Attended spring training as a non-roster invite with Miami...Began season with Triple-A New Orleans before having contract selected by Miami on April 13...Made Marlins debut on April 13 as a starter in right field vs. Pittsburgh and went 4-for-4 with a triple and two runs scored...The four hits marked a career-high and tied a record for most hits in a Marlins debut...Tied his four-hit game on June 14 vs. San Francisco...Appeared in right field (23 G), left field (15 G) and center field (8 G) for Miami before being designated for assignment on July 5 and outrighted to Triple-A New Orleans on July 7 for the remainder of the season...Hit .347 (50-for144) with 11 doubles, three home runs and 14 RBI following the Pacific Coast League All-Star break.

Spent the sesaon at Triple-A Rochester in the Twins' system...Recorded hits in 17 of his last 20 games of the season, going 23-for-72 (.319)...Had a hit in six of last seven games of season, recording a .286 batting average (8-for-28)...Recorded a season-high four RBI on Sept. 4, his last game of the season.

Made Opening Day roster for Chicago and played in four games before being optioned to Triple-A Charlotte on April 19...Went on to enjoy two more stints with White Sox: May 30-Aug. 1 and Aug. 3 through the end of season...Made first career pitching appearance June 8 vs. Washington, allowing one run on one hit in 1.0 inning pitched...Homered in consecutive games for the first time in his career June 25 and 26 vs. Toronto.

Spent the entire 2015 season with Chicago...Recorded the game-winning pinch-hit RBI-single on April 11 vs. Minnesota...Hit game-winning RBI-double as pinch-hitter on July 5 vs. Baltimore...Was placed on the 15-day Injured List from Aug. 1-16 with strained left hamstring...Ranked tied for third in American League in pinch hits (8) and average (.267), and sixth in RBI (6)...Hit .325 (13-for-40) with runners in scoring position.

Began the season at Triple-A Salt Lake before being recalled by Los Angeles (AL) on April 9...Hit second career leadoff home run on April 19 at Detroit off of Max Scherzer...Optioned back to Triple-A on May 3; recalled again from July 26-Aug. 2...Designated for assignment on Sept. 2 and claimed by Cleveland on Sept. 5 and made his debut on Sept. 6.

Spent first full season in the Majors with Los Angeles (AL)...Hit first Major League home run July 29 at Texas off of Matt Garza...Hit first career leadoff home run August 20 vs. Cleveland...Led American League rookies in hits (128), runs scored (60) and multi-hit games (37), tied for lead in total bases (160), ranked second in doubles (20), and third in batting average (.293)...Was Los Angeles Angels recipient of the "Heart and Hustle" Award.

Spent 2012 with Triple-A Oklahoma City in Houston's system, playing in 115 games and batting .298 (94-for-358) with 12 stolen bases...Had seasonbest 10-game hitting streak from July 6-20 and .452 batting average (14-for-31).

Began the season with Triple-A Oklahoma City and had contract purchased by Houston on Aug. 5...Made Major League debut that night as a defensive replacement vs. Milwaukee...He recorded his first career hit, singling off Yovani Gallardo in his first at-bat...Optioned back to Oklahoma City on Aug. 24 and recalled on Sept. 2 for remainder of season.

Split the season between Double-A Corpus Christi and Single-A Round Rock, combining to hit .292 (154-for-528) in 137 games...Ranked second among Houston minor leaguers in hits...Had three hitting streaks reach double-digits: 12 hits (July 12-25); 11 (May 8-19) and 10 (June 15-24)... Earned Texas League Player of the Week honors for May 10-16 after going 11-for-27 (.407) in six games over that span, with seven RBI...Named to Texas League Midseason All-Star Team...Played for the Peoria Javelinas in the Arizona Fall League following the season.

Spent the season with Single-A Lancaster and led the California League in hits (175) and at-bats (556), was fourth in runs (98), seventh in batting average (.315) and triples (11), and eighth in on-base percentage (.389).

Made professional debut in with Single-A Tri-City and earned New York-Penn League Midseason All-Star honors...Had a 13-game hitting streak from July 26-Aug. 11, batting .339 (20-for-59).

CAREER TRANSACTIONS

2019 / P

Jack Burdett Shuck...Married to wife, Christine...2005 graduate of Galion (OH) High School, where he was a two-time All-State selection...Attended Ohio State University from 2006-08, where he hit .343 (166-for-484) with 15 doubles, seven triples, one home run and 79 RBI in 138 career games... Brother-in-law to Major League pitcher, Mark Melancon.

	2008 Selecte	d by HOU in six	th round	of First-	Year Pla	yer Drat	t.			
	2012 Signed	by LAA as a fre	e agent,	Nov. 20.						
	2014 Claimed off waivers by CLE, Sept. 5.									
	2014 Claimed off waivers by CWS, Nov. 3.									
	2016 Signed by MIN as a free agent. Dec. 19.									
	2017 Signed by MIA as a free agent, Bee. 13.									
	2019 Signed									
\sim	2020 Signed	by Washington	as free	agent, Ja	n. 15.					
ᄀ										
SHUCK	SIGNED BY									
ᄍ	Nick Venuto (Astro:	s)								
1 • '		•								
	2019 FIELDING									
	YFAR / POS.	PCT.	G	PO	1	Е	TC	DP		
					- А					
	2019 / RF 2019 / LF	1.000	10	12	U	U	12	0		
		1.000		11	0		0	0		

YEAR / POS.	РСТ.	G	P0	Α	Ε	TC	DP	
CAREER / LF	.992	163	235	10	2	247	0	
CAREER / RF	1.000	95	112	5	0	117	0	
CAREER / CF	.979	91	186	5	4	195	0	
CAREER / P	_	2	0	0	0	0	0	
CAREER BESTS								
CINCLE CAME HITC		4 2 1	+ C/1 A	/10 CI	TO.			

CADEED EIEI DING

OHIGEE GAME HITO	4, LA, 1031 0/14/10 V3. 01 U
SINGLE-GAME RBI	4, 6/25/13 at DET
HITTING STREAK	5 games, 2x, last 8//11/13-8/15/13
MULTI-HR GAMES	None
CAREER GRAND SLAMS	None
CAREER PINCH HOMERS	None
CAREER WALK-OFF HOMERS	None



SNYDER

🗇 brandonsnyder29 🍏 @BrandonSnyder29

BORN / 2020 OPENING DAY AGE 11/23/86 Las Vegas, NV / 33

MLB SERVICE 2.063

ACQUIRED

AWARDS AND HONORS

Baltimore's No. 20 prospect, per *Baseball America* Baltimore's No. 6 prospect, per *Baseball America*

Baltimore's No. 9 prospect, per Baseball America

Baltimore's No. 6 prospect, per Baseball America

Baltimore's No. 7 prospect, per Baseball America Baltimore's No. 7 prospect, per Baseball America

International League All-Star (mid-season)

Arizona Fall League Rising Stars Game International League Player of the Week (Aug. 10)

MiLB.com Organization All-Star

Hawaiian Winter League All-Star

2017.....

2017.

2011

2010

2009

2009

2008

2007

2007

Signed as a free agent, Dec. 20, 2019

INF

BATS RIGHT

THROWS RIGHT

HEIGHT 6'2"

WEIGHT 215

SNYDER CAREER RECORD

SITIU	EN OANEEN NE	UUIND																				
YEAR	CLUB	AVG	G	AB	R	Н	TB	2B	3B	HR	RBI	SH	SF	HP	BB	SO	SB	CS	OBP	SLG	OPS	E
2005	Bluefield	.271	44	144	26	39	71	8	0	8	35	1	6	1	28	36	7	2	.380	.493	.873	4
	Aberdeen	.393	8	28	4	11	13	2	0	0	6	0	1	0	2	7	0	0	.419	.464	.883	2
2006	Delmarva	.194	38	144	12	28	49	12	0	3	20	3	3	0	9	55	0	0	.237	.340	.577	5
	Aberdeen	.234	34	124	14	29	42	8	1	1	11	0	1	1	5	43	2	1	.267	.339	.606	7
2007	Delmarva	.283	118	448	63	127	189	23	3	11	58	1	2	6	44	107	0	2	.354	.422	.776	11
2008	Frederick	.315	116	435	70	137	213	33	2	13	80	1	7	4	29	83	3	2	.358	.490	.848	12
2009	Bowie	.343	58	201	24	69	120	19	1	10	45	0	3	2	27	45	0	1	.421	.597	1.018	5
	Norfolk	.248	73	262	36	65	93	18	2	2	43	0	6	5	24	64	3	1	.316	.355	.671	6
2010	Norfolk	.257	98	339	36	87	138	22	1	9	43	0	2	7	28	101	4	1	.324	.407	.731	11
	Aberdeen	.231	3	13	2	3	7	1	0	1	4	0	0	0	0	2	0	0	.231	.538	.769	0
	Baltimore	.300	10	20	1	6	8	2	0	0	3	0	0	0	0	3	0	- 1	.300	.400	.700	2
2011	Norfolk	.261	114	448	55	117	182	21	1	14	71	0	9	5	32	91	1	2	.312	.406	.718	10
	Baltimore	.231	6	13	2	3	4	- 1	0	0	1	0	0	1	3	4	0	0	.412	.308	.720	1
2012	Texas	.277	40	65	11	18	29	2	0	3	9	1	0	0	3	26	0	0	.309	.446	.755	0
	Round Rock	.253	23	87	12	22	35	7	0	2	9	1	0	0	4	30	0	0	.286	.402	.688	3
2013	Pawtucket	.261	68	249	37	65	113	16	1	10	37	0	1	7	20	69	3	1	.332	.454	.786	9
	Boston	.180	27	50	5	9	18	3	0	2	7	0	0	2	0	16	0	0	.212	.360	.572	1
2014	Pawtucket	.206	35	126	13	26	56	6	0	8	19	0	1	3	11	50	1	0	.284	.444	.728	2
2015	Bowie	.278	93	334	59	93	156	26	2	11	52	0	1	4	37	105	1	0	.356	.467	.823	8
2016	Gwinnett	.327	43	147	19	48	65	8	0	3	26	1	3	1	8	35	6	0	.358	.442	.800	0
	Atlanta	.239	37	46	8	11	30	5	1	4	9	0	0	0	1	16	0	0	.255	.652	.907	1
2017	Syracuse	.263	121	418	72	110	205	24	1	23	77	0	5	11	52	127	4	4	.356	.490	.846	5
2018	Durham	.253	106	387	56	98	180	24	2	18	60	0	5	4	42	146	2	0	.329	.465	.794	8
	Tampa Bay	.167	2	6	0	1	2	1	0	0	0	0	0	0	0	2	0	0	.167	.333	.500	0
2019	Fresno	.257	116	417	75	107	224	24	0	31	80	0	4	11	26	153	3	1	.314	.537	.851	14
MINO	RS TOTALS	.270	1309	4751	685	1281	2151	302	17	178	776	8	60	72	428	1349	40	18	.335	.453	.788	122
MLB T	OTALS	.240	122	200	27	48	91	14	1	9	29	1	0	3	7	67	0	1	.276	.455	.731	5

CADEED

Northern Virginia native (Centerville, Va.) and graduate of Westfield High School in Chantilly, Va. returns to the Nationals on a Minor League contract with an invite to 2020 MLB Spring Training...Was also a non-roster invite to 2017 and 2019 Spring Training with Washington...Has played first base (628 G), third base (195 G), right field (71 G), left field (62 G), second base (58 G), catcher (31 G), pitcher (10 G), center field (3 G), and shortstop (2 G), during his 15-year Minor League career...Versatility has translated to MLB career, where he has played first base (33 G), third base (28 G), left field (7 G), right field (5 G), and catcher (1 G)...Has recorded a .498 slugging percentage (72 2B, 3 3B, 72 HR) across his last two Minor League seasons.

2019

Clubbed a career-high 31 home runs in 117 games with Triple-A Fresno...Ranked among Nationals Minor Leaguers in home runs (2nd, 31), extra-base hits (2nd, 55),

RBI (3rd, 80), slugging percentage (3rd, .537), runs scored (4th, 75) and OPS (8th, .852)...Made seven pitching appearances, going 1-1 with a 4.00 ERA (4 ER/9.0 IP)...Opposing batters hit .133 (4-for-30) with six strikeouts and one walk against him.

2018

Spent the majority of the season with Triple-A Durham in Tampa Bay's organization...Had his contract selected on April 17, appeared in two games with the Rays before being designated for assignment and returning to Duraham on April 21...Appeared mainly at third base (54 G) and first base (44 G).

2017

Spent the season in Washington's system, appearing in 121 games with Triple-A Syracuse...Ranked second among Nationals Minor Leaguers in home runs (23) and RBI (77)...Both were career highs...Was named an International League All-Star and an Organization All-Star following the season.

Enjoyed two stints with Atlanta...His first eight hits were all extra-base hits (4 2B, 3 HR, 1 3B) making him the first Braves player in the Modern Era (since 1900) whose first eight hits of a season all went for extra bases (Elias).

2015

Appeared in 93 games for Double-A Bowie in the Orioles system after playing one game with independent Southern Maryland to open his campaign... Posted an 11-game hitting streak from June 14-29, batting .371 (13-for-35) with 14 runs, seven extra-base hits and five RBI during the stretch... Batted .304 (65-for-214) over a three-month stretch from May through July, with 10 of his 11 home runs on the season.

2014

Played just 35 games with Triple-A Pawtucket in the Boston chain, batting ,206 with eight home runs.

2013

Split the season between Triple-A Pawtucket (68 games) and Boston (27 games)...Made 11 starts for the Red Sox, and drove in a run in four of them... Five of his nine hits went for extra-bases (3 doubles, 2 home runs) and both of his home runs came at Fenway Park...At the time of his promotion to Boston on June 25, was leading Triple-A Pawtucket with 36 runs and 16 doubles, and ranked second on the club with 37 RBI and 10 home runs.

2012

Enjoyed two stints with Texas...Made his first career Opening Day roster... Started for Texas at first base (8), right field (3), designated hitter (2), third base (1) and left field, matching Michael Young for the most positions with a start on the team (5)...Hit his first career home run on May 2 at Toronto (Romero)...Went 3-for-5 with a homer and six RBI on May 7 at Baltimore...Became just the third rookie in Rangers history with at least six RBI in a game.

2011

Spent the bulk of the season at Triple-A Norfolk, batting .261 with 21 doubles, a career-high 14 home runs and 71 RBI in 114 games...Appeared in six games over two stints with Baltimore...Hit safely in two of his four big league starts, all at first base.

2010

Played his first full season at the Triple-A level with Baltimore's Norfolk club...Made his Major League debut as a defensive replacement at first base in the ninth inning on Sept. 10 at Detroit...Recorded his first MLB hit and RBI with a second-inning single on Sept. 13 vs. Toronto (Rzepczynski).

2009

Split the season between Baltimore's Double-A Bowie and Triple-A Norfolk clubs, combining to bat .289 (134-for-463) with 12 homers and a career-high 88 RBI...Named the International League Player of the Week for Aug 3-9, when he hit .500 with four RBI and five runs.

2008

Ranked second in the Carolina League in average and fifth in hits...Had a 17-game hitting streak from June 13 to July 16.

2007

Rebounded from an injury-plagued 2006 and won the Moe Drabowsky Comeback Player of the Year Award.

2006

Combined to hit .213 (57-for-268) in 72 games between Single-A Aberdeen and Single-A Delmarva.

2005

Spent most of his first professional season at short-season Single-A Bluefield...Named the Appalachian League's top prospect by Baseball America.

PERSONA

Brandon Roger Snyder...Attended Westfield High School in Chantilly, Va...His father, Brian Snyder, enjoyed a 12-year professional career in the Seattle (1979-85), San Diego (1986-87), Oakland (1988-89) and Atlanta (1990) chains...Appeared in the big leagues for Seattle in 1985 and Oakland in 1989.

CAREER TRANSACTIONS
2005 Selected by BAL in first round (No. 13) of First-Year Player Draft.
2012 Acquired by TEX in exchange for cash considerations, Jan. 3.
2013 Signed with BOS as a free agent, April 2.
2015 Signed with BAL as a free agent, April 27.
2016 Signed with Washington as a free agent, Nov. 16.
2017 Signed with TBR as a free agent, Dec. 14.
2019 Signed with Washington as a free agent, Jan. 9.

.... Signed with Washington as a free agent, Dec. 19.


SIGNED BY
Ty Brown (Orioles)

CAREER FIELDING

CAREER FIELDING								
YEAR / POS.	РСТ.	G	P0	Α	Ε	TC	DP	
CAREER / 1B	.984	33	169	13	3	185	13	
CAREER / 3B	.957	28	14	30	2	46	4	
CAREER / LF	1.000	7	3	0	0	3	0	
CAREER / RF	1.000	5	7	0	0	7	0	
CAREER / C	1.000	1	1	0	0	1	0	

CAREER BESTS

SINGLE-GAME HITS	3, 2x, last 5/7/12 at BAL
SINGLE-GAME RBI	6, 5/7/12 at BAL
HITTING STREAK	3 games, Many Times
MULTI-HR GAMES	None
CAREER GRAND SLAMS	None
CAREER PINCH HOMERS (4)	5/15/12 vs. KCR (Mijares)
	6/24/16 vs. NYM (Matz)
	9/11/16 vs. NYM (Lugo)
	9/30/16 vs. DET (Norris)
CAREER WALK-OFF HOMERS	None



JUAN SOTO

@JuanSoto25

BORN / 2020 OPENING DAY AGE 10/25/98 Santo Domingo, DOM / 21

> MLB SERVICE 1.134

> > ACQUIRED

Signed as a non-drafted free agent, July 2, 2015

BATS LEFT

THROWS LEFT

HEIGHT 6'1"

WEIGHT 220

SOTO CAREER RECORD

00.0	OTHICEER REGO																					
YEAR	CLUB	AVG	G	AB	R	Н	TB	2B	3B	HR	RBI	SH	SF	HP	BB	SO	SB	CS	OBP	SLG	OPS	Ε
2015								DII	D NOT F	LAY / S	Signed L	ate										
2016	Auburn	.429	6	21	3	9	12	3	0	0	1	0	0	0	3	4	0	0	.500	.571	1.071	2
	GCL Nationals	.361	45	169	25	61	93	11	3	5	31	0	0	0	14	25	5	2	.410	.550	.960	0
2017	Hagerstown	.360	23	86	15	31	45	5	0	3	14	0	0	0	10	8	1	2	.427	.523	.950	2
	GCL Nationals	.320	9	25	3	8	11	1	1	0	4	0	0	0	2	1	0	0	.370	.440	.810	0
2018	Hagerstown	.373	16	59	12	22	48	5	3	5	24	0	1	0	14	13	2	0	.486	.814	1.300	1
	Potomac	.371	15	62	17	23	49	3	1	7	18	0	0	0	11	8	0	1	.466	.790	1.256	1
	Harrisburg	.323	8	31	4	10	18	2	0	2	10	0	0	0	4	7	1	0	.400	.581	.981	0
	Washington	.292	116	414	77	121	214	25	1	22	70	1	0	0	79	99	5	2	.406	.517	.923	2
2019	Washington	.282	150	542	110	153	297	32	5	34	110	0	6	3	108	132	12	1_	.401	.548	.949	2
MINO	RS TOTALS	.362	122	453	79	164	276	30	8	22	102	0	1	0	58	66	9	5	.434	.609	1.043	6
MLB T	OTALS	.287	266	956	187	274	511	57	6	56	180	1	6	3	187	231	17	3	.403	.535	.937	4

@juansoto 25

2019 POSTSEASON

RD. CLUI	B, OPP	AVG	G	AB	R	Н	TB	2B	3B	HR	RBI	SH	SF	HP	BB	SO	SB	CS	OBP	SLG	OPS	Е
NLWC WSH	l vs. MIL	.250	1	4	0	1	1	0	0	0	2	0	0	0	0	2	0	0	.250	.250	.500	0
NLDS WSH	l vs. LAD	.278	5	18	4	5	11	0	0	2	4	0	0	1	3	4	0	0	.409	.611	1.020	0
NLCS WSH	l vs. STL	.188	4	16	2	3	4	1	0	0	1	0	0	0	1	7	0	0	.235	.250	.485	1
WS WSH	l vs. HOU	.333	7	27	6	9	20	2	0	3	7	0	0	0	5	8	1	0	.438	.741	1.178	1
TOTALS		277	17	65	12	18	36	3	0	5	14	0	0	1	9	21	1	0	373	.554	927	2

In his first two Major League seasons, has proven to be one of the most productive and feared hitters in the National League while putting together historic numbers for players under 21 years old...Learned to play left field in the Major Leagues and was named a finalist for the 2019 Gold Glove...Made Major League Baseball history for a player his age throughout the 2019 Postseason (see 2019 section for list off accomplishments)...Boasts an advanced offensive approach that allowed him to move quickly through Washington's Minor League system...According to Baseball America, was one of Washington's top prospects in 2018 (No. 2, No. 56 in baseball) and 2017 (No. 3).

AWARDS AND HONORS

2019	Babe Ruth Postseason MVP (BBWAA)
2010	All MIR Second Team

Rawlings Gold Glove Finalist (NL LF)

2019 . World Series Champion (WSH) National League Rookie of the Year Runner Up (BBWAA)

National League Rookie of the Month (Sept.)

2018 National League Rookie of the Month (July)

2018..... National League Rookie of the Month (June)

. Carolina League Player of the Week (May 6)

2018..... South Atlantic League Player of the Week (April 15)

South Atlantic League Player of the Month (April)

Washington's No. 2 prospect, per Baseball America

2017..... Washington's No. 3 prospect, per Baseball America

2016.. MiLB.com Organization All-Star

Gulf Coast League MVP

2016..... Gulf Coast League All-Star (post-season)

2016..... Baseball America Rookie All-Star

2016..... Washington's No. 24 prospect, per Baseball America

М	MOST CAREER HR BEFORE 21ST B-DAY									
Rk.	Player	Home Runs								
1	Mel Ott (HOF)	61								

Home Runs
61
56
56

M	MOST CAREER RBI BEFORE 21ST B-DAY										
Rk.	Player	RBI									
1.	Mel Ott (HOF)	251									
2.	Phil Cavaretta	200									
3	Juan Soto	180									

M	MOST CAREER BB BEFORE 21ST B-DAY									
Rk.	Player	Walks								
1.	Juan Soto	187								
2.	Mel Ott (HOF)	179								
3	John McGraw (HOF)	1/15								

Once again put together an historic season for a player before turning 21 years old...Was named Babe Ruth Postsesaon MVP by the New York BBWAA, second-team All-MLB and a Gold Glove Finalist...His 34 home runs were tied for second-most by a 20-year old in Major League history behind Mel Ott (42 in 1929)...Ranked among National League hitters in walks (3rd, 108), on-base percentage (5th, .401), OPS (6th, .949) and slugging percentage (12th, .548)...Hit go-ahead, game-winning three-run homer on April 9 at Philadelphia (Alvarez)...On July 13 he hit a two-run home run to pull ahead of the Philadelphia Phillies, 4-3...It was his third career go-ahead home run in the ninth inning or later...All three coming against Philadelphia...Recorded a career-high four walks on Sept. 23 vs. Philadelphia...Recorded RBI in career-long seven straight games (7/26-8/2)...Homered in three straight games (7/30-8/2)...Appeared in his first career Postseason and went on to start in 17 Postseason games...Laced game-winning, bases loaded, three-run single in the bottom of the eighth inning that plated Michael A. Taylor, Andrew Stevenson and Anthony Rendon and propelled Washington to the NLDS for the fifth time in team history (2005-pres.)...According to Stats, Inc., he became the youngest player in Postseason history to come through with the game-tying or go ahead RBI in the eighth inning or later...Recorded his second Postseason homer in Game 5 of the NLDS, a game-tying solo home run off Clayton Kershaw...Became the eighth player in MLB history to hit a home run in a Postseason game before his 21st birthday and one of five to homer more than once: Miguel Cabrera (4), Mickey Mantle (2), Andruw Jones (2), Rafael Devers (2), Manny Machado (1), Bryce Harper (1), Ronald Acuña Jr. (1)...Recorded the first NLCS hit of his career in the top of the ninth inning of Game 1...He became the first player younger than 21 years old to notch a hit in an NLCS game since Justin Upton in Game 4 of the 2007 NLCS...He joined Upton, Miguel Cabrera, Andruw Jones and Claudell Washington as the only players to record a hit in an NLCS contest while younger than 21 years old...In Game 1 of the World Series, he clubbed a mammoth solo home run in the top of the fourth inning, to tie the game at 2-2 and in the fifth inning, his two-run double extended Washington's lead to 5-2...Became the youngest player to appear in a World Series game since Adalberto Mondesi (20.095)...Since 1997, only Mondesi, Miguel Cabrera (2003) and Francisco Rodriguez (2002) had appeared in a World Series game prior to their 21st birthday...He became the fourth different player (fifth time) to homer in a World Series game before his 21st birthday, joining Miguel Cabrera (G4, 2003), Andruw Jones (G1, 1996) and HOF Mickey Mantle (G6 and G7, 1952)... Turned 21-years-old on Oct. 25, the day of Game 3...Clubbed his second home run of the World Series in Game 5...Became the fifth player younger than 22 years to hit multiple World Series home runs, joining Hall of Famers Mickey Mantle (4) and Jimmie Foxx (2), as well as Tony Kubek (2) and Andruw Jones (2)...Game 5 marked the first in World Series history in which multiple players age 22-or-younger hit a home run (Yordan Alvarez and Juan Soto)...Clubbed his third home run of the World Series in Game 6, becoming the youngest player in history to record three home runs in a single World Series...The homer was his fifth of the 2019 Postseason, passing Miguel Cabrera (2003) for the most home runs in a single Postseason by a player younger than 22 years old...He became the youngest player since Mickey Mantle (1952) to log an RBI in a World Series Game 7 and he joined Mantle (1953) as the only players in history age 21-or-younger to collect seven RBI in a single Fall Classic...His 18 hits in the Postseason matched Miguel Cabrera (2003) for most hits in a single Postseason by a player younger than 22 years old.



As a 19 year old, finished runner up in the National League Rookie of the Year voting as he put together one of the most historic seasons for a teenager in MLB history (see info boxes below)...Began his season with Single-A Hagerstown before getting promoted to Single-A Potomac on April 23 and to Double-A Harrisburg on May 10...Appeared in just eight games with the Senators before having his contract selected on May 20...Clubbed a three-run home run in his first at bat the next day, May 21 vs. San Diego (Erlin)...Not only did he rank among the top National League rookies, but from May 15 (the first game in his game log, due to the suspended game vs. NYY) through the end of the season he ranked among all National League hitters in walks (T4th, 79), on-base percentage (5th, .406), runs (T6th, 77) and OPS (8th, .923)...Moreover, among all National Leaguers (min. 490 PA), he ranked in on-base percentage (2nd, .406), OPS (3rd, .923), slugging percentage (10th, .517) and batting average (12th, .292)...Finished his rookie season with a .292 batting average, .406 on-base percentage and a .517 slugging percentage...He is just the

S	CATEGORY	NUMBER	N.L. RANK
ΙžΙ	OBP (min. 400 PA)	.406	1st
ا≴ا	OPS (min. 400 PA)	.923	1st
II	RBI	70	1st
ᅔᅵ	Walks	79	1st
١Ž١	BB% (FanGraphs)	16.0%	1st
اشا	wOBA (FanGraphs)	.392	1st
IBI	Win Prob. Added (FanGraphs)	3.09	1st
ı≝l	wRC+ (FanGraphs)	145	1st
ы	Win Prob. Added (Baseball Ref.)	3.401	1st
Į≨I	SLG (min. 400 PA)	.517	2nd
I⊡I	Home Runs	22	2nd
ا≽ا	Batting Average (min. 400 PA)	.292	2nd
ᇎᅵᇎᅵ	WAR (FanGraphs)	3.7	2nd
2018 NATIONAL LEAGUE ROOKIE RANK	OPS+ (Baseball Reference)	142	2nd
17			

15th rookie in Major League history - and the only teenager - to finish a season with that slash line...His .406 OBP placed him in exclusive company with 2017 AL Rookie of the Year Aaron Judge and 2001 National League Rookie of the Year Albert Pujols (.403 in 2001)...Since 2001, Soto, Judge and Pujols are the only rookies to post an on-base percentage greater than .400 in their rookie season (min. 400 PA)...Named NL Rookie of the Month for June, July and Sept...On June 13, recorded the first multi-home run game of his career with a three-run blast in the fourth inning and a go-ahead solo home run in the seventh inning to help the Nationals top the Yankees at Yankee Stadium...He became the fifth-youngest player in MLB history to record at least two home runs in a game...He joined ATL Andruw Jones (10/20/96), SEA Ken Griffey Jr. (5/30/89) and CWS Brian McCall (9/30/62) as the only teenagers since 1962 to record multi-HR games on the road against the Yankees...Went on to record two more multi-home run games (6/29 at PHI and 9/11 at PHI)...Posted a 21-game on-base streak from Aug. 24 to Sept. 16...Hit. 370 (30-for-81) with four doubles, five homers, 19 RBI and 15 walks during the streak...His 21-game on-base streak tied HOF Mickey Mantle and trailed only HOF Mel Ott (22 games in 1928) for the longest on-base streak by a teenager in MLB history...With three stolen bases on Sept. 15 at Atlanta, he became the youngest player since 1900 to steal three bases in a game, besting Rickey Henderson (20 years, 241 days)...Following the season, took part in the 2018 Japan All-Star Series...Hit .350 (7-for-20) with two doubles, two homers, five RBI, two walks and six runs scored in five games.

When it was all said and done, Juan Soto's 2018 season was arguably the best season by a teenager in Major League history...Here is where he ranked among teenagers in several categories:

RK PLAYER

	1.	Tony Conigliaro (1964)	24
	T2.	Bryce Harper (2012)	22
	T2.	Juan Soto (2018)	22
n	RK	PLAYER BATTING	AVERAGE
É	1.	Mel Ott (1928)	.322
₹.	2.	Edgar Renteria (1996)	.309
EENAGE KANK	3.	Juan Soto (2018)	.292
₹	RK	PLAYER SLUGGING PER	CENTAGE
#	1.	Tony Conigliaro (1964)	.530
=	2.	Mel Ott (1928)	.524
	3.	Juan Soto (2018)	.517
	RK	PLAYER	WALKS
	1.	Juan Soto (2018)	79
	2.	Will Smalley (1890)	60
	3.	Rusty Staub (1963)	59

RK PLAYER

HOME RUNS

1.	Juan Soto (2018)	145
2.	Bryce Harper (2012)	121
3.	Sherry Magee (1904)	117
RK	PLAYER	RBI
1.	Phil Cavarretta (1935)	82
2.	Mel Ott (1928)	77
3.	George Davis (1890)*	73
4.	Juan Soto (2018)	70
*RE	BI did not become an officia	al statisti
	until 1920	

RK	PLAYER ON-BASE PE	RCENTAGE
1.	Juan Soto (2018)	.406
2.	Mel Ott (1928)	.397
3.	Edgar Renteria (1996)	.358

RK	PLAYER	OPS
1.	Juan Soto (2018)	.923
2.	Mel Ott (1928)	.921
3.	Tony Conigliaro (1964)	.883
RK	PLAYER	OPS+
1.	Juan Soto (2018)	142
2.	Mel Ott (1928)	139
3.	Tony Conigliaro (1964)	137
RK	PLAYER	wOBA
1.	Juan Soto (2018)	.392
2.	Bryce Harper (2012)	.352
3.	Cesar Cedeno (1970)	.350

Battled injuries, appearing in just 32 games between the GCL Nationals and short-season Single-A Auburn.

2016

At the age of 17 (2.5 years younger than the average GCL age) was named the Gulf Coast League MVP and post-season All-Star after leading the league in hitting at .361...Also led the league in slugging (.550) and ranked second in OBP (.410)...His .368 batting average on the season led all Nationals farmhands and was good for third in all of Minor League Baseball.

2015

Was considered one of the best hitters in the 2015 International Signing Class.

PERSONAL

SOTO

Juan Jose Soto Pacheco.

CAREER TRANSACTIONS 2015...... Signed with V

SIGNED BY Modesto Ulloa (Nation	nals)							
YEAR / POS.	PCT.	G	P0	А	Ε	TC	DP	
2019 / LF	.993	150	273	0	2	275	0	

.. Signed with Washington as a non-drafted free agent, July 2.

SINGLE-GAME HITS	4, 2x, last 8/19/19 at PIT
SINGLE-GAME RBI	5, 6/29/18 at PHI
HITTING STREAK	14 games, 5/17/19 - 5/31/19
MULTI-HR GAMES (5)	6/13/18 at NYY (2)
	6/29/18 at PHI (2)
	9/11/18 at PHI (2)
	8/10/19 at NYM (2)
	8/18/19 vs. MIL (2)
CAREER GRAND SLAMS	None
CAREER PINCH HOMERS (1)	5/15/18 vs. NYY (Green)
CAREER WALK-OFF HOMERS	None





ANDREW STEVENSON

astevenson06

@astevenson6

BORN / 2020 OPENING DAY AGE

6/1/94 Lafayette, LA / 25 MLB SERVICE

> 1.063 ACQUIRED

AWARDS AND HONORS

Pacific Coast League Player of the Week (July 23)

International League All-Star (mid-season) Washington's No. 5 prospect, per Baseball America

... Carolina Lg/California Lg All-Star Game MVP

Washington's No. 13 prospect, per Baseball America

2019..... World Series Champion (WSH)

2018

2017

2016

MiLB.com Organization All-Star

.... MiLB.com Organization All-Star Arizona Fall League All-Prospect Team

Selected in the second round of the 2015 First-Year Player Draft

BATS LEFT

THROWS LEFT

HEIGHT 6'0"

WEIGHT 192

		CARE	

YEAR	CLUB	AVG	G	AB	R	Н	TB	2B	3B	HR	RBI	SH	SF	HP	BB	SO	SB	CS	OBP	SLG	OPS	E
2015	Auburn	.361	18	72	11	26	31	1	2	0	9	0	1	0	7	12	7	3	.413	.431	.844	0
	GCL Nationals	.200	2	5	1	1	1	0	0	0	0	0	0	0	1	2	0	0	.333	.200	.533	0
	Hagerstown	.285	35	137	28	39	49	3	2	1	16	2	2	4	8	16	16	4	.338	.358	.696	1
2016	Potomac	.304	68	273	37	83	114	12	8	1	18	2	1	0	24	44	27	9	.359	.418	.777	2
	Harrisburg	.246	65	256	38	63	84	11	2	2	16	2	1	1	20	51	12	5	.302	.328	.630	0
2017	Harrisburg	.350	20	80	14	28	35	5	1	0	12	0	0	0	11	19	1	3	.429	.438	.867	0
	Syracuse	.252	79	309	38	78	99	7	4	2	26	2	0	1	19	72	10	1	.298	.320	.618	2
	Washington	.158	37	57	5	9	11	2	0	0	1	2	0	0	7	20	1	0	.250	.193	.443	0
2018	Syracuse	.235	77	293	40	69	99	10	1	6	28	1	1	5	31	75	12	6	.318	.338	.656	2
	Washington	.253	57	75	9	19	24	2	0	1	13	1	3	1	6	23	1	1	.306	.320	.626	1
2019	Fresno	.334	73	302	50	101	152	17	8	6	44	4	2	1	24	76	10	4	.383	.503	.886	2
	Harrisburg	.250	20	84	12	21	28	4	0	1	5	0	0	1	3	24	3	0	.284	.333	.617	1
	Washington	.367	30	30	4	11	14	1_	1_	0	0	0	0	1_	6	11	0	1_	.486	.467	.953	0
MINO	RS TOTALS	.281	457	1811	269	509	692	70	28	19	174	13	8	13	148	391	98	35	.338	.382	.720	10
MLB T	OTALS	.241	124	162	18	39	49	5	1	1	14	3	3	2	19	54	2	2	.323	.302	.625	1

2019 POSTSEASON

RD.	CLUB, OPP	AVG	G	AB	R	Н	TB	2B	3B	HR	RBI	SH	SF	HP	BB	SO	SB	CS	OBP	SLG	OPS	Ε
NLWC	WSH vs. MIL	.000	1	0	1	0	0	0	0	0	0	0	0	0	0	0	0	0	.000	.000	.000	0
NLDS	WSH vs. LAD	_	0	0	0	0	0	0	0	0	0	0	0	0	0	0	0	0	_	_	_	0
NLCS	WSH vs. STL	_	0	0	0	0	0	0	0	0	0	0	0	0	0	0	0	0	_	_	_	0
WS	WSH vs. HOU	_	0	0	0	0	0	0	0	0	0	0	0	0	0	0	0	0	_	_	_	0
TOTALS	1	000	1	0	1	0	0	0	0	0	0	0	0	0	0	0	0	0	000	000	000	0

Athletic, speedy, left-handed outfielder has proved to be a valuable member of Washington's roster since making his MLB debut during the 2017 season...Was Washington's top choice in the 2015 First- Year Player Draft (second round, No. 58 overall) out of Louisiana State University...Appeared in just 281 Minor League games before his first Major League call-up in 2017.

Hit .367 (11-for-30) in 30 games for Washington...Was recalled from Double-A Harrisburg on Sept. 1...Was 8-for-19 (.421) with a double, triple, five walks, hit by pitch, and three runs scored as a pinch hitter...Ranked first among Washington pinch hitters in batting average (.421) and walks (5)...In 92 games this season between Triple-A Fresno and Double-A Harrisburg, he hit .315 with 21 doubles, eight triples, six homers, 45 RBI, 27 walks, 13 stolen bases and 60 runs...Appeared in 73 games for Triple-A

2016..... Carolina League All-Star (mid-season) 2016..... Carolina League Player of the Week (June 26) 2016..... Washington's No. 8 prospect, per Baseball America Fresno, hitting .334 (101-for-302)...Made his first career Postseason appearance as

a pinch runner, scoring the game-tying run in the bottom of the eighth inning on a Juan Soto single that propelled the Nationals to a victory in the National League Wild Card game.

Began the season with Triple-A Syracuse before being recalled on April 17... Went on to enjoy two stints with the Nationals, appearing in a career-high 57 Major League games...Hit safely in seven of 10 Major League starts, hitting .286 (10-for-35)...Set career marks in hits (4), doubles (2), RBI (4) and runs (2) on April 25 at San Francisco...Clubbed his first career home run, a pinch-hit, game tying home run on Aug. 21 vs. Philadelphia (Arano) after being recalled from Triple-A earlier in the day...Appeared in 77 games for Triple-A Syracuse, hitting .235 with 10 doubles, one triple, six home runs, 28 RBI, 31 walks, 12 stolen bases and 40 runs scored.

Enjoyed two stints with the Nationals after having his contract initially selected from Triple-A Syracuse on July 23...Made his MLB debut that day at Arizona...Entered the game as a pinch hitter and remained in the game in left field...Recorded his first MLB hit on July 28 vs. Milwaukee (Perez)... Made a game-winning diving catch to seal Washington's 3-2 win over the visiting Miami Marlins on Aug. 10 at Nationals Park...Hit .272 with 12 doubles, three triples, two homers, 38 RBI, 11 stolen bases and 52 runs scored in 99 games between Double-A Harrisburg and Triple-A Syracuse.

In his first full professional season, hit .276 with 23 doubles, 10 triples, three homers, 34 RBI, 39 stolen bases and 75 runs scored in 133 games between Single-A Potomac and Double-A Harrisburg...His 39 stolen bases ranked second among Nationals farmhands...Was named Carolina League Player of the Week on June 26 and a Carolina League mid-season All-Star...Was named the MVP of the California League-Carolina League All-Star Game (3-for-5, 2 3B, 2 RBI, 2 R)...Hit .353 (30-for-85) with four doubles, two triples, two homers, 12 RBI, nine stolen bases and 18 runs scored in 21 games for Glendale of the Arizona Fall League.

Reported to short-season Single-A Auburn following the 2015 First-Year Player Draft... Saw action at three levels of Washington's system... Reached base safely in 15 straight games, hitting safely in 14 of the 15, from July 2-24...Hit .397 (23-for-58) with a .429 on-base percentage during that stretch.

Andrew Patrick Stevenson...Graduated from St. Thomas More (LA) High School...Attended Louisiana State University...Was considered one of the top defensive center fielders in the nation and one of the best hitters in one of the best baseball conferences in the country, the Southeastern Conference (SEC)...Was named First-Team All-SEC following the 2015 season...Is married to wife, Michelle.

	CAREER TRANSACT								
	2015 Selected	d by Washingto	n in sec	ond roun	d of Firs	t-Year P	layer Dr	aft.	
_	SIGNED BY								
중	Ed Gustafson (Nati	onals)							
STEVENSON	CAREER FIELDING								
₩.	YEAR / POS.	PCT.	G	P0	А	Ε	TC	DP	
ш	2019 / LF	1.000	5	1	0	0	1	0	
S	CAREER / RF	1.000	15	24	0	0	24	0	
	CAREER / LF	1.000	30	17	0	0	17	0	
	CAREER / CF	.944	8	17	0	1	18	0	

SINGLE-GAME HITS	4, 4/25/18 vs. SFG
SINGLE-GAME RBI	4, 4/25/18 vs. SFG
HITTING STREAK	2 games, 7x, Last: 9/28/19-9/29/19
MULTI-HR GAMES	None
CAREER GRAND SLAMS	None
CAREER PINCH HOMERS (1)	8/21/18 vs. PHI (Arano)
CAREER WALK-OFF HOMERS	None



PLAYERS



STRASBURG

y @stras37

BORN / 2020 OPENING DAY AGE 7/20/88 San Diego, CA / 31

MLB SERVICE

9.118

ACQUIRED Signed as a free agent, Dec. 9, 2019

RHP

BATS RIGHT

THROWS RIGHT

HEIGHT 6'5"

WEIGHT 235

SO WP BK BAA

11.6

YEAR	CLUB	W	L	ERA	G	GS	CG	SHO	SV	IP	Н	R	ER	HR	HB	BB	SO	SO/9	WP	BK	BAA
2010	Harrisburg	3	1	1.64	5	5	0	0	0	22.0	13	9	4	0	1	6	27	11.0	0	0	.165
	Syracuse	4	1	1.08	6	6	0	0	0	33.1	18	5	4	1	0	7	38	10.3	1	1	.154
	Washington	5	3	2.91	12	12	0	0	0	68.0	56	25	22	5	0	17	92	12.2	2	0	.221
2011	Hagerstown*	0	1	9.95	3	3	0	0	0	6.1	9	8	7	1	1	3	13	18.5	1	0	.310
	Potomac*	0	0	0.00	1	1	0	0	0	3.0	2	0	0	0	0	0	5	15.0	0	0	.167
	Syracuse*	0	0	1.80	1	1	0	0	0	5.0	2	1	1	0	0	0	7	12.6	0	0	.118
	Harrisburg*	1	0	0.00	1	1	0	0	0	6.0	1	0	0	0	1	0	4	6.0	0	0	.056
	Washington	1	1	1.50	5	5	0	0	0	24.0	15	5	4	0	0	2	24	9.0	0	0	.179
2012	Washington	15	6	3.16	28	28	0	0	0	159.1	136	62	56	15	4	48	197	11.1	5	0	.230
2013	Washington	8	9	3.00	30	30	1	1	0	183.0	136	71	61	16	12	56	191	9.4	7	3	.207
2014	Washington	14	11	3.14	34	34	0	0	0	215.0	198	86	75	23	5	43	242	10.1	7	0	.245
2015	Washington	11	7	3.46	23	23	0	0	0	127.1	115	56	49	14	3	26	155	10.9	4	0	.236
	Harrisburg*	0	1	1.80	1	1	0	0	0	5.0	4	2	1	0	0	0	6	10,8	0	0	.200
	Syracuse*	1	1	4.66	2	2	0	0	0	9.2	9	5	5	0	0	1	16	14.9	1	1	.243
2016	Washington	15	4	3.60	24	24	0	0	0	147.2	119	59	59	15	2	44	183	11.2	2	0	.218
2017	Washington	15	4	2.52	28	28	1	1	0	175.1	131	55	49	13	7	47	204	10.5	3	0	.204
	Potomac*	0	0	1.80	1	1	0	0	0	5.0	3	1	1	0	0	1	5	9.0	0	0	.167
2018	Washington	10	7	3.74	22	22	0	0	0	130.0	118	59	54	18	8	38	156	10.8	5	1	.240
	Potomac*	0	1	1.00	2	2	0	0	0	9.0	7	4	1	1	1	1	12	12.0	0	0	.194
2019	Washington	18	6	3.32	33	33	0	0	0	209.0	161	79	77	24	10	56	251	10.8	8	0	.210
	RS TOTALS	9	6	2.07	23	23	0	0	0	104.1	68	35	24	3	4	19	133	11.5	3	2	.178
MIRT	OTALS	112	58	3.17	239	239	2	2	0	1438.2	1185	557	506	143	51	377	1695	10.6	43	4	.222

^{* -} Rehab assignment

CARFFR BATTING RECORD

ONKEEK DAITING KE	OUND																				
YEAR CLUB	AVG	G	AB	R	Н	TB	2B	3B	HR	RBI	SH	SF	HP	BB	SO	SB	CS	OBP	SLG	OPS	E
2019 Washington	.167	33	72	4	12	16	1	0	1	10	5	0	0	3	25	0	0	.200	.222	.422	2
MIR TOTALS	152	228	135	23	66	87	q	Λ	1	29	55	Λ	1	23	151	n	Λ	196	200	396	11

2012 POSTSEASON		

RD.	CLUB, OPP.	W	L	ERA	G	GS	CG	SHO	GF	SV	IP	Н	R	ER	HR	НВ	BB
NLDS	WSH vs. STL								N	OT ON NLD	S ROSTI	ER					

2014 POSTSEASON																				
RD. CLUB, OPP.	W	L	ERA	G	GS	CG	SHO	GF	SV	IP	Н	R	ER	HR	HB	BB	SO	WP	BK	BAA
NLDS WSH vs. SFG	0	1	1.80	1	1	0	0	0	0	5.0	8	2	1	0	1	1	2	0	0	.364
TOTALS	0	1	1.80	1	1	0	0	0	0	5.0	8	2	1	0	1	1	2	0	0	.364

2016	POSTSEASON																				
RD.	CLUB, OPP.	W	L	ERA	G	GS	CG	SHO	GF	SV	ΙP	H	R	ER	HR	НВ	BB	SO	WP	BK	BAA
20 IN	MSH vs TAD								N	ים וא אס דח	TROST	FR									

2017 POSTSEASON																				
RD. CLUB, OPP.	W	L	ERA	G	GS	CG	SHO	GF	SV	IP	Н	R	ER	HR	НВ	BB	SO	WP	BK	BAA
NLDS WSH vs. CHI	1	1	0.00	2	2	0	0	0	0	14.0	6	2	0	0	0	3	22	0	0	.128
TOTALS	1	1	0.00	2	2	0	0	0	0	14.0	6	2	0	0	0	3	22	0	0	.128

2019	POSTSEASON																				
RD.	CLUB, OPP.	W	L	ERA	G	GS	CG	SHO	SV	IP	Н	R	ER	HR	НВ	BB	SO	SO/9	WP	BK	BAA
NLWC	WSH vs. MIL	1	0	0.00	1	0	0	0	0	3.0	2	0	0	0	0	0	4	12.0	0	0	.200
NLDS	WSH vs. LAD	1	0	3.00	2	2	0	0	0	12.0	9	4	4	2	0	1	17	12.8	0	0	.205
NLCS	WSH vs. STL	1	0	0.00	1	1	0	0	0	7.0	7	1	0	0	0	0	12	15.4	0	0	.250
WS	UOH av HOU	2	0	2.51	2	2	0	0	0	14 1	12	4	4	2	0	3	14	8.8	1	0	.222

36.1

TOTALS

1.98

ALL-STAR GAME RECORD

YEAR	CLUB, SITE	W	L	ERA	G	GS	CG	SHO	GF	SV	ΙP	Н	R	ER	HR	HB	BB	SO	WP	BK	BAA
2012	NL at KCR	0	0	0.00	1	0	0	0	0	0	1.0	1	0	0	0	0	1	0	0	0	.333
2016	NL at SDP								DII	D NOT PIT	CH										
2017	NL at MIA								DII	D NOT PIT	CH										
TOTAL	S	0	0	0.00	1	0	0	0	0	0	1.0	1	0	0	0	0	1	0	0	0	.333

CARFER

Tall, powerful right-handed pitcher, World Series MVP and three-time All-Star is Washington's all-time (2005-present) leader in wins (112) and strikeouts (1.695)...Has signed two long-term contracts: May 10, 2016 (7 years with opt out) and Dec. 10, 2019 (7 years) that will make him a National for life and cement his place in D.C. baseball history... Since his debut in 2010, Strasburg ranks among Major League pitchers in strikeouts per 9.0 innings (4th, 10.60), opponents' slugging percentage (4th, .352), opponents' OPS (4th, .631), walks and hits per innings pitched (7th, 1.09), strikeout-to-walk ratio (9th, 4.50), strikeouts (11th, 1,695) and ERA (11th, 3.17)...He enters 2020 ranked fifth among Major League pitchers with 1,603 strikeouts and is eighth with 107 wins since September of 2011 - his return from Tommy John ligament-replacement surgery...His 242 strikeout season in 2014 tied for the NL lead, set a single-season team record (2005-present) and were most posted by a D.C.-based pitcher in 101 years (Walter Johnson, 243 K in 1913)...Max Scherzer has since eclipsed that mark...Has put together two historic streaks, a 16-game winning streak (9/15/15 - 7/15/16) and a 35.0 scoreless inning streak (8/19/17-9/17/17)...In 2019, he became the first pitcher in Major League history to finish a Postseason with a 5-0 record as the Nationals won the 2019 World Series...On May 2, 2019, he became the fastest pitcher to 1,500 career strikeouts - in terms of innings pitched (1,272.1) - in Major League history.

2019

Went 18-6 with a 3.32 ERA and struck out a career-high 251 batters in 33 starts...He led the National League in wins (18) and innings pitched (209.0) and ranked among National League pitchers in strikeouts (2nd, 251), opponents' OPS (4th, .620), opponents' batting average (5th, .210), strikeouts per 9.0 innings (5th, 10.81), WHIP (5th, 1.04),

AWARDS AND HONORS

2019	All-MLB Firs	t Team
------	--------------	--------

2019..... World Series MVP (WSH)
2019 Rahe Ruth Postseason MVP (No

019..... Babe Ruth Postseason MVP (New York BBWAA)

2019..... World Series Champion (WSH)

2019..... National League Pitcher of the Month (July)

2017..... National League Cy Young Award Finalist 2017..... National League Pitcher of the Month (Sept.)

2017..... National League All-Star at MIA

2016..... National League All-Star at SDP

2016..... National League Pitcher of the Month (July)
2015..... National League Player of the Week (Sept. 21)

2012..... National League All-Star at KCR

2012..... Louisville Slugger Silver Slugger (NL Pitcher)

2012..... National League Pitcher of the Month (April)

2010 Topps Rookie All-Star Team

III lupps kuukie Ali-stai lealii

2010..... National League Player of the Week (June 14) 2010..... Washington's No. 1 prospect, per Baseball America

2010..... MLB's No. 2 prospect per Baseball America

2010..... Arizona Fall League All-Prospect Team

2009..... Arizona Fall League Rising Star

2009 Golden Spikes Award

2009 Dick Howser Trophy Winner

... Richard W. "Dick" Case Award (Team USA Athlete of the Year)

opponents' slugging percentage (6th, 349) and opponents' on-base percentage (7th, .271)...Along with Max Scherzer (243) and Patrick Corbin (238), he helped the 2019 Nationals become the first team in MLB history to have a rotation feature at least three players with at least 222 strikeouts... They were the first National League team since the 1969 Houston Astros (Larry Dierker/Tom Griffin/Don Wilson) to have three pitchers record at least 200 strikeouts...Finished the season strong, going 3-1 with a 1.76 ERA in his final eight starts of the season...Over his last eight starts of the regular season and into Postseason play, opponents hit .098 (6-for-61) with one double, two homers, nine RBI and 26 strikeouts with runners in scoring position...Put together an historic 2019 Postseason and was named World Series Most Valuable Player after going 2-0 with a 2.51 ERA (4 ER/14.1 IP) and 14 strikeouts in two World Series starts...Helped the Nationals avoid elimination in Game 6 of the World Series (8.1 IP, 5 H, 2 ER, 7 S0)...In doing so, he became the first pitcher since Curt Schilling (Game 5, 1993) to toss at least 8.1 innings while not surrendering more than two runs in a potential World Series elimination game...All told, he became the first pitcher in Major League history to finish a Postseason with a 5-0 record... Recorded a 1.98 ERA (8 ER/36.1 IP) and 47 strikeouts against just four walks in six Postseason games (five starts)...Opponents went 2-for-22 (.091) with 11 strikeouts and one walk with runners in scoring position during the Postseason...He made his first career relief appearance in the Wild Card game against Milwaukee, tossing 3.0 innings of two-hit, shutout ball to help Washington top the Milwaukee Brewers, 4-3.



Started his ninth Major League season strong, going 6-5 with a 3.20 ERA in his first 12 starts before exiting his start on June 8 with right-shoulder inflammation...Put together his strongest start of the season on April 10 vs. Atlanta...Tossed 8.0 innings of three-hit, shutout ball, striking out eight in Washington's 4-1 win...At the time of the injury, he ranked among National League pitchers in strikeouts (4th, 93), strikeout-to-walk ratio (5th, 4.89), WHIP (7th, 1.06), opp. 0BP (7th, 274) and wins (77th, 6)...Returned from disabled list on July 20, but again was placed on the DL on July 22 with a cervical nerve impingement...Was reinstated on Aug. 22 and finished the season strong, going 4-0 with a 2.66 ERA (12 ER/40.2 IP)and 50 strikeouts in his final seven starts...The Nationals went 6-1 in those starts...Recorded four 10+ strikeout games in 2018.

2017

Put together a strong first half of the season en route to being named an All-Star for the third time in his career... Was selected by the Commissioner's Office and was slated to pitch the 12th had the game reached that point, but it ended in a 2-1 American League victory after 10 innings...Ranked third in the National League (4th in MLB) with a career-best 2.52 ERA...Ranked second in the NL in FanGraphs.com WAR (5.6)...Also ranked in NL in home runs per 9.0 IP (1st, 0.67), opp. SLG (1st, .317), opp. OPS (2nd, .581), WHIP (3rd, 1.02), opp. OBP (3rd, .265), and opp. AVG (3rd, .204)...Coupled with Max Scherzer (2nd, 2.51) and Gio Gonzalez (5th, 2.96), Strasburg (3rd, 2.52), helped the Nationals become the first team with three starting pitchers ranking in the top five in the National League in ERA in 21 years (since the 1996 Atlanta Braves), according to the Elias Sports Bureau...On May 27 at San Diego, he struck out a career-high 15 batters in 7.0 shutout innings...On Aug. 19 at San Diego, he returned from a three-week stint on the disabled list...Since that game, Strasburg went 5-1 with a 0.84 ERA (5 ER/53.2 IP) in his final eight starts of the regular season...All told, went 6-1 with a 0.86 ERA in 10 starts after the All-Star break...Via Elias, it was the second-lowest post-ASB ERA in MLB history for any pitcher with at least 10 starts...Recorded a 35.0 scoreless innings streak from that first start back from the DL in San Diego (Aug. 19) that ran until Sept. 17, when an unearned run ended the historic stretch...It was the longest consecutive scoreless innings streak in franchise history (Nationals/Expos) and, per Elias, the longest for any player in the Major Leagues since 2015 (Greinke, 45.2 IP; Kershaw, 37.0 IP)...Was dominant in the NLDS...Was saddled with the loss in Game 1 despite striking out 10 batters in 7.0 innings without allowing an earned run (7.0 IP, 3 H, 2 R, BB, 10 SO)...He pushed aside a virus that had made him ill for much of the week, to rack up 12 strikeouts (re-setting his own Postseason franchise record for single-game strikeouts) over 7.0 scoreless innings in Washington's Game 4 victory...Became the second pitcher in MLB Postseason history to record a win with 12 or more strikeouts while his team faced elimination...Also per Elias, became just the third pitcher in Major League history to post multiple 10-plus strikeout games and no earned runs in a single Postseason series, joining Sandy Koufax (1965 World Series vs. MIN) and Justin Verlander (2013 ALDS vs. OAK).

2016

Opened his season in historic fashion, beginning the year 13-0 and on a personal 16-game winning streak that dated to Sept. 15, 2015 (see info box below)...Was the first pitcher in franchise history (WSH/MON) to win at least 15 of his first 16 decisions...With a strikeout of Bud Norris in the bottom of the third inning on April 4 at ATL, Strasburg became the Washington Nationals (2005-pres.) all-time leader in strikeouts (904), passing former teammate Jordan Zimmermann (903)...Was named NL Pitcher of the Month for July (4-1, 2.08 ERA, 37 SO, 12 BB)...Was named to his second All-Star Game, but did not pitch due to his start on July 8...Endured two stints on the disabled list (6/16 to 7/3 with upper back soreness and 8/21 to 9/7 with right elbow soreness)...He returned to action on Sept. 7 but was shut down following that start...At that time, he ranked among National League pitchers in wins (3rd, 15), strikeouts per nine innings (3rd, 11.2), strikeouts (6th, 183), hits per nine innings (8th, 7.25) and walks/hits per innings pitched (10th, 1.10)... With 15, matched a career-high in wins (15 in 2012)...Recorded his 1,000th strikeout, June 4 at CIN (Straily) becoming the first player in Nationals history (2005-pres.) to record all 1,000 strikeouts in a Nationals uniform.

Stephen Strasburg opened his 2016 season without suffering a losing decision until July 21, beginning the year 13-0 and on a personal 16-game winning streak that dated to Sept. 15, 2015...Strasburg culminated the historic start to his season with 8.0 innings of three-hit, one-run baseball on July 15 vs. the Pittsburgh Pirates to open the second half.

- Strasburg became the eighth starting pitcher in Major League history to begin a season 13-0, and the first since teammate Max
 Scherzer opened the 2013 season 13-0 for the Detroit Tigers...According to the Elias Sports Bureau, Scherzer and Strasburg are the
 first set of teammates (at any point in their careers) to begin a season 13-0 since Hall of Famers "Iron Man" Joe McGinnity and
 Rube Marquard...McGinnity went 14-0 for the New York Giants in 1904, while Marquard started 19-0 for the Giants in 1912 (18-0
 as a starting pitcher)...While Strasburg and Scherzer figure to remain teammates for quite some time, McGinnity and Marquard were
 teammates only briefly with NYG in 1908.
- Strasburg's personal 16-game winning streak set a new franchise best (Nationals/Expos) and trails only that of Firpo Marberry (17 G, 6/23/30-7/25/31) for the longest by a starting pitcher in D.C.-baseball history.
- Strasburg became just the third National League starting pitcher ever to open a season with a 13-0 record, and the first since Marquard in 1912...He also joined Scherzer (2013) and Ron Guidry (1978) for the the sixth-longest streak to open a season in MLB history.

Rk	Name	Year	Streak
1	Rube Marquard (NYG)	1912	18
T2	Dave McNally (BAL)	1969	15
T2	Johnny Allen (CLE)	1937	15
T2	Jim McCormick (CHC)	1886	15
5	Roger Clemens (BOS)	1986	14
T6	Max Scherzer (DET)	2013	13
T6	Ron Guidry (NYY)	1978	13
T6	Stephen Strasburg (WSH)	2016	13

STRAS WENT STREAKING

Endured two stints on the 15-day disabled list: May 30-June 23 (neck tightness) and July 5-August 8 (left oblique strain)...Missed 49 games...Finished the season very strong, going 8-2 with a 1.76 ERA (16 ER/82.0 IP) in 13 starts while striking out 110 batters and walking just 12 from June 23 to the end of the season...After returning from the disabled list on Aug. 8, through the end of the season, ranked among MLB pitchers (min. 10 GS) in strikeouts per nine innings (1st, 12.5), strikeout-to-walk ratio (1st, 11.50), strikeouts (3rd, 92), WHIP (3rd, 0.75), opp. batting average (3rd, .179), opp. 0BP (3rd, .206) and ERA (5th, 1.90)...Matched a career-high with 14 strikeouts, Sept. 15 at PHI...His 55 percent swing-and-miss rate was highest by a starting pitcher in any start of >[=100 P in past 10 seasons...Including his start on Sept. 9 vs. NYM (13 SO), he became the first starting pitcher in Washington history (2005-present) to fan 13+ batters in back-to-back starts...Joined Pedro Martinez (2x,1997: 6/8 & 6/14, and 8/20 & 8/25) as the only pitcher in franchise history (WSH/MON)...Named NL Player of the Week for the week of Sept. 14-20...Struck out at least 10 batters in four straight starts, Sept. 9-26, the longest streak in Nationals history (2005-present) and second-longest streak in MLB in 2015, behind CWS Chris Sale (8 games)...Since 2005, only five pitchers have put together a streak of 10+ strikeouts of four games or more: Chris Sale (2015; 8 G), David Price (2014; 5 G), Jon Lester (2015; 4 G), Jake Peavy (2007; 4 G)....His 50 strikeouts in that four-start span were the most in Montreal/Washington history since Pedro Martinez (51, 1997)...Over his final five starts, recorded 57 strikeouts against just five walks...Per *Elias*, since 1900, only six players have recorded 57 strikeouts and five or fewer walks over a five-start span: Sandy Koufax (1965, 57 SO/5 BB), Mike Scott (1986, 57 SO/5 BB). Pedro Martinez (1999, 69 SO/5 BB), Curt Schilling (2002, 59 SO/3 BB), Corey Kluber (2015, 59 SO/3 BB) and Stephen

2014

Washington's Opening Day starter for a third straight season...Went 14-11 with a 3.14 ERA in a career-high 34 starts...Led the club with 215.0 innings pitched, becoming the first National to start 34 games since 2005...242 strikeouts tied for NL lead (J.Cueto), set a single-season team record (2005-present) and were most posted by a D.C.-based pitcher in 101 years (Walter Johnson, 243 K in 1913)...Ranked among NL leaders: starts (T1st, 34), strikeouts (T1st, 242), strikeouts per nine innings (2nd, 10.13), strikeout-to-walk ratio (3rd, 5.63/1), WHIP (9th, 1.12), walks per nine innings (10th, 1.80)...Paced the Nationals with nine home wins...From Aug. 14 to season's end, went 6-1 with a 1.69 ERA (11 ER/58.2 IP) in his final nine starts...Struck out 56 and walked eight over that stretch...Received two runs or fewer of support 20 times in 34 starts...Struck out at least 10 batters on five separate occasions, matching a career-high (also: 2012)...Was tied for fifth in the National League with 11 unearned runs allowed...Made his first career Postseason start, taking the ball in Game 1 of the NLDS vs. SFG (L, 5.0 IP, 8 H, 2 R, ER, BB, 2 K).

2013

Washington's Opening Day starter for a second straight year reached the 30-start threshold for the first time...Recorded his 500th career strikeout (Christian Yelich) in 426.1 career innings, Sept.22 vs MIA (night)...Reached the 500-K plateau in the third-fewest innings in MLB history (only Kerry Wood-404.1 and Mark Prior-421.2 required fewer innings)...Earned just eight wins due in part due to missing two starts, lack of run support (one run or fewer while in the game 10 times) and 10 unearned runs (tied for fourth-most in NL)...Ranked among NL leaders in home ERA (3rd, 1.73), strikeouts per nine (4th, 9.4), batting average against (4th, .207), OPS (5th, .588), WHIP (6th, 1.05) and ERA (8th, 3.00)...Endured one DL stint (right lat, missed 12 games/2 starts, June 1-15).

2012 =

Finished 15-6 in first complete big league campaign...Paced MLB in average fastball velocity (95.7 mph.)...Allowed one earned run or fewer 13 times in 28 starts...Earned the Louisville Slugger Silver Slugger Award for pitchers upon pacing all MLB pitchers in doubles and OBP (.333)...Also blasted his first career homer in a 9-3 victory on May 20 vs. BAL (off Wei-Yin Chen)...On the mound, ranked among NL leaders in strikeouts per nine (1st, 11.2), strikeouts (T2nd, 195), wins (T4th, 15), ERA (6th, 2.94), quality starts (T5th, 20), K/BB ratio (T5th, 4.3/1), WHIP (7th, 1.12) and double-digit strikeout games (2nd, 5)...Pitched well (7.0 innings, one run, no-decision) in the first Opening Day start of career, April 5 at CHI (W2-1)...Earned the win and tallied the game-winning R8I by tossing 6.0 scoreless innings and snapping a scoreless tie with a two-out RBI single in the fifth inning in an eventual 4-0 victory, July 15 at MIA...Made his final start, Sept. 7 vs. MIA, having tossed 159.1 innings.

2011

Went 1-1 with a 1.50 ERA in five starts for Washington in long-anticipated return from Sept. 3, 2010 Tommy John surgery...Fanned 24 and walked just two in 24.0 innings...Did not allow a homer...Only two of 15 hits allowed went for extra-bases (both doubles)...Threw just 13.7 pitches per inning... Capped 2011 by fanning a season-high 10 in 6.0 scoreless innings to earn the victory as Washington won, 3-1, on Sept. 28 in final MLB contest at Sun Life Stadium...Joined the Nationals after making six rehab starts from Aug. 7-Sept. 1 for four different Nationals affiliates...In those six starts, went 1-1 with a 3.54 ERA (8 ER/20.1 IP), walking three and striking out 29.

MOST CAREER STRIKEOUTS IN NATIONALS HISTORY (2005-PRESENT)

-TIMF Ka

PLAYER (SEASONS)	STRIKEOUTS
1. Stephen Strasburg (2010-19)	1695
2. Max Scherzer (2015-19)	1371
3. Gio Gonzalez (2012-18)	1215
4. Jordan Zimmermann (2009-15)	903
5. Tanner Roark (2013-16)	732
6. Tyler Clippard (2008-14)	530
7. Livan Hernandez (2005-11)	476
8. John Lannan (2007-12)	410
9. Craig Stammen (2009-15)	370
10. Drew Storen (2010-15)	321

Took MLB by storm with stellar 12-start rookie campaign, but saw his season end prematurely after leaving Aug. 21 start at PHI with what was later revealed as a torn ulnar-collateral ligament in the right elbow...Had right elbow repaired by Dr. Lewis Yocum in Los Angeles, CA on Sept. 3... Allowed two runs or fewer in nine of his 12 starts with Washington...Registered as many or more strikeouts than innings pitched in 11 of 12 starts... Fanned 12.2 batters per nine innings (SFG's Tim Lincecum led qualified MLB pitchers at 9.8)...Struck out 33.6 percent of batters faced (92 of 274), tops among MLB starting pitchers (Brandon Morrow, 2nd at 28.3%)...With the entire MLB community watching, made his MLB debut in a 5-2 win on June 8 vs. PIT...The debut came one day shy of his one-year anniversary of being drafted by the Nationals...Struck out 14 Pirates in 7.0 dominant innings...In that start, he became only the second pitcher since 1987 (the year STATS, Inc. began charting pitches) to fan 14-plus and throw less than 100 pitches in a game (on April 9, 2003 at Wrigley Field, MON's Javier Vazquez struck out 14 in 7.0 innings and required just 96 pitches)...Only two pitchers ever struck out more in an MLB debut: both HOU's J.R. Richard (Sept. 5, 1971 at SFG) and BRK's Karl Spooner (Sept. 22, 1954 vs. NYG) fanned 15...By striking out the final seven Pirates he faced, he became just the second player to fan seven straight batters in an MLB debut (BAL's Sammy Stewart did so on Sept. 1, 1978 vs. CWS)...With 14 K's in 7.0 walkless innings, became just the fourth rookie to fan 14 or more in a single game and not issue a walk...The other three were Roger Clemens (16 SO, Aug. 21, 1984 vs. KCR), Dwight Gooden (16 K on Sept. 12, 1984 vs. PIT & Sept. 17, 1984 at PHI) and Kerry Wood (20 K. May 6, 1998 vs. HOU).

2009

<u>Professional</u>: Didn't pitch in the Nationals system after signing on Aug. 16 at 11:58:43 pm (77 seconds before deadline)...After signing, worked out in D.C. and around the Nationals for the better part of a month...First pro exposure came in the Nationals' 2009 Instructional League...In five AFL starts, went 4-1 with a 4.26 ERA...Was to start AFL Championship game on Nov. 21, but suffered freakish knee injury during the Phoenix Desert Dogs batting practice on November 19...One day later, a precautionary exam performed today by Dr. Lewis Yocum in Los Angeles revealed patellar subluxation in the left knee...The injury's treatment included rest and physical therapy, but did not require surgery.

SDSU: 2009 recipient of both the Golden Spikes Award and the Dick Howser Trophy...Regular season and conference-tournament efforts—SDSU went 14-0 when pitching—were largely responsible for the Aztecs securing their first NCAA Regional berth since 1991...Went 13-1 with a 1.32 ERA in 15 starts as a junior for Tony Gwynn's Aztecs...Fanned an NCAA-best 195 in 109.0 innings as a junior (NCAA-best 16.1 K's per 9.0 innings)...On May 8, 2009 at Tony Gwynn Stadium, struck out 17 while no-thiting Air Force...Struck out 23 batters in the win over Utah on April 11, 2008, tying for the third-most ever in a college game and the most since the 1981 season...In three collegiate seasons, went 22-7 with seven saves and a 1.59 ERA (43 ER/243.1 IP) in 52 games for SDSU...Was San Diego State's closer as a freshman...Was twice named Mountain West Conference Pitcher of the Year... Was named MWC Co-Freshman of the Year in 2007.

PFRSONA

Stephen J. Strasburg...Graduated from West Hills (CA) High in 2006 and attended San Diego State University...Pitched for Team USA in the 2008 Beijing Summer Olympics...Became the first collegiate member of Team USA since pro players were permitted in 2000...Was the recipient of the 2008 Richard W. "Dick" Case Award (Team USA's Athlete of the Year), thanks to two-start stint (2.45 ERA in Olympic tournament) and 2008 performance with Team USA's undefeated (24-0) National (collegiate) Team...In 2007, pitched for Torington in the New England Collegiate Baseball League (1-0, seven asves, 1.29 ERA)...Was named NECBL's Top Pro Prospect and Top Reliever...Following his MLB debut on June 8, 2010 vs. PIT, donated game hat and game ball (ball hit for first out recorded, an Andrew McCutchen lineout to SS) to the National Baseball Hall of Fame and Museum in Cooperstown, NY.

	CAREER TRANSACTIONS										5/24/16 vs. NYM (11)
	2009 Selected by Wa						First-Yea	ır Player	Draft.		5/21/17 at ATL (11)
	2016 Signed a seve	n-year	contract	extensio	n, May 1	.0.					7/17/17 at CIN (11)
	2019 Signed with W	ashing	ton as a	free age	ent, Dec.	9.					5/2/2018 vs. PIT (11)
											9/18/18 at MIA (11)
	SIGNED BY										4/21/19 at MIA (11)
	Marc Baca (Nationals)										5/7/19 at MIL (11)
											5/28/19 at ATL (11)
	CAREER FIELDING										6/18/10 vs. CWS (10)
	YEAR / POS.	PCT.	G	P0	Α	Ε	TC	DP			9/28/11 at MIA (10)
	2019 / P	.957	33	21	24	2	47	2			6/20/12 vs. TBR (10)
	Career / P	.953	239	96	128	11	235	5			8/21/12 vs. ATL (10)
											8/11/13 vs. PHI (10)
	CAREER BESTS										9/2/13 at PHI (10)
	LONGEST START		9.0, 2x,	Last: 8	/30/17 v	s. MIA					3/31/14 at NYM (10)
STRASBURG	WINNING STREAK		16 gam	es, 9/1	5/15 - 7/	15/16					8/3/14 vs. PHI (10)
5 I	MOST SINGLE-GAME K'S		15, 5/2	7/17 vs	. SDP						9/20/15 vs. MIA (10)
炽!	CAREER 10-K GAMES (47))	5/27/17	7 vs. SD	(15)						4/19/16 at MIA (10)
¥۱			6/8/10	vs. PIT	(14)						4/24/16 vs. MIN (10)
≅۱			9/15/1	at PHI	(14)						5/19/16 at NYM (10)
⋈			7/3/19	vs. MIA	(14)						6/4/16 at CIN (10)
			8/31/19	vs. Ml	A (14)						6/10/16 vs. PHI (10)
			5/10/12	2 at PIT	(13)						7/21/16 vs. LAD (10)
			6/8/12	at BOS	(13)						4/20/17 at ATL (10)
			9/9/15	vs. NYN	1 (13)						6/12/17 vs. ATL (10)
			9/26/1	5 vs. PH	I (13)						9/10/17 vs. PHI (10)
			6/28/17	7 vs. CH	II (13)						4/21/18 at LAD (10)
			7/24/13	3 vs. PIT	(12)						6/1/18 at ATL (10)
			4/10/14	4 vs. MI	A (12)						8/25/19 at CHI (10)
			8/8/15	at COL	(12)						9/26/19 vs. PHI (10)
			7/25/12	2 at NYM	M (11)					HOME RUNS HIT (4)	5/20/12 vs. BAL (Chen)
			4/25/14	4 at SDF	(11)						5/5/17 at PHI (Pivetta)
			6/4/14	vs. PHI	(11)						8/30/17 vs. MIA (Conley)
			5/9/16	vs. DET	(11)						7/18/19 at ATL (Toussaint)

HEIGHT 6'3"

WEIGHT 225

HUNTER
STRICKLAND

© hunterstrickland60

@ hunterstrickland60

BORN / 2020 OPENING DAY AGE

9/24/88 Thomaston, GA / 31

MLB SERVICE 4.163

ACQUIRED

Acquired from Seattle with LHP Roenis Elías in exchange for LHP Aaron Fletcher, RHP Elvis Alvarado and LHP Taylor Guilbeau, July 31, 2019

STRICKLAND CAREER RECORD

YEAR	CLUB	W	L	ERA	G	GS	CG	SHO	SV	IP	Н	R	ER	HR	НВ	BB	SO	SO/9	WP	BK	BAA
2007	GCL Red Sox	0	2	6.04	9	6	0	0	0	25.1	40	21	17	3	1	4	22	7.8	2	0	.357
2008	Lowell	5	3	3.18	15	10	0	0	0	70.2	67	32	25	5	1	17	59	7.5	2	0	.249
2009	Greenville	5	4	3.35	18	12	0	0	1	83.1	85	39	31	11	5	13	51	5.5	1	0	.264
	West Virginia	4	2	3.77	8	8	0	0	0	43.0	42	23	18	3	5	6	23	4.8	3	1	.250
2010	West Virginia	0	4	5.86	8	8	0	0	0	43.0	58	30	28	6	5	8	15	3.1	1	0	.345
	Bradenton	2	1	4.50	4	2	0	0	0	14.0	16	11	7	1	1	6	10	6.4	0	0	.291
2011									DI	D NOT PIT	CH / Inj	ured									
2012	Bradenton	2	2	2.98	10	9	0	0	0	45.1	47	16	15	5	6	8	25	5.0	1	0	.272
	Altoona	2	2	4.46	23	0	0	0	2	42.1	50	23	21	5	3	15	33	7.0	1	0	.309
2013	San Jose	1	0	0.86	20	0	0	0	9	21.0	10	2	2	1	1	5	23	9.9	0	0	.145
2014	San Jose	0	0	3.00	3	0	0	0	0	3.0	2	1	1	0	0	0	7	21.0	0	0	.182
	Richmond	1	1	2.02	38	0	0	0	11	35.2	25	10	8	3	0	4	48	12.1	1	0	.195
	San Francisco	1	0	0.00	9	0	0	0	1	7.0	5	0	0	0	0	0	9	11.6	0	0	.200
2015	Sacramento	1	1	1.66	15	0	0	0	5	21.2	14	5	4	0	1	3	25	10.4	1	0	.187
	San Francisco	3	3	2.45	55	0	0	0	0	51.1	34	14	14	4	2	10	50	8.8	1	0	.190
2016	San Francisco	3	3	3.10	72	0	0	0	3	61.0	50	21	21	4	2	19	57	8.4	3	0	.221
2017	San Francisco	4	3	2.64	68	0	0	0	1	61.1	59	20	18	4	2	29	58	8.7	3	1	.253
2018	San Francisco	3	5	3.97	49	0	0	0	14	45.1	43	25	20	5	1	21	37	8.5	4	0	.247
	AZL Giants*	0	0	0.00	1	1	0	0	0	1.0	2	1	0	0	0	0	2	18.0	0	0	.400
	San Jose*	0	0	13.50	1	0	0	0	0	0.2	1	1	1	1	0	1	1	13.5	0	0	.333
	Sacramento*	0	0	0.00	4	0	0	0	0	4.0	0	0	0	0	0	0	7	15.8	0	0	.000
2019	Seattle	0	1	8.10	4	0	0	0	2	3.1	2	3	3	1	1	0	3	8.1	0	0	.167
	Tacoma*	0	0	3.00	3	0	0	0	0	3.0	2	1	1	1	0	1	4	12.0	0	0	.182
	Washington	2	0	5.14	24	0	0	0	0	21.0	20	12	12	5	2	8	15	6.4	1	0	.247
MINO	RS TOTALS	23	22	3.53	180	56	0	0	28	457.0	461	216	179	45	29	91	355	7.0	13	1	.264
MLB T	OTALS	16	15	3.16	281	0	0	0	21	250.1	213	95	88	23	10	87	229	8.2	12	1	.229
* Do	hab Assianment																				

^{* -} Rehab Assignment

2014 POSTSEASON

2017	I GOLOLAGON																				
RD.	CLUB, OPP	W	L	ERA	G	GS	CG	SHO	GF	SV	ΙP	H	R	ER	HR	НВ	BB	SO	WP	BK	BAA
NLWC	SFG vs. PIT	0	0	_	0	0	0	0	0	0	0.0	0	0	0	0	0	0	0	0	0	_
NLDS	SFG vs. WSH	1	0	9.00	3	0	0	0	1	1	3.0	4	3	3	3	0	1	4	0	0	.308
NLCS	SFG vs. STL	0	0	6.75	1	0	0	0	0	0	1.1	1	1	1	1	0	0	1	0	0	.250
WS	SFG vs. KCR	0	0	6.75	4	0	0	0	2	0	4.0	4	3	3	2	0	1	3	1	0	.267
TOTAL	S	1	0	7.56	8	0	0	0	3	1	8.1	9	7	7	6	0	2	8	1	0	.281

2016 POSTSEASON

RD. CLUB, OPP	W	L	ERA	G	GS	CG	SHO	GF	SV	ΙP	Н	R	ER	HR	НВ	BB	SO	WP	BK	BAA
NLWC SFG vs. NYM	0	0	_	0	0	0	0	0	0	0.0	0	0	0	0	0	0	0	0	0	_
NLDS SFG vs. CHI	0	0	0.00	3	0	0	0	2	0	2.2	1	0	0	0	0	1	3	0	0	.125
TOTALS	0	0	0.00	3	0	0	0	2	0	2.2	1	0	0	0	0	1	3	0	0	.125

2019 POSTSEASON

KU.	GLUB, UPP		_ L	EKA	<u> </u>	us.	ւս	200	ur	21	IP		ĸ	EK	пк	пр	DD	20	WP	DΛ	DAA
NLWC	WSH vs. MIL	0	0	_	0	0	0	0	0	0	0.0	0	0	0	0	0	0	0	0	0	_
NLDS	WSH vs. LAD	0	0	18.00	2	0	0	0	2	0	2.0	4	4	4	3	0	1	3	0	0	.400
NLCS	WSH vs. STL	0	0	_	0	0	0	0	0	0	0.0	0	0	0	0	0	0	0	0	0	_
WS	WSH vs. HOU	0	0	_	0	0	0	0	0	0	0.0	0	0	0	0	0	0	0	0	0	
TOTAL	.S	0	0	18.00	2	0	0	0	2	0	2.0	4	4	4	3	0	1	3	0	0	.400

CAREER =

Hard-throwing reliever was acquired from the Seattle Mariners by the Nationals just prior to the 2019 Trade Deadline...Has closing experience (21 career saves) and Postseason experience (13 games)...Is 16-15 with a 3.16 ERA across 281 career Major League games.

2019

Began the season on Seattle's Injured List with a right-lat strain...Eventually appeared in four games before being acquired by the Nationals...Made his Nationals debut on Aug.

infour games before being acquired by the Nationals...Made his Nationals debut on Aug.
2 at Arizona (Hold, 1.0 IP, 2 SO)...In 24 games with Washington he pitched to a 5.14 ERA with 15 strikeouts and eight walks...Offered scoreless relief in 16 of the 24 games...His 11 holds were third-most among Nationals relievers....Opposing right-handed batters hit just .164 (9-for-55) against him.

2018 =

In his final season in San Francisco, went 3-5 with a career-high 14 saves and a 3.97 ERA in 49 games...Limited opposing left-handed batters to a .186 (16-for-86) average against...Was on the 10-day disabled list from June 19-Aug. 18 (transferred to the 60-day DL on July 7), with a fractured right hand.

201

Ranked tied for ninth in the National League with 21 holds...Went 4-3 with one save and a 2.64 ERA while striking out 58 and walking 29 in 68 outings with the Giants.

2016

Named to his first career Opening Day roster...Had a 3.10 ERA in a career-high 72 games.

2015

Was recalled on May 23 to serve as the Giants 26th man for a doubleheader at Colorado...Was again recalled the next day...Went 3-3 with a 2.45 ERA with 50 strikeouts and 10 walks in 55 games...Stranded 27-of-31 inherited runners (87.1%), the top mark among all relievers.

2014

Made his Major League debut with the Giants Sept. 1 at Colorado and went 1-0 with nine strikeouts in nine games...Did not walk a batter or allow a run in 7.0 innings...Recorded first Major League save on Sept. 22 at Los Angeles (NL)...Recorded first big league win on Sept. 27 vs. San Diego.. Missed the first month-plus of the season while recovering from Tommy John surgery.

2013

Joined the Giants organization after being claimed off waivers from the Pirates on April 2...Converted to a full-time relief role and had the best minor league season of his career...Went 1-0 with nine saves and a 0.86 ERA...Underwent season-ending Tommy John surgery in late May.

2012

Went 4-4 with two saves and a 3.70 ERA in 33 games (nine starts) between Single-A Bradenton and Double-A Altoona.

2011

Missed the season with shoulder injures...Underwent right rotator cuff surgery in August.

2010

Went 2-5 with a 5.53 ERA in 12 games (10 starts) between Single-A West Virginia and Single-A Bradenton.

2009

In 26 games (20 starts) with Single-A Greenville and Single-A West Virginia, went 9-6 with a 3.56 ERA.

2008

Went 5-3 with a 3.18 ERA in 15 games (10 starts) for short-season Single-A Lowell.

200

In his first professional seaon, went 0-2 with a 6.04 ERA in nine games (six starts) with the GCL Red Sox.

PERSONA

Hunter Drew Strickland...Graduated from Pike County High School in Zebulon, GA...Resides in Griffin, GA, with wife, Shelley, and daughters Kinsey and Brylee...Father, Ken, pitched in the Minor Leagues with Detroit's organization.

	CAREER TE	RANS	ACT	ON	S												
ا ۵	2007	Sele	cted	by	BOS	in	18th	ro	und	of	the	2007	First	-Year	Player	Draft	

2019.

2009.......Acquired by PIT along with INF Argenis Diaz in exchange for 1B Adam LaRoche, July 22.
2013......Claimed off waivers by SFG, April 2.
2019......Signed with SEA as a free agent, Jan. 27.

..... Acquried by Washington along with Roenis Elias in exchange for LHP Taylor Guilbeau and LHP Aaron Fletcher, July 31.

SIGNED BY								
Rob English (Red S	Sox)							
CAREER FIELDING								
YEAR / POS.	PCT.	G	P0	А	Ε	TC	DP	
2019 / P	1.000	28	2	0	0	2	0	
Corner / D	1 000	201	10	21	0	EO	2	

AWARDS AND HONORS

2015..... San Francisco's No. 8 prospect, per *Baseball America* 2014...... World Series Champion (SFG) 2010...... Pittsburgh's No. 19 prospect, per *Baseball America*

..... World Series Champion (WSH)



ONAL S

BORN / 2020 OPENING DAY AGE 9/15/91 Sabana Larga, DOM / 28

MLB SERVICE

1.123

ACQUIRED

Signed as a non-drafted free agent, Feb. 2, 2010

RHP

BATS RIGHT

THROWS RIGHT

HEIGHT 6'4"

WEIGHT 211

SUERO	CAREER	RECORD
-------	--------	--------

CLUB	W	L_	ERA	G	GS	CG	SHO	SV	IP.	Н	R	ER	HR	НВ	BB	SO	SO/9	WP	BK	BAA
DSL Nationals	2	3	4.98	15	4	0	0	0	34.1	35	22	19	2	1	23	39	10.2	6	0	.269
DSL Nationals	3	2	5.49	16	2	0	0	1	39.1	35	27	24	4	4	26	41	9.4	14	0	.230
DSL Nationals	4	2	3.41	9	8	0	0	0	37.0	29	19	14	3	4	12	34	8.3	7	2	.207
GCL Nationals	8	1	1.65	13	3	0	0	0	49.0	27	10	9	2	2	13	46	8.4	7	1	.156
Hagerstown	4	1	2.13	17	6	0	0	3	72.0	59	22	17	3	7	11	62	7.8	4	1	.227
Potomac	2	1	7.57	12	0	0	0	0	27.1	33	23	23	4	6	10	21	6.9	12	2	.303
Potomac	6	2	2.41	16	5	0	0	2	56.0	49	21	15	1	4	18	39	6.3	3	1	.237
Harrisburg	1	2	6.35	17	0	0	0	0	34.0	42	25	24	4	0	14	29	7.7	5	0	.307
Harrisburg	3	0	2.44	39	0	0	0	4	55.1	53	16	15	3	6	21	48	7.8	3	0	.257
Harrisburg	0	1	1.96	18	0	0	0	10	23.0	18	8	5	2	1	5	23	9.0	2	0	.205
Syracuse	3	1	1.70	36	0	0	0	10	42.1	33	10	8	1	2	14	42	8.9	1	0	.212
Syracuse	1	2	3.71	14	0	0	0	1	17.0	16	9	7	1	1	4	16	8.5	1	0	.242
Washington	4	1	3.59	40	0	0	0	0	47.2	43	20	19	4	4	15	47	8.9	3	1	.240
Washington	6	9	4.54	78	0	0	0	1	71.1	64	36	36	5	3	26	81	10.2	2	1_	.242
RS TOTALS	37	18	3.31	222	28	0	0	31	486.2	429	212	179	30	38	171	440	8.1	67	7	.235
OTALS	10	10	4.16	118	0	0	0	1	119.0	107	56	55	9	7	41	128	9.7	5	2	.242
	DSL Nationals DSL Nationals DSL Nationals DSL Nationals GCL Nationals Hagerstown Potomac Harrisburg Harrisburg Harrisburg Syracuse Washington Washington RS TOTALS	DSL Nationals 2 DSL Nationals 3 DSL Nationals 8 GCL Nationals 8 Hagerstown 4 Potomac 6 Harrisburg 1 Harrisburg 3 Harrisburg 3 Syracuse 3 Syracuse 1 Washington 6 RS TOTALS 37	DSL Nationals 2 3 DSL Nationals 3 2 DSL Nationals 4 2 GCL Nationals 8 1 Hagerstown 4 1 Potomac 6 2 Harrisburg 1 2 Harrisburg 3 0 Harrisburg 1 1 Syracuse 3 1 Syracuse 1 2 Washington 6 9 RS TOTALS 37 18	DSL Nationals 2 3 4.98 DSL Nationals 3 2 5.49 DSL Nationals 4 2 3.41 GCL Nationals 8 1 1.65 Hagerstown 4 1 2.13 Potomac 6 2 2 4.1 Harrisburg 1 2 6.35 Harrisburg 3 0 2.44 Harrisburg 3 1 1.96 Syracuse 3 1 1.70 Syracuse 3 1 3.71 Washington 4 1 3.59 Washington 6 9 4.54 RS TOTALS 37 18 3.31	DSL Nationals 2 3 4,98 15 DSL Nationals 3 2 5,49 16 DSL Nationals 4 2 3,41 9 GCL Nationals 8 1 1.65 13 Hagerstown 4 1 2,13 17 Potomac 2 1 7,57 12 Potomac 6 2 24 16 Harrisburg 1 2 6,35 17 Harrisburg 3 0 2,44 39 Harrisburg 1 1,96 18 Syracuse 3 1 1,70 36 Syracuse 1 2 3,71 14 Washington 6 9 3 4,54 78 RS TOTALS 37 18 3,31 222	DSL Nationals 2 3 4.98 15 4 DSL Nationals 3 2 5.49 16 2 DSL Nationals 4 2 3.41 9 8 GCL Nationals 8 1 1.65 13 3 Hagerstown 4 1 2.13 17 6 Potomac 2 1 7.57 12 0 Potomac 6 2 2.41 16 5 Harrisburg 1 2 6.35 17 0 Harrisburg 3 0 2.44 39 0 Harrisburg 3 0 2.44 39 0 Syracuse 3 1 1.70 36 0 Syracuse 4 1 3.59 40 0 Washington 6 9 4.54 78 0 RS TOTALS 37 18 3.31 222 28 </td <td>DSL Nationals 2 3 4,98 15 4 0 DSL Nationals 3 2 5,49 16 2 0 DSL Nationals 4 2 3,41 9 8 0 GCL Nationals 8 1 1.65 13 3 0 Hagerstown 4 1 2,13 17 6 0 0 Potomac 2 1 7,57 12 0 0 Harrisburg 1 2 6,35 17 0 0 Harrisburg 0 1 1,96 18 0 0 Syracuse 3 1 1,70 36 0 0 Washington 4 1 3,59 40 0 0 Washington 6 9 4,54 78 0 0 RS TOTALS 37 18 3,31 222 28 0</td> <td>DSL Nationals 2 3 4.98 15 4 0 0 DSL Nationals 3 2 5.49 16 2 0 0 DSL Nationals 4 2 3.41 9 8 0 0 GCL Nationals 8 1 1.65 13 3 0 0 Hagerstown 4 1 2.13 17 6 0 0 Potomac 2 1 7.57 12 0 0 0 Potomac 6 2 2.41 16 5 0 0 Harrisburg 1 2 6.35 17 0 0 0 Harrisburg 0 1 1.96 18 0 0 0 Syracuse 3 1 1.70 36 0 0 0 Washington 4 1 3.59 40 0 0 0</td> <td>DSL Nationals 2 3 4.98 15 4 0 0 0 DSL Nationals 3 2 5.49 16 2 0 0 1 DSL Nationals 4 2 3.41 9 8 0 0 0 GCL Nationals 8 1 1.65 13 3 0 0 0 GL Nationals 8 1 1.65 13 3 0 0 0 0 Hagerstown 4 1 2.13 17 6 0 0 3 Potomac 6 2 2.41 16 5 0 0 0 0 Harrisburg 1 2 6.35 17 0 0 0 0 0 Harrisburg 3 0 2.44 39 0 0 0 0 0 10 Syracuse 1 1.96 18 0<!--</td--><td>DSL Nationals 2 3 4.98 15 4 0 0 0 34.1 DSL Nationals 3 2 5.49 16 2 0 0 1 39.1 SCL Nationals 4 2 3.41 9 8 0 0 0 49.0 Hagerstown 4 1 2.13 17 6 0 0 3 72.0 Potomac 2 1 7.57 12 0 0 0 27.1 Potomac 6 2 2.41 16 5 0 0 256.0 Harrisburg 1 2 6.35 17 0 0 0 34.0 Harrisburg 3 0 2.44 39 0 0 0 45.1 Syracuse 3 1 1.70 36 0 0 0 0 0 42.1 Syracuse 1 2</td><td>DSL Nationals 2 3 4.98 15 4 0 0 0 34.1 35 DSL Nationals 3 2 5.49 16 2 0 0 1 39.1 35 DSL Nationals 4 2 3.41 9 8 0 0 0 37.0 29 GCL Nationals 8 1 1.65 13 3 0 0 0 49.0 27 Hagerstown 4 1 2.13 17 6 0 0 3 72.0 59 Potomac 2 1 7.57 12 0 0 0 0 27.1 33 Potomac 6 2 2.41 16 5 0 0 2 56.0 49 Harrisburg 1 2 6.35 17 0 0 0 0 34 55.1 53 Harrisburg 0</td><td>DSL Nationals 2 3 4.98 15 4 0 0 0 34.1 35 22 DSL Nationals 3 2 5.49 16 2 0 0 1 39.1 35 27 DSL Nationals 4 2 3.41 9 8 0 0 0 37.0 29 19 GCL Nationals 8 1 1.65 13 3 0 0 0 49.0 27 10 Hagerstown 4 1 2.13 17 6 0 0 3 72.0 59 22 Potomac 2 1 7.57 12 0 0 0 27.1 33 22 Harrisburg 1 2 6.35 17 0 0 0 256.0 49 21 Harrisburg 3 0 2.44 39 0 0 0 4 55.1</td><td>DSL Nationals 2 3 4.98 15 4 0 0 0 34.1 35 22 19 DSL Nationals 3 2 5.49 16 2 0 0 1 39.1 35 22 24 DSL Nationals 4 2 3.41 9 8 0 0 0 37.0 29 19 14 GCL Nationals 8 1 1.65 13 3 0 0 0 49.0 27 10 9 Hagerstown 4 1 2.13 17 6 0 0 3 72.0 59 22 17 Potomac 6 2 2.41 16 5 0 0 2 56.0 49 21 15 Harrisburg 1 2 6.35 17 0 0 0 3 4.0 42 25 24 Harrisburg</td><td>DSL Nationals 2 3 4.98 15 4 0 0 0 34.1 35 22 19 2 DSL Nationals 3 2 5.49 16 2 0 0 1 33.1 35 27 24 4 DSL Nationals 4 2 3.41 9 8 0 0 0 37.0 29 19 14 3 DSL Nationals 8 1 1.65 13 3 0 0 0 37.0 29 19 14 4 DSL Nationals 8 1 1.65 13 3 0 0 0 37.0 29 19 14 4 BCC Nationals 8 1 1.65 13 3 0 0 0 49.0 27 10 9 2 Hagerstown 4 1 2.13 17 0 0 2 26.0</td><td> DSL Nationals 2 3 4.98 15 4 0 0 0 34.1 35 22 19 2 1 </td><td>DSL Nationals 2 3 4.98 15 4 0 0 0 34.1 35 22 19 2 1 23 DSL Nationals 3 2 5.49 16 2 0 0 1 39.1 35 27 24 4 4 26 DSL Nationals 4 2 3.41 9 8 0 0 0 37.0 29 19 14 3 4 12 GCL Nationals 8 1 1.65 13 3 0 0 0 49.0 27 10 9 2 2 13 Hagerstown 4 1 2.13 17 6 0 0 27.1 33 23 4 6 10 Potomac 2 1 7.57 12 0 0 2 25.0 49 21 15 1 4 18 Harrisburg</td><td>DSL Nationals 2 3 4.98 15 4 0 0 0 34.1 35 22 19 2 1 23 39 DSL Nationals 3 2 5.49 16 2 0 0 1 39.1 35 22 19 2 1 23 39 DSL Nationals 4 2 5.49 16 2 0 0 1 39.1 35 27 24 4 4 26 41 DSL Nationals 8 1 1.65 13 3 0 0 0 37.0 29 19 14 3 4 12 34 Hagerstown 4 1 2.13 17 6 0 0 37.20 59 22 17 3 7 11 62 Potomac 6 2 2.41 16 5 0 0 2 36 0</td><td>DSL Nationals 2 3 4.98 15 4 0 0 0 34.1 35 22 19 2 1 23 39 10.2 DSL Nationals 3 2 5.49 16 2 0 0 1 39.1 35 27 24 4 4 26 4 9 8 0 0 0 37.0 29 19 14 3 4 12 34 8.3 8 1 16.5 13 3 0 0 0 49.0 27 10 9 2 2 13 46 8.4 Hagerstown 4 1 2.13 17 6 0 0 0 27.1 13 22 17 3 7 11 62 7.8 Potomac 2 1 7.57 12 0 0 2 25 0 2 4 6 10</td><td>DSL Nationals 2 3 4.98 15 4 0 0 0 34.1 35 22 19 2 1 23 39 10.2 6 DSL Nationals 3 2 5.49 16 2 0 0 1 39.1 35 27 24 4 4 26 41 9.4 14 DSL Nationals 4 2 3.41 9 8 0 0 0 37.0 29 19 14 3 4 12 34 8.3 7 GCL Nationals 8 1 1.65 13 3 0 0 49.0 27 10 9 2 2 13 46 8.4 7 Hagerstown 4 1 2.13 17 6 0 0 27.1 33 23 3 4 6 10 21 6.9 12 Potomac 6</td><td>DSL Nationals 2 3 4.98 15 4 0 0 0 34.1 35 22 19 2 1 23 39 10.2 6 0 DSL Nationals 3 2 5.49 16 2 0 0 1 39.1 35 27 24 4 4 26 41 9.4 14 0 DSL Nationals 4 2 3.41 9 8 0 0 0 37.0 29 19 14 3 4 12 34 8.3 7 2 GCL Nationals 8 1 1.65 13 3 0 0 0 49.0 27 10 9 2 2 13 46 8.4 7 1 Hagerstown 4 1 2.13 17 6 0 0 27.1 33 23 23 4 6 10 21 <t< td=""></t<></td></td>	DSL Nationals 2 3 4,98 15 4 0 DSL Nationals 3 2 5,49 16 2 0 DSL Nationals 4 2 3,41 9 8 0 GCL Nationals 8 1 1.65 13 3 0 Hagerstown 4 1 2,13 17 6 0 0 Potomac 2 1 7,57 12 0 0 Harrisburg 1 2 6,35 17 0 0 Harrisburg 0 1 1,96 18 0 0 Syracuse 3 1 1,70 36 0 0 Washington 4 1 3,59 40 0 0 Washington 6 9 4,54 78 0 0 RS TOTALS 37 18 3,31 222 28 0	DSL Nationals 2 3 4.98 15 4 0 0 DSL Nationals 3 2 5.49 16 2 0 0 DSL Nationals 4 2 3.41 9 8 0 0 GCL Nationals 8 1 1.65 13 3 0 0 Hagerstown 4 1 2.13 17 6 0 0 Potomac 2 1 7.57 12 0 0 0 Potomac 6 2 2.41 16 5 0 0 Harrisburg 1 2 6.35 17 0 0 0 Harrisburg 0 1 1.96 18 0 0 0 Syracuse 3 1 1.70 36 0 0 0 Washington 4 1 3.59 40 0 0 0	DSL Nationals 2 3 4.98 15 4 0 0 0 DSL Nationals 3 2 5.49 16 2 0 0 1 DSL Nationals 4 2 3.41 9 8 0 0 0 GCL Nationals 8 1 1.65 13 3 0 0 0 GL Nationals 8 1 1.65 13 3 0 0 0 0 Hagerstown 4 1 2.13 17 6 0 0 3 Potomac 6 2 2.41 16 5 0 0 0 0 Harrisburg 1 2 6.35 17 0 0 0 0 0 Harrisburg 3 0 2.44 39 0 0 0 0 0 10 Syracuse 1 1.96 18 0 </td <td>DSL Nationals 2 3 4.98 15 4 0 0 0 34.1 DSL Nationals 3 2 5.49 16 2 0 0 1 39.1 SCL Nationals 4 2 3.41 9 8 0 0 0 49.0 Hagerstown 4 1 2.13 17 6 0 0 3 72.0 Potomac 2 1 7.57 12 0 0 0 27.1 Potomac 6 2 2.41 16 5 0 0 256.0 Harrisburg 1 2 6.35 17 0 0 0 34.0 Harrisburg 3 0 2.44 39 0 0 0 45.1 Syracuse 3 1 1.70 36 0 0 0 0 0 42.1 Syracuse 1 2</td> <td>DSL Nationals 2 3 4.98 15 4 0 0 0 34.1 35 DSL Nationals 3 2 5.49 16 2 0 0 1 39.1 35 DSL Nationals 4 2 3.41 9 8 0 0 0 37.0 29 GCL Nationals 8 1 1.65 13 3 0 0 0 49.0 27 Hagerstown 4 1 2.13 17 6 0 0 3 72.0 59 Potomac 2 1 7.57 12 0 0 0 0 27.1 33 Potomac 6 2 2.41 16 5 0 0 2 56.0 49 Harrisburg 1 2 6.35 17 0 0 0 0 34 55.1 53 Harrisburg 0</td> <td>DSL Nationals 2 3 4.98 15 4 0 0 0 34.1 35 22 DSL Nationals 3 2 5.49 16 2 0 0 1 39.1 35 27 DSL Nationals 4 2 3.41 9 8 0 0 0 37.0 29 19 GCL Nationals 8 1 1.65 13 3 0 0 0 49.0 27 10 Hagerstown 4 1 2.13 17 6 0 0 3 72.0 59 22 Potomac 2 1 7.57 12 0 0 0 27.1 33 22 Harrisburg 1 2 6.35 17 0 0 0 256.0 49 21 Harrisburg 3 0 2.44 39 0 0 0 4 55.1</td> <td>DSL Nationals 2 3 4.98 15 4 0 0 0 34.1 35 22 19 DSL Nationals 3 2 5.49 16 2 0 0 1 39.1 35 22 24 DSL Nationals 4 2 3.41 9 8 0 0 0 37.0 29 19 14 GCL Nationals 8 1 1.65 13 3 0 0 0 49.0 27 10 9 Hagerstown 4 1 2.13 17 6 0 0 3 72.0 59 22 17 Potomac 6 2 2.41 16 5 0 0 2 56.0 49 21 15 Harrisburg 1 2 6.35 17 0 0 0 3 4.0 42 25 24 Harrisburg</td> <td>DSL Nationals 2 3 4.98 15 4 0 0 0 34.1 35 22 19 2 DSL Nationals 3 2 5.49 16 2 0 0 1 33.1 35 27 24 4 DSL Nationals 4 2 3.41 9 8 0 0 0 37.0 29 19 14 3 DSL Nationals 8 1 1.65 13 3 0 0 0 37.0 29 19 14 4 DSL Nationals 8 1 1.65 13 3 0 0 0 37.0 29 19 14 4 BCC Nationals 8 1 1.65 13 3 0 0 0 49.0 27 10 9 2 Hagerstown 4 1 2.13 17 0 0 2 26.0</td> <td> DSL Nationals 2 3 4.98 15 4 0 0 0 34.1 35 22 19 2 1 </td> <td>DSL Nationals 2 3 4.98 15 4 0 0 0 34.1 35 22 19 2 1 23 DSL Nationals 3 2 5.49 16 2 0 0 1 39.1 35 27 24 4 4 26 DSL Nationals 4 2 3.41 9 8 0 0 0 37.0 29 19 14 3 4 12 GCL Nationals 8 1 1.65 13 3 0 0 0 49.0 27 10 9 2 2 13 Hagerstown 4 1 2.13 17 6 0 0 27.1 33 23 4 6 10 Potomac 2 1 7.57 12 0 0 2 25.0 49 21 15 1 4 18 Harrisburg</td> <td>DSL Nationals 2 3 4.98 15 4 0 0 0 34.1 35 22 19 2 1 23 39 DSL Nationals 3 2 5.49 16 2 0 0 1 39.1 35 22 19 2 1 23 39 DSL Nationals 4 2 5.49 16 2 0 0 1 39.1 35 27 24 4 4 26 41 DSL Nationals 8 1 1.65 13 3 0 0 0 37.0 29 19 14 3 4 12 34 Hagerstown 4 1 2.13 17 6 0 0 37.20 59 22 17 3 7 11 62 Potomac 6 2 2.41 16 5 0 0 2 36 0</td> <td>DSL Nationals 2 3 4.98 15 4 0 0 0 34.1 35 22 19 2 1 23 39 10.2 DSL Nationals 3 2 5.49 16 2 0 0 1 39.1 35 27 24 4 4 26 4 9 8 0 0 0 37.0 29 19 14 3 4 12 34 8.3 8 1 16.5 13 3 0 0 0 49.0 27 10 9 2 2 13 46 8.4 Hagerstown 4 1 2.13 17 6 0 0 0 27.1 13 22 17 3 7 11 62 7.8 Potomac 2 1 7.57 12 0 0 2 25 0 2 4 6 10</td> <td>DSL Nationals 2 3 4.98 15 4 0 0 0 34.1 35 22 19 2 1 23 39 10.2 6 DSL Nationals 3 2 5.49 16 2 0 0 1 39.1 35 27 24 4 4 26 41 9.4 14 DSL Nationals 4 2 3.41 9 8 0 0 0 37.0 29 19 14 3 4 12 34 8.3 7 GCL Nationals 8 1 1.65 13 3 0 0 49.0 27 10 9 2 2 13 46 8.4 7 Hagerstown 4 1 2.13 17 6 0 0 27.1 33 23 3 4 6 10 21 6.9 12 Potomac 6</td> <td>DSL Nationals 2 3 4.98 15 4 0 0 0 34.1 35 22 19 2 1 23 39 10.2 6 0 DSL Nationals 3 2 5.49 16 2 0 0 1 39.1 35 27 24 4 4 26 41 9.4 14 0 DSL Nationals 4 2 3.41 9 8 0 0 0 37.0 29 19 14 3 4 12 34 8.3 7 2 GCL Nationals 8 1 1.65 13 3 0 0 0 49.0 27 10 9 2 2 13 46 8.4 7 1 Hagerstown 4 1 2.13 17 6 0 0 27.1 33 23 23 4 6 10 21 <t< td=""></t<></td>	DSL Nationals 2 3 4.98 15 4 0 0 0 34.1 DSL Nationals 3 2 5.49 16 2 0 0 1 39.1 SCL Nationals 4 2 3.41 9 8 0 0 0 49.0 Hagerstown 4 1 2.13 17 6 0 0 3 72.0 Potomac 2 1 7.57 12 0 0 0 27.1 Potomac 6 2 2.41 16 5 0 0 256.0 Harrisburg 1 2 6.35 17 0 0 0 34.0 Harrisburg 3 0 2.44 39 0 0 0 45.1 Syracuse 3 1 1.70 36 0 0 0 0 0 42.1 Syracuse 1 2	DSL Nationals 2 3 4.98 15 4 0 0 0 34.1 35 DSL Nationals 3 2 5.49 16 2 0 0 1 39.1 35 DSL Nationals 4 2 3.41 9 8 0 0 0 37.0 29 GCL Nationals 8 1 1.65 13 3 0 0 0 49.0 27 Hagerstown 4 1 2.13 17 6 0 0 3 72.0 59 Potomac 2 1 7.57 12 0 0 0 0 27.1 33 Potomac 6 2 2.41 16 5 0 0 2 56.0 49 Harrisburg 1 2 6.35 17 0 0 0 0 34 55.1 53 Harrisburg 0	DSL Nationals 2 3 4.98 15 4 0 0 0 34.1 35 22 DSL Nationals 3 2 5.49 16 2 0 0 1 39.1 35 27 DSL Nationals 4 2 3.41 9 8 0 0 0 37.0 29 19 GCL Nationals 8 1 1.65 13 3 0 0 0 49.0 27 10 Hagerstown 4 1 2.13 17 6 0 0 3 72.0 59 22 Potomac 2 1 7.57 12 0 0 0 27.1 33 22 Harrisburg 1 2 6.35 17 0 0 0 256.0 49 21 Harrisburg 3 0 2.44 39 0 0 0 4 55.1	DSL Nationals 2 3 4.98 15 4 0 0 0 34.1 35 22 19 DSL Nationals 3 2 5.49 16 2 0 0 1 39.1 35 22 24 DSL Nationals 4 2 3.41 9 8 0 0 0 37.0 29 19 14 GCL Nationals 8 1 1.65 13 3 0 0 0 49.0 27 10 9 Hagerstown 4 1 2.13 17 6 0 0 3 72.0 59 22 17 Potomac 6 2 2.41 16 5 0 0 2 56.0 49 21 15 Harrisburg 1 2 6.35 17 0 0 0 3 4.0 42 25 24 Harrisburg	DSL Nationals 2 3 4.98 15 4 0 0 0 34.1 35 22 19 2 DSL Nationals 3 2 5.49 16 2 0 0 1 33.1 35 27 24 4 DSL Nationals 4 2 3.41 9 8 0 0 0 37.0 29 19 14 3 DSL Nationals 8 1 1.65 13 3 0 0 0 37.0 29 19 14 4 DSL Nationals 8 1 1.65 13 3 0 0 0 37.0 29 19 14 4 BCC Nationals 8 1 1.65 13 3 0 0 0 49.0 27 10 9 2 Hagerstown 4 1 2.13 17 0 0 2 26.0	DSL Nationals 2 3 4.98 15 4 0 0 0 34.1 35 22 19 2 1	DSL Nationals 2 3 4.98 15 4 0 0 0 34.1 35 22 19 2 1 23 DSL Nationals 3 2 5.49 16 2 0 0 1 39.1 35 27 24 4 4 26 DSL Nationals 4 2 3.41 9 8 0 0 0 37.0 29 19 14 3 4 12 GCL Nationals 8 1 1.65 13 3 0 0 0 49.0 27 10 9 2 2 13 Hagerstown 4 1 2.13 17 6 0 0 27.1 33 23 4 6 10 Potomac 2 1 7.57 12 0 0 2 25.0 49 21 15 1 4 18 Harrisburg	DSL Nationals 2 3 4.98 15 4 0 0 0 34.1 35 22 19 2 1 23 39 DSL Nationals 3 2 5.49 16 2 0 0 1 39.1 35 22 19 2 1 23 39 DSL Nationals 4 2 5.49 16 2 0 0 1 39.1 35 27 24 4 4 26 41 DSL Nationals 8 1 1.65 13 3 0 0 0 37.0 29 19 14 3 4 12 34 Hagerstown 4 1 2.13 17 6 0 0 37.20 59 22 17 3 7 11 62 Potomac 6 2 2.41 16 5 0 0 2 36 0	DSL Nationals 2 3 4.98 15 4 0 0 0 34.1 35 22 19 2 1 23 39 10.2 DSL Nationals 3 2 5.49 16 2 0 0 1 39.1 35 27 24 4 4 26 4 9 8 0 0 0 37.0 29 19 14 3 4 12 34 8.3 8 1 16.5 13 3 0 0 0 49.0 27 10 9 2 2 13 46 8.4 Hagerstown 4 1 2.13 17 6 0 0 0 27.1 13 22 17 3 7 11 62 7.8 Potomac 2 1 7.57 12 0 0 2 25 0 2 4 6 10	DSL Nationals 2 3 4.98 15 4 0 0 0 34.1 35 22 19 2 1 23 39 10.2 6 DSL Nationals 3 2 5.49 16 2 0 0 1 39.1 35 27 24 4 4 26 41 9.4 14 DSL Nationals 4 2 3.41 9 8 0 0 0 37.0 29 19 14 3 4 12 34 8.3 7 GCL Nationals 8 1 1.65 13 3 0 0 49.0 27 10 9 2 2 13 46 8.4 7 Hagerstown 4 1 2.13 17 6 0 0 27.1 33 23 3 4 6 10 21 6.9 12 Potomac 6	DSL Nationals 2 3 4.98 15 4 0 0 0 34.1 35 22 19 2 1 23 39 10.2 6 0 DSL Nationals 3 2 5.49 16 2 0 0 1 39.1 35 27 24 4 4 26 41 9.4 14 0 DSL Nationals 4 2 3.41 9 8 0 0 0 37.0 29 19 14 3 4 12 34 8.3 7 2 GCL Nationals 8 1 1.65 13 3 0 0 0 49.0 27 10 9 2 2 13 46 8.4 7 1 Hagerstown 4 1 2.13 17 6 0 0 27.1 33 23 23 4 6 10 21 <t< td=""></t<>

2019 POSTSEASON

RD. CLUB, OPP.	W	L	ERA	G	GS	CG	SHO	SV	IP	Н	R	ER	HR	HB	BB	SO	SO/9	WP	BK	BAA
NLWC WSH vs. MIL	0	0	_	0	0	0	0	0	0.0	0	0	0	0	0	0	0	_	0	0	_
NLDS WSH vs. LAD	0	0	27.00	1	0	0	0	0	0.1	2	1	1	1	0	0	0	0.0	0	0	.667
NLCS WSH vs. STL	0	0	_	0	0	0	0	0	0.0	0	0	0	0	0	0	0	_	0	0	_
WS WSH vs. HOU	0	0	0.00	3	0	0	0	0	1.2	0	0	0	0	0	0	2	10.80	0	0	.000
TOTALS	0	0	4.50	4	0	0	0	0	2.0	2	1	1	1	0	0	2	9.00	0	0	.250

CAREER =

Tall right-handed pitcher with an electric arm was an integral part of Washington's bullpen in 2019, his first full Major League season...Is a product of Washington's revamped scouting efforts in the Dominican Republic, having signed with the organization in Feb. 2010.

AWARDS AND HONORS

2019...... World Series Champion (WSH)
2013...... Gulf Coast League All-Star (post-season)

2019

Lead Nationals relievers with 19 holds, 78 games and 81 strikeouts...The 78 appearances ranked second among National League relievers and fourth in MLB...Went 6-0 with one save, 19 holds and a 2.05 ERA in 69 games in which he earned a win or no-decision (35.44 ERA in his nine losses)... Offered scoreless relief in 59 of his 78 appearances...Recorded strikeouts in 55 of the 78 games and recorded two or more strikeouts in 19 of his 78 games...Went 4-4 with nine holds, 3.19 ERA (11 ER/31.0 IP), 12 walks, 31 strikeouts and a .227 opp. AVG (25-for-110) in his last 34 games of the season...Held right-handed batters to a .207 AVG. (28-for-135)...Appeared in four Postseason games, including three World Series appearances...In his three World Series appearances he pitched 1.2 innings of scoreless, hitless relief with two strikeouts.

2018

Began the season with Triple-A Syracuse, but would enjoy four stints with the Nationals...Was first recalled on April 30 and made his Major League debut on May 1 vs. Pittsburgh...Opened his career with five straight scoreless appearances...In his first 11 outings, pitched to a 2.38 ERA (3 ER/11.1 IP) and pitched scoreless relief in nine of the 11 outings...Provided more than one inning of relief in 15 of his 40 appearances...Allowed just five of 31 inherited runners to score...His 16.1 IRS% ranked second among National League relievers...Offered scoreless relief in 10 of his final 11 Major League appearances of the season...Went 1-2 with a 3.71 ERA in 14 games for Triple-A Syracuse.

Led Washington's Minor League system with a career-high 20 saves between Double-A Harrisburg and Triple-A Syracuse...Was promoted to Triple-A Syracuse in early June...From July 17 through the end of the season, recorded a 0.39 ERA (1 ER/23.0 IP) while going 2-0 with seven saves in 19 appearances for the Chiefs...Pitched for Tigres del Licey in the Dominican Winter League following the season (0-2, 7.56 ERA).

2016

Appeared in a career-high 39 games for Double-A Harrisburg...From May 3 to June 16, posted a 0.51 ERA (1 ER/17.2 IP) with 16 strikeouts in 14 appearances...Pitched for Tigres del Licey in the Dominican Winter League following the season (2-0, 0.00 ERA, 14.1 IP, 10 SO).

2015

Went 7-4 with two saves and a 3.90 ERA in a career-high 33 games (five starts) between Single-A Potomac and Double-A Harrisburg.

2014

Went 6-2 with a 3.62 ERA in 29 games (six starts) between Single-A Hagerstown and Single-A Potomac.

2013

In his first domestic season, paced the Gulf Coast League in wins (8), ERA (1.65), and ranked among league leaders in WHIP (2nd, 0.82) and strikeouts (6th, 46)...His .156 batting average against was tops among all short-season league hurlers and his 0.82 WHIP was good for third.

2012

Appeared in just nine games for the DSL Nationals, going 4-2 with a 3.41 ERA.

2011

Went 3-2 with one save and a 5.49 ERA in 16 games (two starts) for the DSL Nationals.

2010


Began his professional career with the DSL Nationals, going 2-3 with a 4.98 ERA in 15 games (four starts).

PERSONAL =

Wander Montero Suero

SIG Mo

AREER TRANSACTIONS	CAREER FIELDING								
010 Signed with Washington as a non-drafted free agent, Feb. 2.	YEAR / POS.	PCT.	G	P0	Α	Ε	TC	DP	
	2019 / P	.786	78	4	7	3	14	0	
IGNED BY	Career / P	.833	118	8	12	4	24	1	
lodesto Ulloa (Nationals)									





SUZUKI

BORN / 2020 OPENING DAY AGE

10/4/83, Wailuku, HI / 36

MLB SERVICE

12.113

ACQUIRED

Signed as a free agent, Nov. 20, 2018

BATS RIGHT

THROWS RIGHT

HEIGHT 5'11"

WEIGHT 210

JZU					

YEAR	CLUB	AVG	G	AB	R	Н	TB	2B	3B	HR	RBI	SH	SF	HP	BB	SO	SB	CS	OBP	SLG	OPS	E
2004	Vancouver	.297	46	175	27	52	77	10	3	3	31	3	3	12	18	26	0	1	.394	.440	.834	1
2005	Stockton	.277	114	441	85	122	194	26	5	12	65	2	5	12	63	61	5	3	.378	.440	.818	15
2006	Midland	.285	99	376	64	107	156	26	1	7	55	0	1	9	58	50	5	3	.392	.415	.807	2
2007	Sacramento	.280	55	211	32	59	77	9	0	3	27	1	3	4	21	41	0	0	.351	.365	.716	3
	Oakland	.249	68	213	27	53	87	13	0	7	39	3	5	3	24	39	0	0	.327	.408	.735	2
2008	Oakland	.279	148	530	54	148	196	25	1	7	42	2	1	11	44	69	2	3	.346	.370	.716	6
2009	Oakland	.274	147	570	74	156	240	37	1	15	88	1	7	8	28	59	8	2	.313	.421	.734	5
2010	Oakland	.242	131	495	55	120	181	18	2	13	71	0	4	12	33	49	3	2	.303	.366	.669	8
	Sacramento*	.375	3	8	4	3	8	2	0	1	5	0	0	0	2	1	0	0	.500	1.000	1.500	0
2011	Oakland	.237	134	460	54	109	177	26	0	14	44	3	7	7	38	64	2	2	.301	.385	.686	7
2012	Oakland	.218	75	262	19	57	75	15	0	1	18	2	2	3	9	53	1	0	.250	.286	.536	2
	Washington	.267	43	146	17	39	59	5	0	5	25	2	3	2	11	20	1	0	.321	.404	.725	3
2013	Washington	.222	79	252	19	56	78	11	1	3	25	2	4	3	20	32	2	0	.283	.310	.593	5
	Oakland	.303	15	33	6	10	18	2	0	2	7	0	0	0	2	3	0	0	.343	.545	.888	1
2014	Minnesota	.288	131	452	37	130	173	34	0	3	61	1	7	9	34	46	0	1	.345	.383	.728	4
2015	Minnesota	.240	131	433	36	104	136	17	0	5	50	6	4	7	29	59	0	0	.296	.314	.610	3
2016	Minnesota	.258	106	345	34	89	139	24	1	8	49	1	4	5	18	48	0	0	.301	.403	.704	5
2017	Atlanta	.283	81	276	38	78	148	13	0	19	50	1	2	13	17	39	0	0	.351	.536	.887	3
2018	Atlanta	.271	105	347	45	94	154	24	0	12	50	0	6	13	22	43	0	0	.332	.444	.776	5
2019	Washington	.264	85	280	37	74	136	11	0	17	63	0	3	6	20	36	0	1	.324	.486	.810	3
	RS TOTALS	.283	317	1211	212	343	512	73	9	26	183	6	12	37	162	179	10	7	.381	.423	.804	21
MLB T	OTALS	.259	1479	5094	552	1317	1997	275	6	131	682	24	59	102	349	659	19	11	.315	.392	.708	50

^{* -} Rehab Assignment

2012 POSTSEASON

RD. CLUB, OPP	AVG	G	AB	R	Н	IB	2B	3B	HR	RBI	SH	SF	HP	BB	SU	SB	CS	OBP	SLG	OPS	- 3
NLDS WSH vs. STL	.235	5	17	0	4	4	0	0	0	2	0	0	0	2	4	0	0	.316	.235	.551	0
TOTALS	.235	5	17	0	4	4	0	0	0	2	0	0	0	2	4	0	0	.316	.235	.551	0

2018 POSTSEASON

RD. CLUB, OPP	AVG	G	AB	R	Н	TB	2B	3B	HR	RBI	SH	SF	HP	BB	SO	SB	CS	OBP	SLG	OPS	Ε
NLDS ATL vs. LAD	.250	4	8	0	2	2	0	0	0	2	0	0	0	2	4	0	0	.250	.250	.500	0
TOTALS	.250	4	8	0	2	2	0	0	0	2	0	0	0	2	4	0	0	.250	.250	.500	0

2019 POSTSEASON

RD.	CLUB, OPP	AVG	G	AB	R	Н	TB	2B	3B	HR	RBI	SH	SF	HP	BB	SU	SB	CS	OBP	SLG	OPS	- E
NLWC	WSH vs. MIL	.000	1	3	0	0	0	0	0	0	0	0	0	0	0	0	0	0	.000	.000	.000	0
NLDS	WSH vs. LAD	.000	4	9	0	0	0	0	0	0	0	0	0	1	3	3	0	0	.308	.000	.308	0
NLCS	WSH vs. STL	.125	2	8	0	1	1	0	0	0	0	0	0	0	0	5	0	0	.125	.125	.250	0
WS	WSH vs. HOU	.200	3	10	2	2	5	0	0	1	1	0	0	0	1	3	0	0	.273	.500	.773	1
TOTAL	.S	.100	10	30	2	3	6	0	0	1	1	0	0	1	4	11	0	0	.229	.200	.429	1

ALL-STAR GAME RECORD

YEAK	CLUB, SITE	AVG	li	AB	ĸ	н	IR	28	3B	HK	KBI	2Н	21	HP	RR	20	28	ĽS.	UBP	SLG	UPS	E.
2014	AL at MIN	_	1	0	0	0	0	0	0	0	0	0	0	0	0	0	0	0	_	_	_	0
TOTAL	S	_	1	0	0	0	0	0	0	0	0	0	0	0	0	0	0	0	_	_		0

CAREER :

Veteran backstop enters the second year of a two-year contract signed in Nov. 2018... Since 2017, ranks among qualified big league catchers in OPS (1st, 820) and slugging percentage (2nd, 485)...In Game 2 of the 2019 World Series, he became the first Hawaiian-born player to homer in the World Series...He is joined by Kolton Wong and Shane Victorino as the only Hawaiians to homer in the Postseason...Was also acquired by the Nationals during the 2012 season and went on to hit .267 with five doubles, five home runs, 25 RBI, 11 walks and 17 runs scored in 43 games as the Nationals went on to claim the 2012 National League East Division championship...He ranks among active catchers in doubles (3rd, 275), games played (4th, 1,479), extra-base hits (5th, 412), RBI (4th, 682), batting average (7th, .259) and home runs (9th, 131).

AWARDS AND HONORS

2019...... World Series Champion (WSH)
2014..... American League All-Star (MIN)
2011..... MLBPAA Heart and Hustle Award (OAK)

2010...... MLBPAA Heart and Hustle Award (OAK)
2007...... Oakland's No. 3 prospect, per Baseball America

2006..... Baseball America Double-A All-Star 2006..... Texas League All-Star (post-season) 2006.... Texas League All-Star (mid-season)

2006..... Texas League All-Star (mid-season)
2006..... SiriusXM All-Star Futures Game at PIT

2006...... Oakland's No. 11 prospect, per Baseball America 2005...... Oakland's No. 11 prospect, per Baseball America

2019

In his return to Washington, Suzuki hit. 264 with 11 doubles, 17 homers, 63 RBI, 20 walks and 37 runs scored in 85 games...He ranked among National League catchers in RBI (5th, 63) and home runs (6th, 17)...Ranked tied for second in MLB in two outs w/RISP AVG (.417)...Capped dramatic six-run, ninth inn. comeback win on Sept. 3 with a walk-off homer off Edwin Díaz...Hit game-tying pinch hit homer, May 4 at Philadelphia (Morgan)...His 63 RBI were his most since 2010 (71)...Hit safely in 47 of his 70 starts...Was 23-for-67 (.343) with four doubles, four homers, 20 RBI against left-handed pitching...Posted a .515 slugging percentage (7 2B, 11 HR) before the All-Star break...Hit his first career Postseason home run in Game 2 of the World Series (James)...Was a solo shot in the seventh inning to put the Nationals ahead, 3-2.

2018

In his 12th Major League season, hit .271 with 24 doubles, 12 homers, 50 RBI, 22 walks and 45 runs scored in 105 games during his second season in Atlanta...Recorded a 3.80 catcher ERA, the sixth-best mark in the National League...Finished the season strong...Went 30-for-91 (.330) with seven doubles, four homers, 14 RBI, four walks and 13 runs scored in 30 games from Aug. 9 through the end of the season...Appeared in all four games of the NLDS against the Los Angeles Dodgers...Started games two and three.

2017 =

Clubbed a career-high 19 home runs in just 81 games in his first season with the Braves...Also posted a career-best .351 on-base percentage and his second-highest slugging percentage (.536)...Started 71 games at catcher and committed just three errors in 598 total chances for a .995 fielding percentage ...Among qualifying catchers, his .995 fielding percentage would have ranked tied for sixth in the majors...From July 1 through the end of the season, he homered once every 10.87 at-bats, the sixth-best rate in the majors over that span.

2016

In his third season with Minnesota, tied for sixth in the American League with 99 games started at catcher...Served as the club's Opening Day catcher, the eighth time in his career...Recorded his 1,000th career hit on May 22 vs. Toronto (Stroman)...Recorded his 500th career RBI, July 8 at Texas...Is one of six active catchers to reach that milestone.

2015

Spent his second season in Minnesota...Was club's Opening Day catcher...Played in his 1,000th career game, May 14 at Detroit...His 130 games caught ranked second in the American League, trailing Salvador Perez (139) and third in baseball, trailing Perez and Yadier Molina (134).

2014

In his first season with Minnesota, earned his only career All-Star appearance while hitting a career-best .288 with 34 doubles, three homers, 61 RBI, 32 walks and 37 runs scored in 131 games...Among AL catchers, he ranked first in batting average (.288), on-base percentage (.345) and doubles, fourth in hits, tied for fourth in walks (34), fifth in RBI, and tied for fifth in games (131)...Prior to the All-Star break, led all AL catchers in doubles (18) and batting average (.309), ranked second in hits (86), tied for second in RBI (37) and tied for fourth in walks (23)...Caught the ninth inning of the All-Star game, helping teammate Glen Perkins earn the save...Given the Bob Allison Award for Twins best leadership voted on by the Twin Cities Chapter of the BBWAA.



Started the year with Washington but was traded to Oakland on Aug. 23 in exchange for pitcher Dakota Bacus....Hit .303 (10-for-33) with two home runs and seven RBI in 15 games for the A's.

2012

Was Oakland's Opening Day catcher before he was acquired by Washington on Aug. 3 in exchange for catcher David Freitas...At the time of the trade, he led qualified AL catchers in fielding percentage (.996), opponents caught stealing (23) and caught-stealing percentage (.38.3%)...Combined to hit .235 with 20 doubles, six home runs and 43 RBI in 75 games with the A's and 43 with the Nationals.

2011

Made his fourth straight Opening Day start at catcher...Clubbed double-digit home runs (14) for the third straight year...Hit 12 of 14 home runs off right-handed pitching... Thirteen of his 14 home runs were solo shots...Made 127 starts at catcher, ranking third in the AL.

2010

Made his third straight Opening Day start at catcher...Tied for the team lead in RBI (71) and tied for second in home runs (13)...It marked the second consecutive season he led the club in RBI...A's pitchers posted a 3.27 ERA with him behind the plate, the lowest mark in the AL.

2009

Finished his third season in Oakland with career bests in runs (74), hits (156), at-bats (570), doubles (37), RBI (88) and home runs (15)...Led AL catchers in games started (132) for the second consecutive season...Also led in innings (1173.1), putouts (923) and total chances (996), and tied for the lead in games (135)...Struck out 59 times for an average of 10.41 plate appearances-per-strikeout, sixth best ratio in the AL.

2008

Spent his first full season in the majors...Led AL catchers in games (141), games started (136), innings caught (1215.0), total chances (986) and putouts (927)...Led the A's in batting average (.279), hits (148), hit-by-pitches (11) and multi-hit games (36), and tied for first in games (148)...Tied for seventh in the AL in hit by pitches...Tied for the AL lead in pinch home runs (two) and tied for fifth in pinch-hits (five).

2007 =

Began season at Oakland's Triple-A affiliate in Sacramento...Had his contract selected on June 10 and made his MLB debut on June 12 at Houston, grounding out as a pinch hitter in his first at-bat...Recorded his first MLB hit, June 14 at Houston, a pinch-hit single off Brian Moehler...Hit his first career home run, June 19 vs. Cincinnati (Coffey)...Caught Shane Komine on July 17 vs. Texas, becoming the first Hawaiian-born battery in major league history.

2006

Named a Texas League All-Star...Also played for the United States in the All-Star Futures game July 9 at Pittsburgh and went 0-for-1.

2005

Hit .277 with 26 doubles, five triples, 12 homers, 65 RBI, 63 walks, five stolen bases and 85 runs scored in 114 games for Single-A Stockton.

2004

In his first professional season, hit .297 in 46 games with Single-A Vancouver.

PERSONAL :

Kurt Kiyoshi Suzuki...Graduated from H.P. Baldwin (Hawaii) High School in 2001...Attended Cal State Fullerton, where he won the Johnny Bench Award following the 2004 season as the nation's top collegiate catcher...Led Fullerton to the College World Series championship in 2004...His two-out RBI-single in the bottom of the seventh inning broke a 2-2 tie to lead the Titans to a 3-2 win over Texas in the championship game...He and his wife, Renee, have a daughter Malia, and two sons, Kai and Elijah...Hosted the inaugural Kurt Suzuki Baseball Clinic in Maui in 2012 to raise awareness for the All PONO Sports Organization, which promotes healthy lifestyles and exercise for children in Hawaii, as well as teaching baseball fundamentals...Started the Kurt Suzuki Family Foundation in 2011 to support the scientific research of chronic illnesses—specifically kidney disease research— and encourage and promote healthy lifestyle choices...Is an ambassador for the NephCure Foundation...Along with his wife, raised over \$61,000 for the Jon Wilhite Recovery Fund to help alleviate medical costs accrued by his friend and former Cal State Fullerton teammate who was injured in the tragic car accident that took the lives of Angels pitcher Nick Adenhart and three others in 2009...His cousin, Shane Victorino, played for 12 seasons in the major leagues.

	CAREER TRANSACTIONS	CAREER BESTS
	2004 Selected by OAK in the second round of the First-Year Player Draft.	SINGLE-GAME HITS
	2012 Acquired by Washington in exchange for C David Freitas, Aug. 3.	SINGLE-GAME RBI
	2013 Acquired by OAK in exchange for RHP Dakota Bacus, Aug. 22.	HITTING STREAK
	2014 Signed with MIN as a free agent, Jan. 3.	MULTI-HR GAMES (6)
	2017 Signed with ATL as a free agent, Jan. 30.	8/17/11 vs. BAL (2)
	2018 Signed with Washington as a free agent, Nov. 20.	7/2/17 at OAK (2)
		7/25/17 vs. ARI (2)
	SIGNED BY	9/22/17 vs. PHI (2)
SUZUKI	Randy Johnson (Athletics)	4/11/18 at WSH (2)
⊋I		CAREER GRAND SLAMS (2) 9/10/07 at SEA (Ramirez)
31	CATCHERS THROWING STATS	6/10/19 at CWS (Minaya)
2	YEAR GS (W-L) CCS SBA CS% PB CATCHER'S ER	CAREER PINCH HOMERS (4) 7/10/08 vs. SEA (Morrow)
	2019 70 (42-28) 3 48 6.2 6 4.55 (318 ER/628.1 IF	8/15/08 vs. CWS (Carrasco)
	CAREER 1326 (639-687) 148 932 15.9 62 4.11 (5393 ER/11809.1 IF	P) 6/18/16 vs. NYY (Chapman)
		5/4/2019 at PHI (Morgan)
	CAREER FIELDING	CAREER WALK-OFF HOMERS (3) 8/16/07 vs. CWS (Thornton)
	YEAR / POS. PCT. G PO A E TC DP P	8/15/08 vs. CWS (Carrasco)
	2019 / C .996 75 666 27 3 696 1	6 9/3/19 vs. NYM (Diaz)
	CAPEED / C 904 1307 9660 543 62 10265 54 6	2



MICHAEL A. **TAYLOR**

@mataylor03

@Taylor_Michael3

BORN / 2020 OPENING DAY AGE

MLB SERVICE

4.129 ACQUIRED

Selected in the sixth round of the 2009 First-Year Player Draft

3/26/91 Fort Lauderdale, FL / 29

BATS RIGHT

THROWS RIGHT

HEIGHT 6'4"

WEIGHT 215

TAVI ND	CAREER	DECUDI

YEAR	CLUB	AVG	G	AB	R	Н	TB	2B	3B	HR	RBI	SH	SF	HP	BB	SO	SB	CS	OBP	SLG	OPS	E
2009									DII	NOT P	LAY											
2010	GCL Nationals	.195	38	128	14	25	38	4	3	1	12	1	5	1	14	31	1	2	.270	.297	.567	22
	Hagerstown	.231	5	13	0	3	4	1	0	0	1	0	0	1	1	2	0	0	.333	.308	.641	1
2011	Hagerstown	.253	126	442	64	112	191	26	7	13	68	4	4	6	32	120	23	12	.310	.432	.742	6
2012	Potomac	.242	109	384	51	93	139	33	2	3	37	3	1	3	40	113	19	9	.318	.362	.680	8
2013	Potomac	.263	133	509	79	134	217	41	6	10	87	2	7	8	55	131	51	7	.340	.426	.766	5
2014	Harrisburg	.313	98	384	74	120	207	17	2	22	61	2	1	4	50	130	34	8	.396	.539	.935	1
	Syracuse	.227	12	44	7	10	18	3	1	1	3	1	0	0	7	14	3	1	.333	.409	.742	1
	Washington	.205	17	39	5	8	14	3	0	- 1	5	0	0	1	3	17	0	2	.279	.359	.638	0
2015	Washington	.229	138	472	49	108	169	15	2	14	63	1	2	1	35	158	16	3	.282	.358	.640	3
	Syracuse	.385	8	26	4	10	14	1	0	1	4	1	1	0	4	10	2	1	.452	.538	.990	0
2016	Washington	.231	76	221	28	51	83	11	0	7	16	0	1	1	14	77	14	3	.278	.376	.654	1
	Syracuse	.205	31	117	17	24	34	5	1	1	9	0	0	1	12	33	7	1	.285	.291	.576	0
2017	Washington	.271	118	399	55	108	194	23	3	19	53	- 1	2	1	29	137	17	7	.320	.486	.806	4
	Potomac*	.158	6	19	2	3	3	0	0	0	0	0	0	0	2	7	1	0	.238	.158	.396	2
	Harrisburg*	.154	6	26	3	4	9	2	0	1	4	0	0	0	2	8	3	0	.214	.346	.560	0
2018	Washington	.227	134	353	46	80	126	22	3	6	28	2	0	1	29	116	24	6	.287	.357	.644	1
2019	Harrisburg	.248	57	218	36	54	101	16	2	9	35	0	3	1	25	69	10	6	.324	.463	.787	2
	Washington	.250	53	88	10	22	32	7	0	1	3	2	0	0	7	34	6	0	.305	.364	.669	1
MINOR	RS TOTALS	.256	629	2310	351	592	975	149	24	62	321	14	22	25	244	668	154	47	.331	.422	.753	48
MLB T	OTALS	.240	536	1572	193	377	618	81	8	48	168	6	5	5	117	539	77	21	.294	.393	.687	10
* - Re	hab Assignment																					

2014 POSTSFASON

2016 POSTSEASON

RD.	CLUB, OPP.	AVG	G	AB	R	Н	TB	2B	3B	HR	RBI	SH	SF	HP	BB	SO	SB	CS	OBP	SLG	OPS	E
NLDS	WSH vs. SFG							NOT	ON NL	DS ROS	TER											

20.0																						
RD.	CLUB, OPP.	AVG	G	AB	R	Н	TB	2B	3B	HR	RBI	SH	SF	HP	BB	SO	SB	CS	OBP	SLG	OPS	E
NLDS	WSH vs. LAD	.000	3	2	0	0	0	0	0	0	0	0	0	0	0	2	0	0	.000	.000	.000	0
TOTAL	S	.000	3	2	0	0	0	0	0	0	0	0	0	0	0	2	0	0	.000	.000	.000	0

2017 POSTSEASON

RD.	CLUB, OPP.	AVG	G	AB	R	Н	TB	2B	3B	HR	RBI	SH	SF	HP	BB	SO	SB	CS	OBP	SLG	OPS	Е
NLDS	WSH vs. CHI	.333	5	15	3	5	11	0	0	2	8	0	0	0	3	4	0	0	.444	.733	1.178	0
TOTALS	S	.333	5	15	3	5	11	0	0	2	8	0	0	0	3	4	0	0	.444	.733	1.178	_0

2019 POSTSEASON

RD.	CLUB, OPP	AVG	G	AB	R	. н	TB	2B	3B	HR	RBI	SH	SF	HP	BB	SO	SB	CS	OBP	SLG	OPS	E
NLWC	WSH vs. MIL	.000	1	0	1	0	0	0	0	0	0	0	0	1	0	0	0	0	1.000	.000	1.000	0
NLDS	WSH vs. LAD	.333	4	12	1	4	4	0	0	0	0	0	0	0	1	3	0	0	.385	.333	.718	0
NLCS	WSH vs. STL	.250	2	8	1	2	5	0	0	1	1	0	0	0	0	4	0	0	.250	.625	.875	0
WS	WSH vs. HOU	1.000	1	1	1	1	4	0	0	1	1	0	0	0	0	0	0	0	1.000	4.000	5.000	0
TOTAL	S	.333	8	21	4	7	13	0	0	2	2	0	0	1	1	7	0	0	.391	.619	1.010	0

Former shortstop turned center fielder is one of the top defensive center fielders in Major League Baseball...Was recognized in 2017 by being named a finalist for the 2017 Rawlings Gold Glove Award...Has a strong throwing arm and his ability to track down balls hit over head is exemplary.

Opened the season with a sprained left knee/hip suffered in Spring Training...Returned to the Nationals before being optioned to Double-A Harrisburg at the end of June...Was recalled to D.C. on Sept. 1...Recorded a .463 slugging percentage (16 2B, 2 3B, 9 HR) in 57 games with Harrisburg...Went 8-for-17 (.471) with five doubles, homer, five RBI before September recall...Went 6-for-12 (.500) with a double, homer, two stolen bases and four runs scored in 10 September big league games...Homered in Game 2 of the NLCS and Game 2 of the World Series.

Played in 134 games, his most since 2015...Ranked tied for seventh in the National League with 24 stolen bases...Was strong in June, hitting .349 (22-for-63) with five doubles, one homer, 10 RBI, four walks and nine runs scored...His .349 average ranked tied for fifth in the NL in June...Recorded a career-best 13-game hitting streak from June 2-22...Was tied for the longest streak by a National in 2018...Laced his second career walk-off hit on May 22 vs. San Diego.

2017

Stepped in for an injured Adam Eaton and went on to set career marks in several offensive categories...From April 29 (the day he took over for an injured Eaton) through the end of the season, hit. 280 with 23 doubles, three triples, 19 homers, 52 RBI, 28 walks, 17 stolen bases and 54 runs scored in 105 games...Recorded career marks in doubles, triples, homers, stolen bases and runs scored...Posted a career-high 30 multi-hit games along the way...Was tied for second among National League center fielders with eight outfield assists in just 111 games...Eight assists were a career high...Recorded the first inside-the-park grand slam in Nationals history on Sept. 8 vs. PHI (Thompson)... Homered in Game 4 of the NLDS, a grand slam off Wade Davis and in Game 5, a three

AWARDS AND HONORS

2019..... World Series Champion (WSH)
2017..... Rawlings Gold Glove Finalist (NL Outfield)

2015..... Nationals No. 2 prospect, per *Baseball America*2014..... Nationals No. 6 prospect, per *Baseball America*2014..... Sirius-XM All-Star Futures Game at MIN

2014...... Sirius-XM All-Star Futures Game at Mir 2014...... MiLB.com Organization All-Star

2014..... Baseball America Minor League All-Star 2014..... Eastern League Rookie of the Year

2014..... Eastern League All-Star (mid-season)
2014..... Eastern League All-Star (post-season)
2014..... Puerte Ricar Winter League All Star

2014..... Puerto Rican Winter League All-Star 2013..... MiLB.com Organization All-Star

2013...... Carolina League All-Star (post-season)
2013...... Carolina League Player of the Week (Sept. 3)
2013...... Carolina League Player of the Week (July 22)

2013..... Carolina League Player of the Week (May 27) 2012..... Carolina League Player of the Week (July 23)

run shot off Kyle Hendricks...His grand slam in Game 4 was the first Postseason grand slam in franchise history.

2016

Made Washington's Opening Day roster for the second straight season...Enjoyed three separate stints with the Nationals in 2016...Clubbed a teamhigh three leadoff home runs for the Nationals (4/15 at PHI off J. Hellickson, 4/29 at STL off M. Leake, 6/19 at SDP off D. Pomeranz)...Recorded his first career multi-home run game, June 19 at SDP (4-for-4, 2B, 2 HR, 2 RBI, 2 R, SB)...Hit safely in 18 straight starts from May 3 to June 20 (.329, 8 2B, 3 HR, 7 RBI, 3 BB, 6 SB, 13 R).

2015 =

Entered 2015 rated as one of Washington's top prospects...Was thrust into everyday duty due to a rash of injuries to Washington's outfield...Ranked among NL rookies in stolen bases (T1st, 16), outfield assists (T1st, 6), RBI (4th, 63), home runs (T7th, 14), walks (7th, 35) and hits (8th, 108)... Clubbed two of Washingtons eight leadoff home runs (4/10 at PHI off J. Williams and 7/4 vs. SFG off M. Bumgarner)...Clubbed 10th-inning, pinch-hit, walk-off three-run HR, Sept. 4 vs. Atlanta...Was the first pinch-hit, walk-off home run in Nationals history (2005-present)...Ten of his 14 home runs either tied the game or gave the Nationals the lead...Led the Nationals and ranked 15th in the National League with a .317 average w/RISP..Hit go-ahead grand slam in ninth inning of May 13 comeback 9-6 win at Arizona after entering in the seventh inning in place of Bryce Harper (ejected).

2014

Began the season with Double-A Harrisburg before being promoted to Triple-A Syracuse on Aug. 2 and eventually was summoned to D.C. on Aug. 12 for his big league debut...Posted his first hit (2nd-inn. single off R.Montero) and home run (6th inn. 2-run off C. Torres) in his MLB debut, Aug. 12 at NYM...Played in 110 games in Washington's chain, ranked among system leaders in batting (4th, .304), home runs (2nd, 23) and stolen bases (3rd, 37).

2013 =

Ranked second in the Nationals system with 41 doubles, 58 extra-base hits, 87 RBI and 51 stolen bases...Swiped a career-high 51 bags in 58 attempts (88% success rate)...Also recorded career highs in most offensive categories except home runs, but did hit 10 long balls.

201

Paced the Nationals' system with 33 doubles in his first season with Potomac...Walked 40 times after tallying 47 base on balls in first two pro campaigns.

2011

Played primarily in the outfield (92 games in center field, 21 in right field) for the first time and thrived, hitting 13 home runs for Hagerstown.

2010

Made his pro debut as an infielder...Following season, he participated in Instructional League and began his successful conversion to the outfield.

CADEED RESTS

PERSONAL

Michael Anthony Taylor...Is a 2009 graduate of Westminster (FL) Academy.

	CAREER TRANSACT	IUNO							
	2009 Selected	l by Washingt	on in six	th round	of First-	Year Pla	ever Draft		
		,							
	SIGNED BY								
	Tony Arango (Nation	nals)							
	, , , , , , , , , , , , , , , , , , , ,	,							
~									
15	CAREER FIELDING								
■ ≥	YEAR / POS.	PCT.	G	P0	Α	Ε	TC	DP	
TAYLOR	2019 / CF	.969	25	29	2	1	32	1	
-	2019 / RF	1.000	7	3	0	0	3	0	
	CAREER / CF	.989	419	883	24	10	917	5	
	CAREER / LF	1.000	39	73	3	0	76	0	
	CAREER / RF	1.000	22	25	0	0	25	0	
	CAREER / 1B	_	1	0	0	0	0	0	

CARLLE DESIG
SINGLE-GAME HITS
SINGLE-GAME RBI
HITTING STREAK
MULTI-HR GAMES (2)
6/24/17 vs. CIN (2)
CAREER GRAND SLAMS (2) 5/13/15 at ARI (Reed)
9/8/17 vs. PHI (Thompson)
CAREER PINCH HOMERS (1) 9/4/15 vs. ATL (Cunniff)
CAREER WALK-OFF HOMERS (1) 9/4/15 vs. ATL (Cunniff)



THAN	IES CAREER REC	npn																				
YEAR	CLUB	AVG	G	AB	R	Н	TB	2B	3B	HR	RBI	SH	SF	НР	ВВ	SO	SB	CS	OBP	SLG	OPS	E
2009	Dunedin	.313	52	195	33	61	95	15	5	3	38	0	1	3	21	40	1	1	.386	.487	.873	1
	GCL Blue Jays	.286	7	21	4	6	9	3	0	0	1	0	1	0	3	5	0	0	.360	.429	.789	0
2010	New Hampshire	.288	130	496	95	143	261	25	6	27	104	2	7	18	50	121	8	5	.370	.526	.896	6
2011	Las Vegas	.352	53	210	38	74	128	25	4	7	45	0	3	5	23	41	5	2	.423	.610	1.033	3
	Toronto	.262	95	362	58	95	165	24	5	12	37	1	3	5	23	88	2	1	.313	.456	.769	2
2012	Toronto	.243	46	148	17	36	54	7	1	3	11	0	2	1	9	40	0	1	.288	.365	.653	1
	Las Vegas	.330	54	197	31	65	104	15	3	6	32	0	5	3	26	42	1	1	.407	.528	.935	0
	Seattle	.220	40	123	10	27	54	5	2	6	14	1	0	0	6	47	1	0	.256	.439	.695	2
2013	Tacoma	.295	57	217	32	64	104	15	2	7	33	0	1	2	29	62	3	1	.382	.479	.861	1
	GCL Orioles	.375	5	16	4	6	7	1	0	0	3	0	0	2	4	1	2	0	.545	.438	.983	0
	Norfolk	.252	36	135	17	34	48	5	0	3	13	0	1	2	11	33	3	1	.315	.356	.671	0
2014	NC Dinos (KBO)	.343	125	443	95	152	305	30	6	37	121	0	6	. 7	58	99	11	2	.422	.688	1.111	_
2015	NC Dinos (KBO)	.381	142	472	130	180	373	42	5	47	140	0	7	13	103	91	40	8	.497	.790	1.288	_
2016	NC Dinos (KBO)	.321	123	436	118	140	296	30	3	40	121	0	7	12	74	103	13	4	.427	.679	1.106	_
2017	Milwaukee	.247	138	469	83	116	243	26	4	31	63	0	0	1	75	163	4	2	.359	.518	.877	11
2018	Milwaukee	.219	96	247	41	54	118	10	3	16	37	0	0	2	29	97	7	0	.306	.478	.784	11
0010	Colorado Springs	.429	4	14	3	6	9	0	0	l OF	3	0	0	0	1	0	0	0	.467	.643	1.110	0
2019	Milwaukee	.247	149	396	67	98	200	23	2	25	61	0	2	10	51	140	3	2	.346	.505	.851	
	RS TOTALS	.306	398	1501	257	459	765	104	20	54	272	2	19	35	168	345	23	11	.384	.510	.894	11
	AN LG. TOTALS Otals	.349	390 564	1351 1745	343 276	472 426	974 834	102 95	14 17	124 93	382 223	0	20	32 25	235 193	293 575	64 17	14 6	.451 .327	.721 .478	1.172 .805	-5
	UIALS	.244	304	1745	2/0	420	634	90	17	93	223	2	,	20	193	3/3	17	0	.321	.4/6	.605	Э

2010 DOCTCEACON

ZUIBFUSISLASUN																					
RD. CLUB, OPP	AVG	G	AB	R	Н	TB	2B	3B	HR	RBI	SH	SF	HP	BB	SO	SB	CS	OBP	SLG	OPS	E
NLWC MIL vs. WSH	.500	1	4	1	2	6	1	0	1	1	0	0	0	0	1	0	0	.500	1.500	2.000	0
ZIATOT	500	1	Δ	1	2	6	1	0	1	1	0	0	0	0	1	0	0	500	1 500	2 000	0

AWARDS AND HONORS

Korean Baseball Organization Most Valuable Player

. Toronto's No. 12 prospect, per Baseball America

2017..... Milwaukee's "Good Guy" Award

2010..... MiLB.com Organization All-Star TOPPS Double-A All-Star

. Arizona Fall League Rising Star

2010..... Eastern League All-Star (post-season)

.. Eastern League All-Star (mid-season) 2010..... Florida State League All-Star (mid-season) 2010...... Toronto's No. 18 prospect, per Baseball America

Power-hitting left-handed first baseman signed a one-year contract with a mutual option with the Nationals in January 2020...Since the start of the 2017 season - when he returned from a three-year stint in the Korean Baseball Organization — Thames ranks eighth among all left-handed hitters with a .504 slugging percentage and 11th among lefties with an .848 OPS...He's hit .241 with a .383 on-base percentage, 59 doubles, nine triples, 72 homers, 161 RBI, 155 walks, 14 stolen bases and 191 runs scored in 383 games over this stretch...Made his MLB debut in 2011 after just 225 Minor League games.

Hit .247 with 23 doubles, two triples, 25 home runs, 61 RBI, 51 walks and 67 runs scored in 149 games for the Milwaukee Brewers...Recorded a .505 slugging percent-

age and an .851 OPS...Posted a .529 slugging percentage and 23 home runs in 397 plate appearances against right-handed pitching...Clubbed two pinch-hit home runs, April 5 vs. Chicago (NL) and April 21 vs. Los Angeles (NL)...Clubbed his third career walk-off homer, Aug. 9 vs. Texas...Hit a solo

homer off Max Scherzer in the NL Wild Card Game...Became the second Brewer ever to homer in his first career Postseason plate appearance, joining Brandon Woodruff, who hit a solo shot off Clayton Kershaw in Game 1 of the 2018 NLCS vs. Los Angeles.

Endured an injury-shortened 2018 campaign...Was on the 10-day disabled list from April 25 to June 10 with a torn UCL in his left thumb (missed 41 games)...Suffered the injury on April 24 at Kansas City while diving for a ground ball...Led the team in home runs (7) at the time of the injury...Was also on the 10-day disabled list from July 14 to July 23 with right hamstring tightness...Hit his first career leadoff homer on June 17 vs. Philadelphia (Nola).

In his return to the United States, clubbed 31 home runs and a .518 slugging percentage in 138 games for the Brewers...His 31 home runs tied Travis Shaw for the team lead and tied for 10th in the National League...Led the team in slugging percentage (.518), OPS (.877) and walks (75).

Played three seasons with the NC Dinos in the Korean Baseball Organization...He hit .349 with 102 doubles, 14 triples, 124 homers, 382 RBI, 235 walks and 343 runs scored in 390 games across those three seasons...In 2016, he led the league with 40 home runs while hitting .317 with 118 RBI in 121 games...This followed the 2015 season in which he was named the league's Most Valuable Player after recording the first 40-home run, 40-stolen base season in league history. He also led the league in runs scored (130) and doubles (42).

Spent the entire season in the Minor Leagues...Hit .283 with 21 doubles, two triples, 10 homers, 49 RBI, 44 walks, eigth stolen bases and 53 runs scored in 98 games between Triple-A Tacoma, the GCL Orioles and Triple-A Norfolk.

Made his first career Opening Day roster...Hit .232 with 12 doubles, three triples, nine homers, 25 RBI and 15 walks and 10 runs scored in 86 games between Toronto and Seattle.

2011 =

Made his Major League debut on May 18 vs. Tampa Bay...Started as the designated hitter...His first career hit was an RBI-single off Jeremy Hellickson... Hit his first Major League homer on June 29 vs. Pittsburgh with a solo shot off Paul Maholm.

In his first full professional season, hit .288 with 25 doubles, six triples, 27 homers, 104 RBI, 51 walks, eight stolen bases and 95 runs scored in 130 games with Double-A New Hampshire.

Hit .310 with 18 doubles, five triples, three homers, 29 RBI, 24 walks and 37 runs scored in 59 games between Single-A Dunedin and the rookie-level GCL Blue Jays.

PERSONAL =

Eric Allyn Thames...Name pronounced as it is spelled...Is not related to former big leaguer Marcus Thames (TIMZ)...Graduated from Bellarmine (CA) College Preparatory High School...Attended Cabrillo (CA) College and West Valley (CA) College before spending his junior and senior seasons (2007-08) at Pepperdine University.

	CAREER TRANSACT	ONS							CAREER BESTS
	2007 Selected	by NYY in 39	th roun	d of the f	irst-Year	Player	Draft (d	id not sign).	SINGLE-GAME HITS4, 9/31/11 at BAL
	2008 Selected	by TOR in se	venth ro	ound of th	ne First-Y	ear Pla	yer Draft	t.	SINGLE-GAME RBI
	2012 Acquired	by SEA in ex	change	for RHP	Steve Del	ebar, Ji	ıly 30.		HITTING STREAK
	2013 Acquired	l by BAL in ex	change	for INF To	Kelly, Ju	ne 30.			MULTI-HR GAMES (5)
	2013 Claimed	off waivers b	y HOU,	Sept. 5.					4/24/17 vs. CIN (2)
	2013 Signed v	vith the NC D	inos of t	the Korea	n Baseba	all Orga	nization	, Dec. 11.	7/4/17 vs. BAL (2)
	2016 Signed v	vith MIL as a	free age	ent, Nov.	29.				6/17/18 vs. PHI (2)
	2020 Signed v	Signed with Washington as a free agent, Jan. 8.							9/22/19 vs. PIT (2)
ř	4								CAREER GRAND SLAMSNone
SIA VIII	SIGNED BY								CAREER PINCH HOMERS (3) 7/8/18 vs. ATL (Phillips)
	Tim Rooney (Blue Ja	ys)							4/5/19 vs. CHI (Kintzler)
									4/21/19 vs. LAD (Jansen)
	CAREER FIELDING								CAREER WALK-OFF HOMERS (3) 6/16/17 vs. SDP (Buchter)
	YEAR / POS.	РСТ.	G	P0	Α	Ε	TC	DP	8/3/18 vs. COL (Davis)
	2019 / 1B	.996	105	639	45	3	687	63	8/9/19 vs. TEX (Clase)
	2019 / RF	1.000	12	10	1	0	11	0	
	CAREER / 1B	.993	242	1638	131	12	1781	157	
	CAREER / LF	.986	131	202	2	3	12	1	
	CAREER / RF	1.000	12	10	1	0	11	0	



TREA TURNER

Otvturner

🄰 @treavturner

BORN / 2020 OPENING DAY AGE 6/30/93 Boynton Beach, FL / 26

MLB SERVICE

3.135

ACQUIRED

Acquired as a player to be named later with RHP Joe Ross from San Diego in exchange for OF Steven Souza Jr. and LHP Travis Ott, both of whom went to Tampa Bay. San Diego acquired OF Wil Myers, C Ryan Hanigan, LHP Jose Castillo and RHP Gerado Reyes from Tampa Bay. Tampa Bay acquired C Rene Rivera, 1B Jake Bauers, and RHP Burch Smith from San Diego, June 14, 2015 SS

BATS RIGHT

THROWS RIGHT

HEIGHT 6'2"

WEIGHT 185

			ORD

101111	ILK OAKEEK KE	OILD																				
YEAR	CLUB	AVG	G	AB	R	Н	TB	2B	3B	HR	RBI	SH	SF	HP	BB	SO	SB	CS	OBP	SLG	OPS	Е
2014	Eugene	.228	23	92	14	21	26	2	0	1	2	0	0	2	11	19	9	1	.324	.283	.607	1
	Fort Wayne	.369	46	187	31	69	99	14	2	4	22	1	1	3	24	48	14	3	.447	.529	.976	3
2015	San Antonio	.322	58	227	31	73	107	13	3	5	35	2	1	0	24	48	11	4	.385	.471	.856	6
	Harrisburg	.359	10	39	6	14	20	4	1	0	4	0	1	0	1	8	4	0	.366	.513	.879	4
	Syracuse	.314	48	188	31	59	81	7	3	3	15	1	3	0	13	41	14	2	.353	.431	.784	11
	Washington	.225	27	40	5	9	13	1	0	1	1	0	0	0	4	12	2	2	.295	.325	.620	2
2016	Syracuse	.302	83	331	61	100	156	22	8	6	33	1	2	0	37	72	25	2	.370	.471	.841	9
	Washington	.342	73	307	53	105	174	14	8	13	40	0	2	- 1	14	59	33	6	.370	.567	.937	3
2017	Washington	.284	98	412	75	117	186	24	6	11	45	0	1	4	30	80	46	8	.338	.451	.789	8
	Syracuse*	.000	3	9	0	0	0	0	0	0	0	0	0	0	1	4	0	0	.100	.000	.100	0
	Potomac*	.167	4	12	1	2	3	1	0	0	1	0	1	0	0	3	0	1	.154	.250	.404	0
2018	Washington	.271	162	664	103	180	276	27	6	19	73	2	0	5	69	132	43	9	.344	.416	.760	12
2019	Washington	.298	122	521	96	155	259	37	5	19	57	0	2	3	43	113	35	5	.353	.497	.850	13
	Potomac*	.125	2	8	1	1	1	0	0	0	0	0	0	0	1	4	0	0	.222	.125	.347	1
MINO	RS TOTALS	.309	280	1099	179	340	494	63	17	19	112	5	9	5	115	247	79	13	.375	.449	.824	35
MLB T	OTALS	.291	482	1944	332	566	908	103	25	63	216	2	5	13	160	396	159	30	.348	.467	.815	38
- D																						

* - Rehab Assignment

2016 POSTSEASON																					
RD. CLUB, OPP.	AVG	G	AB	R	Н	TB	2B	3B	HR	RBI	SH	SF	HP	BB	SO	SB	CS	OBP	SLG	OPS	E
NLDS WSH vs. LAD	.318	5	22	5	7	7	0	0	0	1	0	1	0	1	11	2	0	.333	.318	.652	0
Z IATOT	318	5	22	5	7	7	0	0	0	1	0	- 1	n	1	11	2	0	333	318	652	

ZUIT PUSISEASUN																					
RD. CLUB, OPP.	AVG	G	AB	R	Н	TB	2B	3B	HR	RBI	SH	SF	HP	BB	SO	SB	CS	OBP	SLG	OPS	E
NLDS WSH vs. CHI	.143	5	21	1	3	4	1	0	0	0	0	0	0	2	7	2	0	.217	.190	.408	1
TOTALC	1/12		21	1	2	1	- 1	Λ	Λ	Λ	0	Λ	Λ	2	7	2	Λ	217	100	400	1

2019 POSTSEASON

RD.	CLUB, OPP	AVG	G	AB	R	Н	TB	2B	3B	HR	RBI	SH	SF	HP	BB	SO	SB	CS	OBP	SLG	OPS	E
NLWC	WSH vs. MIL	.250	1	4	1	1	4	0	0	1	1	0	0	0	0	1	0	0	.250	1.000	1.250	0
NLDS	WSH vs. LAD	.286	5	21	3	6	9	3	0	0	0	0	0	0	2	3	0	0	.348	.429	.776	0
NLCS	WSH vs. STL	.294	4	17	2	5	5	0	0	0	2	0	0	0	1	4	0	0	.333	.294	.627	0
WS	WSH vs. HOU	.161	7	31	4	5	6	1	0	0	0	0	0	0	3	7	1	0	.235	.194	.429	1
TOTAL	S	.233	17	73	10	17	24	4	0	1	3	0	0	0	6	15	1	0	.291	.329	.620	1

CAREER

Elite athlete with electric, game-changing speed who ascended through the Minor Leagues to become one of the top young players in Major League Baseball...Was a finalist for the 2016 National League Rookie of the Year after playing just 73 games at the big league level...Is Washington's all-time leader in stolen bases and the single-season leader (46 in 2017)...Recorded 500 career hits faster than any player in Nationals history (434 G)...Ranks 11th in Major League history in career stolen base percentage (84.1%)...Can also hit for power, having hit nine career lead off home runs, tied with Alfonso Soriano (9) for the most in Nationals history...Is one of just 26 players in Major League history to record more than one cycle in their career...Already has three walk-off home runs in his career, third-most in Nationals history...Was acquired on June 14, 2015, completing the Dec. 14, 2014 three-team trade in which Washington acquired right-handed pitcher Joe Ross and a Player to be Named (Turner) from the Padres.

AWARDS AND HONORS

	UI 9	Mount 26	lies cila	шрюп	(M2H)			
2	016	National	League	Rookie	of the	Year	Finalist	(BBWAA)

2016..... MiLB.com Organization All-Star

2016..... National League Rookie of the Month (Sept./Oct.)

2016..... National League Rookie of the Month (Aug.)

Washington's No. 2 prospect per Baseball America

2016. . MLB's No. 9 prospect, per Baseball America

2015..... MiLB.com Organization All-Star

SiriusXM All-Star Futures Game at CIN 2015

..... Texas League All-Star (mid-season)

2015..... San Diego's No. 2 prospect, per Baseball America

2015 . MLB's No. 9 prospect, per Baseball America 2014..... MiLB.com Organization All-Star

2014..... San Diego's MiLB Defensive Player of the Year

Suffered a broken right index finger on April 3, causing him to miss 39 games...Still ranked in the National League in stolen bases (2nd, 35), doubles (T8th, 37) and batting average (10th, .298)...Returned to the lineup on May 17, and from that date, through the end of the 2019 season, he led the National League in hits (150) and doubles (T1st, 36)...Also ranked in runs scored (3rd, 92) and extra-base hits (T8th, 58) during this stretch...Before suffering the finger injury, he clubbed his second career walk-off home run on March 31 vs. New York (Wilson)...Clubbed his second walk-off home run of the season on June 5 vs. Chicago White Sox (Colome)...On July 23 vs. Colorado, he recorded his second career cycle, becoming the 26th player in Major League history to record more than one cycle...Capped the regular season with a season-high 12-game hitting streak dating to Sept. 17...He went 19-for-54 (.352) with six doubles, five homers, 10 RBI, two walks, three stolen bases, and 13 runs scored during this streak...Clubbed go-ahead grand slam in Wild Card clinching win, Sept. 24 vs. Philadelphia...Homered in the Wild Card game against Milwaukee (Woodruff), his first career Postseason home run...Reached base safely in 15 of Washington's 17 Postseason games.

2018

Set career marks in nearly every category thanks to becoming the second player in Nationals history (2005-pres.) to play in all 162 games...He hit .271 with 27 doubles, six triples, 19 home runs, 73 RBI, 69 walks, 43 stolen bases and 103 runs scored were tied for fifth in Nationals history...Turner ranked among NL hitters in runs scored (T6th, 103) and hits (7th, 180)...His 103 runs scored were tied for fifth in Nationals history...Turner ranked third among National League shortstops in WAR (4.8), according to FanGraphs.com...He joined Ryan Zimmerman - who started all 162 in 2007 as the only players to play all 162 in Nationals history...Turner started 158 games, tied with lan Desmond (2013) and Alfonso Soriano (2006) for the second-most starts in a season behind Zimmerman's 162 in 2007... urner's 158 starts were tied for fifth in MLB and he was one of seven players in MLB to play in all 162 games...He put together a career-best 24-game on-base streak (8/29-9/24) and his career-best 13-game hitting streak from May 19-June 1 was tied for the longest on the club...On July 5 against Miami, Turner led the largest comeback in Nationals history...Trailing 9-0 in the fourth inning, Turner hit a solo home run and in the bottom of the sixth, he hit his first career grand slam, putting the Nationals ahead, 10-9... He went 3-for-5 with two home runs, eight RBI and three runs...His eight RBI in a single game are tied for most by a leadoff hitter in MLB history...On Sept. 23 againt New York (NL) he stole two bases, passing lan Desmond for the most stolen bases in Nationals history.

2017

Put up strong numbers despite two stints on the disabled list (right hamstring strain: 4/10 to 4/21; right wrist fracture: 6/30 to 8/29)...Hit .297 with 11 doubles, two triples, four homers, 13 RBI, 12 walks, 11 stolen bases and 22 runs scored in 30 games following his return from his right wrist fracture...Broke Washington's single-season stolen base record with 46...Ranked third in MLB with 46 stolen bases... Broke Washington's single-season record with his 42nd SB on Sept. 19 at ATL...Stole a career-high and Nationals record four stolen bases on two occasions (6/18 at NYM; 6/27 vs. CHI)...Recorded his first career cycle and the third in Nationals history, April 25 at COL...Recorded a career-high seven RBI as well...According to the Elias Sports Bureau, Turner became the eighth player in Major League history to drive in seven or more RBI in a game while hitting for the cycle... Only one player did that at a younger age than Turner (23 years, 299 days): Joe DiMaggio, who hit for the cycle and knocked in seven runs against the Washington Senators on July 9, 1937 at 22 years, 226 days old...Clubbed four leadoff home runs despite hitting leadoff in 90 of the 98 games played...Four leadoff blasts ranked tied for third in the National League (T8th in MLB)...AII six triples, 11 home runs and 17 of his doubles came off right-handed pitching...Was held hitless for the first three games of the NLDS, but came on strong in the final two games, going 3-for-9 (.333) with a double, two walks, one stolen base and one run scored.



In his first full season in Washington's system, Turner recorded one of the top rookie seasons in MLB history despite just 73 games played...Hit .342 with 14 doubles, eight triples, 13 homers, 40 RBI, 33 stolen bases and 53 runs scored for the Nationals...He played 71 of his 73 games from July 15 through the end of the season... His .342 batting average was the highest by any rookie with at least 290 at-bats since Ichiro Suzuki hit .350 for Seattle in his first MLB season (2001)...Turner collected 105 hits and stole 33 bases in just 73 games, becoming the first rookie in franchise history (Nationals/ Expos) to post more than 100 hits in fewer than 100 games...According to Baseball Reference, he was the only rookie in MLB history (since 1900) to record at least 13 homers, 33 stolen bases and an average of .340 or better in no more than 73 games...His 1.44 hits per game was the fifth-highest mark by a rookie with at least 70 games since 1900... After the All-Star break, Turner led MLB in triples (8), and ranked in the National League in stolen bases (2nd, 33), hits (2nd, 102), total bases (3rd, 170), runs scored (T5th, 53), and average (5th, .340)...According to Elias, only three rookies in MLB history have hit as high as .340 with as many as 13 home runs after the break: Hal Trosky (CLE, 1934: .349, 19 HR), Ted Williams (BOS, 1939: .345, 19 HR) and Willie McCovey (SFG, 1959: .354, 13 HR)...Was the first rookie in WSH/MON history w/20+ stolen bases since Mike Lansing (1993)... His 33 stolen bases were the most by a rookie in Nationals history (2005-present) and the fourth-most by any rookie in franchise history (Nationals/ Expos), behind only: Tim Raines (71, 1981), Larry Lintz (50, 1974) and Delino DeShields (42,1990)...His 33 stolen bases were the third-most in club history, regardless of service time, behind only Alfonso Soriano (41, 2006) and Nyjer Morgan (34, 2010)...On July 20 vs. LAD, became third Nationals player to steal home...Clubbed his first walk-off home run in his first multi-home run game, Sept. 9 vs. PHI (Herrmann)...Matched a franchise record (WSH/MON) with hits in eight straight plate appearances, Aug. 23-24...Clubbed two lead-off home runs (8/28 vs. COL off C. Bettis and 9/17 at ATL off J. Collmenter)...Earned back-to-back NL Rookie of the Month awards in Aug. (.357, 62B, 33B, 5 HR, 15 RBI, 11 SB, 27 R) and Sept./Oct. (.339, 5 2B, 2 3B, 8 HR, 18 RBI, 15 SB)... Recorded seven hits in the 2016 NLDS, tied for the most in MLB during the DS...Tied teammates Daniel Murphy and Jayson Werth as well as TOR 3B Josh Donaldson

Began the season with Double-A San Antonio in San Diego's system before joining Washington's Double-A Harrisburg on June 16...Was promoted to Triple-A Syracuse 10 days later...Had his contract selected from Triple-A Syracuse, Aug. 21...Made his debut that night vs. Milwaukee, entering the game as a defensive replacement at shortstop...Collected his first MLB hit, an infield single, Sept. 4 vs. Atlanta...Clubbed his first MLB home run, a solo shot, Sept. 9 at ATL (Wisler)...Hit .322 with 24 doubles, seven triples, eight homers, 54 RBI, 29 stolen bases, 28 walks and 68 runs scored in 116 MiLB games between San Antonio, Harrisburg and Syracuse...His .322 average ranked third and his .471 slugging percentage ranked tied for sixth in the Texas League at the time of the trade...Was named the No. 9 prospect in all of baseball according to Baseball America's mid-season top-50 list and was the No. 4 prospect in the International League following the season.

Reported to short-season Single-A Eugene following the 2014 First-Year Player Draft...Was eventually promoted to Single-A Fort Wayne...Combined to play in 50 total games, all at shortstop, posting a .984 fielding percentage...Was named San Diego's Minor League Defensive Player of the Year... Hit .323 with 16 doubles, five homers, 24 RBI, 35 walks, 23 stolen bases and 45 runs scored in 69 games between the two stops...Was named by Baseball America as the No. 2 prospect in the Midwest League following the season.

Trea Vance Turner...Graduated from Park Vista (FL) High School and attended North Carolina State University...Following his junior season, he was named first-team All-ACC, second-team All-American by Perfect Game and a third team All-American by Baseball America...He led NCAA Division I with 55 stolen bases as a freshman in 2012 and was a key cog in North Carolina State's journey to the 2013 College World Series...Is married to wife, Kristen.

2014 Selected by SDP in first round (No. 13 overall) of First-Year Player Draft.
2015 Acquired by Washington with RHP Joe Ross from SDP in exchange for OF
Souza Jr. and LHP Travis Ott, both of whom went to TBR. SDP acquired
Myers, C Ryan Hanigan, LHP Jose Castillo and RHP Gerado Reyes from TE
acquired C Rone Rivers 1R Jake Rayers and RHP Rurch Smith from SD

SDP in exchange for OF Steven t to TBR, SDP acquired OF Wil IP Gerado Reyes from TBR. TBR P Burch Smith from SDP, June 14

SIGNED BY Tyler Stubblefield (Padres)

CAREER TRANSACTIONS

CAREER FIELDING								
YEAR / POS.	РСТ.	G	P0	Α	Ε	TC	DP	
2019 / SS	.971	122	130	298	13	441	57	
CAREER / SS	.977	384	474	940	34	1448	188	
CAREER / CF	.980	45	99	1	2	102	0	
CAREER / 2B	.988	42	71	93	2	166	24	

CAREER BESTS SINGLE-GAME HITS

SINGLE-GAME RBI 8, 7/5/18 vs. MIA 13 games, 5/19/18 - 6/1/18 HITTING STREAK MULTI-HR GAMES (5) 9/9/16 vs. PHI (2) 9/17/16 at ATL (2) 7/5/18 vs. MIA (2) 3/31/19 vs NYM (2) 9/20/19 at MIA (2) CAREER GRAND SLAMS (2) 7/5/18 vs. MIA (Conley) 9/24/19 vs. PHI (Hughes) CAREER PINCH HOMERS CAREER WALK-OFF HOMERS (3) ... 9/9/16 vs. PHI (Hermann) 3/31/19 vs. NYM (Wilson)

. 5. 2x. last 4/25/18 at SFG

6/5/19 vs. CWS (Colome)



ĸ.	Ħ	ŀ	,

BATS RIGHT

THROWS RIGHT

HEIGHT 6'2"

WEIGHT 210

AWARDS AND HONORS

Washington's No. 10 prospect, per Baseball America

Washington's No. 9 prospect, per Baseball America 2015 Washington's Minor League Pitcher of the Year

2018..... Washington's No. 26 prospect, per Baseball America

... Eastern League Pitcher of the Week (Sept. 7)

..... Eastern League All-Star (mid-season) 2015..... Washington's No. 11 prospect, per Baseball America

2014..... Carolina League Pitcher of the Week (July 21)

2019..... World Series Champion (WSH)

2015.

VII	IH.	CAH	(tt	КН	₹ŀI	:111	ĸΙ
	•••						•••

YEAR	CLUB	W	L	ERA	G	GS	CG	SHO	SV	IP	Н	R	ER	HR	HB	BB	SO	SO/9	WP	BK	BAA
2013	GCL Nationals	0	0	0.00	2	2	0	0	0	5.0	4	0	0	0	0	0	4	7.2	0	0	.235
	Auburn	2	0	1.47	7	7	0	0	0	30.2	21	6	5	0	1	4	42	12.3	2	0	.193
	Hagerstown	1	0	3.38	2	2	0	0	0	10.2	8	4	4	0	0	2	9	7.6	2	0	.195
2014	Hagerstown	4	3	2.45	13	13	0	0	0	69.2	51	25	19	1	2	22	74	9.6	3	1	.206
	Potomac	2	1	1.43	6	6	0	0	0	37.2	16	6	6	2	0	7	40	9.6	0	0	.126
	Harrisburg	1	3	6.52	5	5	0	0	0	19.1	22	14	14	4	1	9	19	8.8	1	0	.286
2015	Harrisburg	6	7	2.92	28	27	0	0	0	157.1	134	60	51	10	5	40	148	8.5	4	0	.230
2016	Syracuse	7	9	3.15	27	25	0	0	0	157.0	138	63	55	11	3	57	133	7.6	7	0	.232
2017	Syracuse	1	7	6.38	13	13	1	0	0	66.1	85	50	47	12	0	34	42	5.7	7	0	.310
	Auburn	0	1	13.50	1	1	0	0	0	2.0	4	3	3	0	0	1	2	9.0	0	0	.400
	Harrisburg	3	4	5.13	10	10	0	0	0	54.1	63	34	31	8	2	13	44	7.3	2	0	.288
2018	Syracuse	6	8	4.37	24	24	0	0	0	125.2	119	68	61	13	5	40	117	8.4	1	0	.247
	Washington	1	1	6.57	4	2	0	0	0	12.1	12	9	9	3	0	6	11	8.0	1	0	.255
2019	Fresno	3	5	4.40	12	12	0	0	0	61.1	68	34	30	7	1	15	68	10.0	6	0	.272
	Washington	2	1	3.30	9	8	0	0	0	43.2	33	16	16	5	3	13	44	9.1	0	0	.213
	Harrisburg*	1	1	4.76	3	3	0	0	0	11.1	11	6	6	1	2	2	11	8.7	2	0	.275
	GCL Nationals*	0	0	0.00	1	1	0	0	0	2.0	1	0	0	0	0	0	1	4.5	0	0	.143
MINO	RS TOTALS	37	49	3.69	154	151	1	0	0	810.1	745	373	332	69	22	246	754	8.4	37	1	.242
MLB T	OTALS	3	2	4.02	13	10	0	0	0	56.0	45	25	25	8	3	19	55	8.8	1	0	.223

^{* -} Rehab Assignment

CAREER BATTING RECORD

Officer Difference its	.00110																				
YEAR CLUB	AVG	G	AB	R	Н	TB	2B	3B	HR	RBI	SH	SF	HP	BB	SO	SB	CS	OBP	SLG	OPS	E
2019 Washington	.111	7	9	0	1	1	0	0	0	1	1	0	0	0	3	0	0	.111	.111	.222	0
MLB TOTALS	.091	11	11	0	1	1	0	0	0	1	1	0	0	0	4	0	0	.091	.091	.182	0

CAREER =

Washington's 2015 Minor League Pitcher of the Year...Made his MLB debut in 2018... Became the 17th pitcher drafted and developed by the Nationals (2005-pres.) to start a game for Washington (John Lannan, Jordan Zimmermann, Ross Detwiler, Marco Estrada, Craig Stammen, Stephen Strasburg, Brad Peacock, Tommy Milone, Taylor Jordan, Nathan Karns, Taylor Hill, A.J. Cole, Lucas Giolito, Reynaldo Lopez, Matt Grace and Erick Fedde).

Opened the season with Triple-A Fresno before being recalled to the Nationals on four occasions...Made a career-high eight Major League starts...Allowed two earned runs or fewer in six of those eight starts...Made one relief appearance Sept. 2 vs. New

2014..... Carolina League Pitcher of the Week (July 14) York Mets (2.1 IP, 2 H, 4 SO)...Went 1-1 with a 2.35 ERA (6 ER/23.0 IP), 24 strikeouts, 2014..... South Atlantic League All-Star (mid-season) seven walks and a .184 opp. AVG (14-for-76) in five games (4 starts) in the month 2014...... Washington's No. 14 prospect, per Baseball America of September...On the season, right-handed batters hit .165 (13-for-79) with 30 strikeouts and five walks against him... Went 4-6 with a 4.34 ERA and 80 strikeouts in 16 starts between Triple-A Fresno, Double-A Harrisburg and the GCL Nationals...Started the Minor League season with a 1.20 ERA (2 ER/15.0 IP),

21 strikeouts and two walks in his first three starts.

Enjoyed five stints with the Nationals...Made his Major League debut on July 14 at New York (NL)...Earned the start by pitching to a 1.62 ERA (6 ER/33.1 IP) while going 1-2 in his last five Minor League starts prior to that...Returned to the Nationals for the remainder of the season on Sept. 4...Appeared out of the bullpen on Sept. 14 at Atlanta...In his final start of the season, tossed 5.0 shutout innings on Sept. 22 vs. New York (NL)...Allowed just one hit while striking out five batters...Went 6-8 with a 4.37 ERA in 24 starts for Triple-A Syracuse...He struck out 117 batters, fourth-most among Nationals farmhands and tied for sixth-most in the International League... Over his last five starts, he went 2-0 with a 3.16 ERA (11 ER/31.1 IP) and held opposing batters to a .195 average (22-for-113).

Went 4-12 with a 5.94 ERA in 24 starts between three levels of Washington's system.

2016

Advanced to Triple-A Syracuse for the first time in his career...Ranked third in the International League and third in Washington's system with a 3.15 ERA...His 133 strikeouts were tied for the most among Nationals farmhands and tied for fifth in the International League...Also ranked among qualified International League pitchers in fewest hits per nine innings (1st, 7.91), fewest home runs per nine innings (3rd, 0.63), strikeouts per nine innings (3rd, 7.62) and walks/hits per innings pitched (5th, 1.24)...Matched a career-high with seven wins.

2015

Named Washington's Minor League Pitcher of the Year after leading all Nationals farmhands with 148 strikeouts and ranking third in the organization with a 2.92 ERA...His 148 strikeouts ranked second in all of Double-A and were tied for ninth in all of Minor League Baseball...He led the Eastern League in strikeouts (148), strikeouts per nine innings (8.47) and strikeout-to-walk ratio (3.70)...He also ranked among league leaders in hits per nine innings (2nd, 7.67), WHIP (5th, 1.11), home runs per nine innings (5th, 0.57), and ERA (8th, 2.92).

2014

Went a combined 7-7 with a 2.77 ERA in 24 starts between three levels of the Nationals' chain...Led all Nationals Minor Leaguers with 133 strikeouts and his 2.77 ERA was good for second in the system...Garnered Carolina League Pitcher of the Week honors in back-to-back weeks (7/14 and 7/21)... Was named a South Atlantic League mid-season All-Star after going 4-3 with a 2.45 ERA for Hagerstown.

201

Power right-hander saw action at three levels of the Nationals' Minor League system following his selection in the draft...Struck out at least 10 batters in his final two starts for Auburn before his promotion to Single-A Hagerstown.

PERSONAL

Austin Lee Voth...Pronounced like "both"...Graduated from Kentwood (WA) High School and attended the University of Washington...Was the No. 1 starter for the Huskies in 2013...Went 7-6 with a 2.99 ERA in 15 starts...Ranked second in the Pac-12 with 98 strikeouts, behind Stanford's Mark Appel, and seventh-most in school history...Is married to wife, Liz.

	2013 Selecte	TIONS d by Washingto	n in fiftl	round o	f First-Y	ear Play	er Draft		
	SIGNED BY								
Ŧ	Fred Costello (Nationals)								
VOTH	CAREER FIELDING								
_	YEAR / POS.	РСТ.	G	P0	Α	Ε	TC	DP	
	2019 / P	1.000	9	4	4	0	8	0	
	Career / P	1.000	13	5	5	0	10	0	

CAREER BESTS	
LONGEST START	6.0 IP, 3x, last: 9/27/19 vs. CLE
WINNING STREAK	N/A
MOST SINGLE-GAME K'S	7, 6/23/19 vs. ATL
CAREER 10-K GAMES	None
HOME RUNS HIT	None





BATS LEFT

THROWS RIGHT

> HEIGHT 6'3"

WEIGHT 231

WARD CAREER RECORD

HAIL	ONNEEN NEOU	שווע																				
YEAR	CLUB	AVG	G	AB	R	Н	TB	2B	3B	HR	RBI	SH	SF	HP	BB	SO	SB	CS	OBP	SLG	OPS	E
2013	GCL Nationals	.292	49	168	24	49	65	13	0	1	28	0	0	6	25	44	2	4	.402	.387	.789	4
2014	Hagerstown	.269	115	431	45	116	178	26	3	10	73	0	0	5	42	121	2	2	.341	.413	.754	18
2015	Potomac	.249	111	377	47	94	135	19	2	6	47	1	3	6	39	110	2	1	.327	.358	.685	15
	GCL Nationals	.154	4	13	2	2	5	0	0	1	2	0	0	0	3	8	0	0	.313	.385	.698	1
2016	Potomac	.278	64	230	36	64	113	16	0	11	32	0	1	3	34	70	0	1	.377	.491	.868	4
	Harrisburg	.219	53	178	19	39	55	7	0	3	24	0	1	2	22	51	0	1	.310	.309	.619	10
2017	Harrisburg	.235	121	413	47	97	147	20	0	10	53	0	8	4	55	131	0	0	.325	.356	.681	14
2018	Harrisburg	.259	98	320	59	83	146	16	4	13	56	0	0	5	55	95	1	1	.376	.456	.833	10
	Syracuse	.185	17	4	5	1	12	2	0	0	2	0	0	0	7	20	0	1	.279	.222	.501	3
2019	Harrisburg	.265	53	185	27	49	92	14	1	9	36	0	2	3	15	74	0	0	.327	.497	.824	6
	Auburn	.208	7	24	1	5	10	2	0	1	7	0	0	0	2	10	0	0	.269	.417	.686	0
	Fresno	.288	30	111	17	32	62	6	0	8	23	0	0	0	6	46	1	0	.325	.559	.884	3
MINOF	RS TOTALS	.256	725	2512	330	642	1025	141	10	74	384	1	15	34	305	783	8	11	.342	.408	.750	101

CAREER =

Tall, strong, left-handed hitting corner infielder enters his seventh year in Washington's system and will join 2020 Major League Spring Training as a non-roster invite for the second time (also: 2017).

Clubbed a career-high 18 home runs and 66 RBI in 90 games between Double-A Harrisburg, Single-A Auburn and Triple-A Fresno.

Began the season with Double-A Harrisburg where he clubbed 13 home runs before being promoted to Triple-A Syracuse...His 13 home runs ranked fifth among Nationals Minor Leaguers.

AWARDS AND HONORS

2017..... Washington's No. 12 prospect, per Baseball America 2016..... MiLB.com Organization All-Star

2016 Arizona Fall League All-Prospect Team 2016..... Arizona Fall League Rising Stars Game . Carolina League All-Star (mid-season)

2016..... Washington's No. 16 prospect, per Baseball America . Washington's No. 8 prospect, per Baseball America . South Atlantic League Player of the Week (June 23)

2014..... Washington's No. 17 prospect, per Baseball America 2013..... Gulf Coast League All-Star (post-season)

Played in a career-high 121 games in his first full season at Double-A Harrisburg...Clubbed double-digit home runs for the second season in a row.

Hit a career-high 14 home runs between Single-A Potomac and Double-A Harrisburg...His 14 home runs ranked tied for second in Washington's Minor League system...Named a Carolina League mid-season All-Star...Was promoted to Double-A Harrisburg on June 27

Hit .246 with 19 doubles, two triples, seven home runs, 49 RBI, 42 walks and 49 runs scored in 115 games between Single-A Potomac and the GCL Nationals.

2014 =

Earned South Atlantic League Player of the Week on June 23 (7-for-17, 2 2B, 2 HR, 6 RBI)

Led the GCL Nationals in doubles (13), RBI (28), walks (25), and OBP among qualified players (.402)...His .402 OBP was fifth-best in the GCL and his .292 batting average was ninth-best among Nationals farmhands...Named a GCL post-season All-Star.

Drew C. Ward...Hit .507 with nine homers and 39 RBI in 32 games for Leedey (OK) High School in 2013...Signed a National Letter of Intent to play baseball at the University of Oklahoma...Graduated in three years from Leedey High School before entering the 2013 First-Year Player Draft

I ॡ	
⋖	
I ≥	

Selected by Washington in third round of First-Year Player Draft. 2020 . Signed as a free agent, Jan. 1.

Ed Gustafson (Nationals)



AUSTEN WILLIAMS

@austen_williams

⋙ @ADUB_44

BORN / 2020 OPENING DAY AGE 12/19/92 Fort Worth, TX / 27

MLB SERVICE

1.030

Selected in the sixth round of the 2014 First-Year Player Draft

RHP

BATS RIGHT

THROWS RIGHT

HEIGHT 6'3"

WEIGHT 220

		RECORD

WILL	IAMO UANEEN N	LUU	שאו																		
YEAR	CLUB	W	L	ERA	G	GS	CG	SHO	SV	IP	Н	R	ER	HR	НВ	BB	SO	SO/9	WP	BK	BAA
2014	GCL Nationals	0	0	1.93	2	2	0	0	0	4.2	5	1	1	0	0	2	1	1.9	1	0	.263
	Auburn	4	3	4.66	9	9	0	0	0	38.2	42	24	20	2	2	8	26	6.1	7	0	.276
2015	Hagerstown	8	1	2.10	13	13	0	0	0	73.0	66	20	17	2	3	14	63	7.8	3	0	.243
	Syracuse	0	1	11.25	1	1	0	0	0	4.0	4	5	5	1	0	2	2	4.5	1	0	.250
	Potomac	4	6	2.59	11	11	0	0	0	62.2	51	26	18	2	1	17	41	5.9	2	0	.217
2016	Harrisburg	1	7	5.68	10	10	0	0	0	50.2	66	42	32	5	4	22	30	5.3	2	0	.313
	Potomac	4	6	5.32	16	16	2	0	0	89.2	113	57	53	8	4	26	48	4.8	7	1	.310
2017	Harrisburg	1	6	6.85	10	10	0	0	0	46.0	67	38	35	6	3	11	34	6.7	3	0	.340
	Potomac	2	5	4.17	9	9	0	0	0	45.1	54	22	21	2	1	11	42	8.3	7	0	.286
2018	Harrisburg	3	3	1.39	24	2	0	0	1	51.2	34	10	8	0	0	13	69	12.0	2	0	.182
	Syracuse	0	0	0.55	8	0	0	0	1	16.1	6	1	1	0	0	4	20	11.0	0	0	.111
	Washington	0	1	5.59	10	0	0	0	0	9.2	10	6	6	5	0	6	8	7.5	1	0	.270
2019	Fresno	0	0	15.43	3	0	0	0	0	2.1	3	4	4	1	1	2	3	11.6	0	0	.333
	Washington	0	0	162.00	2	0	0	0	0	0.1	5	6	6	2	0	1	1	27.0	0	0	.833
	GCL Nationals*	0	0	0.00	3	3	0	0	0	4.0	4	0	0	0	0	0	6	13.5	0	0	.250
	Harrisburg*	0	1	10.13	5	0	0	0	0	5.1	8	6	6	0	1	3	7	11.8	2	0	.348
MINOR	RS TOTALS	27	39	4.02	124	86	2	0	2	494.1	523	256	221	29	20	135	392	7.1	37	1	.269
MLB T	OTALS	0	1	10.80	12	0	0	0	0	10.0	15	12	12	7	0	7	9	6.3	1	0	.349

^{* -} Rehab Assignment

CARFER

Former sixth-round pick in the 2014 First-Year Player Draft...Began his career as a starter but converted to the bullpen in 2018...Excelled in the role, leading to a Sept. 2018 callup...Was Washington's "Bob Boone Award" winner in 2015.

2019

Began the season with Triple-A Fresno before being recalled to Washington April 13...
Made two MLB apperances before being placed on the Injured List on April 19 with a
sprained right AC joint.

AWARDS AND HONORS

2019..... World Series Champion (WSH)

2018..... Eastern League All-Star (mid-season)

2016...... Washington's No. 19 prospect, per *Baseball America* 2015...... Washington's "Bob Boone Award" winner

2015..... South Atlantic League All-Star (mid-season)

2018

Went 3-3 with two saves and a 1.19 ERA in 32 games (two starts) between Double-A Harrisburg and Triple-A Syracuse...He struck out 89 batters, walked 17 and posted a 0.84 WHIP...Had his contract selected on Sept. 1 and made his MLB debut on Sept. 2 vs. Milwaukee...Offered scoreless relief in six of 10 appearances out of the Nationals bullpen.

2017

Went 3-11 with a 5.52 ERA in 19 starts between Single-A Potomac and Double-A Harrisburg.

2016

Made a career-high 26 starts between Double-A Harrisburg and Single-A Potomac.

2015

Went 12-8 with a 2.58 ERA in 25 starts across three levels of Washington's system...Ranked second in the organization in ERA (2.58) and wins (12) and his 106 strikeouts were good for fifth...His 2.10 ERA with Single-A Hagerstown ranked second in the South Atlantic League.

2014

His four wins were second-most among Auburn pitchers.

PERSONAL

Austen Thomas Williams...Graduated from Southwest Christian High School in Fort Worth, Tex. and attended Texas State University...Was named All-Sun Belt Conference Second Team as a Junior.



CAREER TRANSACTIONS
2014....... Selected by Washington in sixth round of First-Year Player Draft.

SIGNED BY

Tyler Wilt (Nationals)



0F

BATS RIGHT

THROWS RIGHT

HEIGHT 6'4"

WEIGHT 237

AWARDS AND HONORS

2018..... Pacific Coast League Player of the Week (April 15)

2015..... MiLB.com Organization All-Star

2013..... MiLB.com Organization All-Star

2015..... Arizona Fall League All-Prospect Team 2013..... California League Player of the Week (Aug. 26)

	IAMOUN UANLEL	, KLOU	AD.																			
YEAR	CLUB	AVG	G	AB	R	Н	TB	2B	3B	HR	RBI	SH	SF	HP	BB	SO	SB	CS	OBP	SLG	OPS	Ε
2012	AZL Giants	.176	4	17	4	3	9	0	0	2	7	0	0	0	2	5	0	0	.263	.529	.792	0
	Salem-Keizer	.342	29	114	22	39	68	8	0	7	25	0	1	4	6	19	0	0	.392	.596	.988	1
2013	San Jose	.292	136	520	94	152	262	31	2	25	89	0	5	21	51	132	10	1	.375	.504	.879	7
2014	San Jose	.318	23	85	16	27	43	7	0	3	11	0	0	2	13	14	6	1	.420	.506	.926	0
2015	Richmond	.293	69	259	41	76	111	16	2	5	42	0	1	5	25	53	3	1	.366	.429	.795	2
	Sacramento	.249	54	189	35	47	83	12	0	8	31	0	1	11	26	55	1	0	.370	.439	.809	3
2015	San Francisco	.219	10	32	2	7	9	0	1	0	1	0	1	1	0	8	0	0	.235	.281	.516	0
2016	Sacramento	.269	54	208	35	56	103	14	0	11	42	0	3	3	12	53	2	1	.314	.495	.809	1
	San Francisco	.223	54	112	14	25	46	3	0	6	15	0	0	2	13	35	0	1	.315	.411	.726	2
2017	San Jose	.167	2	6	1	1	1	0	0	0	0	0	0	0	1	3	0	0	.286	.167	.453	0
	Sacramento	.244	94	352	54	86	149	21	0	14	50	0	1	4	25	100	4	1	.301	.423	.724	7
	San Francisco	.235	28	68	8	16	27	2	0	3	6	0	0	0	5	25	1	1	.288	.397	.685	2
2018	Sacramento	.269	52	182	31	49	97	7	1	13	44	0	2	8	23	44	1	0	.372	.533	.905	1
	San Francisco	.213	28	94	14	20	36	4	0	4	11	0	0	0	11	27	1	1	.295	.383	.678	0
2019	Sacramento	.378	23	82	23	31	62	4	0	9	22	0	2	1	13	25	1	0	.459	.756	1.215	1
	San Francisco	.118	15	51	3	6	10	1	0	1	7	0	0	1	5	18	2	0	.211	.196	.407	1
	Seattle	.182	25	77	10	14	23	0	0	3	10	0	0	1	9	26	0	1	.276	.299	.575	1
	Tacoma	.250	2	8	0	2	3	1	0	0	1	0	0	0	0	2	0	0	.250	.375	.625	0
	RS TOTALS	.281	542	2022	356	569	991	121	5	97	364	0	16	59	197	505	28	5	.360	.490	.850	23
MLB T	OTALS	.203	160	434	51	88	151	10	1	17	50	0	1	5	43	139	4	4	.282	.348	.629	6

CAREER =

Enters his first season in Washington's organization after signing as a Minor League free agent on Jan. 9, 2020 with an invitation to Major League Spring Training...Has the ability to play left field (89 G) and right field (42 G)...Began his professional career in the San Francisco Giants' system before being acquired by Seattle on June 5, 2017.

2019

Began the season with Triple-A Sacramento before being selected by the Giants on May 7...ln 23 games with Sacramento, he hit .378 (31-for-82) with four doubles, nine homers

and 22 RBI...In two games at Triple-A Tacoma, was 2-for-8 with one double and one RBI...Appeared in 15 games with the San Francisco Giants...Was designated for assignment by the Giants on May 25...Signed with Seattle as a minor league free agent on June 5 and was selected from Triple-A Tacoma the same day (6/5)...Appeared in 25 games with Seattle... Homered in his first plate appearance with Seattle on June 5 vs. Houston (3-run HR)...Became the 10th player in club history to homer in his first plate appearance as a Mariner and the fifth to do so as a pinch-hitter, according to STATS LLC.

2018

Recalled from Triple-A Sacramento on April 20 to replace Hunter Pence, who was placed on the injured list...Homered in his second at-bat of the season with San Francisco on April 20 at Los Angeles (AL)...Hit three homers in his first five Major League games following his April 20 promotion...Placed on the injured list with a concussion on April 28 after tripping headfirst into the left field wall trying to make a catch on April 24 and transferred to the 10-day injured list on May 7...Was reinstated from the injured list on May 25...Was optioned to Triple-A on June 23 after hitting .187 in 23 games from May 25-June 22...Batted .269 with seven doubles, 13 home runs, 44 RBI, 31 runs scored and a .905 OPS in 52 games at Triple-A...Hit .190 over his final 36 Triple-A games.

2017

Enjoyed three stints with San Francisco and hit .235 (16-for-68) with three home runs and six RBI in 28 games (19 starts)...Began the season on the injured list after he strained his left quad in the final weeks of spring training...Matched his career-high with three hits on Sept. 24 at Los Angeles (NL)... Went 3-for-3 with a home run off Clayton Kershaw...Hit .244 (86-for-352) with 21 doubles, 14 HRs and 50 RBI in 94 games with Triple-A Sacramento.

2016

Missed 27 games from Aug. 2-Sept. 1 with a left shoulder strain...Was activated from the 15-day injured list (left shoulder strain) on September 1...Hit his first Major League homer June 8 vs. Boston off David Price, a go-ahead, solo shot in the eighth inning...He became the first Giants player to have his first Major League homer break a tie in the eighth inning or later since John Patterson on Sept. 1, 1993 vs. Atlanta...His season came to an end on Sept. 27, with just six regular season games remaining, because of a strained quadriceps he sustained while running down the line in San Diego...Was placed on the 60-day injured list.

Had his contract selected from Triple-A Sacramento on September 16...Appeared in 10 games (nine starts) for the Giants, hitting .219 with a triple and an RBI....Recorded his first career hit in the fifth inning off Oakland's Sonny Gray on Sept. 25...Between Double-A Richmond and Triple-A Sacramento, combined for to hit .275 with 13 homers and 73 RBI.

Appeared in 23 games for Class A Advanced San Jose before having his season cut short after requiring Tommy John surgery on his right elbow on April 29.

Had the most impressive season of any Giants hitting prospect at a full-season affiliate, leading the organization in home runs (28) and RBI (89)... Was promoted to Class A Advanced San Jose in his second professional campaign and hit .292 with 25 homers and 89 RBI in 136 games...Among the California League leaders he ranked tied for third in home runs (25) and games played (136), tied for fourth in hits (152), fourth in total bases (262) and fifth in runs scored (94)...Finished season ranked tied for third on San Jose's single season home run list...Was awarded San Jose's co-team MVP award (with Ty Blach).

Appeared in his 33 games in his first professional season, hitting .321 (42-for-131) with eight doubles, nine homers, 32 RBI, eight walks, and 26 runs scored.

PERSONAL =

WILLIAMSON

Jonathan Mackensey Williamson...Attended Wake Forest-Rolesville High School in Wake Forest, NC...Played for the school's baseball team as a pitcher, and was rated the best pitching prospect in the state of North Carolina...Attended Wake Forest University and played college ball for the Demon Deacons...The Red Sox chose him in the 46th round of the 2011 draft, but he returned to college for his senior year...Was a member of the USA Baseball Youth National Team in 2006 and won a gold medal with Team USA in 2006 at the COPABE Pan-Am Championships in Venezuela.

2011...... Selected by BOS in 45th round of First-Year Player Draft (did not sign). 2012 Selected by SFG in 3rd round of First-Year Player Draft. 2019.

. Signed with SEA as a free agent, June 5.

2020...... Signed with Washington as a free agent, Jan. 9

SIGNED BY

Jeremy Cleveland (Giants)

CAREER FIELDING
YEAR / POS.
2010 / LE

YEAR / POS.	PCT.	G	P0	Α	Ε	TC	DP	
2019 / LF	.972	34	66	4	2	72	0	
2019 / RF	1.000	2	3	0	0	3	0	
CAREER / LF	.975	89	148	9	4	161	0	
CAREER / RF	.974	42	75	0	2	77	0	

SINGLE-GAME HITS... 3, 2x, last 9/24/17 at LAD SINGLE-GAMF RRI 4, 5/7/19 at COL HITTING STREAK 9 games, 6/16-26/2019

MULTI-HR GAMES None CAREER GRAND SLAMS None

CAREER PINCH HOMERS (2) 7/16/17 at SDP (Villanueva) 9/6/17 at COL (Hoffman)

CAREER WALK-OFF HOMERS.



JACOB ILSON

@jcwilson09

BORN / 2020 OPENING DAY AGE

7/29/90 Bartlett, TN / 29

MLB SERVICE 0.000

ACQUIRED

Signed as a free agent, Dec. 21, 2019

INF

BATS RIGHT

THROWS RIGHT

HEIGHT 5'11"

WEIGHT 219

WILSON CAREER RECORD

*****	OH OMELLIN NEO	0110																				
YEAR	CLUB	AVG	G	AB	R	H	TB	2B	3B	HR	RBI	SH	SF	HP	BB	SO	SB	CS	OBP	SLG	OPS	E
2012	Batavia	.275	46	160	28	44	71	7	1	6	25	0	2	4	13	33	2	1	.341	.444	.785	4
2013	Peoria	.264	97	348	63	92	163	24	1	15	72	3	8	10	40	54	6	5	.350	.468	.818	6
	Palm Beach	.179	32	117	12	21	34	4	0	3	10	1	0	2	17	20	0	1	.294	.291	.585	4
2014	Palm Beach	.298	30	121	18	36	48	12	0	0	20	1	3	1	12	24	0	0	.358	.397	.755	4
	Springfield	.305	36	131	15	40	68	13	0	5	21	0	1	2	11	23	3	1	.366	.519	.885	3
2015	Springfield	.225	34	120	18	27	54	6	0	7	21	0	2	2	17	25	0	2	.326	.450	.776	5
	Memphis	.231	89	307	41	71	120	14	1	11	56	0	6	6	23	68	2	1	.292	.391	.683	12
2016	Memphis	.221	72	226	29	50	88	14	0	8	29	0	3	4	20	55	3	2	.292	.389	.681	10
	Springfield	.226	25	84	14	19	40	3	0	6	18	3	2	0	12	25	0	0	.316	.476	.792	1
2017	Springfield	.248	129	432	63	107	180	20	1	17	66	1	8	12	50	97	2	3	.337	.417	.754	11
2018	Harrisburg	.246	15	61	9	15	30	3	0	4	8	0	3	0	7	13	1	1	.310	.492	.802	2
	GCL Nationals	.333	4	15	2	5	6	1	0	0	5	0	0	0	1	1	0	0	.375	.400	.775	1
	Syracuse	.282	89	316	37	89	124	24	1	3	42	1	8	6	33	63	1	1	.353	.392	.745	7
2019	Fresno	.310	55	197	40	61	120	12	1	15	48	2	1	1	31	43	1	0	.404	.609	1.013	5
	Lotte (KBO)	.251	68	231	21	58	100	15	0	9	37	0	1	5	31	60	1	2	.351	.433	.784	_
MINOF	RS TOTALS	.257	753	2635	389	677	1146	157	6	100	441	12	47	50	287	544	20	18	.336	.435	.771	75
KORE/	IN LEAGUE TOTALS	.251	68	231	21	58	100	15	0	9	37	0	1	5	31	60	1	2	.351	.433	.784	_

CAREER =

Versatile defender returns to the Nationals organization for his third season and second Major League Spring Training...Has appeared at third base (365 G), second base (254 G), first base (37 G), shortstop (19 G), outfield (21 G) and catcher (1 G) in eight professional seasons.

Recorded a .609 slugging percentage and a 1.013 OPS in 55 games for Triple-A Fresno before signing with the Lotte Giants of the Korean Baseball Organization on June 12.

AWARDS AND HONORS

2019..... Pacific Coast League Player of the Week (May 12) 2018..... International League All-Star (mid-season)

2015..... MiLB.com Organization All-Star

2014..... Texas League Player of the Week (June 2) 2013..... Midwest League All-Star (mid-season)

2012..... New York-Penn League Player of the Week (Aug. 20)

Hit .278 with 28 doubles, one triple, seven home runs, 55 RBI, 41 walks and 48 runs scored in 108 games between three levels of Washington's system.

Matched a career-high with 129 games played.

Hit .223 with 17 doubles, 14 home runs, 47 RBI, 32 walks and 43 runs scored in 97 games between Triple-A Memphis and Double-A Springfield.

Matched a career-high with 18 home runs...Was named an Organization All-Star by MiLB.com.

Recorded 25 doubles in just 66 games between Single-A Palm Beach and Double-A Springfield...Named Texas League Player of the Week on June 2.

Clubbed a career-high 18 home runs in his second professional season.

Hit .275 with seven doubles, one triple, six homers and 25 RBI in 46 games...Was named New York-Penn League Player of the Week on Aug. 20.

Jacob Clinton Wilson...Graduated from Bartlett (TN) High School and attended the University of Memphis...Was named 2012 CUSA Player of the Year.

_
-4
_
· •
_
_

2012

Selected by STL in 10th round of First-Year Player Draft Selected by Washington in the Minor League phase of the Rule 5 Draft 2017

. Signed by Washington as a free agent, Dec. 19.

SIGNED BY

Tim Osborne (Cardinals)



ZIMMERMAN

BORN / 2020 OPENING DAY AGE 9/28/84 Washington, NC / 35

MLB SERVICE

14.032

Signed as a free agent, Jan. 28, 2020

1B

BATS RIGHT

THROWS RIGHT

HEIGHT 6'3"

WEIGHT 215

AR	ERMAN CAREER CLUB	AVG	G	AB	R	Н	TB	2B	3B	HR	RBI	SH	SF	HP	BB	SO	SB	CS	OBP	SLG	OPS	
05	Savannah	.471	4	17	5	8	18	2	1	2	6	0	0	0	0	3	0	1	.471	1.059	1.530	
	Harrisburg	.326	63	233	40	76	123	20	0	9	32	1	1	2	15	34	1	5	.371	.528	.899	
	Washington	.397	20	58	6	23	33	10	0	0	6	0	1	0	3	12	0	0	.419	.569	.988	
06	Washington	.287	157	614	84	176	289	47	3	20	110	1	4	2	61	120	11	8	.351	.471	.822	
07	Washington	.266	162	653	99	174	299	43	5	24	91	0	5	3	61	125	4	1	.330	.458	.788	
80	Washington	.283	106	428	51	121	189	24	1	14	51	0	4	3	31	71	1	1	.333	.442	.775	
	Potomac*	.300	2	10	1	3	5	2	0	0	0	0	0	0	0	1	0	0	.300	.500	.800	
	Columbus*	.267	4	15	4	4	8	1	0	1	3	0	0	0	2	3	0	0	.353	.533	.886	
09	Washington	.292	157	610	110	178	320	37	3	33	106	0	9	2	72	119	2	0	.364	.525	.889	
10	Washington	.307	142	525	85	161	268	32	0	25	85	0	5	4	69	98	4	1	.388	.510	.899	
11	Washington	.289	101	395	52	114	175	21	2	12	49	0	3	1	41	73	3	1	.355	.443	.798	
	Hagerstown*	1.000	1	2	2	2	5	1	1	0	1	0	0	0	1	0	0	0	1.000	2.500	3.500	
	Potomac*	.400	3	10	0	4	6	2	0	0	1	0	0	0	1	1	0	0	.455	.600	1.055	
	Syracuse*	.222	2	9	1	2	2	0	0	0	1	0	0	0	0	2	0	0	.222	.222	.444	
12	Washington	.282	145	578	93	163	276	36	1	25	95	0	4	2	57	116	5	2	.346	.478	.824	
13	Washington	.275	147	568	84	156	264	26	2	26	79	0	3	2	60	133	6	0	.344	.465	.809	
	Potomac*	.000	1	3	0	0	0	0	0	0	0	0	0	0	0	0	0	0	.000	.000	.000	
14	Washington	.280	61	214	26	60	96	19	1	5	38	0	4	0	22	37	0	0	.342	.449	.791	
	Potomac*	.357	4	14	0	5	6	1	0	0	3	0	1	0	0	1	0	1	.333	.429	.762	
15	Washington	.249	95	346	43	86	161	25	1	16	73	0	10	1	33	79	1	0	.308	.465	.773	
	Harrisburg*	.067	5	15	0	1	1	0	0	0	0	0	0	0	0	3	0	0	.067	.067	.134	
16	Washington	.218	115	427	60	93	158	18	1	15	46	0	6	5	29	104	4	1	.272	.370	.642	
	Potomac*	.417	3	12	4	5	9	1	0	1	5	0	0	0	0	4	0	0	.417	.750	1.167	
	Syracuse*	.500	3	12	3	6	11	0	1	1	3	0	0	0	1	3	0	0	.538	.917	1.455	
17	Washington	.303	144	524	90	159	300	33	Ō	36	108	Ō	5	3	44	126	1	Ō	.358	.573	.931	
18	Washington	.264	85	288	33	76	140	21	2	13	51	Ō	2	3	30	55	1	1	.337	.486	.823	
	Potomac*	1.000	1	2	3	2	3	1	0	0	1	0	0	0	1	0	0	0	1.000	1.500	2.500	
	Harrisburg*	.286	2	7	2	2	5	0	0	1	1	0	0	0	1	1	0	0	.375	.714	1.089	
19	Washington	.257	52	171	20	44	71	9	ň	6	27	Õ	2	Õ	17	39	Õ	Ö	.321	.415	.736	
	Harrisburg*	.200	7	20	-0	4	4	0	0	0	1	0	0	1	2	2	0	0	.304	.200	.504	
	Potomac*	.429	6	21	4	9	12	3	0	0	5	0	1	0	4	4	0	0	.500	.571	1.071	
NOF	RS TOTALS	.332	98	361	65	120	202	31	3	15	57	1	2	2	22	56	1	7	.372	.560	.932	_
	OTALS	.279	1637	6228	916	1740	2968	392	22	264	988	1	65	31	613	1268	43	16	.344	.477	.820	
Re	hab assignment											-										
	POSTSEASON CLUB. OPP	AVG	G	AB	D	н	ТВ	2B	3B	HR	RBI	SH	SF	HP	ВВ	SO	SB	CS	OBP	SLG	OPS	_
ne	WSH vs. STL	.381	5	21	3	8	15	2D 1	0	2	КЫ 4	OII	3F 1	0	0	6	ов 0	0	.364	.714	1.078	_
TAL:		.381	5	21	3	8	15	1	0	2	4	0	1	0	0	6	0	0	.364	.714	1.078	_
114	POSTSEASON																					
).	CLUB, OPP	AVG	G	AB	R	Н	TB	2B	3B	HR	RBI	SH	SF	HP	ВВ	SO	SB	CS	OBP	SLG	OPS	ı
DS	WSH vs. SFG	.250	4	4	0	1	1	0	0	0	0	0	0	0	0	6	0	0	.250	.250	.500	
	S	.250	4	Δ	0	1	1	0	0	0	0	0	0	0	0	6	0	0	.250	.250	.500	_

0 0

450 .471 .921

.450

.227 .227 .471 .921

.350

.350

0

OPS

.557 0

0

0

2016 POSTSEASON RD. CLUB, OPP

NLDS WSH vs. LAD

2017 POSTSEASON

RD. CLUB, OPP

NLDS WSH vs. CHI

TOTALS

TOTALS

.353 .353

.150

.150

17

20

2019 POSTSEASON

RD.	CLUB, OPP	AVG	G	AB	R	Н	TB	2B	3B	HR	RBI	SH	SF	HP	BB	SO	SB	CS	OBP	SLG	OPS	Е
NLWC	WSH vs. MIL	1.000	1	1	0	1	1	0	0	0	0	0	0	0	0	0	0	0	1.000	1.000	2.000	0
NLDS	WSH vs. LAD	.286	4	14	2	4	8	1	0	1	3	0	0	0	0	6	0	0	.286	.571	.857	0
NLCS	WSH vs. STL	.250	4	16	1	4	6	2	0	0	2	0	0	0	1	3	0	0	.294	.375	.669	0
WS	WSH vs. HOU	.208	7	24	2	5	8	0	0	1	2	0	0	0	4	8	0	0	.321	.333	.655	0
TOTAL	S	.255	16	55	5	14	23	3	0	2	7	0	0	0	5	17	0	0	.317	.418	.735	

ALL-STAR GAME RECORD

YEAR	CLUB, SITE	AVG	G	AB	R	Н	TB	2B	3B	HR	RBI	SH	SF	HP	BB	SO	SB	CS	OBP	SLG	OPS	E
2009	NL at STL	.000	1	2	0	0	0	0	0	0	0	0	0	0	0	0	0	0	.000	.000	.000	0
2017	NL at MIA	.000	1	2	0	0	0	0	0	0	0	0	0	0	0	0	0	0	.000	.000	.000	0
TOTAL	S	.000	2	4	0	0	0	0	0	0	0	0	0	0	0	0	0	0	.000	.000	.000	0

Was the first draft selection in the history of the Washington Nationals and quickly emerged as the face of the young franchise...Is the Nationals' all-time leader in virtually every offensive category...Is the all-time home run leader in D.C. baseball history, franchise history (Montreal/Washington) and Nationals history (2005-pres.)... Clubbed the first home run in Nationals World Series history in Game 1 of the 2019 World Series off Houston's Gerrit Cole...Is a two-time All-Star (2009, 2017), two-time Silver Slugger winner (2009, 2010) and winner of a Rawlings Gold Glove in 2009... Named the National League Comeback Player of the Year by the MLBPA in 2017...His 11 walk-off home runs are tied for eighth in MLB history, tied for second in National League history (Stan Musial-12; Tony Perez-11) and second among active players behind Albert Pujols (12)...Former Gold Glove third baseman made the transition across the diamond to first base in 2015...Was ESPN's initial Web Gem Champion in 2009...Finished second in the 2006 Rookie of the Year voting (finished four points shy of FLA's Hanley Ramirez in BBWAA voting)...Was the second player, the first position player, from the 2005 First-Year Player Draft to reach the big leagues...Was inducted into the University of Virginia Baseball Hall of Fame in January 2018...See "Walk It Off" info box for more information on Zimmerman's walk-offs.

Battled plantar fasciitis in his right foot, allowing him to appear in just 52 games - his fewest since his rookie season of 2005...When he returned for good on Sept. 1, hit .283 (15-for-53) with one double, three homers, 12 RBI, five walks and eight runs scored

in 19 games during the month...Hit three home runs and 10 RBI in his first seven games back...Recorded his 1,000th career RBI in July 5 vs. Kansas City...Also matched career-high with three doubles the same day...Recorded his 26th career multi-HR game April 21 at Miami...Started the season strong, recording eight RBI in the first eight games of the season...Endured two stints on the Injured List: April-28-June 28 and July 22-Sept. 1...Hit safely in 10 of Washington's 16 Postseason games...Homered in Game 4 of the NLDS, a three-run shot in the fifth inning off Pedro Baez...Also homered in Game 1 of the World Series, a solo shot in the stop of the second inning...Was the first World Series home run in Nationals history.

AWARDS AND HONORS

2010 Horia ocrico onampion (Hori)
2018 National League Player of the Week (Aug. 12)
2017 National League Comeback Player of the Year (MLBPA)
2017 "Good Guy" Award (D.C. Media)
2017 National League All-Star at MIA
2017 National League Player of the Month (April)
2017 National League Player of the Week (April 30)
2016 "Good Guy" Award (D.C. Media)
2012 National League Player of the Week (July 23)
2011 Lou Gehrig Memorial Award recipient
2011 National League Player of the Week (Aug. 5)
2010 Louisville Slugger Silver Slugger (NL Third Baseman)
2009 Rawlings Gold Glove (NL third baseman)
2009 Louisville Slugger Silver Slugger (NL Third Baseman)
2009 MLBPAA Heart & Hustle Award (WSH)
2000 Notional Laggue All Stor at STI

2009..... National League All-Star at STL 2009 Jefferson Award for Public Service . National League Player of the Week (Aug. 5) Nationals No. 1 prospect, per Baseball America

2019..... World Series Champion (WSH)

2006... NL Rookie of the Year (Negro League Baseball HOF) 2006..... Topps Rookie All-Star Team

2004..... USA Baseball Athlete of the Year

#	BATTER	SEASONS	HR		No. of Contrast of	
1.	Jim Thome	1991-2012 (22)	13			
T2.	Jimmie Foxx	1925-1945 (20)	12			
T2.	Mickey Mantle	1951-1968 (18)	12	Conc. Conc.		
T2.	Stan Musial	1941-1963 (22)	12			
T2.	Albert Pujols	2001-2019 (19)	12			90.
T2.	Frank Robinson	1956-1976 (21)	12	10 45 9		C.B.
T2.	Babe Ruth	1914-1935 (22)	12			70
T8.	David Ortiz	1997-2016 (20)	11	The second second		
T8.	Tony Perez	1964-1986 (23)	11			
T8.	Ryan Zimmerman	2005-2019 (15)	11		THE PARTY	
MO:	ST WALK-OFF HOME	RUNS IN NATIONAL LEA	GUE HISTORY	100		
#	BATTER	SEASONS	HR	The second		1600
	Stan Musial	1941-1963 (22)	12	1000		
1.					1000	
	Tony Perez	1964-1986 (23)	11		ALC 100 A 100	
1. T2. T2 .	Tony Perez Ryan Zimmerman	1964-1986 (23) 2005-2019 (15)	11 11			
T2. T2 .	Ryan Zimmerman		11			
T2. T2.	Ryan Zimmerman	2005-2019 (15)	11			
T2. T2 .	Ryan Zimmerman MOST WALK-OFF HOM	2005-2019 (15) ME RUNS AMONG ACTIV	11 E PLAYERS			

2018

His 14th Major League season was broken up by a stint on the 60-day disabled list from May 12 through July 20 (strained right oblique)...Following his return, hit .295 with 18 doubles, eight homers, 35 RBI, 21 walks and 22 runs scored in 52 games from July 20 through the end of the season... He ranked 14th in the National League in OPS (.911) following the All-Star break...Ranked 16th in the NL in slugging percentage (.538) following the break...Passed Tim Wallach for the most hits (1.695) in Nationals/Expos hitory on July 31 vs. New York (NL)...Matched a career-high with six RBI on Aug. 11 at Chicago (3-for-5, 2 HR, 6 RBI, 3 R)...Clubbed his 11th career walk-off home run on Aug. 22 vs. Philadelphia (Dominguez).

2017

Put up career numbers in his 13th season, en route to being named a National League All-Star starter and the National League Comeback Player of the Year by his fellow players (MLBPA)...Clubbed a career-high 36 home runs...Approached his career high in RBI (110 in 2006)...Appeared in 144 games, his most since 2013 (145)...Was tied for second in MLB with seven multi-HR games...Ranked in the National League in RBI (6th, 108), homers (76th, 36), and slugging percentage (7th, .573)...Ranked just outside of the top 10 in batting average (13th, .303)...His 2017 season was just the seventh 30-double, 30-homer season in Nationals history, and he is the only two-time 30-homer/30-double player in club history...It was just the fourth 30-HR/30-double/100-RBI season in Nationals history...Became the franchise (Montreal/Washington) leader in several offensive categories throughout the course of the season (See info box below)...Started off the season strong, garnering Player of the Week (April 30) and Player of the Month honors for the month of April...Hit .420 with eight doubles, 11 homers, 29 RBI and 22 runs scored in 24 April contests...His 29 RBI set a Nationals record for home runs in a month...Hit his second career pinch hit home run, a game-tying three-run shot on April 9 at PHI (Gomez)...Clubbed his sixth career grand slam on April 19 at ATL (Krol)...On July 27 against Milwaukee, he combined with Brian Goodwin, Wilmer Difo, and Bryce Harper to hit back-to-back-to-back-home runs - tying a Major League record for consecutive home runs (joining seven other clubs) and marking the first time in franchise history a Nationals or Expos team had accomplished that feat...Capped the season strong, hitting, 329 (27-for-82) with six doubles, seven homers, 20 RBI and 13 runs scored in 22 Sept. games...Clubbed a career-high 13 go-ahead home runs, including seven in the sixth inning and beyond...Hit 311 (47-for-151) with runners in scoring position...Hit a dramatic, towering, go-ahead home run in the eighth inning of Game 2 of the N

Ryan Zimmerman became Washington D.C.'s all-time home run leader on July 30, 2017 against the Colorado Rockies, passing Frank Howard with his 238th career longball...The record blast, which dropped into the Nationals' bullpen and tied the game, 4-4, was Zimmerman's 23rd of his career-best 36 in the 2017 season.

In addition to becoming Washington D.C.'s all-time home run leader, Zimmerman has been moving up the franchise's all-time record list since the 2017 season...

- · July 17, 2017 at Cincinnati, Zimmerman passed Vladimir Guerrero (234) for the most home runs in franchise history.
- With nine total bases on July 30, 2017, Zimmerman became the franchise's all-time leader in total bases, passing Tim Wallach (2,728).
- On July 22, 2017 at Arizona, he passed Tim Wallach (360) to move into first place on the franchise's all-time doubles list.
- On Aug. 9, 2017 at Miami, he passed Tim Wallach (905) to move into first place on the franchise's all-time RBI list.
- On July 31, 2018 vs. New York (NL), he passed Tim Wallach (1.694) on the franchise's all-time hits list.



2016 =

Endured two stints on the 15-day disabled list (left ribcage strain, July 7-26, 12 games; and left wrist contusion, Aug. 1-20, 16 games)...Legged out his first career inside-the-park-home run, May 15 vs. MIA (Fernandez)...lt was the third ITPHR in Nationals history...Posted a .996 fielding percentage (4 errors) in his second full season at first base...Recorded a .542 slugging percentage (7 2B, 3B, 7 HR) in the month of May...Turned the first triple play in WSH history, July 30 at SFG (see page 337 for a detailed account of the play)...115 games played were his most since 2013 when he played in 147...Recorded his 15th career multi-home run game, May 10 vs. DET and his 16th on, May 28 vs. STL...Hit .353/450/.471 while starting in all five games of the 2016 NLDS vs. LAD...Went 2-for-4 with a double, two RBI, one walk and one run scored in Washington's 8-3 win in Game 3 at LAD.

2015

His season was twice interrupted by injury due to plantar fasciitis in his left foot (June 11-July 28) and a left oblique strain (Sept. 7-end of the season)... Clubbed his 10th career walk-off home run, a two-run blast off the right field foul pole in the 10th inning, May 19 vs. NYY (Miller)...It was the first of his 10 walk-off home runs to come in extra innings...Zimmerman's 10 walk-off home runs rank third in National League history behind Stan Musial (12) and Tony Perez (11), according to the Elias Sports Bureau...In addition, his 10 walk-offs are third among active players behind David Ortiz (11) and Albert Pujols (11)...Hit .209/.265/.346 before his DL stint, but .311/.372/.652 with 13 doubles, 11 home runs, 39 RBI and 21 runs scored in 39 games after return...Hit safely in his final 11 games played of 2015, going 20-for-46 (.435) with four doubles, six home runs, 18 RBI and 11 runs scored...Clubbed his 200th career home run (Sept. 2 at STL) during an 11-game span Aug. 23-Sept. 2 in which he collected 23 RBI, the most over an 11 game span in franchise history (Nationals/Expos).

2014

Was limited to just 61 games due to two stints on the disabled list...Fractured his right thumb sliding head first into second base, April 13 at ATL... Returned June 3...Upon return, selflessly shifted to left field to allow Matt Williams flexibility when filling out the lineup card...Did not commit an error in 30 starts in left field...Strained his right hamstring on June 23 on a sprint to first base attempting to beat out a ground ball...Rejoined the Nationals active roster on Sept. 20...Started four games, all in left field...Hit .263 (5-for-19) with a triple, two RBI and a walk upon return...Despite injuries, .790 OPS in 61 games ranked fourth on the Nationals...Played defensively in left field (30 games), at third base (23) and first base (1)...Did not commit an error in left field while connecting on two outfield assists.

2013

Hit 11 homers in September to match Hunter Pence for MLB lead, establish a Nationals record for the ninth month and cap off another strong campaign... Tied for seventh in the NL with a team-leading 26 home runs after being tied for 38th with 15 HR at the completion of play on Sept. 1...15 homers after the All-Star break tied for third in MLB...Paced the Nationals being tied for 38th with 15 HR at the completion of play on Sept. 1...15 homers after the All-Star break tied for third in MLB...Paced the Nationals were hit on the road...Hit his ninth career walk-off homer, July 26 vs. NYM (W2-1)...Hit more home runs against NL East competition (career-high 16) than any player in baseball in 2013...Blasted three home runs to match a Nationals single-game record on May 29 at Oriole Park (Alfonso Soriano 4/21/06 vs. ATL, Adam Dunn 7/7/10 vs. SDP)...Hit .345 in close-and-late situations...Swiped six bases without being caught...Committed 21 errors, but only seven occurred after the All-Star break (as strength in shoulder increased)...Became the first National to play in 1,000 career games on April 12 vs. ATL...Trailing 4-1, laced a three-run double with two outs in the eighth inning to tie the game and set stage for Washington's eventual 6-4 victory at NYM, June 28...Hit fourth career grand slam (off Robbie Erlin) to spark an 11-7 series-sweep clinching win on July 7 vs. SDP.



2012

Managed a sore right shoulder for most of season, but hit 25 home runs and tallied 95 RBI in 145 games to help the Nationals claim their first NL East title...Hit 20 of his 25 homers against right-handers, but his 0PS was higher against southpaws (.861 vs. LHP, .810 vs. RHP)...Started slow, but beginning June 24, hit .321 with 26 doubles, 22 homers, 73 RBI and a .967 OPS in 90 games...In that span (June 24 through season's end), his .967 OPS ranked fifth in MLB among those with elast 300 plate appearances...Recorded career-best .908 OPS at Nationals Park...Recorded 1,000th career hit—a fifth inning single off Guillermo Moscoso—on June 26 at Coors Field...With an eighth-inning sacrifice fly on April 10 at Citi Field, reached the 500-RBI plateau...Hit 10 home runs in July...From Sept. 3-12, recorded at least one RBI in nine straight games...The nine-game RBI streak was the longest ever posted by a D.C.-based player since outfielder John Stone turned the same nine-game trick in 1936 for the AL Nationals...Appearing in the postseason for the first time, went 8-for-21 (.381) with one double, two homers, four RBI and three runs scored in five games of the 2012 NLDS vs. STL.

201

Was limited to 101 games by a left abdominal strain, hit .289 with 21 doubles, 12 home runs and 49 RBI...The abdominal strain required surgery, which was performed by Dr. Bill Meyers in Philadelphia on May 3...Missed six weeks of big league action (58 games)...Began a rehab stint on June 5 and hit .381 (8-for-21) with three doubles, one triple and 3 RBI in six games...Returned to Washington's lineup on June 14 vs. STL...Batted a teambest .314 at Nationals Park...Hit .300-plus against each of the Nationals' four NL East rivals (FLA .375, PHI .323, ATL .316, NYM .306)...On June 14 vs. STL, in his first game back after missing 58 games with a left abdominal injury, laced an opposite-field RBI double in midst of decisive six-run seventh inning, which capped a come-from-behind 8-6 victory...Hit his eighth career game-ending homer, his second such grand slam (also May 13, 2007 vs. FLA), to cap a six-run ninth and a wild 8-4 win vs. PHI on Aug. 19...Posted team season-high 19-game hit streak from July 22-Aug. 11, going 32-for-79 (.405) with six doubles, a triple, a homer, eight RBI and five walks...Recorded the 14th career game-ending plate appearance in a win via Washington's 8-7 victory on Sept. 3 vs. NYM...Blooped a bags-loaded two-run broken-bat single in front of diving right fielder to erase a 7-6 deficit in the victory over the Mets.

2010

Earned his second straight Silver Slugger citation from Louisville Slugger...Hit .300-plus for the first time...Posted career highs in batting (.307), OBP (.388) and OPS (.899) in 2010...Became the first qualified Washington National (2005-present) to hit .300 or better against both left- (.331) and right-handed (.300) pitching in the same season...Ranked among NL leaders in batting average against LHP (7th, .331), game-winning RBI (T7th, 14), OBP (8th), OPS (8th, .899), batting average (8th), runs created/27 (9th, 6.75), batting average with runners on base (9th, .335), slugging percentage (10th, .511), batting average at home (10th, .317) and go-ahead RBI (tied 10th, .26)...Hit two home runs en route to a career-high six RBI-effort in 14-6 win on May 13 at COL...Registered seventh career two-home run effort in an 11-inning, 3-2 setback, May 30 at SDP...The first of those two home runs (off John Garland) was the 100th of his career...Became the second player drafted in 2005 or later to reach the 100-home run plateau (MIL's Ryan Braun was first)...Led off the ninth inning with a game-ending solo shot, his second homer of the game, to power the Nationals to a 6-5 win over the first-place Padres, July 6 at Nationals Park...His game-winning three-run home run in third inning, Aug. 30 at FLA, triggered a 9-3 win and broke a left-field electronic scoreboard that was left reading "Sun Life Stadiu" (the "m" missing).

2009

In a breakout effort, hit .292 with 37 doubles, 33 homers, 106 RBI in 157 games...Earned the Rawlings Gold Glove and claimed his first Silver Slugger at third base...Joined LAD's Matt Kemp as the only two NL players to earn a Gold Glove and Silver Slugger in 2009...Ranked among NL leaders in total chances (MLB-best 459), assists (MLB-best 325) and Ultimate Zone Rating (17.9)...Also led all MLB players with 19 Web Gems and 61 Web Gem points and was subsequently named ESPN's 2009 Web Gem Champion in mid-October...Recorded career highs in most offensive categories, including runs (110), hits (178), home runs, extra-base hits (73), walks (72), total bases (320), OBP (.364), slugging (.525), OPS (.888) and pitches per plate appearance (4.05)...Posted a career-best and MLB season-high 30-game hitting streak from April 8-May 12, going 50-for-131 (.382) with 11 doubles, eight homers, 26 RBI, 11 walks and 26 runs...The 30-gamer was the longest posted in MLB since NYM's Moises Alou's 30-game run in 2007, and the longest by a 38 since George Brett's 30-game hit streak, July 18-Aug. 18, 1980...Was the 26th player to record a hit streak of at least 30 games since Joe DiMaggio's 56-gamer in 1941...Reached base safely in career-high 43 straight games, April 4-May 25, to match SEA's Ichiro Suzuki for longest streak in MLB...Became the first third baseman to represent D.C. in an All-Star Game since Harmon Killebrew (1959)...Became the first National to homer in four straight individual games, Aug. 3-7...From July 27-Aug. 13, hit safely in 16 straight...Coupling the 16- and 30-gamers, became the first big leaguer since ARI's Luis Gonzalez in 1999 to record hit streaks of 30- and 15-plus games in the same year.

2008

After playing all but five games the previous two seasons, battled the first significant injury of career while hitting .283 with 24 doubles, 14 home runs and 51 RBI in 106 games...Missed 48 games from May 26-July 22 with a small labral tear in the left (non-throwing) shoulder...Sustained the injury while sliding head-first into second base, May 18 at BAL...In 56 games after returning from the injury, batted .306 with 13 doubles, six homers and 24 RBI...Endured slow April (.233), but hit .301 with 18 doubles, 11 home runs and 38 RBI in 78 contests thereafter...In the inaugural contest a Nationals Park, March 30, hit game-ending solo shot with two outs in the ninth inning to become just the third player in MLB history to hit a game-ending home run in the first game at a MLB ballpark.

2007

Turned in a solid sophomore season, batting .266 with 43 doubles, 24 home runs and 91 RBI...18 game-winning RBI ranked second in MLB behind only COL's Matt Holliday (19)...Became just the fifth player in franchise annals, the first Washington National, to start 162 games in a season...Started 161 at 3B and one at DH (June 10 at MIN)...Ranked third in the NL (4th in MLB) by hitting .374 against left-handed pitchers...Also ranked among NL leaders in games (tied for first, 162) and at-bats (4th, 653)...Paced all MLB third basemen with 43 doubles, which also tied Ryan Church for team lead...Broke a 3-3 tie with a game-ending grand slam off Jorge Julio on May 12 vs. FLA...The game-ending slam came after nearly three hours of rain delays and actually occurred at 1:42 a.m. on May 13...Two-run shot off David Wells, June 3 vs. SDP, was the first to reach the yellow seats (500 level) at RFK since MLB returned to D.C. in 2005.

2006

Turned in the finest rookie season in the history of the franchise to date...Hit .287 with 47 doubles, three triples, 20 home runs, 110 RBI and 11 stolen bases in 157 games...Finished second in the NL Rookie of the Year balloting, four points behind FLA's Hanley Ramirez...20 home runs matched Brad Wilkerson's 2002 franchise rookie record...One of MLB's top clutch hitters in 2006...Paced MLB with 64 hits with RISP...In all, batted .323 (64-for-198) with RISP, including a .366 (49-for-134) mark from June 6 through the end of the season...110 RBI were the most posted by a rookie since STL's Albert Puiols notched 130 in 2001...Became only the third NL rookie in 53 seasons (beginning with 1954) to post 100 or more RBI (Mike Piazza 112 in 1993) and and Pujols 130 in 2001)...Also became just the fifth rookie since 1988 to record 100 RBI in a season, joining Hideki Matsui (106, 2003), Pujols (130, 2001), Carlos Beltran (108, 1999) and Mike Piazza (112, 1993)...Paced MLB rookies with a franchise-rookie record 25 go-ahead RBI...Also led MLB rookies in RBI, doubles, walks (61) and longest hitting streak (hit .406 [28-for-69] with eight doubles, two homers and 13 RBI in 17 games, June 28-July 18)...29 multi-RBI games were the most posted by an MLB rookie since Pujols tallied 34 in 2001...47 doubles tied for second on the all-time list among rookies joining Pujols (2001), Fred Lynn (1975) and Vada Pinson (1959) behind only Johnny Frederick (52) of the 1929 Brooklyn Robins... Posted a .965 fielding percentage which tied STL's Scott Rolen and CHI's Aramis Ramirez for the NL lead...Set the franchise rookie-record with a 17-game hitting streak, June 28-July 18...Hit .327 and blasted 10 of 20 homers at cavernous RFK...Reached the 100-RBI plateau on Sept. 22 at NYM via a third-inning RBI single off Orlando Hernandez.

Completed a dream season, producing success at the collegiate, Minor League and big league levels...Began the year as the University of Virginia's third baseman...Capped the season as Frank Robinson's starting third baseman in a pennant race...Using wood bats, hit more homers (9) in five weeks of Double-A ball than in three seasons at UVA swinging an aluminum bat...On June 7, was the first draft selection in the history of the Nationals, the fourth-overall selection out of Virginia...Upon being promoted on Sept. 1, he became the second franchise first-rounder to reach the big leagues in the same season he was drafted...Joined Chad Cordero, who pitched for the Expos in August of 2003 after being selected 20th overall in June...Also became the first player to be signed and developed exclusively by the Washington Nationals...In his second at-bat, he collected his first big league hit, a double off Vicente Padilla, Sept. 2 vs. PHI...With the initial hit, he became the youngest franchise player (20 years, 339 days) to record a hit since Vladimir Guerrero in Sept. 1996...Was also the first player from the 2005 Draft to record an MLB hit...In the throes of a Wild Card chase, made his lone Major League start at SS, on Sept. 7 vs. FLA.

PERSONAL =

Ryan Wallace Zimmerman...Following the 2006 season, established the ziMS Foundation, dedicated to the treatment and ultimate cure of Multiple Sclerosis by funding comprehensive support and educational programs...The ziMS Foundation hosts local events in his hometown of Virginia Beach, VA, and in Washington, D.C. to raise funds for the Foundation...Is on the board of the National MS Society and the Washington, D.C. chapter...In 1995, mother, Cheryl, was diagnosed with MS, a chronic and unpredictable disease that affects the central nervous system...In 2016, he donated \$1 million to the University of Virginia's baseball program... A standout at UVA, he hit .393 with six home runs and 59 RBI as a senior in 2005 and helped Virginia earn a second consecutive NCAA berth...Capped his collegiate career as a .355 career hitter with 47 doubles and 140 RBI in three seasons at UVA... Helped the Cavaliers end the program's eight-year postseason void with a pair of NCAA berths (2004, 2005)...Was first UVA player to be selected in first round since 1996 (Seth Greisinger)...With Team USA, was named MVP at the FIFI II World University Games, played during the summer of 2004 in Taiwan...Led or tied for the Team USA club lead in all three triple crown categories, hitting .468 with four homers and 27 RBI...For his efforts, was named USA Baseball's Athlete of the Year in 2004...He and his wife. Heather, have two daughters, Mackenzie and Hayden,

	CAREER TRANSACTIONS	S							CAREER BESTS (cont)
	2005 Selected by	Washing	ton in fir	st round	(4th ove	rall) of	First-Yea	r Player Dra	. 9/2/15 at STL (2)
	2012 Signed a six	-year cor	ntract ex	tension,	Feb. 26.				5/10/16 vs. DET (2)
	2020 Signed as a	free age	nt, Jan. 2	28.					5/28/16 vs. STL (2)
									4/28/17 vs. NYM (2)
	SIGNED BY								6/13/17 vs. ATL (2)
	Alex Smith (Nationals)								7/27/17 vs. MIL (2)
									7/30/17 vs. COL (2)
	CAREER FIELDING								8/9/17 vs. MIA (2)
	YEAR / POS.	PCT.	G	P0	Α	Ε	TC	DP	9/17/17 vs. LAD (2)
	2019 / 1B	.991	44	307	20	3	330	24	9/29/17 vs. PIT (2)
	CAREER / 3B	.957	1133	853	2181	137	3171	229	4/18/18 at NYM (2)
	CAREER / 1B	.993	472	3451	201	26	3678	318	8/11/18 vs. CHI (2)
	CAREER / LF	1.000	31	48	2	0	50	0	4/21/19 at MIA (2)
z I	CAREER / SS	.778	1	3	4	2	9	0	CAREER GRAND SLAMS (6)
ZIMMERMAN									5/12/07 vs. FLA (Julio)
ΣI	CAREER BESTS								8/19/11 vs. PHI (Madson)
ii l	SINGLE-GAME HITS								7/7/13 vs. SDP (Erlin)
ΣΙ	SINGLE-GAME RBI								8/25/15 vs. SDP (Norris)
≧ I	HITTING STREAK					12/09			4/19/17 at ATL (Krol)
7	MULTI-HR GAMES (26).								CAREER PINCH HOMERS (2)
				7 vs. STL 3 at HOU					4/9/17 at PHI (Gomez)
				o at nou 09 at PH					CAREER WALK-OFF HOMERS (11). 6/18/06 vs. NYY (Wang) 7/4/06 vs. FLA (Borowski)
)9 at SF(5/12/07 vs. FLA (Julio)
				19 at SFI 10 at FLA					3/30/08 vs. ATL (Movlan)
				10 at CO					9/6/09 vs. FLA (Oviedo)
				10 at CO 10 at SD					7/6/10 vs. SDP (Gregerson)
) vs. SDF					7/0/10 vs. 50F (diegerson) 7/31/10 vs. PHI (Lidge)
				at FLA					8/19/11 vs. PHI (Madson)
				12 vs. AT					7/26/13 vs. NYM (Hawkins)
				3 at MIA					5/19/15 vs. NYY (Miller)
				vs. CO					8/22/18 vs. PHI (Dominguez)
			0/3/10	y vs. 001	- (2)				W. Z.Z. 10 V3. 1111 (DUIIIII) guez/

PITCHERS (21)	В	Ĭ	HT.	WT.	BIRTHDATE & PLACE	2019 CLUB(S)	W-L	ERA	G	SV	IP	H	BB	SO	SERVIC
BARRETT, Aaron	R	R	6-3	230	1/2/88 Evansville, IN	Washington HAR (AA)	0-0 0-2	15.43 2.75	3 50	0 31	2.1 52.1	5 39	4 16	1 62	2.17
BOURQUE, James	R	R	6-4	215	7/9/93 Ann Arbor, MI	Washington HAR (AA)	0-0 3-0	54.00 1.33	1 14	0 6 3	0.2 20.1	3 17	2 6	0 33	0.0
BRAYMER, Ben	L	L	6-2	220	4/28/94 Baton Rouge, LA	FRE (AAA) HAR (AA) FRE (AAA)	4-1 4-4 0-6	5.56 2.51 7.20	33 13 13	0 0	43.2 79.0 60.0	41 56 81	30 21 35	53 60 47	0.0
CORBIN, Patrick DOOLITTLE, Sean	L L	L	6-3 6-2	210 204	7/19/89 Clay, NY 9/26/86 Rapid City, SD	Washington Washington	14-7 6-5	3.25 4.05	33 63	0 29	202.0 60.0	169 63	70 15	238 66	7.1 7.1
ELÍAS, Roenis	L	L	6-1	205	8/1/88 Guantanamo, Cuba	POT* (A) Washington Seattle	0-0 0-0 4-2	0.00 9.00 3.64	1 4 44	0 0 14	1.0 3.0 47.0	0 5 41	0 1 17	0 2 45	4.0
FEDDE, Erick	R	R	6-4	200	2/25/93 Las Vegas, NV	Washington HAR (AA)	4-2 2-0	4.50 2.55	21 5	0	78.0 24.2	81 18	33 5	41 27	1.0
FINNEGAN, Kyle	R	R	6-2	200	9/4/91 Detroit, MI	FRE (AAA) MID (AA) LV (AAA)	1-1 0-1 3-1	12.60 1.59 2.89	2 21 21	0 9 5	10.0 22.2 28.0	19 16 23	4 7 12	10 36 36	0.0
HARPER, Ryne	R	R	6-3	215	3/27/89 Nashville, TN	Minnesota ROC (AAA)	4-2 0-0	3.81 3.00	61	1 0	54.1 3.0	54 4	10	50 6	1.0
HARRIS, Will HUDSON, Daniel	R R	R R	6-4 6-3	240 225	8/28/84 Houston, TX 3/9/87 Lynchburg, VA	Houston Washington	4-1 3-0	0.93	68 24	6	60.0 25.0	42 18	14 4	62 23	6.1 9.1
McGOWIN, Kyle	R	R	6-3	195	11/27/91 Southampton, NY	Toronto Washington FRE (AAA)	6-3 0-0 7-2	3.00 10.13 3.86	45 7 11	2 1 0	48.0 16.0 60.2	38 22 59	23 4 17	48 18 68	0.0
RAINEY, Tanner	R	R	6-2	235	12/25/92 Folsom, LA	HAR (AA) Washington	1-1 2-3	2.51 3.91	6 52	0	32.1 48.1	22 32	9 38	36 74	0.1
ROSS, Joe	R	R	6-4	220	5/21/93 Berkeley, CA	FRE (AAA) Washington FRE (AAA)	2-2 4-4 2-3	4.00 5.48 4.28	16 27 8	2 0 0	18.0 64.0 40.0	16 74 48	12 33 8	32 57 32	4.0
SÁNCHEZ, Aníbal SCHERZER, Max	R R	R R	6-0 6-3	205 215	2/27/84 Maracay, VEN 7/27/84 St. Louis, MO	Washington Washington	11-8 11-7	3.85 2.92	30 27	0	166.0 172.1	153 144	58 33	134 243	13.0 11.0
STRASBURG, Stephen STRICKLAND, Hunter	R R	R R	6-5 6-3	235 225	7/20/88 San Diego, CA 9/24/88 Thomaston, GA	Washington Washington Seattle	18-6 2-0 0-1	3.32 5.14 8.10	33 24 4	0 0 2	209.0 21.0 3.1	161 20 2	56 8 0	251 15 3	9.1 4.1
SUERO, Wander	R	R	6-4	211	9/15/91 Sabana Larga, DOM	TAC* (AAA) Washington	0-1 0-0 6-9	3.00 4.54	3 78	0	3.1 3.0 71.1	2 64	1 26	4 81	1.1
VOTH, Austin	R	R	6-2	210	6/26/92 Redmond, WA	Washington FRE (AAA) GCL Nationals*	2-1 3-5 0-0	3.30 4.40 0.00	9 12 1	0 0 0	43.2 61.1 2.0	33 68 1	13 15 0	44 68 1	0.1
WILLIAMS, Austen	R	R	6-3	220	12/19/92 Fort Worth, TX	HAR (AA) Washington FRE (AAA) GCL Nationals* HAR* (AA)	1-1 0-0 0-0 0-0 0-1	4.76 162.00 15.43 0.00 10.13	3 2 3 3 5	0 0 0 0	11.1 0.1 2.1 4.0 5.1	11 5 3 4 8	2 1 2 0 3	11 1 3 6 7	1.0
CATCHERS (4)	В	Ī	HT.	WT.	BIRTHDATE & PLACE	2019 CLUB(S)	AVG	G	AB	R	Н	HR	RBI	SB	SERVI
BARRERA, Tres GOMES, Yan	R R	R R	6-0	215 215	9/15/94 Eagle Pass, TX 7/19/87 Sao Paulo, BRA	Washington HAR (AA) Washington	.000 .249 .223	2 101 97	2 357 314	0 42 36	0 89 70	0 8 12	0 46 43	0 1 2	7.0
READ, Raudy	R	R	6-0	220	10/29/93 San José de Ocoa, DOM		.091	6 82	11 306	0 52	1 84	0 20	0 60	0	0.0
SUZUKI, Kurt	R	R	5-11	210	10/4/83 Wailuku, HI	Washington	.264	85	280	37	74	17	63	0	12.1
INFIELDERS (10) CABRERA, Asdrúbal	B S	T R	HT. 6-0	WT. 205	BIRTHDATE & PLACE 11/13/85 Puerto La Cruz, VEN	2019 CLUB(S) Texas	.235	93	323	45 24	76	HR 12	51 40	4 0	SERVI 12.0
CASTRO, Starlin DIFO, Wilmer	R S	R R	6-2 5-11	220 200	3/24/90 Monte Cristi, DOM	Washington Miami Washington	.323 .270 .252	38 162 43	124 636 131	68 15	40 127 33	6 22 2	40 86 8	2	9.1 3.0
on o, milliel	J	ı	J-11	200	4/2/92 Santiago de los Caballeros, DOM	Washington FRE (AAA) GCL Nationals*	.300	61 6	233	48 2	70 1	4	30 2	13 0	3.0
KENDRICK, Howie KIEBOOM, Carter	R R	R R	5-11 6-2	225 210	7/12/83 Jacksonville, FL 9/3/97 Marietta, GA	Washington Washington	.344 .128	121 11	334 39	61 4	115 5	17 2	62 2	2	13.0 0.0
NOLL, Jake	R	R	6-2	215	3/8/94 Punta Gorda, FL	FRE (AAA) Washington	.303 .167 .285	109 8 118	412 12 456	79 1 69	125 2 130	16 0 11	79 2 54	5 0 5	0.0
SANCHEZ, Adrián	R	R	6-0	208	8/16/90 Maracaibo, VEN	FRE (AAA) Washington HAR (AA)	.285 .226 .316	28 69	31 256	3 43	7 81	0	1 36	0 11	1.0
THAMES, Eric TURNER, Trea	L R	R R	5-11 6-2	235 185	11/10/86 San Jose, CA 6/30/93 Boynton Beach, FL	Milwaukee Washington	.247 .298	149 122	396 521	67 96	98 155	25 19	61 57	3 35	4.0 3.1
ZIMMERMAN, Ryan	R	R	6-3	215	9/28/84 Washington, NC	Washington HAR* (AA) POT * (A)	.257 .200 .429	52 7 6	171 20 21	20 0 4	44 4 9	6 0 0	27 1 5	0 0 0	14.0
OUTFIELDERS (5)	В	T	HT.	WT.	BIRTHDATE & PLACE	2019 CLUB(S)	AVG	G	AB	R	Н	HR	RBI	SB	SERVI
EATON, Adam ROBLES, Victor	L R	L R	5-9 6-0	176 205	12/6/88 Springfield, OH 5/19/97 Santo Domingo, DOM	Washington Washington	.279 .255	151 155	566 546	103 86	158 139	15 17	49 65	15 28	7.0 1.0
SOTO, Juan	L	L	6-1	220	10/25/98 Santo Domingo, DOM	Washington	.282	150	542	110	153	34	110	12	1.1
STEVENSON, Andrew	L	L	6-0	192	6/1/94 Lafayette, LA	Washington FRE (AAA)	.367 .334	30 73	30 302	4 50	11 101	6	0 44	0 10	1.0
TAYLOR, Michael A.	R	R	6-4	215	3/26/91 Fort Lauderdale, FL	HAR (AA) Washington	.250 .250	20 53	84 88	12 10	21 22	1 1	5 3	3 6	4.1
						HAR (AA)	.250	20	84	12	21	1	5		3

0.	PITCHERS (11) ABAD, Fernando	B L	I	HT. 6-2	WT. 235	BIRTHDATE & PLACE 12/17/85 La Romana, DOM	2019 CLUB(S) San Francisco	W-L 0-2	ERA 4.15	G 21	SV	IP 13.0	H 9	BB	SO	SERVIC 6.11
							RIC (AA)	1-0	0.00	3	0	6.0	3	1	6	
							SAC (AAA)	2-3	3.07	38	13	44.0	49	4	49	
1	BACUS, Dakota	R	R	6-2	220	4/2/91 Moline, IL	HAR (AA)	0-0	0.00	1	0	1.0	0	0	1	0.00
_	DONNELL D			0.5	040	0.000.001 1/ 80/	FRE (AAA)	5-5	3.58	46	9	55.1	50	28	52	0.00
8	BONNELL, Bryan	L	R	6-5	240	9/28/93 Las Vegas, NV	ARK (AA)	1-0	4.26	10	0	19.0	18	4	19	0.00
							POT (A)	0-1	4.26	4	2	6.1	6	3	5	
							FRE (AAA)	1-0 3-6	6.00 2.83	1 27	0	3.0	5 33	1	3 39	
7	CROWE, Wil	R	R	6-2	228	9/9/94 Kingston, TN	HAR (AA) HAR (AA)	3-6 7-6	3.87	16	0	41.1 95.1	33 85	22	39 89	0.0
	CROWE, WII	п	Л	0-2	220	9/9/94 KillgStoll, TN	FRE (AAA)	0-4	6.17	10	0	54.0	66	26	41	0.00
2	ESPINO, Paolo	R	R	5-10	215	1/10/87 Panama City, PAN	FRE (AAA)	8-4	5.65	17	0	92.1	97	24	93	0.0
-	LOF INO, F AUIU	IV	I	3-10	213	1/10/6/ Fallallia City, FAIN	GCL Nationals*	0-0	4.15	2	0	4.1	4	1	9	0.0
9	FREEMAN, Sam	R	L	5-11	180	6/24/87 Houston, TX	Los Angeles (AL)	0-0	4.13	1	0	2.0	3	2	0	4.0
,	I ILLIVIAN, Jaili	IV	L	J-11	100	0/24/6/ Houstoll, IX	SL (AAA)	1-1	7.01	35	2	52.2	77	29	42	4.0
							FRE (AAA)	0-0	0.00	5	1	6.0	4	1	11	
2	GERMAN, Jhonatan	R	R	6-4	238	1/24/95 Peravia, DOM	HAG (A)	1-1	1.96	12	3	18.1	12	5	22	0.0
	GERMAN, Jilonatan	IX	11	0-4	230	1/24/33 I clavia, Dom	POT (A)	2-2	3.51	23	6	33.1	25	8	27	0.0
							HAR (AA)	2-0	2.08	9	2	13.0	11	1	9	
3	GUERRA, Javy	R	R	6-1	216	10/31/85 Denton, TX	Washington	3-1	4.86	40	1	53.2	55	12	42	4.1
	dozini, sary			0.1		10/01/00 Bollon, 1/1	Toronto	0-0	3.86	11	i	14.0	12	5	15	
							BUF (AAA)	0-1	2.45	5	i	7.1	4	4	6	
)	HERNANDEZ, David	R	R	6-3	245	5/13/85 Sacramento, CA	Cincinnati	2-5	8.02	47	2	42.2	53	20	53	10.0
	,						SWB (AAA)	0-1	7.71	8	0	7.0	5	8	11	
5	QUACKENBUSH, Kevin	R	R	6-4	235	11/28/88 Tampa, FL	OKC (AAA)	2-5	5.06	54	11	58.2	59	16	85	3.0
7	SELF, Derek	R	R	6-3	225	1/14/90 Cave City, KY	FRE (AAA)	4-2	5.91	48	8	74.2	96	16	55	0.0
).	CATCHERS (3)	В	T	HT.	WT.	BIRTHDATE & PLACE	2019 CLUB(S)	AVG	G	AB	R	Н	HR	RBI	SB	SERVIO
)	CASTILLO, Welington	R	R	5-10	215	4/24/87 San Isidro, DOM	Chicago (AL)	.209	72	230	19	48	12	41	0	7.1
							BIR* (AA)	.143	2	7	0	1	0	0	0	
							CHA* (AAA)	.286	3	14	1	4	1	5	0	
1	GUSHUE, Taylor	S	R	6-1	233	12/19/93 Boca Raton, FL	FRE (AAA)	.312	74	263	35	82	11	39	0	0.0
ò	REETZ, Jakson	R	R	6-0	205	1/3/96 Hickman, NE	POT (A)	.253	96	324	54	82	13	55	3	0.0
١.	INFIELDERS (4)	В	T	HT.	WT.	BIRTHDATE & PLACE	2019 CLUB(S)	AVG	G	AB	R	Н	HR	RBI	SB	SERVI
)	GARCÍA, Luis	L	R	6-2	211	5/16/00 New York, NY	HAR (AA)	.257	129	525	66	135	4	30	11	0.0
ò	SNYDER, Brandon	R	R	6-2	215	11/23/86 Las Vegas, NV	FRE (AAA)	.257	116	417	75	107	31	80	3	2.0
5	WARD, Drew	L	R	6-3	231	11/25/94 Leedey, OK	HAR (AA)	.265	53	185	27	49	9	36	0	0.0
							AUB* (A)	.208	7	24	1	5	1	7	0	
							FRE (AAA)	.288	30	111	17	32	8	23	1	
5	WILSON, Jacob	R	R	5-11	219	7/29/90 Bartlett, TN	FRE (AAA)	.310	55	197	40	61	15	48	1	0.0
).	OUTFIELDERS (4)	В	T	HT.	WT.	BIRTHDATE & PLACE	2019 CLUB(S)	AVG	G	AB	R	Н	HR	RBI	SB	SERVIO
7	BONIFÁCIO, Emilio	S	R	5-10	200	4/23/85 Santo Domingo, DOM	DUR (AAA)	.286	76	259	48	74	8	36	15	7.1
9	HERNANDEZ, Yadiel	L	R	5-9	185	10/9/87 Matanzas, Cuba	FRE (AAA)	.323	126	439	87	142	33	90	7	0.0
3	SHUCK, JB	L	L	5-11	195	6/18/87 Westerville, OH	Pittsburgh	.213	27	47	4	10	0	2	1	4.0
							IND (AAA)	.268	53	142	17	38	3	14	3	
9	WILLIAMSON, Mac	R	R	6-4	237	7/15/90 Jacksonville, FL	San Francisco	.118	15	51	3	6	1	7	2	2.0
							SAC (AAA)	.378	23	82	23	31	9	22	1	
							Seattle	.182	25	77	10	14	3	10	0	
							ocattic	.250	2	8	0	2	0	1	0	

In 15 seasons in D.C., 102 players (Ray King and Pete Orr twice) have played in at least one game with the Nationals despite entering that same Spring Training as a nonroster invitee...28 times players have earned spots on the Nationals' Opening Day 25-man roster (designated by [OD])...A closer look:

2005 (7)

INF Carlos Baerga RHP Hector Carrasco OF Jeffrey Hammonds RHP Sun-woo Kim C Keith Osik **INF Rick Short** OF Brandon Watson

NRI HISTOR' 2006 (12)

LHP Micah Bowie LHP Bill Bray SS Royce Clayton [OD] OF Alex Escobar C Wiki Gonzalez RHP Kevin Gryboski C Brandon Harner OF George Lombard RHP Santiago Ramirez RHP Saul Rivera OF Mike Vento 1B Daryle Ward [OD]

2007 (11)

RHP Winston Abreu LHP Mike Bacsik 1B/3B Tony Batista 2B Ronnie Belliard [OD] RHP Jesus Colome [OD] C/1B Robert Fick [OD] INF D'Angelo Jimenez LHP Ray King [OD] LHP Arnie Munoz RHP Jason Simontacchi 1B Dmitri Young [OD]

2008 (10) RHP Collin Balester LHP Michael Hinckley LHP Ray King [OD] LHP Charlie Manning LHP Mike O'Connor INF Pete Orr LHP Odalis Perez [OD] RHP Brian Sanches RHP Steven Shell C Wil Nieves

2009 (11)

C Josh Bard [OD] LHP Jesus Colome INF Alex Cintron LHP Wil Ledezma [OD] RHP J.D. Martin INF Pete Orr OF Jorge Padilla OF Corey Patterson RHP Jorge Sosa RHP Julian Tavarez [OD] RHP Jordan Zimmermann

2010 (7)

RHP Miguel Batista [OD] C Jamie Burke RHP Livan Hernandez RHP Joel Peralta RHP Drew Storen RHP Willy Taveras [OD]

2011 (6)

INF Brian Bixler INF Alex Cora [OD] RHP Chad Gaudin [OD] RHP Ryan Mattheus OF Laynce Nix [OD] 1B/OF Matt Stairs [OD]

2012 (7)

OF Rick Ankiel OF Corey Brown OF Brett Carroll [OD] C Sandy Leon C Carlos Maldonado 1B/OF Xavier Nady [OD] 1B/3B Chad Tracy [OD]

2013 (4)

LHP Fernando Abad RHP Ross Ohlendorf **RHP Tanner Roark INF Zach Walters**

2014 (1) RHP Blake Treinen

2015 (6) INF Emmanuel Burriss OF Reed Johnson [OD] RHP Rafael Martin 1B/OF Clint Robinson [OD] C Pedro Severino

2B Dan Uggla [OD]

2016 (4) RHP Matt Belisle [OD] LHP Sean Burnett RHP Lucas Giolito

OF Chris Heisey [OD] 2017 (6) RHP Matt Albers RHP Erick Fedde INF Grant Green RHP Jeremy Guthrie

OF Andrew Stevenson RHP Jacob Turner

2018 (6)

LHP Tim Collins RHP Jimmy Cordero LHP Tommy Milone C Spencer Kieboom C Miguel Montero [OD] OF Moises Sierra

2019 (4)

RHP Aaron Barrett C Tres Barrera INF Carter Kieboom INF Jake Noll [OD]

NATIONALS MEDICAL TEAM



Dr. Robin West



Harvey Sharman



Dennis Cullen, MD



Bruce Thomas, MD

DR. ROBIN WEST — Lead Team Physician

West is a board-certified orthopaedic and sports medicine surgeon. She joined Inova Medical Group in 2014 and has over 20 years of clinical experience. As President of Inova's Musculoskeletal Service Line and Chairman of Inova Sports Medicine, West directs the clinical, strategic, administrative and academic affairs of the world-class, comprehensive programs. Currently also serving as the Head Team Physician for the Washington Redskins, West previously served as a team physician for the Pittsburgh Steelers, University of Pittsburgh and Carnegie Mellon University. She was an Associate Professor at the University of Pittsburgh and is presently an Associate Professor at the Virginia Commonwealth University School of Medicine and at Georgetown University Medical Center. West serves or has served on the board of directors of the NFL Team Physician's Society, the NFL Combine Medical Committee, the American Orthopaedic Society for Sports Medicine (AOSSM) and also serves on the editorial board Orthopaedics Today. She is an active member in the NFL and MLB Physicians' Societies, American Academy of Orthopaedic Surgeons (AAOS), Arthroscopy Association of North America (AANA), and AOSSM. A native of Southern California, Dr. West resides in Northern Virginia with her husband, two daughters and two dogs.

HARVEY SHARMAN =

Executive Director, Medical Services

Sharman, a physiotherapist, enters his fourth season with the Nationals. Sharman came to Washington after 15 years with the Leeds United Football Club in the UK, the final eight as the organization's Director of Sports Medicine/Science. Sharman began with Leeds as an assistant physiotherapist, but evolved into the head of the organization's medical department. During his time with Leeds, Sharman focused on movement dysfunction, and, subsequently, the development of injury-prevention strategies. With Leeds, Sharman oversaw an injury reduction of over 50 percent, including a significant drop in soft-tissue injuries (muscular/ligament/tendon injuries).

DENNIS CULLEN, MD =

Team Physician & Head Internist

Entering his 14th season as the Washington Nationals Team Physician and Head Internist, Dr. Dennis Cullen is a native Washingtonian who attended Georgetown Prep and Bucknell University. He is a graduate of Georgetown University Medical School and did his post-graduate medical training in Internal Medicine at Dartmouth/Mary Hitchcock Medical Center and Georgetown University Medical Center. Cullen is Board Certified in Internal Medicine. He served as Chief Medical Officer of the Drug Enforcement Administration and subsequently enjoyed a four-year tenure with the National Health Service in rural West Virginia. He is currently in Private Practice in Bethesda, MD where he practices with his two brothers — Dr. Edward T. Cullen and Dr. Collin D. Cullen — and Dr. Charles Umosella. Cullen is also a Clinical Instructor on the Medical Staff of Georgetown University Medical Center and Sibley Memorial Hospital in Washington, DC.

BRUCE THOMAS, MD =

Team Physician, Minor League & Florida Operations

Dr. Bruce Thomas enters his 15th season with the Washington Nationals. Thomas joined the franchise when hired by the Montreal Expos in 2003 after spending the previous nine years with the Florida Marlins, where he earned a World Series ring in 1997. A board-certified physician in both Sports Medicine and Family Practice, he has served in various roles for Major League Baseball, including the 2006 and 2009 World Baseball Classics. In November of 2012, Thomas worked as the MLB Venue Physician for the WBC Qualifier in Taiwan. Thomas is also the Medical Director of the Ladies Professional Golf Association (LPGA). Thomas is a graduate of Tulane University, where he lettered in baseball for the Green Wave.

NATIONALS MEDICAL TEAM









Paul Lessard Da

Dale Gilbert

Greg Barajas

Mark Campbell

PAUL LESSARD — Director, Athletic Training

Lessard returns to the Nationals for his fifth season, coming to Washington after six seasons as the Cincinnati Reds' Head Athletic Trainer. With 23 years of experience as a Head Athletic Trainer in the Major Leagues, Washington is Lessard's fourth Major League organization, having worked with the Arizona Diamondbacks (1998-2005), and Boston Red Sox (2006-2009), in addition to the Reds (2010-2015). He has been selected to represent the National League at the MLB All-Star game three times (2012, 2015, 2018). Lessard, a 1986 graduate of Northeastern University, spent 10 years as an Athletic Trainer for Boston University (1988-94) and the College of Holy Cross (1994-97). Before he was hired by BU, he spent two summers as Assistant Athletic Trainer for the NFL's Atlanta Falcons (1985-86) and two seasons with the New York Yankees' Class-A Ft. Lauderdale affiliate (1987-88). Lessard resides in Glendale, Ariz., with his wife, Lisa, their three daughters: Nicole, Grace, and Anne, and their granddaughter Natalie.

DALE GILBERT Head Athletic Trainer

Gilbert enters his fifth season with the Nationals as an Athletic Trainer. Gilbert came to D.C. after five seasons with the Texas Rangers, the final four as the club's medical coordinator. Gilbert originally joined the Rangers as the organization's rehab coordinator in 2011. Before heading to Texas, Gilbert spent eight seasons with the Kansas City Royals (2003-10), where he held the positions of athletic trainer, medical coordinator and rehab coordinator. Gilbert spent six seasons (1997-2002) working as an athletic trainer in the Arizona Diamondbacks organization before joining the Royals. The Montana native earned his degree in exercise science and physical education, with a minor in Spanish, from Arizona State University. Gilbert resides in Burke, VA with his wife, Susan, and their daughter, Kiley.

GREG BARAJAS — Athletic Trainer

Barajas returns for his fifth season with the Nationals, joining the team in D.C. after four seasons in the Milwaukee Brewers organization. From 2012-15 Barajas worked with newly drafted players and rehabilitated players out of the Brewers spring training complex in Phoenix, AZ. Barajas was also with Milwaukee from 1998-2004. Prior to rejoining the Brewers, Barajas spent two seasons as the assistant athletic trainer for the Boston Red Sox from 2010-11, and as the athletic trainer for Boston's Triple-A affiliate from 2005-09. The International League's Athletic Trainer of the Year in 2007, Barajas also won California League Trainer of the Year honors in 2001. A graduate of Metropolitan State University of Denver, with a bachelor's degree in sports medicine, he earned his master's degree in sport management from Northern Colorado University. Barajas is a certified member of the National Athletic Trainers' Association. Greg and his wife, Heather, have a daughter, Ava, and son, Zachary. They reside in Peoria, Arizona.

MARK CAMPBELL — Director, Mental Conditioning

Campbell is beginning his fifth season as the Director of Mental Conditioning for the Nationals, serving the players and coaches on the Major League team, as well as in the Player Development system. Internationally-known as a leading sport/performance psychology consultant, Campbell has worked with elite athletes at every level of competition, and has devoted much of his professional life to working with the United States Armed Forces. In 2007, Campbell began serving as the Master Trainer for the United States Army's Performance Psychology and Resilience programs. In that role, he was the liaison to the Warrior in Transition Command (WTC) mission, serving all U.S. Army wounded, ill or injured soldiers and their families. He is the Owner of Campbell Performance, a performance and wellness consulting company, focusing on empowering performers of all types to be at their best, when it matters most. A recognized mindfulness practitioner, Campbell focuses on helping individuals create awareness and enhance performances in all domains of life. He brings all of his experience to the Nationals, helping to enhance mental and emotional performances on and off the field. Campbell is also a member of the Professional Baseball Performance Psychology Group (PBPPG). He holds a Bachelor of Arts (English & Communications, Florida State University), Bachelor of Science (Exercise Science/Sports Medicine, University of West Florida) and a Master's degree (Sport and Exercise Psychology, University of Tennessee). He is currently completing his Ph.D. in Health Promotion and Wellness from Rocky Mountain University of Health Professions.

NATIONALS MEDICAL TEAM



Matt Eiden



Brett Henry



Patrick Panico

MATT EIDEN Head Strength & Conditioning Coach

Eiden, a nine-year member of the Nationals' strength and conditioning team, enters his fifth season as the Nationals' Head Strength and Conditioning Coach. Eiden, who previously served as the Nationals' Assistant Strength and Conditioning Coach from 2011-2015, as well as their Strength and Conditioning Intern from 2009-2010, is a Certified Strength and Conditioning Specialist. A graduate of St. John's College High School in Washington, D.C., Eiden played baseball and earned a degree in Business Management from Mount St. Mary's University (MD) before playing independent professional baseball in the Arizona Winter League and in Galveston, Tex. Eiden lives in Hilton Head, SC., with his wife, Ashley.

BRETT HENRY =

Assistant Strength & Conditioning Coach

Henry is in his 11th season in the Nationals organization, his fourth as Assistant Strength & Conditioning Coach at the Major League level. The previous four seasons, Henry served as the Strength & Conditioning coach at Triple-A Syracuse, and prior to that held the same position in one-year stints at Single-A Potomac (2012), Double-A Harrisburg (2011) and Short-Season Single-A Vermont (2010). Henry is a Certified Strength and Conditioning Specialist through the NSCA and holds various other professional certifications, most notably through NASM and USAW. A graduate of Corvallis High School in Corvallis, Mont., Henry played two years of collegiate baseball at Spokane Falls Community College. He finished his undergraduate studies at Washington State University where he graduated Magna Cum Laude with a Bachelor of Science in Exercise Science. Henry earned a Masters Degree in Athletes Performance and Injury Prevention from California University of Pennsylvania. Henry resides in Orlando, Fla., with his wife, Darlene.

PATRICK PANICO -

Corrective Exercise Specialist

Patrick returns for his fifth season in the role of Corrective Exercise Specialist and has been with the Nationals since the start of the 2013 season. He has worked as a massage therapist/strength coach for over 25 years. He is the founder of SPORTSFITMYC Integrated Conditioning Specialists in New York City. His professional baseball resume also includes four years in the Arizona Diamondbacks organization as a Minor League Strength & Conditioning coach. Patrick is licensed massage therapist, Active Release Technique Therapist, Certified Strength Coach and Red Cord practitioner. In addition, he holds a degree in Exercise Science from the University of Illinois.

MEDICAL CONSULTANTS



Dr. Hirad Bagy, D.C.; Chiropractor



Dr. Hugo Bonilla, DDS, MS; Dentist



Frank Jans; EAP Coordinator



Seth Blee, Physical Therapist



Dr. Keith Smithson; Director, Visual Performance



Sue Saunders Bouvier, MS, RD; Nutritionist

2019 SEASON IN REVIEW





NAIIONALS	PHILANTHROPIES	
FRONI OFFICE	OWNERSHIP '	
MANAGER	COACHING STAFF OWNERSHIP	
ארבוע	PLATERS	
2019 PI AVEDS	IN REVIEW PLATERS	

2	019 D	AY-	BY-D	AY								
G#	Date	at/vs.	OPP	W/L	Score	Record	POS GB/GA	WP	LP	SAVE	Att	Total Home
1	Mar 28 Mar 29		NYM	L **** Off Day ****	0-2	0-1 0-1	T3 -1 T3 -1	J. deGrom	M. Scherzer	E. Diaz	42,263	42,263 42,263
2	Mar 30		NYM	L	8-11	0-2	T4 -2	J. Wilson	T. Rosenthal	E. Diaz	33,765	76,028
3	Mar 31 Apr 1		NYM	W **** Off Day ****	6-5	1-2 1-2	4 -2 4 -2 T4 -3	S. Doolittle	J. Wilson		23,430	99,458 99,458
4 5	Apr 2 Apr 3		PHI PHI	L W	2-8 9-8	1-3 2-3	T4 -3 T3 -2.5	Z. Eflin S. Doolittle	M. Scherzer D. Robertson		35,920 23,050	135,378 158,428
6	Apr 4	at	NYM	W	4-0	3-3 3-3	T3 -1.5	S. Strasburg	N. Syndergaard		44,424	158,428
7	Apr 5 Apr 6	at	NYM	**** Off Day **** L	5-6	3-4	4 -2 4 -2.5	J. Familia	T. Sipp	E. Diaz	35,156	158,428 158,428
8	Apr 7 Apr 8	at at	NYM PHI	W	12-9 3-4	4-4 4-5	4 -2 4 -3	M. Scherzer S. Dominguez	Z. Wheeler A. Sanchez	P. Neshek	40,681 28,212	158,428 158,428
10 11	Apr 9 Apr 10	at at	PHI PHI	W W	10-6 (10) 15-1	5-5 6-5	4 -2 4 -1	S. Doolittle J. Hellickson	J. Alvarez N. Pivetta		38,073 30,805	158,428 158,428
	Apr 11	at		**** Off Day ****		6-5	4 -1.5					158.428
12 13	Apr 12 Apr 13		PIT PIT	L W	3-6 (10) 3-2	6-6 7-6	4 -2.5 4 -1.5	N. Burdi W. Suero	M. Grace R. Rodriguez	F. Vazquez S. Doolittle	27,084 32,103	185,512 217,615
14	Apr 14 Apr 15		PIT	L **** Off Day ****	3-4	7-7 7-7	4 -2 4 -2	F. Vazquez	W. Suero		22,347	239,962 239,962
15	Apr 16		SF	L '	3-7	7-8	4 -2.5	D. Rodriguez	S. Strasburg		22,334	262,296
16 17	Apr 17 Apr 18		SF SF	W W	9-6 4-2	8-8 9-8	4 -2.5 3 -1.5	J. Hellickson P. Corbin	J. Samardzija D. Pomeranz	S. Doolittle	22,611 26,085	284,907 310,992
18 19	Apr 19 Apr 20	at at	MIA MIA	L L	2-3 3-9	9-9 9-10	T3 -1.5 4 -2.5	C. Smith J. Urena	A. Sanchez M. Scherzer	S. Romo	8,199 9,910	310,992 310,992
20	Apr 21	at	MIA	W	5-0	10-10	4 -1.5	S. Strasburg	T. Richards		7,412	310,992
21 22	Apr 22 Apr 23	at at	COL	L W	5-7 6-3	10-11 11-11	4 -1.5 T3 -1.5	S. Oh P. Corbin	W. Suero J. Hoffman	W. Davis S. Doolittle	20,517 24,456	310,992 310,992
23	Apr 24 Apr 25	at	COL	**** Off Day ****	5-9	11-12 11-12	4 -1.5 4 -1.5	G. Marquez	A. Sanchez	W. Davis	33,135	310,992 310,992
24	Apr 26		SD	L .	3-4	11-13	4 -2	C. Stammen	S. Doolittle	K. Yates	27,193	338,185
25 26	Apr 27 Apr 28		SD SD		3-8 (10) 7-6 (11)	11-14 12-14	4 -3 4 -3	L. Perdomo J. Miller	W. Suero M. Wisler		35,422 30,186	373,607 403,793
27	Apr 29		STL STL	L	3-6 2-3	12-15	4 -3.5	M. Wacha A. Wainwright	P. Corbin	J. Hicks A. Miller	17,890 19,753	421,683 441,436
28 29	Apr 30 May 1		STL	L L	1-5	12-16 12-17	4 -3.5 4 -4.5	M. Mikolas	A. Sanchez M. Scherzer		22,157	463,593
30 31	May 2 May 3	at	STL	W	2-1 2-4	13-17 13-18	4 -4 4 -5	S. Strasburg S. Dominguez	D. Hudson D. Jennings	S. Doolittle H. Neris	24,338 33,125	487,931 487,931
32	May 4	at	PHI	W	10-8	14-18	4 -4	T. Sipp	A. Morgan	S. Doolittle	43,319	487,931
33 34	May 5 May 6	at at	PHI MIL	L L	1-7 3-5	14-19 14-20	4 -5 4 -5	Z. Eflin A. Claudio	A. Sanchez D. Jennings	J. Guerra	40,497 29,299	487,931 487,931
35 36	May 7 May 8	at at	MIL MIL	L	0-6 3-7	14-21 14-22	4 -6 4 -7	F. Peralta B. Woodruff	S. Strasburg J. Hellickson	J. Hader	31,023 30,333	487,931 487,931
37	May 9	at	LAD	W	6-0	15-22	4 -6.5	P. Corbin	R. Hill		42,851	487,931
38 39	May 10 May 11	at at	LAD LAD	L W	0-5 5-2	15-23 16-23	4 -6.5 4 -6.5	K. Maeda M. Scherzer	A. Sanchez P. Baez	J. Urias S. Doolittle	43,533 53,647	487,931 487,931
40	May 12 May 13	at	LAD	**** Off Day ****	0-6	16-24 16-24	4 -7.5 4 -8	H. Ryu	S. Strasburg		45,667	487,931 487,931
41	May 14		NYM	L '	2-6	16-25	4 -8	N. Syndergaard	J. Hellickson		23,315	511,246
42 43	May 15 May 16		NYM NYM	W W	5-1 7-6	17-25 18-25	4 -7 4 -6	P. Corbin D. Jennings	W. Font Z. Wheeler	S. Doolittle	29,673 28,807	540,919 569,726
44 45	May 17		CHC	Ľ W	6-14 5-2	18-26 19-26	4 -7 4 -7	C. Hamels	M. Scherzer J. Lester		33,296	603,022 640,604
46	May 18 May 19		CHC	L	5-6	19-27	4 -8	S. Strasburg K. Hendricks	J. Hellickson	S. Doolittle S. Cishek	37,582 23,244	663,848
47 48	May 20 May 21	at at	NYM NYM	L L	3-5 5-6	19-28 19-29	4 -9 4 -9	D. Gagnon E. Diaz	P. Corbin T. Rainey	E. Diaz	22,335 24,631	663,848 663,848
49	May 22	at	NYM	L	1-6	19-30	4 -9	D. Gagnon	K. Barraclough	F D:	27,188	663,848
50 51	May 23 May 24	at	NYM MIA	L W	4-6 12-10	19-31 20-31	4 -10 4 -10	R. Gsellman K. Barraclough	W. Suero N. Anderson	E. Diaz S. Doolittle	29,962 29,173	663,848 693,021
52 53	May 25 May 26		MIA MIA	W W	5-0 9-6	21-31 22-31	4 -10 4 -9	P. Corbin E. Fedde	S. Alcantara C. Smith		33,163 26,365	726,184 752,549
54	May 27		MIA	L	2-3	22-32	4 -9.5	J. Urena	K. Barraclough	S. Romo	21,048	773,597
55 56	May 28 May 29	at at	ATL ATL	W W	5-4 14-4	23-32 24-32	4 -9.5 4 -9.5	S. Strasburg A. Sanchez	M. Fried K. Gausman	S. Doolittle K. McGowin	27,573 37,726	773,597 773,597
57	May 30 May 31	at	CIN	**** Off Day ****	3-9	24-32 24-33	4 -9 4 -9	T. Mahle	P. Corbin		24,358	773.597
58	Jun 1	at	CIN	W	5-2	25-33	4 -8	T. Rainey	T. Roark	S. Doolittle	27.748	773,597 773,597
59	Jun 2 Jun 3	at	CIN	W **** Off Day ****	4-1	26-33 26-33	4 -7 4 -6.5	M. Scherzer	S. Gray	S. Doolittle	22,801	773,597 773,597
60 61	Jun 4 Jun 5		CHW	W	9-5 6-4	27-33 28-33	4 -6.5 4 -6.5	S. Strasburg S. Doolittle	R. Lopez A. Colome	S. Doolittle	32,513 28,910	806,110 835,020
62	Jun 6	at	SD	L	4-5	28-34	4 -7	J. Lucchesi	P. Corbin	K. Yates	19.908	835,020
63 64	Jun 7 Jun 8	at at	SD SD	L W	4-5 4-1	28-35 29-35	4 -8 4 -8	A. Warren M. Scherzer	S. Doolittle E. Lauer	S. Doolittle	21,645 30,319	835,020 835,020
65	Jun 9	at	SD	W	5-2	30-35	4 -7	S. Strasburg	C. Stammen	2. 2 2011110	30,518	835,020
66 67	Jun 10 Jun 11	at at	CHW	W L	12-1 5-7	31-35 31-36	4 -6 4 -7	A. Sanchez E. Marshall	O. Despaigne P. Corbin	A. Colome	16,305 16,790	835,020 835,020
68	Jun 12 Jun 13		ARI	**** Off Day **** L	0-5	31-36 31-37	4 -7.5 4 -8.5	Z. Greinke	E. Fedde		24,909	835,020 859,929
69	Jun 14		ARI	W	7-3	32-37	4 -8.5	M. Scherzer	R. Ray		29,853	889,782
70 71	Jun 15 Jun 16		ARI ARI	L W	3-10 15-5	32-38 33-38	4 -8.5 4 -8.5	Y. Hirano A. Sanchez	S. Strasburg A. Bradley		38,044 29,032	927,826 956,858
	Jun 17 Jun 18		PHI PHI	***GAME I	POSTPONED	BY RAIN	(TO BE MADE UP AS	S A PART OF A SPLIT DH 6/19)*** S A PART OF A SPLIT DH 9/24)***	•			956,858 956,858
72	Jun 19 #1		PHI	W	6-2	34-38	3	P. Corbin	Z. Eflin		17,961	974,819
73 74	Jun 19 #2 Jun 20		PHI PHI	W W	2-0 7-4	35-38 36-38	3 -8 3 -7.5	M. Scherzer J. Guerra	J. Arrieta N. Pivetta	S. Doolittle S. Doolittle	24,220 31,329	999,039 1,030,368
75	Jun 21		ATL ATL	W	4-3 9-13	37-38 37-39	3 -6.5 3 -7.5	S. Strasburg	D. Keuchel	W. Suero	34,212	1,064,580
76 77	Jun 22 Jun 23		ATL	L L	9-13 3-4 (10)	37-40	3 -8.5	A. Minter A. Minter	J. Ross T. Rainey	L. Jackson	37,492 34,256	1,102,072 1,136,328
78	Jun 24 Jun 25	at	MIA	**** Off Day **** W	6-1	37-40 38-40	3 -8 3 -8	M. Scherzer	T. Richards		7.327	1,136,328 1,136,328
78 79	Jun 26	at	MIA	W	6-1 7-5	39-40	3 -8	P. Corbin	Z. Gallen	S. Doolittle	7,327 6,276	1,136,328
80	Jun 27	at	MIA	W	8-5	40-40	3 -7	S. Strasburg	S. Alcantara		7,751	1,136,328

2	019 D	AY-	BY-D/	ΑY										
6# 81 82 83	Date Jun 28 Jun 29 Jun 30	at/vs. at at at at	OPP DET DET DET	W/I W L W		3-1 5-7 2-1	Record 41-40 41-41 42-41	90S 3 3 3	GB/GA -7 -8 -7	WP A. Sanchez V. Alcantara M. Scherzer	LP D. Norris T. Rainey J. Jimenez	SAVE F. Rodney S. Greene S. Doolittle	Att 20,877 27,716 21,052	Total Home 1,136,328 1,136,328 1,136,328
84 85 86 87 88 89	Jul 1 Jul 2 Jul 3 Jul 4 Jul 5 Jul 6 Jul 7		MIA MIA MIA KC KC KC	**** Off D W W W L W W	4	3-2 3-1 5-2 -7 (11) 6-0 5-2	42-41 43-41 44-41 45-41 45-42 46-42 47-42	3 3 2 3 2 2	-7 -6 -6 -6 -7 -6 -6	S. Doolittle S. Strasburg A. Sanchez B. Flynn M. Scherzer S. Doolittle	J. Quijada S. Alcantara E. Hernandez J. Venters G. Sparkman J. Diekman	S. Doolittle F. Rodney W. Peralta	21,361 25,483 27,350 25,213 27,863 21,873	1,136,328 1,157,689 1,183,172 1,210,522 1,235,735 1,263,598 1,285,471
90 91 92	Jul 8 Jul 12 Jul 13 Jul 14	at at at	PHI PHI PHI PHI	AR BREAK (AII-S W W L		played, 7/ 4-0 4-3 3-4	9 at CLE 48-42 49-42 49-43	2 2 2	AL 4, NL 3 -6 -6 -7	S. Strasburg W. Suero H. Neris	N. Pivetta H. Neris M. Grace	S. Doolittle	42,318 43,732 43,075	1,285,471 1,285,471 1,285,471 1,285,471
93 94 95 96 97 98	Jul 15 Jul 16 Jul 17 Jul 18 Jul 19 Jul 20 Jul 21	at at at at at at	BAL BAL ATL ATL ATL ATL	**** Off D W L W L W		8-1 2-9 13-4 3-4 5-3 1-7	49-43 50-43 50-44 51-44 51-45 52-45 52-46	2 2 2 2 2 2 2 2	-7.5 -6.5 -6.5 -5.5 -6.5 -5.5	A. Voth G. Ynoa S. Strasburg L. Jackson A. Sanchez K. Gausman	A. Wojciechowski W. Suero K. Wright F. Rodney M. Soroka J. Ross	M. Givens S. Doolittle	23,362 20,786 39,363 39,344 42,467 31,848	1,285,471 1,285,471 1,285,471 1,285,471 1,285,471 1,285,471 1,285,471
99 100 101 102 103 104 105 106 107 108	Jul 22 Jul 23 Jul 24 #1 Jul 24 #2 Jul 25 Jul 26 Jul 27 Jul 28 Jul 29 Jul 30 Jul 31	al	COL COL COL COL LAD LAD LAD LAD ATL ATL	* W W W L L L W W	4	1-7 OSTPONED 11-1 3-2 2-0 7-8 2-4 3-9 11-4 6-3 8-11 -5 (10)	53-46 54-46 55-46 55-47 55-48 55-49 56-49 57-49 57-50 57-51	2 2 2 2 2 2 2 2 2 2 2 2 2 2 2 2 2 2 2	-4 -5.5 -4 -4.5 -5.5 -6.5 -5.5 -4.5 -5.5 -6.5	N. Gausman S A PART OF A SPLIT DH 7/24)** S. Strasburg W. Suero P. Corbin J. Diaz J. Kelly C. Kershaw S. Strasburg P. Corbin J. Teheran S. Newcomb		S. Doolittle S. Doolittle W. Davis K. Jansen J. Tomlin	22,612 14,628 23,843 26,831 37,491 39,616 32,425 24,292 26,566 31,576	1,285,471 1,308,083 1,322,711 1,346,554 1,373,385 1,410,876 1,450,492 1,482,917 1,507,209 1,533,775 1,565,351
109 110 111 112 113 114	Aug 1 Aug 2 Aug 3 Aug 4 Aug 5 Aug 6 Aug 7 Aug 8	at at at at at at	ARI ARI ARI SF SF SF	**** Off D W L L W W W W **** Off D		3-0 7-18 5-7 4-0 5-3 4-1	57-51 58-51 58-52 58-53 59-53 60-53 61-53 61-53	T2 2 T2 T2 T2 T2 2 2	-7 -6 -7 -7 -6 -6 -6 -5.5	J. Ross R. Ray Y. Hirano E. Fedde A. Sanchez J. Ross	A. Young S. Strasburg W. Suero J. Samardzija C. Menez S. Anderson	S. Doolittle A. Bradley S. Doolittle	24,298 33,966 22,976 32,366 31,628 30,958	1,565,351 1,565,351 1,565,351 1,565,351 1,565,351 1,565,351 1,565,351
115 116 117 118 119	Aug 9 Aug 10 Aug 11 Aug 12 Aug 13	at at at	NYM NYM NYM CIN CIN	L L W W		6-7 3-4 7-4 7-6 3-1	61-54 61-55 62-55 63-55 64-55	2 2 2 2 2	-6.5 -6.5 -6.5 -6	L. Avilan S. Lugo M. Grace E. Fedde J. Ross	S. Doolittle F. Rodney R. Gsellman A. DeSclafani A. Wood	S. Doolittle S. Doolittle D. Hudson	39,602 43,875 41,000 22,394 30,130	1,565,351 1,565,351 1,565,351 1,587,745 1,617,875
120 121 122	Aug 14 Aug 15 Aug 16 Aug 17		CIN MIL MIL	**** Off D W L W	ay ****	17-7 2-1 -15 (14)	65-55 65-55 66-55 66-56	2 2 2 2 2	-6 -5.5 -4.5 -5.5	S. Strasburg H. Strickland J. Guerra	T. Bauer J. Guerra J. Guerra	J. Guerra S. Doolittle	23,596 30,091 36,953	1,641,471 1,641,471 1,671,562 1,708,515
123 124 125 126 127 128 129 130	Aug 18 Aug 19 Aug 20 Aug 21 Aug 22 Aug 23 Aug 24 Aug 25	at at at at at at at	MIL PIT PIT PIT CHC CHC CHC	W L W W W	7	16-8 13-0 1-4 11-1 7-1 9-3 7-2 '-5 (11)	67-56 68-56 68-57 69-57 70-57 71-57 72-57 73-57	2 2 2 2 2 2 2 2 2 2	-5.5 -5 -6 -6 -6 -6 -6	E. Fedde J. Guerra F. Vazquez P. Corbin H. Strickland A. Sanchez W. Suero D. Hudson	C. Anderson T. Williams W. Suero J. Musgrove S. Brault J. Lester J. Quintana T. Chatwood		30,571 11,284 10,449 10,577 10,587 39,889 40,658 40,518	1,739,086 1,739,086 1,739,086 1,739,086 1,739,086 1,739,086 1,739,086
131 132	Aug 26 Aug 27 Aug 28 Aug 29		BAL BAL	**** Off D L W **** Off D	ay ****	0-2 8-4	73-57 73-58 74-58 74-58	2 2 2 2 2 2 2	-5.5 -5.5 -5.5 -5.5	A. Brooks W. Suero	P. Corbin A. Wojciechowski	M. Givens	24,946 25,174	1,739,086 1,764,032 1,789,206 1,789,206
133 134 135 136 137 138	Aug 30 Aug 31 Sep 1 Sep 2 Sep 3 Sep 4		MIA MIA MIA NYM NYM NYM	W W L W		7-6 7-0 9-3 3-7 11-10 4-8	75-58 76-58 77-58 77-59 78-59 78-60	2 2 2 2 2 2	-5.5 -5.5 -5.5 -6.5 -6.5	D. Hudson S. Strasburg P. Corbin N. Syndergaard J. Guerra Z. Wheeler	R. Stanek P. Lopez C. Smith J. Ross E. Diaz A. Sanchez		26,201 27,539 29,345 25,329 20,759 20,237	1,815,407 1,842,944 1,872,297 1,897,620 1,918,379 1,938,610
139 140 141 142	Sep 5 Sep 6 Sep 7 Sep 8 Sep 9	at at at at	ATL ATL ATL ATL	L L L W **** Off D		2-4 3-4 4-5 9-4	78-61 78-62 78-63 79-63 79-63	2 2 2 2 2	-8 -9 -10 -9	M. Fried D. Keuchel J. Teheran M. Scherzer	S. Strasburg P. Corbin A. Voth M. Soroka	S. Greene M. Melancon	28,831 37,181 40,467 31,789	1,938,610 1,938,610 1,938,610 1,938,610 1,938,610
143 144 145 146 147	Sep 10 Sep 11 Sep 12 Sep 13	at at at	MIN MIN MIN ATL ATL	L W W L L		0-5 6-2 12-6 0-5 1-10	79-64 80-64 81-64 81-65 81-66	2 2 2 2 2	-9.5 -9.5 -8.5 -9.5 -10.5	J. Berrios S. Strasburg P. Corbin M. Soroka	A. Sanchez M. Perez K. Gibson M. Scherzer W. Suero		24,813 20,062 19,167 39,730 39,664	1,938,610 1,938,610 1,938,610 1,978,340
147 148 149 150 151	Sep 14 Sep 15 Sep 16 Sep 17 Sep 18 Sep 19	at at at	ATL STL STL STL	W L W L **** Off D		7-10 7-0 2-4 6-2 1-5	82-66 82-67 83-67 83-68 83-68	2 2 2 2 2	-10.5 -9.5 -10 -9 -9	M. Foltynewicz A. Sanchez D. Hudson P. Corbin A. Wainwright	M. Fried S. Doolittle M. Mikolas M. Scherzer	C. Martinez D. Hudson C. Martinez	29,350 42,812 44,061 37,669	2,018,010 2,047,360 2,047,360 2,047,360 2,047,360 2,047,360
152 153 154 155	Sep 20 Sep 21 Sep 22 Sep 23	at at at	MIA MIA MIA PHI	W W L	1	6-4 0-4 (10) 3-5 7-2	84-68 85-68 85-69 86-69	2 2 2 2	-9.5 -9.5 -9.5 -9.5	A. Sanchez W. Suero J. Garcia P. Corbin	R. Dugger J. Urena W. Suero Z. Eflin	D. Hudson J. Brigham	12,775 18,085 19,709 19,788	2,047,360 2,047,360 2,047,360 2,067,148
156 157 158 159 160 161 162	Sep 24 #1 Sep 24 #2 Sep 25 Sep 26 Sep 27 Sep 28 Sep 29		PHI PHI PHI CLE CLE CLE	W W W W W		4-1 6-5 5-2 6-3 8-2 10-7 8-2	87-69 88-69 89-69 90-69 91-69 92-69 93-69	2 2 2 2 2 2 2 2 2	-7.5 -7.5 -7 -6 -5 -4	T. Rainey M. Scherzer A. Sanchez S. Strasburg A. Voth D. Hudson J. Ross	A. Vincent A. Nola M. Morin J. Vargas N. Goody A. Plutko M. Clevinger	D. Hudson D. Hudson S. Doolittle D. Hudson	23,442 22,214 22,091 22,253 27,434 38,435 36,764	2,090,590 2,112,804 2,134,895 2,157,146 2,184,582 2,223,017 2,259,781

NATIONALS NEWS

THE 2019 SEASON =

The Washington Nationals completed their 15th season of baseball as the winners of the top Wild Card and second in the National League East... This marked the Nationals fifth Postseason appearance and first as one of two National League Wild Card winners.

- The Washington Nationals went 93-69 (.574), finishing the 2019 season with a winning record for the eighth consecutive season...Only the New York Yankees (27 seasons), St. Louis Cardinals (12 seasons) and the Los Angeles Dodgers (9 seasons) have longer active consecutive winning streaks in Maior League Baseball.
- Since 2012, the Nationals are 730-566 (.562), the second-best regular season record in Major League Baseball over this span...The Los Angeles Dodgers have the best record (757-540, .584) since 2012.

12 UNDER .500 TO... =

The Nationals became the ninth team in Major League Baseball history to come back from 12 games under .500 (19-31) to make the Postseason, according to the *Elias Sports Bureau...*In addition, their 93 wins were the most for a team that was 12 games under .500 at any point since the 1914 Boston Braves finished 94-59 after being 28-40 at one point.

MAY 24 AND EVERYTHING AFTER =

The Nationals took the field at Nationals Park on May 24 with a 19-31 (.380) record...Washington's 12-10 win over the Miami Marlins that day was the start of an historic stretch that saw the Nationals put together the second-best record in MLB from that point through the end of the regular season.

The 85-game stretch from May 24 to Sept. 1 in which the Nationals went 58-27 (.682) was the best 85-game stretch in Nationals history (2005-pres.).

	BEST MLB RECORDS SINCE MAY 24												
Rk.	Team	Record											
1.	Houston Astros	74-37 (.667)											
T2.	Los Angeles Dodgers	74-38 (.661)											
T2.	Washington Nationals	74-38 (.661)											
4.	Oakland Athletics	71-40 (.640)											
5.	New York Yankees	71-42 (.628)											

OUR MVF

Anthony Rendon put together a 2019 season worthy of consideration for the National League Most Valuable Player award...He set career marks in nearly every offensive category and placed himself at, or near, the top of many single season categories in Nationals history (2005-pres.).

In 146 games, he set a Nationals record with 126 RBI and his 117 runs scored ranked third in Nationals history behind Alfonso Soriano (119 in 2006) and Bryce Harper (118 in 2009).

TEAM HOME RUN RECORD =

The 2019 Washington Nationals set a franchise record (MON/WSH) with 231 home runs, besting the previous high of 215 by the 2017 Nationals.

- The Nationals had eight players with at least 17 home runs, the most of any club in the National League...They had 10 players with at least 12 home runs, tied with the Los Angeles Dodgers for the most in the National League.
- From June 14 to July 7, the Nationals homered in 21 consecutive games, a Nationals record (2005-pres.), the longest streak in the National League and fourth-longest streak in Major League Baseball in 2019.

JUAN SOTO THINGS =

Juan Soto once again put together an historic season for a player before turning 21 years old...His 34 home runs were tied for second-most by a 20-year old in Major League history behind Mel Ott (42 in 1929).

Soto ranked in the National League in walks (3rd, 108), on-base percentage (5th, 401), OPS (6th, .949) and slugging percentage (12th, .548).

SHOULD BE COMEBACK PLAYER OF THE YEAR =

After missing the majority of the 2018 season with a ruptured right Achilles, **Howie Kendrick** ranked first among Major League players with at least 370 plate appearances this season with a .344 batting average...He ranked among National League players (min. 370 PA) in on-base percentage (6th, .395), OPS (6th, .966), and slugging percentage (10th, .572).

Returning from the Injured List on Aug. 12 and through the end of the regular season, Kendrick hit .434 with seven doubles, one triple, five
homers, 14 RBI, seven walks and 18 runs scored in 32 games...He hit safely in 11 straight starts and 15 of 17 starts during this stretch.

TREA TURNER'S RETURN =

Washington's shortstop authored a comeback story of his own in 2019...He was placed on the 10-day Injured List on April 3 with a broken right index finger...Returning from the Injured List on May 17, he led the National League with 150 hits while his 35 doubles were tied with Ozzie Albies for the most...He also ranked in the National League in runs scored (3rd, 92) and extra-base hits (T8th, 58) after his return.

 Turner capped the regular season with a season-high 12-game hitting streak dating to Sept. 17...He went 19-for-54 (.352) with six doubles, five homers, 10 RBI, two walks, three stolen bases, and 13 runs scored during this streak.

BACKSTOP BATS =

Washington's pair of veteran backstops, Yan Gomes (90 GS) and Kurt Suzuki (70 GS), combined to start 160 of the 162 games in 2019.

Between Gomes and Suzuki, the Nationals got 106 RBI from the catcher spot, tied for the second-most in the National League and the most
out of the catcher spot in team history (2005-pres.)...The previous high was 98 RBI from the catchers on the 2008 Nationals.

NATIONALS NEWS

STARTING PITCHERS =

Washington's starting rotation led the National League in strikeouts (1,010) and home runs allowed per 9.0 IP (1.11), and ranked in the NL in ERA (2nd, 3.53), opp. AVG (2nd, .232), opp. OBP (2nd, .296), opp. SLG (2nd, .389), opp. OPS (2nd, .685), WHIP (2nd, 1.19) among other categories.

- The starting rotation did not suffer a loss in 27 straight games between June 16 and July 20...The 27 game streak tied an all-time record in
 Major League Baseball with the 1916 New York Giants (Sept. 7-Sept. 30), according to the Elias Sports Bureau...The starters went 16-0 with
 a 2.55 ERA during this streak.
- Stephen Strasburg (251), Max Scherzer (243) and Patrick Corbin (238) helped the 2019 Nationals become the first team in MLB history to
 have a rotation feature at least three players with at least 222 strikeouts...They were the first National League team since the 1969 Houston
 Astros (Larry Dierker/Tom Griffin/Don Wilson) to have three pitchers record at least 200 strikeouts.

	Category	No.	Rank
	S0/9.0 IP	12.69	1st
	SO/BB	7.36	1st
I ~	fWAR	6.5	2nd
IШ	Strikeouts	243	3rd
2	opp. OBP	.266	4th
ΙΨ	WHIP	1.03	4th
ij	BB/9.0 IP	1.72	4th
	HR/9.0 IP	0.94	5th
MAX SCHE	ERA	2.92	6th
Σ	opp. AVG	.222	7th
	opp. OPS	.637	9th
	opp. SLG	.371	9th

	Category	No.	Rank
	Wins	18	1st
ق ا	Inn. Pitched	209.0	1st
28	Strikeouts	251	2nd
	fWAR	5.7	3rd
I S	opp. OPS	.620	4th
STR	opp. AVG	.210	5th
S	S0/9.0 IP	10.81	5th
IZ	WHIP	1.04	5th
IΞ	opp. SLG	.349	6th
	opp. OBP	.271	7th
당	SO/BB	4.48	10th

	Category	No.	Rank
	Strikeouts	238	4th*
	Inn. Pitched	202.0	5th
Z	fWAR	4.8	6th
룲	ERA	3.25	8th
CORB	SO/9.0 IP	10.60	8th
ဗ	opp. SLG	.375	10th
×	opp. AVG	.227	11th
≅	opp. OPS	.668	11th
ATRI	HR/9.0 IP	1.07	13th
2	opp. OBP	.293	15th
	* - Led NL LHP	•	

ROLLIN' ROBLES =

Washington's center fielder **Victor Robles** was one of just three players in Major League Baseball (only rookie) to record at least 33 doubles, 17 home runs and 28 stolen bases this season, joining teammate **Trea Turner** and **Jonathan Villar**.

 In the field, Robles led Major League center fielders with 12 outfield assists and according to StatCast, he led all of Major League Baseball at 21 Outs Above Average.

KEY ADDITIONS =

Throughout the season, **Mike Rizzo** and his staff made key transactions to supplement the talent already on the club...Some of those key additions include:

- On May 9, the Nationals signed Gerardo Parra...His first hit as a member of the Nationals was a go-ahead grand slam on May 11 at Los Angeles (NL)...With the Nationals, Parra hit .373 (19-for-51) with six doubles, one triple, five homers and 38 RBI with runners in scoring position.
- At the 2019 Trade Deadline, the Nationals acquired Daniel Hudson from the Toronto Blue Jays and Hunter Strickland and Roenis Elias from
 the Seattle Mariners, bolstering Washington's bullpen for the final two months of the season.
- The Nationals signed Asdrúbal Cabrera on Aug. 6 and all the veteran infielder did was hit .323 with 10 doubles, one triple, six homers, 40 RBI, 19 walks, 18 strikeouts, and 24 runs scored in 38 games played...His 40 RBI from Aug. 6 through the end of the season were tied for third in the National League.

CONTACT INFO

According to FanGraphs.com, Washington led the National League (2nd in MLB) in Contact% (percent of pitches on which contact was made divided by swings)...Washington's 78.9% contact ranked behind only the Houston Astros (80.7%).

 Because of this high-contact, low strikeout approach (2nd fewest in the NL), Washington led the National League (2nd in MLB) in on-base percentage (.342) in 2019.

vs. LEFTIES

The Nationals posted a National League-best .357 on-base percentage against left-handed pitching in 2019...They trailed only the Houston Astros (.362) among MLB clubs in OBP vs. lefties...The Nationals also led the National League in batting average vs. lefties (.284) and ranked third in slugging (.475).

• The Nationals slash line of .284/.357/.475 was the best slash line vs. left-handed pitching in team history (2005-pres.).

TAKING BASES =

The Nationals finished the season tied with the St. Louis Cardinals for the most stolen bases in the National League with 116.

Trea Turner ranked second in the National League with 35 stolen bases while Victor Robles ranked fifth with 28 stolen bases.

WALK-OFF W	INS (7)							
DATE	SCORE	BATTER/RUNNER	ACTION	RBI	PITCHER	INN	OUTS	NOTES
3/31 vs NYM	W. 6-5	Trea Turner	HR	1	Justin Wilson	9th	1	2nd career walk-off homer
4/3 vs PHI	W. 9-8	J. Noll/A. Rendon	Walk	1	David Robertson	9th	0	1st career RBI
4/28 vs SDP	W, 7-6 (11)	Matt Adams	HR	1	Matt Wisler	11th	0	3rd walk-off homerDown 6-0 in 3rd inn.
6/5 vs CWS	W, 6-4	Trea Turner	HR	2	Alex Colomé	9th	0	3rd walk-off homerTied 4-4 in 9th inn.
7/2 vs MIA	W. 3-2	T. Turner/Y. Gomes		1	Jose Quiiada	9th	2	Yan Gomes scored from first base
8/30 vs MIA	W, 3-2 W, 7-6	Rendon/Kendrick/Turner	1B	3	Ryne Stanek	9th	1	Rendon's 3rd career walk-off hit
9/3 vs NYM	W, 7-0 W, 11-10	Kurt Suzuki	HR	3	Edwin Díaz	9th	1	3rd walk-off homerTrailing 10-4 in 9th inn.
WALK-OFF HO	IMERS (4)							
DATE	SCORE	BATTER	ACTION	RBI	PITCHER	INN	OUTS	NOTES
3/31 vs NYM	W, 6-5	Trea Turner	HR	1	Justin Wilson	9th	1	2nd career walk-off homer
4/28 vs SDP	W. 7-6 (11)	Matt Adams	HR	1	Matt Wisler	11th	0	3rd walk-off homerDown 6-0 in 3rd inn.
6/5 vs CWS	W. 6-4	Trea Turner	HR	2	Alex Colomé	9th	0	3rd walk-off homerTied 4-4 in 9th inn.
9/3 vs NYM	W, 11-10	Kurt Suzuki	HR	3	Edwin Díaz	9th	1	3rd walk-off homerTrailing 10-4 in 9th inn
BACK-TO-BAC	CK HOME RIIN	IS (1N)						
DATE	SCORE	BATTERS			PITCHER	INN	OUTS	NOTES
4/13 vs PIT	W, 3-2	Adam Eaton/Howie	Kendrick		Richard Rodriguez	8th	2	Back-to-back solosGave WSH lead
4/30 vs STL	L. 3-2	Adam Eaton/Victor			Adam Wainwright	3rd	0	Back-to-back solosGave WSH lead
5/4 at PHI	W. 10-8	Kurt Suzuki/Victor			Adam Morgan	8th	2	Suzuki PH HRRobles go-ahead solo
5/24 vs MIA	W, 10-0 W. 12-10	Juan Soto/Matt Ad			Tayron Guerrero	8th	1	Soto go-ahead HRAdams' 100th career
6/9 at SDP	W, 12-10 W, 5-2	Kendrick/Eaton/Tu		n	Craig Stammen	8th	1	Tied at 1-1 to start the streak
	,)	Taylor Clarke		2	
6/15 vs ARI	L, 10-3	Juan Soto/Matt Ad				1st		2nd time these two went back-to-back
6/19 vs PHI	W, 6-2	Brian Dozier/Gerar			Cole Irvin	8th	1	Dozier 2-run HRParra solo HR
8/14 vs CIN	W, 17-7	Adam Eaton/Antho	,		Trevor Bauer	5th	1	Rendon's career-high 26th home run
8/31 vs MIA	W, 7-0	Anthony Rendon/Ju			Pablo López	1st	2	Each recorded 30th home run of 2019
9/1 vs MIA	W, 9-3	Ryan Zimmerman/	Yan Gomes	S	Caleb Smith	6th	0	Ryan Zimmerman's return from 10-day IL
GRAND SLAM								
DATE	SCORE	BATTER			PITCHER	INN	OUTS	NOTES
5/11 at LAD	W, 5-2	Gerardo Parra			Dylan Floro	8th	2	Trailing 2-1 at the time1st hit w/WSH
6/10 at CWS	W, 12-1	Kurt Suzuki			Juan Minaya	9th	1	Leading 8-13rd career grand slam
6/16 vs ARI	W, 15-5	Matt Adams			Stefan Crichton	8th	2	2nd career grand slam
7/29 vs ATL	W, 6-3	Anthony Rendon			Chad Sobotka	6th	2	Tied 2-23rd career grand slam
9/24 vs PHI	W, 6-5	Trea Turner			Jared Hughes	6th	2	2nd career grand slamWild Card clinche
9/28 vs CLE	W, 10-7	Gerardo Parra			Hunter Wood	2nd	2	3rd career grand slam
LEADOFF HOI	ME RUNS (2)							
DATE	SCORE	BATTER			PITCHER	INN	OUTS	NOTES
7/5 vs KCR	L, 7-4 (11)	Trea Turner			Brad Keller	1st	0	8th career lead-off home run
	W, 11-1	Trea Turner			Peter Lambert	1st	0	Tied A. Soriano for most in WSH history
7/23 vs COL								
7/23 vs COL <i>Pinch-hit hi</i>								
7/23 vs COL	OME RUNS (4) Score) Batter		RBI	PITCHER	INN	OUTS	NOTES
7/23 vs COL <i>Pinch-hit hi</i>	SCORE			1	PITCHER Aaron Nola	INN T7th	1	NOTES 1st career pinch-hit home run
7/23 vs COL <i>Pinch-Hit Hi</i> Date	SCORE	BATTER						
7/23 vs COL Pinch-Hit Hi Date 4/9 at PHI	SCORE W, 10-6 (10)	BATTER Howie Kendrick		1	Aaron Nola	T7th	1	1st career pinch-hit home run
7/23 vs COL PINCH-HIT HO DATE 4/9 at PHI 4/16 vs SFG	SCORE W, 10-6 (10) L, 7-3	BATTER Howie Kendrick Matt Adams		1	Aaron Nola Sam Dyson	T7th B7th	1 0	1st career pinch-hit home run 10th career pinch-hit home run
7/23 vs COL PINCH-HIT HO DATE 4/9 at PHI 4/16 vs SFG 5/4 at PHI	SCORE W, 10-6 (10) L, 7-3 W, 10-8 W, 5-2	BATTER Howie Kendrick Matt Adams Kurt Suzuki		1 1 3	Aaron Nola Sam Dyson Adam Morgan	T7th B7th T8th	1 0 2	1st career pinch-hit home run 10th career pinch-hit home run 4th career pinch-hit home run
7/23 vs COL PINCH-HIT HI DATE 4/9 at PHI 4/16 vs SFG 5/4 at PHI 6/9 at SDP	SCORE W, 10-6 (10) L, 7-3 W, 10-8 W, 5-2	BATTER Howie Kendrick Matt Adams Kurt Suzuki		1 1 3	Aaron Nola Sam Dyson Adam Morgan	T7th B7th T8th	1 0 2	1st career pinch-hit home run 10th career pinch-hit home run 4th career pinch-hit home run

HIGHS AND LOWS	4
TEAM BATTING	
Most At-Bats:	58, vs. Milwaukee, August 17 (14 innings)
Most At-Bats (9-inning games):	44, at Philadelphia, April 10
Most Runs:	
Most Hits:	, , ,
Most Doubles:	
Most Triples:	
Most Home Runs:	
Most Extra-Base Hits:	
Most Total Bases:	
Most Stolen Bases:	
Most Walks:	
Most Strikeouts:	
	7 7 3
Most At-Bats:	
Most At-Bats (9-inning games):	
Most Runs:	4, 3x, Last: Juan Soto, at Chicago (NL), August 23
	4, 7x, Last: Asdrúbal Cabrera, at Atlanta, September 8
Most Doubles (9-inning games):	·
Most Triples:	
Most Home Runs:	
Most Extra-Base Hits:	
Most Total Bases:	
Most Stolen Bases:	3 Trea Turner vs. New York (NL) March 28
Most Strikeouts:	
TEAM DITCHING	
Most Innings Pitched:	14.0, vs. Milwaukee, August 17 (14 innings)
Most Hits Allowed:	
Most Hits Allowed (9-inning games):	18, vs. Chicago (NL), May 17
Most Batters Faced (9-inning games):	
Most Runs Allowed:	
Most Earned Runs:	
Most Home Runs Allowed:	
Most Home Runs Allowed (9-inning games):	
Most Walks Allowed:	
Most Strikeouts:	
Most Strikeouts (9-inning games):	17, vs. Widilli, August 51
Most Innings Pitched:	9.0 Patrick Corbin, vs. Miami, May 25
Most Hits Allowed:	
Most Batters Faced:	
Most Runs Allowed:	
Most Earned Runs:	9, 2x, Last: Stephen Strasburg, at Arizona, August 3
Most Home Runs:	4, Stephen Strasburg, vs. Arizona, June 15
Most Walks:	
Most Strikeouts:	15, Max Scherzer, at Cincinnati, June 2
MISCELLANEOUS TEAM	
Longest winning streak	
Longest losing streak	
Longest game, innings	
Longest game, time (9-inning game) Longest game, time (extra-inning game)	
Shortest game, time	
Largest winning margin	
Largest losing margin	
	6 runs, 2x, Last: Sept. 3 vs. New York (NL) (Down 10-4 in B9th)
Largest lead relinquished to lose	

2019-20 TRANSACTIONS

DATE...... MARCH 2019 | TRANSACTIONS

- 3/8......Optioned RHP James Bourque and C Raudy Read to Triple-A Fresno...Re-assigned RHP Ronald Peña, C Tres Barrera, RHP Wil Crowe, 1B José Marmolejos and OF Chuck Taylor to Minor League camp
 - 9Unconditionally released LHP Sammy Solís
- 3/13Optioned RHP Austin Adams to Triple-A Fresno...Re-assigned C Taylor Gushue, INF Matt Reynolds, INF Brandon Snyder, INF Jacob Wilson and INF Luis Garcia to Minor League camp
 - 4Agreed to terms with LHP Tony Sipp on a one-year contract with a mutual option for 2020
- 3/18.......Optioned RHP Austin Voth, RHP Jimmy Cordero, RHP Kyle McGowin and RHP Tanner Rainey to Triple-A Fresno...Re-assigned RHP J.J. Hoover and OF Hunter Jones to Minor League camp
 - 3.......The Baltimore Orioles claimed C Pedro Severino on outright waivers
- 3/24Optioned C Spencer Kieboom and RHP Erick Fedde to Double-A Harrisburg...Optioned RHP Joe Ross to Triple-A Fresno...Re-assigned INF Carter Kieboom, RHP Henderson Alvarez II, RHP Aaron Barrett, RHP Scott Copeland and LHP Vidal Nuno III to Minor League camp
- 3/27.......Placed RHP Koda Glover (right forearm strain), INF Howie Kendrick (left hamstring strain) and OF Michael A. Taylor (left knee/hip sprain) on the 10-day Injured List...Selected the contract of INF Jake Noll

DATE......APRIL 2019 | TRANSACTIONS

- 4/3......Placed Trea Turner on the 10-day Injured List with a fractured right index finger...Recalled INF Adrián Sanchez from Triple-A Fresno...Optioned INF Jake Noll to Triple-A Fresno
 -Reinstated INF Howie Kendrick from the 10-day Injured List
- 4/7 Recalled RHP Joe Ross from Triple-A Fresno... Optioned INF Adrián Sanchez to Double-A Harrisburg
- 4/8Returned from rehab and reinstated OF Michael A. Taylor from the 10-day Injured list...Optioned OF Andrew Stevenson to Triple-A Fresno
- 1/13Placed RHP Justin Miller on the 10-day Injured List with a lower back strain...Recalled RHP Austen Williams from Triple-A Fresno
- 4/19Placed RHP Austen Williams on the 10-day Injured List (retroactive to April 18) with a sprained right AC joint...Recalled RHP Austin Adams from Triple-A Fresno
- 4/22Recalled INF Jake Noll from Triple-A Fresno...Optioned RHP Austin Adams to Triple-A Fresno
- 4/25 Optioned INF Jake Noll to Triple-A Fresno
- 4/26.......Selected the contract of INF Carter Kieboom...Transferred RHP Koda Glove to the 60-day Injured List...Placed RHP Trevor Rosenthal on the 10-day Injured List with a viral infection...Returned RHP Justin Miller from rehab and reinstated him from the 10-day Injured List
- 1/28Placed 1B Ryan Zimmerman on the 10-day Injured list with plantar fasciitis...Recalled RHP Erick Fedde from Double-A Harrisburg
- 4/29 Optioned RHP Erick Fedde to Double-A Harrsiburg...Recalled INF Adrián Sanchez from Double-A Harrisburg
 - 30Placed 3B Anthony Rendon on the 10-day Injured list (retroactive to 4/27) with a left elbow contusion...Selected the contract of LHP Dan Jennings...Designated RHP Austin Adams for assignment

DATE......MAY 2019 | TRANSACTIONS

- 5/4Acquired LHP Nick Wells from the Seattle Mariners in exchange for RHP Austin Adams...Recalled OF Andrew Stevenson from Triple-A Fresno...Placed OF Juan Soto (back spasms) on the 10-Day Injured List
 - /5......Recalled INF Jake Noll from Triple-A Fresno...Placed 1B Matt Adams (left shoudler strain) on the 10-Day Injured List
- 5/7.......Reinstated Anthony Rendon from the 10-Day Injured List...Recalled RHP Erick Fedde from Triple-A Fresno...Optioned INF Carter Kieboom to Triple-A Fresno...
 Placed LHP Tony Sipp (strained oblique) on the 10-Day Injured List
- 5/9....... Agreed to terms on a one-year contract with OF Gerardo Parra... Designated RHP Jimmy Cordero for assignment... Placed OF Andrew Stevenson (back spasms) on the 10-Day Injured List
 - /11Reinstated Juan Soto from the 10-Day Injuried List...Optioned INF Jake Noll to Triple-A Fresno
- 5/17.......Returned from rehab assignment and reinstated SS Trea Turner from the 10-Day Injured List...Recalled RHP Kyle McGowin from Triple-A Fresno...Placed RHP Aníbal Sánchez (strained left hamstring) on the 10-Day Injured List...Optioned INF Wilmer Difo to Triple-A Fresno
- 5/18 Placed RHP Justin Miller (strained right rotator cuff) on the 10-Day Injured List...Recalled RHP Tanner Rainey from Triple-A Fresno
- 5/20Claimed RHP Javy Guerra on waivers from the Toronto Blue Jays...Designated LHP Dan Jennings for assignment...Returned from rehab assignment and reinstated Tony Sipp from the 10-Day Injured List
- 5/21Activated RHP Javy Guerrá...Placed RHP Jeremy Hellickson on the 10-Day Injured List (retroactive to 5/20) with a strained right shoulder
- 1/22 Reinstated 1B Matt Adams from the 10-Day Injured List...Optioned INF Adrian Sanchez to Double-A Harrisburg
- 5/25.......Returned from rehab assignment, reinstated from the 10-Day Injured List and optioned OF Andrew Stevenson to Triple-A Fresno...Optioned RHP Joe Ross to Triple-A Fresno...Recalled RHP James Bourque from Double-A Harrisburg
- 5/29.......Reinstated RHP Anibal Sánchez from the 10-Day Injured List and optioned RHP James Bourque to Triple-A Fresno

DATE.....JUNE 2019 | TRANSACTIONS

- 6/8.......Returned from rehab assignment and reinstated RHP Trevor Rosenthal from the 10-Day Injured List...Optioned RHP Kyle McGown to Triple-A Fresno
- 6/16Placed RHP Kyle Barraclough (right radial nerve irritation) on the 10-Day Injured List...Recalled INF Adrian Sanchez from Double-A Harrisburg
- 6/19Appointed RHP Austin Voth as the 26th man for the doubleheader...Returned him to Double-A Harrisburg following the doubleheader
- /21 Recalled RHP Joe Ross from Triple-A Fresno and optioned INF Adrián Sanchez to Double-A Harrisburg
- 6/23Released RHP Trevor Rosenthal...Recalled RHP Austin Voth from Double-A Harrisburg...Recalled RHP Kyle McGowin from Triple-A Fresno...Optioned RHP Joe Ross to Triple-A Fresno...Optioned RHP Erick Fedde to Triple-A Fresno following the game
- 6/25......Selected the contract of RHP Fernando Rodney from Triple-A Fresno...Selected the contract of LHP Jonny Venters from Double-A Harrisburg...Optioned RHP Kyle McGowin to Triple-A Fresno...Transferred RHP Jeremy Hellickson to the 60-Day Injured List
- 6/28 Returned from rehab assignment and reinstated 1B Ryan Zimmerman from the 10-Day Injured List...Optioned OF Michael A. Taylor to Double-A Harrisburg

2019-20 TRANSACTIONS

TE.....JULY 2019 | TRANSACTIONS

- 7/3 Placed RHP Max Scherzer on the Paternity List...Recalled INF Adrián Sanchez from Double-A Harrisburg
- 7/6Reinstated RHP Max Scherzer from the Paternity List...Optioned RHP Austin Voth to Double-A Harrisburg
- 7/9 Returned RHP Kyle Barraclough from his rehab assignment, reinstated him from the 10-Day Injured List and optioned him to Double-A Harrisburg.
- 7/11Placed LHP Jonny Venters on the 10-Day Injured List (retroactive to July 8) with a left shoulder strain
- 7/12Recalled RHP Kyle McGowin from Double-A Harrisburg
- 7/13Placed RHP Max Scherzer on the 10-Day Injured List (retroactive to July 10) with a mid-back strain...Recalled C Spencer Kieboom from Double-A Harrisburg
- 7/16Recalled RHP Austin Voth from Double-A Harrisburg...Optioned C Spencer Kieboom to Double-A Harrisburg
- 7/17 Recalled RHP Erick Fedde from Double-A Harrisburg... Optioned INF Adrián Sanchez to Double-A Harrisburg
- 7/21 Recalled RHP Joe Ross from Triple-A Fresno...Placed RHP Austin Voth on the 10-Day Injured List (retroactive to July 18) with right bicep tendinitis
- 7/22.......Selected the contract of RHP Michael Blazek from Triple-A Fresno...Transferred RHP Justin Miller to the 60-Day Injured List...Optioned RHP Kyle McGowin to Double-A Harrisburg...Placed 1B Ryan Zimmerman on the 10-Day Injured List with plantar fascitis...Recalled OF Andrew Stevenson from Triple-A Fresno
- 7/24Designated Adrián Sanchez as the 26th man for a doubleheader. Optioned RHP Erick Fedde to Double-A Harrisburg...Recalled C Raudy Read from Triple-A Fresno...Returned INF Adrián Sanchez to Double-A Harrisburg...Optioned C Raudy Read to Triple-A Fresno
- 7/25 Reinstated RHP Max Scherzer from the 10-Day Injured List
- 7/26.......Optioned OF Andrew Stevenson to Triple-A Fresno...Recalled RHP Kyle Barraclough from Double-A Harrisburg...Optioned RHP Kyle Barraclough to Double-A Harrisburg following the game
- 7/27Recalled INF Adrián Sanchez from Double-A Harrisburg
- 7/29.......Placed RHP Max Scherzer on the 10-Day Injured List (retroactive to July 26) with a minor rhomboid strain...Recalled RHP Erick Fedde from Double-A Harrisburg...

 Returned RHP Justin Miller from his rehab assignment, reinstated him from the 60-Day Injured list and designated him for assignment
- 7/31......Acquired RHP Daniel Hudson from the Toronto Blue Jays in exchange for RHP Kyle Johnston...Transferred LHP Jonny Venters to the 60-Day Injured List...Acquired RHP Hunter Strickland and LHP Roenis Elías from the Seattle Mariners in exchange for RHP Elvis Alvarado, RHP Aaron Fletcher and LHP Taylor Guilbeau... Designated RHP Michael Blazek and RHP Javy Guerra for assignment

DATE......AUGUST 2019 | TRANSACTIONS

- 8/1 RHP Justin Miller cleared outright waivers and was assigned outright to Triple-A Fresno... Miller elected to accept the assignment to Fresno.
- 8/2 Designated LHP Tony Sipp for assignment
- 8/3RHP Javy Guerra and RHP Michael Blazek cleared outright waivers and were assigned outright to Triple-A Fresno
- 3/4......Placed INF Howie Kendrick on the 10-Day Injured List (retroactive to Aug. 1) with a left hamstring strain...Recalled outfielder Andrew Stevenson from Double-A Harrisburg...Placed LHP Roenis Elías on the 10-Day Injured List with a right hamstring strain...Selected the contract of RHP Javy Guerra
- $8/6......Requested\ unconditional\ release\ waivers\ for\ LHP\ Tony\ Sipp...Designated\ RHP\ Kyle\ Barraclough\ for\ assignment$
- 3/12.......Reinstated INF Howie Kendrick from the 10-Day Injured List...Optioned OF Andrew Stevenson to Triple-A Fresno
- 8/18Recalled RHP Kyle McGowin from Double-A Harrisburg...Placed LHP Sean Doolittle on the 10-Day Injured List with right knee tendinitis
- 3/19Recalled INF Adrián Sanchez from Double-A Harrisburg...Placed 2B Brian Dozier on the Paternity List
- 8/22.......Reinstated RHP Max Scherzer from the 10-Day Injured List...Reinstated 2B Brian Dozier from the Paternity List...Optioned INF Adrián Sanchez to Double-A Harrisburg...Optioned RHP Kyle McGowin to Double-A Harrisburg
- 8/27Recalled C Spencer Kieboom from Double-A Harrisburg...Placed RHP Hunter Strickland on the Paternity List
- 8/30Reinstated LHP Roenis Elías from the 10-day Injured List...Reinstated RHP Hunter Strickland from the Paternity List... Designated LHP Matt Grace for assignment

DATE......SEPTEMBER 2019 | TRANSACTIONS

- 9/1.......Reinstated 1B Ryan Zimmerman, LHP Sean Doolittle and RHP Austin Voth from the 10-Day Injured List...Reinstated RHP Jeremy Hellickson from the 60-Day Injured List...Recalled OF Andrew Stevenson and C Raudy Read from Triple-A Fresno...Recalled INF Adrián Sanchez from Double-A Harrisburg
- 9/3 Recalled OF Michael A. Taylor from Double-A Harrisburg... Recalled INF Wilmer Difo from Triple-A Fresno
- 9/4Selected the contract of RHP Aaron Barrett from Double-A Harrisburg
- 9/8.......Selected the contract of C Tres Barrera...Recalled C Spencer Kieboom, placed him on the 60-Day Injured List with right elbow inflammation

DATE......OCTOBER 2019 | TRANSACTIONS

10/21 C Spencer Kieboom cleared outright waivers and was reinstated from the 60-Day Injured List...He declared free agency

DATE...... NOVEMBER 2019 | TRANSACTIONS

- 11/1 Declined the team portion of the mutual option for 2020 for 1B Matt Adams
- 11/2Exercised LHP Sean Doolittle's 2020 Club Option...Exercised OF Adam Eaton's 2020 Club Option...Declined 1B Ryan Zimmerman's 2020 Club Option...Declined C Yan Gomes' 2020 Club Option
- 11/20Selected the contract of LHP Ben Braymer from Triple-A Fresno

DATE......DECEMBER 2019 | TRANSACTIONS

- 12/2.......Agreed to one-year contracts for 2020 with Wilmer Difo and Hunter Strickland, avoiding arbitration...Tendered contracts to LHP Roenis Elías, SS Trea Turner, RHP Joe Ross and OF Michael A. Taylor...Non-tendered RHP Javy Guerra and RHP Koda Glover
- 12/6Agreed to terms with RHP David Hernandez and RHP Derek Self on a Minor League contract with an invitation to 2020 Spring Training
- 12/8 Agreed to terms on a Major League contract with RHP Kyle Finnegan
- 12/9Agreed to terms on a seven-year contract with RHP Stephen Strasburg
- 12/10Agreed to terms on a two-year contract with C Yan Gomes and a one-year contract with a mutual option with INF Howie Kendrick
- 12/10 Agreed to terms with LHP Sam Freeman on a Minor League contract with an invitation to 2020 Spring Training
- 12/17Agreed to terms with RHP Javy Guerra on a Minor League contract with an invitation to 2020 Spring Training
- 12/20Agreed to terms with UTIL Brandon Snyder on a Minor League contract with an invitation to 2020 Spring Training
- 12/22 Agreed to terms with RHP Brian Bonnell on a Minor League contract with an invitation to 2020 Spring Training
- 12/26.......Agreed to terms with RHP Dakota Bacus on a Minor League contract with an invitation to 2020 Spring Training 12/30.......Agreed to terms with LHP Fernando Abad on a Minor League contract with an invitation to 2020 Spring Training

2019-20 TRANSACTIONS

DATE.....JANUARY 2020 | TRANSACTIONS

- /1Agreed to terms with 1B Drew Ward on a Minor League contract with an invitation to 2020 Spring Training
- $1/3 \ldots \ldots A greed to terms on a three-year contract with RHP Will Harris$
- 1/7.......Agreed to terms on a two-year contract with INF Starlin Castro
 1/8.......Agreed to terms on a one-year contract with INF Asdrúbal Cabrera and a one-year contract with a mutual option for 2021 with 1B Eric Thames
- 1/9......Avoided arbitration and agreed to one-year contract with OF Michael A. Taylor
- 1/10Avoided arbitration and agreed to one-year contracts with LHP Roenis Elias, SS Trea Turner and RHP Joe Ross...Agreed to terms with OF Mac Williamson on a Minor League contract with an invitation to 2020 Spring Training
- 1/14Agreed to terms on a two-year contract with RHP Daniel Hudson
- 1/15Agreed to terms with OF/LHP JB Shuck on a Minor League contract with an invitation to 2020 Spring Training
- 1/16 Agreed to terms with LHP Fernando Abad on a Minor League contract with an invitation to 2020 Spring Training
- 1/28Agreed to terms on a one-year contract with first baseman Ryan Zimmerman.
- 1/28 Agreed to terms with OF Emilio Bonifácio and RHP Kevin Quackenbush on a Minor League contract with an invitation to 2020 Spring Training
- 1/29Acquired RHP Ryne Harper from the Minnesota Twins in exchange for RHP Hunter McMahaon.
- 1/30Agreed to terms with C Wellington Castillo on a Minor League contract with an invitation to 2020 Spring Training



BASEBALL RETURNS TO THE NATION'S CAPITAL - 2004

On Wednesday, Sept. 29, 2004, Major League Baseball selected the Washington, D.C. proposal as its choice for relocation of the Montreal Expos. Commissioner Allan H. (Bud) Selig made the announcement. Relocation of the club was subject to certain contingencies, including a formal vote of ownership at the next owners' meeting in November and passage of legislation by the District of Columbia Council to provide for financing and construction of a ballpark on the Anacostia River waterfront in Southeast Washington. MLB also provided the United States District Court for the Southern District of Florida the required notice of MLB's intent to move forward with relocating the team.

The D.C. agreement also included financing for the refurbishing of RFK Stadium, where the Washington, D.C. franchise played through the 2007 campaign.

"Washington, D.C., as our nation's capital, is one of the world's most important cities and Major League Baseball is gratified at the skill and perseverance shown by (then) Mayor Anthony Williams throughout this long process," Selig said. "There has been tremendous growth in the Washington, D.C. area over the last 33 years and we in Major League Baseball believe that baseball will be welcomed there and will be a great success."

Selig also said: "I would like to thank the representatives who worked on behalf of Northern Virginia, Norfolk, Va., Las Vegas, Nev., Portland, Ore., Monterrey, Mexico and others for devoting so much time and energy in their attempts to bring a Major League Baseball team to their communities."

At the time, Washington, D.C. was the largest market in the country in terms of population (5.4 million) and television market size (eighth) without a Major League Baseball team.

Even though Washington, D.C. baseball has a long history with the American League, the team plays in the National League East Division, which in fact marks a return to its baseball roots. The first Washington, D.C. franchise joined the National League in 1886 and was part of the NL, except for a two-year hiatus in 1890-91, until the National League contracted Washington and three other franchises in 1900.

But a year later, Ban Johnson organized the American League and included Washington, D.C. as one of its charter franchises. Although the original Senators were mostly mediocre throughout their history, they fielded one of the game's greatest all-time pitchers, Walter "Big Train" Johnson, and made three trips to the World Series, winning it in 1924 in a seven-game series against the New York Giants. In 1925, the Senators lost in seven games to Pittsburgh and lost in five games to the Giants in 1933.

The second incarnation of the Senators came in 1961 in the form of an expansion team. Like its predecessor, the Senators often finished in the second division and had only one winning season in their 11-year history. The Senators moved after the 1971 season and Washington, D.C. was without Major League Baseball until 2005.

THE HISTORY OF BASEBALL IN WASHINGTON, D.C.

When the first professional baseball games were played in the nation's capital, the enduring symbol of freedom in America - the Statue of Liberty - was still two years away from being dedicated. There were 38 states in the Union and what would become the State of Oklahoma had yet to be settled. More than seven decades had passed since Washington, D.C. became the capital of the United States and baseball was quickly evolving into the National Pastime.

A Washington team was admitted to the National League in 1885 and played during the League's 10th professional season in 1886. Washington played 12 years in the National League - 1886-89 and 1892-99 - but was part of a four-team contraction in 1900 as the National League went from 12 franchises to eight.

Later that same year, former Western League president Ban Johnson was organizing a second Major League to compete with the National League and announced plans to include a franchise in the nation's capital. The new league was called the American League and began play in 1901.

This Washington franchise was awarded to James Manning and Detroit businessman Fred Postal. Manning retired later that year and Tom Loftus replaced him as the club's primary executive. The Senators finished in sixth place in 1901 with a 61-72 mark and would eventually be sold to an ownership group including Thomas C. Noyes, Benjamin Minor and Harry Rapley, among others.

The first of two individual tragedies struck the organization in only its third season as the Senators lost a key figure when future Hall of Fame outfielder Ed Delahanty was tragically killed in July 1903, when he was swept over Niagara Falls. Delahanty was the reigning American League batting champion and his sudden death took its toll on the team as the Senators finished the campaign with a 43-94 mark.

Effective for the 1905 campaign, the team name was changed to Nationals. Newspaper accounts used the names Senators and Nationals interchangeably for the next five decades.

While it took 12 years before the Nationals finished a season with a winning record, the signing of 20 year-old pitcher Walter Johnson in 1907 would signify a key moment in the franchise's history. Under first-year manager Clark Griffith, the 1912 Washington club posted a 91-61 mark and ended up in second place, 14 games behind the eventual World Champion Boston Red Sox.

Johnson appeared in a remarkable 50 games that year - 37 as a starter - and went 33-12 with a league-leading 1.39 ERA and 303 strikeouts. The following year he was even better as he led the Nationals to their second consecutive 90-win season. The "Big Train" went 36-7 with 11 shutouts and a 1.14 ERA, which still stands today as one of the lowest ERAs by a starting pitcher in a single season.

In 1912, 40 year-old team president Thomas C. Noyes fell ill to pneumonia and eventually succumbed to the disease. Noyes had been instrumental in the franchise's improvements since he took over and was replaced as team president by Minor, a prominent Washington attorney. Minor, unable to devote the necessary time to the club, subsequently sold the controlling interest to Griffith and Philadelphia businessman William Richardson in 1919.

Following a 75-78 season in 1923, Griffith made a controversial decision by appointing 27-year-old second baseman Stanley "Bucky" Harris as field manager. Harris was the fifth manager in the previous five seasons for the Nationals, but he guided one of the great reversals in baseball history as the Nationals won more games in 1924 than ever before, 92, and captured their first American League pennant.

In the 1924 World Series, the Nationals took on famed manager John McGraw and the New York Giants. The Series was one of the closest in history as four games were decided by a single run, including the deciding Game Seven. On the strength of Walter Johnson's four innings of relief pitching - on two days' rest - and the series-clinching hit by Earl McNeeley in the bottom of the 12th inning, the Nationals won their first and only World Series Championship.

United States President Calvin Coolidge, who threw out the ceremonial first pitch on three occasions during the series, paid tribute to the hometown victors immediately following the triumph:

"I have only the heartiest praise to bestow upon the individual players of both teams. Naturally, in Washington, we were pleased to see Walter Johnson finish the final game, pitching for our home team. Everybody was pleased to see him come back at the close of the last game. The three contests I witnessed maintained throughout a high degree of skill, and every evidence of high-class sportsmanship which will bring to every observer an increased respect and confidence in our national game."

The following year, Harris once again led the Nationals to a record regular season finish as they posted 96 wins and clinched a second-straight American League pennant. Their second trip to the World Series was just as close, but this time they came up short in a seven-game series to the Pittsburgh Pirates. The Senators had a 7-6 lead entering the bottom of the eighth in Game Seven, but could not hold it as the Pirates scored three runs in the inning off Johnson and held on to clinch the series victory.

Johnson concluded his amazing 21-year playing career with the Nationals in 1927 with career totals of 417-279, a 2.36 ERA, 3,508 strikeouts and a big league-record 110 shutouts. He was among the first class of inductees into the Baseball Hall of Fame in Cooperstown, NY, in 1936.

The "Big Train" was not gone from the Washington scene long, as Griffith brought him back to replace Harris as the Nationals' manager in 1929. Despite posting three straight 90-win seasons, Johnson was removed from his post after the 1932 season and replaced by Joe Cronin, the team's 26-year-old shortstop.

Cronin's first season with the Nationals produced the franchise's best regular season mark ever at 99-53 and its third American League pennant. Washington again faced the New York Giants in the Fall Classic but fell in five games to a team led by the pitching of Carl Hubbell (20 IP, 0 ER) and the hitting of Mel Ott, who clinched the series for New York with a 10th-inning homer in Game Five.

The Nationals franchise then fell on hard times. Washington won just 66 games in '34 and the team posted only two more winning seasons over the next 25 years. The team name was officially changed to Senators for the '56 campaign.

Calvin Griffith, who became team president after his father's death in 1955, was granted permission to seek relocation in Sept. 1960, and an announcement was made in Oct. 1960 that the Senators were moving to Minneapolis, Minn.

At that time, the American League announced plans to expand by two teams for the 1961 season. One team would be located in Los Angeles and the other in Washington, D.C.

The expansion Senators fared no better than their predecessors, as they lost at least 100 games in each of their first four seasons. In 1964, the Senators acquired five players in a deal with the Los Angeles Dodgers for pitcher Claude Osteen. One of those five players was slugging outfielder and the 1960 National League Rookie of the Year, Frank Howard.

An imposing presence at 6-7, 250 lbs., Howard brought a much-needed offensive punch to the Senators lineup and the Senators win total increased in each of his first three seasons in Washington. After struggling again in 1968, new team president Robert Short brought in Hall of Fame outfielder Ted Williams as the new manager of the Senators.

Howard and his teammates responded to the "Splendid Splinter" during his rookie managerial campaign as Washington's win total improved 21 games to 86 in 1969. It was also Howard's best year in the Majors, as he batted .296 with 48 home runs, 111 RBI and 111 runs scored and finished fourth in the balloting for American League Most Valuable Player.

Unfortunately, the team was unable to build upon their success in '69. The Senators lost 92 games in '70 and 96 in '71. On Sept. 21, 1971, owners approved the transfer of the Senators to Arlington, Tex., where the franchise became the Texas Rangers.

After 71 years in the American League and nearly 100 since the debut of professional baseball in the nation's capital, Washington, D.C., hosted its "final" regular season game on Sept. 30, 1971 at Robert F. Kennedy Stadium. The Senators moved after the 1971 season and Washington, D.C. was without Major League Baseball until 2005. **EXPANSION SENATORS**

An expansion draft was conducted in Boston on Dec. 10, 1960 and the Senators selected the following players at \$75,000 each:

PITCHERS	CATCHERS	INFIELDERS	OUTFIELDERS
Pete Burnside	Pete Daley	Chester Boak	Joe Hicks
Dick Donovan	Dutch Dotterer	Bob Johnson	Chuck Hinton
Rudy Hernandez	Gene Green	Billy Klaus	Marty Keough
Ed Hobaugh		Dale Long	Jim King
Johhny Klippstein		Jim Mahoney	Willie Tasby
Hector Maestri		John Schaive	Gene Woodling
Carl Mathias		Coot Veal	
Bobby Shantz		Bud Zipfel	
Dave Sisler			
Tom Sturdivant			
Hal Woodeshick			

BASEBALL IN WASHINGTON, D.C. - TIMELINE

Nov. 7, 1859	The first professional baseball team is founded in Washington, named the Washington Nationals Baseball Club.
May 5, 1869	The first recorded Nationals game takes place on a field called the "White Lot" just south of the White House gates, now known as the Ellipse.
1870	After four years of informal play, Georgetown University's baseball team is founded, making it the school's oldest sport and the first collegiate baseball program in Washington.
April 13, 1883	The first recorded meeting of a professional baseball team and a sitting U.S. President takes place at the White House when the Cleveland Forest Citys meet with Chester A. Arthur.
Jan. 1886	
March 1900	Washington is one of four franchises contracted when the National League reduces its membership from 12 to eight. Reportedly, the franchise is purchased for \$10,000.
Jan. 28, 1901	
April 26, 1901	
April 29, 1901	
July 2, 1903	
1904-05	Following the 1904 season, Washington's team name changes, effective in 1905, to the Nationals. Newspaper accounts use "Senators," "Nationals" and "Nats" interchangeably for next five decades.
Aug. 2, 1907	19-year-old Walter Johnson makes his Major League debut with Washington and loses to Detroit, 3-2. The future Hall of Famer gives up his first hit to Ty Cobb, a bunt single.
Sept. 7, 1908	
April 14, 1910	
Oct. 30, 1911	Legend has it he also "invents" the seventh-inning stretch when he stands to stretch himself and fans follow suit. Clark Griffith is named manager of the Washington franchise, where he would remain a prominent figure - as manager and then owner - until his death in 1955.

Who made the most famous catch in the history of the World Series? Some might reference Willie Mays' over-the-shoulder catch in '54, but when considering intrigue, it is tough to top Sam Rice's catch in Game 3 of the 1925 World Series against the Pirates.

On Oct. 10, 1925, Rice (HOF '63) was patrolling Griffith Stadium's right field for the AL Nationals. In the eighth inning, Rice made a dynamic catch of a would-be Earl Smith game-tying home run. Upon making the catch, Rice toppled over the fence and disappeared from sight. When Rice reappeared and showed the ball, umpires ruled that the catch had been made on the field of play and that Smith was out.

After the game, Rice was coy about his heroic catch. He later turned down numerous requests for interviews, some for money. Rice never disclosed any information about the catch. Instead, he wrote a letter that was opened only after his death in 1974. The contents of the letter said, "At no time did I lose possession of the ball." Washington eventually lost the Series, however, in seven games.

SCOUTING RESEARCH PLAYER DEV.

May 19 1918	Washington defeats Cleveland, 1-0 in 18 innings, in the first Sunday baseball game played in Washington, D.C.
•	Reportedly, a crowd of more than 15,000 are in attendance at American League Base Ball Park.
Nov. 10, 1919	
	Walter Johnson defeats the Detroit Tigers for his 300th career victory.
July 1, 1920	
	The Nationals defeat the New York Giants four games to three to win the World Series, the first and only World Series championship for the city of Washington at the time.
Sept. 24, 1925	The National's clinch their second pennant and advance to the World Series, falling to the Pittsburgh Pirates in seven games.
May 2, 1926	
	Washington celebrates Walter Johnson Day at Griffith Stadium on the 20th anniversary of his big league debut.
Oct. 15, 1928	Johnson is presented with gifts prior to the game against the Detroit Tigers Former Washington pitcher Walter Johnson signs a three-year contract to manage the team.
Αιισ 8 1931	Bobby Burke pitches the first no-hitter at Griffith Stadium by a Nationals pitcher, defeating Boston, 5-0.
	The Washington Nationals defeat St. Louis, 2-1, clinching their third and final AL pennant.
Feb. 6, 1936	Walter Johnson is part of the first class of players voted into the Hall of Fame in Cooperstown, NY.
July 7, 1937	Washington hosts its first MLB All-Star Game, and the AL prevails, 8-3, behind a Lou Gehrig home run.
1940	
Nov. 5. 1940	
	the State of Maryland.
May 28, 1941	The Washington Nationals host the New York Yankees at Griffith Stadium in the first night game ever held in
	Washington, D.C. Future Senators general manager George Selkirk hit a pinch-hit grand slam off future Senators
19/12	pitching coach Sid Hudson in the top of the eighth inning to propel the Yankees to a 6-5 win
1342	baseball's color line with the Nationals, but no deal is struck.
Oct. 5, 1943	The Grays win their first Negro World Series championship, part of a stretch of nine straight pennants.
	The Grays repeat as champions, taking the decisive Game 5 at Griffith Stadium. It remains the last championship
	won on D.C. soil by a team in one of the four major professional sports (baseball, basketball, football and hockey).
	Washington surpasses one million fans for the first and only time in franchise history (1,027,216).
Sept. 7, 1947	
Oct 5 1948	
	take hold. They take the decisive Game 5 on the road in Birmingham against the Black Barons.
April 17, 1953	New York Yankees outfielder Mickey Mantle is credited with what many consider to be the longest home run in
1054	baseball history. It is estimated to have traveled 565 feet at Washington's Griffith Stadium off pitcher Chuck Stobbs.
1954	The Nationals sign Cuban outfielder Carlos Paula, making him the first player in club history to break the color line.
1956	
July 10, 1956	Griffith Stadium hosts its second and final All-Star Game. Four first ballot Hall of Famers — Willie Mays, Stan
	Musial, Mickey Mantle and Ted Williams — blast home runs.
Sept. 29, 1957	Washington's Roy Sievers becomes the first player in franchise history to lead the American League in home runs
	with 42. Sievers outdistanced future Hall of Famers Ted Williams of the Boston Red Sox (38) and Mickey Mantle of the New York Yankees (34) to capture the home run title.
Oct. 27, 1960	Washington Senators President Calvin Griffith is granted permission to move the franchise to Minneapolis. The
Nov. 17, 1960	American League simultaneously admits an expansion team to Washington, D.C., to replace the Senators A native of Washington and head of the Federal Aviation Administration, Elvin Quesada was awarded the expansion
NOV. 17, 1300	Washington Senators.
Sept. 21, 1961	The final game is played at Griffith Stadium, with the expansion Senators losing to the former Senators — now
Anvil 0, 1000	the Minnesota Twins — 6-3, before just 1,498 fans.
April 9, 1962	
	John F. Kennedy.
July 10, 1962	
	the National League.
	An all-time Washington record crowd of 48,147 fans attend a twinbill at D.C. Stadium vs. the New York Yankees.

	Washington pitcher Tom Cheney establishes a big league record when he strikes out 21 batters during a 16-inning victory at Baltimore.
Dec. 4, 1964	The Ńationals acquire Frank Howard in a seven-player trade with the Los Angeles Dodgers. He goes on to win two AL home run titles in Washington.
April 11, 1966	AL nome full dutes in Washington. Emmett Ashford becomes the first African-American umpire to work a Major League game when he works the Opening Day game at D.C. Stadium between Washington and Cleveland.
June 12, 1967	The Washington Senators defeat the Chicago White Sox, 6-5, in 22 innings at D.C. Stadium, marking the longest night game in baseball history. It requires 6 hours, 38 minutes and ends at 2:43 a.m.
April 8, 1969	The New York Yankees spoil the managerial debut of Ted Williams at RFK Stadium in Washington, 8-4. More than 45,000 fans - including President Richard Nixon - are in attendance.
June 5, 1969	"
July 22, 1969	For the first time in its history, the All-Star Game is postponed due to rain. The game is played the following day at RFK Stadium and hometown favorite Frank Howard delights the fans with a homer.
Sept. 26, 1969	With their 82nd victory, the expansion Senators and manager Ted Williams clinch their only winning season in the
Sept. 21, 1971	MLB owners approve the transfer of the Senators to Arlington, Tex., where they will become the Texas Rangers The 10,852nd and seemingly final game played in Washington ends in a forfeit win for the New York Yankees. The Senators lead 7-5 with two out in the top of the 9th when fans storm onto the field. The field cannot be cleared
Dec. 6, 1973	and the umpires call the game. The relocation of the San Diego Padres to Washington D.C. is approved by National League owners, but prior to the total the term is early to McDepadd's games. Pay Kee, who electe to keep the all his Southern California.
1975-79	that sale the team is sold to McDonald's owner Ray Kroc, who elects to keep the club in Southern California Numerous attempts to purchase Major League teams and move them to Washington fall through, and the city remains without baseball.
1991 and 1994	Washington is considered for expansion by Major League Baseball, but teams are awarded to Denver, Miami, Phoenix and Tampa-St. Petersburg.
Sept. 29, 2004	Baseball finally returns to the nation's capital for the first time in 33 years, as Major League Baseball selects the Washington, D.C. proposal as its choice for relocation of the Montreal Expos. Commissioner Allan H. (Bud) Selig makes the announcement. Relocation of the club is subject to certain contingencies, including a formal vote of ownership at the next owners' meeting in Nov. and passage of legislation by the D.C. Council to provide for financing and construction of a ballpark on the Anacostia River waterfront in Southeast Washington. MLB also provides the United States District Court for the Southern District of Florida the required notice of MLB's intent to move forward with relocating the team. The D.C. agreement also includes financing for the refurbishing of RFK Stadium, where
	the Washington, D.C. franchise would play through the 2007 season. At a ceremony held at historic Main Hall at Union Station, team President Tony Tavares announces the new Washington MLB franchise will be named the Washington Nationals, and that the team colors will be red, white & blue. Washington, D.C. Mayor Anthony A. Williams signs into law a financing package for a new baseball stadium along the Anacostia waterfront in Southeast D.C., calling it "one of my proudest days as mayor."
Feb. 2, 2005	Nationals home & road jerseys officially worn for first time during a Meet & Greet Party at ESPN Zone in downtown
	D.C. GM Jim Bowden, Jose Guillen, Cristian Guzman, Zach Day and Chad Cordero attended.
	Pitchers and catchers report to Viera, Fla. for the Nationals' first Spring Training.
	The Nationals play their first Spring Training game against the New York Mets and is televised by ESPN.
•	Washington Nationals open their inaugural season at Philadelphia, just 132 miles north of RFK Stadium, with an 8-4 setback. Terrmel Sledge hits the first homer in the history of the Nationals in the sixth inning.
	Brad Wilkerson hits his second-career cycle and the Nationals collect their first win, 7-3, at Philadelphia
April 14, 2005	Major League Baseball returns to D.C. as the Nationals defeat the Arizona Diamondbacks, 5-3, as Vinny Castilla delights a capacity crowd of 45,596 by tallying a double, triple and homer. President George W. Bush met the Nationals and threw out the ceremonial first pitch.
	With the No. 4 overall pick in the First-Year Player Draft, the Nationals select University of Virginia infielder Ryan
July 3, 2005	Zinimerinari as the instructione in team instruct. The Nationals down the Cubs, 5-4, in 12 inn. to go a season-high 19 games above .500 at 50-31. The club's offense flounders in the second half, and Washington caps its return to MLB with an 81-81 mark by season's end.
March 14, 2006	After midnight, the D.C. Council approves a ballpark lease after voting down the measure earlier in the evening Washington, D.C. Mayor Anthony Williams, the D.C. Sports & Entertainment Commission and the Washington Nationals unveil plans for a 41,000-seat state-of-the-art baseball stadium located in Southeast D.C.
May 4 2006	Ground is officially broken on the Nationals' new ballpark in Southeast D.C.
	MLB and the Nationals announce the official transfer of ownership from Major League Baseball to an ownership group headed by Washington developer Theodore N. Lerner, his son Mark D. Lerner, sons-in-law Edward L. Cohen
Sept. 16, 2006	and Robert K. Tanenbaum, and their families. Alfonso Soriano becomes the fourth member of the 40/40 club when he steals his 40th base of the season. He goes
Nov. 14, 2006	on to hit 46 homers and collect 41 stolen bases on the year Manny Acta is named manager of the Nationals, becoming just the second skipper in the brief history of the club. Acta becomes the youngest active manager in MLB at the age of 37.

Sept. 23, 2007	The Nationals play their final game at RFK Stadium, the 1,047th in the history of the facility. The Nationals' 5-3
	win over Philadelphia gives Washington a winning record (122-121) during its three-year stay at RFK.
March 30, 2008	The Nationals host Atlanta in the inaugural regular-season contest at Nationals Park. The Nationals top the Braves,
	3-2, on Ryan Zimmerman's game-ending solo shot in the ninth inning. The game is televised worldwide on ESPN's
	Sunday Night Baseball.
July 27, 2009	Josh Willingham hits two grand slams in game at Milwaukee, becoming the 13th player in history to do so.
Aug. 17, 2009	The Nationals agree to terms with Stephen Strasburg, the No. 1 overall selection in the 2009 First-Year Player Draft
	(June 9).
Aug. 20, 2009	Mike Rizzo is named the Nationals' Senior Vice President & General Manager. Rizzo had filled the position with an
	"interim" tag since March 1, when former GM Jim Bowden stepped down from his post.
Nov. 12, 2009	Jim Riggleman is named the third full-time manager of the Nationals. Riggleman skippered the club as "interim
	manager" for the second half of the 2009 season, after Manny Acta was relieved of his duties on July 13.
April 5, 2010	President Barack Obama tosses first pitch prior to season-opening loss vs. Philadelphia (L, 1-11).
	President Barack Obama (058e) inst pitch prior to season-opening 1055 vs. Finiaderphia (E, 1-11). Stephen Strasburg strikes out 14 batters without a walk and earns the win in his Major League debut vs. Pittsburgh.
	Stephen strasburg strikes out 14 patters without a walk and earns the will in its major league debut vs. Fittsburgh The Nationals agree to terms with outfielder Bryce Harper, the No. 1 overall selection in the 2010 Draft.
	The Nationals agree to terms with outlieder bryce harper, the No. 1 overall selection in the 2010 brait Washington inks free agent outfielder Jayson Werth to monumental seven-year contract.
May 17, 2011	Former Washington Senators slugger Harmon Killebrew dies at the age of 74.
May 31, 2011	The Lerner family and the Washington Nationals Dream Foundation break ground on the Washington Nationals
	Youth Baseball Academy, located east of the Anacostia River.
June 23, 2011	Jim Riggleman resigns from his position of manager. Bench coach John McLaren serves as interim manager.
June 26, 2011	Davey Johnson is named manager of the Nationals, and begins his new role the following day at the Los Angeles
	Angels.
Aug. 16, 2011	Nationals agree to terms with top five selections from 2011 First-Year Player Draft: Infielder Anthony Rendon (6th
	overall, first round), right-handed pitcher Alex Meyer (23rd overall, first round), outfielder Brian Goodwin (34th
	overall, comp round), left-handed pitcher Matt Purke (3rd round) and left-handed pitcher Kylin Turnbull (4th round).
Dec. 23, 2011	Nationals acquire Gio Gonzalez in six-player trade with the Oakland Athletics.
Feb 1 2012	Rasehall America names Washington Nationals ton minor league system in MLR
	Baseball America names Washington Nationals top minor league system in MLB. Ryan 7 immerman agrees to terms on a long-term contract extension that keeps him in D.C. through at least 2019
Feb. 26, 2012	Ryan Zimmerman agrees to terms on a long-term contract extension that keeps him in D.C. through at least 2019.
Feb. 26, 2012 April 28, 2012	Ryan Zimmerman agrees to terms on a long-term contract extension that keeps him in D.C. through at least 2019. Bryce Harper makes MLB debut at Los Angeles, going 1-for-3 with a double and an RBI.
Feb. 26, 2012 April 28, 2012	Ryan Zimmerman agrees to terms on a long-term contract extension that keeps him in D.C. through at least 2019 Bryce Harper makes MLB debut at Los Angeles, going 1-for-3 with a double and an RBI Stephen Strasburg, Gio Gonzalez and Bryce Harper compete in 83rd MLB All-Star Game in Kansas Citylan Desmond
Feb. 26, 2012 April 28, 2012 July 10, 2012	Ryan Zimmerman agrees to terms on a long-term contract extension that keeps him in D.C. through at least 2019 Bryce Harper makes MLB debut at Los Angeles, going 1-for-3 with a double and an RBI Stephen Strasburg, Gio Gonzalez and Bryce Harper compete in 83rd MLB All-Star Game in Kansas Citylan Desmond was named to team. but did not attend due to injury.
Feb. 26, 2012	Ryan Zimmerman agrees to terms on a long-term contract extension that keeps him in D.C. through at least 2019 Bryce Harper makes MLB debut at Los Angeles, going 1-for-3 with a double and an RBI Stephen Strasburg, Gio Gonzalez and Bryce Harper compete in 83rd MLB All-Star Game in Kansas Citylan Desmond was named to team, but did not attend due to injury Nationals agree to terms with Lucas Giolito, No. 16 selection in 2012 First-Year Player Draft (June 4).
Feb. 26, 2012	Ryan Zimmerman agrees to terms on a long-term contract extension that keeps him in D.C. through at least 2019 Bryce Harper makes MLB debut at Los Angeles, going 1-for-3 with a double and an RBI Stephen Strasburg, Gio Gonzalez and Bryce Harper compete in 83rd MLB All-Star Game in Kansas Citylan Desmond was named to team, but did not attend due to injury Nationals agree to terms with Lucas Giolito, No. 16 selection in 2012 First-Year Player Draft (June 4) With a 2-1 win over the Cubs, the Nationals secure the first winning season by a D.C. baseball team since 1969.
Feb. 26, 2012	Ryan Zimmerman agrees to terms on a long-term contract extension that keeps him in D.C. through at least 2019 Bryce Harper makes MLB debut at Los Angeles, going 1-for-3 with a double and an RBI Stephen Strasburg, Gio Gonzalez and Bryce Harper compete in 83rd MLB All-Star Game in Kansas Citylan Desmond was named to team, but did not attend due to injury Nationals agree to terms with Lucas Giolito, No. 16 selection in 2012 First-Year Player Draft (June 4) With a 2-1 win over the Cubs, the Nationals secure the first winning season by a D.C. baseball team since 1969 The Nationals clinch their first Postseason berth with 4-1 win vs. the Dodgers. (D.C.'s first Postseason berth since
Feb. 26, 2012	Ryan Zimmerman agrees to terms on a long-term contract extension that keeps him in D.C. through at least 2019 Bryce Harper makes MLB debut at Los Angeles, going 1-for-3 with a double and an RBI Stephen Strasburg, Gio Gonzalez and Bryce Harper compete in 83rd MLB All-Star Game in Kansas Citylan Desmond was named to team, but did not attend due to injury Nationals agree to terms with Lucas Giolito, No. 16 selection in 2012 First-Year Player Draft (June 4) With a 2-1 win over the Cubs, the Nationals secure the first winning season by a D.C. baseball team since 1969 The Nationals clinch their first Postseason berth with 4-1 win vs. the Dodgers. (D.C.'s first Postseason berth since 1933).
Feb. 26, 2012	Ryan Zimmerman agrees to terms on a long-term contract extension that keeps him in D.C. through at least 2019 Bryce Harper makes MLB debut at Los Angeles, going 1-for-3 with a double and an RBI Stephen Strasburg, Gio Gonzalez and Bryce Harper compete in 83rd MLB All-Star Game in Kansas Citylan Desmond was named to team, but did not attend due to injury Nationals agree to terms with Lucas Giolito, No. 16 selection in 2012 First-Year Player Draft (June 4) With a 2-1 win over the Cubs, the Nationals secure the first winning season by a D.C. baseball team since 1969 The Nationals clinch their first Postseason berth with 4-1 win vs. the Dodgers. (D.C.'s first Postseason berth since 1933) Gio Gonzalez wins 20th game and notches 200th strikeout vs. Milwaukee.
Feb. 26, 2012	Ryan Zimmerman agrees to terms on a long-term contract extension that keeps him in D.C. through at least 2019 Bryce Harper makes MLB debut at Los Angeles, going 1-for-3 with a double and an RBI Stephen Strasburg, Gio Gonzalez and Bryce Harper compete in 83rd MLB All-Star Game in Kansas Citylan Desmond was named to team, but did not attend due to injury Nationals agree to terms with Lucas Giolito, No. 16 selection in 2012 First-Year Player Draft (June 4) With a 2-1 win over the Cubs, the Nationals secure the first winning season by a D.C. baseball team since 1969 The Nationals clinch their first Postseason berth with 4-1 win vs. the Dodgers. (D.C.'s first Postseason berth since 1933) Gio Gonzalez wins 20th game and notches 200th strikeout vs. Milwaukee The Nationals clinch the franchise's first NL East title.
Feb. 26, 2012	Ryan Zimmerman agrees to terms on a long-term contract extension that keeps him in D.C. through at least 2019 Bryce Harper makes MLB debut at Los Angeles, going 1-for-3 with a double and an RBI Stephen Strasburg, Gio Gonzalez and Bryce Harper compete in 83rd MLB All-Star Game in Kansas Citylan Desmond was named to team, but did not attend due to injury Nationals agree to terms with Lucas Giolito, No. 16 selection in 2012 First-Year Player Draft (June 4) With a 2-1 win over the Cubs, the Nationals secure the first winning season by a D.C. baseball team since 1969 The Nationals clinch their first Postseason berth with 4-1 win vs. the Dodgers. (D.C.'s first Postseason berth since 1933) Gio Gonzalez wins 20th game and notches 200th strikeout vs. Milwaukee The Nationals clinch the franchise's first NL East title Teddy wins his first Presidents Race in the season finale.
Feb. 26, 2012	Ryan Zimmerman agrees to terms on a long-term contract extension that keeps him in D.C. through at least 2019 Bryce Harper makes MLB debut at Los Angeles, going 1-for-3 with a double and an RBI Stephen Strasburg, Gio Gonzalez and Bryce Harper compete in 83rd MLB All-Star Game in Kansas Citylan Desmond was named to team, but did not attend due to injury Nationals agree to terms with Lucas Giolito, No. 16 selection in 2012 First-Year Player Draft (June 4) With a 2-1 win over the Cubs, the Nationals secure the first winning season by a D.C. baseball team since 1969 The Nationals clinch their first Postseason berth with 4-1 win vs. the Dodgers. (D.C.'s first Postseason berth since 1933) Gio Gonzalez wins 20th game and notches 200th strikeout vs. Milwaukee The Nationals clinch the franchise's first NL East title.
Feb. 26, 2012	Ryan Zimmerman agrees to terms on a long-term contract extension that keeps him in D.C. through at least 2019 Bryce Harper makes MLB debut at Los Angeles, going 1-for-3 with a double and an RBI Stephen Strasburg, Gio Gonzalez and Bryce Harper compete in 83rd MLB All-Star Game in Kansas Citylan Desmond was named to team, but did not attend due to injury Nationals agree to terms with Lucas Giolito, No. 16 selection in 2012 First-Year Player Draft (June 4) With a 2-1 win over the Cubs, the Nationals secure the first winning season by a D.C. baseball team since 1969 The Nationals clinch their first Postseason berth with 4-1 win vs. the Dodgers. (D.C.'s first Postseason berth since 1933) Gio Gonzalez wins 20th game and notches 200th strikeout vs. Milwaukee The Nationals clinch the franchise's first NL East title Teddy wins his first Presidents Race in the season finale The Nationals collect the first Postseason win by a D.C. baseball team since 1933 with 3-2 win at St. Louis (Game 1 of NLDS).
Feb. 26, 2012	Ryan Zimmerman agrees to terms on a long-term contract extension that keeps him in D.C. through at least 2019 Bryce Harper makes MLB debut at Los Angeles, going 1-for-3 with a double and an RBI Stephen Strasburg, Gio Gonzalez and Bryce Harper compete in 83rd MLB All-Star Game in Kansas Citylan Desmond was named to team, but did not attend due to injury Nationals agree to terms with Lucas Giolito, No. 16 selection in 2012 First-Year Player Draft (June 4) With a 2-1 win over the Cubs, the Nationals secure the first winning season by a D.C. baseball team since 1969 The Nationals clinch their first Postseason berth with 4-1 win vs. the Dodgers. (D.C.'s first Postseason berth since 1933) Gio Gonzalez wins 20th game and notches 200th strikeout vs. Milwaukee The Nationals clinch the franchise's first NL East title Teddy wins his first Presidents Race in the season finale The Nationals collect the first Postseason win by a D.C. baseball team since 1933 with 3-2 win at St. Louis (Game 1 of NLDS) Jayson Werth hits a dramatic walk-off blast in ninth inning, giving the Nationals a 2-1 win in Game 4 of the NLDS.
Feb. 26, 2012	Ryan Zimmerman agrees to terms on a long-term contract extension that keeps him in D.C. through at least 2019 Bryce Harper makes MLB debut at Los Angeles, going 1-for-3 with a double and an RBI Stephen Strasburg, Gio Gonzalez and Bryce Harper compete in 83rd MLB All-Star Game in Kansas Citylan Desmond was named to team, but did not attend due to injury Nationals agree to terms with Lucas Giolito, No. 16 selection in 2012 First-Year Player Draft (June 4) With a 2-1 win over the Cubs, the Nationals secure the first winning season by a D.C. baseball team since 1969 The Nationals clinch their first Postseason berth with 4-1 win vs. the Dodgers. (D.C.'s first Postseason berth since 1933) Gio Gonzalez wins 20th game and notches 200th strikeout vs. Milwaukee The Nationals clinch the franchise's first NL East title Teddy wins his first Presidents Race in the season finale The Nationals collect the first Postseason win by a D.C. baseball team since 1933 with 3-2 win at St. Louis (Game 1 of NLDS) Jayson Werth hits a dramatic walk-off blast in ninth inning, giving the Nationals a 2-1 win in Game 4 of the NLDS Nationals surrender two-run lead in ninth and lose Game 5 of NLDS by a 9-7 score, ending first postseason run.
Feb. 26, 2012	Ryan Zimmerman agrees to terms on a long-term contract extension that keeps him in D.C. through at least 2019 Bryce Harper makes MLB debut at Los Angeles, going 1-for-3 with a double and an RBI Stephen Strasburg, Gio Gonzalez and Bryce Harper compete in 83rd MLB All-Star Game in Kansas Citylan Desmond was named to team, but did not attend due to injury Nationals agree to terms with Lucas Giolito, No. 16 selection in 2012 First-Year Player Draft (June 4) With a 2-1 win over the Cubs, the Nationals secure the first winning season by a D.C. baseball team since 1969 The Nationals clinch their first Postseason berth with 4-1 win vs. the Dodgers. (D.C.'s first Postseason berth since 1933) Gio Gonzalez wins 20th game and notches 200th strikeout vs. Milwaukee The Nationals clinch the franchise's first NL East title Teddy wins his first Presidents Race in the season finale The Nationals collect the first Postseason win by a D.C. baseball team since 1933 with 3-2 win at St. Louis (Game 1 of NLDS) Jayson Werth hits a dramatic walk-off blast in ninth inning, giving the Nationals a 2-1 win in Game 4 of the NLDS Nationals surrender two-run lead in ninth and lose Game 5 of NLDS by a 9-7 score, ending first postseason run Bryce Harper is named Rookie of the Year, becoming the NL's youngest position player to earn the award.
Feb. 26, 2012	Ryan Zimmerman agrees to terms on a long-term contract extension that keeps him in D.C. through at least 2019 Bryce Harper makes MLB debut at Los Angeles, going 1-for-3 with a double and an RBI Stephen Strasburg, Gio Gonzalez and Bryce Harper compete in 83rd MLB All-Star Game in Kansas Citylan Desmond was named to team, but did not attend due to injury Nationals agree to terms with Lucas Giolito, No. 16 selection in 2012 First-Year Player Draft (June 4) With a 2-1 win over the Cubs, the Nationals secure the first winning season by a D.C. baseball team since 1969 The Nationals clinch their first Postseason berth with 4-1 win vs. the Dodgers. (D.C.'s first Postseason berth since 1933) Gio Gonzalez wins 20th game and notches 200th strikeout vs. Milwaukee The Nationals clinch the franchise's first NL East title Teddy wins his first Presidents Race in the season finale The Nationals collect the first Postseason win by a D.C. baseball team since 1933 with 3-2 win at St. Louis (Game 1 of NLDS) Jayson Werth hits a dramatic walk-off blast in ninth inning, giving the Nationals a 2-1 win in Game 4 of the NLDS Nationals surrender two-run lead in ninth and lose Game 5 of NLDS by a 9-7 score, ending first postseason run Bryce Harper is named Rookie of the Year, becoming the NL's youngest position player to earn the award Bryce Harper homers in his first two at bats of the season in a 2-0 Opening Day victory over Miami.
Feb. 26, 2012	Ryan Zimmerman agrees to terms on a long-term contract extension that keeps him in D.C. through at least 2019 Bryce Harper makes MLB debut at Los Angeles, going 1-for-3 with a double and an RBI Stephen Strasburg, Gio Gonzalez and Bryce Harper compete in 83rd MLB All-Star Game in Kansas Citylan Desmond was named to team, but did not attend due to injury Nationals agree to terms with Lucas Giolito, No. 16 selection in 2012 First-Year Player Draft (June 4) With a 2-1 win over the Cubs, the Nationals secure the first winning season by a D.C. baseball team since 1969 The Nationals clinch their first Postseason berth with 4-1 win vs. the Dodgers. (D.C.'s first Postseason berth since 1933) Gio Gonzalez wins 20th game and notches 200th strikeout vs. Milwaukee The Nationals clinch the franchise's first NL East title Teddy wins his first Presidents Race in the season finale The Nationals collect the first Postseason win by a D.C. baseball team since 1933 with 3-2 win at St. Louis (Game 1 of NLDS) Jayson Werth hits a dramatic walk-off blast in ninth inning, giving the Nationals a 2-1 win in Game 4 of the NLDS Nationals surrender two-run lead in ninth and lose Game 5 of NLDS by a 9-7 score, ending first postseason run Bryce Harper is named Rookie of the Year, becoming the NL's youngest position player to earn the award. Bryce Harper homers in his first two at bats of the season in a 2-0 Opening Day victory over Miami Ryan Zimmerman hits a career-high three home runs, all off Baltimore starter Chris Tillman, in Washington's 9-6
Feb. 26, 2012 April 28, 2012 July 10, 2012 June 13, 2012 Sept. 3, 2012 Sept. 20, 2012 Sept. 22, 2012 Oct. 1, 2012 Oct. 3, 2012 Oct. 7, 2012 Oct. 11, 2012 Oct. 12, 2012 April 1, 2013 May 29, 2013	Ryan Zimmerman agrees to terms on a long-term contract extension that keeps him in D.C. through at least 2019 Bryce Harper makes MLB debut at Los Angeles, going 1-for-3 with a double and an RBI Stephen Strasburg, Gio Gonzalez and Bryce Harper compete in 83rd MLB All-Star Game in Kansas Citylan Desmond was named to team, but did not attend due to injury Nationals agree to terms with Lucas Giolito, No. 16 selection in 2012 First-Year Player Draft (June 4) With a 2-1 win over the Cubs, the Nationals secure the first winning season by a D.C. baseball team since 1969 The Nationals clinch their first Postseason berth with 4-1 win vs. the Dodgers. (D.C.'s first Postseason berth since 1933) Gio Gonzalez wins 20th game and notches 200th strikeout vs. Milwaukee The Nationals clinch the franchise's first NL East title Teddy wins his first Presidents Race in the season finale The Nationals collect the first Postseason win by a D.C. baseball team since 1933 with 3-2 win at St. Louis (Game 1 of NLDS) Jayson Werth hits a dramatic walk-off blast in ninth inning, giving the Nationals a 2-1 win in Game 4 of the NLDS Nationals surrender two-run lead in ninth and lose Game 5 of NLDS by a 9-7 score, ending first postseason run Bryce Harper is named Rookie of the Year, becoming the NL's youngest position player to earn the award. Bryce Harper homers in his first two at bats of the season in a 2-0 Opening Day victory over Miami Ryan Zimmerman hits a career-high three home runs, all off Baltimore starter Chris Tillman, in Washington's 9-6 defeat at the hands of the Orioles
Feb. 26, 2012 April 28, 2012 July 10, 2012 June 13, 2012 Sept. 3, 2012 Sept. 20, 2012 Sept. 22, 2012 Oct. 1, 2012 Oct. 3, 2012 Oct. 7, 2012 Oct. 11, 2012 Oct. 12, 2012 April 1, 2013 May 29, 2013	Ryan Zimmerman agrees to terms on a long-term contract extension that keeps him in D.C. through at least 2019 Bryce Harper makes MLB debut at Los Angeles, going 1-for-3 with a double and an RBI Stephen Strasburg, Gio Gonzalez and Bryce Harper compete in 83rd MLB All-Star Game in Kansas Citylan Desmond was named to team, but did not attend due to injury Nationals agree to terms with Lucas Giolito, No. 16 selection in 2012 First-Year Player Draft (June 4) With a 2-1 win over the Cubs, the Nationals secure the first winning season by a D.C. baseball team since 1969 The Nationals clinch their first Postseason berth with 4-1 win vs. the Dodgers. (D.C.'s first Postseason berth since 1933) Gio Gonzalez wins 20th game and notches 200th strikeout vs. Milwaukee The Nationals clinch the franchise's first NL East title Teddy wins his first Presidents Race in the season finale The Nationals collect the first Postseason win by a D.C. baseball team since 1933 with 3-2 win at St. Louis (Game 1 of NLDS) Jayson Werth hits a dramatic walk-off blast in ninth inning, giving the Nationals a 2-1 win in Game 4 of the NLDS Nationals surrender two-run lead in ninth and lose Game 5 of NLDS by a 9-7 score, ending first postseason run Bryce Harper is named Rookie of the Year, becoming the NL's youngest position player to earn the award. Bryce Harper homers in his first two at bats of the season in a 2-0 Opening Day victory over Miami Ryan Zimmerman hits a career-high three home runs, all off Baltimore starter Chris Tillman, in Washington's 9-6 defeat at the hands of the Orioles At 20 years, 273 days old, Bryce Harper starts in center field for the National League in the 84th MLB All-Star Game,
Feb. 26, 2012	Ryan Zimmerman agrees to terms on a long-term contract extension that keeps him in D.C. through at least 2019 Bryce Harper makes MLB debut at Los Angeles, going 1-for-3 with a double and an RBI Stephen Strasburg, Gio Gonzalez and Bryce Harper compete in 83rd MLB All-Star Game in Kansas Citylan Desmond was named to team, but did not attend due to injury Nationals agree to terms with Lucas Giolito, No. 16 selection in 2012 First-Year Player Draft (June 4) With a 2-1 win over the Cubs, the Nationals secure the first winning season by a D.C. baseball team since 1969 The Nationals clinch their first Postseason berth with 4-1 win vs. the Dodgers. (D.C.'s first Postseason berth since 1933) Gio Gonzalez wins 20th game and notches 200th strikeout vs. Milwaukee The Nationals clinch the franchise's first NL East title Teddy wins his first Presidents Race in the season finale The Nationals collect the first Postseason win by a D.C. baseball team since 1933 with 3-2 win at St. Louis (Game 1 of NLDS) Jayson Werth hits a dramatic walk-off blast in ninth inning, giving the Nationals a 2-1 win in Game 4 of the NLDS Nationals surrender two-run lead in ninth and lose Game 5 of NLDS by a 9-7 score, ending first postseason run Bryce Harper is named Rookie of the Year, becoming the NL's youngest position player to earn the award Bryce Harper homers in his first two at bats of the season in a 2-0 Opening Day victory over Miami Ryan Zimmerman hits a career-high three home runs, all off Baltimore starter Chris Tillman, in Washington's 9-6 defeat at the hands of the Orioles At 20 years, 273 days old, Bryce Harper starts in center field for the National League in the 84th MLB All-Star Game, becoming the youngest player to start for the NL.
Feb. 26, 2012	Ryan Zimmerman agrees to terms on a long-term contract extension that keeps him in D.C. through at least 2019 Bryce Harper makes MLB debut at Los Angeles, going 1-for-3 with a double and an RBI Stephen Strasburg, Gio Gonzalez and Bryce Harper compete in 83rd MLB All-Star Game in Kansas Citylan Desmond was named to team, but did not attend due to injury Nationals agree to terms with Lucas Giolito, No. 16 selection in 2012 First-Year Player Draft (June 4) With a 2-1 win over the Cubs, the Nationals secure the first winning season by a D.C. baseball team since 1969 The Nationals clinch their first Postseason berth with 4-1 win vs. the Dodgers. (D.C.'s first Postseason berth since 1933) Gio Gonzalez wins 20th game and notches 200th strikeout vs. Milwaukee The Nationals clinch the franchise's first NL East title Teddy wins his first Presidents Race in the season finale The Nationals collect the first Postseason win by a D.C. baseball team since 1933 with 3-2 win at St. Louis (Game 1 of NLDS) Jayson Werth hits a dramatic walk-off blast in ninth inning, giving the Nationals a 2-1 win in Game 4 of the NLDS Nationals surrender two-run lead in ninth and lose Game 5 of NLDS by a 9-7 score, ending first postseason run Bryce Harper is named Rookie of the Year, becoming the NL's youngest position player to earn the award. Bryce Harper homers in his first two at bats of the season in a 2-0 Opening Day victory over Miami Ryan Zimmerman hits a career-high three home runs, all off Baltimore starter Chris Tillman, in Washington's 9-6 defeat at the hands of the Orioles At 20 years, 273 days old, Bryce Harper starts in center field for the National League in the 84th MLB All-Star Game, becoming the youngest player to start for the NL Denard Span's career-long hitting streak is snapped at 29 games. It is the longest hitting streak in MLB in 2013
Feb. 26, 2012 April 28, 2012 July 10, 2012 June 13, 2012 Sept. 3, 2012 Sept. 20, 2012 Sept. 22, 2012 Oct. 1, 2012 Oct. 3, 2012 Oct. 7, 2012 Oct. 12, 2012 Nov. 12, 2012 April 1, 2013 May 29, 2013 July 16, 2013 Sept. 19, 2013	Ryan Zimmerman agrees to terms on a long-term contract extension that keeps him in D.C. through at least 2019 Bryce Harper makes MLB debut at Los Angeles, going 1-for-3 with a double and an RBI Stephen Strasburg, Gio Gonzalez and Bryce Harper compete in 83rd MLB All-Star Game in Kansas Citylan Desmond was named to team, but did not attend due to injury Nationals agree to terms with Lucas Giolito, No. 16 selection in 2012 First-Year Player Draft (June 4) With a 2-1 win over the Cubs, the Nationals secure the first winning season by a D.C. baseball team since 1969 The Nationals clinch their first Postseason berth with 4-1 win vs. the Dodgers. (D.C.'s first Postseason berth since 1933) Gio Gonzalez wins 20th game and notches 200th strikeout vs. Milwaukee The Nationals clinch the franchise's first NL East title Teddy wins his first Presidents Race in the season finale The Nationals collect the first Postseason win by a D.C. baseball team since 1933 with 3-2 win at St. Louis (Game 1 of NLDS) Jayson Werth hits a dramatic walk-off blast in ninth inning, giving the Nationals a 2-1 win in Game 4 of the NLDS Nationals surrender two-run lead in ninth and lose Game 5 of NLDS by a 9-7 score, ending first postseason run Bryce Harper is named Rookie of the Year, becoming the NL's youngest position player to earn the award. Bryce Harper homers in his first two at bats of the season in a 2-0 Opening Day victory over Miami Ryan Zimmerman hits a career-high three home runs, all off Baltimore starter Chris Tillman, in Washington's 9-6 defeat at the hands of the Orioles At 20 years, 273 days old, Bryce Harper starts in center field for the National League in the 84th MLB All-Star Game, becoming the youngest player to start for the NL Denard Span's career-long hitting streak is snapped at 29 games. It is the longest hitting streak in MLB in 2013 and the second-longest in the nine-year history of the Nationals.
Feb. 26, 2012 April 28, 2012 July 10, 2012 June 13, 2012 Sept. 3, 2012 Sept. 20, 2012 Sept. 22, 2012 Oct. 1, 2012 Oct. 3, 2012 Oct. 7, 2012 Oct. 12, 2012 Nov. 12, 2012 April 1, 2013 May 29, 2013 July 16, 2013 Sept. 19, 2013	Ryan Zimmerman agrees to terms on a long-term contract extension that keeps him in D.C. through at least 2019 Bryce Harper makes MLB debut at Los Angeles, going 1-for-3 with a double and an RBI Stephen Strasburg, Gio Gonzalez and Bryce Harper compete in 83rd MLB All-Star Game in Kansas Citylan Desmond was named to team, but did not attend due to injury Nationals agree to terms with Lucas Giolito, No. 16 selection in 2012 First-Year Player Draft (June 4) With a 2-1 win over the Cubs, the Nationals secure the first winning season by a D.C. baseball team since 1969 The Nationals clinch their first Postseason berth with 4-1 win vs. the Dodgers. (D.C.'s first Postseason berth since 1933) Gio Gonzalez wins 20th game and notches 200th strikeout vs. Milwaukee The Nationals clinch the franchise's first NL East title Teddy wins his first Presidents Race in the season finale The Nationals collect the first Postseason win by a D.C. baseball team since 1933 with 3-2 win at St. Louis (Game 1 of NLDS) Jayson Werth hits a dramatic walk-off blast in ninth inning, giving the Nationals a 2-1 win in Game 4 of the NLDS Nationals surrender two-run lead in ninth and lose Game 5 of NLDS by a 9-7 score, ending first postseason run Bryce Harper is named Rookie of the Year, becoming the NL's youngest position player to earn the award. Bryce Harper homers in his first two at bats of the season in a 2-0 Opening Day victory over Miami Ryan Zimmerman hits a career-high three home runs, all off Baltimore starter Chris Tillman, in Washington's 9-6 defeat at the hands of the Orioles At 20 years, 273 days old, Bryce Harper starts in center field for the National League in the 84th MLB All-Star Game, becoming the youngest player to start for the NL Denard Span's career-long hitting streak is snapped at 29 games. It is the longest hitting streak in MLB in 2013 and the second-longest in the nine-year history of the Nationals Washington falls, 3-2, at Arizona
Feb. 26, 2012 April 28, 2012 July 10, 2012 June 13, 2012 Sept. 3, 2012 Sept. 20, 2012 Sept. 22, 2012 Oct. 1, 2012 Oct. 3, 2012 Oct. 7, 2012 Oct. 12, 2012 Nov. 12, 2012 April 1, 2013 May 29, 2013 July 16, 2013 Sept. 19, 2013	Ryan Zimmerman agrees to terms on a long-term contract extension that keeps him in D.C. through at least 2019 Bryce Harper makes MLB debut at Los Angeles, going 1-for-3 with a double and an RBI Stephen Strasburg, Gio Gonzalez and Bryce Harper compete in 83rd MLB All-Star Game in Kansas Citylan Desmond was named to team, but did not attend due to injury Nationals agree to terms with Lucas Giolito, No. 16 selection in 2012 First-Year Player Draft (June 4) With a 2-1 win over the Cubs, the Nationals secure the first winning season by a D.C. baseball team since 1969 The Nationals clinch their first Postseason berth with 4-1 win vs. the Dodgers. (D.C.'s first Postseason berth since 1933) Gio Gonzalez wins 20th game and notches 200th strikeout vs. Milwaukee The Nationals clinch the franchise's first NL East title Teddy wins his first Presidents Race in the season finale The Nationals collect the first Postseason win by a D.C. baseball team since 1933 with 3-2 win at St. Louis (Game 1 of NLDS) Jayson Werth hits a dramatic walk-off blast in ninth inning, giving the Nationals a 2-1 win in Game 4 of the NLDS Nationals surrender two-run lead in ninth and lose Game 5 of NLDS by a 9-7 score, ending first postseason run Bryce Harper is named Rookie of the Year, becoming the NL's youngest position player to earn the award. Bryce Harper homers in his first two at bats of the season in a 2-0 Opening Day victory over Miami Ryan Zimmerman hits a career-high three home runs, all off Baltimore starter Chris Tillman, in Washington's 9-6 defeat at the hands of the Orioles At 20 years, 273 days old, Bryce Harper starts in center field for the National League in the 84th MLB All-Star Game, becoming the youngest player to start for the NL Denard Span's career-long hitting streak is snapped at 29 games. It is the longest hitting streak in MLB in 2013 and the second-longest in the nine-year history of the Nationals.

At a ceremony held Nov. 22, 2004 in the historic Main Hall at Union Station, (then) team president Tony Tavares announced the new Washington MLB franchise would be named the Washington Nationals and the color scheme would consist of red, white and blue.

The Nationals moniker had previously served two other Washington baseball franchises. A team called the Nationals first played in the District during the 1870s and 1880s, and a second American League team played at Griffith Stadium from 1901 until 1956. Owner Calvin Griffith then officially changed Washington's name to Senators for the 1957 season.

The name was selected based on an evaluation of a myriad of factors, including data collected through local focus groups and other forms of research.

Matt Williams is named the fifth full-time manager of the Washington Nationals. Mike Rizzo fortifies the Nationals starting pitching rotation, acquiring Doug Fister from the Detroit Tigers in exchange
for Ian Krol, Steve Lombardozzi and Robbie Ray.
The Washington Nationals Youth Baseball Academy opens in Southeast Washington, D.C.
Miller Park in the longest game (by innings) in Nationals (2005-pres.) history at the time. Zimmerman's first career
extra-inning HR is made possible by a seven-reliever collaboration that lasted 10.0 scoreless innings. Washington's
defense turns three double plays and individually, shortstop Ian Desmond makes two dazzling 6-3 putouts in the
5.5 hole, while Denard Span made a game-saving catch at the wall in the 14th. Anthony Rendon's 12th HR, a solo
shot in the eighth, ties the score at 2-2 and ultimately sends the game to extra innings.
Gio Gonzalez becomes the first pitcher to record his 1,000th career strikeout while pitching for the Nationals.
The Nationals post a 10-game winning streak, tied for the longest in Nationals history (2005-present). The 10-game
streak ties the longest in MLB in 2014 and featured five walk-off victories Stephen Strasburg becomes the second Nationals pitcher to eclipse the 200-strikeout plateau when he strikes out
Giants pitcher Ryan Vogelsong in the second inning.
Adam LaRoche hits a game-tying homer, laces a go-ahead single and legs out the game-winning RBI in a legendary
performance (back tightness, bruised elbow, body flu) in Washington's 14-inning, 8-5 win Sept. 3 at the Los Angeles
Dodgers. At 5 hours and 34 minutes, the 14-inning marathon was the longest game (by time) in the 10-year history
of the Washington Nationals at that point.
Ian Desmond steals his 20th base, becoming the fourth shortstop in MLB history to achieve 20-20 status for the
third time (Alex Rodriguez - 3, Jimmy Rollins - 4, Hanley Ramirez - 4).
Nationals clinch their second National League East title via a 3-0 win over the Atlanta Braves at Turner Field.By
the end of the 2014 campaign, Washington builds a 17.0 game lead over the rest of the NL East, MLB's largest
since the 100-win Angels won the AL West by 21.0 games over Texas in 2008 and the largest in the 81-year history (1901-pres.) of modern baseball in D.C.
In Washington's season-ending 1-0 home win over the Marlins, Jordan Zimmermann walks one and strikes out 10
while tossing not only the first no-hitter in Nationals history, but the first tossed in the nation's capital since AL
Nationals Bobby Burke turned the trick on Aug. 31, 1931 vs. Boston. Steven Souza Jr.'s miraculous diving catch on
deep line drive to left field by Christian Yelich secures Zimmermann's no-hitter. In the same game, Denard Span
sets a new Nationals single-season mark with his 184th hit, a third-inning double.
In Game 2 of the National League Division Series, the Giants top the Nationals, 2-1, in 18 innings. At 6 hours, 23
minutes, the game marks the longest (by time) in MLB Postseason history and the 18 innings played are tied for
the most (Atlanta at Houston, Game 4 2005 NLDS) in MLB Postseason history The Nationals are eliminated from MLB's Postseason after falling to the Giants, 3-2, in Game 4 of the NLDS.
The Nationals sign Max Scherzer to an historic seven-year contract.
The Nationals are awarded the 2018 MLB All-Star Game, as announced by Commissioner Robert D. Manfred Jr.
Bryce Harper clubs six home runs in a span of three games, culminating in his third career walk-off home run
on May 9 vs. Atlanta. On May 7 vs. Miami, Harper (22 years, 202 days) becomes the 10th-youngest player in MLB history to hit three home runs in a game. He is only the fifth player since 1920 (when RBI became a statistic) to
hit at least six home runs and record at least 12 RBI over a span of three games.
through 8.2 innings before a 2-2 slider hits pinch hitter Jose Tabata on the left elbow. Scherzer finishes the day
with 10 strikeouts as the Nationals top the Pirates, 6-0.
With two home runs against St. Louis, Ryan Zimmerman becomes the first player in Nationals history (2005-present)
to reach the 200 home run mark exclusively with the Nationals. He joins Vladimir Guerrero (234), Andre Dawson
(225), Gary Carter (220) and Tim Wallach (204) as the only players in Montreal/Washington history to reach 200
home runs. Pinch hitter Michael A. Taylor hits the first pinch-hit, walk-off home run in Washington Nationals history, a three-
run homer to center field as the Nationals top the Atlanta Braves, 5-2. It is the first walk-off home run and first
pinch-hit home run of Taylor's career.
Major League history. Scherzer joins Johnny Vander Meer (1938), Allie Reynolds (1951), Virgil Trucks (1952), Nolan
Ryan (1973) and Roy Halladay (2010), becoming just the sixth pitcher in MLB history to throw two no-hitters in
the same season (including the Postseason). Just one baserunner, catcher Kevin Plawecki, reaches base, due to
a fielding error by third baseman Yunel Escobar. Scherzer strikes out a Nationals record (2005-pres.) and new
career-best 17 batters, including a franchise record (Nationals/Expos) nine consecutive batters from the sixth to
the ninth inning.
Manager Matt Williams is relieved of his duties and the coaching staff is informed that their contracts will not be renewed.
renewed. Dusty Baker is named the sixth full-time manager of the Washington Nationals.
busty baken's named the stati fun-time manager of the washington Nationals. Bryce Harper is named the unanimous National League MVP by the BBWAA. He becomes the youngest player to
unanimously win the award and the first player in Nationals history (2005-pres.) to win the award.

April 4, 2016 Bryce Harper and Daniel Murnly Nomer to propel Washington to a Li-inning, 4-3-wictory ower the Atlanta Braves on Opening Day It is Harper's Court Career Opening Day to me run and Murply's first borne in a Nationals uniform. April 14, 2016 Bryce Harper clubs his 100th career home run, and first career grand slam, in the bottom of the third inning, April 19, 2016 Jayson Werth becomes the fourth player in Manionals Instory, 2005-press.) 1 records his 200th home run in a Nationals uniform, poining Atlonso Soriana, Adam LaRobe and Ryan Zimmeman. Werth's solo shot with one run in a Nationals uniform, joining Atlonso Soriana, Adam LaRobe and Ryan Zimmeman. Werth's solo shot with one run in the seventh clanks of the Marlins's home run sculpture in center field. Ideges behind a light in the piece of art, breaks the scoreless tie and adds Werth's name to the 200-homer club. April 24, 2016 In the longest regular season game (by time) in Nationals Instity (2005-pres.), Or Chris Heisey clubs his first career walk-off home run in the bottom of the 16th inning. May 10, 2016 The Nationals and Stephen Strasburg agree to seven-year contract extension that keeps the pitcher under contract through the 2023 season. May 11, 2016 Max Scherzer becomes the fourth pitcher in MLB history to strike out 20 batters in a nine-inning game, fanning 20 Derton Tigers. He pins Randy Johnson, Kerny Wood and Roger Clemens, Only Scherzer and Johnson have 20-K game and no-hitter on their career ledger. The 20 K's were a Reliands screen (2055 pers.), a Tranchise record (Nationals/Scpos) and the most in 10.C-baseball history since Tom Cheny Struck out 21 batters on Sept. 12, 1962 at Battimore, but in a 15-inning performance on the field with MRS is office in protein in 15, a franchise record (Nationals/Scpos) for RB in a single series. He records two multi-homer games in a fluor games to a vortice in 15, a franchise record (Nationals/Scpos) for RB in a single series. He records two multi-homer games in a fluor game, including a Park P	Jan. 6. 2016	
After the game, the Nationals players deliver the game ball to manager Dusty Baker as a memento of his first victory in a Washington uniform. Broce Harper clubs his 100th career home rur, and first career grand stam, in the botton of the third inning, April 19, 2016. Jayson Weth becomes the fourth player in Nationals history (2005-pres.) to record his 200th home rur in a Nationals uniform, joining Alfonso Soriano, Adam LaRoche and Ryan Zimmerman. Weth's solo shot with one out in the seventh clans of the Marins's home in suclutive in center field, lodge behind a light in the piece of art, breaks the scoreless tie and adds Weth's name to the 200-homer club. In the longest regular season game (by time) in Nationals history (2005-pres.), OF Chris Heisey clubs his first career walk-off home run in the bottom of the 16th inning. May 10, 2016. May 10, 2016. The Nationals and Stephen Strasburg agree to a seven-year contract edension that keeps the pitcher under contract through the 2023 saean. May 11, 2016. May 11, 2016. Asson Scherzer becomes the fourth pitcher in MLB history to strike out 20 batters in a nine-inning game, fanning. 200 Detroil Tigers, He joins Randy Johnson, Kerry Wood and Roger Clemens. Only Scherzer and Johnson have a 20-K game and no-hitter on their career ledger. The 20 K's were a Nationals record (2005-pres.), a franchise record (National-Schops) and the most in D.Cbaseball history since from Cheeps truck of 21 batters on Sept. 12, 1962 at Battimore, but in a 16-mining performance. June 12 and 15, 2016. Jayson Weth records two walk-off hist in the span of four games. On June 12, he laces a two-run single in the bottom of the inith inning against the Philies. On June 15, his two-out single in the bottom of the inith inning against the Philies. On June 15, his two-out single in the bottom of the inith inning against the Philies. On June 15, his two-out single in the bottom of the inith inning against the Philies. On June 15, his two-out single in the bottom of the career with the passo		
April 14, 2016. Byce Harper Clubs his 100th career home run, and first career grand slam, in the bottom of the third inning. Jayson Werth becomes the fourth polyer in Nationals history (2005-pres.) to record his 200th home run in a Nationals uniform, princing Alforoso Oxinano, Adam LaRoche and Ryba Zimmerams. Werth's sols obtain with one out in the seventh clanks off the Marlins' home run sculpture in center field, lodges behind a light in the piece of art, breaks the scoreless is an add soft Nerth's name to the 200-homer club. April 24, 2016. In the longest regular season game (by time) in Nationals history (2005-pres.), OF Chris Heisey clubs his first career walk-off homer un in the bottom of the 16th inning. May 10, 2016. The Nationals and Stephen Strasburg agrees to a severy-pear-contract extension that keeps the pitcher under contract through the 2023 season. May 11, 2016. Mas Scherzer becomes the fourth pitcher in MLB history to strike out 20 batters in a nine-inning game, fanning 20 Detroit Tigers. He joins Randy Johnson, Kerry Wood and Roger Clemens. Only Scherzer and Johnson have a 20 K-game and no-hitter on their career ledger. The 20 K sever a Alkationals ForceOxOby-pres.) A fanchies record (Nationals/Epos) and the most in 0.Cbaseball history since from Cheney Struck out 21 batters on Sept. 12, 1925 at Battimore, but in a 16-inning performan sep. June 12 and 15, 2016. Jayson Werth records two walk-off hits in the span of four games. On June 12, he laces a two-run single in the bottom of the initia himing against the Phillies. On June 13, his two-out single in the bottom of the initia himing against the Phillies. On June 13, his two-out single in the bottom of the initia himing against the Phillies. On June 13, his two-out single in the bottom of the initia himing against the Phillies. On June 13, his two-out single in the bottom of the initia himing against the Phillies. On June 13, his two-out single in the bottom of the initia himing against the Phillies. On June 13, his two-out single	,	
April 19, 2016 Byce Harper clubs his 100th career home run, and first career grand slam, in the bottom of the third inning: April 19, 2016 Jayson Werth becomes the fourth player in Nationals Instory (2005-pres), to record his 200th home run in a Nationals uniform, joining Alfonsos Osriano, Adam LaRoche and Ryan Zimmerman. Werth's solo shot with one out in the seventh clanks of the Martins' home run sculpture in center field, oldges behind al light in the piece of art, breaks the scoreless its and adds Werth's name to the 200-home club. In the longest regular season game (by time) in Nationals instory (2005-pres.), OF Chris Heisey clubs his first career wall-off home run in the bottom of the 16th inning. May 10, 2016 The Nationals and Stephen Strasburg agree to a seven-year contract extension that keeps the pitcher under contract through the 2073 season. Max Scherere becomes the fourth pitcher in MLB history to strike out 20 batters in a nine-inning game, fanning 20 betroit Tigers. He joins Randy Johnson, Kerry Wood and Roger Clemens. Only Scherere and Johnson have a 20-K game and m-hitter on their career ledger. The 20 K's were a Nationals record (2005-pres.), a franchise record (Nationals/Epsps) and the most in Dc baseball history since from Cheney strikes out 20 batters on Sept. 12, 1952 at Baltimore, but in a 16-inning performance. June 12 and 15, 2016 Jayson Werth records tow wall-off this is in the span of four games. On June 12, he laces a two-run single in the bottom of the ninth inning against the Phillies. On June 15, his two-out single in the bottom of the minth inning against the Phillies. On June 15, his two-out single in the bottom of the minth inning against the Phillies. On June 15, his two-out single in the bottom of the minth inning against the Phillies. On June 15, his two-out single in the bottom of the minth inning against the Phillies. On June 15, his two-out single in the bottom of the minth inning against the Phillies. On June 16, his two-out single in the bottom of the minth inning a		After the game, the Nationals players deliver the game ball to manager Dusty Baker as a memento of his first
April 19, 2016 Jayson Werth becomes the fourth player in Nationals history (2005-pres.) to record his 200th home run in Nationals uniform, joining Affonso Soriano, Adam LaRoche and Ryan Zimmernan. Werth's sols both with one out in the seventh clanks off the Marlins' home run sculpture in center field, lodges behind a light in the piece of art, breaks the scoreless is and adds Werth's name to the 200-homer club. In the longest regular season game (by time) in Nationals history (2005-pres.), OF Chris Heisey clubs his first carere wall-off home run in the bottom of the 15th inning. May 10, 2016 The Nationals and Stephen Strasburg agree to a seven-year contract extension that keeps the pitcher under contract through the 2023 season. May 11, 2016 Max Scherzer becomes the fourth pitcher in MLB history to strike out 20 batters in a nine-inning game, far and the most and seven-year contract extension that keeps the pitcher under contract through the 2023 season. May 11, 2016 Max Scherzer becomes the fourth pitcher in MLB history to strike out 20 batters in a nine-inning game, far and the most in the season of the seaso		victory in a Washington uniform.
Nationals uniform, joining Alfonso Soriano, Adam LaRoche and Ryan Zimmerman. Werth's solo shot with one out in the seventh clanks of the Martin's home run sculpture in center field, logise behind alight in the piece of art, breaks the sorreless tis and adds Werth's name to the 200-home club. In the longest regular season game (by time) in Nationals instory (2005-pres.), OF Chris Heisey clubs his first career walk-off home run in the bottom of the 16th inning. May 10, 2016		
in the seventh clanks off the Marlins' home run sculpture in center field, lodges behind a light in the piece of art, breaks the scoreless is and adds Werth's name to the 200-homer club. In the longest regular season game (by time) in Nationals history (2005-pres.), OF Chris Heisey clubs his first career walk-off home run in the bottom of the 16th inning. May 10, 2016 The Nationals and Stephen Strasburg agree to a seven-year contract extension that keeps the pitcher under contract through the 2023 season. May 11, 2016 Max Scherare hecomes the fourth pitcher in MLB history to strike out 20 batters in a nine-inning game, fanning 20 Detroit Tigers. He joins Randy Johnson, Kerry Wood and Roger Clemens. Only Scherare and Johnson have 20-K. game and no-hitter on their carer ledger. The 20 Ks were a Nationals record (2005-pres.) a national season. A game and no-hitter on their carer ledger. The 20 Ks were a Nationals record (2005-pres.) a national season of National Scherare (2005-pres.) and the most in D.Cbaseball history since Tom Cheney struck out 21 batters on Sept. 12, 1962 at Battimore, but in a 16-inning parformance. June 12 and 15, 2016. Jayson Werth records two walk-off hits in the span of four games. On June 12, he laces a two-run single in the bottom off the inith inning against the Phillies. On June 15, his two-out single in the bottom the bottom of the inith inning against the Phillies. On June 15, his two-out single in the bottom the 20 battom of the inith inning against the Phillies. On June 15, his two-out single in the bottom the 20 battom of the 10 battom of	April 19, 2016	
breaks the scoreless tie and adds Werth's name to the 200-homer club. In the longest regular asseon game (by time) in Mationals history (2005-pres.), OF Chris Heisey clubs his first career walk-off home run in the bottom of the 16th inning. The Nationals and Stephen Strasburg agree to a seven-year contract extension that keeps the pitcher under contract through the 2023 season. May 11, 2016 Mas Scherzer becomes the fourth pitcher in MLB history to strike out 20 batters in a nine-inning game, fanning 20 obterior Tigers. He piors Randy Johnson, Kerry Wood and Roger Clemens. Only Scherzer and Johnson have a 20-K game and no-hitter on their career ledger. The 20 Ks were a Nationals record (2005-pres.), a Tranchise record (Nationals/Expos) and the most in 10 -b-aseball history since from Cheney Struck vot 21 batters no Sept. 12, 1925 at Baltimore, but in a 15-inning performance. June 12 and 15, 2016. Jayson Werlt records two wall-off hits in the span of four games. On June 12, he laces a two-run single in the bottom of the Inthin hing against the Phillies. On June 15, his two-out single in the bottom of the 12th inning gives the Nationals the 5-4 win on gleatway day over the Cubs. Werlt's sectiment carries over prostgame, leading to a memorable interview on the field with MASN sideline reporter, Dan Kolko. June 30-July 3, 2016 Danny Espinssa puls together one of the more dominant series in MIB history. Over the course of the Nationals four-game series with the Reds, Espinosa clubs five home runs to drive in 15, a franchise record (Nationals/Expos) for RBI in a single series. He records two multi-homer games in a four-game span, including and same and of those contests, and in both games hit one home run from the left side of the plate and one home run from the right side. Papan Zimmerman initiates the first triple play in Nationals history (2005-pres.). With the bases loaded and nobody out in the bottom of the eighth inning, Giants shortstop Brandon Crawford hit a line drive at Zimmerman stepped on first th		
April 24, 2016		
career walk-off home run in the bottom of the 15th inning. The Nationals and Stephen Strasburg agree to a seven-year contract extension that keeps the pitcher under contract through the 2023 season. May 11, 2016 Mas Scherzer becomes the fourth pitcher in MLB history to strike out 20 batters in a nine-inning game, fanning 20 betrein Tiges. He joins Randy Johnson, Kerry Wood and Roger Clemens. Only Scherzer and Johnson have a 20-K game and no-hitter on their career ledger. The 20 K's were a Nationals record (2005-pres.), a franchise record (Nationals/Expos) and the most in 10-L-a-beabell history since from Cheney Struck wil 21 bears os Sept. 12, 1925 at Baltimore, but in a 16-inning performance. June 12 and 15, 2016. Jayon Werlt records the walk-off hits in the span of four games. On June 12, he laces a two-run single in the bottom of the Inith inning against the Phillies. On June 15, his two-out single in the bottom of the 12th inning gives the Nationals the 5-4 win on glearway day over the Cubs. Werlt's sectiment carries over postgame, leading to a memorable interview on the field with MASN sideline reporter, Dan Kolko. Danny Espinosa puts together one of the more dominant series in MLB history. Over the course of the Nationals four-game series with the Reds, Espinosa clubs five home runs to drive in 15, a franchise record (Nationals/Expos) for RBI in a single series. He records two multi-homer games in a four-game span, including a grand slam in each of those contests, and in both games hit one home run from the left side of the plate and one homer run from the right side. July 29, 2016. Ryan Zimmerman initiates the first triple play in Nationals history (2005-pres.). With the bases loaded and nobody out in the bottom of the eighth inning, Giants shortstop Brandon Crawford hit a line drive at Zimmerman four-game spans him each of those contests, and in bottom games hid one home run from the left side of the plate and one home run from the right side of the plate and one home run from the right side of		
May 10, 2016 The Nationals and Stephen Strasburg agree to a seven-year contract extension that keeps the pitcher under contract through the 2023 season. May 11, 2016 May Cherere becomes the fourth pitcher in MLB history to Strike out 20 batters in a nine-inning game, fanning 20 Detroit Tigers. He joins Randy Johnson, Kerry Wood and Roger Clemens. Only Scherzer and Johnson have a 20-K game and mo-litter on their career ledger. The 20 Ks were a Nationals record (2005-pres.), a franchise record (Nationals/Expos) and the most in D.Cbaseball history since from Cheney struck out 21 batters on Sept. 12, 1962 at Battimore, but in a 16-inning performance. June 12 and 15, 2016. Jayson Werth records two walk-off hits in the span of four games. On June 12, he laces a two-run single in the bottom of the initin inning against the Phillies. On June 15, his two-out single in the bottom of the initin hinning against the Phillies. On June 15, his two-out single in the bottom of the nationals the 5-4 win on getaway day over the Cubs. Werth's excitement carries over postgame, leading to a memorable interview on the field with MASN sideline reporte, Dan Rollo. June 30-July 3, 2016 Danny Espinosa puts together one of the more dominant series in MLB history. Over the course of the Nationals Council of the Council of the Nationals Council of the Nationals Council of the Nationals Council of the Nationals Council of those contests, and in both games hit one home run from the left side of the plate and one home run from the right side. Ryan Zimmerman initiates the first triple play in Nationals history (2005-pres.). With the bases loaded and nobody out in the bottom of the eighth inning, Giants shortstop Brandon Crawforth it a line drive at Zimmerman. Zimmerman stepped on first to double off Buster Posey for the second out, and fired the ball across the diamond to Anthony Rendor to catch Demard Span for the third out. It was the first 3-3-5 triple play turned in Major League Baseball history. Tera Turner matches a franchise r	April 24, 2016	
through the 2023 season. May 11, 2016 Max Scherzer becomes the fourth pitcher in MLB history to strike out 20 batters in a nine-inning game, fanning 20 Detroit Tigers. He joins Randy Johnson, Kerry Wood and Roger Clemens. Only Scherzer and Johnson have a 20-K game and no-hitter on their career ledger. The 20 K's were a Nationals record (2005-pres.), a franchise record (Nationals/Expos) and the most in D.Cbaseball history since Tom Cheney struck out 21 batters on Sept. 12, 1962 at Bailtimore, but in a 16-inning performance. June 12 and 15, 2016 — Jayson Werth records two walk-hor this in the span of four games. On June 12, he laces a two-run single in the bottom of the ninth inning against the Phillies. On June 15, his two-out single in the 12th inning gives the Nationals the 5-4 win on getaway day over the Cubs. Werth's excitement carries over postgame, leading to a memorable interview on the field with MASN sideline reporter, Dan Kolko. June 30-July 3, 2016 — Danny Espinosa puts together one of the more dominant series in MIB history, Over the course of the Nationals four-game series with the Reds, Espinosa clubs five home runs to drive in 15, a franchise record (Nationals/Expos) for RBI in a single series. He records two multi-homer games in a four-game span, including agrand slam in each of those contests, and in both games hit one home run from the left side of the plate and one home run from the right side. July 29, 2016 — Ryan Zimmerman initiates the first triple play in Nationals history (2005-pres.). With the bases loaded and nobody out in the bottom of the eighth inning, Giants shortstop Brandon Crawford hit a line drive at Zimmerman. Zimmerman stepped on first to double off Buster Posey for the second out, and fired hall across the diamond to Anthony Rendon to catch Denard Span for the third out. It was the first straight plate appearances. Sept. 9, 2016 — Trea Turner produces his first career multi-home run game, with hit is neight straight plate appearances. Trea Turner produces his first ca		
May \$11, 2016	May 10, 2016	
20 Detroit Tigers. He joins Randy Johnson, Kerry Wood and Roger Clemens. Only Scherzer and Johnson have a 20-K game and no-hitter on their career ledger. The 20 K's were a Nationals record (2005-pres.) a franchise record (Nationals/Expos) and the most in D.Cbaseball history since from Cheney struck out 21 batters on Sept. 12, 1962 at Battimore, but in a 16-inning performance. June 12 and 15, 2016. — Jayson Werth records two walk-off this in the span of four games. On June 12, he laces a two-run single in the bottom of the ninth inning against the Phillies. On June 15, his two-out single in the bottom of the Inthi hinning against the Phillies. On June 15, his two-out single in the bottom of the Inthi hinning against the Phillies. On June 15, his two-out single in the bottom of the Inthi hinning against the Phillies. On June 15, his two-out single in the bottom of the Inthining gives the Nationals the 5-4 win on getaway day over the Cubs. Werth's excitement carries over postgame, leading to a memorable interview on the field with MASN sideline reporter, Dan Kolko. Danny Espinosa puts together one of the more dominant series in MLB history. Over the course of the Nationals four-game series with the Reds, Espinosa clubs five home runs to drive in 15, a franchise record (Nationals/Expos) for RBI in a single series. He records two multi-homer games in a four-game span, including a grand again in each of those contests, and in both games hit one home run from the left side of the plate and one home run from the left side of the plate and one home run from the left side of the plate and one home run from the left side of the plate and one home run from the left side of the plate and one home run from the left side of the plate and one home run from the left side of the plate and one home run from the left side of the plate and one home run from the left side of the plate in the left side of the pl	M 11 0010	
game and no-hitter on their career ledger. The 2D K's were a Nationals record (2005-pres.), a tranchise record (Nationals/Expos) and the most in D.Cbaseaball history since Tom Cheny struck out 21 batters on Sept. 12, 1962 at Baltimore, but in a 16-inning performance. Jayson Wetth records two walk-off hits in the span of four games. On June 12, he laces a two-run single in the bottom of the initia hinning against the Phillies. On June 15, his two-out single in the bottom of the initia lineriew on the field with MASN sideline reporter, Dan Kolko. June 30-July 3, 2016. Danny Espinosa puts together one of the more dominant series in MLB history. Over the course of the Nationals four-game series with the Reds, Espinosa clubs five home runs to drive in 15, a franchise record (Nationals/Expos) for RBI in a single series. He records two multi-homer games in a four-game span, including a grand slam in each of those contests, and in both games hit one home run from the left side of the plate and one home run from the right side. Ryan Zimmerman initiates the first triple play in Nationals history (2005-pres.). With the bases loaded and nobody out in the bottom of the eighth inning, Giants shortstop Brandon Crawford hit a line drive at Zimmerman. Zimmerman stepped on first to double off Buster Posey for the second out, and fired the ball across the diamond to Anthony Rendon to catch Denard Span for the third out. It was the first 3-3-5 triple play turned in Major League Baseball history. Aug. 23-24, 2016. Trea Turner matches a franchise record (Nationals/Expos) with hits in eight straight plate appearances. Sept. 9, 2016. Trea Turner matches at the Phillies, 5-4. Since 1958 (the first season with official rookie designations) Turner became the fourth with at least two homers, including a walk-off, in a game he hit from the leadoff spot. With a strikeout of the season, a new franchise and Dcbaseball record, he setting the previous high of 1,342 strikeouts in 2015. The Nationals go on to strike out 1,476 batters	Way 11, 2016	
Wationals/Expos) and the most in D.Cbaseball history since Tom Cheney struck out 21 batters on Sept. 12, 1962 at Baltimore, but in a 16-inning performance. Jayson Werth records two walk-off hits in the span of four games. On June 12, he laces a two-run single in the bottom of the ninth inning against the Phillies. On June 15, his two-out single in the bottom of the 12th inning gives the Nationals the 5-4 win on getaway day over the Cubs. Werth's excitement eries over postgame, leading to a memorable interview on the field with MASN sideline reporter, Dan Kolko. Danny Espiniosa puts together one of the more dominant series in MLB history. Over the course of the Nationals four-game series with the Reds, Espinosa clubs five home runs to drive in 15, a franchise record (Nationals/Expos) for RBI in a single series. He records two multi-homer games in a four-game span, including a grand slami neach of those contests, and in both games hit one home run from the left side of the plate and one home run from the first side. Pyan Zimmerman initiates the first triple play in Nationals history (2005-pres.). With the bases loaded and nobody out in the bottom of the eighth inning, Giants shortstop Brandon Crawford hit a line drive at Zimmerman. Zimmerman stepped on first to double of Buster Posey for the second out, and fired the ball across the diamond to Anthory Rendon to catch Denard Span for the third out. It was the first 3-3-5 triple play turned in Major League Baseball history. Aug. 23-24, 2016. Trea Turner matches a franchise record (Nationals/Expos) with hits in eight straight plate appearances. Sept. 9, 2016. Trea Turner matches a franchise record (Nationals/Expos) with hits in eight straight plate appearances. Sept. 17, 2016. With a strikeout of Freddie Freeman in the bottom of the first inning, Gio Gonzalez records Washington's 1,343rd strikeout of freddie Freeman in the bottom of the first inning, Gio Gonzalez records Washington's 1,343rd strikeout of free die Freeman in the top of the sense 1988. The f		
June 12 and 15, 2016. Jayson Werth records two walk-off hits in the span of four games. On June 12, he laces a two-run single in the bottom of the ninth inning against the Phillies. On June 15, his two-out single in the bottom of the ninth inning against the Phillies. On June 15, his two-out single in the bottom of the 12th inning gives the Nationals the 5-4 win on getaway day over the Cubs. Werth's excitement carries over postgame, leading to a memorable interview on the field with MASS ideline reporter, Dan Kolko. June 30-July 3, 2016 Dany Espinosa puts together one of the more dominant series in MLB history. Over the course of the Nationals four-game series with the Reds, Espinosa clubs five home runs to drive in 15, a franchise record (Nationals/Expos) for RBI in a single series. He records two multi-homer games in a four-game span, including a grand slam in each of those contests, and in both games hit one home run from the left side of the plate and one home run from the rights side. July 29, 2016. Ryan Zimmerman initiates the first triple play in Nationals history (2005-pres.). With the bases loaded and nobody out in the bottom of the eighth inning, Giants shortsop Brandon Crawford hit a line drive at Zimmerman. Zimmerman stepped on first to double off Buster Posey for the second out, and fired the ball across the diamond to Anthony Rendon to catch Denard Span for the third out. It was the first 3-3-5 triple play turned in Major League Baseball history. Aug. 23-24, 2016. Trea Turner matches a franchise record (Nationals/Expos) with hits in eight straight plate appearances. Sept. 9, 2016. Trea Turner produces his first career multi-homer un game, with the second of the two coming in walk-off fashion to help the Nationals beat the Phillies, 5-4. Since 1958 (the first season with official rookie designations) Turner became the fourth with at least two homers, including a walk-off, in a game he hit from the leadoff spot. Sept. 17, 2016. With a strikeout of freddie fremen in the bottom of the first innin		
June 12 and 15, 2016. Jayson Werth records two walk-off hits in the span of four games. On June 12, he laces a two-run single in the bottom of the ninth inning against the Phillies. On June 15, his two-out single in the bottom of the 12th inning gives the Nationals the 5-4 win on getaway day over the Cubs. Werth's excitement carries over postgame, leading to a memorable interview on the field with MASN sideline reporter, Dan Kolko. June 30-July 3, 2016 Danny Espinosa puts together one of the more dominant series in MLB history. Over the course of the Nationals four-game series with the Reds, Espinosa clubs five home runs to drive in 15, a franchise record (Nationals/Expos) for RBI in a single series. He records two multi-homer games in a four-game span fall anii neach of those contests, and in both games hit one home run from the left side of the plate and one home run from the right side. July 29, 2016 Ryan Zimmerman sinitiates the first triple play in Nationals history (2005-pres.). With the bases loaded and nobody out in the bottom of the eighth inning, Giants shortstop Brandon Crawford hit a line drive at Zimmerman stepped on first to double off Buster Posey for the second out, and fired the ball across the diamond to Anthony Rendon to catch Denard Span for the third out. It was the first 3-3-5 triple play turned in Major League Baseball history. Aug. 23-24, 2016 Trea Turner matches a franchise record (Nationals/Expos) with hits in eight straight plate appearances. Sept. 9, 2016 Trea Turner produces his first career multi-homer run game, with the second out find fine the beal across the diamond to help the Nationals beat the Phillies, 5-4. Since 1958 (the first season with office toxide designations) Turner became the fourth with at least two homers, including a walk-off, in a game he hit from the leadoff spot. Sept. 17, 2016. With a strikeout of freddle Freman in the bottom of the first inning, Gio Gonzalez records Washington's 1,343rd strikeout of the season, a new franchise and D.Cbaseball r		
bottom of the ninth inning against the Phillies. On June 15, his two-out single in the bottom of the 12th inning gives the Nationals the 5-4 win on getaway day over the Cubs. Werth's excitement carries over postgame, leading to a memorable interview on the field with MASN sideline reporter, Dan Kolko. June 30-July 3, 2016 Danny Espinosa puts together one of the more dominant series in MLB history. Over the course of the Nationals four-game series with the Reds, Espinosa clubs five home runs to drive in 15, a franchise record (Nationals/Expos) for RBII in a single series. He records two multi-homer games in a four-game span, including a grand slam in each of those contests, and in both games hit one home run from the left side of the plate and one home run from the right side. July 29, 2016 Ryan Zimmerman initiates the first triple play in Nationals history (2005-press.) With the bases loaded and nobody out in the bottom of the eighth inning, Giants shortstop Brandon Crawdrof hit a line drive at Zimmerman. Zimmerman stepped on first to double off Buster Posey for the second out, and fired the ball across the diamond to Anthony Rendon to catch Denard Span for the third out. It was the first 3-3-5 triple play turned in Major League Baseball history. Aug. 23-24, 2016 Trea Turner matches a franchise record (Nationals/Expos) with hits in eight straight plate appearances. Sept. 9, 2016. Trea Turner produces his first career multi-home run game, with the second of the two coming in walk-off fashion to help the Nationals beat the Phillies, 5-4. Since 1988 (the first season with official rookie designations) Turner became the fourth with at least two homers, including a walk-off, in a game he hit from the leadoff spot. Sept. 17, 2016. With a strikeout of Freddie Freeman in the bottom of the first inning, Gio Gonzalez records Washington's 1,343 strikeout of the season, a new franchise and D.C. baseball record, besting the previous high of 1,342 strikeout in 2015. The Nationals go not to hit 203 home run in the bot of	June 12 and 15, 2016	
gives the Nationals the 5-4 win on getaway day over the Cubs. Werth's excitement carries over postgame, leading to a memorable interview on the field with MASN sideline reporter, Dan Kolko. Janny Espinosa puts together one of the more dominant series in MLB history. Over the course of the Nationals four-game series with the Reds, Espinosa clubs five home runs to drive in 15, a franchise record (Nationals/Expos) for RBI in a single series. He records two multi-homer games in a four-game single alm in each of those contests, and in both games hit one home run from the left side of the plate and one home run from the right side. July 29, 2016	Julic 12 and 15, 2010	
June 30-July 3, 2016		
June 30-July 3, 2016 Danny Espinosa puts together one of the more dominant series in MLB history. Over the course of the Nationals four-game series with the Reds, Espinosa clubs five home runs to drive in 15, a franchise record (Nationals/Expos) for RBI in a single series. He records two multi-homer games in a four-game span, including a grand slam in each of those contests, and in both games hit one home run from the left side of the plate and one home run from the right side. Play 29, 2016 Ryan Zimmerman initiates the first triple play in Nationals history (2005-pres.). With the bases loaded and nobody out in the bottom of the eighth inning, Giants shortstop Brandon Crawford hit a line drive at Zimmerman. Zimmerman stepped on first to double off Buster Possy for the second out, and fired the ball across the diamond to Anthony Rendon to catch Denard Span for the third out. It was the first 3-3-5 triple play turned in Major League Baseball history. Trea Turner matches a franchise record (Nationals/Expos) with hits in eight straight plate appearances. Sept. 9, 2016 Trea Turner produces his first career multi-home run game, with the second of the two coming in walk-off fashion to help the Nationals beat the Phillies, 5-4. Since 1958 (the first season life foliar play to the eagen, and the career multi-home run game, with the second of the first designations) Turner became the fourth with at least two homers, including a walk-off, in a game he hit from the leadoff spot. Sept. 17, 2016 With a strikeout of Freddie Freeman in the bottom of the first inning, Gio Gonzalez records Washington's 1,342 strikeouts in 2015. The Nationals go on to strike out 1,476 batters in 2016. Sept. 23, 2016 Wilson Ramos' solo home run in the top of the sixth inning is Washington's 195th home run of the season, setting a new franchise record and a D.C. baseball record, besting the previous high was 194 in 2012. The Nationals go on to hit 203 home runs during the 2016 season. With a 6-1 hin over the Pirates coupled with a loss b		
four-game series with the Reds, Espinosa clubs five home runs to drive in 15, a franchise record (Nationals/Expos) for RBI in a single series. He records two multi-homer games in a four-game span, including a grand slam in each of those contests, and in both games hit one home run from the left side of the plate and one home run from the right side. Ryan Zimmerman initiates the first triple play in Nationals history (2005-pres.). With the bases loaded and nobody out in the bottom of the eighth imning, Giants shortstop Brandon Crawford hit a line drive at Zimmerman. Zimmerman stepped on first to double off Buster Posey for the second out, and fired the ball across the diamond to Anthony Rendon to catch Denard Span for the third out. It was the first 3-3-5 triple play turned in Major League Baseball history. Aug. 23-24, 2016. Trea Turner matches a franchise record (Nationals/Expos) with hits in eight straight plate appearances. Sept. 9, 2016. Trea Turner produces his first career multi-home run game, with the second of the two coming in walk-off fashion to help the Nationals beat the Phillies, 5-4. Since 1958 (the first season with official rookie designations) Turner became the fourth with at least two homers, including a walk-off, in a game he hit from the leadoff spot. Sept. 17, 2016. With a strikeout of Freddie Freeman in the bottom of the first inning, Gio Gonzalez records Washington's 1,343rd strikeout of the season, a new franchise and D.Cbaseball record, besting the previous high of 1,342 strikeouts in 2015. The Nationals go not o strike out 1,476 batters in 2016. Sept. 23, 2016. Wilson Ramos' solo home run in the top of the sixth inning is Washington's 195th home run of the season, setting a new franchise record and a D.C. baseball record for team home runs in a season. The previous high was 194 in 2011. The Nationals go not to hit 203 home run was during the 2016 season. Sept. 24, 2016. With a 6-1 win over the Pirates coupled with a loss by the Mets, the Nationals clinch their third National Lea	June 30-July 3, 2016	Danny Espinosa puts together one of the more dominant series in MLB history. Over the course of the Nationals
of those contests, and in both games hit one home run from the left side of the plate and one home run from the right side. Ryan Zimmerman initiates the first triple play in Nationals history (2005-pres.). With the bases loaded and nobody out in the bottom of the eighth inning, Giants shortstop Brandon Crawford hit a line drive at Zimmerman. Zimmerman stepped on first to double off Buster Posey for the second out, and fired the ball across the diamond to Anthony Rendon to catch Denard Span for the third out. It was the first 3-3-5 triple play turned in Major League Baseball history. Aug. 23-24, 2016. Trea Turner matches a franchise record (Nationals/Expos) with hits in eight straight plate appearances. Sept. 9, 2016. Trea Turner produces his first career multi-home run game, with the second of the two coming in walk-off fashion to help the Nationals beat the Phillies, 5-4. Since 1958 (the first season with official rookie designations) Turner became the fourth with at least two homers, including a walk-off, in game he hit from the leadoff spot. Sept. 17, 2016. With a strikeout of Freddie Freeman in the bottom of the first inning, Gio Gonzalez records Washington's 1,343rd strikeout of the season, a new franchise and D.Cbaseball record, besting the previous high of 1,342 strikeouts in 2015. The Nationals go on to strike out 1,476 batters in 2016. Sept. 23, 2016. Wilson Ramos' solo home run in the top of the sixth inning is Washington's 195th home run of the season, setting a new franchise record and a D.C. baseball record for team home runs in a season. The previous high was 194 in 2012. The Nationals go on to hit 203 home runs during the 2016 season. Sept. 24, 2016. With a 6-1 win over the Pirates coupled with a loss by the Mets, the Nationals clinch their third National League East Division title in the last five seasons. Washington's game concludes slightly before the Mets' game, so the Nationals fall to the Los Angeles Dodgers, 4-3, in Game 5 of the 2016 National League Division Series, ending t	• '	
right side. Ryan Zimmerman initiates the first triple play in Nationals history (2005-pres.). With the bases loaded and nobody out in the bottom of the eighth inning, Giants shortstop Brandon Crawford hit a line drive at Zimmerman. Zimmerman stepped on first to double off Buster Posey for the second out, and fired the ball across the diamond to Anthony Rendon to catch Denard Span for the third out. It was the first 3-3-5 triple play turned in Major League Baseball history. Aug. 23-24, 2016. Trea Turner matches a franchise record (Nationals/Expos) with hits in eight straight plate appearances. Sept. 9, 2016. Trea Turner matches a franchise record (Nationals/Expos) with hits ne eight straight plate appearances. Sept. 9, 2016. Trea Turner matches a franchise record (Nationals/Expos) with hits ne eight straight plate appearances. Sept. 9, 2016. Trea Turner matches a franchise record (Nationals/Expos) with hits ne eight straight plate appearances. Sept. 9, 2016. With a Strikeout of the Nationals beat the Phillies, 5-4. Since 1958 (the first season with official rookie designations) Turner became the fourth with at least two homers, including a walk-off, in a game he hit from the leadoff spot. With a strikeout of Freedie Freeman in the bottom of the first inning, Gio Gonzalez records Walnigtor's 1,343rd strikeout of the season, a new franchise and D.C. baseball record beseting the previous high of 1,342 strikeouts in 2015. The Nationals go on to strike out 1,476 batters in 2016. Wilson Ramos' solo home run in the top of the sixth inning is Washington's 195th homer run of the season, setting a new franchise record and a D.C. baseball record for team home runs in a season. The previous high was 194 in 2012. The Nationals go on to hit 203 homer runs during the 2016 season. Sept. 24, 2016. With a 6-1 win over the Pirates coupled with a loss by the Mets, the Nationals clinch their third National League East Division title in the last five seasons. Washington's game concludes slightly before the Mets' game,		for RBI in a single series. He records two multi-homer games in a four-game span, including a grand slam in each
July 29, 2016. Ryan Zimmerman initiates the first triple play in Nationals history (2005-pres.). With the bases loaded and nobody out in the bottom of the eighth inning, Giants shortstop Brandon Crawford hit a line drive at Zimmerman. Zimmerman stepped on first to double off Buster Posey for the second out, and fired the ball across the diamond to Anthony Rendon to catch Denard Span for the third out. It was the first 3-3-5 triple play turned in Major League Baseball history. Aug. 23-24, 2016. Trea Turner matches a franchise record (Nationals/Expos) with hits in eight straight plate appearances. Sept. 9, 2016. Trea Turner produces his first career multi-home run game, with the second of the two coming in walk-off fashion to help the Nationals beat the Phillies, 5-4. Since 1958 (the first season with official rookie designations) Turner became the fourth with at least two homers, including a walk-off, in a game he hit from the leadoff spot. Sept. 17, 2016. With a strikeout of Freddie Freeman in the bottom of the first inning, Gio Gonzalez records Washington's 1,343rd strikeout of the season, a new franchise and D.Cbaseball record, besting the previous high of 1,342 strikeouts in 2015. The Nationals go on to strike out 1,476 batters in 2016. Sept. 23, 2016. Wilson Ramos' solo home run in the top of the sixth inning is Washington's 195th home run of the season, setting a new franchise record and a D.C. baseball record for team home runs in a season. The previous high was 194 in 2012. The Nationals go no to hit 203 home runs during the 2016 season. Sept. 24, 2016. With a 6-1 win over the Pirates coupled with a loss by the Mets, the Nationals clinch their third National League East Division title in the last five seasons. Washington's game concludes slightly before the Mets' game, so the Nationals gather in the visiting clubhouse at PNC Park to watch the final outs of the Phillies' victory over New York before popping the champagne. Oct. 13, 2016 The Nationals fall to the Los Angeles Dodgers, 4-3, in Game 5		of those contests, and in both games hit one home run from the left side of the plate and one home run from the
nobody out in the bottom of the eighth inning, Giants shortstop Brandon Crawford hit a line drive at Zimmerman. Zimmerman stepped on first to double off Buster Posey for the second out, and fired the ball across the diamond to Anthony Rendon to catch Denard Span for the third out. It was the first 3-3-5 triple play turned in Major League Baseball history. Aug. 23-24, 2016. Trea Turner produces his first career multi-home run game, with the second of the two coming in walk-off fashion to help the Nationals beat the Phillies, 5-4. Since 1958 (the first season with official rookie designations) Turner became the fourth with at least two homers, including a walk-off, in a game he hit from the leadoff spot. Sept. 17, 2016. With a strikeout of Freddie Freeman in the bottom of the first inning is Go Gonzalez records Washington's 1,343rd strikeout of the season, a new franchise and D.Cbaseball record, besting the previous high of 1,342 strikeouts in 2015. The Nationals go on to strike out 1,476 batters in 2016. Sept. 23, 2016. Wilson Aman's sloo home run in the top of the sixth inning is Washington's 195th home run of the season, setting a new franchise record and a D.C. baseball record for team home runs in a season. The previous high was 194 in 2012. The Nationals go on to hit 203 home runs during the 2016 season. Sept. 24, 2016. With a 6-1 win over the Pirates coupled with a loss by the Mets, the Nationals clinch their third National League East Division title in the last five seasons. Washington's game concludes slightly before the Mets' game, so the Nationals gather in the visiting clubhouse at PNC Park to watch the final outs of the Phillies' victory over New York before popping the champagne. Oct. 13, 2016 The Nationals fall to the Los Angeles Dodgers, 4-3, in Game 5 of the 2016 National League Division Series, ending their season. Nov. 16, 2016 Analysis and the Phillies' victory over New York before popping the champagne. Oct. 13, 2016 The Nationals score a franchise record Servan Ryb National Harbor,		right side.
Zimmerman stepped on first to double off Buster Posey for the second out, and fired the ball across the diamond to Anthony Rendon to catch Denard Span for the third out. It was the first 3-3-5 triple play turned in Major League Baseball history. Aug. 23-24, 2016. Trea Turner matches a franchise record (Nationals/Expos) with hits in eight straight plate appearances. Sept. 9, 2016. Trea Turner matches a franchise record (Nationals/Expos) with hits in eight straight plate appearances. Sept. 9, 2016. Trea Turner matches a franchise record (Nationals/Expos) with hits in eight straight plate appearances. Sept. 17, 2016. Trea Turner matches a franchise record (Nationals/Expos) with hits in eight straight plate appearances. Sept. 17, 2016. The Nationals beat the Phillies, 5-4. Since 1958 (the first seanon with official rookie designations) Turner became the fourth with at least two homers, including a walk-off, in a game he hit from the leadoff spot. Sept. 17, 2016. With a strikeout of Freddie Freeman in the bottom of the first inning, Gio Gonzalez records Washington's 1,343rd strikeouts in 2015. The Nationals go on to strike out 1,476 batters in 2016. Sept. 23, 2016. Wilson Ramos' solo home run in the top of the sixth inning is Washington's 195th home run of the season, setting a new franchise record and a D.C. baseball record for team home runs in a season. The previous high was 194 in 2012. The Nationals go on to hit 203 home runs during the 2016 Season. Sept. 24, 2016. With a 6-1 win over the Pirates coupled with a loss by the Mets, the Nationals clinch their third National League East Division title in the last five seasons. Washington's game concludes slightly before the Mets' game, so the Nationals gather in the visiting clubhouse at PNC Park to watch the final outs of the Phillies' victory over New York before popping the champagne. Oct. 13, 2016 The Nationals fall to the Los Angeles Dodgers, 4-3, in Game 5 of the 2016 National League Division Series, ending their season. Nov. 16, 2016 Maschall Winter	July 29, 2016	
Aug. 23-24, 2016. Trea Turner matches a franchise record (Nationals/Expos) with hits in eight straight plate appearances. Sept. 9, 2016. Trea Turner matches a franchise record (Nationals/Expos) with hits in eight straight plate appearances. Sept. 9, 2016. Trea Turner produces his first career multi-home run game, with the second of the two coming in walk-off fashion to help the Nationals beat the Phillies, 5-4. Since 1958 (the first season with official rookie designations) Turner became the fourth with at least two homers, including a walk-off, in a game he hit from the leadoff spot. Sept. 17, 2016. With a strikeout of Freddie Freeman in the bottom of the first inning, Gio Conzalez records Washington's 1,343rd strikeout of the season, a new franchise and D.Cbaseball record, besting the previous high of 1,342 strikeouts in 2015. The Nationals go on to strike out 1,476 batters in 2016. Sept. 23, 2016. Wilson Ramos' solo home run in the top of the sixth inning is Washington's 195th home run of the season, setting a new franchise record and a D.C. baseball record for team home runs in a season. The previous high was 194 in 2012. The Nationals go on to hit 203 home runs during the 2016 season. Sept. 24, 2016. With a 6-1 win over the Pirates coupled with a loss by the Mets, the Nationals clinch their third National League East Division title in the last five seasons. Washington's game concludes slightly before the Mets' game, so the Nationals gather in the visiting clubhouse at PNC Park to watch the final outs of the Phillies' victory over New York before popping the champagne. Oct. 13, 2016. The Nationals fall to the Los Angeles Dodgers, 4-3, in Game 5 of the 2016 National League Division Series, ending their season. Nov. 16, 2016. Max Scherzer is named the 2016 NL Cy Young Award winner, the first Cy Young award winner in Nationals history. He joins All of Famers Gaylord Perry, Pedro Martinez, and Randy Johnson, as well as Roger Clemens and Roy Halladay as the only pitchers to win Cy Young Awards in both t		
Aug. 23-24, 2016		
Aug. 23-24, 2016. Trea Turner matches a franchise record (Nationals/Expos) with hits in eight straight plate appearances. Sept. 9, 2016. Trea Turner produces his first career multi-home run game, with the second of the two coming in walk-off fashion to help the Nationals beat the Phillies, 5-4. Since 1958 (the first season with official rookie designations) Turner became the fourth with at least two homers, including a walk-off, in a game he hit from the leadoff spot. Sept. 17, 2016. With a strikeout of Freddie Freeman in the bottom of the first inning, Gio Gonzalez records Washington's 1,343rd strikeout of the season, a new franchise and D.Cbaseball record, besting the previous high of 1,342 strikeouts in 2015. The Nationals go on to strike out 1,476 batters in 2016. Sept. 23, 2016. Wilson Ramos' solo home run in the top of the sixth inning is Washington's 195th home run of the season, setting a new franchise record and a D.C. baseball record for team home runs in a season. The previous high was 194 in 2012. The Nationals go on to hit 203 home runs during the 2016 season. Sept. 24, 2016. With a 6-1 win over the Piriates coupled with a loss by the Mets, the Nationals clinch their third National League East Division title in the last five seasons. Washington's game concludes slightly before the Mets' game, so the Nationals gather in the visiting clubhouse at PNC Park to watch the final outs of the Phillies' victory over New York before popping the champagne. Oct. 13, 2016. The Nationals fall to the Los Angeles Dodgers, 4-3, in Game 5 of the 2016 National League Division Series, ending their season. Nov. 16, 2016. Max Scherzer is named the 2016 NL Cy Young Award winner, the first Cy Young award winner in Nationals history. He joins Hall of Famers Gaylord Perry, Pedro Martinez, and Randy Johnson, as well as Roger Clemens and Roy Halladay as the only pitchers to win Cy Young Awards in both the AL and NL. Dec. 7, 2016. At the 2016 Baseball Winter Meetings held at nearby National Harbor, MD, the Nationals ac		
Sept. 9, 2016	Aug 22 24 2010	
to help the Nationals beat the Phillies, 5-4. Since 1958 (the first season with official rookie designations) Turner became the fourth with at least two homers, including a walk-off, in a game he hit from the leadoff spot. Sept. 17, 2016		
became the fourth with at least two homers, including a walk-off, in a game he hit from the leadoff spot. With a strikeout of Freddie Freeman in the bottom of the first inning, Gio Gonzalez records Washington's 1,343rd strikeout of the season, a new franchise and D.Cbaseball record, besting the previous high of 1,342 strikeouts in 2015. The Nationals go on to strike out 1,476 batters in 2016. Sept. 23, 2016	эерг. э, 2010	
Sept. 17, 2016		
strikeout of the season, a new franchise and D.Cbaseball record, besting the previous high of 1,342 strikeouts in 2015. The Nationals go on to strike out 1,476 batters in 2016. Sept. 23, 2016	Sent 17 2016	With a strikeout of Freddie Freeman in the hottom of the first inning. Gio Gonzalez records Washington's 1.343rd
in 2015. The Nationals go on to strike out 1,476 batters in 2016. Sept. 23, 2016		
a new franchise record and a D.C. baseball record for team home runs in a season. The previous high was 194 in 2012. The Nationals go on to hit 203 home runs during the 2016 season. With a 6-1 win over the Pirates coupled with a loss by the Mets, the Nationals clinch their third National League East Division title in the last five seasons. Washington's game concludes slightly before the Mets' game, so the Nationals gather in the visiting clubhouse at PNC Park to watch the final outs of the Phillies' victory over New York before popping the champagne. Oct. 13, 2016		in 2015. The Nationals go on to strike out 1 476 hatters in 2016.
2012. The Nationals go on to hit 203 home runs during the 2016 season. Sept. 24, 2016	Sept. 23, 2016	Wilson Ramos' solo home run in the top of the sixth inning is Washington's 195th home run of the season, setting
Sept. 24, 2016		a new franchise record and a D.C. baseball record for team home runs in a season. The previous high was 194 in
East Division title in the last five seasons. Washington's game concludes slightly before the Mets' game, so the Nationals gather in the visiting clubhouse at PNC Park to watch the final outs of the Phillies' victory over New York before popping the champagne. Oct. 13, 2016		
Nationals gather in the visiting clubhouse at PNC Park to watch the final outs of the Phillies' victory over New York before popping the champagne. Oct. 13, 2016	Sept. 24, 2016	
before popping the champagne. Oct. 13, 2016		
Oct. 13, 2016		
their season. Nov. 16, 2016	0-+ 10 0010	before popping the champagne.
Nov. 16, 2016	UCT. 13, ZU16	
He joins Hall of Famers Gaylord Perry, Pedro Martinez, and Randy Johnson, as well as Roger Clemens and Roy Halladay as the only pitchers to win Cy Young Awards in both the AL and NL. Dec. 7, 2016	Nov. 1C 201C	
Halladay as the only pitchers to win Cy Young Awards in both the AL and NL. Dec. 7, 2016	NOV. 10, 2010	
Dec. 7, 2016		
the Chicago White Sox in exchange for Lucas Giolito, Reynaldo Lopez, and Minor Leaguer Dane Dunning. April 25, 2017 Trea Turner joins Christian Guzman (8/28/08) and Brad Wilkerson (4/6/05) as the only players in Nationals history (2005-pres.) to hit for the cycleNot only does he record the cycle, but Turner records seven RBI and becomes the eighth player in Major League history to drive in seven or more runs in a game while hitting for the cycle. April 30, 2017 Anthony Rendon becomes the first player in MLB history to go 6-for-6 with 3 home runs and 10 RBI. His performance helps the Nationals score a franchise record 23 runs in a 23-5 win over the New York Mets. July 17, 2017 Washington acquires Sean Doolittle and Ryan Madson from Oakland in exchange for Blake Treinen and a pair of minor leaguersFrom July 18 through the end of the season, the Nationals lead the National League with a 3.40	Dec. 7, 2016.	
April 25, 2017	50017, 20101111111111111111111111111111111111	
(2005-pres.) to hit for the cycleNot only does he record the cycle, but Turner records seven RBI and becomes the eighth player in Major League history to drive in seven or more runs in a game while hitting for the cycle. April 30, 2017	A 11.05 0017	
eighth player in Major League history to drive in seven or more runs in a game while hitting for the cycle. April 30, 2017	April 25, 2017	
April 30, 2017		
helps the Nationals score a franchise record 23 runs in a 23-5 win over the New York Mets. July 17, 2017	April 30, 2017	
July 17, 2017	πριτι συ, 2011	
minor leaguersFrom July 18 through the end of the season, the Nationals lead the National League with a 3.40	July 17, 2017	Washington acquires Sean Doolittle and Ryan Madson from Oakland in exchange for Blake Treinen and a pair of
	,,,	
·		

MEDIA

July 27, 2017	In the bottom of the third inning against Milwaukee, Brian Goodwin, Wilmer Difo, Bryce Harper and Ryan Zimmerman
	club back-to-back-to-back home runs tying a Major League record for consecutive home runs (joining
	seven other clubs) and marking the first time in franchise history a Nationals or Expos team has accomplished
	that feat. After a one-batter pause, Anthony Rendon also homers, making the Nationals just the sixth team in Major
	League history to hit five home runs in a single inning (per the <i>Elias Sports Bureau</i>). Washington's eight home runs
1 1 20 0017	tie a franchise record for homers in a single game (July 30, 1978 vs. Atlanta).
July 30, 2017	Ryan Zimmerman surpasses Frank Howard for the most home runs in D.C. baseball history with his 238th career
0 10 0017	longball.
Sept. 10, 2017	The Nationals clinch their fourth division championship, soaking themselves in champagne after a 3-2 victory over
0 . 17 0017	the Phillies was coupled with the Atlanta Braves' 10-8 extra-innings walk-off win over the Miami Marlins.
Sept. 17, 2017	Stephen Strasburg's historic scoreless innings streak ends at 35.0It was the longest in franchise history and,
0 . 00 0017	per <i>Elias</i> , the longest for any player in MLB since 2015: (Zack Greinke, 45.2 IP; Clayton Kershaw, 37.0 IP).
	Dave Martinez is officially named the seventh manager in Washington Nationals history.
Nov. 15, 2017	Max Scherzer earns his second straight NL Cy Young Award, while becoming the 10th pitcher in MLB history to win
	the Cy Young Award three times.
May 20 2018	The Nationals select the contract of 19-year-old Juan Soto, making him the 10th player since 2001 to debut during
may 20, 2010	his age-19 season (19 years, 207 days) and the second Nationals player to debut at the age of 19, joining Bryce
	Harper (19 years, 195 days).
July 31 2018	Washington scores a franchise record (MON/WSH) 25 runs on a Nationals record (2005-pres.) 26 hits en route to the
July 01, 2010	25-4 win over the New York MetsThe 21-run margin of victory was a franchise mark and the largest differential
	in the Major Leagues since Philadelphia topped Cincinnati, 22-1 on July 6, 2009Washington became the 17th
	team in Major League history (since 1900) to score at least 25 runs in a game.
Διισ 22 2018	
Way 11, 2013	lead. The inning is capped by a two-out, two-strike grand slam by newest National Gerardo Parra to give his new
	team the lead. It is Parra's first hit as a member of the Nationals and his second career grand slam.
luno 9 2019	Powered by back-to-back-to-back-to-back solo home runs in the top of the eighth inning, the Nationals top the
Julie J, 201J	San Diego Padres. Pinch hitter Howie Kendrick's homer puts the Nationals ahead and Trea Turner, Adam Eaton and
	Anthony Rendon follow to extend the lead one swing at a time. According to the <i>Elias Sports Bureau</i> , the Nationals
	are the only team to go back-to-back-to-back-to-back more than once in their history.
luno 10 2010	A freak bunting accident during batting practice the day before sent Max Scherzer to the hospital ahead of his
Julie 13, 2013	scheduled start against the Phillies. He fractured his nose and suffered an extremely noticeable black eye as a
	result. Max insists his start was never in doubt and he went on to throw seven shutout innings of four-hit baseball.
July 22 2010	
July 23, 2013	over Colorado. He becomes the fourth player in Major League Baseball to record a cycle this season and is one of
Cont 2 2010	26 players in Major League history to put together more than one cycle in their career Trailing 10-4 heading into the bottom of the ninth inning, the Nationals plate seven runs on seven hits to stage
sept. 3, 2013	the largest ninth inning comeback in franchise history, eventually topping the Mets, 11-10. Kurt Suzuki finishes
Cont 24 2010	the historic comeback with his third career walk-off home run, a three-run blast off Edwin DíazThe Nationals clinch a Wild Card berth following a doubleheader sweep of the Philadelphia Phillies coupled with a
sept. 24, 2015	loss by the Chicago Cubs. Following the 6-5 win in game two, the Nationals stay on the field to watch the Pirates
	finish off the Cubs to officially put the Nationals in the Postseason. A celebration ensus on the field and eventually
	carries into the clubhouse. It will be Washington's fifth Postseason appearance and first via one of two National
0-1 0010	League Wild Card spotsThe Washington Nationals go on inprobable run to win the World SeriesIt started with a three-run eighth inning
UCI. 2019	
	to take the lead over Milwaukee in the Wild Card game and carried through a five-game NLDS victory over the Los
0-+ 05 0010	Angeles Dodgers and a sweep of the St. Louis Cardinals in the NLCS to the World Series against the Houston Astros.
Oct. 25, 2019	A World Series game takes place in Washington D.C. for the first time since 1933. The Nationals fell, 4-1, to the
0 . 00 0010	Houston Astros in Game 3.
UCT. 30, 2019	With a 6-2 win over the Houston Astros, the Washington Nationals won their first World Series in franchsie history
N 0 0010	and the brought the first World Series title to Washington D.C. since 1924.
Nov. 2, 2019	Fans line Constitution Ave. on a sun-filled Saturday afternoon to witness the championship parade honoring the
N 4 0010	2019 World Series Champion Washington Nationals.
Nov. 4, 2019	Members of the Washington Nationals visit the White House and present President Donald Trump with a commerative
	jersey.
Dec. 9, 2019	After opting out of his current contract following the 2019 season, Stephen Strasburg agrees to terms on a seven-year
	contract - making him a Washington National for life.

WASHINGTON, D.C. BALLPARKS

Pro baseball teams were formed in our nation's capital beginning in the early 1870s and those franchises played their games in ballparks commonly known as Swampoodle Grounds, Capitol Grounds and Boundary Field.

In 1892, the Washington Senators joined the expanding National League and began playing their home games at a site that would host professional baseball games into the early 1960s. From 1892-99, the Senators played at National Park, which had a seating capacity of approximately 6,500. Although never finishing above sixth place, the team drew fairly well, including more than 200,000 fans in 1896.

When the National League contracted from 12 franchises to eight following the 1899 season, the team was disbanded. However, it would only be two seasons before a professional team occupied that site again.

During those two years, former Western League president Ban Johnson was working to put together a second Major League to rival the NL. In 1901, the American League began play with eight franchises, including the Washington Nationals.

This franchise would play its home games on the same site as the previous National League Washington team, but the ballpark was appropriately renamed American League Base Ball Park and the capacity was expanded to nearly 10,000.

On March 17, 1911, tragedy struck the American League Base Ball Park. The all-wooden ballpark and four surrounding buildings were completely destroyed by a fire started by a plumber's blow lamp and a strong wind. American League Base Ball Park could not be saved as plumbers working on the park's drain pipes had shut off the water supply and by the time firefighters arrived, the grand stand and bleachers were engulfed in flames. At the time, the loss of the ballpark was estimated at \$20,000.

Thomas C. Noyes, president of the Washington franchise, gained approval from the Board of Directors to announce that work would begin immediately on a new ballpark with a steel grandstand. With the players at Spring Training and Opening Day less than a month away, crews worked tirelessly to get the ballpark ready for the home opener.

By Opening Day 1911, the grandstands were sufficiently erected for the Nationals to host the Boston Red Sox with President William Howard Taft in attendance. The work on the ballpark continued when the team was on the road and was completed on July 24, 1911 at a final cost of approximately \$100,000. Seating capacity was more than 27,000, including a presidential box near the first base dugout.

In 1920, the American League Base Ball Park was renamed Griffith Stadium in recognition of the franchise's owner and president, Clark Griffith. The only major alteration to the ballpark was also made in 1920 as the double-decked stands were extended from the bases to the foul poles.

During the late-1930s and 1940s, Griffith Stadium had another part-time tenant - the famed Homestead Grays of the Negro Leagues. Originally from Pennsylvania, the Grays played half of their games at Forbes Field in Pittsburgh and half at Griffith Stadium when the Washington franchise was on the road. Some of the most revered players in Negro League history played for the Grays, including Josh Gibson, Buck Leonard, Cool Papa Bell and Sam Bankhead, as they won nine Negro League championships.

Griffith Stadium, which also hosted the Major League Baseball All-Star Game in 1937 and 1956 and three World Series in 1924, 1925 and 1933, remained the home of the Washington franchise until it was moved to Minneapolis following the 1960 season.

The expansion Washington Senators played their inaugural season at Griffith Stadium in 1961 before moving into District of Columbia Stadium for the 1962 season.

After having been the site of professional baseball in Washington, D.C., since 1892, the final game at Griffith Stadium was played on Sept. 21, 1961 as the Senators fell to Minnesota, 4-3, before a crowd of 1,498 fans. Griffith Stadium was demolished in 1965 and the land is now utilized by Howard University. Nearly 1,000 of the original seats from Griffith Stadium were moved to a Spring Training facility near Orlando, Fla., Tinker Field.

A federally-owned stadium, District of Columbia Stadium was a new three-tiered, multi-purpose facility constructed near the Potomac River at a cost of approximately \$24 million. The Senators signed a 10-year lease on September 29, 1961 with the D.C. Armory Board for the stadium, which had a seating capacity of 45.016.

On April 9, 1962, the Senators played their first regular season game at District of Columbia Stadium. A crowd of 42,143 - including President John F. Kennedy — saw Senators pitcher Bennie Daniels defeat the Detroit Tigers, 4-1. Interestingly enough, Daniels suffered the loss at both the final game at Ebbets Field in 1957 and the final game at Griffith Stadium in 1961.

Under the direction of the D.C. Armory Board, the stadium was officially renamed Robert F. Kennedy Memorial Stadium on January 18, 1969.

The 1969 Major League Baseball All-Star Game was the fourth hosted by the Senators and the second at RFK Stadium (also first game in 1962). Despite the American League dropping a 9-3 decision to the National League, Washington fans saw future Hall of Famer Willie McCovey hit a pair of homers and hometown favorite Frank Howard hit one as well.

In 1971, the Senators played their final season at RFK Stadium before moving to Arlington, Tex. The final regular season Major League Baseball game was played at RFK on September 30, 1971. Washington hosted the New York Yankees before a crowd of just 14,460 in a game that was never finished. The Senators were holding on to a 7-5 lead with two outs in the top of the ninth inning when fans rushed the field. The umpiring crew could not clear the field and the game was forfeited to the Yankees, 9-0, per MLB forfeit rules.

CAPITAL PUNISHER

RFK Stadium hosted 16 exhibition games involving Major League teams after the Senators moved in 1971. A portion of the proceeds from most of the games was donated to various charities. Attendance at the 16 contests averaged more than 27,600 per game. Following is a listing of those games:

DATE	TEAMS/SCORE	ATTENDANCE	DATE	TEAMS/SCORE	ATTENDANCE
May 22, 1972	PIT vs. BAL	30,112	April 4, 1992	BOS 4, BAL 3	20,501
August 14, 1972	BOS vs. NYM	32,432	April 5, 1992	BOS 9, PHI 3	16,823
April 5, 1987	NYM 1, PHI 0 (5 innings/rain)	45,614	April 2, 1993	NYM vs. NYY	Postponed (Rain)
April 3, 1988	NYM 10, BAL 7	36,123	April 3, 1993	PIT 4, BAL 3	23,575
April 1, 1989	BAL 6, PIT 4	24,877	April 2, 1994	MIL 8, DET 3	14,376
April 2, 1989	BAL 7, STL 6 (10 innings)	37,204	April 3, 1994	MIL vs. DET	Cancelled
April 7, 1990	STL 11, BAL 10	21,298	April 2, 1999	MON 5, STL 4	20,640
April 6, 1991	BOS 4, BAL 1	37,458	April 3, 1999	STL 2, MON 1	30,112
April 7, 1991	BOS 6, BAL 5	43,264			

On March 14, 2006, Washington, D.C. Mayor Anthony Williams, the D.C. Sports & Entertainment Commission and the Washington Nationals unveiled plans for a 41,000-seat state-of-the-art baseball stadium located in Southeast D.C. Seven weeks later, on May 4, ground was officially broken on the ballpark site. Washington opened Nationals Park on March 30, 2008 with a 3-2 win over Atlanta, televised nationally on ESPN's Sunday Night Baseball. President George W. Bush threw the ceremonial first pitch, then Ryan Zimmerman led the club to victory with a game-ending solo shot in the ninth inning.

Frank Howard blasted 237 of his 382 career home runs during his seven-year tenure with the the Senators from 1965-71. Only Ryan Zimmerman (264) has hit more long balls while representing Washington D.C. Roy Sievers is third with 180.

"Hondo" came to D.C. on Dec. 4, 1964 via a seven-player trade with the Dodgers that also netted Ken McMullen, Phil Ortega, Dick Nen and Pete Richert in exchange for John Kennedy, Claude Osteen and \$100,000.

A love affair between player and town began almost immediately, as teammates, media and fans alike marveled at Howard's tape-measure home runs, many of which taunted cavernous D.C. Stadium's dimensions.

Howard's 172 homer runs from 1967-70 were the most in MLB in that span, as Hall-of-Famers Harmon Killebrew and Willie McCovey tied for second with just 151.

Howard eventually represented the Senators in four Mid-Summer Classics and led the American League in home runs twice (44 in both 1968 and '70). "The Capital Punisher" also paced the AL in RBI (126) and walks (132) in 1970.

WASHINGTON, D.C. PROFESSIONAL BASEBALL TEAMS

YEAR(S)	LEAGUE	TEAM NAME	NOTE
1871-72	National Association	Olympic Baseball Club of Washington	
			1872 season
1875	National Association	Washington Nationals	Disbanded after 1875 season
1879-80	National Association	Washington Nationals	Disbanded after 1880 season
1881	Eastern Association	Washington Nationals	Moved to Albany in mid-1881
1884	Union Association	Washington Nationals (a.k.a Quicksteps)	Moved to Eastern Association for 1885 season
	American Association	Washingtons	Moved to Richmond in mid-1884
1885	Eastern Association	Washington Nationals	Disbanded after 1885 season
1886-89	National League	Washington Statesmen (a.k.a. Senators)	
1887	League of Colored Baseball Clubs	Capital Cities	
1890	Atlantic Association	Washington Senators	Disbanded after 1890 season
1891	American Association	Washington Statesmen (a.k.a. Nationals)	Disbanded after 1891 season
1892-99	National League	Washington Senators	Disbanded after 1899 season
1901-04	American League	Washington Senators	Renamed Washington Nationals after 1904 season
1905-55	American League	Washington Nationals	Renamed Washington Senators after 1955 season
1908	Union League	Washington Bandits	League disbanded in 1908
1912	United States League	Washington Senators	Disbanded in mid-1912
1924-25	Eastern Colored League	Washington Potomacs	Moved to Wilmington
1932	East-West League	Washington Pilots	League disbanded in 1932
1936-37	Negro National League	Washington Elite Giants	
1937-48	Negro National League	Washington-Homestead Grays	League disbanded in 1948
1938	Negro National League	Washington Black Senators	Disbanded after 1938 season
1956-60	American League	Washington Senators	Moved to Minnesota for 1961 season
1961-71	American League	Washington Senators	
2005-	National League	Washington Nationals	Team relocated from Montreal (beg. 2005 season)

SOURCE: National Baseball Hall of Fame and Museum, Cooperstown, NY

THE TRADITION OF OPENING DAY IN WASHINGTON, D.C.

Each Major League Club has its own unique celebration to mark the opening of the Major League Baseball season, but Opening Day in the nation's capital, Washington, D.C.'s Opening Day tradition dates to April 14, 1910. William Howard Taft, the 27th President of the United States, attended the home opener of the Washington Senators against the Philadelphia Athletics. Numerous other government officials, including Vice President James Sherman, joined President Taft at the ballpark.

An overflow crowd of 12,000 fans—the largest baseball crowd in Washington at that time—gave President Taft a standing ovation as he made his way to his seats on the first-base side. Team president Thomas C. Noyes then took the two managers—Washington's Jimmy McAleer and Philadelphia's legendary Connie Mack—to meet the President.

Just prior to the start of the game, umpire Billy Evans walked over to President Taft's box and presented him with a new baseball. Evans instructed President Taft that he was to throw the ball from his seat in the stands to Senators pitcher Walter Johnson, who was standing at home plate, to officially commence the start of the American League championship season. After giving the ball briefly to First Lady Helen Taft, the President adjusted his gloves and made a good throw to Johnson, who immediately gave the ball to catcher Charles Street to have it secured in a safe place.

President Taft watched the entire game, a 3-0 Washington victory in which Johnson hurled a one-hit, complete-game shutout. After the game, Johnson sent the historic ball to the White House accompanied by a note to President Taft asking for his autograph on the ball. President Taft returned the ball after penning the following on it:

"For Walter Johnson, with the hope that he may continue to be as formidable as in yesterday's game. William H. Taft."

Although President Taft was the first to throw out a ceremonial first pitch, it was not the first time a President of the United States attended a Major League Baseball game. Benjamin Harrison, the 23rd U.S. President, is believed to be the first sitting President to attend a Major League game when he witnessed a NL game between Cincinnati and Washington in June 1892. That wasn't even the first interaction with a professional baseball team as nine years earlier President Chester A. Arthur welcomed the Cleveland franchise of the National League to the White House.

Having the President throw out the ceremonial first pitch at Washington's home opener was such an enormous success—not only in the nation's capital but around the country—that it led to the American League granting Washington permission to open the American League championship season one day before the rest of the League. This action was approved on December 13, 1927, in recognition of the U.S. President throwing out the ceremonial first pitch.

Including President Taft's precedent-setting throw in 1910, 12 different Presidents attended a home opener of the Washington Senators a total of 46 times. The Senators posted a 23-23 mark in home openers with a President present.

President Taft (2-0) and Woodrow Wilson (3-0), the 28th U.S. President, were the only two to never see the Senators lose. The only U.S. Presidents never to see Washington win a home opener were Lyndon Johnson (0-3), Richard Nixon (0-2) and Barack Obama (0-1). Following is the breakdown of Washington's record on Opening Day, listed by President:

PRESIDENT OF THE UNITED ST	WASHINGTON'S RECORD NATES ON OPENING DAY
Woodrow Wilson (D)	3-0 (1.000)
William Howard Taft (R)	2-0 (1.000)
George W. Bush (R)	2-0 (1.000)
Calvin Coolidge (R)	
Dwight Eisenhower (R)	4-3 (.571)
Franklin Roosevelt (D)	
Harry Truman (D)	
John F. Kennedy (D)	
Herbert Hoover (R)	
Barack Obama (D)	0-1 (.000)
Richard Nixon (R)	
Lyndon Johnson (D)	0-3 (.000)
TOTAL	25-24 (.510) Democrats 11-14 (.440), Republicans 14-10 (.583)

Prior to the Senators move to Texas in 1972, each President since Taft was in attendance for a Washington Senators home opener at least once. Several Presidents had to miss on occasion, including President Taft in 1912 because of the sinking of the Titanic and President Wilson in 1918 and 1919 because of World War I.

Since 1972, the tradition of Presidents and Opening Day has continued in other Major League cities. The only President to never throw out a ceremonial first pitch at an Opening Day game was Jimmy Carter. President George W. Bush threw out the ceremonial first pitch at RFK Stadium on April 14, 2005 to usher the return of baseball to the nation's capital, then again to open Nationals Park on March 30, 2008. President Barack Obama continued the tradition on April 5, 2010, throwing out the first pitch prior to the Nationals' season opener vs. Philadelphia.

<u>Attendance</u>

FRANCHISE OPENING DAY NOTES

FRANCHISE OPENING DAY HISTORY

The 2020 season - the Nationals' 16th in the nation's capital - begins on March 26 when they face the New York Mets at Citi Field...The Nationals are 7-8 on Opening Day, including 3-5 at home and 4-3 on the road...Washington opened 2019 with a 2-0 loss at home to the New York Mets.

- Washington is 7-8 in season openers...The Nationals/Expos record on Opening Day is 25-26 (.490), including an all-time mark of 6-8 in just 14 season
 openers at home and 19-18 in road openers...The Expos went 18-18 (.500) on Opening Day (15-15 in road openers; 3-3 in Quebec and 3-3 when playing
 host on Opening Day).
- Opening Day 2020 will mark the fifth time the Nationals (2005-pres.) have faced the Mets on Opening Day...Washington faced New York on Opening Day
 in 2006, 2014, 2015 and 2019.
- The Washington Nationals opened Nationals Park and earned their first Opening Day victory on March 30, 2008, with a 3-2 win over Atlanta on ESPN's Sunday Night Baseball...Ryan Zimmerman led the Nationals to victory with a walk-off solo homer in the bottom of the ninth inning, snapping a streak of four consecutive losses in season openers for the Nationals/Expos...Opening Day in Washington, D.C. has long been a baseball tradition, as from 1952-71, the Senators annually opened the American League schedule by hosting a game.

OPENING DAY STARTING NODS =

Twenty-four different pitchers have toed the rubber in a starting role for the Nationals/Expos on Opening Day in 50 seasons since 1969...Only nine made more than one Opening Day start for this franchise...Four have made more than one for the Nationals since 2005.

PITCHER	OPENING DAY STARTS (MON/WSH)
Steve Rogers	9 (1976-83, 1985)
Dennis Martinez	6 (1988-93)
Livan Hernandez	4 (2004-06, 2011)
Max Scherzer	4 (2015-16, 2018-19)
Stephen Strasburg	4 (2012-14, 2017)
Jeff Fassero	3 (1994-96)
Dustin Hermanson	2 (1999-00)
John Lannan	2 (2009-10)
Javier Vazquez	2 (2001-02)

MONTREAL

Attendance -

Ron Hunt Bob Bailey Mike lorgensen

10

C

PITCHER	OPENING DAY STARTS (2005-PRES.)
Max Scherzer	4 (2015-16, 2018-19)
Stephen Strasburg	4 (2012-14, 2017)
Livan Hernandez	3 (2005-06, 2011)
John Lannan	2 (2009-10)

 15 pitchers have made one Opening Day start for the Nationals/Expos franchise: Odalis Perez (2008), John Patterson (2007), Tony Armas Jr. (2003), Carlos Perez (1998), Jim Bullinger (1997), Floyd Youmans (1987), Bryn Smith (1986), Charlie Lea (1984), Dave McNally (1975), Steve Renko (1974), Mike Torrez (1973), Bill Stoneman (1972), Carl Morton (1971), Joe Sparma (1970), Jim Grant (1969).

FRANCHISE OPENING DAY STARTING LINEUPS (MONTREAL EXPOS 1969-2004, WASHINGTON NATIONALS 2005-PRESENT)

2B

1B

Maury Wills	
Gary Sutherland	2B
Rusty Staub	RF
Mack Jones	LF
Bob Bailey	1B
John Bateman	C
Coco Laboy	3B
Don Hahn	
Jim Grant	
APRIL 6, 1970 at 1	CIN
MONTREAL	1
CIN	5
Attendance — 30,124	
Gary Sutherland	2B
Rusty Staub	RF
Ron Fairly	1B
Bob Bailey	LF
Coco Laboy	3B
Adolfo Phillips	CF
John Boccabella	C
Bobby Wine	
Joe Sparma	RHP
APRIL 6, 1971 at N	IYM
MONTREAL	2
NYM	4
Attendance — 26,062	
Boots Day	CF
Ron Hunt	2B
Rusty Staub	
Bob Bailey	3B

wike Jorgensen	IB
Ron Fairly	RF
Ken Singleton	LF
Boots Day	
Terry Humphrey	
Tim Foli	
Bill Stoneman	
APRIL 6, 1973 at CHI	
MONTREAL	2
CHI	3
Attendance — 40,273	
Ron Hunt	2B
Tim Foli	SS
Mike Jorgensen	1B
Ron Fairly	
Ken Singleton	RF
Bob Bailey	
Jorge Roque	
John Boccabella	C
Mike Torrez	
APRIL 10, 1974 at PIT	

lohn Boccabella	
Mike Torrez	RHP
APRIL 10, 1974 at PIT	
MONTREAL	12
PIT	8
PIT Attendance — 40,434 Ron Hunt	[13 inn.]
Ron Hunt	3B
Willie Davis	
Bob Bailey	LF
Hal Breeden	1B
Ken Singleton	RF
lim Cox	2B
Barry Foote	C
Tim Foli	SS
Steve Renko	RHP

MONTREAL	8
STL	4
Attendance — 31,769	
Tony Scott	LF
Pepe Mangual	
Mike Jorgensen	1B
Barry Foote	C
Gary Carter	RF
Pete Mackanin	
Larry Parrish	3B
Dave McNally	LHP
•	

NYM	3
Attendance — 15,963	
Pepe Mangual	CF
Larry Biittner	LF
Mike Jorgensen	1B
Larry Parrish	3B
Barry Foote	C
Gary Carter	RF
Pete Mackanin	2B
Tim Foli	
Steve Rogers	
APRIL 9, 1977 a	it PHI
MONTREAL	4
DUI	2

AFRIL 3, 13// 2	itrni
MONTREAL	4
PHI	3
Attendance — 43,367	
Dave Cash	
Tim Foli	
Ellis Valentine	RF
Tony Perez	
Larry Parrish	3B
Gary Carter	C
Andre Dawson	CF
Warren Cromartie	LF
Ot D	DUD

APRIL 7, 1978 at NYM	
MONTREAL	1
NYM	3
Attendance — 11,736	
Ellis Valentine	₹F
Dave Cash	2Β
Andre Dawson	CF
Gary Carter	.C
Tony Perez	lΒ
Warren Cromartie	LF
Larry Parrish	ВВ
Chris Speier	SS
Steve RogersRI	ΗP

APRIL 6, 1979 at PII		
MONTREAL	3	
PIT	2	
Attendance — 36,141	[10 inn.]	
Andre Dawson	CF	
Rodney Scott	2B	
Warren Cromartie	LF	
Ellis Valentine	RF	
Tony Perez	1B	
Gary Carter	C	
Larry Parrish	3B	
Chris Speier	SS	
Steve Rogers	RHP	
=		

MONTREAL	3
PHI	6
Attendance — 48,460	
Ron LeFlore	LF
Rodney Scott	2B
Andre Dawson	CF
Ellis Valentine	RF
Larry Parrish	3B
Gary Carter	C
Warren Cromartie	18
Chris Speier	S
Stoup Pagare	DUI

Ron Fairly

Mack Jones

Carl Morton

.CF

.2B .RF .1B .LF .SS

.CF .2B .RF .1B

APRIL 8, 1981 at PIT	PENING
MONTREAL	6
PIT Attendance — AD 332	5
Attendance — 40,332 Tim Raines	LF
Rodney Scott	2B
Andre DawsonEllis Valentine	
Gary Carter	C
Larry Parrish	3B
Warren Cromartie	1B
Chris Speier Steve Rogers	RHP
APRIL 9, 1982 at PHI	
MONTREAL PHI	2 0
Attendance 7.70E	
Tim Raines	LF
Wallace Johnson	2B
Andre Dawson	
Gary Carter	C
Warren Cromartie	RF
Tim Wallach	B
Chris Speier Steve Rogers	SS RHP
APRIL 6, 1983 at CHI	
MONTREAL Chi	3 0
Tim Raines	LF
Bryan Little	SS
Andre Dawson	
Gary Carter	C
Tim Wallach	3B
Warren Cromartie	RF
Doug Flynn Steve Rogers	RHP
APRIL 3, 1984 at HOU	
MONTREAL Hou	4 2
Attendance — 28,105	
Pete Rose	LF
Bryan Little	2B
Tim Raines Andre Dawson	CF
Gary Carter	C
Tim Wallach	3B
Terry Francona	1B
Argenis Salazar Charlie Lea	SS RHP
APRIL 8, 1985 at CIN	
MONTREAL CIN	1 4
Attendance — 52.971	
Tim Raines	LF
Herm Winningham Andre Dawson Dan Driessen	CF
Andre Dawson	RF
Hubie Brooks	22
Vance Law	2B
Tim Wallach	3B
Mike Fitzgerald	C
	RHP
APRIL 8, 1986 at ATL	
MONTREAL	0
ATL Attendance 27.050	6
Attendance — 37,858 Tim Raines	F
Vance Law	2B
Andre Dawson	RF
Jason Thompson	1B
Hubie Brooks Tim Wallach	3B
Mitch Webster	CF
Dann Bilardello	C
	RHP
Bryn Smith	
APRIL 6 1987 at CIN	5
APRIL 6, 1987 at CIN MONTREAL CIN	5 11
APRIL 6, 1987 at CIN MONTREAL CIN Attendance — 55,166	5 11
APRIL 6, 1987 at CIN MONTREAL CIN Attendance — 55,166 Alonzo Powell.	5 11
APRIL 6, 1987 at CIN MONTREAL CIN Attendance — 55,166 Aldonzo Powell	5 11 LF
APRIL 6, 1987 at CIN MONTREAL CIN Attendance — 55,166 Alonzo Powell Mitch Webster Andrés Galarraga Hubie Brooks	5 11 LF RF 18
APRIL 6, 1987 at CIN MONTREAL CIN Attendance — 55,166 Alonzo Powell Mitch Webster Andrés Galarraga Hubie Brooks Tim Wallach	5 11 LF RF 18 SS
APRIL 6, 1987 at CIN MONTREAL CIN Attendance — 55,166 Alonzo Powell Mitch Webster Andrés Galarraga Hubie Brooks	5 11 LF RF 1B SS 3B

Floyd Youmans ...

AY STARTING LINEU	IPS
APRIL 4, 1988 vs. NYM	
NYM	10
MONTREAL	6
Attendance — 55,413 Tim Raines	I F
Mitch Webster	
Hubie Brooks	
Tim Wallach	
Tom Foley	2B
Luis Rivera	
Jeff Reed Dennis Martinez	
APRIL 4, 1989 vs. PIT	
PIT	5
MONTREAL Attendance — 35,154	6
Tim Raines	LF
Dave Martinez	CF
Andrés Galarraga	
Tim Wallach	
Tom Foley	2B
Nelson Santovenia Spike Owen	
Dennis Martinez	
MONTREAL STL Attendance — 48,752 [1 Delino DeShields	5 6
Marquis Grissom Tim Raines Tim Wallach Tim Wallach Tim Wallach Andrés Galaraga Larry Walker Nelson Santovenia Spike Owen Dennis Martinez APRIL 8, 1991 at PTT MONTRAL PTT Attendance — 54,274 Delino DeShields	2BCF1BRFC CSSRHP70
Marquis Grissom Im Raines Im Raines Im Wallach Andrés Galarraga Larry Walker Helson Santovenia Spike Oven. Dennis Martinez APRIL 8, 1931 at PIT MONTREAL PIT Attendance — 54,274 Delino Deshields Dowe Martinez	2BCFSSSRHP70
Marquis Grissom Im Raines Im Raines Im Raines Im Wallach Andrés Galarraga Larry Walker Selson Santovenia Spike Owen. Dennis Martinez APRIL 8, 1931 at PIT MONTREAL PIT Attendance — 54,274 Delino Deshields Doew Martinez Van Calderon. Im Wallach	2B
Marquis Grissom Im Raines Im Wallach Andrés Galaraga Larry Walker Nelson Santovenia Spike Oven Dennis Martinez APRIL 8, 1991 at PIT MONTREAL PIT Attendance — 54,274 Delnin DeShields Dave Martinez Javan Calderon. Im Wallach Larry Walker	2B
Marquis Grissom Im Raines Im Raines Im Raines Im Wallach Andrés Galarraga Larry Walker Nelson Santovenia Spike Oven. Dennis Martinez APRIL 8, 1991 at PIT MONTREAL PIT Attendance — 54,274 Delino DeShields Doew Martinez Van Calderon. Im Wallach Larry Walker Andrés Galarraga.	2B CF
Marquis Grissom Im Raines Im Wallach Andrés Galaraga Larry Walker Nelson Santovenia Spike Oven Dennis Martinez APRIL 8, 1991 at PIT MONTREAL PIT Attendance — 54,274 Delnin DeShields Dave Martinez Javan Calderon. Im Wallach Larry Walker	28 CF
Marquis Grissom. Tim Raines Tim Wallach Andrés Galarraga Larry Walker Nelson Santovenia Spike Owen. Dennis Martinez MONTREAL PIT Attendance — 54_274 Delnin DeShields. Dave Martinez Java Calderon. Tim Wallach Larry Walker Andrés Galarraga. Ront Hassey.	
Marquis Grissom Tim Raines Tim Wallach Andrés Galarraga Larry Walker Nelson Santovenia Spike Owen Dennis Martinez APRIL 8, 1991 at PIT MONTREAL PIT Attendance — 54,274 Deleino DeShields Dave Martinez Larry Walker Andrés Galarraga Ron Hassey, Spike Owen Dennis Martinez Larry Walker Andrés Galarraga Ron Hassey Spike Owen Dennis Martinez Larry Walker Montreat MONTREAL M	2B
Marquis Grissom IIm Raines IIm Raines IIm Raines IIm Wallach Andrés Galarraga Larry Walker Nelson Santovenia Spike Owen. Dennis Martinez APRIL 8, 1991 at PIT MONTREAL PIT MARTINES Martinez Van Calderon. Iim Wallach Larry Walker Andrés Galarraga Ron Hassey, Spike Owen. Dennis Martinez APRIL 8, 1991 at PIT MONTREAL PIT MONTREAL PIT MONTREAL PIT MONTREAL PIT MONTREAL PIT MONTREAL PIT MONTREAL PIT MONTREAL PIT MONTREAL PIT MONTREAL PIT MONTREAL PIT MALTINES MARTINEZ	28 CF
Marquis Grissom Tim Raines Tim Wallach Andrés Galarraga Larry Walker Nelson Santovenia Spike Owen Dennis Martinez APRIL 8, 1991 at PIT MONTREAL PIT Attendance — 54,274 Deleino DeShields Dave Martinez Larry Walker Andrés Galarraga Ron Hassey, Spike Owen Dennis Martinez Larry Walker Andrés Galarraga Ron Hassey Spike Owen Dennis Martinez Larry Walker Montreat MONTREAL M	28
Marquis Grissom Tim Raines Tim Raines Tim Wallach Andrés Galarraga Larry Walker Nelson Santovenia Spike Owen Dennis Martinez MONTREAL PIT Attendance — 54,274 Delbeino DeShieldeds Dave Martinez Larry Walker Andrés Galarraga Rom Hassey Spike Owen Dennis Martinez Larry Walker Montreal Tim Wallach Larry Walker Andrés Galarraga Rom Hassey Spike Owen Dennis Martinez Larry Walker MONTREAL THE MONTR	28
Marquis Grissom Ilm Raines Ilm Ra	2B
Marquis Grissom Tim Raines Tim Raines Tim Wallach Andrés Galarraga Larry Walker Nelson Santovenia Spike Owen Dennis Martinez MONTREAL PIT Attendance — 54,274 Delbeino DeShieldeds Dave Martinez Larry Walker Andrés Galarraga Rom Hassey Spike Owen Dennis Martinez Larry Walker Montreal Tim Wallach Larry Walker Andrés Galarraga Rom Hassey Spike Owen Dennis Martinez Larry Walker MONTREAL THE MONTR	2B

Spike Owen	SS
Dennis Martinez	
DOMINO MORENTE	
APRIL 6, 1992 at PIT	
MONTREAL	0
PIT	2
Attendance — 48,000	
Delino DeShields	2В
Marquis Grissom	CF
Ivan Calderon	LF
Larry Walker	RF
Tim Wallach	
Bret Barberie	3E
Darrin Fletcher	
Spike Owen	SS
Dennis Martinez	RHF
APRIL 5, 1993 at CIN	
MONTREAL	1
CIN	2

Attendance — 55,456	
Delino DeShields	2E
Moises Alou	
Marquis Grissom	
Larry Walker	
Frank Bolick	
John Vander Wal	1E
Wil Cordero	SS
Tim Laker	C
Dennis Martinez	RHF
APRIL 4, 1994 at HOU	
AFRIL 4, 1994 at 1100	
MONTREAL	5
MONTREAL Hou	6
MONTREAL HOU Attendance — 43,440	[12 inn.
MONTREAL HOU Attendance — 43,440 Marquis Grissom	[12 inn. CF
MONTREAL HOU Attendance — 43,440	[12 inn. CF
MONTREAL HOU Attendance — 43,440 Marquis Gramman Mike Lansing Moises Alou	[12 inn. CF 2E
MONTREAL HOU Attendance — 43,440 Marquis Grissom Mike Lansing	[12 inn. CF 2E
MONTREAL HOUND Attendance — 43,440 Marquis Grissom Mike Lansing Moises Alou Larry Walker Darrin Fletcher	[12 inn. CF 2E LF
MONTREAL HOU Attendance 43,440 Marquis Grissom Mike Lansinig Moises Alou Larry Walker Darrin Fletcher Will Cordero	[12 inn. CF 2E LF C
MONTREAL HOUND Attendance — 43,440 Marquis Grissom Mike Lansing Moises Alou Larry Walker Darrin Fletcher	[12 inn. CF 2E LF C

Sean Berry. Jeff Fassero .

RHP

...C .SS .1B

..LHP

APRIL 26, 1995 at PIT		APRIL 3, 2
MONTREAL	6	FLA
PIT	2	MONTREAL
Attendance — 34,841		Attendance — 34,351
Mike Lansing	2B	Peter Bergeron
Cliff Floyd	1B	José Vidro
Roberto Kelly	CF	Vladimir Guerrero
Moises Alou	RF	Orlando Cabrera
Darrin Fletcher		Lee Stevens
Wil Cordero	SS	Chris Truby
Tony Tarasco		Brad Wilkerson
Sean Berry	3B	Michael Barrett
Jeff Fassero	LHP	Javier Vazquez

APRIL 2, 1996 at CI	N
MONTREAL	
CIN	
Attendance — 53,136	
Mark Grudzielanek	S
Mike Lansing	2
Rondell White	
Moises Alou	L
David Segui	1
Sherman Obando	R
Darrin Fletcher	
Shane Andrews	3
Jeff Fassero	LH
APRIL 1, 1997 vs. S1	rL .
STL	
MONTREAL	
Attendance — 33,437	
Mark Grudzielanek	S
Mike Lansing	2

MIKE Latisting	ZD
Rondell White	
Henry Rodriguez	LF
David Segui	1B
Darrin Fletcher	
Joe Orsulak	RF
Shane Andrews	
Jim Bullinger	RHP
APRIL 1, 1998 vs. PIT	
PIT	4
MONTREAL	0
Attendance — 31,220	
Attendance — 31,220 Mark Grudzielanek	SS
Attendance — 31,220	SS
Attendance — 31,220 Mark Grudzielanek	SS
Attendance — 31,220 Mark Grudzielanek	SS CF
Attendance — 31,220 Mark Grudzielanek	SS CF RF 1B
Attendance — 31,220 Mark Grudzielanek F.P. Santangelo. Vladimir Guerrero Brad Fullmer	SS CF RF 1B
Attendance — 31,220 Mark Grudzielanek	SS CF RF 1B LF 2B
Attendance — 31,220 Mark Grudzielanek. F.P. Santangelo. Vladimir Guerrero. Brad Fullmer . Rondell White. Jose Vidro.	SS CF RF 1B LF 2B 3B

.SS .2B .CF .LF

APRIL 5, 1999 at P	IT
MONTREAL	
PIT	
Attendance — 43,405	
Wilton Guerrero	2
Orlando Cabrera	S
Rondell White	L
Vladimir Guerrero	R
Brad Fullmer	1
Michael Barrett	3
Chris Widger	
Manny Martinez	C
Dustin Hermanson	RH
APRIL 3, 2000 vs. L	AD
LAD	1
MONTREAL	

LAD	10
MONTREAL	4
Attendance — 51,249	
Peter Bergeron	CF
José Vidro	
Rondell White	
Vladimir Guerrero	
Lee Stevens	
Michael Barrett	
Chris Widger	C
Orlando Cabrera	
Dustin Hermanson	RHP
APRIL 2, 2001 at Cl	łl –
MONTREAL	5
CHI	4
Attendance — 38,466	[10 inn.]
Potor Porgoron	CE

Dustin Hermanson	
APRIL 2, 2001 at CH	
MONTREAL	5
CHI	4
Attendance — 38,466	[10 inn.]
Peter Bergeron	
losé Vidro	
ernando Tatis	
/ladimir Guerrero	
ee Stevens	
Milton Bradley	LF
Orlando Cabrera	
Michael Barrett	C
avier Vazquez	RHP
·	

APRIL 3, 2002 vs. FLA	
FLA	6
MONTREAL	7
Attendance — 34,351	
Peter Bergeron	CF
José Vidro	2B
Vladimir Guerrero	
Orlando Cabrera	SS
Lee Stevens	
Chris Truby	3B
Brad Wilkerson	
Michael Barrett	
Javier Vazquez	RHP
MARCH 31, 2003 at ATL	
MONTREAL	10

Jose vidro	Zt
Ron Calloway	RI
Wil Cordero	
Brad Wilkerson	L
Orlando Cabrera	S
Fernando Tatis	3E
Michael Barrett	
Tony Armas, Jr	
-	
APRIL 6, 2004 at FI	
MONTREAL	
FLA	4
Attendance — 55,315	
Peter Bergeron	Cl
Jose Vidro	
Carl Everett	RI
Orlando Cabrera	S
Brad Wilkerson	16
Tony Batista	38
Terrmel Sledge	L
Brian Schneider	
Livan Hernandez	

AFRIL 4, 2003 a	t r m
WASHINGTON	4
PHI	8
Attendance — 44,080	
Brad Wilkerson	CF
Cristian Guzman	
Jose Vidro	2B
Jose Guillen	RF
Nick Johnson	1B
Vinny Castilla	3B
Terrmel Sledge	LF
Brian Schneider	C
Livan Hernandez	RHF
APRIL 3, 2006 at	
WASHINGTON	2
NYM	3
Attendance — 54,371	

Brandon Watson... Jose Vidro.....

Jose Guillen Nick Johnson Alfonso Soriano . Ryan Zimmerman. Royce Clayton.....

Ryan Zimmerman	3B
Royce Clayton	SS
Brian Schneider	
Livan Hernandez	
APRIL 2, 2007 vs	. FLA
FLA	9
WASHINGTON	2
Attendance — 40.389	
Felipe Lopez	2B
Cristian Guzman	
Rvan Zimmerman	3B
Austin Kearns	RF
Dmitri Young	1B
Brian Schneider	C
Ryan Church	LF
Nook Logan	CF
John Patterson	RHP

March 30, 2008 vs. ATL	
ATL	2
WASHINGTON	3
Attendance — 39,389	
Cristian Guzman	
Lastings Milledge	CF
Ryan Zimmerman	3B
Nick Johnson	1B
Austin Kearns	
Paul Lo Duca	
Elijah Dukes	LF
Ronnie Belliard	2B
Odalis Perez	LHP

FRANCHISE OPENING DAY STARTING LINEUPS	MONTREAL EXPOS 1969-2004	WASHINGTON NATIONALS 2005-PRESENT
--	--------------------------	-----------------------------------

April 6, 2009 at FLA	
WASHINGTON	6
FLA	12
Attendance — 34,323	
Lastings Milledge	CF
Cristian Guzman	SS
Ryan Zimmerman	3B
Adam Dunn	
Nick Johnson	
Austin Kearns	
Ronnie Belliard	
Jesus Flores	
John Lannan	LHP
April 5, 2010 vs. PHI	
PHI	11
WASHINGTON	1
Attendance — 41,290	
Nyjer Morgan	CF
Willie Harris	
Ryan Zimmerman	
Adam Dunn	
Josh Willingham	
Adam Kennedy	
Ivan Rodriguez	
lan Desmond	
John Lannan	LHP
March 31, 2011 vs. ATL	2
ATL	
WASHINGTON	0
Attendance — 39,055	
Jayson Werth	55
Ryan Zimmerman	
Adam LaRoche	
Michael Morse	
Rick Ankiel	
Danny Espinosa	
Ivan Rodriguez	
Livan Hernandez	RHP

2
1
SS
2B
3B
1B
RF
LF
CF
C
RHP

G
RHI
- (
Cl
RI
L
31
1
S
21
RH

Danny Espinosa	
Wilson Ramos	
Stephen Strasburg	RHF
March 31, 2014 at	NYM
WASHINGTON	9
NYM	
Attendance — 42,442	
Attendance — 42,442 Denard Span	CI
Ryan Zimmerman	3E
Jayson Werth	RI
Wilson Ramos	(
Bryce Harper	L
lan Desmond	S2
Adam LaRoche	16
Anthony Rendon	
Stephen Strasburg	


April 6, 2015 vs.	NYM
NYM	3
WASHINGTON	
Attendance — 42,295	
WIICHAELA. TAYIOL	
Yunel Escobar	31
Bryce Harper	R
Ryan Zimmerman	18
Wilson Ramos	(
Ian Desmond	S
Dan Uggla	21
Tyler Moore	
Max Scherzer	RHI

/ASHINGTON	1
TL	3
ttendance — 48,282 en Revere	
en Revere	CI
nthony Rendon	31
ryce Harper	R
yan Zimmerman	18
aniel Murphy	21
ayson Werth	
filson Ramos	(
anny Espinosa	
lax Scherzer	RHF
April 3, 2017 vs. MIA	

April 3, 2017 vs.	MIA
MIA	
WASHINGTON	
Attendance — 42,774	
Trea Turner	S
Adam Eaton	C
Bryce Harper	R
Daniel Murphy	
Ryan ZImmerman	18
Jayson Werth	L
Stephen Drew	31
Matt Wieters	
01 1 01 1	D.III

March 30, 2018 at WASHINGTON	2
CIN	0
Attendance — 43,878	
Adam Eaton	LF
Anthony Rendon	3B
Bryce Harper	RF
Ryan Zimmerman	18
Howie Kendrick	2B
Trea Turner	SS
Michael A. Taylor	CF
Matt Wieters	C
Max Scherzer	RHF
March 28, 2019 vs. l	NYM 2

Max Scherzer	
March 28, 2019 vs. NYM	
NYM	2
WASHINGTON	0
Attendance — 42,263 Adam Eaton	
Adam Eaton	RF
Trea Turner	SS
Anthony Rendon	3B
Juan Soto	LF
Ryan Zimmerman	1B
Yan Gomes	C
Brian Dozier	2B
Max Scherzer	
Victor Robles	CF



OPENING DAY HISTORY — BASEBALL IN WASHINGTON, D.C. (1901-PRESENT)

BASEBALL IN D.C. - OPENING DAY =

When a Washington-based team has kicked off the season by celebrating Opening Day in the District (as opposed to marking Opening Day on the road), 13 U.S. Presidents have thrown the season's ceremonial first pitch at either a Nationals or Senators game since 1910...The 13 Commanders in Chief to open the season with a ceremonial first pitch: William H. Taft (1910-11), Woodrow Wilson (1912, '14), Warren Harding (1921-22), Calvin Coolidge (1924, '27-28), Herbert Hoover (1929-32), Franklin D. Roosevelt (1933, '35-41), Harry S. Truman (1946, '48-50, '52), Dwight Eisenhower (1953-58, '60), John F. Kennedy (1961-63), Lyndon Johnson (1964-65, '67), Richard Nixon (1969), George W. Bush (2008), and Barack Obama (2010). For more on the POTUS and the Nationals, visit page 173 of the Media Guide.

INOTE.	ALL OPPONENTS LISTED IN AL FR	OOM 1001 10717				FIRST PITCH
YEAR	DATE/SITE/OPPONENT	RESULT	WP	LP	ATT.	U.S. PRESIDENT
1901	April 26 at PHI	W5-1	CARRICK	Fraser	10.000	O.O. I REGIDENT
1902	April 23 vs. BOS	W7-3	ORTH	Dineen	6,253	_
1903	April 22 vs. NYY	W3-1	CHESBRO	Orth	10,000	_
1904	April 14 vs. PHI	L3-8	Plank	WILSON	6,000	_
1905	April 14 vs. NYY	L2-4	Chesbro	PATTEN	9,161	_
1906	April 14 vs. PHI	L3-4	Bender	HUGHES	12,962	_
1907	April 11 vs. NYY	L2-3	0rth	HUGHES	12,902	_
1908	April 14 at BOS	L1-3	YOUNG	Smith	18,752	_
1909	April 12 vs. NYY	W4-1	SMITH	Newton	12,078	_
-	E OPENING DAY RECORD: 4-5					
1910	April 14 vs. PHI	W3-0	JOHNSON	Plank	12,226	Taft
1911	April 12 vs. BOS	W8-5	WALKER	Wood	16,000	Taft
1912	April 11 at PHI	L2-4	Coombs	JOHNSON	15,000	
1913 1914	April 10 vs. NYY	W2-1	JOHNSON	McConnell	20,000	Wilson
1914	April 14 at BOS April 14 vs. NYY	W3-0 W7-0	JOHNSON JOHNSON	Collins Warhop	20,000 15,557	Wilson
1916	April 12 at NYY	W3-2	JOHNSON	Caldwell	20.000	WIISOII
1917	April 11 at PHI	W3-0	W.JOHNSON	R.Johnson	8.000	_
1918	April 15 vs. NYY	L3-6	Mogridge	JOHNSON	15,000	_
1919	April 23 vs. PHI	W1-0	JOHNSON	Perry	14,000	_
DECAD	E OPENING DAY RECORD: 8-2			·		
1920	April 15 at BOS	L6-7	Russell	JOHNSON	7.000	
1921	April 13 vs. BOS	13-6	Jones	JOHNSON	18.212	Harding
1922	April 12 vs. NYY	W6-5	MOGRIDGE	Jones	27,000	Harding
1923	April 18 at PHI	L1-3	Harriss	JOHNSON	20,000	_
1924	April 15 vs. PHI	W4-0	JOHNSON	Harriss	25,000	Coolidge
1925	April 14 at NYY	L1-5	Shocker	MOGRIDGE	50,000	_
1926	April 13 vs. PHI	W1-0	JOHNSON	Rommel	25,000	VP Dawes
1927	April 12 vs. BOS	W6-2	COVELESKI	Harriss	30,000	Coolidge
1928 1929	April 10 vs. BOS	L5-7	MacFayden	GASTON	25,000	Coolidge
	April 17 vs. PHI	L4-13	Rommel	JONES	25,000	Hoover
	E OPENING DAY RECORD: 4-6					
1930	April 14 vs. BOS	L3-4	Smith	BRAXTON	20,000	Hoover
1931	April 14 vs. PHI	L3-5	Grove	CROWDER	32,000	Hoover
1932 1933	April 11 vs. BOS	W1-0 W4-1	CROWDER	MacFayden	18,000	Hoover
1933	April 12 vs. PHI April 17 at BOS	W4-1 W6-5	CROWDER CROWDER	Freitas Johnson	24,000 33,336	Roosevelt
1935	April 17 at 603 April 17 vs. PHI	W4-2	WHITEHILL	Cain	20.000	Roosevelt
1936	April 14 vs. NYY	W1-0	NEWSOM	Gomez	31,000	Roosevelt
1937	April 19 vs. PHI	L3-4	Williams	CASCARELLA	33,000	Roosevelt
1938	April 18 vs. PHI	W12-8	FERRELL	Williams	29,000	Roosevelt
1939	April 20 at PHI	L0-2	Caster	DESHONG	7,000	_
DECAD	E OPENING DAY RECORD: 6-4					
1940	April 16 vs. BOS	L0-1	Grove	LEONARD	31,000	Roosevelt
1941	April 14 vs. NYY	L0-3	Russo	LEONARD	32,000	Roosevelt
1942	April 14 vs. NYY	L0-7	Ruffing	HUDSON	31,000	VP Wallace
1943	April 20 vs. PHI	W7-5	CARRASQUEL	Christopher	25,093	_
1944	April 18 vs. PHI	L2-3	Berry	CANDINI	27,000	VP Wallace
1945	April 17 at PHI	W14-8	LEONARD	Newsom	7,846	
1946	April 16 vs. BOS	L3-6	Hughson	WOLFF	30,372	Truman
1947	April 15 at BOS	L6-7	Dorish	WYNN	30,822	T
1948 1949	April 19 vs. NYY	L4-12	Reynolds	WYNN	31,728	Truman
	April 18 vs. PHI	W3-2	SCARBOROUGH	Fowler	26,000	Truman
DECAD	E OPENING DAY RECORD: 3-7					

HALF CENTURY OPENING-DAY RECORD: 25-24

SCOUTING | RESEARCH | PLAYER DEV.

⋖	
⋽	
Т	ï
누	ı

	ALL OPPONENTS LISTED IN AME	ERICAN LEAGUE) Result	WP	LP	ATT.	FIRST PITCH
YEAR 1950	DATE/SITE/OPPONENT April 18 vs. PHI	W8-7	SCARBOROUGH	Scheib	29,320	U.S. PRESIDENT Truman
1951	April 17 at PHI	W6-1	MARRERO	Schantz	8,285	- 110111011
1952	April 15 vs. BOS	L0-3	Parnell	PORTERFIELD	25,869	Truman
1953	April 16 vs. NYY	L3-6	Sain	PORTERFIELD	25,112	Eisenhower
1954	April 13 vs. NYY	W5-3	DIXON	Reynolds	27,160	Eisenhower
1955	April 11 vs. BAL	W12-5	PORTERFIELD	Kretlow	26,634	Eisenhower
1956	April 17 vs. NYY	L4-10	Larsen	PASCUAL	27,837	Eisenhower
1957 1958	April 15 vs. BAL April 14 vs. BOS	L6-7 W5-2	Loes RAMOS	PASCUAL Sullivan	23,872 26.675	Eisenhower Fisenhower
1958	April 14 vs. BUS April 9 vs. BAL	W5-2 W9-2	RAMOS	Suilivan Harshman	26,850	VP Nixon
	OPENING DAY RECORD: 6-4	VVJ=Z	MAINIOS	Harsiiliali	20,030	VI IVIAUII
1960	April 18 vs. BOS	W10-1	PASCUAL	Sturdivant	28.327	Fisenhower
1961	April 10 vs. CWS	L3-4	Baumann	DONOVAN	26,725	Kennedy
1962	April 9 vs. DET	W4-1	DANIELS	Mossi	44.383	Kennedy
1963	April 8 vs. BAL	L1-3	Barber	RUDOLPH	43,022	Kennedy
1964	April 13 vs. LAA	L0-4	McBride	OSTEEN	40,145	Johnson
1965	April 12 vs. BOS	L2-7	Monbouquette	ORTEGA	43,554	Johnson
1966	April 11 vs. CLE	L2-5	McDowell	RICHART	44,468	VP Humphrey
1967	April 10 vs. NYY	L0-8	Stottlemyre	RICHART	44,382	Johnson
1968 1969	April 10 vs. MIN April 7 vs. NYY	L0-2 L4-8	Chance Stottlemyre	PASCUAL PASCUAL	32,063 45,113	VP Humphrey Nixon
	OPENING DAY RECORD: 2-8	L4-0	Stottlelliyle	LHOUNT	43,113	INIXUII
		10.5	1.0.6	DOCMAN	45.015	
1970 1971	April 6 vs. DET April 5 vs. OAK	L0-5 W8-0	Lolich BOSMAN	BOSMAN Blue	45,015 45,061	_
	OPENING DAY RECORD: 1-1	VVO-U	DUSIVIAIN	Diue	43,001	_
1972-20		*** NO MAJOR LI	TACUE DACEDALI TEAMA	N WASHINGTON. D.C. ***		
2005	April 4 at PHI	14-8	Lieher	HERNANDEZ	44,080	
2005	April 3 at NYM	12-3	Glavine	HERNANDEZ HERNANDEZ	54.371	
2007	April 2 vs. FLA	L2-9	Willis	PATTERSON	40.389	_
2008	March 30 vs. ATL	W3-2	RAUCH	Movlan	39,389	Bush
2009	April 6 at FLA	L6-12	Nolasco	LAŃNAN	34,323	_
DECADE	OPENING DAY RECORD: 1-4					
2010	April 5 vs. PHI	L1-11	Halladay	Lannan	41.290	Obama
2011	March 31 vs. ATL	L0-2	Lowe	HERNANDEZ	39,055	_
2012	April 5 at CHI	W2-1	CLIPPARD	Marmol	41,176	_
2013	April 1 vs. MIA	W2-0	STRASBURG	Nolasco	45,274	_
2014	March 31 at NYM	W9-7	BARRETT	Familia	42,442	_
2015 2016	April 6 vs. NYM April 4 at ATL	L1-3 W4-3	Colon TREINEN	SCHERZER O'Flaherty	42,295 48.282	_
2016	April 4 at ATL April 3 vs. MIA	W4-3 W4-2	STRASBURG	Phelps	40,202	
2017	March 30 at CIN	W2-0	SCHERZER	Bailey	43.878	_
2019	March 28 vs. NYM	L0-2	deGrom	SCHERZER	42,263	_
	OPENING DAY RECORD: 6-4					
	LL IN WASHINGTON, D.C. OPENI	NG-DAY RECORD: 41-45 (.47)	7)			

WA	SHINGTON, D.C. HC	ME OPENERS W	HEN SEASON	BEGAN ON THE	ROAD (1901-PRESE	NT)
[NOTE:	ALL OPPONENTS LISTED IN AL FR	ROM 1901-1971]				FIRST PITCH
YEAR	DATE/SITE/OPPONENT	RESULT	WP	LP	ATT.	U.S. PRESIDENT
1901	April 29 vs. BAL	W5-2	CARRICK	McGinnity	10,000	_
1908	April 22 vs. BOS	L3-5	Winter	SMITH	10,000	_
1912	April 19 vs. PHI	W6-0	JOHNSON	Brown	9,000	VP Sherman
1914	April 23 vs. BOS	L0-5	R.Johnson	W.JOHNSON	18,000	_
1916	April 20 vs. NYY	W12-4	JOHNSON	Keating	12,000	Wilson
1917	April 20 vs. PHI	L4-6	Johnson	GALLIA	7,000	VP Marshall
1920	April 22 vs. BOS	W8-5	ERICKSON	Karr	16,000	VP Marshall
1923	April 26 vs. PHI	W2-1	ZACHARY	Harris	22,000	Harding
1925	April 22 vs. NYY	W10-1	JOHNSON	Shocker	35,000	Coolidge
1934	April 24 vs. BOS	L0-5	Welch	RUSSELL	25,000	Roosevelt
1939	April 21 vs. NYY	L3-6	Gomez	KRAKAUSKAS	32,000	VP Garner
1945	April 20 vs. NYY	L3-6	Bevens	HAEFNER	24,494	_
1947	April 18 vs. NYY	L0-7	Reynolds	NEWSOM	28,579	*Truman
1951	April 20 vs. NYY	W5-3	CONSUEGRA	Byrne	27,331	Truman
2005	April 14 vs. ARI	W5-3	HERNANDEZ	Vazquez	43,861	George W. Bush
2006	April 11 vs. NYM	L1-7	Bannister	ORTIZ	40,530	VP Cheney
2009	April 13 vs. PHI	L8-9	Moyer	RIVERA	40,386	_
2012	April 12 vs. CIN	W3-2	STAMMEN	Simon	40,907	_
2014	April 4 vs. ATL	L1-2	Avilan	CLIPPARD	42,834	_
2016	April 7 vs. MIA	L4-6	Phelps	ROARK	41,650	_
2018	April 5 vs. NYM	L2-8	deGrom	STRASBURG	42,477	_
BASEBA	ALL IN WASHINGTON, D.C. RECORI	D IN HOME OPENERS WHEN	SEASON BEGAN ON ROA	D: 9-12 (.429)		

^{*}Truman threw one ball right-handed and one left-handed.

WASHI	NGTON SE	NATORS YEA	R-BY-YE	AR			
				DIVISION			
YEAR	WINS	LOSSES	PCT.	FINISH	GB/GA	ATTENDANCE	MANAGER(S)
1901 1902	61 61	72 75	.459 .449	6 6	-20.5 -22.0	161,661 188,158	Jim Manning Tom Loftus
1903	43	94	.314	8	-22.0 -47.5	128,878	Tom Loftus
1904	38	113	.251	8	-55.5	131,744	Malachi Kittridge
1005		0.7	401	7	-29.5	050.007	Patsy Donovan
1905 1906	64 55	87 95	.421 .367	7	-37.5 -43.5	252,027 129,903	Jake Stahl Jake Stahl
1907	49	102	.325	8	-22.5	221,929	Joe Cantillon
1908	67	85	.441	7	-56.0	264,252	Joe Cantillon
1909 1910	42 66	110 85	.276 .437	8 7	-36.5 -38.5	205,199 254,591	Joe Cantillon Jimmy McAleer
1911	64	90	.416	7	-14.0	244,884	Jimmy McAleer
1912	91	61	.599	2	-6.5	350,663	Clark Griffith
1913 1914	90 81	64 73	.584 .526	2	-19.0 -17.0	325,831 243,888	Clark Griffith Clark Griffith
1915	85	68	.556	4	-14.5	167,332	Clark Griffith
1916	76	77	.497	7	-25.5	177,265	Clark Griffith
1917	74	79	.484	5	-4.0	89,682	Clark Griffith
1918 1919	72 56	56 84	.563 .400	3 7	-32.0 -29.0	182,122 234,096	Clark Griffith Clark Griffith
1920	68	84	.447	6	-18.0	359,260	Clark Griffith
1921	80	73	.523	4	-25.0	456,069	George McBride
1922 1923	69 75	85 78	.448 .490	6 4	-23.5 +2.0	458,552 357,406	Clyde Milan Donie Bush
1923	92	62	.597	1	+8.5	584,310	Bucky Harris
1925	96	55	.636	1	-8.0	817,199	Bucky Harris
1926	81	69 69	.540	4	-25.0	551,580	Bucky Harris
1927 1928	85 75	79	.552 .487	3 4	-26.0 -8.0	528,976 378,501	Bucky Harris Bucky Harris
1929	71	81	.467	5	-8.0	355,506	Walter Johnson
1930	94	60	.610	2	-16.0	614,474	Walter Johnson
1931 1932	92 93	62 61	.597 .604	3	-14.0 +7.0	492,657 371,396	Walter Johnson Walter Johnson
1933	99	53	.651	1	-34.0	437,533	Joe Cronin
1934	66	86	.434	7	-27.0	330,074	Joe Cronin
1935 1936	67 82	86 71	.438 .536	6 4	-20.0 -28.5	255,011 379,799	Bucky Harris
1936	73	80	.477	6	-28.5 -23.5	397,799	Bucky Harris Bucky Harris
1938	75	76	.497	5	-41.5	522,694	Bucky Harris
1939	65	87	.428	6	-26.0	339,257	Bucky Harris
1940 1941	64 70	90 84	.416 .455	7 7	-31.0 -39.5	381,241 415,663	Bucky Harris Bucky Harris
1942	62	89	.357	7	-13.5	403,493	Bucky Harris
1943	84	69	.549	2	-23.5	574,694	Ossie Bluege
1944 1945	64 87	90 67	.416 .656	8 2	-1.5 -28.0	525,235 652,660	Ossie Bluege Ossie Bluege
1946	76	78	.494	4	-33.0	1,027,216	Ossie Bluege
1947	64	90	.416	7	-40.0	850,758	Ossie Bluege
1948	56	97	.366	7	-7.0	795,254	Joe Kuhel
1949 1950	50 67	104 87	.325 .435	8 5	-31.0 -36.0	770,745 699.697	Joe Kuhel Bucky Harris
1951	62	92	.403	7	-17.0	695,167	Bucky Harris
1952	78	76	.506	5	-23.5	699,457	Bucky Harris
1953 1954	76 66	76 88	.500 .429	5 6	-45.0 -43.0	595,594 503,542	Bucky Harris Bucky Harris
1955	53	101	.344	8	-43.0	425,238	Chuck Dressen
1956	59	95	.383	7	-43.0	431,647	Chuck Dressen
1957	55	99	.357	8	-31.0	457,079	Chuck Dressen
1958	61	93	.396	8	-31.0	475,288	Cookie Lavagetto Cookie Lavagetto
1959	63	91	.409	8	-24.0	615,372	Cookie Lavagetto
1960	73	81	.474	5	-47.5	743,404	Cookie Lavagetto
1961* 1962*	61 60	100 101	.379 .373	10 10	-35.5 -48.5	597,287 729,775	Mickey Vernon
1962*	56	106	.346	10	-46.5 -37.0	535,604	Mickey Vernon Mickey Vernon
				•	-32.0		Eddie Yost
1004+		100	202	0	-25.5	000 100	Gil Hodges
1964* 1965*	62 70	100 92	.383 .432	9	-15.5 -37.5	600,106 560,083	Gil Hodges Gil Hodges
1966*	71	88	.446	8	-25.5	576,260	Gil Hodges
1967*	76	85	.472	7	-15.5	770,868	Gil Hodges
1968*	65	96 76	.403	10	-37.5	546,661	Jim Lemon
1969* 1970*	86 70	76 92	.530 .432	4E 6E	-23.0 -38.0	918,106 824,789	Ted Williams Ted Williams
1971*	63	96	.396	5E	-38.5	655,156	Ted Williams

SENATORS AL ALL-STARS	
PLAYER (POSITION)	YEARS
PLAYER (PUSITION) Bob Allison (OF)	1959
Ossie Bluege (3B)	
Rocky Bridges (SS)	1958
Paul Casanova (C)	1967
George Case (OF)	1939, '43, '44
Ben Chapman (OF)	1936
Joe Cronin (SS)	1933, '34
Al Crowder (RHP)	1933
Dick Donovan (RHP)	1961
Jake Early (C)	1943
Rick Ferrell (C)	1937, '38, '44
Wes Ferrell (RHP)	
Chuck Hinton (OF)	
Frank Howard (OF)	
Sid Hudson (RHP)	
Jackie Jensen (OF)	
Bob Johnson (OF)	
Harmon Killebrew (3B)	
Darold Knowles (LHP)	
Jim Lemon (OF)	
Don Leppert (C)	
Buddy Lewis (0F/3B)	
Dutch Leonard (RHP)	
Heinie Manush (OF)	
Connie Marrero (RHP)	
Walter Masterson (RHP)	
Cass Michaels (2B)	
Buddy Myer (2B)	
Camilo Pascual (RHP)	
Bob Porterfield (RHP)	
Pedro Ramos (RHP)	
Pete Richert (LHP)	
Eddie Robinson (1B)	
Jack Russell (RHP)	
Roy Sievers (1B)	1956, '57, '59
Stan Spence (OF)	1942, '44, '46, '47
Dave Stenhouse (RHP)	
Dean Stone (LHP)	
Cecil Travis (3B)	
Mickey Vernon (1B)	
Early Wynn (RHP)	
Ed Yost (3B)	1952

NOTE: Joe Cronin managed the AL All-Star Team in 1934

SENA	IORS AL MOST VALUABLE PLA	AYEK
YEAR	PLAYER	STATS
1913	Walter Johnson	36-7, 1.14 ERA, 243 SO
1924	Walter Johnson	23-7, 2.72 ERA, 158 SO
1925	Roger Peckinpaugh	

YEAR	PLAYER	STATS
1958	Albie Pearson	
1959	Bob Allison	261—30—85

SENA	IORS RAWLINGS GOLD GLOVES	
YEAR	PLAYER	POSITION
1960	Earl Battey	C

SENA	TORS 20-GAME WINNERS	
YEAR	PITCHER	RECORD
1910	Walter Johnson	25-17
1911	Walter Johnson	25-13
1912	Walter Johnson	32-12
	Bob Groom	24-13
1913	Walter Johnson	*36-7
1914	Walter Johnson	*28-18
1915	Walter Johnson	*27-13
1916	Walter Johnson	*25-19
1917	Walter Johnson	23-16
1918	Walter Johnson	*23-13
1919	Walter Johnson	20-14
1924	Walter Johnson	*23-17
1925	Walter Johnson	20-7
	Stan Coveleski	20-5
1932	Al Crowder	*26-13
	Monte Weaver	22-10
1933	Al Crowder	*24-15
	Earl Whitehill	22-8
1939	Dutch Leonard	20-8
1945	Roger Wolff	20-10
1953	Bob Porterfield	*22-10

- Led AL in wins

SENAT	TORS BATTING CHAMPIONS	\leq
YEAR	PLAYER BATTING AVE	RAGE
1902	Ed Delahanty	.376
1928	Goose Goslin	.379
1935	Buddy Myer	.349
1946	Mickey Vernon	.353
1953	Mickey Vernon	.337

SENA	TORS HOME RUN CHAMPIONS	
YEAR	PLAYER	HOME RUNS
1957	Roy Sievers	42
1959	Harmon Killebrew	*42
1968	Frank Howard	44
1970	Frank Howard	44
	* — Tied CLE's Rocky Colavito for AL lead	

SENA	TORS RBI CHAMPIONS	
YEAR	PLAYER	RBI
1924	Goose Goslin	129
1957	Roy Sievers	114
1970	Frank Howard	140

SENA	TORS STOLEN BASE CHAMPIONS	
YEAR	PLAYER	STOLEN BASES
1906	John Anderson	*39
1912	Clyde Milan	88
1913	Clyde Milan	
1920	Sam Rice	63
1937	Ben Chapman	**35
1939	George Case	
1940	George Case	35
1941	George Case	
1942	George Case	44
1943	George Case	61
* Tind	CLE's Elmor Eliak ** Played for both WAS and	DOS tied DUI's Dill Worker

WASHINGTON, D.C. AND THE WORLD SERIES (SEE PAGES 9-12 FOR DETAILED LOOK AT 2019 WORLD SERIES)

Washington, D.C. has hosted four World Series, with the original Washington (AL) Nationals claiming the 1924 World Championship and the 2019 Washington Nationals winning the 2019 World Series. Washington needed seven games to top heavy favorites in both Fall Classics. The 1924 New York Giants were appearing in their eighth World Series in 14 seasons and was managed by John McGraw. The Nationals won despite Walter Johnson losing each of his first two starts. However, Washington won, 4-3, in 12 innings as Johnson came out of the 'pen to earn the win in Game 7. The 1924 World Series remains the second of only five World Series to be decided in extra innings of the decisive seventh game.

The Washington (AL) Nationals would go on to play in two more Fall Classics, losing both. As defending World Champions in 1925, the Nationals won 92 games and claimed another AL Pennant, but lost to Pittsburgh in seven games. The Pirates topped the Nationals, 9-7, in Game 7 as Walter Johnson squandered a 4-0 lead after the first inning and eventually suffered the loss. The New York Giants provided payback for the 1924 Series by claiming the 1933 World Series over the AL Nationals in five games.

1924 WORLD SERIES — WASHINGTON TOPS NEW YORK GIANTS IN 7 GAMES

Game 1/Oct. 4, 1924/Griffith Stadium	1	2	3	4	. !	5	6	7	8	9	1	0	11	12	R	н	Ε
NEW YORK GIANTS	0	1	0	1		0	0	0	0	0	0		0	2	4	14	1
WASHINGTON (AL) NATIONALS	0	0	0	0)	0	1	0	0	1	0)	0	1	3	10	1
PITCHERS: NYG - Nehf; WSH - Johnson																	_
WP - Nehf LP - Johnson SAVE - none																	
HOME RUNS: NYG - Kelly, Terry; WSH - none																	
ATTENDANCE: 35,760																	
Game 2/Oct. 5, 1924/Griffith Stadium	1	2	3	4	. !	5	6	7	8	9	F	2	н	Е			
NEW YORK GIANTS	0	0	0	- (1	0	0	- 1	0	2	3	_	6	0			
WASHINGTON (AL) NATIONALS	2	0	0	0)	1	0	0	0	1	4	1	6	1			
PITCHERS: NYG - Bentley; WSH - Zachary, Marberry (9)												_	_	_			
WP - Zachary LP - Bentley SAVE - none																	
HOME RUNS: NYG - none; WSH - Goslin, Harris																	
ATTENDANCE: 35,922																	
Game 3/Oct. 6, 1924/Polo Grounds	1	2	3	4	. !	5	6	7	8	9	F	2	н	Е			
WASHINGTON (AL) NATIONALS	0	0	0	- 2		0	0	0	1	1	- 4		9	2			
NEW YORK GIANTS	0	2	1	1		0	1	0	1	X	é	ó	12	0			
PITCHERS: WSH - Marberry, Russell (4), Martina (7), Speece (8); NYG - McQuilla				nnard (9			1 (9)		_			_		_			
WP - McQuillan LP - Marberry SAVE - none	,	, ,	.,,		,,		,										
HOME RUNS: WSH - none; NYG - Ryan																	
ATTENDANCE: 47,608																	
millionatel. 17,000																	
Game 4/Oct. 7, 1924/Polo Grounds	1	2		4		5		7					H				
WASHINGTON (AL) NATIONALS	0	0	3	0		2	0	0	2				13	3			
NEW YORK GIANTS	0	0	1			0	1	0	1	Х	- 4	!	6	1			
PITCHERS: WSH - Mogridge, Marberry (8); NYG - Barnes, Baldwin (6), Dean (8)																	
WP - Mogridge LP - Barnes SAVE - none																	
HOME RUNS: WSH - Goslin; NYG - none																	
ATTENDANCE: 49,243																	
Game 5/Oct. 8, 1924/Polo Grounds	1	2	3	4			6	7					н				
WASHINGTON (AL) NATIONALS NEW YORK GIANTS	0	0	0	1		0	0	0	1	0 X	2		9 13	1			
PITCHERS: WSH - Johnson; NYG - Bentley, McQuillan (8)	- 0	- 0	1		_		0	- 0	J			_	13				
WP - Bentley LP - Johnson SAVE - none																	
HOME RUNS: WSH - Goslin; NYG - Bentley																	
ATTENDANCE: 49,211																	
ATTENDANGE: 45,211																	
Game 6/Oct. 9, 1924/Griffith Stadium	1	2	3	4			6	7					Н				
NEW YORK GIANTS	1	0	0	0		0	0	0	0		1		7	1			
WASHINGTON (AL) NATIONALS	0	0	0		1	2	0	0	0	Х	2	2	4	0			
PITCHERS: NYG - Nehf, Ryan (8); WSH - Zachary																	
WP - Zachary LP - Nehf SAVE - none																	
HOME RUNS: NYG - none; WSH - none																	
ATTENDANCE: 34,254																	
Game 7/Oct. 10, 1924/Griffith Stadium	1	2	3	4	. !	5	6	7	8	9	1	0	11	12	R	н	Ε
NEW YORK GIANTS	0	0	0	(1	0	3	0	0	0		_	0	0	3	8	3
WASHINGTON (AL) NATIONALS	0	0	0	1		0	0	0	2	0	0)	0	1	4	10	4
DITOLIEDO NIVO D. N. L. (40) M. O. II. (41) MOLL. O. L. A.			11 14		C) I					_		_	_		 _		_

PITCHERS: NYG - Barnes, Nehf (8), McQuillan (9), Bentley (11); WSH - Ogden, Mogridge (1), Marberry (6), Johnson (9) WP - Johnson LP - Bentley SAVF - none

HOME RUNS: NYG - none; WSH - Harris

ATTENDANCE: 31,667

POSTSEASON HISTORY (AL NATIONALS)

The AL Nationals claim their first of three AL pennants and lone World Championship. The AL Nationals finished the regular season with a 92-62 (.597) mark and a 2.0-game lead over the second-place Yankees (89-63). The AL Nationals won a memorable seven-game World Series over the heavily-favored New York Giants, who were competing in their eighth Fall Classic in 14 seasons. The series is best remembered for Game 7. The Giants led, 3-1, in the

eighth, but Freddie Lindstrom's critical error on a routine grounder allowed the AL Nationals to send the game to extra innings. Washington won, 4-3, in 12 innings with Walter Johnson earning the win with 4.0 scoreless innings of relief. Earl McNeely's RBI double with one out in the 12th plated Muddy Reul, who had doubled earlier in the decisive inning that included a pair of Giants errors. While pitching in a starting role, Walter Johnson took the loss in both Games 1 and Game 5. Three of Washington's four wins in the Fall Classic were of the one-run variety. The 1924 World Series remains one of only five World Series to be decided in extra innings of the decisive seventh game.

1924 WORLD SERIES (Home team in BOLD CAPS)

<u>6M1</u>: Nyg 4, WSH 3; WP-Nelf, LP-Johnson, SV-None; ATT: 35,760 <u>6M2</u>: Nyg 3, WSH 4; WP-Zachary, LP-Bentley, SV-Marberry; ATT: 35,922 <u>6M3</u>: Wsh 4, NYG 6; WP-McQuillan, LP-Marberry, SV-Watson; ATT: 47,608 <u>6M4</u>: Wsh 7, NYG 4; WP-Mogridge, LP-Barnes, SV-Marberry; ATT: 49,243 <u>6M5</u>: Wsh 2, NYG 6; WP-Bentley, LP-Johnson, SV-McQuillan; ATT: 49,211 <u>6M6</u>: Nyg 1, WSH 2; WP-Zachary, LP-Nehf, SV-None; ATT: 34,254

GM7: Nyg 3, WSH 4; WP-Johnson, LP-Bentley, SV-None; ATT: 31,667

TEAM INFO

Manager: Bucky Harris Final Record: 92-62 (.597) Clinch Date: Septembre 29 2nd Place: Yankees (2.0 GB) Finish: World Champs (Giants. 7 games)

1925 As defending World Champions in 1925, the **AL Nationals** won 92 games and claimed another AL flag, but lost to Pittsburgh in a seven-game Fall Classic. The Pirates topped the Nationals, 9-7, in Game 7 as Walter Johnson and the AL Nationals squandered a 4-0 first-inning lead and eventually suffered the

loss. In Game 3, Sam Rice made the most intriguing catch in World Series history. Rice was patrolling Griffith Stadium's right field for the AL Nationals when, in the eighth inning, he made a dynamic catch of a would-be Earl Smith game-tying homer. Rice toppled over the fence in doing so and disappeared from sight. When Rice reappeared and showed the ball, umpires ruled he had successfully made the catch. Following the game, Rice was coy about the catch and penned a letter that was opened only after his death in 1974. The letter simply said, "at no time did I lose possession of the ball."

1925 WORLD SERIES (Home team in BOLD CAPS)

GM1: Wsh 4, PT 1; WP-Johnson, LP-Meadows, SV-None; AT: 41,723
 GM2: Wsh 2, PT 3, WP-Aldridge, LP-Coveleski, SV-None; AT: 43,364
 GM3: Pit 3, WSH 4; WP-Ferguson, LP-Kemer, SV-Marberry; AT: 36,495
 GM4: Pit 0, WSH 4; WP-Johnson, LP-Yde, SV-None; AT: 38,701
 GM5: Pit 6, WSH 3; WP-Aldridge, LP-Coveleski, SV-None; AT: 38,899
 GM6: Wsh 2, PIT 3; WP-Kremer, LP-Ferguson, SV-None; AT: 43,810
 GM7: Wsh 7, PIT 9; WP-Kremer, LP-Johnson, SV-Oldham; AT: 42,856

TEAM INFO

Manager: Bucky Harris Final Record: 96-55 (636) Clinch Date: September 2 2nd Place: Athletics (8.5 GB) Finish: American League Chamos (Pirates, 7 games)

The '33 AL Nationals earned a Postseason berth, going an MLB-best 99-53 (.651) and claiming the AL Championship by 7.0 games over the 91-win Yankees. Washington's pitching staff included a pair of 20-game winners: General Crowder (24 wins) and Earl Whitehill (22). However, the heavily-favored AL Nationals struggled offensively in the Fall Classic, plating two runs or less thrice and hitting a collective .214 with just two home runs in five games.

Mel Ott's solo shot in the top of the 10th snapped a 3-3 tie as the Giants claimed both Game 5 and the World Championship.

1933 WORLD SERIES (Home team in BOLD CAPS)

GM1: Wsh 2, NY6 4; WP-Hubbell, LP-Stewart, SV-None; ATT: 46,672 GM2: Wsh 1, NY6 6; WP-Schumacher, LP-Crowder, SV-None; ATT: 35,461 GM3: Nyg 0, WSH 4; WP-Whitehill, LP-Fitzsimmons, SV-None; ATT: 25,727 GM4: Nyg 2, WSH 1; WP-Hubbell, LP-Weaver, SV-None; ATT: 26,762 GM5: Nyg 4, WSH 3; WP-Luque, LP-Russell, SV-None; ATT: 28,454

TEAM INFO

Manager: Joe Cronin Final Record: 99-53 (.651) Clinch Date: September 21 2nd Place: Yankees (7.0 GB) Finish: American League Champs (Giants, 5 games)







Courtesy of the National Baseball Hall of Fame and Museum in Cooperstown, New York

Manager: Dick Williams Final Record: 60-48 (.556)

TEAM INFO

POSTSEASON HISTORY (EXPOS/NATIONALS)

In a season marred by a six-plus week labor stoppage, the Montreal Expos record a 30-23 (.566) mark in the season's second half to earn Montreal's lone Postseason berth in 36 National League seasons. The Expos finished 0.5-game ahead of the Cardinals in the second-half standings (Montreal played one extra game). Montreal matched up against the Phillies in the NLDS and won a decisive Game 5 as Steve Rogers tossed a six-hit shutout to outperform Steve Carlton for the second time in the series. The Expos' dreams of hosting the first World Series games outside of the United States were dashed, however, as Rick Monday

hit a ninth-inning solo shot off Rogers to provide the Dodgers a 2-1 win in Game 5 of the NLCS. To this day, October 19 is still referred to as "Blue Monday" in Montreal.

1981 NLDS (Home team in BOLD CAPS

- GMI: Phi 1, MON 3; WP-Rogers, LP-Carlton, Save-Reardon; ATI: 34,237 GMI: Phi 1, MON 3; WP-Gullickson, LP-Ruthven, Save-Reardon; ATI: 45,896 GMI3: Mon 2, Phi 6; WP-Christenson, LP-Burris, Save-None; ATI: 38,818 GMI3: Mon 5, PHI 6; WP-McGraw, LP-Reardon, Save-None; ATI: 38,818 Mon 3, PHI 0; WP-Rogers, LP-Carlton, Save-None; ATT: 47,384
- Clinch Date: October 3 2nd Place: Cardinals (0.5 GB) Finish: National League Championship Series (Dodgers, 5 games)

1981 NLCS (Home team in BOLD CAPS)

- Mon 1, LAD 5, WP-Hooten, LP-Gullickson, Save-None; ATT: 51,273 Mon 3, LAD 0; WP-Burris, LP-Valenzuela, Save-None; ATT: 53,463 Lad 1, MON 4; WP-Rogers, LP-Reuss, Save-None; ATT: 54,372 Lad 7, MON 1; WP-Hooten, LP-Gullickson, Save-None; ATT: 54,499 GM5: Lad 2, MON 1; WP-Valenzuela, LP-Rogers, Save-Welch; ATT: 36,491
- Eight years after landing in D.C., the Washington Nationals claimed their first Postseason berth by winning the NL East with a 98-64 record. En route to 2012 posting the 98 victories and the best winning percentage (.605) in MLB, the Nationals became the first baseball team representing the nation's capital to reach the Postseason since the AL Nationals won the American League pennant in 1933. In the NLDS, the Nationals squared off against the defending World Champion St. Louis Cardinals, who survived MLBs first one-game Wild Card playoff game at Turner Field thanks to a controversial infield fly ruling. Washington stole Game 1 behind rookie Tyler Moore's two-run pinch-hit single, which erased a 2-1 deficit with two outs in the eighth inning. The October-tested Cardinals rebounded in Games 2 and 3 with resounding victories. Game 4 rendered one of the great Postseason games in D.C. history when, with the game tied 1-1, Jayson Werth led off the bottom of the ninth with a game-ending homer that came on the 13th pitch of his epic at-bat. The collective euphoria following Werth's bolt evaporated just 24 hours later as the Nationals squandered 6-0 (after three innings) and 7-5 (after eight innings) leads before losing the decisive context, 9-7.

(Home team in BOLD CAPS)

Wsh 3, **STL** 2; WP-Mattheus, LP-Boggs, Save-Storen; ATT: 47,078 Wsh 4, **STL** 12; WP-Lynn, LP-Zimmermann, Save-None; ATT: 45,840 Stl 8, WSH 0; WP-Carpenter, LP-Jackson, Save-None; ATT: 45,017 Stl 1, WSH 2; WP-Storen, LP-Lynn, Save-None; ATT: 44,392 Stl 9, WSH 7; WP-Motte, LP-Storen, Save-None; ATT: 45,966

Manager: Davey Johnson Final Record: 98-64 (.605) Clinch Date: October 1 2nd Place: Braves (4.0 GB)

Finish: National League Division Series (Cardinals, 5 games)

For the second time in three years, the Washington Nationals were crowned National League East Division champions, recording the best record in the National League at 96-66. The Nationals finished the season 17.0 games ahead of the second-place Braves and Mets. In the NLDS, Washington faced 2014 National League at 90-bo. The Nationals innished the season 17.0 games ahead of the second-place braves and wets. In the NLDs, washington face off against San Francisco, who survived a one-game Wild Card playoff, topping Pitsburgh in the Steel City. The Nationals dropped the first two games at home, including an 18-inning affair that would turn out to be the longest postseason game in MLB history. Brandon Belt's solo home run in the 18th gave the Giants the 2-1 lead for good. Washington won Game 3 thanks to a three-run seventh inning in which they plated two runs on a throwing error by Madison Bumgarner. In Game 4, the Giants scored he eventual go-ahead run in the seventh inning when Aaron Barrett's 2-1 pitch skipped away from Wilson Ramos, allowing Joe Panik to score. Broce Harper clubbed three home runs in the series, giving him four career Postseason homers before the age of 22, joining Andruw Jones, Miguel Cabrera and Mickey Mantle as the only players in baseball history to do so

GM1: Sfg 3, WSH 2; WP-Peavy, LP-Strasburg, Save-Casilla; ATT: 44,035 MDZ: Stg 2, WSH 1; WP-Petit, LP-Roark, Save-Strickland; ATT: 44,035 GM3: Wsh 4, SFG 1; WP-Fister, LP-Bumgarner, Save-None; ATT: 43,627 GM4: Wsh 2, SFG 3; WP-Strickland, LP-Thornton, Save-Casilla; ATT: 43,464

Manager: Matt Williams Final Record: 96-66 (.593) Clinch Date: September 16 2nd Place: Braves/Mets (16.0 GB) Finish: National League Division Series (Giants 4 games)

In his first season at the helm, Dusty Baker led the Washington Nationals to their third National League East Division title in the last five years. The 2016 2016 Nationals did so with a balanced attack and a steady approach, with an average of 15.8 wins per month and a 95-67 (.586) final regular-season record, the second-best mark in the National League (Chicago Cubs: 103-58, .640) and tied with the Texas Rangers for the second-best record in Major League Baseball. Washington faced off against the National League West Division champion Los Angeles Dodgers in the NLDS. Jose Lobaton's three-run home run in the fourth inning of Game 2 propelled the Nationals to the 5-2 win, evening the series, 1-1. In Game 3, Washington scored four runs in both the third and ninth innings to take control of the series with an 8-3 win. In Game 4, Postseason veteran Chase Utley capped a back-and-forth affair with an RBI single in the bottom of the eighth to put the Dodgers ahead, 5-4, and in Game 5, Kenley Jansen (2.1 IP, H, 4 BB, 4 SO) and Clayton Kershaw (SV, 0.2 IP, SO) came out of the bullpen to shut down the Nationals in the final three innings and claim the series. Daniel Murphy reached base safely in every game of the NLDS, running his streak to 19 straight Postseason games. The 19-game Postseason on-base streak is the second-longest to start a Postseason career in MLB history behind Boog Powell (25 games, 1966-71).

2016 NLDS (Home team in BOLD CAPS)

<u>GM1</u>: Lad 4, **WSH** 3; WP-Kershaw, LP-Scherzer, Save-Jansen; ATT: 43,915 <u>GM2</u>: Lad 2, **WSH** 5; WP-Treinen, LP-Hill, Save-Melancon; ATT: 43,826 <u>GM3</u>: WSh 8, **LAD** 3; WP-Solis, LP-Maeda, Save-None; ATT: 53,901 <u>GM4</u>: Wsh 5, **LAD** 6; WP-Blanton, LP-Treinen, Save-Jansen; ATT: 49,617 Lad 4, WSH 3; WP-Urias, LP-Rzepczynski, Save-Kershaw; ATT: 43,936

Manager: Dusty Baker Final Record: 95-67 (.586) Clinch Date: September 24 2nd Place: Mets (8.0 GB) Finish: National League Division Series (Dodgers, 5 games)

The Washington Nationals claimed their second consecutive National League East title and fourth in the last six years. Their 97-65 (.599) regular-season record was the second-best mark in the National League (Los Angeles Dodgers: 104-58, 642) and the fourth-best record in all of Major League Baseball. At 50-31 (.617), the Nationals owned the best road record in the NL this season, as well as a new franchise record (Nationals/Expos) for road wins in a 2017

single season (50). The 50 road wins were the most for any National League team since the 2011 Philadelphia Phillies also went 50-31. Washington took over sole possession single-season (30). The 30 road with sweet tell most of the season (30) and shall see that the season (30) and shall see that the season (30) and of first on April 18 and did not relinquish it for the remainder of the season, ultimately winning the division by a 20.0-game margin. The Nationals faced off against the National League Central division champion Chicago Cubs. After dropping Game 1, the Nationals topped the Cubs, 6-3, in dramatic fashion in Game 2. Trailing 3-1 in the eighth inning, Bryce Harper clubbed a two-run home run to tie the game at 3-3 and three batters later, Ryan Zimmerman put Washington ahead 6-3 with a towering three-run home run. Facing defeat in Game 4, Stephen Strasburg pushed aside a virus that had made him ill for much of the week to rack up 12 strikeouts (re-setting his own Postseason franchise record (Nationals/Expos) for single-game strikeouts) over 7.0 scoreless innings as the Nationals won, 5-0. A dramatic back-and-forth affair in Game 5 eventually led to the 9-8 Cubs victory, advancing them to the 2017 National League Championship Series against the Los Angeles Dodgers.

2017 NLDS (Home team in BOLD CAPS

Chi 3, WSH 0; WP-Hendricks, LP-Strasburg, Save-Davis; ATT: 43,898 Chi 4, WSH 6; WP-Ferez, LP-Edwards Jr., Save-Doolittle, AT: 43,860 Wsh 1, CHI 2; WP-Edwards Jr., LP-Kintzler, Save-Davis, AT: 42,445 Wsh 5, CHI 0; WP-Strasburg, LP-Arrieta, Save-None; AT: 42,264 Chi 9, WSH 8; WP-Duensing, LP-Scherzer, Save-Davis, AT: 43,849

Manager: Dusty Baker Final Record: 97-65 (.599) Clinch Date: September 10 2nd Place: Marlins (20.0 GB) Finish: National League Division Series (Cubs, 5 games)

WASHINGTON, D.C. AND THE NO-HITTER

Throughout the history of baseball in the nation's capital, four pitchers have accomplished the feat of completing a no-hitter. Walter Johnson, Bobby Burke, Jordan Zimmermann and Max Scherzer made their mark in D.C. baseball history with performances detailed below.

Bothered by what fans and media would later learn to be a "sore arm," Walter Johnson (H.O.F. 1936) tossed the only **Walter Johnson** no-hitter of his Hall of Fame career on July 1, 1920 in a 1-0 win over the Boston Red Sox, Johnson struck out 10 batters and faced just one over the minimum due to a Bucky Harris' error, allowing Boston's Harry Hooper to reach base in the seventh inning. With two outs in the ninth inning, Hooper again stepped to the plate. He connected on a hard ground ball down the first-base line that many thought would be a base hit. Nationals first baseman Joe Judge made a leaping stab and threw to a covering Walter Johnson to record the final out. Writer Denman Thompson wrote in The Evening Star the following day that Johnson:

"...earned it solely on the strength of his superb hurling. It is doubtful if Walter ever displayed more speed. He did not depend upon his fast ball entirely. He used plenty of curves and also resorted to slow balls upon occasion, but when he chose to he lined the ball over the plate with such velocity that it was physically impossible for a human to gage its flight."

July 1, 1920/Fe	nway Park/Boston, MA		1	2	3	4	5	6	7	8	9	F		1 E	
WASHINGTON (AL) NATIONALS		0	0	0	0	0	0	1	0	0	1	7	7 1	
BOSTON RED S	OX		0	0	0	0	0	0	0	0	0	0	() 1	
PITCHERS: WSH - Joh	nnson; BOS - Harper														
WP - Johnson	LP - Harper	SAVE - none													

Bobby Burke

WSH - none

HOME RUNS: BOS - none

ATTENDANCE: Unknown

With Walter Johnson patrolling the dugout as Manager of the 1931 Nationals, Bobby Burke recorded the second no-hitter in D.C. baseball history on August 8th, 1931 in a 5-0 win over the visiting Boston Red Sox at Griffith Stadium in Washington, D.C. The 24-year-old lefty struck out eight batters, walking five, en route to the accomplishment. Remarkably, this was Burke's first start for the Nationals in more than a month, as he appeared in six games out of the bullpen in between starts. Burke's no-hitter would be the last one thrown by a D.C. ballplayer until Jordan Zimmermann accomplished the feat more than 83 years later. Manager Walter Johnson told the media following Burke's no hitter:

"Before I sent Burke into the game, I told him to cut loose...He gained a lot of confidence in those early innings when the Red Sox started missing those third strikes. He was throwing the last pitch over there as if it was the first one and he soon found out he was getting away with it, like we told him he would." - The Washington Post, Aug. 10, 1931

August 8, 1931/Griffith Stadium/Washington, D.C.	1	2	3	4	5	6	7	8	9	R	н	E
BOSTON RED SOX	0	0	0	0	0	0	0	0	0	0	0	0
WASHINGTON (AL) NATIONALS	1	0	1	0	0	0	0	3	0	5	10	0
PITCHERS: BOS - Moore: WSH - Burke	_											_

SAVE - none

WP - Burke IP - Moore HOME RIINS: BOS - none WSH - none

ATTENDANCE: 5,000



Walter Johnson



Bobby Burke

WASHINGTON, D.C. AND THE NO-HITTER

Jordan Zimmermann

On the final day of the 2014 National League East Division championship season, Jordan Zimmermann took the hill against Miami's Henderson Al-

varez. Coincidentally, Alvarez tossed a no-hitter on the final day of the 2013 season for the Marlins. Zimmermann was his calm, efficient self, striking out 10 batters while walking just one, Justin Bour, on a 3-2 pitch that home plate umpire Alan Porter determined was just a bit low. Alvarez also spun a gem of his own, with the lone run of the game coming on an lan Desmond solo home run into the Miami bullpen. Zimmermann's feat would have never materialized had it not been for Steven Souza Jr.'s miraculous play on the final out. His diving, over-the-shoulder catch of a line drive off the bat of Christian Yelich made an out of what was certain to be an extra-base hit. In a moment of pure emotion not usually shown by the stoic Zimmermann, he dropped his head, put his hands on his hips and would later tell the media, he thought "Double. No-doubt double," as the ball carried to deep left field. To make the catch, Souza Jr. dove backward, almost parallel to the ground, in an attempt to secure the ball. When he fell to the ground and reached his glove to the sky, Zimmermann thrust his right arm in the air as the crowd at Nationals Park erupted and the dugout emptied onto the field, mobbing Zimmermann and Souza Jr.

September 28, 2014/Nationals Park/Washington, D.C.	1	2	3	4	5	6	7	8	9	R	Н	_E
MIAMI MARLINS	0	0	0	0	0	0	0	0	0	0	0	0
WASHINGTON (NL) NATIONALS	0	1	0	0	0	0	0	0	Χ	1	11	0
DITCHEDS, MIA Alvaroz, WSH 7immormann												_

PITCHERS: MIA - Alvarez; WSH - Zimmermann
WP - Zimmermann LP - Alvarez SAVE - none
HOME RUNS: MIA - none WSH - Desmond (24)

HOME RUNS: MIA - none WSH - Desmond (24) ATTENDANCE: 35.085



Max Scherzer

Coming off one of the most dominant pitching performances in Nationals history (2005-present), Max Scherzer took the hill at Nationals Park on

June 20, 2015 looking to pick up where he left off. In his previous start, Scherzer struck out a then-Nationals-record and career-best 16 Milwaukee Brewers, while allowing just one hit (a Carlos Gomez flare to right field) in 9.0 shutbut innings on June 14 at Miller Park. With a severe rain storm in the evening forecast for the Metro D.C. area, Scherzer took the mound at 4.05 p.m. and was perfect through 8.2 innings against a potent Pittsburgh Pirates lineup, striking out 10 batters along the way. With two outs in the top of the ninth inning, Pirates manager Clint Hurdle sent pinch-hitter Jose Tabata to the plate. A battle ensued, with Tabata quickly down 0-2 before working the count to 2-2. With Scherzer on the doorstep of history, Tabata managed to foul off three straight pitches before a slider from Scherzer ran in and hit him on the left elbow. Replays would spark debate as to whether or not Tabata attempted to move out of the way of the pitch, but Scherzer quickly moved on, telling the media: "You just focus on what you can do next. Just move on to the next hitter and go after Harrison, and do everything you can do and just pound him with fastballs. I was able to collect that final out." Indeed, one batter later Scherzer gathered himself and coaxed Josh Harrison into hitting a high fly ball to deep left field that settled into the glove of rookie Michael A. Taylor, completing the first no-hitter of Scherzer's career.

June 20, 2015/Nationals Park/Washington, D.C.	1	2	3	4	5	6	7	8	9	R	Н	E
PITTSBURGH PIRATES	0	0	0	0	0	0	0	0	0	0	0	0
WASHINGTON NATIONALS	0	0	0	1	0	4	1	0	Χ	6	8	0

HOME RUNS: PIT - None WSH - Harper (23) ATTENDANCE: 41.104



Max Scherzer

With the 2015 season coming to a close, and once again after carrying a no-hitter through 7.1 innings in his previous outing, Max Scherzer took the

hill for the final start of his inaugural season in Washington, D.C., vs. the 2015 National League East Division Champion New York Mets. In the second game of a doubleheader, Scherzer turned in one of the most dominant pitching performances in Major League history. Becoming just the sixth pitcher in MLB history to throw two no-hitters in the same season (including the postseason), Scherzer joined Johnny Vander Meer (1938), Allie Reynolds (1951), Virgil Trucks (1952), Nolan Ryan (1973) and Roy Halladay (2010). Scherzer was the first, however, to throw no-hitters against two postseason-bound teams in the same season, and the first to accomplish the dual feats without walking a single batter in either outing. Just one baserunner, catcher Kevin Plawecki, was able to reach base, due to a fielding error by third baseman Yunel Escobar. When his masterpiece was complete, Scherzer struck out a Nationals record (2005-present) and new career-best 17 batters, including a franchise record (Nationals/Expos) nine consecutive batters from the sixth to the ninth inning. According to the Elias Sports Bureau, Scherzer's 17 strikeouts tied Nolan Ryan (7/15/73 vs. DET) for the MLB record for strikeouts in a no-hitter. When asked about his place in Major League Baseball history, Scherzer said he was speechless. "You go out there and accomplish as much as you can," he said. "When you start talking about that (kind of history), you don't have words for it."

October 3, 2015/Citi Field/New York, NY	1	2	3	4	5	6	7	8	9	R	н	E
WASHINGTON NATIONALS	0	0	0	0	0	1	1	0	0	2	5	1
NEW YORK METS	0	0	0	0	0	0	0	0	0	0	0	1

HOME RUNS: WSH - Uggla (2) NYM - None ATTENDANCE: 41.480



WASHINGTON, D.C. AND THE ALL-STAR GAME

The 1937 Midsummer Classic, which was the fifth Major League Baseball All-Star Game, was played on July 7th at Griffith Stadium. President Franklin D. Roosevelt was in attendance for the contest, marking the first All-Star Game to be played in front of a sitting President. Six future Presidents would later follow

JULY 7, 1937

Roosevelt's lead, combining for eight overall All-Star appearances. The American League won the game, 8-3, improving to 4-1 overall in the five games. In the bottom of the third inning, Cleveland's Earl Averill hit a line drive off the foot of St. Louis Cardinals pitcher Dizzy Dean. Dean suffered a fractured toe and never fully recovered, pitching in just 42 games over the next four seasons. The AL started the scoring with two runs in the bottom of the third inning on a two-run home run by Hall of Famer Lou Gehrig. The homer drove home his Yankees teammate and fellow Hall of Famer Joe DiMaggio. After the NL cut the lead to 2-1 in the top of the fourth, the AL answered with three more runs of its own in the bottom of the inning and never looked back. The game featured 21 future Hall of Famers, including Earl Averill, Joe Cronin, Dizzy Dean, Bill Dickey, Joe DiMaggio, Rick Ferrell, Jimmie Foxx, Lou Gehrig, Charlie Gehringer, Lefty Gomez, Hank Greenberg, Lefty Grove, Gabby Hartnett, Billy Herman, Carl Hubbell, Ernie Lombardi, Joe Medwick, Johnny Mize, Mel Ott, Arky Vaughan and Paul Waner,



Griffith Stadium/Washington, D.C.	1	2	3	4	5	6	7	8	9	R	Н	Ε	
NATIONAL LEAGUE	0	0	0	1	1	1	0	0	0	3	13	0	
AMERICAN LEAGUE	0	0	2	3	1	2	0	0	Χ	8	13	1	
PITCHERS: NL - Dean, Hubbell, Blanton,	Grissom.	Mur	າອດ.	Walters:	AI -	- Go	mez. Br	idge	s. H	arder			

WP - Gomez LP - Dean SAVE - None

HOME RUNS: Gehrig ATTENDANCE: 31 391

The 1956 Midsummer Classic returned to Griffith Stadium for a second time to host the 23rd All-Star Game. The National League, using just three pitchers for the fourth time in All-Star history defeated the American League, 7-3, for their second consecutive victory and sixth in seven years. The game was

JULY 10, 1956

highlighted by home runs from four of the greatest players to ever play the game: Willie Mays and Stan Musial for the NL and Ted Williams and Mickey Mantle for the AL. After the NL built a 5-0 lead, Williams and Mantle hit back-to-back homers in the bottom of the sixth inning to make it a 5-3 game, but that was as close as the AL would get. Musial responded with his solo home run in the top of the seventh and his Cardinals teammate Ken Boyer made one outstanding defensive play after another to go along with his three hits to help the NL maintain the lead. The back-to-back homers by Williams and Mantle was the second such instance, and one of the five overall in All-Star history. NL starting pitcher Bob Friend picked up the victory after tossing three scoreless innings with three strikeouts. The game featured 18 Hall of Famers, including Hank Aaron, Ernie Banks, Yogi Berra, Roy Campanella, Whitey Ford, Nellie Fox, Al Kaline, George Kell, Mickey Mantle, Eddie Mathews, Willie Mays, Stan Musial, Robin Roberts, Frank Robinson, Duke Snider, Warren Soahn, Ted Williams and Early Wynn,



Griffith Stadium/Washington, D.C.	1	2	3	4	5	6	7	8	9	RHE
NATIONAL LEAGUE	0	0	1	2	1	1	2	0	0	7 11 0
AMERICAN LEAGUE	0	0	0	0	0	3	0	0	0	3 11 0
	4 D:						^			

PITCHERS: NL - Friend, Spahn, Antonelli; AL - Pierce, Ford, Wilson Brewer, Score, Wynn

LP - Pierce SAVE - None HOME RUNS: Mantle, Mays, Musial, Williams

ATTENDANCE: 28 834

JULY 7. 1962

The first of two All-Star games in 1962 was hosted at D.C Stadium, marking the third time the Midsummer classic was held in the nation's capital and the first time at the venue. President John F. Kennedy threw out the ceremonial first pitch. The NL topped the AL, 3-1, winning its 11th game in its last 15

attempts. Los Angeles Dodgers shortstop Maury Wills went 1-for-1 with two runs scored and a stolen base to capture the Arch Ward Trophy in the first year it was give to the game's Most Valuable Player. Hall of Famer Roberto Clemente recorded three of the NL's eight hits while the AL scattered just four hits in the game with their lone run coming on a Roger Maris sacrifice fly to score Rich Rollins. National League starting pitcher Don Drysdale threw three scoreless innings before handing the ball to his rival Juan Marichal of the Giants, who picked up the win with two scoreless innings. The game featured 18 Hall of Famers, including Hank Aaron, Luis Aparicio, Riche Ashburn, Ernie Banks, Jim Bunning, Orlando Cepeda, Roberto Clemente, Don Drystale, Bob Gibson, Sandy Koufax, Mickey Mantle, Juan Marichal, Willie Mays, Bill Mazeroski, Stan Musial, Brooks Robinson, Warren Spahn and Hoyt Wilhelm.



D.C. Stadium/Washington, D.C.	1	2	3	4	5	6	7 8 9	R	н	Е	
NATIONAL LEAGUE	0	0	0	0	0	2	0 1 0	3	8	0	
AMERICAN LEAGUE	0	0	0	0	0	1	0 0 0	1	4	0	
PITCHERS: NL - Drysdale, Marichal, Purkey,	Shaw;	AL -	- Bur	nning, P	ascı	ıal, I	Donovan, Pappas				

WP - Marichal LP - Pascual SAVE - None


HOME RUNS: None

ATTENDANCE: 45,480

REK Stadium played host to the first of two All-Star Games in history to be played on July 23rd. The game was originially scheduled for the night of July 22nd, but rain forced the postponement to the afternoon of the 23rd. The 40th Midsummer Classic was won by the National League, 9-3, marking the seventh

JULY 23, 1969

consecutive victory for the Senior Circuit. Reds catcher Johnny Bench hit a two-run home run in the second inning to extend the NL lead to 3-0. The hometown hero, Frank Howard, put the AL on the board in the second inning with a solo home run. The NL answered back with five runs in the top of the third, highlighted by Willie McCovey's two-run homer and back-to-back doubles by Steve Millan and pitcher Steve Carlton. McCovey later homered to capture MVP honors. The game featured 19 Hall of Famers, including Hank Aaron, Ernie Banks, Johnny Bench, Rod Carew, Steve Carlton, Roberto Clemente, Bob Gibson, Reggie Jackson, Harmon Killebrew, Juan Marichal, Willie Mays, Willie McCovey, Phil Niekro, Tony Perez, Brooks Robinson, Frank Robinson, Ron Santo, Tom Seaver and Carl Yastrzemski.



PITCHERS: NL - Carlton, Gibson, Singer, Koosman, Dierker, Niekro; AL - Stottlemyre, Odom, Knowles, McLain

McNally, McDowell, Culp WP - Carlton

LP - Stottlemyre SAVE - None HOME RUNS: Bench, Freehan, Howard, McCovey (2) ATTENDANCE: 45,259





Nationals Park, Washington D.C., Virginia and Maryland were at the center of the baseball universe in July of 2018, serving as the host of the 89th Major League Baseball All-Star Game - the fifth All-Star Game held in D.C. (2018, 1969, 1962, 1956, 1937).

89TH ALL-STAR GAME PRESENTED BY MASTERCARD

The American League topped the National League, 8-6, in 10 innings. Tied at 2-2 heading to the top of the eighth inning, the two clubs combined to plate 10 runs in a thrilling final three innings. Seattle's Jean Segura clubbed a three-run home run in the top half of the eighth inning, while Milwaukee's Christian Yelich hit a solo homer and Cincinnati's Scooter Gennett hit a game-tying two-run shot in the bottom half. Alex Bregman of the Houston Astros was awarded the Ted Williams Most Valuable Player Award presented by Chevrolet after leading off the 10th inning with a solo home run to give the American League the 6-5 lead. 13 of the 14 runs came via an All-Star Game record 10 home runs. Max Scherzer tallied four strikeouts across 2.0 innings while making the start for the National League. Bryce Harper started the game in center field. Nationals manager Dave Martinez served as a coach on Dave Roberts' National League staff. Prior to the game, MLB paid tribute to 29 Medal of Honor recipients with a special video narrated by Bradley Cooper and a unique national anthem with performers dressed and positioned to create a large American Flag.

T-MOBILE HOME RUN DERBY

Nationals outfielder Bryce Harper - with the help of father Ron Harper and motivation from teammates Max Scherzer and Sean Doolittle, as well as former teammates Wilson Ramos and Felipe Vasquez - claimed victory in the T-Mobile Home Run Derby. Harper beat Atlanta's Freddie Freeman (1st rd.), Los Angeles Dodger Max Muncy (2nd rd.) and Chicago's Kyle Schwarber (final) en route to becoming the third player ever to win the Derby in his home ballpark, joining Hall of Famer Ryne Sandberg (1990, Wrigley Field) and Todd Frazier (2015, Great American Ball Park). In the final round, Harper clubbed nine home runs in the final minute and a half before receiving an additional 30 seconds of time. He hit his 19th home run of the round on his second swing, giving him the title. After the Derby-winning homer left his bat, Harper was mobbed by teammates Max Scherzer and Sean Doolittle, and was lifted in the air by manager Dave Martinez.

SiriusXM ALL-STAR FUTURES GAME

Team USA and Team World combined for eight home runs as the U.S. squad topped the World, 10-6. Cincinnati Reds prospect Taylor Trammell earned MVP honors, going 2-for-2 with a home run and a triple. Top Nationals prospects Carter Kieboom (0-for-2) and Luis Garcia (0-for-0, BB) entered the game as defensive replacements.







LEGENDS & CELEBRITY SOFTBALL GAME

The All-Star Legends & Celebrity Softball Game, part of All-Star Sunday, featured legends and celebrities competing together. Celebrities such as Jamie Foxx, Jennie Finch, Quincy Brown, Ashley Greene, Chris Jackson, Skai Jackson, Brian Kelley, Tim Kurkijan, Sascha Polanco, Taylor Kinney, Brandon Larracuente, J.R. Martinez, Jessica Mendoza, Mike "The Miz" Mizanin, Bill Nye, Josh Norman, Scott Rogowsky and John Wall joined Major League Baseball Legends Hall of Famer Andre Dawson, Steve Finley, Cliff Floyd, Torii Hunter, Carlos Peña, Hall of Famer Tim Raines and Bernie Williams. Additionally, Wounded Warriors Softball Team players Sargent Jonathan Herst and Sargent Cody Rice participated.

Shaquille O'Neal, also known as "DJ Diesel," performed during the Legends & Celebrity Softball Game and fans in attendance watched a two-song set from Florida Georgia Line live at Nationals Park.

GEICO ALL-STAR FANFEST

2018 GEICO All-Star FanFest - a five-day long celebration of baseball at the Walter E. Washington Convention Center - drew 112,390 fans from July 13-17. FanFest is annually the largest interactive baseball theme park in the world. For five days, baseball and softball fans had the opportunity to meet MLB Legends, get free autographs, and receive daily giveaways and more. Activities included interactive games and prizes, MLB legends autograph signings, photo opportunities, Nationals artifacts and MLB trophies and awards on display, traditional ballpark food, vendor booths, and official 2018 MLB All-Star Game souvenirs.

PLAY BALL PARK

The 2018 PLAY BALL Park was located at The Yards at the Intersection of First and M Streets SE, Washington, D.C. PLAY BALL Park was a 56,000 square foot interactive area where MLB and its programming partners provided fun, engaging and educational activities for youth baseball and softball players and their families - all in the backdrop of the Midsummer Classic. Nearly 40,000 fans (38,907) of all ages attended the 2018 version of PLAY BALL Park. The festive and expanded space included a turf diamond featuring daily programming of baseball/softball activities, batting & stickball tunnels, pitching inflatables, and MLB sponsor-activation zones. Notable appearances at PLAY BALL Park included Commissioner Manfred, Jennie Finch, SiriusXM All-Star Futures Game players, Hall of Famer Cal Ripken, Jr., David Ortiz, Rapper & D.C. native WALE, the Cast and Director of *The Sandlot* and more.

MLB ASSEMBLY

MLB Assembly combined music, fashion, art and baseball in a free event that included performances by Wale and Blocboy JB, live and interactive art installations from artists like Skylar Grey, Futura and Stash, and unique fashion collaborations featuring exclusive custom gear from brands like Levi's, Fear of God x New Era, Mitchell & Ness and Billionaire Boys Club.

ALL-STAR SUMMER RIVERFEST PRESENTED BY COCA-COLA

The Yards and the Capitol Riverfront BID hosted an unforgettable family-friendly All-Star Summer Riverfront Festival at Yards Park and the Boardwalk. The Yards Park was transformed into a real-life sandlot where attendees enjoyed live music, pop-up bars, tasty food, photo booths, baseball-themed activities and games including bocce, sand art and oversized board games such as scrabble and chess.

MLB DIVERSITY AND INCLUSION PRESENTS: CULTURE + CODE

Taking place at the iconic Blind Whino, MLB's inaugural "Culture + Code" event highlighted entrepreneurship, esports, culture and the arts thriving within the nation's capital. With the intent of illustrating the diversity of Washington, DC and expanding the exposure to Major League Baseball, "Culture + Code" provided a platform for topics relevant to future leaders and fans of our game.





THE COLOR RUN MLB ALL-STAR 5K PRESENTED BY NIKE

The Color Run MLB All-Star 5K, presented by Nike, allowed participants to run in the shadow of their favorite baseball team's ballpark and through Anacostia Park during its 100th anniversary. As they ran, volunteers blasted various colors -- blue, yellow, pink, red -- at the runners and their provided white shirts. The runner's kit featured a unicorn hero medal and a limited edition All-Star 5K Nike tee.

ARMED SERVICE CLASSIC PRESENTED BY T-MOBILE

The Armed Services Classic was a co-ed adult softball tournament comprised of teams of active duty personnel from each of the five military branches. The Air Force and Army won the right to play for the newly-minted trophy crowned by an eagle figurine in the first installment of the tournament. On June 2nd and 3rd, the five branches of the military competed in a round robin tournament, with the Air Force and Army each compiling 3-1 records to advance. The inaugural All-Star Armed Services Classic presented by T-Mobile ended in a 9-2 win for the Air Force over the Army. Major League Baseball and the Washington Nationals designed the event to support and honor the general military community, as well as the many service members and families stationed in the National Capital Region.

NEGRO LEAGUES TRIBUTE AT BEN'S CHILI BOWL

MLB unveiled a mural honoring Negro Leagues Baseball and trailblazing players Mamie "Peanut" Johnson and Josh Gibson on the Lincoln Theatre across from historic Washington, DC restaurant Ben's Chili Bowl.





LEGACY PROJECTS

Shortly after Washington, D.C. was announced as the host of the 89th MLB All-Star Game, Major League Baseball, the Washington Nationals, and the Nationals Dream Foundation began planning the 2018 All-Star Legacy initiative. Through this annual Midsummer Classic program, approximately \$5 million was given to seven community enrichment projects designed to leave a lasting impact throughout the local community, as well as support national charitable organizations with close ties to baseball.

Nationals All-Star Field at Walker Mill Regional Park (Prince George's County, Md.)

One baseball field was fully renovated while a secondary field was reconfigured and improved to allow different age groups to utilize the fields and expand youth baseball play overall. Areas of improvements included field grading, upgrades to sod and ballfield mix, and the additions of a new irrigation system, scoreboard, and covered dugouts, bleachers with shade structures, batting cage and storage shed. Upgrades to the field will allow for a variety of youth-focused activities, including PLAY BALL events (e.g., Scotts MLB Pitch, Hit & Run; Jr. Home Run Derby), youth showcase and league games, and more. The Prince George's County Parks and Recreation Foundation and Prince George's County Department of Parks and Recreation will be able to promote baseball and healthy, active lifestyles to more than 3,000 kids.

Bryce Harper All-Star Complex (Herndon, Va.)

In association with the Fairfax County Park Authority, MLB, the Nationals and the Dream Foundation worked to renovate two youth baseball fields that will serve as a beacon for youth baseball players in Northern Virginia, particularly Reston Herndon Little League. This field renovation project will expand overall play after enlarging one of the fields, which will accommodate various age levels. The improvements also included laser grading of the field being expanded, an extended irrigation system, as well as additions of new scoreboards, covered dugouts, bleachers with shade structures, and enhancements to a storage shed, fencing, batting cages, bullpens, a concession stand and restrooms. The Scotts® Company, the Official Lawn Care Company of Major League Baseball, generously supported this project. The complex was renamed after Bryce Harper following his significant personal contribution to this project.

USO-Metro All-Star Depot at Fort Belvoir (Fairfax County, Va.)

This project included a fully renovated 12,000-square-foot USO logistics facility at Fort Belvoir, featuring a new HVAC system and commercial-grade refrigeration units. The facility is primarily used to receive and store non-perishable goods and program supplies that are delivered weekly to the nine USO-Metro locations in the Washington D.C. region. This renovation increased the amount of products and supplies that can be stored at the facility, including the addition of bulk perishable foods to the inventory distributed to the nine USO-Metro locations. The facility also serves as an important program and event venue throughout the year, and these renovations expanded USO-Metro's reach and provides more programming throughout the year to local service members and their families.





Boys & Girls Clubs of Greater Washington -- All-Star Teen Room at Richard England Clubhouse #14 (Washington, D.C.)

This project featured a complete renovation and expansion of Clubhouse #14's Teen Room, including new furniture, TVs, computers and games, allowing much needed space and supplies for multifaceted afterschool activities. Four inoperative HVAC units were replaced, providing a temperate climate year-round for the entire Clubhouse. Many inoperable doors were also replaced, providing increased safety for all at Clubhouse #14. MLB, the Nationals and the Dream Foundation hope to help retention rates among current members, as well as attract new ones to Clubhouse #14.

Mobile Dental Unit with Children's National (Various Locations throughout Greater Washington, D.C.)

MLB, the Nationals, the Dream Foundation, and Jeff Franzen and Sons provided a brand-new mobile dental unit serving 19 sites in Wards 7 & 8 and Prince George's County, Md. In these areas there is just one dentist for every 4,000 residents (less than half of the national average) and this unit is bringing dental health professionals directly to more children and providing them with much needed dental services. The unit also provides a more comfortable experience for both health professionals and children being treated. This mobile dental unit replaced another unit that Children's National, the leading pediatric health system in the Washington D.C. area, launched in 2001 to serve District of Columbia's Wards 7 & 8 and Prince George's County. Additionally, the new unit comes with the latest dental equipment and more patient chairs to serve more children than the previous unit allowed.

All-Star Pavilion at Washington Nationals Youth Baseball Academy (Washington, D.C.)



The Washington Nationals Youth Baseball Academy has become a hub for youth baseball and softball in the District, and the All-Star Pavilion, which is located next to the Academy's main field, has become a key element to programming and events since being unveiled during All-Star Week. The All-Star Pavilion is a 2,880 square foot open-air space that covers four short-throw batting cages. These covered batting cages provide much needed, weather-protected spaces and give scholar-athletes the ability to practice their baseball and softball skills in an open and airy environment. Additionally, the All-Star Pavilion allows for the creation of an outdoor gathering area with picnic tables for the Academy's famers' market and community use. The All-Star Pavilion is utilized year-round.

All-Star Teen Room, Playground, Computer Lab & Community Room at SOME Spring Road (Washington, D.C.)

MLB, the Nationals and the Dream Foundation provided a teen room, playground, computer lab, and community room in cooperation with a much larger project with SOME (So Others Might Eat) Spring Road. SOME Spring Road offers safe, affordable housing
to 37 homeless and extremely low-income families, including more than 100 children, currently living in Washington D.C. SOME's
high-level supportive programs are being housed in these new MLB & Nationals-supported areas, and have given the resident
children the ability to safely play and have fun right outside of their front door. Providing onsite programming for Spring Road's
resident children and teens not only eliminates transportation barriers impacting participation, but gives parents peace of mind
knowing that their children are safe at their family's home base.

SCOUTING | RESEARCH | PLAYER DEV.

CATEGORY	TEAM GENERAL	RECORD
Most Wins, Season		56 [1930 53 [1933
Most Losses, Season		113 [1904
Most Losses, Month		29 [July 1909
Most Consecutive Wins		16 [July 30-September 22, 1943]
Most Consecutive Losses		11 [August 18-September 1, 1961] 18 [July 16-August 18, 1949]
	LENGTH OF GAME	
Longest Game, Innings Played Longest Game, Innings Played, Home Longest Game, Innings Played, Road		. 22 innings [June 12, 1967 vs. CWS]
CATEGORY	TEAM BATTING	RECORD
	RUNS SCORED	
Most Runs Scored, Season		25 [July 31, 2018 vs. NYM (W25-4)] 25 [July 31, 2018 vs. NYM (W25-4)]
Most Runs Scored, Inning	37 [June 15-16, 1935 a 46 [July 10-13, 1932 vs.	t STL and August 4-5, 1929 vs. DET CWS and April 24-27, 2017 at COL 31 [G1-July 1, 1907 at NYY/L15-16]
Highest Batting Average, Season	VERAGE, ON-BASE, SLUGGING PERCENTAGES —	202 [1025]
Highest On-Base Percentage, Season Highest Slugging Percentage, Season		
Most Hits, Season	HITS —	1000 [1000]
Most Hits, Game		27 [May 16, 1933 vs. CLE, 12 inn.]
	EXTRA-BASE HITS	
Most Extra-Base Hits, Season	SINGLES -	
Most Singles, Season		1209 [1935]
Most Doubles, Season	DOUBLES	
	TRIPLES —	
	- 11111 EEO	

	HOME RUNS
Most Home Runs, Season	231 [2019
Most Home Runs, Season, Home Games	
Most Home Runs, Season, Road Games	
Most Home Runs 9-Inning Game	
Most Home Runs, Inning	
Most Consecutive Games Hitting at Least One Home	Run21 [June 14 to July 7, 2019
Most Crand Slams, Sassan	8 [1939 and 2009
	RBI
	WALKS/STRIKEOUTS —
	STOLEN BASES
Most Stolen Bases, Season	
CATEGORY	TEAM PITCHING RECORD
	EARNED RUN AVERAGE
	EARNED RUN AVERAGE
	2.14 [1918
	COMPLETE GAMES
	0 [2007
	SHUTOUTS ————————————————————————————————————
	1 [1956 and 2006
Most Consecutive Shutouts	
	HITS ALLOWED —
	0 [MANY TIMES; Last: October 3, 2015 at NYM
	RUNS ALLOWED —
Most Runs Allowed, Season	874 [2009
	24 [September 27, 1940 at BOS (L4-24)
Most Runs Allowed Inning	
	—— HOME RUNS ALLOWED ————————————————————————————————————
*	
•	
Most Home Runs Allowed, Inning	
	WALKS —
Most Walks Issued, Season	779 [1949
	277.1/72.1/72
	STRIKEOUTS —

588 [2007]
14 at LAD (14 inn., W8-5) and September 7, 2016 vs. ATL (11 inn., W5-4)
- SAVES
51 [2005 and 2012]
PERSONNEL —
31 [2018]
14 at LAD (14 inn., W8-5) and September 7, 2016 vs. ATL (11 inn., W5-4)]
M FIELDING RECORD
NG PERCENTAGE
ERRORS —
DUBLE PLAYS —
FIELD ASSISTS —
85 [1912]
DUAL BATTING RECORD
MES PLAYED2307 [Sam Rice]
UNS SCORED —
UNS SCURED1467 [Sam Rice]
5 [MANY TIMES; last: Anthony Rendon, April 30, 2017 vs. NYM (W23-5)]
-BASE, SLUGGING PERCENTAGES
513 [Frank Howard]
PLATE APPEARANCES ————————————————————————————————————
— HITS —

	EXTRA-BASE HITS —
Most Extra-Base Hits, Care	r
Most Extra-Base Hits, Seas	on
	DOUBLES
Most Doubles, Career	479 [Sam Rice]
Most Doubles, Season	51 [Mickey Vernon, 1946]
	TRIPLES —
Most Triples. Career	183 [Sam Rice]
	HOME RUNS —
Most Home Runs Career	
Most Home Runs, Game	
wost dialid siallis, daille	- 0 , , ,
	RBI —
	. 1,026 [Mickey Vernon] Sam Rice recorded 1,044 RBI from 1915-33, but RBI did not become a stat until 1920
	WALKS/STRIKEOUTS —
Most Walks, Season	
Most Strikeouts, Career	
	STOLEN BASES
	495 [Clyde Milan]
noot otolon basso, osassii.	
linkaat Dattia a Assaul oo O	ROOKIES — 210 Flata Down II 103Fl
	ason (Min. 400 At-Bats)
Most Stolen Bases, Season.	
CATEGORY	INDIVIDUAL PITCHING RECORD
	GAMES
Most Annearances Career	GAMES
,	- · · · · ·
	GAMES STARTED ————————————————————————————————————
	er
	272.0 Mk.Hay Johnson 10141

	wins
	417 [Walter Johnson]
	LOSSES —
Most Losses Career	279 [Walter Johnson]
	ERA ————————————————————————————————————
Lowest ERA, Career (Min. 1000 Innings)	
	— COMPLETE GAMES —
	531 [Walter Johnson]
	NO-HITTERS —
M 101 1 1 0	SHUTOUTS —
	RUNS ALLOWED —
Most Runs Allowed, Career	1900 [Walter Johnson]
Most Runs Allowed, Season	
	HOME RUNS ALLOWED
,	WALKS —
Mart Waller Oaman	WALKS
	STRIKEOUTS
Most Strikeouts, Career	3508 [Walter Johnson]
Most Strikeouts, Season	313 [Walter Johnson, 1910]
	21 [Tom Cheney, September 12, 1962 at BAL (pitched 16 inn.)]
	SAVES —
Most Saves, Career	
Most Saves, Season	47 [Chad Cordero, 2005]
	ROOKIES
Most Games	
Most Complete Games	
Most Shutouts	5 [Jim Shaw, 1914]
Most Strikeouts	164 [Jim Shaw, 1914]
How dominant was Sonators right hander Walter Johnson	who was a mamber of the National Passball Hall of Fame's inaugural class in 10262 Johnson was a

How dominant was Senators right-hander Walter Johnson, who was a member of the National Baseball Hall of Fame's inaugural class in 1936? Johnson was a two-time American League MVP (1913, 1924) who paced the AL in strikeouts 12 times, shutouts seven times, wins six times, complete games six times, ERA five times, innings five times, games started four times and winning percentage twice. He never once posted a triple-digit walk total.

A closer look at where Johnson ranks, entering the 2019 season, on various all-time leader boards:

Wins: 417 (2nd, Cy Young 511) Shutouts: 110 (first)

ERA: 2.16 (7th, Ed Walsh 1.82) Strikeouts: 3,508 (9th, Nolan Ryan 5,714) Complete Games: 531 (5th, Cy Young 749) WHIP: 1.06 (7th, Eddie Joss 0.97)

THE HISTORY OF THE MONTREAL EXPOS (1969-2004)

The city of Montreal had a long association with professional baseball even before it was awarded a Major League franchise in 1968. On April 18, 1946, the Montreal Royals, a minor league affiliate of the Brooklyn Dodgers in the International League, secured their place in baseball history when Jackie Robinson made his professional debut and became the first African-American to play professional baseball in the 20th Century.

More than two decades later, as the National League was seeking to expand by two franchises, former Montreal city councillor Gerry Snyder presented the city's formal bid during an owners' meeting in Mexico City, Mexico. Six months later on May 27, 1968, it was announced that Major League Baseball was expanding outside the United States for the first time as Montreal was awarded a National League franchise to begin play in 1969.

Despite some early concerns about the team's financing, Montreal met its initial deposit deadline and officially became a member of the National League on Aug. 14, 1968. Charles Bronfman, a distillery magnate and an original investor, was named chairman with Paul Beaudry and Lorne Webster as vice-chairmen. John McHale was named president and chief executive officer, while Jim Fanning was appointed the team's first general manager.

On Sept. 5, 1968, the Montreal franchise named Gene Mauch field manager. Mauch was returning to familiar ground as he played two seasons for the minor league Montreal Royals in 1943 and 1944. McHale also announced that the team would be known as the Expos, in recognition of Expos 67, an international exhibition that attracted 50 million visitors to the city in 1967.

Only five days later, pitcher Dave Hartman became the first player to sign a contract with the Expos. Hartman never actually played for the Expos or made it to the Major Leagues. However, an expansion draft was conducted on Oct. 14, 1968 and the Expos selected the following 30 players:

Manny Mota, Mack Jones, John Bateman, Gary Sutherland, John Billingham, Donn Clendenon, Jesus Alou, Mike Wegener, Skip Guinn, Bill Stoneman, Maury Wills, Larry Jackson, Bob Reynolds, Dan McGinn, Jose Herrera, Jim Williams, Angel Hermoso, Jim Grant, Jerry Robertson, Don Shaw, Ty Cline, Garry Jestadt, Carl Morton, Larry Jaster, Ernest McAnally, Jim Fairey, Jose Laboy, John Boccabella, Rob Brand and John Glass.

The Expos' first home ballpark was Jarry Park, a converted minor league stadium named after former councillor Raoul Jarry in 1927. Jarry Park's initial capacity was 3,000, but was expanded to 28,450 as the ballpark met MLB standards.

Montreal made its National League debut on April 8, 1969 at Shea Stadium in New York against one of the National League's last expansion teams, the Mets. The Expos held off a furious ninth inning rally to claim an 11-10 victory. Pitcher Dan McGinn hit the first home run in franchise history, a solo shot off future Hall of Famer Tom Seaver in the fourth inning.

Jarry Park hosted its first regular season game six days later as 29,814 fans witnessed Major League Baseball in Canada for the first time. Despite facing a St. Louis Cardinals lineup that featured names such as Lou Brock, Curt Flood, Dal Maxvill and Joe Torre, the Expost reated their fans to an 8-7 win.

One of the highlights of the inaugural season came on April 17 at Connie Mack Stadium in Philadelphia. Bill Stoneman, later a general manager with the Expos and the Anaheim Angels, pitched the franchise's first no-hitter in defeating the Phillies, 7-0. The Expos would go on to finish the season with a 52-110 mark.

The following season saw Montreal improve by 21 games under Mauch. Twenty-six-year-old pitcher Carl Morton went 18-11 with a 3.26 ERA en route to being named the 1970 NL Rookie of the Year. In 1973, the Expos made their first pennant chase as they won 79 games and were in the race for the National League East title until the final weekend of the season.

After a few disappointing seasons, the Expos moved into Olympic Stadium in 1977, which was the main venue for the 1976 Olympic Games. A crowd of 57,592 fans attended the first game at The Big O as the Expos fell to the Phillies, 7-2.

Montreal started to form the nucleus of a team that would bring home its first NL East title with players such as Ellis Valentine, Andre Dawson, Warren Cromartie, Gary Carter and Steve Rogers. The Expos won 95 games in 1979 only to fall two games shy of the title and were again in the pennant race until the final game of the 1980 season.

In 1981, the Expos finally cleared the hurdle as they won the NL East's second half title in a season shortened by a players' strike. In a best-of-five Divisional Series, Montreal topped first-half champion Philadelphia, three games to two, and advanced to their first NLCS.

The NLCS against Tommy Lasorda's Los Angeles Dodgers went down to the ninth inning of the fifth and deciding game. With the game tied at 1-1, Dodgers outfielder Rick Monday hit a two-out solo homer off Rogers. The Expos put two runners on in the bottom of the ninth, but could not tie the score as Los Angeles advanced to the World Series.

In 1982, Montreal hosted the first Major League Baseball All-Star Game to be held outside of the United States. The National League won its 11th consecutive Midsummer Classic on the strength of a home run by Cincinnati's Dave Concepcion. Five players represented the Expos on the NL squad: Carter, Rogers, Dawson, Tim Raines and Al Oliver.

Montreal remained competitive throughout much of the next decade, including 91 wins in 1987 by a team led by Raines, Andres Galarraga, Hubie Brooks and Tim Wallach.

Bronfman sold the franchise to team president Claude Brochu on June 14, 1991. The next season Brochu appointed long-time Montreal coach Felipe Alou as field manager. Alou guided the Expos to 87 victories and a second-place finish in his first year at the helm and then improved upon that with 94 wins in 1993.

The 1994 season saw a core group of players such as Larry Walker, Marquis Grissom, Moises Alou, Pedro Martinez, Ken Hill and John Wetteland storm out to a 74-40 mark - the best in the Major Leagues - and a six-game lead in the newly-formed National League East on Aug. 11. However, the season was never completed. A players' strike began the following day that would wipe out the remainder of the 1994 schedule.

After the changing economics of the baseball landscape forced the Expos to trade some of those core players, the '95 team finished in last place in the NL East. It was only the second time since 1977 that Montreal finished in last place.

Two years later, Martinez continued to establish himself as one of the top starting pitchers in the Major Leagues. He posted a 17-8 record with a 1.90 ERA, 305 strikeouts and 13 complete games en route to being the only Expos' pitcher to win the National League Cy Young Award. That winter, Martinez was traded to the Boston Red Sox.

The 1998 season was marked by stellar individual performances on the field and uncertainty off the field. Outfielder Vladimir Guerrero, 22, displayed his immense talent by setting six Montreal records, including the club single-season home run mark. Also, 24-year-old closer Ugueth Urbina recorded 34 saves with a 1.30 ERA, and Alou became the franchise's most successful manager with his 521st victory on Aug. 19.

Off the field, Brochu struggled in an attempt to finalize funding for a new downtown ballpark and announced his willingness to sell his shares of the franchise. In 1999, Jeffrey Loria was officially approved as the Expos controlling person following a buy-back of Brochu's shares. In February 2002, Major League Baseball approved the sale of the Florida Marlins to Loria and the sale of the Expos to Major League Baseball and the 29 other Major League Clubs. A new Expos senior management team was announced: Tony Tavares (president), Omar Minaya (general manager) and Hall of Famer Frank Robinson (field manager). Baseball Commissioner Allan H. (Bud) Selig also announced the formation of a relocation committee to seek a new permanent home for the franchise.

The 2003 and 2004 seasons saw the Expos make baseball history by playing a portion of their home schedule at Hiram Bithorn Stadium in San Juan, Puerto Rico. Fans in Puerto Rico celebrated the return of Major League Baseball to the island. The Expos drew nearly 530,000 fans and posted a 20-23 mark over their 43 games played at Hiram Bithorn Stadium during the two-season trial. On Sept. 29, 2004, Commissioner Selig announced the formal approval of the relocation of the Expos franchise to the nation's capital, Washington, D.C., for the 2005 season.

MONTREAL EXPOS TIMELINE

	S
November 26, 1968	West Palm Beach was selected as Expos Spring Training site. Gaetan Groleau became first native Canadian signed by Expos. Expos unveiled inaugural season home uniforms.
April 20, 1977 November, 1977	Bill Stoneman pitched second career no-hitter and first at Montreal vs. Mets. Gary Carter became first Expos player to record three homers in a single game. Andre Dawson named National League Rookie of the Year. Ross Grimsley became first and only Expos pitcher to win at least 20 games.
May 10, 1981 October 3, 1982	Bill Gullickson set a franchise mark with 18 strikeouts in a game vs. Cubs. Charlie Lea threw third no-hitter in Montreal history against Giants. Al Oliver finished with a .331 batting average to win Montreal's first batting crown. Pete Rose recorded his 4,000th career hit as a member of the Expos.
September, 1991 May 15, 1993 July 31, 1993	Dennis Martinez hurled the 15th perfect game in MLB history, the first in franchise annals at LAD. Montreal played its final month on the road after a concrete chunk fell from Stade Olympique. Rusty Staub's uniform number 10 was retired by the Expos. Montreal retired Gary Carter's uniform number 8. Andre Dawson's uniform No. 10 was also retired by the Expos.
July 27, 2003 June 19, 2004	Orlando Cabrera was the first Expos shortstop to win a Rawlings Gold Glove. Gary Carter is inducted into the National Baseball Hall of Fame and Museum in Cooperstown, NY. Tim Raines's uniform No. 30 retired by the Expos. Montreal Canadiens announce official acquisition/adoption of Youppi!
July 23, 2011 July 26, 2015	Andre "Hawk" Dawson is inducted into the National Baseball Hall of Fame and Museum in Cooperstown, NY Broadcaster Dave Van Horne receives Ford C. Frick Award as part of National Baseball Hall of Fame and Museum's annual induction ceremony in Cooperstown, NY Pedro Martinez and Randy Johnson are inducted into the National Baseball Hall of Fame and Museum in Cooperstown, NY Tim Raines inducted into the National Baseball Hall of Fame and Museum in Cooperstown, NY.
• '	Vladimir Guerrero inducted into the National Baseball Hall of Fame and Museum in Cooperstown, NYHe is enshrined

as a member of the Los Angeles Angels

PLAYERS

			LANCOI	AINDINGS A	ND ATTEND	ANCE	
	_			DIVISION			
YEAR	WINS	LOSSES	PCT.	FINISH	GB/GA	ATTENDANCE	MANAGER(S)
1969	52	110	.321	6	-48.0	1,212,608	Gene Mauch
1970	73	89	.451	6	-16.0	1,424,683	Gene Mauch
1971	71	90	.441	5	-25.5	1,290,963	Gene Mauch
1972	70	86	.449	5	-26.5	1,142,145	Gene Mauch
1973	79	83	.488	4	-3.5	1,246,863	Gene Mauch
1974	79	82	.491	4	-8.5	1,019,134	Gene Mauch
1975	75	87	.463	5	-17.5	908,292	Gene Mauch
1976	55	107	.340	6	-46.0	646,704	Karl Kuehl/Charlie Fox
1977	75	87	.463	5	-26.0	1,433,757	Dick Williams
1978	76	86	.469	4	-14.0	1,427,007	Dick Williams
1979	95	65	.594	2	-2.0	2,102,173	Dick Williams
1980	90	72	.556	2	-1.0	2,208,175	Dick Williams
1981	60	48	.556			1,534,564	
	30	25	.545	3	-4.0	1st half	Dick Williams/
	30	23	.566	1	+0.5	2nd half	Jim Fanning
1982	86	76	.531	3	-6.0	2,318,292	Jim Fanning
1983	82	80	.506	3	-8.0	2,320,651	Bill Virdon
1984	78	83	.484	5	-18.0	1,606,531	Virdon/Fanning
1985	84	77	.522	3	-16.5	1,502,494	Buck Rodgers
1986	78	83	.484	4	-29.5	1,128,981	Buck Rodgers
1987	91	71	.562	3	-4.0	1,850,324	Buck Rodgers
1988	81	81	.500	3	-20.0	1,478,659	Buck Rodgers
1989	81	81	.500	4	-12.0	1,783,533	Buck Rodgers
1990	85	77	.525	3	-10.0	1,421,388	Buck Rodgers
1991	71	90	.441	6	26.5	978,076	Rodgers/Runnells
1992	87	75	.537	2	-9.0	1,731,566	Runnells/Alou
1993	94	68	.580	2	-3.0	1,641,437	Felipe Alou
1994	74	40	.649	1	+6.0	1,276,250	Felipe Alou
1995	66	78	.458	5	-24.0	1,309,618	Felipe Alou
1996	88	74	.543	2	-8.0	1,618,573	Felipe Alou
1997	78	84	.481	4	-23.0	1,497,609	Felipe Alou
1998	65	97	.401	4	-41.0	914,717	Felipe Alou
1999	68	94	.420	4	-35.0	773,277	Felipe Alou
2000	67 68	95 94	.414	4 5	-28.0	926,263	Felipe Alou
2001			.420		-20.0	642,748	Felipe Alou/Jeff Torborg
2002	83 83	79 79	.512	2 4	-19.0	812,545	Frank Robinson
2003			.512	4 5	-18.0	1,025,639	Frank Robinson
2004	67	95	.414	5	-29.0	748,587	Frank Robinson
EXPOS	2755	2943	.484 *** Montre	al tied 4 games	in 36 NL seasons	48,904,826	_
2005	81	81	.500	5	-9.0	2,731,993	Frank Robinson
2006	71	91	.438	5	-26.0	2,153,056	Frank Robinson
2007	73	89	.451	4	-16.0	1,961,606	Manny Acta
2008	59	102	.366	5	-32.5	2,321,988	Manny Acta
2009	59	103	.364	5	-34.0	1,817,256	Manny Acta/Jim Riggleman
2010	69	93	.426	5	-28.0	, ,	, 00
						1,828,066	Jim Riggleman
2011	80	81	.497	3	-21.5	1,940,478	Jim Riggleman/Davey Johnson
2012	98	64	.605	1	+4.0	2,370,794	Davey Johnson
2013	86	76	.531	2	-10.0	2,652,422	Davey Johnson
2014	96	66	.593	1	+17.0	2,579,389	Matt Williams
2015	83	79	.512	2	-7.0	2,619,843	Matt Williams
2016	95	67	.586	1	+8.0	2,481,938	Dusty Baker
2017	97	65	.599	1	+20.0	2,524,980	Dusty Baker
2018	82	80	.506	2	-8.0	2,529,604	Dave Martinez
2019	93	69	.574	2	-4.0	2,259,781	Dave Martinez
FRANCHISE	3977	4149	.489		-4.0	83,677,931	Dave martinez
I MANUINOL	3311	4147	.403	_	_	03,077,331	_

FRAI	NCHISI	YEA	R-BY-Y	/EAR E	BATTIN	G STAT	ISTICS	5						-	
YEAR	AVG	G	AB	R	Н	2B	3B	HR	RBI	ВВ	IBB	S0	SB	CS	E
1969	.240	162	5419	582	1300	202	33	125	542	529	51	962	52	52	184
1970	.237	162	5411	687	1284	211	35	136	646	659	64	972	65	45	141
1971	.245	162	5335	622	1312	197	29	88	567	543	58	800	51	43	150
1972	.234	156	5156	513	1205	156	22	91	462	474	55	828	68	66	134
1973 1974	.250	162 161	5369 5343	668	1345 1355	190 201	23 29	125 86	613 610	695	76 65	777 812	77 124	68 49	163 153
1974	.254 .244	162	5518	662 601	1346	216	31	98	542	652 579	73	954	124	49 58	180
1976	.235	162	5428	531	1275	224	32	94	507	433	42	841	86	44	155
1977	.260	162	5675	665	1474	294	50	138	622	478	66	877	88	50	129
1978	.254	162	5530	633	1404	269	31	121	589	396	62	881	80	42	134
1979	.264	160	5465	701	1445	273	42	143	651	432	68	890	121	56	131
1980	.257	162	5465	694	1407	250	61	114	647	547	75	865	237	82	144
1981	.246	108	3591	443	883	146	28	81	407	368	55	498	138	40	81
1982	.262	162	5557	697	1454	270	38	133	656	503	72	816	156	56	122
1983 1984	.264 .251	163 161	5611 5439	677 593	1482 1367	297 242	41 36	102 96	632 553	509 470	76 50	733 782	138 131	44 38	116 132
1985	.231	161	5439	633	1342	242	36 49	118	593	470	73	782 880	169	36 77	121
1986	.254	161	5508	637	1401	255	50	110	602	537	72	1016	193	95	133
1987	.265	162	5527	741	1467	310	39	120	695	501	77	918	166	74	147
1988	.251	163	5573	628	1400	260	48	107	575	454	71	1053	189	89	142
1989	.247	162	5482	632	1353	267	30	100	587	572	83	958	160	70	136
1990	.250	162	5453	662	1363	227	43	114	607	576	67	1024	235	99	110
1991	.246	161	5412	579	1329	236	42	95	536	484	51	1056	221	100	133
1992	.252	162	5477	648	1381	263	37	102	601	463	43	976	196	63	124
1993 1994	.257 . 278	163 114	5493 4000	732 585	1410 1111	270 246	36 30	122 108	682 542	542 379	65 39	860 669	228 137	56 36	159 94
1994	.259	144	4905	621	1268	246	24	118	572	400	43	901	120	49	109
1996	.262	162	5505	741	1441	297	27	148	696	492	49	1077	108	34	126
1997	.258	162	5526	691	1423	339	34	172	659	420	39	1084	75	46	132
1998	.249	162	5418	644	1348	280	32	147	602	439	31	1058	91	46	155
1999	.265	162	5559	718	1473	320	47	163	680	438	39	939	70	51	160
2000	.266	162	5535	738	1475	310	35	178	705	476	53	1048	58	48	132
2001	.253	162	5379	670	1361	320	28	131	622	478	59	1071	101	51	108
2002	.261	162 162	5479	735	1432	300 294	36 25	162	695 682	575	85	1104 990	118	64 39	139
2003 2004	.258 .249	162	5437 5474	711 635	1404 1361	294 276	25 27	144 151	605	522 496	58 51	990 925	100 109	39 38	102 99
EXPOS	.253	5,702	192,883	23,350	48,881	9215	1280	4381	21784	18003	2156	32895	4564	2058	4810
2005	.252	162	5426	639	1367	311	32	117	615	491	55	1090	45	45	92
2006	.262	162	5495	746	1437	322	22	164	695	594	66	1156	123	62	131
2007	.256	162	5520	673	1415	309	31	123	646	524	38	1128	69	23	107
2008	.251	161	5491	641	1376	269	26	117	608	534	21	1095	81	43	123
2009	.258	162	5493	710	1416	271	38	156	685	617	39	1208	73	40	143
2010	.250	162	5418	655	1355	250	31	149	634	503	36	1220	110	41	127
2011 2012	.242 .261	161 162	5441 5615	624 731	1319 1468	257 301	22 25	154 194	594 688	470 479	40 43	1323 1325	106 105	38 35	104 94
2012	.251	162	5436	656	1365	259	25 27	161	621	464	45 35	1192	88	28	107
2013	.253	162	5542	686	1403	265	27	152	635	517	29	1304	101	23	100
2015	.251	162	5428	703	1363	265	13	177	665	539	38	1344	57	23	90
2016	.256	162	5490	763	1403	268	29	203	735	536	49	1252	121	39	73
2017	.266	162	5553	819	1477	311	31	215	796	542	56	1327	108	30	86
2018	.254	162	5517	771	1402	284	25	191	737	631	56	1289	119	33	64
2019	.265	162	5512	873	1460	298	27	231	824	584	33	1308	116	29	87
FRANCHIS		8130	275,250	34,040	69,907	13,455	1,686	6,885	31,962	26,028	2792	51,456	5,986	2590	6,340
DULD - Lei	d National I	reagne													

FR	ANCHISE BATTING LE	ADERS — ALL	-TIME				
	— BATTING AVERAGE —	_	HITS			TOTAL BASES =	
1.				1784	1.	Ryan Zimmerman	
2.	Tim Raines		Tim Wallach		2.	Tim Wallach	
3.	José Vidro		Tim Raines		3.	Andre Dawson	
4.	Rondell White		Andre Dawson		4.	Gary Carter	
5.	Anthony Rendon		Gary Carter		5.	Tim Raines	
6.	Warren Cromartie		José Vidro		6.	Vladimir Guerrero	
7.	Andre Dawson	280 7.	Vladimir Guerrero	1215	7.	José Vidro	1953
8.	Ryan Zimmerman		Warren Cromartie	1063	8.	Bryce Harper	
9.	Bryce Harper		Anthony Rendon	994	9.	Anthony Rendon	
10.	Gary Carter	269 10.	Bryce Harper	922	10.	Warren Cromartie	1525
	= SLUGGING PERCENTAGE =		DOUBLES			RBI	
	Vladimir Guerrero		Ryan Zimmerman		1.	Ryan Zimmerman	
2.			Tim Wallach		2.	Tim Wallach	
3.	Anthony Rendon		José Vidro		3.	Andre Dawson	
4.	Rondell White		Andre Dawson		4.	Gary Carter	
5.	Andre Dawson		Tim Raines		5.	Vladimir Guerrero	
6.	Ryan Zimmerman		Gary Carter		6.	Tim Raines	
7.	José Vidro		Anthony Rendon		7.	José Vidro	
8.	Gary Carter		Vladimir Guerrero		8.	Anthony Rendon	
9.	Tim Raines		Warrren Cromartie Orlando Cabrera		9.	Bryce Harper	
10.	Bob Bailey	437 10.	Oriando Cabrera	214	10.	Andrés Galarraga	4/3
	GAMES		TRIPLES —			WALKS —	
1.					1.	Tim Raines	
2.	Ryan Zimmerman1		Andre Dawson		2.	Ryan Zimmerman	
3.	Gary Carter1		Vladimir Guerrero		3.	Bryce Harper	
4.	Tim Raines1		Tim Wallach		4.	Gary Carter	
5.	Andre Dawson 1		Warren Cromartie		5.	Tim Wallach	
6.	José Vidro1		Cristian Guzman		6.	Bob Bailey	
7.			Delino DeShields		7.	Anthony Rendon	
8.	Vladimir Guerrero1		Trea Turner		8.	Jayson Werth	
9.			Mitch Webster		9.	José Vidro	
T10.			Gary Carter		10.	Vladimir Guerrero	381
T10.	Andrés Galarraga	951 T10.	Larry Parrish	24			

	RUNS —	
1.	Tim Raines	947
2.	Ryan Zimmerman	936
3.	Andre Dawson	828
4.	Tim Wallach	737
5.	Gary Carter	707
6.	Vladimir Guerrero	641
7.	José Vidro	614
8.	Bryce Harper	610
9.	Anthony Rendon	571
10.	Jayson Werth	450

	——— HOME RUNS ————
1.	
2.	Vladimir Guerrero234
3.	Andre Dawson225
4.	Gary Carter220
5.	Tim Wallach204
6.	Bryce Harper184
7.	Anthony Rendon136
8.	Bob Bailey118
T9.	Andrés Galarraga115
T9.	José Vidro115

1.	Anthony Rendon	409
8.	Jayson Werth	403
	José Vidro	
10.	Vladimir Guerrero	381
	STOLEN BASES =	
	Tim Raines	
1.	Tim Raines	635
1. 2.		635 266
1. 2. 3.	Tim Raines Marquis Grissom	635 266 253
1. 2. 3. 4.	Tim Raines Marquis Grissom Andre Dawson	
1. 2. 3. 4. 5.	Tim Raines	635 266 253 187
1. 2. 3. 4. 5. 6.	Tim Raines	635 266 253 187 159

Vladimir Guerrero 123

lan Desmond 122 10. Larry Walker 98 FRANCHISE YEAR-BY-YEAR BATTING LEADERS

2001

2002

2003

2004

2005

2006

2007

2008

2009

2010

2011

2012

2013

2014

2015

2016

2017

2018

Vladimir Guerrero 34

Vladimir Guerrero 39

Wilkerson/Batista.....32

Jose Guillen24

Alfonso Soriano......46

Ryan Zimmerman24

Zimmerman/Milledge 14

Adam Dunn......38

Adam Dunn......38

Michael Morse31

Adam LaRoche......33

Ryan Zimmerman 26

Adam LaRoche......26

Bryce Harper 42

Daniel Murphy25

Ryan Zimmerman 36

Bryce Harper......34

Anthony Rendon......34

2001

2002

2003

2004

2005

2006

2007

2008

2009

2010

2011

2012 2013

2014

2015

2016

2017

2018

Vladimir Guerrero336

Vladimir Guerrero330

Juan Rivera......307

Cristian Guzman................316

Ryan Zimmerman.............307

Bryce Harper......330

BATTING AVERAGE= **HOME RUNS =** RBI = STOLEN BASES = Rusty Staub...... 29 Coco Laboy 83 Maury Wills...... 15 1969 1969 1969 1969 1970 1970 Rusty Staub...... 30 1970 Rusty Staub...... 94 1970 Rusty Staub...... 12 1971 1971 Rusty Staub...... 19 Rusty Staub...... 97 1971 Bob Bailey 13 Mike Jorgensen 12 1972 1972 Ron Fairly 17 1972 Ron Fairly 68 1972 Mike Jorgensen 16 Ken Singleton 103 1973 1973 Bob Bailey 26 1973 1973 1974 1974 Bob Bailey 20 1974 Willie Davis...... 89 1974 Larry Lintz...... 50 Mike Jorgensen 18 Gary Carter 68 Pepe Mangual...... 33 1975 1975 1975 1975 Larry Parrish...... 11 Larry Parrish...... 61 Pepe Mangual...... 17 1976 1976 1976 1976 1977 1977 Gary Carter 31 1977 Tony Perez...... 91 1977 Warren Cromartie297 Tony Perez...... 78 Andre Dawson...... 28 1978 1978 1978 1978 Andre Dawson...... 92 Larry Parrish...... 30 Rodney Scott...... 39 1979 1979 1979 1979 1980 1980 Gary Carter 29 1980 Gary Carter 101 1980 Ron LeFlore...... 97 1981 Cromartie/Raines304 1981 Andre Dawson..... 24 1981 Gary Carter 68 1981 Tim Raines 71 Al Oliver 109 Tim Raines 78 1982 1982 Gary Carter 29 1982 1982 1983 1983 Andre Dawson..... 32 1983 Andre Dawson..... 113 1983 Tim Raines 90 Gary Carter 27 Gary Carter 106 Tim Raines 75 1984 1984 1984 1984 Andre Dawson...... 23 Hubie Brooks 100 Tim Raines...... 70 1985 1985 1985 1985 1986 1986 Andre Dawson..... 20 1986 Andre Dawson..... 78 1986 Tim Raines..... 70 Tim Wallach...... 26 Tim Wallach...... 123 Tim Raines..... 1987 1987 1987 1987 Andrés Galarraga 29 1988 Andrés Galarraga302 1988 Andrés Galarraga 92 1988 Otis Nixon...... 46 1988 1989 1989 Andrés Galarraga 23 1989 Andrés Galarraga 85 Tim Raines...... 41 Tim Wallach...... 21 Tim Wallach...... 98 Otis Nixon...... 50 1990 1990 1990 1990 Ivan Calderon 19 Ivan Calderon...... 75 Marquis Grissom..... 76 1991 1991 1991 1991 1992 1992 Larry Walker...... 23 1992 Larry Walker...... 93 1992 Marquis Grissom..... 78 Marquis Grissom298 Larry Walker...... 22 Marquis Grissom 95 Marquis Grissom 53 1993 1993 1993 1993 1994 1994 Moises Alou 22 1994 Larry Walker...... 86 1994 Marquis Grissom 36 1995 1995 Alou/Berry/Tarasco...... 14 1995 Mike Lansing 62 1995 Mike Lansing..... 1996 Mark Grudzielanek...... .306 1996 Henry Rodriguez...... 36 1996 Henry Rodriguez...... 103 1996 Mark Grudzielanek............. 33 Henry Rodriguez...... 83 Mark Grudzielanek............ 25 1997 Rondell White 28 1997 1997 1997 1998 Vladimir Guerrero324 1998 Vladimir Guerrero 38 1998 Vladimir Guerrero 109 1998 T.Jones/R.White...... 16 Manny Martinez...... 19 Vladimir Guerrero 42 Vladimir Guerrero 131 1999 1999 1999 1999 Peter Bergeron...... 11 Vladimir Guerrero 44 Vladimir Guerrero 123 2000 2000 2000 2000

2001

2002

2003

2004

2005

2006

2009

2010

2011

2012

2013

2014

2015

2016

2017

2018

Vladimir Guerrero 108

Vladimir Guerrero 111

Orlando Cabrera..... 80

Tony Batista..... 110

José Guillen76

Rvan Zimmerman......110

Ryan Zimmerman......91

Lastings Milledge 61

Ryan Zimmerman......106

Adam Dunn......103

Michael Morse95

Adam LaRoche......100

Jayson Werth......82

Adam LaRoche......92

Bryce Harper......99

Daniel Murphy 104

Ryan Zimmerman.....108

Bryce Harper......100

Anthony Rendon..... 126

Vladimir Guerrero 37

Vladimir Guerrero 40

Orlando Cabrera 24

Alfonso Soriano......41

Lastings Milledge24

Nyjer Morgan24

lan Desmond21

Denard Span......31

Michael A. Taylor......16

Trea Turner 43

Trea Turner......35

Felipe Lopez.....

Nyjer Morgan

lan Desmond

Ian Desmond

2001

2002

2003

2004

2005

2006

2007

2008

2009

2010

2011

2012

2013

2014

2015

2016

2017

2018

2019 Anthony Rendon......319
BOLD - Led National League

FRANCHISE BATTING — SINGLE SEASON

	BATTING AVERAGE		
1.	Daniel Murphy34		2016
2.	Vladimir Guerrero34	45	2000
3.	Moises Alou33	39	1994
4.	Vladimir Guerrero33	36	2002
5.	Tim Raines33	34	1986
6.	Al Oliver	31	1982
7.	Tim Raines	30	1987
8.	Bryce Harper	30	2015
9.	José Vidro	30	2000
10.	Vladimir Guerrero32	24	1998

	ATTS	
1.		2002
2.	Al Oliver204	1982
3.	Vladimir Guerrero 202	1998
4.	Mark Grudzielanek 201	1996
5.	José Vidro 200	2000
6.	Vladimir Guerrero 197	2000
7.	Tim Raines 194	1986
8.	Vladimir Guerrero 193	1999
9.	Tim Raines 192	1984
10.	José Vidro 190	2002

	—— TOTAL BASES ——	
1.	Vladimir Guerrero 379	2000
2.	Vladimir Guerrero 367	1998
3.	Vladimir Guerrero 366	1999
4.	Vladimir Guerrero 364	2002
5.	Alfonso Soriano 362	2006
6.	Andre Dawson 341	1983
7.	Vladimir Guerrero 339	2001
8.	Bryce Harper 338	2015
9.	Andrés Galarraga 329	1988
10.	José Vidro 327	2000

_	GAMES	
T1.	Trea Turner162	2018
T1.	Ryan Zimmerman 162	2007
T1.	Orlando Cabrera 162	2003
T1.	Orlando Cabrera 162	2001
T1.	Warren Cromartie 162	1980
T1.	Ken Singleton 162	1973
T1.	Rusty Staub 162	1971
T8.	Vladimir Guerrero 161	2002
T8.	Austin Kearns161	2007
T8.	Tim Wallach 161	1990

DOLIRI ES	
Mark Grudzielanek 54	1997
José Vidro 51	2000
Daniel Murphy47	2016
Ryan Zimmerman 47	2006
Orlando Cabrera47	2003
Nick Johnson 46	2006
Warren Cromartie 46	1979
Vladimir Guerrero 45	2001
José Vidro 45	1999
Mike Lansing45	1997
	José Vidro 51 Daniel Murphy 47 Ryan Zimmerman 47 Orlando Cabrera 47 Nick Johnson 46 Warren Cromartie 45 José Vidro 45

	RBI —	
1.	Vladimir Guerrero 131	1999
2.	Anthony Rendon 126	2019
T3.	Vladimir Guerrero 123	2000
T3.	Tim Wallach123	1987
5.	Andre Dawson 113	1983
6.	Vladimir Guerrero 111	2002
T7.	Juan Soto110	2019
T7.	Ryan Zimmerman 110	2006
T7.	Tony Batista 110	2004
T10.	Vladimir Guerrero 109	1998
T10.	Al Oliver109	1982

	AT-BATS	
1.	Trea Turner 664	2018
2.	Warren Cromartie 659	1979
3.	Dave Cash 658	1978
4.	Mark Grudzielanek 657	1996
T5.	Ryan Zimmerman 653	2007
T5.	Marquis Grissom 653	1992
6.	Dave Cash 650	1977
7.	Mark Grudzielanek 649	1997
T8.	Alfonso Soriano 647	2006
T8.	Tim Raines 647	1982

	——— TRIPLES ———	
	Mitch Webster 13	
T1.	Tim Raines 13	1985
T1.	Rodney Scott 13	1980
4.	Andre Dawson 12	1979
T5.	Denard Span11	2013
T5.	Vladimir Guerrero 11	2000
T5.	Ron LeFlore11	1980
T8.	Tim Raines 10	1986
T8.	Andre Dawson 10	1983
T10.	MANY PLAYERS9	_

WALKS —		
1.	Bryce Harper 130	2018
2.	Bryce Harper 124	2015
3.	Ken Singleton 123	1973
4.	Adam Dunn 116	2009
5.	Rusty Staub 112	1970
T6.	Nick Johnson 110	2006
T6.	Rusty Staub 110	1969
T8.	Juan Soto 108	2019
T8.	Bryce Harper 108	2016
10.	Brad Wilkerson 106	2004

	RUNS —	
1.	Tim Raines 133	1983
2.	Tim Raines 123	1987
3.	Alfonso Soriano 119	2006
4.	Bryce Harper118	2015
5.	Anthony Rendon 117	2019
6.	Tim Raines 115	1985
7.	Brad Wilkerson 112	2004
8.	Anthony Rendon 111	2014
T9.	Juan Soto110	2019
T9.	Ryan Zimmerman 110	2009

	——— HUME RUNS ——	
1.		2006
2.	Vladimir Guerrero 44	2000
T3.	Bryce Harper 42	2015
T3.	Vladimir Guerrero 42	1999
5.	Vladimir Guerrero 39	2002
T6.	Adam Dunn 38	2010
T6.	Adam Dunn 38	2009
T6.	Vladimir Guerrero 38	1998
T9.	Ryan Zimmerman 36	2017
T9.	Henry Rodriguez 36	1996

	STOLEN BASES —	
1.	Ron LeFlore 97	1980
2.	Tim Raines90	1983
3.	Marquis Grissom 78	1992
4.	Tim Raines 78	1982
5.	Marquis Grissom 76	1991
6.	Tim Raines 75	1984
7.	Tim Raines 71	1981
8.	Tim Raines 70	1985
9.	Tim Raines 70	1986
10.	Rodney Scott 63	1980

BOLD - Led National League

EARS	W	1	ERA	G	CG	SHO	SV	IP	н	R	ER	HR	ВВ	IBB	
969	52	110	4.33	162	26	8 8	21	1426.0	1429	791	686	145	702	76	
970	73	89	4.50	162	29	10	32	1438.2	1434	807	720	162	716	76	
71	71	90	4.11	162	49	8	25	1434.1	1418	729	656	133	658	73	
72	70	86	3.59	156	39	11	23	1401.1	1281	609	559	103	579	60	
73	79	83	3.71	162	26	6	38	1451.2	1356	702	599	128	681	74	
74	79	82	3.60	161	35	8	27	1429.0	1340	657	571	99	544	52	
75	75	87	3.72	162	30	12	25	1480.0	1448	690	612	102	665	63	
76	55	107	3.99	162	26	10	21	1440.0	1442	734	639	89	659	75	
77	75	87	4.01	162	31	11	33	1481.0	1426	736	660	135	579	49	
78	76	86	3.42	162	42	13	32	1446.0	1332	611	550	117	572	51	
79	95	65	3.14	160	33	18	39	1447.1	1379	581	505	116	450	51	
80	90	72	3.48	162	33	15	36	1456.2	1447	629	563	100	460	41	
81	60	48	3.30	108	20	12	23	975.0	902	394	357	58	268	21	
82	86	76	3.31	162	34	10	43	1461.0	1371	616	538	110	448	49	
83	82	80	3.58	163	38	15	34	1471.0	1406	646	585	120	479	50	
84	78	83	3.31	161	19	10	48	1431.0	1333	585	526	114	474	54	
85 oc	84	77	3.55	161	13	13 9	53 50	1457.0	1346	636	574	99	509	70	
86	78	83 71	3.78 3.92	161 162	15 16	8	50 50	1466.1	1350	688 720	616 631	119 145	566 446	61 45	
87 88	91 81	81	3.92 3.08	163	18	0 12	43	1450.1 1482.0	1428 1310	592	508	122	446	61	
oo 89	81	81	3.48	162	20	13	45 35	1462.0	1310	630	567	122	519	62	
90	85	77	3.46	162	18	11	50	1473.1	1344	598	551	127	510	76	
91	71	90	3.64	161	12	14	39	1440.1	1304	655	583	111	584	42	
92	87	75	3.25	162	11	14	49	1468.0	1296	581	530	92	525	41	
93	94	68	3.55	163	8	7	61	1456.2	1369	682	574	119	521	38	
94	74	40	3.56	114	4	8	46	1036.2	970	454	410	100	288	28	
95	66	78	4.11	144	7	9	42	1283.2	1286	638	586	128	416	26	
96	88	74	3.78	162	11	7	43	1441.1	1353	668	605	152	482	33	
97	78	84	4.14	162	27	14	37	1447.0	1365	740	665	149	557	45	
98	65	97	4.38	162	4	5	39	1427.0	1448	783	695	156	533	39	
99	68	94	4.69	162	6	4	44	1434.1	1505	853	748	152	572	39	
00	67	95	5.13	162	4	7	39	1424.2	1575	902	812	181	579	40	
)1	68	94	4.68	162	5	11	28	1431.1	1509	812	745	190	525	40	
02	83	79	3.97	162	9	3	39	1453.0	1475	718	641	165	508	80	
03	83	79	4.01	162	15	10	42	1437.2	1467	716	640	181	463	51	
04	67	95	4.33	162	11	11	31	1447.0	1277	769	696	191	582	78	
POS 05	2755 81	2943 81	3.82 3.87	5702 162	744 4	367 9	1360 51	51096.0 1458.0	49070 1456	24352 673	21703 627	4630 140	19095 539	1910 77	3
)6	71	91	5.03	162	1	3	32	1436.1	1535	872	803	193	584	93	
07	73	89	4.58	162	0	6	46	1446.2	1502	783	736	187	580	44	
08	59	102	4.66	161	2	8	28	1434.0	1496	825	742	190	588	44	
09	59	103	5.00	162	6	3	33	1424.1	1533	874	791	173	629	59	
10	69	93	4.13	162	2	5	37	1435.0	1469	742	659	151	512	57	
11	80	81	3.58	161	3	10	49	1449.1	1403	643	577	129	477	43	
12	98	64	3.33	162	3	9	51	1468.1	1296	594	543	129	497	32	
13	86	76	3.59	162	6	13	47	1445.2	1367	626	576	142	405	17	
14	96	66	3.03	162	5	19	45	1470.2	1351	555	495	110	352	26	
15	83	79	3.62	162	4	13	41	1434.2	1366	635	577	145	364	37	
16	95	67	3.51	162	1	12	46	1459.2	1272	612	570	155	468	43	
17	97	65	3.88	162	3	5	46	1446.2	1300	672	623	189	495	39	
18	82	80	4.04	162	2	7	40	1446.2	1320	682	649	198	487	37	
19	93	69	4.27	162	1	13	40	1439.1	1340	724	683	202	517	41	
ANCHISE	3977	4149	3.88	8,130	787	502	1992	72,791.0	70,276	34,864	31,358	7,063	26,589	2,600	5

= ERA (MIN 500.0 IP) =

1.	Tim Burke	425	1.	Steve Rogers	393	1.	Tim Burke	2.61
2.	Tyler Clippard	414	2.	Stephen Strasburg		2.	Max Scherzer	2.71
3.	Steve Rogers	399	3.	Dennis Martinez	233	3.	Jeff Reardon	2.84
4.	Mel Rojas		4.	Gio Gonzalez	213	4.	Ken Hill	3.04
5.			5.	Livan Hernandez	197	5.	Pedro Martinez	3.06
6.	Drew Storen	355	6.	Bryn Smith	193	6.	Dennis Martinez	3.06
7.			7.	Steve Renko		7.	Dan Schatzeder	3.09
8.	Chad Cordero	305	6.	Javier Vazquez	191	8.	Mel Rojas	3.11
9.	Woodie Fryman		9.	Jordan Zimmermann		9.	Stephen Strasburg	
10.	Ugueth Urbina	296	10.	Bill Gullickson	170	10.	Steve Rogers	3.17
				——— INNINGS —			STRIKEOUTS -	
	Steve Rogers		1.			1.	Stephen Strasburg	
2.			2.	Dennis Martinez		2.	Steve Rogers	
3.			3.	Stephen Strasburg		3.	Max Scherzer	
4.	Gio Gonzalez		4.	Bryn Smith		4.	Gio Gonzalez	
5.	Bryn Smith		5.	Steve Renko		5.	Javier Vazquez	
	Max Scherzer		6.	Livan Hernandez		6.	Dennis Martinez	
7.			7.	Gio Gonzalez		7.	Jordan Zimmermann	
	Livan Hernandez		8.	Javier Vazquez		8.	Pedro Martinez	
	Jordan Zimmermann		9.	Bill Gullickson		9.	Livan Hernandez	
10.	Steve Renko	68	10.	Jordan Zimmermann	1094.0	10.	Bryn Smith	838
	LOSSES —			COMPLETE GAMES	i —		WALKS ALLOWED	
1.	Steve Rogers	152	1.	Steve Rogers	129	1.	Steve Rogers	876
2.	Steve Renko	82	2.	Bill Stoneman	46	2.	Steve Renko	624
Γ3.	Livan Hernandez	72	3.	Dennis Martinez	41	3.	Bill Stoneman	535
Γ3.	Dennis Martinez	72	4.	Steve Renko	40	4.	Gio Gonzalez	485
Γ3.	Bill Stoneman		5.	Bill Gullickson	31	5.	Dennis Martinez	407
6.	Bryn Smith	71	6.	Scott Sanderson	24	6.	Livan Hernandez	402
7.	Javier Vazquez	68	7.	Livan Hernandez	23	7.	Tony Armas Jr	392
8.	Gio Gonzalez	65	T8.	Carl Morton	22	8.	Stephen Strasburg	377
9.	Bill Gullickson		T8.	Charlie Lea		9.	Bryn Smith	
10.	Tony Armas Jr	60	T8.	Mike Torrez	22	10.	Javier Vazquez	331
	SAVES			SHUTOUTS <u></u>			— HOME RUNS ALLOW	FN
1	Jeff Reardon		1	Steve Rogers		1	Javier Vazquez	
	Chad Cordero		2.	Bill Stoneman		2.	•	
۷.	onud Outdold	14U	۷.	Din Stonoman	1 U	۷.	OLOVO 1105010	1J1

3. Dennis Martinez 13

T4. Woodie Fryman 8

T4. Charlie Lea8

T4. Pedro Martinez 8

Scott Sanderson 8
Bryn Smith 8

= GAMES STARTED =

FRANCHISE PITCHING LEADERS — ALL-TIME

GAMES PITCHED =

3. Ugueth Urbina......125

4. Mel Rojas109

John Wetteland......105

Tim Burke 101

Drew Storen......95

Sean Doolittle......75

5.

6.

	— HOME RUNS ALLOWED ———
1.	Javier Vazquez 155
2.	Steve Rogers151
3.	Stephen Strasburg 143
4.	Steve Renko141
5.	Livan Hernandez135
6.	Dennis Martinez 126
7.	Max Scherzer 121
8.	Bryn Smith 108
9.	Jordan Zimmermann 104
10.	Tony Armas Jr102

FRANCHISE YEAR-BY-YEAR PITCHING LEADERS

	WINS		SAVES ———		ERA		— STRIKEOUTS —
1969	Bill Stoneman11	1969	Dan McGinn6	1969	Jerry Robertson 3.95	1969	Bill Stoneman185
1970	Carl Morton18	1970	Claude Raymond23	1970	Carl Morton3.60	1970	Bill Stoneman176
1971	Bill Stoneman17	1971	Mike Marshall23	1971	Bill Stoneman	1971	Bill Stoneman251
1972	Mike Torrez16	1972	Mike Marshall18	1972	Bill Stoneman2.98	1972	Bill Stoneman171
1973	Steve Renko15	1973	Mike Marshall31	1973	Mike Marshall2.66	1973	Steve Renko164
1974	Rogers, Torres15	1974	Chuck Taylor 11	1974	Dennis Blair3.27	1974	Steve Rogers 154
1975	Dale Murray 15	1975	Dale Murray9	1975	Dan Warthen3.11	1975	Steve Rogers 137
1976	Woodie Fryman13	1976	Dale Murray 13	1976	Steve Rogers	1976	Steve Rogers
1977	Steve Rogers17	1977	Joe Kerrigan11	1977	Steve Rogers	1977	Steve Rogers206
1978	Ross Grimsley20	1978	Mike Garman13	1978	Steve Rogers2.47	1978	Steve Rogers126
1979	Bill Lee16	1979	Elias Sosa	1979	Dan Schatzeder 2.83	1979	Steve Rogers143
1980	Rogers/Sanderson16	1980	Woodie Fryman17	1980	Steve Rogers 2.98	1980	Steve Rogers147
1981	Steve Rogers12	1981	Woodie Fryman7	1981	Bill Gullickson 2.81	1981	Bill Gullickson 115
1982	Steve Rogers19	1982	Jeff Reardon26	1982	Steve Rogers *2.40	1982	Steve Rogers
1983	Gullickson/Rogers17	1983	Jeff Reardon21	1983	Charlie Lea 3.12	1983	Steve Rogers146
1984	Charlie Lea	1984	Jeff Reardon23	1984	Charlie Lea 2.80	1984	Charlie Lea 123
1985	Bryn Smith18	1985	Jeff Reardon41	1985	Bryn Smith2.91	1985	Bryn Smith127
1986	Floyd Youmans13	1986	Jeff Reardon35	1986	Floyd Youmans	1986	Floyd Youmans202
1987	Neal Heaton13	1987	Tim Burke 18	1987	Bob Sebra4.42	1987	Bob Sebra156
1988	Dennis Martinez15	1988	Tim Burke 18	1988	Pascual Perez 2.44	1988	Pascual Perez131
1989	Dennis Martinez16	1989	Tim Burke28	1989	Mark Langston2.39	1989	Mark Langston 175
1990	Bill Sampen12	1990	Tim Burke20	1990	Oil Can Boyd2.93	1990	Dennis Martinez156
1991	Dennis Martinez14	1991	Barry Jones 13	1991	Dennis Martinez 2.39	1991	Dennis Martinez123
1992	Martinez/Hill16	1992	John Wetteland 37	1992	Dennis Martinez2.47	1992	Ken Hill150
1993	Dennis Martinez15	1993	John Wetteland43	1993	Ken Hill	1993	Jeff Fassero140
1994	Ken Hill16	1994	John Wetteland25	1994	Jeff Fassero	1994	Pedro Martinez142
1995	Pedro Martinez14	1995	Mel Rojas30	1995	Pedro Martinez3.51	1995	Pedro Martinez174
1996	Jeff Fassero15	1996	Mel Rojas36	1996	Jeff Fassero 3.30	1996	Fassero/Martinez222
1997	Pedro Martinez17	1997	Ugueth Urbina27	1997	Pedro Martinez1.90	1997	Pedro Martinez305
1998	Dustin Hermanson14	1998	Ugueth Urbina34	1998	Dustin Hermanson3.13	1998	Dustin Hermanson 154
1999	Hermanson/Vazquez9	1999	Ugueth Urbina41	1999	Dustin Hermanson 4.20	1999	Dustin Hermanson 145
2000	Dustin Hermanson12	2000	Steve Kline14	2000	Javier Vazquez 4.05	2000	Javier Vazquez 196
2001	Javier Vazquez16	2001	Ugueth Urbina15	2001	Javier Vazquez 3.42	2001	Javier Vazquez 208
2002	Tomo Ohka13	2002	Scott Stewart17	2002	Tomo Ohka3.18	2002	Javier Vazquez 179
2003	Livan Hernandez15	2003	Rocky Biddle34	2003	Livan Hernandez3.20	2003	Javier Vazquez241
2004	Livan Hernandez11	2004	Chad Cordero14	2004	Livan Hernandez3.60	2004	Livan Hernandez186
2005	Livan Hernandez15	2005	Chad Cordero 47	2005	John Patterson	2005	John Patterson185
2006	Ramon Ortiz11	2006	Chad Cordero29	2006	Ramon Ortiz 5.57	2006	Livan Hernandez104
2007	Jon Rauch8	2007	Chad Cordero37	2007	Matt Chico4.63	2007	Matt Chico94
2008	Tim Redding10	2008	Jon Rauch17	2008	John Lannan 3.91	2008	Tim Redding120
2009	John Lannan9	2009	Mike MacDougal20	2009	John Lannan 3.88	2009	Jordan Zimmermann92
2010	Tyler Clippard11	2010	Matt Capps26	2010	Livan Hernandez3.66	2010	Livan Hernandez114
2011	John Lannan 10	2011	Drew Storen 43	2011	Jordan Zimmermann 3.18	2011	Jordan Zimmermann 124
2012	Gio Gonzalez21	2012	Tyler Clippard32	2012	Gio Gonzalez2.89	2012	Gio Gonzalez207
2013	Jordan Zimmermann 19	2013	Rafael Soriano43	2013	Stephen Strasburg 3.00	2013	Gio Gonzalez192
2014	Doug Fister16	2014	Rafael Soriano32	2014	Doug Fister 2.41	2014	Stephen Strasburg242
2015	Max Scherzer14	2015	Drew Storen 29	2015	Max Scherzer 2.79	2015	Max Scherzer276
2016	Max Scherzer20	2016	Jonathan Papelbon19	2016	Tanner Roark 2.83	2016	Max Scherzer284
2017	Max Scherzer 16	2017	Sean Doolittle21	2017	Max Scherzer 2.51	2017	Max Scherzer268
2018	Max Scherzer18	2018	Sean Doolittle25	2018	Max Scherzer 2.53	2018	Max Scherzer300
2019	Stephen Strasburg18	2019	Sean Doolittle29	2019	Max Scherzer 2.92	2019	Stephen Strasburg251
	=						=

BOLD - Led National League

FR	ANCHISE PITCHING	LEADERS -	– SIN	IGLE-SEASON				
	GAMES			—— GAMES STARTED —			SHUTOUTS —	
1.	Mike Marshall92	1973	1.	Steve Rogers 40	1977 T1		Steve Rogers 5	1979
2.	Jon Rauch88	2007	2.	Bill Stoneman39	1971 T1		Steve Rogers 5	1983
T3.	Jon Rauch85	2006	3.	Steve Rogers 38	1974 T1		Dennis Martinez 5	1991
T3.		2007	T4.	Carl Morton 37	1970 T1		Bill Stoneman5	1969
13. 5.	Graeme Lloyd 84	2007	T4.	Steve Rogers 37	1970 TI		Carlos Perez5	1997
6.	Steve Kline83	2000	T4.	Steve Renko 37	1971 T6		MANY PITCHERS4	1337
7.	Steve Kline 82	1999	T4.	Steve Rogers 37	1979	١.	WANT THUILING4	
7. T8.		2004	T8.	•	1983			
	Luis Ayala			Steve Rogers				
T8.	Dale Murray	1976	T8.	Ross Grimsley	1978			
T10. T10.	Gary Majewski 79 Anthony Telford 79	2005 1999	T8.	Bill Stoneman 36	1969			
	WINS —			INNINGS —			ERA	
1.	Gio Gonzalez21	2012	1.	Steve Rogers 301.2	1977 1	١.	Pedro Martinez 1.90	1997
T2.	Max Scherzer 20	2016	2.	Bill Stoneman 294.2	1971 2	2.	Dennis Martinez 2.39	1991
T2.	Ross Grimsley 20	1978	3.	Carl Morton 284.2	1970 3	3.	Mark Langston 2.39	1989
T4.	Jordan Zimmermann 19	2013	4.	Steve Rogers 281.0	1980 4	١.	Steve Rogers 2.40	1982
T4.	Steve Rogers 19	1982	5.	Steve Rogers 277.0	1982 5	<u>.</u>	Doug Fister 2.41	2014
T6.	Stephen Strasburg 18	2019	6.	Steve Renko 275.2	1971 6	6.	Pascual Perez2.44	1988
T6.	Max Scherzer 18	2018	7.	Steve Rogers 273.0		7.	Dennis Martinez 2.47	1992
T6.	Carl Morton 18	1970	8.	Ross Grimsley 263.0	1978 8	3.	Steve Rogers 2.47	1978
T6.	Bryn Smith 18	1985	9.	Livan Hernandez 255.0		9.	Max Scherzer 2.51	2017
T10.	Pedro Martinez 17	1997	10.	Steve Rogers 253.2	1974 10		Stephen Strasburg 2.52	2017
T10.	Bill Stoneman17	1971	10.	0.010 1.08010 111111111 20012	107.	•	otophon otraobarg iii 2.02	2017
T10.	Steve Rogers 17	1977						
T10.	Steve Rogers	1983						
T10.	Bill Gullickson 17	1983						
			_	INNINGS (RELIEVERS ONLY	<u> </u>		STRIKEOUTS -	
_	LOSSES		1.	Mike Marshall 179.0	1973 1	l.	Pedro Martinez 305	1997
1.	Steve Rogers22	1974	2.	Dan McGinn 132.1	1969 2	2.	Max Scherzer 300	2018
2.	Bill Stoneman19	1969	T3.	Andy McGaffigan 120.1	1987 3	3.	Max Scherzer 284	2016
3.	Carl Morton 18	1971	T3.	Tim Burke 120.1	1985 4	1.	Max Scherzer 276	2015
4.	Steve Rogers 17	1976	5.	Mike Marshall 116.0	1972 5	ō.	Max Scherzer 268	2017
T5.	Ramon Ortiz16	2006	6.	Dale Murray 113.1	1976 T6	ŝ.	Stephen Strasburg 251	2019
T5.	Steve Rogers 16	1977	T7.	Dale Murray 111.1	1975 T6	ŝ.	Bill Stoneman251	1971
T5.	Bill Stoneman16	1971	T7.	Mike Marshall 111.1	1971 8	3.	Max Scherzer 243	2019
T5.	Steve Renko16	1974	9.	Jeff Reardon 109.0		Э.	Stephen Strasburg 242	2014
T5.	Balor Moore 16	1973	10.	Chuck Taylor 107.2	1974 10		Javier Vazquez 241	2003
T5.	Jerry Robertson16	1969	10.	5.145.1.1.1.1.1.1.1.1.1.1.1.1.1.1.1.1.1.	107.		34101 1424402	2000
				—— COMPLETE GAMES —				
	SAVES —		1.		1971 —		— HOME RUNS ALLOWED =	
1.		2005	2.	Ross Grimsley19	1978 T1	١.	Max Scherzer 31	2016
T2.	Rafael Soriano	2013	3.	Steve Rogers 17	1977 T1		Ramon Ortiz	2006
T2.	Drew Storen	2013	T4.	Steve Rogers 14	1980 T1		Javier Vazquez31	1998
T2.	John Wetteland 43	1993	T4.	Steve Rogers 14	1982 T4		Dan Haren 28	2013
T5.	Jeff Reardon 41	1985	T6.	Steve Rogers 13	1962 14 1979 T4		Javier Vazquez28	2013
T5.	Ugueth Urbina41	1999	T6.	Steve Rogers 13	1979 14 1983 T4		Javier Vazquez 28	2003
T7.	Chad Cordero 37	2007	T6.	Bill Stoneman13	1965 14 1972 T7		MANY PITCHERS 27	2002
		1992			1972 17	٠.	INIAINT PITCHERS	_
T7.	John Wetteland	1992	T6.	Mike Torrez	1972			

T6. Pedro Martinez 13 1997

9. Mel Rojas36

10. Jeff Reardon 35

1996

MONTREAL EXPOS ALL-TIME ROSTER (1969-2004)

Note: 620 players appeared in at least one
game with the Montreal Expos in 36 seasons
from 1969-2004.

Trom 1969-2004.	
A (17)	
ALCALA, Santo	1977
ALDRED, Scott	1003
ALDRETE, Mike	1989-90
ALLEN, Bernie	1973
ALMON, Bill	1980
ALMONTE, Hector	2003
ALOU, Felipe	1073
ALOU, Moises	1000 06
ALVAREZ, Tavo	1005 00
ANDERSON, Scott	1000
ANDREWS, Shane	1005.00
AQUINO, Luis	1005
ARMAS JR., Tony	1995
AKMAS JK., IONY AUCOIN, Derek	.1999-04
AUCUIN, Derek	1996
ATKINSÓN, Bill	.19/6-/9
AYALA, Bobby	1999
AYALA, Luis	.2003-04
B (54)	1077.01
BAHNSEN, Stan	.19//-81
BAILEY, Bob	.1969-75
BARBERIE, Bret	.1991-92
BARGAR, Greg	.1983-84
BARNES, Brian	.1990-93
BARNES, Skeeter	1981
BARRETT, Michael	.1998-03
BARRETT, Tim BARRON, Tony	1988
BARRON, Tony	1996
BASS Randy	1979
BATEMAN, John BATISTA, Miguel	.1969-72
BATISTA, Miguel	.1998-00
BATISTA, Tony	2004
BELL, Juan	1994
BELTRAN, Francis	2004
BELTRAN, Rigo	2004
BELTRAN, Rigo BENAVIDES, Freddie	1994
BENITEZ, Yamil BENNETT, Shayne	.1995-96
BENNETT, Shayne	.1997-99
BENTZ, Chad	2004
BERGERON. Peter1999-	02. 2004
BERNAZARD, Tony	1979-80
BERRY, Sean	1992-95
BIDDLÉ, Rocky	2003-04
RIITTNER Larry	1974-76
BILARDELLO, Dann BLACKWELL, Tim. 1977, BLAIR, Dennis BLANK, Matt	1986
BLACKWELL Tim 1977	1982-83
RIAIR Dennis	1974-76
RI ANK Matt	2000-01
RIIIM Genff	1999_01
BLUM, GeoffBOCCABELLA, John	1969-73
BOLICK, Frank	1993
BOSCH, Don	1969
BOSKIE, Shawn	1998
BOTTENFIELD, Kent	1002 03
BOUCHER, Denis	1002 04
DOVD Oil Con	1000 01
BOYD, Oil Can BRADLEY, Milton	2000 01
BRAND, Ron	1000-01
BREEDEN, Hal	1072 75
DREEDEN, HAI	.19/2-/5
BREINING, Fred BRIGGS, Dan	1001
DRITTON II-	1071
BRITTON, Jim	1005.00
BROOKS, Hubie	
BROWER, Jim	2002
BROWN, Curt	.1986-87
BROWN, Curtis	19/3
BROWN, Jackie	1977
BULLINGER, Jim	1997
BULLINGER, Kirk	1998
BULLOCK, Éric	.1990-92
BURKE, Tim BURRIS, Ray	.1985-91
BUKKIS, Ray	.1981-83

BURRIS, Ray	1981-83
BUTERA, Sal	1984-85
C (38)	
CABRERA, Orlando	
CALDERON, Ivan	
CALLOWAY, Ron	
CAMPBELL, Bill	1987
CANDAELE, Casey	1986-88
CANDELARIA, John	1989
CARRITHERS, Don	
CARROLL, Jamey	2002-04
CARTER, Gary	1974-84, 1992
CASH, Dave	1977-79
CASKEY, Craig	1973
CEPICKY, Matt	2002-04
CERONE, Rick	1992
CHAVEZ, Endv	

1996-97
2004
2002
1992-93
1969
1969-70
1975
1975-76
1992-93
1969
2002
2002
1999-00
2003-04
2003-04
1992-95, 2002-03
1996-97
1995
1990
1999
1973-76
1974. 1976-83
1374, 1370-83
2001
2001

D (28) =	
DAAL, Omar	1996-9
D'ACQUISTO, John	198
DARENSBOURG, Vic	200
DARLING, Ron	199
DAUGHERTY, Jack	
DAVIS, Willie	197
DAWSON, Andre	
DAY, Boots	1970-7
DAY, Zach	2002-0
DeHART, Rick	
De La ROSA, Tomas	2000-0
DeLEON, Jose	199
DeMOLA, Don	1974-7
DeSHIELDS, Delino	
DIAZ, Einar	
DILLMAN, Bill	
DILONE, Miguel	
DIXON, Tom	198
DOPSON, John	1985, 198
DOWNS, Scott	2000, 2003-0
DREW, Tim	2002-0
DRIESSEN, Dan	
DUCEY, Rob	200
DUES, Hal	19//-/8, 198
DUNNING, Steve	
DWYER, Jim	19/5-/6, 198
DYER, Duffy	
DYER, Mike	199

EISCHEN, JOEY	1994, 2001-0
ENGLE, Dave	1987-8
ENGLE, Rick	198
ENYART, Terry	197
EVERETT. Carl	200
EVERSGERD. Bryan	199
F (31)	
FACE, ElroyFAIREY. Jim	196
FACE, ElroyFAIREY, Jim FAIRLY, Ron.	196 1969-7 1969-7
FACE, ElroyFAIREY. Jim	196 1969-7 1969-7

TAINE I, JIIII	
FAIRLY, Ron	1969-7
FALTEISEK, Steve	199
FARMER, Howard	199
FASSERO, Jeff	1991-9
FERNANDEZ, Jose	199
FERRARI, Anthony	200
FIKAC, Jeremy	200
FISCHER, Jeff	198
FITZGERALD, Mike	1985-9
FLETCHER, Darrin	1992-9
FLOYD, Cliff19	993-96, 200
FLYNN, Doug	1982-8
FOLEY, Tom19	986-92, 199
FOLI, Tim	1972-7
FONVILLE, Chad	199
F00TE, Barry	1973-7
FORSTER, Scott	
FOX, Andy	200
FRANCONA, Terry	
FRASER, Willie	199
FRAZIER, Lou	
FREED, Roger	197
FREY, Steve	
FRIAS, Pepe	
FROBEL, Doug	198
FRY, Jerry	197
FRYMAN, Woodie1975	-76, 1978-8
FUENTES, Mike	

FULLMER, Br	ad	1997-99
	G (29)	
GALARRAGA,	Andrés	1985-91, 2002

G (29) =	
GALARRAGA, Andrés	1985-91, 200
GARCIA, Damaso	198
GARDINER, Mike	
GARDNER, Jeff	
GARDNER, Mark	
GARMAN, Mike	197
GARRETT, Wayne	1976-7
GATES, Mike	1981-8
GEBHARD, Bob	197
GIDEON, Brett	
GILBERT, Joe	1972-73
GLYNN, Ed	198
GOFF, Jerry	1990, 199
GONZALES, Rene	
GONZALEZ, Alex	
GORMAN, Tom	1981-8
GOSGER, Jim	1970-7
GRANGER, Wayne	
GRANT, Mudcat	
GRAPENTHIN, Dick	1983-8
GRIMSLEY, Ross	
GRISSOM, Marquis	
GROSS, Kevin	
GRUDZIELANEK, Mark	1995-9
GUERRERO, Vladimir	1996-0
GUERRERO, Wilton	1998-00, 200
GULDEN, Brad	
GULLICKSON, Bill	1979-8
GUZMAN, Edwards	

HACKER, Rich	197
HAHN, Don	1969-7
HALL, Drew	199
HANEY, Chris	1991-9
HANEY, Todd	199
HANNAHS. Gerald	1976-7
HARRIS, Brendan	200
HARRIS, Gene	198
HARRIS, Greg A	1984, 199
HASSEY, Ron	199
HAYNES, Heath	199
HEATON, Neal	1987-8
HEBSON, Bryan	
HENDERSON, Rodney	199
HENLEY, Bob	
HENRY, Butch	
HEREDIA, Gil	1992-9
HEREDIA, Ubaldo	
HERGES, Matt	
HERMANSON, Dustin	
HERMOSO, Angel	
HERNANDEZ, Livan	
HERRERA, Jose	1969-7
HERRMANN, Ed	197
HESKETH, Joe	1984-8
HIATT, Jack	197
HILL, Shawn	200
HILL, Ken	
HOLBERT, Ray	199
HOLDSWORTH, Fred	1977-7
HOLMAN, Brian	1988-8
HORGAN, Joe	
HOSTETLER, Dave	
HUBBARD, Mike	
HUDLER, Rex	1988-9
HUMPHREY, Terry	1971-7
HUNT, Randy	198
HUNT, Ron	
HURST, Jonathan	199
HUSON, Jeff	1988-8
HUTTON, Tommy	19/8-8

J (21)	
JACKSON, Grant	
JAMES, Bob	1978-79, 1982-84
JARVIS, Pat	1973
JASTER, Larry	1969
JESTADT, Garry	1969
JOHNSON, Anthony	1981
JOHNSON, Ken	1970
JOHNSON, L. Doby	
JOHNSON, Mike	1997-01
JOHNSON, Nick	
JOHNSON, Randy	1988-89
JOHNSON, Ron	1984
JOHNSON, Roy	

IRABU, Hideki IZTURIS, Maicer.

OHNSON, Wallace	1981-84,	1986-9
ONES, Barry		199
ONES, Jimmy		199
ONES, Mack		1969-7
ONES, Terry		1998-0
ONES, Tracy		198
ORGENSEN, Mike		1972-77

K (11) =	
KEENER, Joe	
KELLY, Roberto	1995
KERRIGAN, Joe	1976-77
KIM, Sun-woo	2002-04
KIRBY, Clay	1976
KLINE, Steve	
KNORR, Randy	2001
KNOTT, Eric	2003
KNOWLES, Darold	1978
KRENCHICKI, Wayne	
KRUFGFR. Bill	1992

LABANDEIKA, Josh	
LABOY, Coco	1969-73
LAKER, Tim	
LANDRUM, Bill	1992
LANDRETH, Larry	1976-77
LANG, Chip	1975-76
LANGSTON, Mark	1989
LANSING, Mike	1993-97
LARA, Yovanny	2000
LASKEY, Bill	1985
LAW, Vance	1985-87
LAWLESS, Tom	1984
LEA, Charlie	
LEE, Bill	
LeFLORE, Ron	
LEIPER, Dave	1995-96
LEITER, Mark	1996
LEMASTER, Denny	1972
LERCH, Randy	1982-83
LIEFER, Jeff	2003
LILLY, Ted	1999
LINTZ, Larry	1973-75
LIRA, Felipe	2000-01
LITTLE, Bryan	1982-84
LIVINGSTONE, Scott	1998
LLOYD, Graeme	2002
LONG, Bill	1991
LOPEZ, Luis	2004
LOONEY, Brian	1993-94
LUCAS, Gary	1984-85
LUGO, Urbano	1989
LUKACHYK, Rob	1996
LYONS, Steve	1992
LYTTLÉ, Jim	

M (65)	
MACHA, Ken	1979-80
MACHADO, Roberto	
MACIAS, Jose	2002-03
MACKANIN, Pete	1975-77
MADDUX, Mike	1998-99
MAHLER, Mickey	
MAHLER, Rick	
MAJEWSKI, Gary	2004
MALLOY, Bob	1990
MANGUAL, Pepe	
MAÑON, Julio	2003
MANRIQUE, Fred	1985
MANUEL, Barry	
MANUEL, Jerry	1980-81
MARENTETTE, Leo	
MARRERO, Oreste	
MARSHALL, Mike	
MARTINEZ, Dave	
MARTINEZ, Dennis	
MARTINEZ, Manny	
MARTINEZ, Pedro	
MARTINEZ, Sandy	
MASHORE, Clyde	
MASON, Jim	
MATEO, Henry	
MATTES, Troy	
MAY, Derrick	
MAY, Rudy	
MAYSEY, Matt	
McANALLY, Ernie	
McCARVER, Tim	
McCLURE, Bob	
McDONALD, Dave	
McENANEY, Will	19//
McGAFFIGAN, Andy	1984, 1986-89

McGINN, Dan. McGUIRE, Ryan. McINTOSH, Tim McNALLY, Dave MEJIAS, Sam. MERCADO, Orlando. MERCED, Orlando. MERCEDE, Iosá	.1969-71
McGUIRE, Ryan	.1997-99
McINTOSH, Tim	1993
McNALLY, Dave	19/5
MEDIAS, Sam	.19//-/8
MERCADU, Uriando	1990
MERCED, Urlando	1999
MERCEDES, José. MEULENS, Hensley MILLER, Randy MILLIGAN, Randy MILLIS, Brad MILNER, John	2003
MILLED Dandy	1070
MILLIGAN Randy	199/
MILLS Brad	1980_83
MILNER John	1981-82
MINOR, Ryan	2001
MOHORCÍC, Dale	1990
MONTAGUE, John	.1973-75
MONTANEZ, Willie	.1980-81
MONTOYO, Charlie	1993
MOORE, Balor1970,	1972-74
MINOR, Ryan MOHORCIC, Dale MONTAGUE, John MONTANEZ, Willie MONTOYO, Charlie MOORE, Balor MOORE, Bill MOORE, Bill MOORE, Bill MORAGA, David MORAGA, David MORAGK, David MORAGN, Gran MORDECAI, Mike MORTON, Carl. MORTO, Carl	1986
MOORE, Trey	98, 2000
MUKAGA, David	2000
MURALES, Jose	.19/3-//
MURDEGAI, MIKE	1000 72
MOTA, Guillermo	1000-72
MOTA, Manny	
MOLITON James	1999
MOUTON, James MUÑOZ, Bobby	2001
MUÑOZ, Bobby1974-76,	1979-80
N (15)	
NABHOL7. Chris.	.1990-93
NATAL, Bob	1992
NETTLES, Graig	1988
NAIAL, BOD NETTLES, Graig NEWMAN, AI NICHOLS, Reid	.1985-86
NICHULS, Reid	1987
NICHOLS, Reid. NICOSIA, Steve NICTO, Iom. NICTO, Iom. NICTO, Iom. NICTO, Otts. NOBOA, Junior NORMAN, Dan. NORMAN, Fred. NORMAN, Fred. NORMAN, Helson NORTHRUP, Jim. NUNNARI, Talmadge NYE, Rich	1985
NIETU, IOM	1986
NIXUN, UTIS	.1988-90
NORMAN Don	1002
NORMAN Frod	1090
NORMAN Noison	1987
NORTHRIP lim	197/
NIINNARI Talmadge	2000
NYF Rich	1970
O'DONOGHUE, John OFFICE, Rowland OHKA, Tomo O'LEARY, Troy OLIVER, AI O'MALLEY, Tom ORSULAK, Joe OWCHINKO, Bob	1000 02
O'MALLEY, Tom	1988
ORSULAK, Joe	1997
OWCHINKO, Bob	1986
OWCHINKO, BobOWEN, Spike	.1989-92
PACHECO Alex	1996
PACHECO, Alex	. 1984-85
PANIAGUA, José	1996-97
PAPI, Stan PAREDES, Johnny PARRETT, Jeff PARRISH, Larry PASCUCCI, Valentino	.1977-78
PAREDES, Johnny	1988, '90
PARRETT, Jeff	.1986-88
PARKISH, Larry	.1974-81
PASCUCCI, Valentino PATE, Bob	1000 01
PATTERSON John	18-0061.
PAVANO Carl	1998 na
PAIE, Bob. PAITERSON, John. PAVANO, Carl PEREZ, Carlos. PEREZ, Pascual PEREZ, Tobert PEREZ, Tony. PETERS, Chris PETYFY Marty	1997-98
PEREZ. Pascual	.1987-89
PEREZ, Robert	1998
PEREZ, Tony	.1977-79
PETERS, Chris	2001
PEVEY, Marty	1989
PHELPS Ken	1982
DITTING AN-IE-	
PHILLIPS, Adolfo	1001
PHILLIPS, Adolfo	1991
PHILLIPS, Adolfo	1991
PHILLIPS, Adolfo	1991 .1981-83 1978
PHILLIPS, Adolfo	1991 .1981-83 1978 2000
PHILLIPS, Adolfo PIATT, Doug. PIATT, Doug. PHILLIPS, Mike. PIRTLE, Gerry POOLE, Jim POWELI, Alonzo. POWFIL Jeremy	1991 .1981-83 1978 2000 1987
PHILLIPS, Adolfo PIATT, Doug. PIATT, Doug. PIILLIPS, Mike PIRTLE, Gerry POOLE, Jim POWELL, Alonzo POWELL, Jeremy PRIDE, Curtis 1993 15	1991 .1981-83 1978 2000 1987 .1998-00 95, 2001
	1991 .1981-83 1978 2000 1987 1998-00 95, 2001
PETERS, Chris PETERS, Chris PEVEY, Marty PHELPS, Ken PHILLIPS, Adolfo PIATT, Doug, PHILLIPS, Mike PIRTLE, Gerry POOLE, Jim. POWELL, Alorzo. POWELL, Jeremy PRIDE, Curtis. 1993, 15	
	1991 .1981-83 1978 2000 1987 .1998-00 95, 2001
QUALLS, Jim	
QUALLS, Jim	1970
QUALLS, Jim	1970

RAMSEY, Mike	1984
RATZER Stove	1980-81
RATZER, Steve RAUCH, Jon	2004
RAUCH, JOH	2004
RAYMOND, Claude	.1969-71
RFADY. Randy	1993
DEAMES Britt	2001 03
DEADDON L (1001-03
KEAKDUN, Jett	.1981-86
RFFCF Bob	1978
PEED Darron	1002
NEED, Dallell	1332
REED, Jeff	.1987-88
RFFD. Howie	.1969-71
DENKO Ctour	1000 70
NEINNO, Steve	.1303-70
REYES, Gilberto19	989, 1991
REYNOLDS Rob	1969
DIECOO Nikoo	1001
RIEGUU, INIKUU	1331
RIGBY, Brad	2000
RILEY George	1986
DICLEY DILL	1002 02
RISLET, BIII	.1992-93
RIVERA, Bombo	.1975-76
RIVERA Juan	2004
DIVEDA L.:-	1000 00
NIVERA, LUIS	.1300-00
ROBERGE, Bert	.1985-86
ROBERTSON Jerry	1969
PODDICUEZ Hoppy 100E	07 2002
RODRIGUEZ, REIII y1333-	-37, 2002
RUENICKE, Gary	19/6
RAUCH, Jon. RAYMOND, Claude READY, Randy. REAMES, Britt REARDON, Jeff REED, Bob REED, Darren. REED, Heff REED, Heff REED, Heff REED, Howie RENKO, Steve REYES, Gilberto. 15 REYNGLIDS, Bob RIESSO, Nikco RIGBY, Brad RILEY, George RISLEY, Bill. RIVERA, Bombo RIVERA, Buan. RIVERA, Buan. RIVERA, Buan. ROBERGE, Bert	.1973-85
ROIAS Mal 100	90-96-99
DOMANO T	1007
KUMANU, IOM	198/
ROOF, Gene	1983
ROOMES Rolando	1990
DOONEY D-4	1001
KUUNET, Pat	1981
ROQUE, Jorge	1973
DOOF D.I.	1004
DIJETED Viel	1002 00
KUETEK, KIRK	.1993-96
ROONEY, Pat. ROQUE, Jorge. ROSE, Pete. RUETER, Kirk. RUSKIN, Scott.	.1990-91
c /70\	
3 (70)	4004.00
SI. ULAIKE, KANDY	.1984-88
SALAZAR. Argenis	.1983-84
CAMPEN DILL	1000 00
SAMPEN, BIII	.1990-92
SANDERSON, Scott	.1978-83
SANTANA Julio	2000
CANTANCELO ED	1005.00
SANTANGELU, F.F.	.1333-30
SANTOVENIA, Nelson	.1987-91
SALIVEUR Rich	1988
CCANLAN Dob	2001
SCHINLAIN, DUD	2001
SCANLON, Pat	.19/4-/6
SCHATZEDER Dan 1977-	79 82-86
CCUEDMAN Frod	1075 76
SUITENMAIN, FIEU	.13/3-/0
	.1330-31
SCHMIDT, Curt	1995
SCHMIDT, CurtSCHNEIDER. Brian	1995
SCHMIDT, CurtSCHNEIDER, Brian	1995
SCHMIDT, Curt	1995 .2000-04 1996
SCHMIDT, Curt SCHNEIDER, Brian SCHU, Rick SCOTT, Mickey	1995 .2000-04 1996 1973
SCHMIDT, Curt. SCHNEIDER, Brian. SCHU, Rick. SCOTT, Mickey	1995 .2000-04 1996 1973 1979-82
SCHMIDT, Curt SCHNEIDER, Brian SCHU, Rick SCOTT, Mickey SCOTT, Rodney1976, SCOTT, Tim	1995 .2000-04 1996 1973 1979-82 .1993-96
SCHMIDT, Curt. SCHNEIDER, Brian. SCHU, Rick. SCOTT, Mickey. SCOTT, Rodney	1995 1995 1996 1973 1979-82 .1993-96
SCHMIDT, Curt SCHNEIDER, Brian SCHU, Rick SCOTI, Mickey SCOTI, Rodney SCOTI, Tony SCOTI, Tony 1976	1995 .2000-04 1996 1973 1979-82 .1993-96 -75, 1984
SCHMIDT, Curt SCHNEIDER, Brian. SCHU, Rick SCOTI, Mickey. SCOTT, Rodney. SCOTT, Tim. SCOTI, Tony. 1973.	1995 .2000-04 1996 1973 1979-82 1993-96 .75, 1984 .1986-87
SCHMIDT, Curt SCHNEIDER, Brian SCHU, Rick SCOTT, Mickey SCOTT, Rodney SCOTT, Tony SCOTT, Tony SCBRA, Bob SEGUI, David	1995 .2000-04 1996 1973 1979-82 .1993-96 .75, 1984 .1986-87
SCHMIDT, Curt. SCHWEIDER, Brian. SCHU, Rick. SCOTT, Mickey. SCOTT, Tondrey. SCOTT, Tony. SCOTT, Tony. SCOTT, Tony. SCOTT, David. SEBRA, Bob. SEGUI, David. SEGUI, David.	1995 .2000-04 1996 1973 1979-82 1993-96 .75, 1984 .1986-87 .1995-97
SCHMIDT Curt. SCHNEIDER, Brian. SCHU, Rick. SCOTI, Minckey. SCOTT, Fodney. 1976. SCOTT, Tim SCOTT, Tim SEBRA, Bob SEGUI, David. SEGUI, David. SEGUI, David.	1995 .2000-04 1996 1973 1978-82 .1993-96 .75, 1984 .1986-87 .1995-97 .1998-01
SCHMIDT Curt SCHNEIDER, Brian SCHU, Rick SCOTT, Mickey SCOTT, Rodney	
SCHMIDT Curt SCHNEIDER, Brian. SCHU, Rick. SCOTI, Mickey SCOTT, Fodney. 1976. SCOTT, Im SCOTT, Imy. 1973. SEBRA, Bob. SEGUI, David. SEGUIGNU, Fernando. SEMBERA, Carroll. SEMBERA, Carroll.	
SCHMIDT Curt SCHNEIDER, Brian SCHU, Rick SCOTT, Mickey SCOTT, Rodney 1976. SCOTT, Inm SCOTT, Inm SEBRA, Bob SEGUI, David SEGUI, David SEGUI, Grarroll SERVICE, Scott SHAW, Don	
SCHMIDT Curt SCHNEIDER Brian SCHU, Rick SCOTT, Mickey SCOTT, Mickey SCOTT, Mickey SCOTT, Indicey SCOTT, Indicey SCOTT, Indicey SCOTT, Indice S	
SCHMIDT Curt SCHNEIDER, Brian SCHU, Rick SCOTI, Minckey SCOTI, Tony 1973 SEBRA, Bob SEGUI, David SEGUI, David SEGUI, Carroll SERVICE, Scott SHAW, Don SHAW, Ber	
SCHMIDT Curt SCHNEIDER, Brian SCHU, Rick SCOTT, Mickey SCOTT, Rodney 1976, SCOTT, Inn SCOTT, Inn SCHU, Rick SCOTT, Inn SERNA, Bob SEGUI, David SEGUI, David SEGUI, David SEGUI, SCHU SERWERA, Carroll SERVICE, Scott SHAW, Don SHAW, Jeff SHEA, Steve	
SCHMIDT Curt SCHNEIDER, Brian SCHU, Rick SCOTI, Rodney 1976. SCOTT, Tim SCOTT, Tim SCOTT, Tim SCOTT, Tony 1973. SEBRA, Bob SEGUI, David SEGUI, David SEGUI, David SEGUI, South SERIONOL, Fernando SEMBERA, Carroll SERWICE, Scott SHAW, Don SHAW, Den SHEA, Steve SHEA, Steve SHEAS, SEVE	
SCHMIDT Curt SCHNEIDER, Brian SCHU, Rick SCOTT, Mickey SCOTT, Rodney 1976. SCOTT, Inm SCOTT, Inm SCOTT, Inm SCOTT, Inm SERIA, Bob SEGUI, David SEGUI, David SEGUI, David SEGUI, SCOTT, STORT SERIA, Bob SEGUI, David SEGUI, SEGU	
SCHMIDT Curt SCHNEIDER Brian SCHU, Rick SCOTT, Mickey SCOTT, Mickey SCOTT, Mickey SCOTT, Mickey SCOTT, Imm SCO	
SCHMIDT Curt SCHNEIDER, Brian SCHU, Rick SCOTI, Mickey SCOTI, Tony 1973 SEBRA, Bob SEGUI, David SEGUI, David SEGUI, David SEGUI, David SERIA, Bob SHAW, Lori SHAW	
SCHMIDT Curt SCHNEIDER, Brian SCHU, Rick SCOTT, Mickey SCOTT, Redney	
SCHMIDT Curt	
SCHMIDT Curt. SCHNEIDER, Brian. SCHU, Rick. SCOTT, Mickey. SCOTT, Rodney. 1976. SCOTT, Inm. SCOTT, Inm. SCOTT, Inm. SERAR, Bob. SEGUI, David. SERVICE, Scott SHAW, Don. SHAW, Don. SHAW, Jeff. SHAW, Jeff. SHAW, Lon. SHAW, Jeff. SHAW, Lon. SHAW, Lon. SHAW, Jeff. SHAW, Lon. SHAW, Lon. SHAW, Lon. SHAW, Lon. SHAW, Jeff. SHAW, Lon. SHAW, Lon	
SCHMIDT Curt SCHNEIDER Brian SCHU, Rick SCOTT, Mickey SCOTT, Mickey SCOTT, Mickey SCOTT, Mickey SCOTT, Mickey 1976. SCOTT, Mickey 1976. SCOTT, Mickey 1978. SCOTT, Mickey 1978. SCOTT, Inny SCOTT, Inny SCOTT, Inny SCOTT, Inny SCHI, Inny SCH	
SCHMIDT Curt SCHNEIDER, Brian SCHU, Rick SCOTI, Mickey SCOTI, Mickey SCOTI, Tony 1973 SEBRA, Bob SEGUI, David SEGUI, David SEGUI, David SEGUI, David SEGUI, David SERICONOL, Fernando SERMERA, Carroll SERVEC, Scott SHAW, Don SHAW, Jeff SHEW, Jeff SHEW, Jeff SIDDAL, Joe 115 SILVESTRI, Dave SIMOLETON, Boug SINOLETON, Ken SKRMETTA, Matt SLEDGE, Terrele	
SCHMIDT Curt. SCHNEIDER, Brian. SCHU, Rick. SCOTT, Mickey. SCOTT, Rodney	
SCHMIDT Curt SCHNEIDER, Brian SCHU, Rick SCOTI, Mickey SCOTI, Rodney 1976. SCOTI, Tony 1973. SEBRA, Bob SEGUI, David SEGUI, David SEGUI, David SEGUI, David SERICAL SEGUI, David SERICAL SEMBERA Carroll SERVICE, Scott SHAW, Don SHAW, John SHAW, John SHAW, John SHAW, John SHAW, SEGUI, David SIDDALL, Joe 11 SILVESTRI, Dave SIMORS, Doug SINGLETON, Ken SKRMETTA, Matt SLEDGE, IErrole	
SCHMIDT Curt SCHNEIDER, Brian SCHU, Rick SCOTT, Mickey SCOTT, Rodney 1976. SCOTT, Inim SCOTT, Inim SCOTT, Inim SCOTT, Brodney 1973. SEBRA, Bob SEGUI, David SERVICE, Scott SHAW, Don SHAW, Jeff SHAW, Early SHAW, Don SHAW, Jeff SHAW, Don SHAW, Jeff SHAW, Lipe SINGETON, Kep SKRMETTA, Matt SELEGE, Fermel SMART, J.D. SMART, J.D. SMART, J.D.	
SCHMIDT Curt SCHNEIDER Brian SCHU, Rick SCOTT, Mickey SCOTT, Mickey SCOTT, Inn SCEQUI, David SCEQUI, David SCEGUI, David SCEGUI, David SCEGUI, David SCEGUI, David SCEGUI, David SCEGUI, SCOTT SC	
SCHMIDT Curt SCHNEIDER, Brian SCHU, Rick SCOTI, Mickey SCOTI, Mickey SCOTI, Tim SCOTI, Tim SCOTI, Tim SCOTI, Tim SCOTI, Tim SERRA, Bob SEGUI, David SEGUI, David SEGUI, David SEGUI, David SEGUI, David SEGUI, David SERVER, Bob SEGUI, David SEGUI, David SERVER, Bob SEGUI, David SERVICE, SCOTI SHAW, Don SHAW, Jeff	
SCHMIDT Curt. SCHNEIDER, Brian. SCHU, Rick. SCOTT, Mickey. SCOTT, Mickey. SCOTT, Rodney. 1976. SCOTT, Inin. SCOTT, Inin. SEGUI, David. SERVICE, Scott. SHAW, Don. SHAW, Left. SHAW, Don. SHAW, Jeff. SHAW, Don. SHAW, Jeff. SHAW, Don. SINGLETON, Ken. SINGLETON, Ken. SINGLETON, Ken. SINGLETON, Ken. SINGLETON, Ken. SINGLETON, SEN. SINGLETO	
SCHMIDT Curt SCHNEIDER Brian SCHU, Rick SCOTT, Mickey SCOTT, Mickey SCOTT, Mickey SCOTT, Mickey SCOTT, Mickey SCOTT, Mickey SCOTT, Imp SCOTT	1995 2000-04 1996 1996 1993-96 1993-96 75, 1984 1995-97 1998-97 1998-01 1969-70 1999-1969 1969-1993-95 1969-1993-95 1995-97 1992-1969 1993-95 1995-97 1992-1969-1999 1993-95 1995-97 1
SCHMIDT Curt SCHNEIDER, Brian SCHU, Rick SCOTT, Mickey SCOTT, Rodney 1976. SCOTT, Inm SCOTT, Inm SCOTT, Inm SCOTT, Inm SCOTT, Inm SCOTT, Inm SERAR, Bob SEGUI, David SERVICE, Scott SHAW, Don SHAW, Left SHEA, Sreve SHINES, Ray SINGE, Ray SINGE, Ray SINGE, Ray SINGE, Ray SINGE, SCOTT,	
SCHMIDT Curt SCHNEIDER, Brian SCHU, Rick SCOTT, Mickey SCOTT, Mickey SCOTT, Inn SCOTT, Inn SCHU, Rodney 1976. SEBNA, Bob SEGUI, David SEGUI, SCOTT SEMBERA, Carroll SERVICE, Scott SHAW, Den SHAW, Jeff SHAW, Den SHAW, Jeff SHEW, STRY SHEW, SRAY SIDDALL, Joe 15 SILVESTRI, Dave SINOLETON, Ken SINOLETON, Ken SINOLETON, Ken SINOLETON, Ken SINOLETON, Matth SLEDGE, Terrmel SMMRTI, JD SMITH, Bryn SMITH, Dan 1999. SMITH, Mark SMITH, Mike SMITH, Mike SMITH, Mike SMITH, Mike SMITH, Lee	1995 2000-04 1996 1996 1993-96 1993-96 75, 1984 1995-97 1998-01 1969-70 1995-97 1998-01 1969-70 1993-95 1969-91 1969-70 1993-95 1995-97 1995-97 1993-95 1995-97 1998-97 1998-97 1998-97 1981-89 2002-03 2002-03 2001-1988 1998-1998
SCHMIDT Curt SCHNEIDER, Brian SCHU, Rick SCOTT, Mickey SCOTT, Rodney 1976. SCOTT, Im SCHOR, SCOTT, Im SCHOR, Im SCHOR, Im SCHOR, Im SCHOR, Im STAW, Don SHAW, Don SHAW, Left SHAW, Don SHAW, Left SHON, Soug SIMON, Doug SIMON, Doug SIMON, Doug SIMON, Left SIMON, Left SIMON, SOUG SIMON, SOUG SIMON, SOUG SIMON, SOUG SMATH, Matt SMITH, Leris SMITH, Mark SMITH, Lee SMITH, Jan	1995, 2000-04 1996 1996 1997 1998-01 1998-01 1998-01 1998-01 1998-01 1998-01 1998-01 1998-01 1999-01 1991-01 1
SCHMIDT Curt. SCHNEIDER, Brian. SCHU, Rick. SCOTT, Mickey. SCOTT, Ridney	
SCHMIDT Curt SCHNEIDER Brian SCHU, Rick SCOTT, Mickey SCOTT, Imp	1995 2000-04 1996 1973 1979-82 1993-96 75, 1984 1986-87 11998-01 11969-70 11
SCHMIDT Curt. SCHNEIDER, Brian. SCHU, Rickey. SCOTT, Mickey. SCOTT, Mickey. SCOTT, Rodney. 1976. SCOTT, Itim. SCOTT, Itim. SEGUI, David. SERWIERA, Carroll. SERWICE, Scott. SHAW, Don. SHAW, Jeff. SHIAW, Jeff. SHIAW, Jeff. SHEA, Steve. 1983. SHIAW, Jeff. SILYESTRI, Dave. SINGETON, Ken. SKRMETTA, Math. SERMETTA, Math. SLEDGE, Ferrmel. SMMRT, J. D. SMITH, Bryn. SMITH, Chris. SMITH, Mark. SMITH, Lee. SMITH, Lee. SMITH, Lee. SMITH, Lee. SMITH, Lee. SMITH, Lee.	1995 - 1996 - 1996 - 1997 - 1996 - 1997 - 1998 - 19
RUSE, PEPE RUETER, RIKK. RUSKIN, Scott. ST. CLAIRE, Randy. SI. CLAIRE, Randy. SALAZAR, Argenis SAMPEN, Bill SANDERSON, Scott SANTAWA, Julio SANTAWA, Julio SANTOWENIA, Nelson SAUTOWENIA, Nelson SCHILD, Rick SCONT, Micke SCOTT, Mickey SCOTT, Mickey SCOTT, Mickey SCOTT, Mickey SCOTT, Inny SEBRA Bob SEGUIL David. SERBA Bob SEGUIL David. SERBA Bob SEGUIL David. SERBA Bob SEGUIL David. SERBA, Save SHAW, Don SHAW, Jeff SHAW, Don SHAW, Jeff SHEN, Ray SINGLETON, Ken SINGLETO	195 2000-04 196 197 198 198 198 198 198 198 198 198 198 198
SCHMIDT Curt. SCHNEIDER, Brian. SCHU, Rick. SCOTT, Mickey. SCOTT, Rodney. 1976. SCOTT, Rodney. 1973. SEBRA, Bob. SEGUI, David. SERVICE, Scott. SHAW, Don. SHAW, Left. SHAW, Don. SHAW, Left. SMART, J.D. SMITH, Dan. SMITH, Dan. SMITH, Dan. SMITH, Left.	195 2000-04 195 2000-04 195 2000-04 195 2000-04 195 2000-04 197 2000 195 2000-04 195 2000-
SCHMIDT Curt. SCHNEIDER, Brian. SCHU, Rick. SCOTT, Mickey. SCOTT, Rodney	195 2000-04 1978 1988-91 1988-89 1995-96 1995-97 1988-99 1988-89 1995-96 1995-96 1995-96 1995-96 1995-97 1988-99 1981-89 1988-89 1995-96 1995-
SCHMIDT Curt SCHNEIDER Brian SCHU, Rick SCOTT, Mickey SCOTT, Imp	195 2000-04 195 2000-04 197 20
SCHMIDT Curt. SCHNEIDER, Brian. SCHU, Ricke SCOTT, Mickey SCOTT, Mickey SCOTT, Rodney	1995 1995 1995 1995 1995 1995 1995 1995
SCHMIDT Curt. SCHNEIDER, Brian. SCHU, Rick. SCOTT, Mickey. SCOTT, Mickey. SCOTT, Inn. SCHU, Rodney. 1976. SCOTT, Inn. SCHU, Rodney. 1976. SCEGU, David. SEBNA, Bob. SEGUI, David. SEGUI, David. SEGUI, David. SEGUI, David. SEGUI, David. SEGUI, David. SERVICE, Scott. STARW, Den. SHAW, Den. SPERKA, Joe. SPERKA, Joe. SPELKE, Chris. SPELKE, Chris. SPELKE, Chris.	1995 1993 1995 1993 1995 1993 1995 1993 1995 1993 1995 1995
SCHMIDT Curt. SCHNEIDER, Brian. SCHU, Rick. SCOTT, Mickey. SCOTT, Rodney. 1976. SCOTT, Rodney. 1976. SCOTT, Rodney. 1973. SEBRA, Bob. SEGUI, David. SERVICE, Scott. SHAW, Don. SHAW, Left. SHAW, Left. SHAW, Left. SHAW, Left. SHAW, Lon. SINGLETON, Ken. SKRMETTA, Mart. SLEDGE, Fermel. SMART, J. D. SMITH, Chris. SMITH, Chris. SMITH, Lon. SMITH, Mark. SMITH, Lee. SMITH, Jan. SORENISEN, Lary. SOSA, Elias. SPENER, Im. SPERIER, Im. SPELER, Chris.	3.30936 2.000-96 1.996 1.997-82 1.997-82 1.997-96 1.998-96 1.998-96 1.999-97 1.998-97 1.999-97 1.998-97
SCHMIDT Curt. SCHNEIDER, Brian. SCHU, Rick. SCOTT, Rickey. SCOTT, Rodney	3.000-0.000-
SCHMIDT Curt SCHNEIDER Brian SCHU, Rick SCOTT, Mickey SCOTT, Imp SC	3.30936 2.000-094 1.996 1.997 1.997 1.997 1.998 1.993 1.9
SCHMIDT Curt. SCHNEIDER, Brian. SCHU, Ricke. SCOTT, Mickey. SCOTT, Mickey. SCOTT, Mickey. SCOTT, Inim. SCOTT, Inim. SCOTT, Inim. SEGUI, David. SERWIE, Carroll. SERWICE, Scott. SHAW, Don. SHAW, Jeff. SHAW, Don. SHAW, Jeff. SHAW, Don. SHAW, Jeff. SHIMES, Ray. SIDDALL, Joe. 15 SILVESTRI, Dave. SINGETON, Ken. SINGETON, Ken. SINGETON, Ken. SINGETON, Ken. SINGETON, Ken. SINGETON, SURVEY, LANGER, LANGER, LANGER, SWART, J.D. SMITH, Bym. SMITH, Dan. 1999, SMITH, Mark. SMITH, Lee. SMITH	3.3093. 1995. 1997
SCHMIDT Curt. SCHNEIDER, Brian. SCHU, Rick. SCOTT, Mickey. SCOTT, Mickey. SCOTT, Mickey. SCOTT, Mickey. SCOTT, Imm. SCOTT, Imm. SCHU, Rodney. 1976. SEBNA, Bob. SEGUI, David. SEGUI, SCOTT, SEGUI, David. SERMISER, Carroll. SERMISER, Ray. 1983. SHIMES, Ray. 1983. SIIVESTRI, Dave. SIIVESTRI, Dave. SINOLETON, Ken. SIMTH, Mart. SILEDGE, Termel. SMMRTI, Don. SMITH, Dan. 1999. SMITH, Mark. SMITH, Lane. SOLATIA, Tony. SORENESN, Lary. SORA, Elias. SPARMA, Joe. SPERIC, Chris. STANHOUSE.	2000-044 1973-82 1983-96 1993-96 1993-96 1993-96 1993-96 1993-97 1998-91 1992-91 1992-91 1993-97 1993-
SCHMIDT Curt SCHNEIDER, Brian SCHU, Rick SCOTT, Mickey SCOTT, Rodney 1976. SCOTT, Rodney 1973. SEBRA, Bob SEGUI, David SERVICE, SCOT SHAW, Don SHAW, Left SHAW, Don SHAW, Jeff SHAW, Left SHAW, Left SHAW, Left SHEA, Steve SHINES, Ray 1983. SINGLETON, Ken SKRMETTA, Matt SULETOR, Ken SKRMETTA, Matt STEDGE, Fermel SMART, J. D. SMITH, Chris SMITH, Chris SMITH, Len SMITH, Mark SMITH, Len SMITH, Len SMITH, Jane SOLAITA, Tony SOSA, Elias SPERER, Liary SOSA, Elias SPERER, Lins STAHHOUSE, Don STANKEWICZ, Andy STAHROUSE, Don	3.3093. 3.093. 3
SCHMIDT Curt. SCHNEIDER, Brian. SCHU, Rick. SCOTT, Mickey. SCOTT, Ridney	3.000-04 1.962-000-04 1.963-05-05-05-05-05-05-05-05-05-05-05-05-05-
SCHMIDT Curt. SCHNEIDER Brian. SCHU, Rick. SCOTT, Mickey. SCOTT, Mickey. SCOTT, Mickey. SCOTT, Mickey. SCOTT, Mickey. SCOTT, Inn. SCHWICK, SCOTT, Inn. SERVICE, Scott. STAW, Don. STAW, Left. SHAW, Don. SHAW, Left. SHAW, Left.	2000-04 1973-1978-1989-1998-1998-1998-1998-1999-1998-1999-1999-1998-1999-199
SCHMIDT Curt. SCHNEIDER, Brian. SCHU, Rick. SCOTI, Mickey. SCOTI, Mickey. SCOTI, Mickey. SCOTI, Rodney	3.3.3.3.3.3.3.3.3.3.3.3.3.3.3.3.3.3.3.
SCHMIDT Curt. SCHNEIDER, Brian. SCHU, Rick. SCOTT, Mickey. SCOTT, Mickey. SCOTT, Mickey. SCOTT, Inn. SCHU, Rodney. 1976. SEBAR, Bob. SEGUI, David. SHAW, Den. SHAW, Den. SHAW, Den. SHAW, Jeff. SHAW, Den. SHAW, Jeff. SHINES, Ray. 1983. SIIVESTRI, Dave. SIIVESTRI, Dave. SIIVESTRI, Dave. SINOLETON, Ken. SINOLETON, Ken. SINOLETON, Ken. SINOLETON, Ken. SINOLETON, Ken. SIMTH, Matt. SLEDGE, Termel. SMMRT, J.D. SMITH, Byn. SMITH, Dan. 1999. SMITH, Mark. SMITH, Jane. SOLATIA, Tony. SORENESN, Lary. SORA, Elias. SPARMA, Joe. SPERNE, Chris. SPERNE, Lary. SORA, Elias. SPERNE, Chris. SPERNE	2000-044 1973-82 1993-96 1993-96 1993-96 1993-96 1993-97 1998-91 1992-91 1992-91 1993-97 1993-97 1992-91 1992-91 1992-91 1993-95 1993-
SCHMIDT Curt SCHNEIDER Brian SCHU, Rick SCOTT, Mickey SCOTT, Mickey SCOTT, Mickey SCOTT, Mickey SCOTT, Mickey SCOTT, Mickey SCOTT, Imm SCOTT	3.3.3.3.3.3.3.3.3.3.3.3.3.3.3.3.3.3.3.
SCHMIDT Curt. SCHNEIDER, Brian. SCHU, Rick. SCOTT, Mickey. SCOTT, Mickey. SCOTT, Mickey. SCOTT, Mickey. SCOTT, Inim. SCOTT, Inim. SERAL, Bob. SEGUI, David. SEGUI, David. SEGUI, David. SEGUI, David. SERAL, Carroll. SERMERA, Carroll. SILVESTRI, Dave. SHAW, Deff. SHAW, Exp. SINGLETON, Ken. SITH, Dan. SITH, Dan. SITH, Jane. SOLAITA, Tony. SOSA, Elias. SPERMER, Inim. SPELER, Chris. SPELER, Chris. SITAHLE, Many. STAHNOUSE, Don. STAHNELWICZ, Andy. STAHNOUSE, Lon. STEWHOUSE, Mike. STEWHOUSE, Mike.	3.000-04 1.962-000-04 1.963-05-05-05-05-05-05-05-05-05-05-05-05-05-
SCHMIDT Curt. SCHNEIDER, Brian. SCHU, Rick. SCOTT, Mickey. SCOTT, Imm. SCEOLIDANIC. SCEO	2000-04 1973-82 1983-96 1993-96 1993-96 1993-96 1993-97 1998-91 1992-91 1992-91 1993-97 1998-91 1992-91 1993-97 1993-9
SCHMIDT Curt. SCHNEIDER, Brian. SCHU, Rick. SCOTT, Mickey. SCOTT, Mickey. SCOTT, Rick. SCOTT, Im. SCHU, Im. SCHU, Im. SEGUI, David. SERVICE, Scott. SEMBERA, Carroll. SERVICE, Scott. SHAW, Don. SHAW, Lee. SHINGLE, Ray. 1983. SHIP, Carroll. SILVESTRI, Dave. SINGLETON, Ken. SMITH, Dan. SMITH, Dan. SMITH, Dan. SMITH, Mark. SMITH, Mark. SMITH, Mike. SMITH, Lane. SOLAITA, Tony. SORENSEN, Lary. SORENSEN, Lary. SORENSEN, Lary. SORENSEN, Matt. STAHNELWICZ, Andy. STAHNELWICZ, Andy. STAHNELWISC, Lee. STEWART, Scott. STINNON, Bob. STEWART, SCOT	1393-96 1995-96 1996-97 1997-82 1993-96 1993-96 1995-97 1998-9

STOVALL DAROND STOMERS, Chris STRANGE, Doug STRICKLAND, Scott 19 STRICHMAYER, John STULL, Everett SUTHERAND, Gary. SWANSON, Stan SWOBODA, Ron	1998
STRANGE, Doug	1997
STROHMAYER, John	.1970-73
STULL, Everett	1997
SWANSON, Stan	.1969-71
SWOBODA, Ron	1971
T (26)	
TAMARGO, John	1979-80
TARASCO, Tony	1995 2001-03
TAVERAS, Frank	1982
TAYLOR, Chuck	.1973-76 86 1988
TELFORD, Anthony	.1997-01
TERPKO, Jeff	1977
THOMAS, Derrel	1984
THOMPSON, Jason	1986
THOMPSON, Scot	1985
THORNTON, Andre	1976
TIBBS, Jay	.1986-87
TOMLIN, Dave19	82, 1986
TORRES, Salomon	1972
TORREZ, Mike	1971-74
TAMARGO, John TARASCO, Tony JATIS, Fernando, TAVERAS, Frank TAYLOR, Chuck TEJADA, Wilfredo. 19 TELFORD, Anthony TERFKO, Jeff THOBE, J.J. THOMPSON, Jason THOMPSON, Rich THOMPSON, Scot THORNTON, Andre THOMPSON, TOMPSON, T	.∠UUU-U1 1995
TRILLO, Manny	1983
TRUBY, Chris	2002
TWITCHELL, Wayne	.1977-78
II (2)	
UNSER, DelURBINA, Ugueth	1976-78
URBINA, Ugueth	.1995-01
V (13)	
VAIL, MikeVAI DES Marc	1983
VALDEZ, Sergio1986,	1992-93
VALERA, Yohanny	2000
VANDER WAL, John	.1991-93
VADCAS Claudia	
VAZOUEZ louior 10	.2003-04
VAZQUEZ, Javier	.2003-04 98-2003 1984
VAZQUEZ, Javier	.2003-04 998-2003 1984 .1996-97
VARQUEZ, Javier. 19 VENABLE, Max	.2003-04 198-2003 1984 .1996-97 197-2004 2003
VARQUEZ, Javier	.2003-04 198-2003 1984 .1996-97 197-2004 2003 2002
VAIL Mike VALDES Marc VALDEZ Sergio 1986, VALERA (Nohamy VALERA (Nohamy VALENTINE, Ellis VANDER WAL, John VARGAS Claudio 19 VARGAS Claudio 19 VACOUEZ, Javier 19 VERNBLE, Max VERS, Dave VIDRO, Jose 19 VITIELLO, Joe 19 W (322)	.2003-04 198-2003 1984 .1996-97 197-2004 2003 2002
VAROS, CIGUIU VAROS, CIGUIU VAROBLE, Max VERES, Dave VIDRO, Jose 19 VITIELIO, Joe VOSBERG, Ed. W (32) WAINHOUSE, David	1984 1984 1986-97 2003 2002
VRNORS, CHAULD VRNARS, CHAULD VRNARLE, Max VERES, Dave VIDRO, Jose VIDRO, Jose VISBERG, Ed. W(32) WALKER, Larry WALKER, Larry WALKER, Tom. 1972-	
VANDAS, CHAUM VAROUEZ, Javier 19 VENBLE, Max	.2003-04 198-2003 1984 .1996-97 197-2004 2003 2002 1991 .1989-94 74, 1977 .1980-92
VANDAS, CHAUMO VAROUEZ, Javier 19 VENBLE, Max 9 VENBLE, Max 9 VIDRO, Jose 19 VITIELLO, Joe 9 VOSBERG, Ed. W (32) WAINHOUSE, David WALLACH, Larry WALLACH, Tim WALTON, Bruce WARTHEN, Dan	
VRNDS, CHOUND VRNDSE, CHOIND VRNDSE, May VRNDSE, Davie VIDRO, Jose WALTER, Carry WALTER, Clarry WALLER, Tom MALTER, Tom MARTIEN, Dan WARTIEN, D	.2003-04 198-2003
VRNDS, CHUND VRNDS, CHUND VRNBLE, Max VRAZQUEZ, Javier VRRS, Dave VIDRO, Jose IS WITELLO, Joe VOSBERG, Ed. WALVER, Larry WALKER, Larry WALLOH, Tim WALTON, Bruce WARTHEN, Dan WASHINGTON, U. L WASHINGTON, U. L WASLEWSKI, Gary WESSTER, Lenny. 1994 19	
VAROUS, Joseph 19 VENBLE, Max	
VANDAS, CHAUMA VAROUEZ, Javier 19 VENBLE, Max	.2003-04 1984-2003 .1984 1996-97 197-2004 2002 1991 1989-94 74, 1977 .1980-92 1993 1995 1969-70 96, 2000 .1985-88 .1969-70 1969-70
VANDAS, CHAUMA VAROAS, CHAUMA VAROAS	
VANDAS, CHAUMA VAROUEZ, Javier	
VAROAS, CHAUND VAROAS, CHAUND VAROAS, CHAUND VAROASE, CAN VAROASE, CAN VAROASE, CAN WALKER, Larry WALKER, Larry WALLOR, Tom MALTON, Bruce WARTHEN, Dan WASHINGTON, U, L WASLEWSKI, Gary WEBSTER, Lenny, 1994, 19 WEBSTER, Lenny, 1994, 19 WEBSTER, Mitch WEGNER, Mike WECHELAND, John WHITE, Jerrick WHITE, Gabe WHITE, Gabe WHITE, Gabe	
VANDAS, CHAUND VANDAS, CHAUND VANDAS, CHAUND VANDASE, CAN WALKER, Larry WALLOR, Tom WALLOR, Tom WALLOR, Tom WALLOR, Tom WASHINGTON, LU WASHINGTON, LU WASHINGTON, LU WASHENSKI, Gary WEBSTER, Mitch WEGERR, Mitch WEGERR, Mitch WETELAND, John WHITE, Gabe	
VANDAS, CHAUMA VAROAS, CHAUMA VAROAS	2003-04 1988-2003 1988-2003 1988-2003 1988-2003 1989-2003 2002 20
VANDAY, CHAUMA VAROUEZ, Javier VERRS, Dave VIDRO, Jose VIDRO, Jose VIDRO, Jose VIDRO, Jose WILLIO, Joe VOSBERG, Ed. WALVER, Tom WALVER, Tom WALVER, Tom WALTON, Bruce WARTHEN, Dan WASHINGTON, U. L WASLEWSKI, Gary WEBSTER, Lenny. 1994, 19 WEBSTER, Lenny. 1994, 19 WEBSTER, Chris. WELSH, Chris. WELSH, Chris. WELSH, Chris. WHITE, Gabe WHITE, Jerry WHITE, Jer	2003-04 988-2003 988-2003 988-2003 988-2003 988-2003 997-2004 997-2004 997-2004 997-2004 997-2004 997-2005 997-
VARUES, CHOUND VARUES, CHOIND VARUES, Davier VIDRO, Jose VIDRO, Jose VIDRO, Jose VIDRO, Jose VIDRO, Jose VIDRO, Jose WAINHOUSE, David WALKER, Com WALKER, Torm WALTON, Bruce WARTHEN, Dan WALTON, Bruce WARTHEN, Dan WASHINGTON, U.L WASLEWSKI, Gary WESSTER, Lenny WEBSTER, Lenny WEBSTER, Lenny WEBSTER, Lenny WESSTER, Chris. WEISH, Chris. WHITE, Darrick WHITE, Darrick WHITE, Gabe WHITE, Gabe WHITE, Gabe WHITE, Grondell WHITE, Grondell WHITE, Perrick WHITE, Grondell WHITE, Perrick WHITE, Perrick WHITE, Perrick WHITE, Perrick WHITE, Perrick WHITE, Perrick WHITE, Fondell WHITE, Fred WICKER, Floyd WICKERSON, Brad	2003-04 988-2003 988-2003 988-2003 988-2003 988-2003 9997-2004 9997-2004 9997-2004 9997-2004 9997-2005 999
VANDAS, CHAUND VARDAS, CHAUND VARDAS, CHAUND VARDASE, CHAUND VARDASE, CHAUND VARDASE, CHAUND VARDASE, CHAUND WALKER, Larry WALLOR, Tom MALTON, Bruce WARTHEN, Dan WASHINGTON, U, L WASLEWSKI, Gary WEBSTER, Lenny, 1994, 19 WEBSTER, LENNY, 1994, 19 WEBSTER, Mitch WEGNER, Mike WEGNER, Mike WEGNER, Mike WHIE, Jerry WHIE, Gabe WHIE, Jerry WHIE, Gred WICKER, Floyd WILKERSON, Brad WILLARD, Jerry WILLARD, JE	2003-04 (2003-04) (2003-04) (2003-04) (2003-04) (2003-04) (2003-05
VANDAY, CHOUND VARDAY, CHOUND VARDAY, CHOUND VARDAY, CHOUND VARDAY, CHOUND WALKER, Com WALKER, Com WALKER, Com WALTON, Bruce WARTHEN, Dan WALTON, Bruce WARTHEN, Dan WASHINGTON, U.I WASLEWSKI, Gary WESSTER, Lenny. 1994, 19 WESSTER, Lenny. 1994, 19 WESSTER, Cheny. 1994, 19 WESSTER, Chris. WETELAND, John WHITE, Gabe WHITE, Jerry WHITE, Gabe WHITE, Jerry WHITE, Grodell WHITELD, Fred WICKER, Floyd WIDGER, Chris. 19 WILLERD, Grodell WHITELD, Fred WHITE, Bordell WHITELD, Fred WHITE, Bordell WHITELD, Fred WHITE, Bordell WHITELD, Fred WHITE, RONGEL WILLEN, Frondell WHITER, Chris. 19 WILLERD, Grodell WHITER, Chris. 19 WILLERD, Grodell WHITER, Dan WILLERD, Fred W	2003-04 2003-0
VANDAY, CHAUMAY VAROAN, CHAUMAY VAROAN, CHAUMAY VAROAN, CHAUMAY VAROAN, CHAUMAY VAROAN, CHAUMAY WALKER, Larry WALKER, Tom	2003-04 98-2003 1.984 98-2003 1.984 98-2003 1.984 99-2004 99-2
VARUES, CHAUMAN CARROLL MARKEN CONTROLL MARKEN	2003-04 [98-2003
VAROAS, CABUND VAROAS, CABUND VAROAS, CABUND VERSE, Dave VIDRO, Jose VISES, Dave VIDRO, Jose VISES, David WALKER, Larry WALKER, Com MALKER, Com MALTON, Bruce WARTHEN, Dan WALTON, Bruce WARTHEN, Dan WASHINGTON, U. L WASLEWSKI, Gary WEESTER, Lenny, 1994, 19 WEBSTER, Mitch, WEESTER, Lenny, 1994, 19 WEBSTER, Mitch WEESTER, Mitch WEESTER, Lenny, 1994, 19 WEBSTER, Mitch WEESTER, Mitch WEESTER, Lenny, 1994, 19 WEBSTER, Mitch WEESTER, Lenny, 1994, 19 WEBSTER, Mitch WILLE, Gabe WHITE, Gabe WHITE, Gabe WILLE, Ford WILLERSON, Brad WILLAMS, Kenny WILLAMS, Kenny WILLAMS, Earl WILLIAMS, Earl	2003-04 98-2003 1984 1996-97 1996-97 2002 2002 1991 1991 1998-94 1998-94 1988-98 1988-98 1988-98 1988-98 1988-98 1988-98 1988-98 1988-98 1988-98 1988-98 1988-98 1988-98 1988-98 1988-98 1988-98 1988-98 1988-98 1989-98 1988-88
VANDAY, CHAUMA VAROAN, CHAUMA VAROAN, CHAUMA VAROAN, CHAUMA VAROAN, CHAUMA WALKER, Com WALKER, Com WALKER, Com WALKER, Com WALTON, Bruce WARTHEN, Dan WALTON, Bruce WARTHEN, Dan WARTHEN, Com WHITE,	2003-04 [1996-97] 1998-2003 [1988 [1996-97] 1997-2004 [1996-97] 2002 [1996-97] 1989-94 [1996-97] 1989-94 [1996-97] 1985-94 [1997-97] 1985-98 [1997-97] 1985-98 [1998-97] 1985-98 [1998-97] 1985-98 [1998-97] 1985-98 [1998-97] 1985-98 [1998-97] 1985-98 [1998-97] 1985-98 [1998-97] 1985-98 [1998-97] 1985-98 [1998-97] 1985-98 [1998-97] 1985-98 [1998-97] 1985-98 [1998-97]
VARUAS, CHAULD VARUAS, CHAULD VARUAS, CHAULD VARUAS, CHAULD VARUAS, CHAULD WARREN, Larry WALLER, Larry WALLER, Larry WALLER, Tom. 1972- WALLER, Tom. 1972- WALLER, Tom. 1972- WALLER, Larry WALLER, Dan WALLER, Larry WALLER, Dan WESSTER, Lenny. 1994, 19 WESSTER, Lenny. 1994, 19 WESSTER, Lenny. 1994, 19 WESSTER, Chris. WELSH, Chris. WELSH, Chris. WELSH, Chris. WELSH, Chris. WELSH, Chris. WHITE, Gabe WHITE, Larry WHILE, Borry WHILE, Borry WHILE, Borry WHILE, MALLER, Larry	2003-04 988-2003 1984 1996-97 1997-2004 2002 2002 2002 1989-94 74, 1977, 1980-92 1985-94 1985-94 1985-94 1985-94 1985-94 1985-94 1985-94 1985-94 1992-94 1992-94 1997-07 1998-98 1
WAINHOUSE, David WAIKER, Larry WALKER, Larry WALKER, Tom	
WAINHOUSE, David WAIKER, Larry WALKER, Larry WALKER, Tom	
WAINHOUSE, David WAIKER, Larry WALKER, Larry WALKER, Tom	
VARUES, CHAULD VARUES, CHAULD VARUES, Davier VIDRO, Jose VIDRO, Jose VIDRO, Jose VIDRO, Jose VIDRO, Jose VIDRO, Jose WAINHOUSE, David WALKER, Com WALKER, Com WALKER, Com WALTON, Bruce WARTHEN, Dan WALTON, Bruce WARTHEN, Dan WARTHEN, Dan WASHINGTON, U. L WASLEWSKI, Gary WEBSTER, Lenny. 1994, 19 WEBSTER, Lenny. 1994, 19 WEBSTER, Chris. WELSH, Chris. WELSH, Chris. WELSH, Chris. WELSH, Chris. WHITE Gabe WHITE, Jerry WHITE Ford WILLERSON, Brad WILLERSON, Brad WILLERSON, Brad WILLARD, Jerry WILLARD, Je	

ZEILE. Todd	2003
MANAGERS (11)	
ALOU, Felipe	.1992-01
FANNING, Jim1981-	82, 1984
FOX, Charlie	1976
MAUCH Cone	1000 76
MAUCH, Gene	2002-73
RODGERS. Buck	.1985-91
ROBINSON, FRANK RODGERS, Buck RUNNELLS, Tom. TORBORG, Jeff VIRDON, Bill WILLIAMS, Dick	.1991-92
TORBORG, Jeff	2001
VIRDUN, Bill	.1983-84
	.13//-01
COACHES (64)	2002.04
ACTA, Manny	84. 1992
ADMODEDO D	2000 01
ARNOBERG, BIAU ARSENAULT, Pierre BEARNARTH, Larry 1976, BOROS, Steve BRAGAN, Jimmy RRFWER Jim	.1992-01
ROROS Stove	1981-82
BRAGAN limmy	.1970-72
BREWER, Jim	.1977-79
BRISTOL, Dave	.1973-75
CARRION, Leonel	.1987-88
BREWER, Jim BRISTOL, Dave CARRION, Leonel CISCO, Galen	2000-84
00%, 3011	10 0001.
CUELLAR, BODBY. DEMARS, Billy. DOBY, LATRY. GARDNER, Billy. GEBHARD, Bob GLYNN, Gene. GIIII I FN Ozzie	.1982-84
DOBY, Larry1971-	73, 1976
GARDNER, Billy	.1977-78
GEBHARD, Bob	1982
CIIII FN Ozzio	2001
HANGEN D	1005.00
HARPER, Tommy	.1990-99
HILL, Perry	.2000-01
HRINIAK, Walt	.1974-75
JUHNSUN, IIII	1002
HANSEN, KON	1992-96
KIM, WendellLANDESTOY, Rafael	2002
LANDESTUT, RATABL	1969-91
LOWREY, Peanuts MACHA, Ken	.1987-91
MACKANIN, Pete	.1997-00
MANUEL. Jerry	.1991-96
McLISH, Cal	.1969-/5
McRAF Hal	1990-91
MILLS, Brad	
	2003
MOORE, Jackie	2003 .1987-89
MOORE, Jackie	2003 .1987-89 .2002-04
MCCRAW, Tom MCCRAW, Tom MCRAE, Hal. MILLS, Brad. MOORE, Jackie. MORALES, Jerry. MULLIN, Pat. MATAIL Deb.	2003 .1987-89 .2002-04 .1979-81
MOORE, Jackie MORALES, Jerry MULLIN, Pat NATAL, Bob NIXON, Russ	2003 .1987-89 .2002-04 .1979-81 .2002-04 .1984-85
MOORE, Jackie. MORALES, Jerry. MULLIN, Pat. NATAL, Bob. NIXON, Russ. OLDIS, Bob.	2003 .1987-89 .2002-04 .1979-81 .2002-04 .1984-85 1969
NIXON, Russ OLDIS, Bob	.2002-04 .1984-85 1969
NATIVE, DOU NIXON, RUSS OLDIS, Bob PICHÉ, Ron POLE, Dick PUUOLS, Luis RAPP, Vern RAYMOND, Claude RENICK, Rick	
NATIVE, DOU NIXON, RUSS OLDIS, Bob PICHÉ, Ron POLE, Dick PUUOLS, Luis RAPP, Vern RAYMOND, Claude RENICK, Rick	
NATIVE, DOU NIXON, RUSS OLDIS, Bob PICHÉ, Ron POLE, Dick PUUOLS, Luis RAPP, Vern RAYMOND, Claude RENICK, Rick	
NATIVE, DOU NIXON, RUSS OLDIS, Bob PICHÉ, Ron POLE, Dick PUUOLS, Luis RAPP, Vern RAYMOND, Claude RENICK, Rick	
NATIVE, DOU NIXON, RUSS OLDIS, Bob PICHÉ, Ron POLE, Dick PUUOLS, Luis RAPP, Vern RAYMOND, Claude RENICK, Rick	
NATIVE, DOU NIXON, RUSS OLDIS, Bob PICHÉ, Ron POLE, Dick PUUOLS, Luis RAPP, Vern RAYMOND, Claude RENICK, Rick	
INITIAL, DOU INIXON, RUSS OLDIS, Bob PICHÉ, Ron POLE, Dick PUIJOLS, Luis RAPP, Vern RAYMOND, Claude RENICK, Rick RENICK, LIMI SERVER, RICK RENICK RENIC	.1984-85 .1984-85 1969 1976 2002 .1993-00 .1979-83 .2002-04 .86, 2001 2004 .2000-01 .1974-75 1989 .2003-04 .1995-98
INITIAL, DOU INIXON, RUSS OLDIS, Bob PICHÉ, Ron POLE, Dick PUIJOLS, Luis RAPP Vern RAYMOND, Claude RENICK, Rick RENICK, LIMI SERVERY, WORT STACK, Jim VERNON, Mickey	.1984-85 .1984-85 1969 1976 2002 .1993-00 .1979-83 .2002-04 .86, 2001 2004 .2000-01 .1974-75 1989 .2003-04 .1995-98
INITIAL, DOU INIXON, RUSS OLDIS, Bob PICHÉ, Ron POLE, Dick PUIJOLS, Luis RAPP Vern RAYMOND, Claude RENICK, Rick RENICK, LIMI SERVERY, WORT STACK, Jim VERNON, Mickey	.1984-85 .1984-85 1969 1976 2002 .1993-00 .1979-83 .2002-04 .86, 2001 2004 .2000-01 .1974-75 1989 .2003-04 .1995-98
NINCH, BOUS NIXON, RUSS OLDIS, Bob PICHÉ, Ron. POLE, Dick. PUJUIS, Luis. RAPP, Wen RAYMOND, Claude RENICK, Rick. 1985- RODRIGUEZ, Eddie ROESSLER, Pat RUNNELLS, Tom SHERRY, Norm SHIDER, Duke SPARKS, Joe ST CLAIRE, Randy TRACY, Jim VERNON, Mickey VIRGIL, Ozzie WARD, Jay. WILLIAMS, Dick.	.1984-85196919762002 .1979-83 .2002-04 .86, 20012004 .2004-2000-01 .1990-91 .1974-751989 .2003-04 .1995-98 .1977-78 .1976-81
NINCH, BOUS NIXON, RUSS OLDIS, Bob PICHÉ, Ron. POLE, Dick. PUJUIS, Luis. RAPP, Wen RAYMOND, Claude RENICK, Rick. 1985- RODRIGUEZ, Eddie ROESSLER, Pat RUNNELLS, Tom SHERRY, Norm SHIDER, Duke SPARKS, Joe ST CLAIRE, Randy TRACY, Jim VERNON, Mickey VIRGIL, Ozzie WARD, Jay. WILLIAMS, Dick.	.1984-85196919762002 .1979-83 .2002-04 .86, 20012004 .2004-2000-01 .1990-91 .1974-751989 .2003-04 .1995-98 .1977-78 .1976-81
NINCH, BOUS NIXON, RUSS OLDIS, Bob PICHÉ, Ron. POLE, Dick. PUJUIS, Luis. RAPP, Wen RAYMOND, Claude RENICK, Rick. 1985- RODRIGUEZ, Eddie ROESSLER, Pat RUNNELLS, Tom SHERRY, Norm SHIDER, Duke SPARKS, Joe ST CLAIRE, Randy TRACY, Jim VERNON, Mickey VIRGIL, Ozzie WARD, Jay. WILLIAMS, Dick.	.1984-85196919762002 .1979-83 .2002-04 .86, 20012004 .2004-2000-01 .1990-91 .1974-751989 .2003-04 .1995-98 .1977-78 .1976-81
INITIAL, DOU INIXON, RUSS OLDIS, Bob PICHÉ, Ron POLE, Dick PUIJOLS, Luis RAPP Vern RAYMOND, Claude RENICK, Rick RENICK, LIMI SERVERY, WORT STACK, Jim VERNON, Mickey	.1984-85196919762002 .1979-83 .2002-04 .86, 20012004 .2004-2000-01 .1990-91 .1974-751989 .2003-04 .1995-98 .1977-78 .1976-81
NINCH, BOUS NIXON, RUSS OLDIS, Bob PICHÉ, Ron. POLE, Dick. PUJUIS, Luis. RAPP, Wen RAYMOND, Claude RENICK, Rick. 1985- RODRIGUEZ, Eddie ROESSLER, Pat RUNNELLS, Tom SHERRY, Norm SHIDER, Duke SPARKS, Joe ST CLAIRE, Randy TRACY, Jim VERNON, Mickey VIRGIL, Ozzie WARD, Jay. WILLIAMS, Dick.	.1984-85196919762002 .1979-83 .2002-04 .86, 20012004 .2004-2000-01 .1990-91 .1974-751989 .2003-04 .1995-98 .1977-78 .1976-81

FR	ANCHISE NATIONAL LEAGUE ALL-ST	ARS			
YEAR	PLAYER(S) ALL-STAR	GAME SITE	YEAR	PLAYER(S) ALL-STAR	GAME SITE
1969	Rusty Staub (OF)	WAS	1995	Carlos Perez (LHP)	TEX
1970	Rusty Staub (OF)	CIN	1996	Mark Grudzielanek (2B), Pedro Martinez (RHP),	
1971	Rusty Staub (OF)	DET		Henry Rodriguez (OF)	PHI
1972	Bill Stoneman (RHP)	ATL	1997	Pedro Martinez (RHP)	CLE
1973	Ron Fairly (1B)	KCR	1998	Ugueth Urbina (RHP)	COL
1974	Steve Rogers (RHP)	PIT	1999	Vladimir Guerrero (OF)	B0S
1975	Gary Carter (C)	MIL	2000	Vladimir Guerrero* (OF), Jose Vidro (2B)	ATL
1976	Woodie Fryman (LHP)	PHI	2001	Vladimir Guerrero (OF)	SEA
1977	Ellis Valentine (RHP)	NYY	2002	Vladimir Guerrero* (OF), Jose Vidro* (2B)	MIL
1978	Ross Grimsley (LHP), Steve Rogers (RHP)	SDP	2003	Jose Vidro* (2B)	CWS
1979	Gary Carter (C), Larry Parrish (3B), Steve Rogers (RHP)	SEA	2004	Livan Hernandez (RHP)	H0U
1980	Gary Carter (C)	LAD	2005	Livan Hernandez (RHP), Chad Cordero (RHP)	DET
1981	Gary Carter* (C, MVP), Andre Dawson* (OF), Tim Raines (OF)	CLE	2006	Alfonso Soriano* (LF)	PIT
1982	Gary Carter* (C), Andre Dawson * (OF), Al Oliver (1B),		2007	Dmitri Young (1B)	SFG
	Tim Raines* (OF), Steve Rogers* (RHP)	MON	2008	Cristian Guzman (SS)	NYY
1983	Gary Carter* (C), Andre Dawson* (OF), Al Oliver (1B),		2009	Ryan Zimmerman (3B)	STL
	Tim Raines* (OF), Steve Rogers (RHP)	CWS	2010	Matt Capps (RHP)	LAA
1984	Gary Carter* (C, MVP), Charlie Lea* (RHP),		2011	Tyler Clippard (RHP)	ARI
	Tim Raines (OF), Tim Wallach (3B)	SFG	2012	Gio Gonzalez (LHP), Bryce Harper (OF),	
1985	Tim Raines (OF), Jeff Reardon (RHP), Tim Wallach (3B)	MIN		Stephen Strasburg (RHP), Ian Desmond (SS)	KCR
1986	Hubie Brooks (SS), Tim Raines (OF), Jeff Reardon (RHP)	HOU	2013	Bryce Harper* (OF), Jordan Zimmermann (RHP)	NYM
1987	Hubie Brooks (SS), Tim Raines (OF, MVP), Tim Wallach (3B)	OAK	2014	Tyler Clippard (RHP), Jordan Zimmermann (RHP)	MIN
1988	Andrés Galarraga (1B)	CIN	2015	Bryce Harper* (OF), Max Scherzer (RHP)	CIN
1989	Tim Burke (RHP), Tim Wallach (3B)	CAL	2016	Bryce Harper* (OF), Daniel Murphy (2B), Wilson Ramos (C),	
1990	Dennis Martinez (RHP), Tim Wallach (3B)	CHI		Max Scherzer (RHP), Stephen Strasburg (RHP)	SDP
1991	Ivan Calderon (OF), Dennis Martinez (RHP)	TOR	2017	Bryce Harper* (OF), Daniel Murphy* (2B), Ryan Zimmerman*	(1B),
1992	Dennis Martinez (RHP), Larry Walker (OF)	SDP		Max Scherzer* (RHP), Stephen Strasburg (RHP)	MIA
1993	Marquis Grissom* (OF)	BAL	2018	Bryce Harper* (OF), Max Scherzer* (RHP), Sean Doolittle (LHP))WSH
1994	Moises Alou (OF), Wil Cordero (SS), Darrin Fletcher (C),		2019	Max Scherzer (RHP), Anthony Rendon (3B)	CLE

* — National League All-Star starter

.PIT

EXPUS	PLAYEKS	OF THE Y	EAK (BBWAA)

Marquis Grissom* (OF), Ken Hill (RHP) ...

	/ER(S)	STATS
Rust	ty Staub (OF)	
Carl	Morton (RHP)	18-11, 3.60 ERA
Ron	Hunt (RHP)	
Mike	Marshall (RHP)	14-8, 18 SV, 1.78 ERA
Mike	Marshall (RHP)	14-11, 31 SV, 2.66 ERA
Willi	e Davis (0F)	
Gary	Carter (C)	
	die Fryman (LHP)	
	Carter (C)	
	Grimsley (LHP)	
	y Parrish (3B)	
	Carter (C)	
Andı	re Dawson (OF)	302—24—64
	liver (1B)	
Co-N	MVP Andre Dawson (OF)	299—32—113
Co-N	MVP Tim Raines (OF)	.298-11-71, 90 SB
	Carter*† (C)	
	Raines (OF)	
	Raines (OF)	

		4
YEAR	PLAYER(S)	STATS
1987	Tim Wallach (3B)	298—26—123
1988	Andrés Galarraga (1B)	
1989	Tim Wallach (3B)	
1990	Tim Wallach (3B)	
1991	Dennis Martinez (RHP)	14-11, 2.39
1992	Larry Walker (OF)	
1993	Marquis Grissom (OF)	298—19—85, 53
1994	Moises Alou (OF)	
1995	David Segui (1B)	
1996	Henry Rodriguez (OF)	
1997	Pedro Martinez (RHP)	17-8, 1.90
1998	Vladimir Guerrero (OF)	
1999	Vladimir Guerrero (OF)	
2000	Vladimir Guerrero (OF)	
2001	Orlando Cabrera (OF)	276—14—96, 19 SB
2002	Vladimir Guerrero (OF)	336—39—111, 40 SB
2003	Orlando Cabrera (OF)	
2004	Brad Wilkerson (OF/1B)	

FRANCHSE (MONTREAL/WASHINGTON) INDIVIDUAL AWARDS

YEAR	PLAYER STATS
2015	Bryce Harper
NATI	ONAL LEAGUE CY YOUNG AWARD
YEAR	PLAYER STATS
1997	Pedro Martinez
2016	Max Scherzer
2017	Max Scherzer
290	

NATIONAL LEAGUE MOST VALUABLE PLAYER AWARD

NATIONAL LEAGUE MANAGER OF THE YEAR AWARD		
YEAR	MANAGER	AWARDED BY
1973	Gene Mauch	AP
1979	Dick Williams	AP
1987	Buck Rogers	BBWAA
1994	Felipe Alou (MLB Manager of the Year)	AP
	Felipe Alou (NL Manager of the Year)	BBWAA
2012	Davey Johnson	BBWAA
2014	Matt Williams	BBWAA

FRANCHSE (MONTREAL/WASHINGTON) INDIVIDUAL AWARDS (CONTINUED)

NATI	NATIONAL LEAGUE ROOKIE OF THE YEAR AWARD		
YEAR	PLAYER	STATS	
1970	Carl Morton	18-11, 3.60 ERA	
1977	Andre Dawson	.282, 19 HR, 65 RBI	
2012	Bryce Harper	.270, 22 HR, 59 RBI	

NATIO	ONAL LEAGUE HANK AARON AWARD	
YEAR	PLAYER	AWARDED BY
2015	Bryce Harper (OF)	Major League Baseball

EXEC	UTIVE OF THE YEAR AV	/ARD
YEAR	EXECUTVE	AWARDED BY
2012	Mike Rizzo (GM)	Boston Chapter of the BBWAA
2019	Mike Rizzo (GM)	Basball America
2019	Mike Rizzo (GM)	Boston Chapter of the BBWAA

POSTSEASON		
YEAR	PLAYER	ROUND
2019	Howie Kendrick National League Cha	ampionship Series MVP
2019	Stephen Strasburg	World Series MVP

HEART	AND HUSTLE AWARD	
YEAR	PLAYER	AWARDED BY
2019	Howie Kendrick	MLB Players Alumni Association

NATIO	NATIONAL LEAGUE COMEBACK PLAYER OF THE YEAR		
YEAR	PLAYER STATS		
2007	Dmitri Young (MLB)320, 38 2B, 13 HR, 74 RBI, .378 OBP		
2016	Anthony Rendon (MLB)270, 38 2B, 20 HR, 85 RBI, .348 OBP		
2017	Ryan Zimmerman (MLBPA) 303, 33 2B, 36 HR, 108 RBI, .573 SLG		

MLBPA PLAYERS CHOICE AWARDS		
YEAR	PLAYER(S)	AWARD
1997	Pedro Martinez	NL Most Outstanding Pitcher
2007	Dimitri Young	NL Comeback Player of the Year
2015	Bryce Harper	NL Most Outstanding Player
2016	Daniel Murphy	NL Most Outstanding Player
2017		NL Most Outstanding Pitcher
2017		NL Comeback Player of the Year
2019	Anthony Rendon	NL Most Outstanding Player

TOPPS MLB ROOKIE ALL-STAR TEAM		
YEAR	PLAYER(S) STATS	
2006	Ryan Zimmerman287, 47 2B, 3 3B, 20 HR, 110 RBI	
2008	John Lannan9-15, 3.91 ERA, 117 K	
2010	Stephen Strasburg5-3, 2.91 ERA, 92 K	
2011	Danny Espinosa236, 29 2B, 5 3B, 21 HR, 66 RBI, 17 SB	
2012	Bryce Harper270, 26 2B, 9 3B, 22 HR, 59 RBI, 18 SB	
	Steve Lombardozzi273, 16 2B, 3 3B, 3 HR, 27 RBI	
2016	Trea Turner	
2018	Juan Soto	
2019	Victor Robles255, 33 2B, 3 3B, 17 HR, 65 RBI, 28 SB, 86 R	

TON	CONIGLIARO AWARD	
YEAR	PLAYER	AWARDED BY
2014	Wilson Ramos (C)	Boston Chapter of the BBWAA

LOUI	SVILLE SLUGGER SILVER SLUGGERS	
YEAR	PLAYER(S)	STATS
1980	Andre Dawson (OF)	
1981	Andre Dawson (OF)	
	Gary Carter (C)	
1982	Gary Carter (C)	
	Al Oliver (1B)	
1983	Andre Dawson (OF)	
1984	Gary Carter (C)	294, 27 HR, 106 RB
1985	Tim Wallach (3B)	
	Hubie Brooks (SS)	269, 13 HR, 100 RB
1986	Hubie Brooks (SS)	
	Tim Raines (OF)	
1987	Tim Wallach (3B)	298, 26 HR, 123 RB
1988	Andres Galarraga (1B)	302, 29 HR, 92 RB
1992	Larry Walker (OF)	301, 23 HR, 93 RB
1994	Wil Cordero (SS)	294, 15 HR, 63 RB
	Moises Alou (OF)	339, 22 HR, 78 RB
1999	Vladimir Guerrero (OF)	316, 42 HR, 131 RBI RB
2000	Vladimir Guerrero (OF)	
2002	Vladimir Guerrero (OF)	336, 39 HR, 111, 40 SE
2003	Orlando Cabrera (SS)	297, 17 HR, 80 RB
2004	Livan Hernandez (P)	
2006	Alfonso Soriano (OF)	.277, 46 HR, 95 RBI, 41 SB
2009	Ryan Zimmerman (3B)	
2010	Ryan Zimmerman (3B)	307, 25 HR, 85 RB
2012	lan Desmond (SS)	
	Adam LaRoche (1B)	271, 33 HR, 100 RB
	Stephen Strasburg (RHP)	
2013	lan Desmond (SS)	280, 20 HR, 80 RB
2014	lan Desmond (SS)	255, 24 HR, 91 RB
	Anthony Rendon (3B)	
2015	Bryce Harper (OF)	
2016	Daniel Murphy (2B)	
	Wilson Ramos (C)	
2017	Daniel Murphy (2B)	
2019	Anthony Rendon (3B)	
		, , , , ,

YEAR	PLAYER(S)	POSITIO
1973	Mike Jorgensen	
1978	Ellis Valentine	
1980	Gary Carter	
	Andre Dawson	
1981	Gary Carter	
	Andre Dawson	
1982	Gary Carter	
	Andre Dawson	
1983	Andre Dawson	
1984	Andre Dawson	
1985	Andre Dawson	
	Tim Wallach	3
1988	Tim Wallach	3
1989	Andres Galarraga	
1990	Tim Wallach	
	Andres Galarraga	
1992	Larry Walker	(
1993	Larry Walker	
	Marquis Grisson	(
1994	Marquis Grisson	
2001	Orlando Cabrera	
2009	Ryan Zimmerman	3
2012	Adam LaRoche	

I	UNN	AL S	EASO	N SER	IES														
VP	ARI HOME	IZONA ROAD	TOTAL	VD	ATL HOME	ANTA ROAD	TOTAL	VD	CHICA HOME	I GO (NL) Road	TOTAL	VP	CIN:	CINNATI ROAD	TOTAL	VI	<i>C</i>	OLORADO E ROAD	TOTAL
YR 69 70 71 72 73 74 75 76 77	_	_	_	YR 69 70 71 72 73 74 75 76 77	1-5 3-3 2-4	3-3 3-3 3-3	4-8 6-6 5-7	YR '69 '70	4-5 3-6 5-4	4-3 2-7	8-10 5-13 10-8	YR 69 70 71 72 73 74 75 76	4-2 3-3 3-3	0-6 2-4 2-4	4-8 5-7 5-7	YF 76 77 77 77 77 77	9 – 0 –		_
71 72 73	=		=	71 72 73	2-4 4-2 3-3 2-4	3-3 4-2 3-3 1-5	8-4 6-6	'71 '72 '73	5-4 2-4 7-2 6-3	5-4 3-6 2-7 7-2	5-10 9-9 13-5	'72 '73	3-3 1-5 3-3 2-4	2-4 3-3 1-5 4-2	4-8 4-8	7	1 - 22 - 33 - 44 - 55 - 66 - 77 - 88 -		
'74 '75 '76	Ξ	Ξ	Ξ	'74 '75 '76	2-4 3-3 2-4	1-5	3-9 4-8 4-8	'72 '73 '74 '75 '76 '77	6-3 6-3 3-6 3-6	7-2 3-6 4-5	13-5 9-9 7-11	'74 '75 '76	2-4 3-3 1-5 2-4	4-2 1-5 2-4 3-3	6-6 4-8 3-9 5-7	'7. '7.	4 – 5 –	Ξ	Ξ
77 78 79	=	_	= = = = = = = = = = = = = = = = = = = =	'77 '78	5-1 4-2	2-4 1-5 3-3 3-1	6-6 7-5 9-1	'77 '78	3-6 5-4 8-1	5-4 6-3	8-10 11-7	'77 '78	2-4 1-5 5-1	3-3	4-8	7	7 – 8 –	=	=
.80				'80 '81	6-0 5-1 5-1	2-4 2-2 4-2 3-3	/-5	'80 '81	7-2 4-1 4-5 6-3	4-5 5-4 3-3 8-1 5-4	12-6 12-6 7-4	'80 '81	5-1 3-0	1-5 4-2 1-5	6-6 9-3 4-5 8-4 8-4	'8 '8			Ξ
'81 '82 '83 '84			\equiv	'82 '83 '84	5-1 3-3 2-4 3-3	4-2 3-3 4-2	7-3 7-5 5-7 7-5 9-3 7-4	'82 '83 '84	4-5 6-3 5-4	2-6	12-6 11-7 7-10	'82 '83 '84	4-2 3-3 3-3	1-5 4-2 5-1 2-4 2-4 3-3	8-4 8-4 5-7	77 77 8 8 8 8 8 8 8 8 8 8 8 8 8 8 8 8 8	0 - 1 - 2 - 3 - 4 - 5 - 6 - 7 - 8 - 9 -	Ξ	Ξ
'84 '85 '86 '87 '88 '89	Ξ	Ξ	\equiv	'85 '86 '87	3-3 5-1 3-2 5-1	4-2 4-2 4-2 4-2	9-3 7-4 9-3	'85 '86 '87	5-4 5-4 5-4	6-3 5-4 5-4 4-5 3-6	11-7 10-8 8-10	'85 '86 '87	2-4 2-4 3-3	2-4 3-3 3-3	5-7 4-8 5-7 6-6 7-5 8-4	'8 '8	5 – 6 – 7 –	Ξ	=
'88 '89 '90				78 79 80 81 82 83 84 85 86 87 88 89	5-1 4-2 4-2 1-5	4-2 4-2 2-4	9-3 8-4 6-6	78 799 80 81 82 83 84 85 86 87 88 89 90 91	3-6 5-4 5-4 4-5	4-5 3-6 3-6	9-9 8-10 7-11	78 799 80 81 82 83 84 85 86 87 88 89 90 91 92 93 94	5-1 3-2 3-3 3-4 3-3 3-1 2-4 3-3 3-1 2-4 4-2 1-2 1-5 1-2 1-2	3-3 4-2 3-3	7-5 8-4 3-9	'8 '8			=
'91 '92	=	=	Ξ	'91 '92	5-1 3-3	5-1 2-4 5-1	6-6 7-5 8-4	'91 '92	1-5 7-2	6-5 4-5	7-10 11-7	91 92	4-2 3-3	1-5 2-4 4-2	6-6 7-5	·9	0 - 1 - 2 - 3 5- 4 2-		Ξ
'93 '94 '95	Ξ	Ξ	Ξ	'93 '94 '95	2-4 2-1 2-5	3-3 3-3 2-4	5-7 5-4 4-9	'93 '94 '95	5-2 1-2 3-0	3-3-1 3-0 2-3	8-5-1 4-2 5-3	'94 '95	4-2 1-2 2-4	4-2 1-2 2-4	6-6 7-5 8-4 2-4 4-8	'9 '9 '9	5 1-	3 0-4	9-3 2-4 1-7
'96 '97 '98	5-1 1-2	 2-1	7-2	'96 '97 '98 '99 '00 '01	2-4 1-5 4-2	1-6 1-5 2-4 2-4	3-10 2-10 6-6	'96 '97 '98 '99 '00 '01	4-2 6-0 2-1 2-1	2-4 1-4 0-6	6-6 7-4 2-7	'96 '97 '98 '99 '00	5-1 2-4 1-5	4-2 3-2 0-3 1-2	9-3 5-6 1-8	.0 .9 .9 .9	6 5- 7 1- 8 2-	1 4-2 4 3-3 4 0-3	9-3 4-7 2-7
199 100 101	1-2 3-3 1-2	2-1 2-4 2-1 2-1	3-6 5-4 3-3	'99 '00	2-5 2-4 2-8	2-4 5-2 4-5	4-9 7-6 6-13	'99 '00	2-1 4-2 1-2	3-1 1-2 2-1	5-2 5-4 3-3	'99 '00	2-2 0-3 1-2	1-2 3-3 1-2	3-4 3-6 2-4	'9	8 2- 9 1- 0 2- 1 2-	2 2-4 4 0-3 2 2-1	3-6 2-7 4-3
'02 '03	2-1 2-1	0-3 0-3	2-4 2-4	102 103	3-6 3-7 2-7 5-4	3-7 4-5	6-13 7-12	02 03	2-1 2-1	1-2 1-2	3-3 3-3 3-3	102 103	3-0 2-1	2-1 2-1	5-1 4-2	0.0	2 1- 3 2- 4 2- 5 1-	2 1-2 1 2-2	2-4 4-3
05 06	3-0 3-0	0-3 0-3 3-0 1-2 2-1 1-2 1-2	4-2 5-1	05 06	1-5	5-2 4-5 3-7 4-5 2-8 4-6 4-5 2-7 5-4	4-15 9-10 8-10	'05 '06	2-1 2-1 1-2 2-1 3-0 1-3 2-1	3-0 1-2		'05 '06	3-0 2-1 1-2 1-2 0-3 3-0 3-0	2-1 2-1 1-2 0-3 1-2 3-1 0-4	1-5 1-5	,0	5 1- 6 0-	1	4-2 0-8
02 03 04 05 06 07 08 09	2-1 2-1 3-0 3-0 3-0 0-4 1-2 3-0 2-1 1-3	1-2 1-2 2-1	3-6 5-4 2-4 6-0 4-2 5-1 1-6 2-4 5-1 3-5 4-2	02 03 04 05 06 07 08 09 10 11 12 13	5-4 7-2 4-5	2-7 5-4 4-5	7-11 12-6 8-10	02 03 04 05 06 07 07 08 09 110 111 12 13 14 15 16	1-3 2-1 0-4	1-2 1-2 2-1 3-0 1-2 0-3 1-2 2-1 2-1 1-2	4-2 1-6 3-3 2-5	'02 '03 '04 '05 '06 '07 '08 '09 '10 '11 '12 '13	3-0 3-0 1-2	3-1 0-4 3-1	5-1 4-2 2-4 1-5 1-5 6-1 3-4 4-3 3-4 2-4 5-2 4-3	'00 '00 '00 '00 '00 '11 '11 '11 '11	6 0- 7 3- 8 0- 9 0-	1 0-3 3 3-1 3 0-3	3-4 3-4 0-6
'10 '11 '12 '13	2-1 1-3 2-1	2-1 2-2 2-2 2-1 2-1 2-1 2-1 3-0 2-1	4-3 3-5 4-2	'10 '11 '12	4-5 6-3 5-4 5-4 2-7	4-5 4-5 4-5 5-4	10-8 9-9 10-8 6-13	'10 '11 '12	0-4 0-3 3-1 4-0 1-2	2-1 1-2 2-1	2-5 2-4 4-3 6-1	'10 '11 '12	1-2 1-2 2-1 3-1 3-1 1-2 1-2	3-1 2-2 0-3 2-1 1-2	3-4 2-4 5-2	1	9 0- 0 2- 1 1- 2 1- 3 2-	2 1-3 2 2-2 2 2-2	3-5 3-4 3-4
.14	2-1 2-1 4-0 2-2	2-1 2-1 2-1	6-1	13 14	2-7 5-5 10-0	4-6 3-6 4-5	6-13 8-11 14-5	'13 '14 '15	2-1	2-1 3-1 2-2	4-3 4-3 3-4	'14	3-1 1-2	2-1	4-3 3-3 1-5	1	3 2- 4 3- 5 1-	2 2-1 0 2-1 2 2-1	4-3 5-1 3-3
15 16 17 18 19	2-2 2-2 2-1 1-2	3-0 2-1 4-0	4-3 5-2 4-2	15 16 17	9-1 4-6	6-3 6-3	15-4 10-9 9-10	'16 '17	1-3 2-1 2-2 2-2	2-1 0-4 2-1 1-2	2-5 4-3	15 16 17 18	3-1 2-1 3-1	0-3 1-2 4-0 3-0	4-3 6-1	1 1 1 1 1	5 1- 6 1- 7 1- 8 1-	3 0-3 2 1-3 2 2-2 2 2-2 2 2-1 0 2-1 2 1-2 3-1 1 1-2	93 34 113 34 42 42 42 43 34 43 34 43 35 89-113 88-113
TOT	2-2 47-31	1-2 40-32	5-2 3-4 87-63	118 119 101	5-4 3-6 189-178	4-6 5-5 168-199	8-11 357-377	118 119 TOT	1-2	3-0 50-162-1 3	3-4 4-2 22-297-1	19 TOT	3-0 124-118	2-1 108-136	6-1 5-1 232-254	.1 10	9 3- IT 46-5	1 1-2 7 43-58	4-3 89-115
70s 80s 90s 00s	6-3 21-13 20-15	4-5 14-16 22-11	10-8 35-29 42-26	70s 80s 90s 00s	34-26 39-20 24-35	24-34 33-25 26-35 37-54 45-48	58-60 72-45 50-70	70s 80s 90s 00s	48-39 49-37 35-20 18-17 18-17	41-49 46-40 27-37 14-16 18-15	89-88 95-77 62-57-1	70s 80s 90s	24-36 33-24 26-29	22-38 31-29 22-28 16-20 17-15	46-74 64-53 48-57 31-35 39-27	70 80 90 00	ls – ls 17-1	6 13-21 3 13-20 8 17-17	30-37 26-43 33-35
10s Nats	20-15	22-11	42-26	10s	37-52 54-40	45-48	74-106 99-88	10s	10-17	10 15	32"33	003	15-15 22-12	10"20	31"33		3 13"2	0 17 17	33-35
Mats	30-21	29-19	59-40	Nats	79-60	64-75	143-135	Nats	26-26	25-23	32-33 36-32 51-49	00s 10s Nats	30-19	17-15 24-26	39-27 54-45	10 Na	its 20-3	1 23-28	43-39
	I NS ANG	29-19 Geles (N Road	59-40 (L) TOTAL	Nats	79-60	64-75 IAMI ROAD	143-135 TOTAL	Nats	26-26	25-23 VAUKEE ROAD	36-32 51-49	Nats	30-19 NEW 1	24-26 York (Ni	54-45 (.) TOTAL	Na	its 20-3 <i>PHI</i>	1 23-28 <i>Ladelphi</i> E Road	A TOTAL
	LOS ANG HOME 0-6 2-4 1-5	29-19 GELES (A ROAD 2-4 2-4 3-3	59-40 /L) TOTAL 2-10 4-8 4-8	Nats	79-60 M. HOME	IAMI ROAD	143-135 TOTAL	Nats	MILV HOME	Z5-23 VAUKEE ROAD	51-49 TOTAL	Nats	30-19 NEW 1 HOME 3-6 6-3 4-5	24-26 YORK (NI ROAD 2-7 4-5 5-4	54-45 TOTAL 5-13 10-8 9-9	Na	its 20-3 <i>PHI</i>	LADELPHI E ROAD 6 8-1 3 5-4 6 3-6	43-59 A TOTAL 11-7 11-7 6-12
	0-6 2-4 1-5 3-3 3-3 2-4	29-19 GELES (N ROAD 2-4 2-4 3-3 3-3 2-4 2-4	59-40 IL) TOTAL 2-10 4-8 4-8 6-6 5-7 4-8	Nats	79-60 M. HOME	IAMI ROAD	143-135 TOTAL	Nats	MILV HOME	25-23 VAUKEE ROAD —	51-49 TOTAL	Nats	30-19 NEW 1 HOME 3-6 6-3 4-5 3-6 4-5 6-3	24-26 YORK (NI ROAD 2-7 4-5 5-4 3-6 5-4 3-6	54-45 TOTAL 5-13 10-8 9-9 6-12 9-9 9-9	Na	its 20-3 <i>PHI</i>	LADELPHI E ROAD 6 8-1 3 5-4 6 3-6 2 3-4 3 7-2 3 5-4	A TOTAL 11-7 11-7 6-12 10-6 13-5 11-7
YR 69 70 71 72 73 74 75 76	0-6 2-4 1-5 3-3 3-3 2-4 3-3 2-4 1-5	29-19 GELES (A ROAD 2-4 2-4 3-3 3-3 2-4 2-4 4-2 0-6 4-2	59-40 IL) TOTAL 2-10 4-8 4-8 6-6 5-7 4-8 7-5 2-10 5-7	YR 69 70 71 72 73 74 75 76 77	79-60 M. HOME	IAMI ROAD	143-135 TOTAL	YR 769 770 771 772 773 774 775 776 777	MILV HOME	25-23 VAUKEE ROAD —	51-49 TOTAL	YR 69 70 71 72 73 74 75 76	30-19 NEW 1 HOME 3-6 6-3 4-5 6-3 6-3 4-4 5-4	24-26 YORK (NI ROAD 2-7 4-5 5-4 3-6 5-4 3-6 4-5 4-6 5-4	54-45 TOTAL 5-13 10-8 9-9 6-12 9-9 10-8 8-10 10-8	Y! 66 77 77 77 77 77 77	PHI R HOM 90 3- 10 3- 12 7- 13 6- 14 6- 15 3- 16 2- 17 3-	LADELPHI E ROAD 6 8-1 3 5-4 6 3-6 2 3-4 3 7-2 3 7-2 3 5-4 6 4-5 6 4-5	### TOTAL 11-7 11-7 6-12 10-6 13-5 11-7 7-11 3-15 7-11
YR 69 70 71 72 73 74 75 76	0-6 2-4 1-5 3-3 3-3 2-4 3-3 2-4 1-5 3-3 5-1	29-19 GELES (N ROAD 2-4 2-4 3-3 3-3 2-4 2-4 4-2 0-6 4-2 1-5 0-6	59-40 IL) TOTAL 2-10 4-8 4-8 6-6 5-7 4-8 7-5 2-10 5-7 4-8 6-6	YR 69 70 71 72 73 74 75 76 77	79-60 HOME	64-75 IAMI ROAD	143-135	YR 769 770 771 772 773 774 775 776 777	26-26 MILV HOME	25-23 VAUKEE ROAD	51-49 TOTAL	YR 69 70 71 72 73 74 75 76	30-19 NEW 1 HOME 3-6 6-3 4-5 3-6 4-5 6-3 4-4 5-4 5-4 4-5 7-2	24-26 YORK (NI ROAD 2-7 4-5 5-4 3-6 5-4 3-6 4-5 4-5 4-5 4-5	54-45 TOTAL 5-13 10-8 9-9 6-12 9-9 9-9 10-8 8-10 10-8 8-10 15-3 10-8	Y! 66 77 77 77 77 77 77	PHI R HOM 90 3- 10 3- 12 7- 13 6- 14 6- 15 3- 16 2- 17 3-	LADELPHI E ROAD 66 8-1 33 5-4 62 3-6 22 3-4 33 7-2 33 5-4 64 4-5 65 4-5 56 4-5 56 5-4	43-59 TOTAL 11-7 11-7 6-12 10-6 13-5 11-7 7-11 3-15 7-11 9-9 11-7
YR 69 70 71 72 73 74 75 76	0-6 2-4 1-5 3-3 3-3 2-4 3-3 2-4 1-5 3-3 5-1	29-19 GELES (N ROAD 2-4 2-4 3-3 3-3 2-4 4-2 0-6 4-2 1-5 1-5 0-6 0-3 3-3 3-3	59-40 IL) TOTAL 2-10 4-8 4-8 6-6 5-7 4-8 7-5 2-10 5-7 4-8 6-6	YR 69 70 71 72 73 74 75 76 77	79-60 MM. HOME	64-75 IAMI ROAD	143-135	YR 769 770 771 772 773 774 775 776 777	26-26 MILV HOME	25-23 VAUKEE ROAD	51-49 TOTAL	YR 69 70 71 72 73 74 75 76	30-19 NEW 1 HOME 3-6 6-3 4-5 3-6 4-5 6-3 4-4 5-4 5-4 4-5 7-2	24-26 YORK (NI ROAD 2-7 4-5-4 3-6 5-4 3-6 4-5 4-6 5-4 4-5 4-6 5-4 4-5 8-1 5-6 3-6 3-6 5-4 3-6 3-6 3-6 3-6 3-6 3-6 3-7 3-7 3-7 3-7 3-7 3-7 3-7 3-7 3-7 3-7	54-45 TOTAL 5-13 10-8 9-9 6-12 9-9 10-8 8-10 10-8 8-10 15-3 10-8 9-3 11-7 8-10	Y! 66 77 77 77 77 77 77	PHI R HOM 90 3- 10 3- 12 7- 13 6- 14 6- 15 3- 16 2- 17 3-	LADELPHI E ROAD 63 5-4 66 3-62 23 3-4 24 3-7-2 35 5-4 66 4-5 67 1-8 66 4-5 67 1-8 68 4-5 69 4-5 60 4-5 60 4-5 60 4-5 60 4-5 60 4-5 60 4-5 60 4-5 60 4-5 60 4	#3-59 ## TOTAL 11-7 11-7 6-12 10-6 13-5 11-7 7-11 3-15 7-11 9-9 11-7 9-9 11-7 9-9 11-7 8-10 8-10
YR 69 70 71 72 73 74 75 76	0-6 2-4 1-5 3-3 3-3 2-4 3-3 2-4 1-5 3-3 5-1	29-19 GELES (N ROAD 2-4 3-3 3-3 2-4 4-2 0-6 4-2 1-5 1-5 0-6 3-3 3-3 2-4 3-3 1-5 1-5	59-40 IL TOTAL 2-10 4-8 4-8 5-7 4-8 7-5 2-10 5-7 4-8 6-6 1-11 2-5 4-8 5-7 6-6 5-7 7-5	YR 69 70 71 72 73 74 75 76 77	79-60 MM. HOME	64-75 IAMI ROAD	143-135	YR 769 770 771 772 773 774 775 776 777	26-26 MILV HOME	25-23 VAUKEE ROAD	51-49 TOTAL	YR 69 70 71 72 73 74 75 76	30-19 NEW 1 HOME 3-6 6-3 4-5 6-3 4-4 5-4 4-5 7-2 5-1 5-4 6-3 4-5 4-5 4-5 4-5 4-5 4-5 4-5 4-5 4-5 4-5	24-26 YORK (NI ROAD 2-7 4-5 5-4 3-6 4-5 4-6 5-4 4-5 4-5 4-5 4-5	54-45 TOTAL 5-13 10-8 9-9 9-9 10-8 8-10 10-8 8-10 15-3 10-8 9-3 11-7 8-10 7-11 9-9 8-10	Y! 66 77 77 77 77 77 77 77 77 77 77 77 77	PHIM HOMM 3-0 0 6-0 1 3-3 2 7-7-3 3 4-4 5 6-6 5 3-3 5-5 5 4-4 5-6 6 3-3 5-5 6-6 6 3-6 6 6 6 6 6 6 6 6 6 6 6 6 6 6 6	LADELPHI E ROAD 6 6 8-1-1 3 3 5-4 6 3 3-6 2 3-6 3 5-4 6 4-5 6 4-5 6 4-5 6 4-5 6 4-5 6 4-5 6 4-5 6 5-4 4 3-6 6 5-5 6 5 6 5-5 6 5 6 5 6 5 6 5 6 5 6 5 6 5 6 5 6 5 6	#3-59 ## TOTAL 11-7 6-12-10-10-10-10-10-10-10-10-10-10-10-10-10-
YR 169 770 771 772 774 775 776 777 788 81 82 83 844 85 86 87	LOS ANGE HOME 0-6 2-4 1-5 3-3 3-3 2-4 1-5 3-3 3-1 1-5 2-2 1-5 3-3 3-3 4-2 5-1 1-5 4-2 2-4	29-19 GELES (N ROAD 2-4 3-3 3-3 2-4 4-2 0-6 0-3 3-3 2-4 3-3 1-5 2-4 3-3 3-3 3-3 3-3 3-3 3-3 3-3	59-40 IL TOTAL 2-10 4-8 4-8 5-7 4-8 7-5 2-10 5-7 4-8 6-6 1-11 2-5 4-8 5-7 6-6 5-7 7-5	YR 69 70 71 72 73 74 75 76 77	79-60 MM. HOME	64-75 IAMI ROAD	143-135	YR (69 (70 (71) (71) (71) (71) (73 (74 (75) (77) (77) (78) (81) (82) (83) (84) (84) (88) (88)	26-26 MILV HOME	25-23 VAUKEE ROAD	51-49 TOTAL	YR 69 70 71 72 73 74 75 76	30-19 NEW HOME 3-6 6-3 4-5 6-3 4-5 6-3 4-4 5-4 5-4 4-5 5-3 5-4 4-5 4-5 4-5 4-5 4-5	24-26 YORK (NI ROAD 2-7 4-5 5-4 3-6 4-5 4-6 5-4 4-5 4-5 4-5 4-5	54-45 TOTAL 5-13 10-8 8-10 10-8 8-10 15-3 10-8 9-9 8-10 7-11 9-9 8-10 6-12 9-9	N: YIG 7777777777777777777777888888888888888	PHI HOMM HOMM HOMM HOMM HOMM HOMM HOMM HO	LADELPHH E ROAD 1 3 5-4 6 3 5-5 3-6 1 2 3-4 7 1-8 3 3 5-4 4-5 6 3 4-6 6 3 4-6 6 3 4-6 6 3 4-6 6 3 4-6 6 3 4-6 6 3 3 4-6 1 3 3 4-6 1 4 3 3 4-5 1 4 3 3 4-5 1 5 4 4-5 1 6 3 4-5 1 8 4 5 1 8 5	43-99 707AL 11-7 11-7 6-12 10-6 13-6 13-7 7-11 3-15 7-11 9-9 11-7 9-9 7-4 8-10 8-10 8-10 8-10 8-10 8-9 9-9
YR '69 '70 '71 '72 '73 '74 '75 '76 '77 '78 '79 '80 '81 '82 '83 '84 '85 '86 '87 '88 '89	LOS ANG HOME 0-6 2-4 1-5 3-3 3-3 2-4 1-5 3-3 3-3 1-5 2-5 1-5 3-3 3-3 4-2 2-4 2-4 2-4 2-4 2-4 2-6 5-0	29-19 GELES (N ROAD 2-4 3-3 3-3 2-4 4-2 0-6 0-3 3-3 2-4 3-3 1-5 2-4 3-3 3-3 3-3 3-3 3-3 3-3 3-3	59-40 IL TOTAL 2-10 4-8 4-8 5-7 4-8 7-5 2-10 5-7 4-8 6-6 1-11 2-5 4-8 5-7 6-6 5-7 7-5	YR 169 171 172 173 174 175 176 177 178 181 181 182 183 184 184 184 185 186 186 186 186 187 189 190 191	79-60 M HOME	64-/5 IAMI ROAD	143-135 TOTAL	YR 769 700 710 712 73 73 73 74 75 75 75 78 80 81 81 82 83 88 88 88 99 99	26-26 MILV HOME	25-23 VAUKEE ROAD —	51-49 TOTAL	YR 69 771 772 773 774 775 776 777 778 881 825 885 886 886 889 990 991 991	30-19 HOME 3-6-3 4-5 3-6-3 4-5 6-3 4-4 5-3 5-1 5-4 4-5 4-5 7-2 3-6 3-6-3	24-26 YORK (NI ROAD 2-7 4-5 5-4 3-6 4-5 4-6 5-4 4-5 4-5 4-5 4-5	54-45 TOTAL 5-13 10-8 9-9 6-12 9-9 10-8 8-10 10-8 8-110 8-11 9-9 8-10 6-12 9-9 8-10 4-14	N: YIG77777777777777777777779888888888888888	PHIM HOMM HOMM HOMM HOMM HOMM HOMM HOMM H	LADELPHH E ROAD 1 33 5-4 45 33 5-4 2 3-4 2 3-4 3 5-4 4 3-6 4	## TOTAL 11-7 11-7 11-7 11-7 6-12 10-6 13-6 13-7 7-11 3-15 7-11 3-15 7-11 9-9 11-7 9-9 11-7 8-10 8-10 11-8 10-8 9-9 10-8 4-14
78 70 77 78 77 78 80 811 83 84 86 88 89 91 92 93 94 96 96 96 96 96 96 96 96 96 96 96 96 96	LOS ANG HOME 0-6 2-4 1-5 3-3 3-3 2-4 1-5 3-3 3-3 1-5 2-5 1-5 3-3 3-3 4-2 2-4 2-4 2-4 2-4 2-4 2-6 5-0	29-19 GELES (N ROAD 2-4 3-3 3-3 2-4 4-2 1-5 1-5 0-3 3-3 1-5 2-4 5-1 1-5 1-5 1-5 1-5 1-5 1-5 1-5 1-5 1-5	59-40 L	YR 169 171 172 173 174 175 176 177 178 181 181 182 183 184 184 184 185 186 186 186 186 187 189 190 191	79-60 M. HOME	64-/5 AM ROAD	143-135 TOTAL	YR 169 770 770 770 771 772 772 772 773 774 774 788 80 80 80 81 83 84 84 84 85 86 86 86 86 89 90 90 91	26-26 MILV HOME	25-23 VAUKEE ROAD	51-49 TOTAL	YR 59 770 771 773 774 775 777 777 788 89 99 99 99 19 99 19 99 19 99 19 19 19 19	30-19 NEW HOME 6-3 4-5 4-5 6-3 4-4 5-4 5-1 6-3 5-1 6-3 4-5 4-5 4-5 3-6 6-3 4-5 4-5 4-5 4-5 4-5 4-5 4-5 4-5 4-5 4-5	24-26 YORK (NI ROAD 2-7 4-5 5-4 3-6 4-5 4-6 5-4 4-5 4-5 4-5 4-5	54-45 TOTAL 5-13 10-8 9-9 6-12 9-9 10-8 8-10 10-8 8-10 8-10 7-11 9-9 8-10 8-10 6-12 9-9 8-10 4-14 12-6	N: YIG77777777777777777777779888888888888888	PHIM HOMM HOMM HOMM HOMM HOMM HOMM HOMM H	LADELPHIE ROAD 24 A 3-6-1 A 3-6-6 A 3-	43-39 A TOTAL 11-7 6-12 10-6 13-5 11-7 7-11 3-15 7-11 9-9 7-4 8-10 8-1
78 70 77 78 77 78 80 811 83 84 86 88 89 91 92 93 94 96 96 96 96 96 96 96 96 96 96 96 96 96	LOS ANG HOME 0-6 1-5 2-4 1-5 3-3 3-3 2-4 1-5 3-3 3-3 2-1 1-5 3-3 3-3 3-3 3-3 3-3 4-2 1-5 1-1 1-5 1-5 1-1 1-1 1-1 1-1 1-1 1-1	29-19 GELES (A ROAD 2-4 3-3 3-3 2-4 4-2 0-6 4-2 1-5 1-5 2-4 3-3 3-3 1-5 3-3 1-5 3-3 1-5 3-4 4-2 4-4 2-4 1-4	59-40 **Total 2-10 4-8 6-6 5-7 4-8 6-6-7 4-8-6 1-15-5 4-8-7 6-6-7 7-3 4-8 6-7 7-3 4-7 4-7	YR 59 700 700 711 712 72 73 74 74 75 76 77 78 80 81 82 83 88 89 90 191 91 91 92 92 93 94 94 94 94 94 94 94 94 94 94 94 94 94	79-60 M. HOME	64-/5 AM ROAD	143-135 TOTAL	YR 69 70 700 700 701 711 721 722 72 73 744 745 88 88 88 88 88 89 90 92 92 92 94 94 94 94 5	26-26 MILV HOME	25-23 /AUKEE ROAD	51-49 TOTAL	YR 169 169 171 172 173 174 175 175 176 177 178 181 182 183 183 183 183 183 183 183 183 183 183	30-19 NEW HOME 6-3 4-5 4-5 6-3 4-4 5-4 5-1 6-3 5-1 6-3 4-5 4-5 4-5 3-6 6-3 4-5 4-5 4-5 4-5 4-5 4-5 4-5 4-5 4-5 4-5	24-26 YORK (NI ROAD 4-5 5-4 3-6 4-5 4-6 5-5 4-6 5-5 4-5 4-5 8-1 5-5 4-2 3-6 4-5 4-5 4-5 4-5 4-5 4-5 4-5 4-5 4-5 4-5	54-45 TOTAL 5-13 10-8 9-9 6-12 9-9 10-8 8-10 10-8 8-10 15-3 11-7 8-10 8-10 8-10 8-10 8-10 8-10 8-10 8-10	N: YY 677777777777777777777798888888888888888	PHH HOM 1 20-3 20-3 20-3 20-3 20-3 20-3 20-3 20-3	LE ROAD 24 A 3-6-1 A 3	43-39 A TOTAL 11-7 6-12 10-6 13-5 11-7 7-11 3-15 7-11 9-9 7-4 8-10 8-1
YR 69 69 70 70 71 72 73 74 76 76 76 88 83 88 89 99 192 92 93 44 95 66 97 78	LOS ANG HOME 0-6 1-5 2-4 1-5 3-3 3-3 2-4 1-5 3-3 3-3 2-1 1-5 3-3 3-3 3-3 3-3 3-3 4-2 1-5 1-1 1-1 1-1 1-1 1-1 1-1 1-1 1-1 1-1	29-19 (A ROAD) 244 2-24 3-3-3 3-2-4 4-2 0-6 3-3-3 3-3-4 1-5 0-6 3-3-3 1-5 1-5 1-5 1-5 1-5 1-5 1-5 1-5 1-5 1-5	59-40 **Total 2-18 4-8 6-6-7 4-8 6-7 4-8 6-7 4-8 6-7 7-5 6-7 7-5 6-6 1-11 2-5 8-6 6-3 3-7 3-7 4-5 4-7 4-7 5-7 6-3 8-7 6-7 7-7 8-7 8-7 8-7 8-7 8-7 8-7 8-7 8-7 8	YR 59 700 700 711 712 72 73 74 74 75 76 77 78 80 81 82 83 88 89 90 191 91 91 92 92 93 94 94 94 94 94 94 94 94 94 94 94 94 94	79-60 M. HOME	64-/5 IAMI ROAD	143-135 TOTAL	YR 69 70 700 700 701 711 721 722 72 73 744 745 88 88 88 88 88 89 90 92 92 92 94 94 94 94 5	26-26 MILV HOME	25-23 //AUKEE ROAD	51-49 TOTAL	YR 169 169 171 172 173 174 175 175 176 177 178 181 182 183 183 183 183 183 183 183 183 183 183	30-19 NEW 30-6 6-3-6	24-26 YORK (NI ROAD 2-7 4-5-4 3-6-4 4-5-4 4-5 4-5-4 4-5 4-5 4-5 4-5 4-5 4) 101AL 101A	N: YY6577777777777777779888888888888888888888	PHH HOM-16-11 - 1-12-23 -	LE ROAD 24 4 3-6-1 4-5 5 4-4 5 3 3 4-5 6 5 4-4 4 4 3-6-1 3 3 3 4-5 6 5 4-4 5 3 3 3 3 4-5 6 5 4-4 5 3 5 5 4 4 4 3 3 3 3 3 3 3 3 5 5 5 5	43-39 A TOTAL 11-7 6-12 10-6-12 11-7 7-11 3-11
YR 699 700 711 771 725 734 745 755 767 777 788 800 80 80 80 90 90 90 90 90 90 90 90 90 90 90 90 90	LOS ANG HOME 0-6-4-5-3-3-4-4-3-4-5-3-1-5-3-5-3-0-4-5-3-3-5-3-0-4-2-2-5-6-5-2-2-2-3-3-3-0-2-2-2-3-3-3-0-2-2-2-3-3-3-3	Z9-19 ROAD 2-4 2-4 2-4 2-4 2-4 4-2 1-5 0-6 0-6 3-3 3-3 3-3 3-3 1-5 1-5 1-5 1-5	59-40 TOTAL 24-8 4-8 6-7 4-8 7-50 2-10 4-8 6-6-7 4-8 6-6-1 1-1-1 4-8 5-7 6-7 7-5 9-3 4-8 6-6 7-5 9-3 3-9 4-5 3-5 9-3 3-5 9-7 4-5 4-5 3-5 9-3 3-5 9-7 4-5 4-5 4-5 4-5 4-5 4-5 4-5 4-5 4-5 4-5	YR 699 1772 1773 1774 1777 1773 1774 1777 1775 1767 1767 1767 1767 1767 1767	79-60 MM. HOME	GA-/5 GA-/	143-135 TOTAL	YR	26-26 MILLY HOME	25-23 AUKEE ROAD	101AL	YR 169 169 171 172 173 174 175 175 176 177 178 181 182 183 183 183 183 183 183 183 183 183 183	30-19 NEW HOME 3-6-3-3 3-6-5-3 3-6-5-3 3-6-5-3 4-4-5-5 5-3-3 5-6-4 4-5-5 3-3-6 1-6-3 3-6-3 3-3-3 3-3-3 3-3-3 3-3-3 3-3-3 3-3-3 3-3-3 3-3-3 3-3-3 3-3-3 3-3-3	24-26 YORK (AM) ROAD 2-7 4-5 3-6 3-6 4-5 4-5 4-5 4-5 4-5 4-5 4-5 4-5 4-5 4-5	5-13 5-13 9-9 6-19 10-18 9-9 10-8 9-3 10-8 9-3 10-8 8-10 9-9 9-9 9-9 10-8 8-10 17-6 17-6 17-6 17-6 18-4	N: Y167777777777777777798888888888888889999999	20-3-3-8	1 23-28 LADELPHI E ROAD 5 3-6 6 5 3-6 6 7 7 7 7 1-8 1 8 1 3 3 5 4 4 5 1 6 3 3 5 4 4 5 1 6 3 3 5 4 4 5 1 6 3 3 5 4 4 5 1 6 3 3 3 5 4 4 5 1 6 3 3 3 5 4 4 5 1 6 3 3 3 5 4 4 5 1 6 3 3 3 5 5 4 4 5 1 6 3 3 3 5 5 4 5 1 6 3 3 3 3 5 5 1 6 3 3 3 3 3 5 5 1 6 3 3 3 3 3 5 5 1 6 3 3 3 3 3 5 5 1 6 3 3 3 3 3 3 5 5 1 6 3 3 3 3 3 3 5 5 1 6 3 3 3 3 3 3 5 5 1 7 6 1	43-39 A TOTAL 11-7 6-12-11-7 6-12-11-7 7-115 7-115 7-115 7-115 7-115 7-115 7-14 8-10 8-10 8-10 10-8 9-9 10-8 4-14 8-5-7 6-6-7 6-6-7 6-6-7 6-6-7 6-6-7
YR 699 771 775 779 80 811 83 83 89 900 901 92 93 94 59 96 96 97 98 88 99 900 901 902 903 904 905 906 906 907 908 908 909 909 909 909 909 909 909 909	LOS ANIME 0.44 1-45 1-3-3 2-4 3-3 2-4 3-3 2-4 3-3 2-4 3-3 3-4 2-1 1-5 1-5 1-5 1-5 1-5 1-5 1-5	Z9-19 ROAD 2-4 2-4 2-3 3-3 3-4 4-2 4-2 4-6 6-6 6-3 1-5 1-5 1-5 1-5 1-5 1-5 1-5 1	L) TOTAL 2-10 2-10 4-8 6-6 5-7 7-5-7 7-5-5 4-7 4-7 4-7 4-7 4-7 4-7 4-7 4-7 4-7 4-7	WR 659 659 659 659 659 659 659 659 659 659	79-60 M. HOME	13/AMI ROAD	143-135 TOTAL	Wats VR 69 69 70 71 71 71 74 75 76 76 77 77 77 77 77 78 89 89 84 84 88 88 88 89 99 9	######################################	25-23 AUKEE ROAD	101AL	YR 767 777 777 778 779 778 778 778 778 778 77	30-19 NEW HOME HOME HOME HOME HOME HOME HOME HOME	24-26 Road Road Road Road Road Road Road Road	5-13 5-13 9-9 9-9 10-8 10-8 8-10 11-6 8-11 9-9 9-9 10-8 8-10 11-6 8-11 11-6	N: Y16777777777777777777777777777777777777	20-3-3-3-3-3-3-3-3-3-3-3-3-3-3-3-3-3-3-3	LADELPHI LADELPHI ROAD 8-14 8-15 8-14 8-16 8-16 8-14 8-16 8-16 8-16 8-16 8-16 8-16 8-16 8-16	4. OTTAL 11-7 6-12-7 6-12-7 11-7-7 11-7-7 11-7-7 11-7-7 11-7 9-9 9-9 11-7 8-10 8-10 8-10 8-6-6 6-6-6 6-6-6 6-6-6 6-6-6 6-6-6 6-6-6 6-6-6 6-6-6 6-6-6 6-6-6 6-6-6 6-6-6 6-6-6 6-6-6 6-6-6 6-6-6 6-7 9-10 18-8-11 18-
YR 699 771 775 779 80 811 83 83 89 900 901 92 93 94 59 96 96 97 98 88 99 900 901 902 903 904 905 906 906 907 908 908 909 909 909 909 909 909 909 909	LOS ANIME 0.44 1-45 1-3-3 2-4 3-3 2-4 3-3 2-4 3-3 2-4 3-3 3-4 2-1 1-5 1-5 1-5 1-5 1-5 1-5 1-5	Z9-19 ROAD 2-4 2-4 2-3 3-3 3-4 4-2 4-2 4-6 6-6 6-3 1-5 1-5 1-5 1-5 1-5 1-5 1-5 1	L) TOTAL 2-10 2-10 4-8 6-6 5-7 7-5-7 7-5-5 4-7 4-7 4-7 4-7 4-7 4-7 4-7 4-7 4-7 4-7	WR 659 659 659 659 659 659 659 659 659 659	79-60 ME HOME	13/AMI ROAD	143-135 TOTAL	Wats VR 69 69 70 71 71 71 74 75 76 76 77 77 77 77 77 78 89 89 84 84 88 88 88 89 99 9	######################################	25-23 AUKEE ROAD	101AL	YR 767 777 777 778 779 778 778 778 778 778 77	30-19 NEW HOME HOME HOME HOME HOME HOME HOME HOME	24-26 Road Road Road Road Road Road Road Road	5-13 5-13 9-9 9-9 10-8 10-8 8-10 11-6 8-11 9-9 9-9 10-8 8-10 11-6 8-11 11-6	N: Y16777777777777777777777777777777777777	20-3-3-3-3-3-3-3-3-3-3-3-3-3-3-3-3-3-3-3	LADELPHI LADELPHI ROAD ROAD ROAD ROAD ROAD ROAD ROAD ROAD	4. OTTAL 11-7 6-12-7 6-12-7 11-7-7 11-7-7 11-7-7 11-7-7 11-7 9-9 9-9 11-7 8-10 8-10 8-10 8-6-6 6-6-6 6-6-6 6-6-6 6-6-6 6-6-6 6-6-6 6-6-6 6-6-6 6-6-6 6-6-6 6-6-6 6-6-6 6-6-6 6-6-6 6-6-6 6-6-6 6-7 9-10 18-8-11 18-
YR 699 771 775 779 80 811 83 83 89 900 901 92 93 94 59 96 96 97 98 88 99 900 901 902 903 904 905 906 906 907 908 908 909 909 909 909 909 909 909 909	LOS ANIME 0.44 1-45 1-3-3 2-4 3-3 2-4 3-3 2-4 3-3 2-4 3-3 3-4 2-1 1-5 1-5 1-5 1-5 1-5 1-5 1-5	Z9-19 ROAD 2-4 2-4 2-3 3-3 3-4 4-2 4-2 4-6 6-6 6-3 1-5 1-5 1-5 1-5 1-5 1-5 1-5 1	L) TOTAL 2-10 2-10 4-8 6-6 5-7 7-5-7 7-5-5 4-7 4-7 4-7 4-7 4-7 4-7 4-7 4-7 4-7 4-7	WR 659 659 659 659 659 659 659 659 659 659	79-60 ME HOME	13/AMI ROAD	143-135 TOTAL	Wats VR 69 69 70 71 71 71 74 75 76 76 77 77 77 77 77 78 89 89 84 84 88 88 88 89 99 9	######################################	25-23 AUKEE ROAD	101AL	YR 767 777 777 778 779 778 778 778 778 778 77	30-19 NEW HOME HOME HOME HOME HOME HOME HOME HOME	24-26 Road Road Road Road Road Road Road Road	5-13 5-13 9-9 9-9 10-8 10-8 8-10 11-6 8-11 9-9 9-9 10-8 8-10 11-6 8-11 11-6	N: Y16777777777777777777777777777777777777	20-3-3-3-3-3-3-3-3-3-3-3-3-3-3-3-3-3-3-3	LADELPHI LADELPHI ROAD ROAD ROAD ROAD ROAD ROAD ROAD ROAD	4. OTTAL 11-7 6-12-7 6-12-7 11-7-7 11-7-7 11-7-7 11-7-7 11-7 9-9 9-9 11-7 11-7 9-9 9-9 9-9 11-7 11-7 9-9 9-9 11-7 9-9 9-9 9-9 9-9 11-7 9-9 9-9 9-9 9-9 11-7 9-9 9-9 9-9 9-9 9-9 9-9 9-9 9
YR 699 771 775 779 80 811 83 83 89 900 901 92 93 94 59 96 96 97 98 88 99 900 901 902 903 904 905 906 906 907 908 908 909 909 909 909 909 909 909 909	LOS ANIME 0.44 1-45 1-3-3 2-4 3-3 2-4 3-3 2-4 3-3 2-4 3-3 3-4 2-1 1-5 1-5 1-5 1-5 1-5 1-5 1-5	Z9-19 ROAD 2-4 2-4 2-3 3-3 3-4 4-2 4-2 4-6 6-6 6-3 1-5 1-5 1-5 1-5 1-5 1-5 1-5 1	L) TOTAL 2-10 2-10 4-8 6-6 5-7 7-5-7 7-5-5 4-7 4-7 4-7 4-7 4-7 4-7 4-7 4-7 4-7 4-7	WR 659 659 659 659 659 659 659 659 659 659	79-60 ME HOME	13/AMI ROAD	143-135 101AL	Wats VR 69 69 70 71 71 71 74 75 76 76 77 77 77 77 77 78 89 89 84 84 88 88 88 89 99 9	######################################	25-23 AUKEE ROAD	101AL	YR 767 777 777 778 779 778 778 778 778 778 77	30-19 NEW HOME HOME HOME HOME HOME HOME HOME HOME	24-26 Road Road Road Road Road Road Road Road) 10144 5-13 1 10144 5-13 1 10144 5-13 1 10144 5-13 1 10144 5-12 1 10144 8-10 1 10144 8-10 1 10144 8-10 1 10144 8-11 1 10144 8-11 1 10144 8-12 1 10144 8-14 1 10144 8-14 1 10144 8-16 1 10144 8-17 1 10144 8-18 1	N: Y16777777777777777777777777777777777777	20-3-3-3-3-3-3-3-3-3-3-3-3-3-3-3-3-3-3-3	LADELPHI LADELPHI ROAD ROAD ROAD ROAD ROAD ROAD ROAD ROAD	3-09 A 10114 11-7 11-7 11-7 11-7 11-7 11-7 11-7 1
YR 699 771 775 779 80 811 83 83 89 900 901 92 93 94 59 96 96 97 98 88 99 900 901 902 903 904 905 906 906 907 908 908 909 909 909 909 909 909 909 909	LOS ANIME 0.44 1-45 1-3-3 2-4 3-3 2-4 3-3 2-4 3-3 2-4 3-3 3-4 2-1 1-5 1-5 1-5 1-5 1-5 1-5 1-5	Z9-19 ROAD 2-4 2-4 2-3 3-3 3-4 4-2 4-2 4-6 6-6 6-3 1-5 1-5 1-5 1-5 1-5 1-5 1-5 1	L) TOTAL 2-10 2-10 4-8 6-6 5-7 7-5-7 7-5-5 4-7 4-7 4-7 4-7 4-7 4-7 4-7 4-7 4-7 4-7	WR 659 659 659 659 659 659 659 659 659 659	79-60 ME HOME	13/AMI ROAD	143-135 TOTAL	Wats VR 69 69 70 71 71 71 74 75 76 76 77 77 77 77 77 78 89 89 84 84 88 88 88 89 99 9	######################################	25-23 AUKEE ROAD	101AL	YR 767 777 777 778 779 778 778 778 778 778 77	30-19 NEW HOME HOME HOME HOME HOME HOME HOME HOME	24-26 Road Road Road Road Road Road Road Road) 10144 5-13 1 10144 5-13 1 10144 5-13 1 10144 5-13 1 10144 5-12 1 10144 8-10 1 10144 8-10 1 10144 8-10 1 10144 8-11 1 10144 8-11 1 10144 8-12 1 10144 8-14 1 10144 8-14 1 10144 8-16 1 10144 8-17 1 10144 8-18 1	N: Y16777777777777777777777777777777777777	20-3-3-3-3-3-3-3-3-3-3-3-3-3-3-3-3-3-3-3	42-8 1000 14 1	43 24 24 24 24 25 25 25 25 25 25 25 25 25 25 25 25 25
YR 150 YR	LOS ANIME 0.44 1-45 1-3-3 2-4 3-3 2-4 3-3 2-4 3-3 2-4 3-3 3-4 2-1 1-5 1-5 1-5 1-5 1-5 1-5 1-5	Z9-19 828 ELES (N. 1988) 829 - 19 820 - 19 821 - 19 822 - 19 823 - 19 824 - 19 825 - 19 825 - 19 826 - 19 827 - 19 828 - 19	L) TOTAL 2-10 2-10 4-8 6-6 5-7 7-5-7 7-5-5 4-7 4-7 4-7 4-7 4-7 4-7 4-7 4-7 4-7 4-7	Nats WR 659 759 759 771 772 774 775 777 778 779 801 801 802 803 804 805 805 807 909 901 901 901 901 901 901 901 901 901	79-60 HOME	64-75 ROAD ROAD ROAD ROAD ROAD ROAD ROAD ROAD	143-135 TOTAL	Wats Fig. 659 Fig. 772 Fig. 775 Fig. 776 Fig. 777 Fig. 777	######################################	25-23 #MAKEE #NAM	101AL	Nats YE 509 701 772 774 775 776 776 777 778 780 882 885 885 889 991 991 994 994 995 997 997 998 999 900 101 112 114 116 116 116 116 116	30-19 **NEW** \$3-19 \$4-6-6 \$4-6-6 \$4-6-6 \$4-6-7	24-26 (804) 7.70 (804) 7.51 (804) 7.52 (804) 7.53 (804) 7.54 (804) 7.55) 1014 1015 1016	N. 1757777777777777788888888888999999999999	20-3-3-7-66-3-2-3-5-64-3-65-3-5-5-4-3-65-3-2-4-5-5-7-6-6-6-7-5-5-6-4-2-3-2-2-2-3-4-5-6-7-6-6-3-3-2-4-5-5-7-6-6-6-7-5-5-6-4-2-3-2-2-2-3-4-5-6-7-5-5-7-6-6-6-6	125-28	43 24 24 24 24 25 25 25 25 25 25 25 25 25 25 25 25 25
YR. 699 700 711 772 73 73 74 75 75 76 76 76 77 78 80 83 33 83 84 84 85 86 86 86 86 86 86 86 86 86 86 86 86 86	LOS ANGE HOME HOME 0.44 3-33 3-34 3-34 3-34 3-34 3-34 3-34 3	Z9-19 824 3-3 3-3 3-3 3-3 3-3 3-3 3-3 3	L) TOTAL 2-10 2-10 4-8 6-6 5-7 7-5-7 7-5-5 4-7 4-7 4-7 4-7 4-7 4-7 4-7 4-7 4-7 4-7	Nats VR 1561 177 171 172 173 174 175 177 176 177 178 182 182 184 185 186 187 189 199 190 100 101 111 118 119 119	79-60 M. Home	64-75 ROAD ROAD ROAD ROAD ROAD ROAD ROAD ROAD	143-135 TOTAL	YR 659 770 771 774 775 778 818 812 886 886 886 887 887 991 901 901 902 902 902 902 903 904 905 906 907 907 908 908 909 909 909 909	### 26-26 #################################	25-23 ### ROAD	101AL	Nats YR 599 701 772 774 775 776 777 778 801 882 882 8846 886 886 886 886 886 886 886 886 88	30-19 MEW 30-19 3	24-26 84-34-54-44-33-21-15-54-6-33-6-34-6-34-6-34-6-34-6-34-6-34-) 1014 1015 1016	N. YES77777777888888888888899999999999999999	20-3-3-7-6-5-3-2-3-5-6-4-3-5-5-6-6-1-3-4-0-4-2-3-2-2-3-5-6-4-3-3-3-3-4-5-5-7-6-6-6-7-7-8-9-9-0-1-2-3-4-5-5-7-6-6-6-7-7-8-9-9-0-1-2-3-4-5-5-7-6-6-6-7-7-8-9-9-0-1-2-3-4-5-6-7-7-8-9-9-0-1-2-3-4-5-6-7-7-8-9-9-0-1-2-3-4-5-6-7-7-8-9-9-0-1-2-3-4-5-6-7-7-8-9-9-0-1-2-3-4-5-6-7-7-8-9-9-0-1-2-3-4-5-6-7-7-8-9-9-0-1-2-3-4-5-6-7-7-8-9-9-0-1-2-3-4-5-6-7-7-8-9-9-0-1-2-3-4-5-6-7-7-8-9-9-0-1-2-3-4-5-6-7-7-8-9-9-0-1-2-3-4-5-6-7-7-8-9-9-0-1-2-3-4-5-6-7-7-8-9-9-0-1-2-3-4-5-6-7-7-8-9-9-0-1-2-3-4-5-6-7-7-8-9-9-0-1-2-3-4-5-6-7-8-9-9-0-1-2-3-4-5-5-6-7-8-9-9-0-1-2-3-4-5-5-6-7-8-9-9-0-1-2-3-4-5-5-6-7-8-9-9-0-1-2-3-4-5-5-6-7-8-9-9-0-1-2-3-4-5-5-6-7-8-9-9-0-1-2-3-4-5-5-6-7-8-9-9-0-1-2-3-4-5-5-6-7-8-9-9-0-1-2-3-4-5-5-6-7-8-9-9-0-1-2-3-4-5-5-6-7-8-9-9-0-1-2-3-4-5-5-6-7-8-9-9-0-1-2-3-4-5-5-6-7-8-9-9-0-1-2-3-4-5-5-6-6-7-8-9-9-0-1-2-3-4-5-5-6-6-7-8-9-9-0-1-2-3-4-5-5-6-6-7-8-9-9-0-1-2-3-4-5-5-6-6-7-8-9-9-0-1-2-3-4-5-5-6-6-7-8-9-9-0-1-2-3-4-5-5-6-6-7-8-9-9-0-1-2-3-4-5-5-6-6-7-8-9-9-0-1-2-3-4-5-5-6-6-7-8-9-9-0-1-2-3-4-5-5-6-6-7-8-9-9-0-1-2-3-4-5-5-6-6-7-8-9-9-0-1-2-3-8	125-22	43-39 A 10114 111-7 111-7 111-111-111-111-111-111-111
YR. 699 700 712 772 889 886 886 888 889 900 900 1111 122 112 114 118 118 118 118 118 118 118 118 118	LOS ANIME 0.44 1-45 1-3-3 2-4 3-3 2-4 3-3 2-4 3-3 2-4 3-3 3-4 2-4 4-2 2-4 4-2 2-4 4-2 2-1 4-2 2-1 4-2 2-1 4-2 2-1 2-2 2-2	Z9-19 828 ELES (N. 1988) 829 - 19 820 - 19 821 - 19 822 - 19 823 - 19 824 - 19 825 - 19 825 - 19 826 - 19 827 - 19 828 - 19	59-40 TOTAL 24-8 4-8 6-7 4-8 7-50 2-10 4-8 6-6-7 4-8 6-6-1 1-1-1 4-8 5-7 6-7 7-5 9-3 4-8 6-6 7-5 9-3 3-9 4-5 3-5 9-3 3-5 9-7 4-5 4-5 3-5 9-3 3-5 9-7 4-5 4-5 4-5 4-5 4-5 4-5 4-5 4-5 4-5 4-5	Wats VR 699 799 771 773 774 775 776 777 788 889 990 901 902 934 944 956 967 979 98 990 901 101 112 123 134 145 156 166 177 178 188 198 199 100 101 118 118 11	79-60 HOME	64-75 ROAD ROAD ROAD ROAD ROAD ROAD ROAD ROAD	143-135 TOTAL	Wats Fig. 659 Fig. 772 Fig. 775 Fig. 776 Fig. 777 Fig. 777	######################################	25-23 #MAKEE #NAM	101AL	YR	30-19 **NEW** \$3-19 \$4-6-6 \$4-6-6 \$4-6-6 \$4-6-7	24-26 (8) (8) (8) (9) (9) (9) (9) (9) (9) (9) (9) (9) (9) 1014 3 1 1 1 1 1 1 1 1 1 1 1 1 1 1 1 1 1 1	N. 1757777777777777888888889999999999999999	20-3-3-7-6-3-2-3-5-6-4-2-3-5-5-6-4-2-3-3-7-4-3-6-3-3-2-4-5-5-7-6-6-6-7-7-8-9-9-0-1-2-3-4-5-6-6-7-7-8-9-9-0-1-2-3-4-5-6-6-7-7-8-9-9-0-1-2-3-4-5-6-6-6-6-7-7-8-9-9-0-1-2-3-4-5-6-6-6-6-6-7-7-8-9-9-0-1-2-3-4-5-6-6-6-6-6-6-6-6-6-6-6-6-6-6-6-6-6-6	### 14 ## 14 ## 14 ## 15 ## 14 ## 15	43 43 43 443 443 443 443 443 443 443 44

Α				N SER	ES (CONTIN	UED)												
VΡ	PITTS HOME	1-8 5-5 2-7 3-6 3-6 3-6 4-5 5-4	TOTAL	VD	ST.	LOUIS ROAD	TOTAL	VD	SAN	3-3 3-3 4-2 3-3 3-3 4-2 3-3	TOTAL	VD	SAN FR	PANCISC ROAD	0	VD	BALT HOME	IMORE ROAD	TOTAL
YR '69 '70 '71	4-5 4-4	1-8 5-5	5-13 9-9	YR 59 70 71 71 72 73 74 75 76 76 78 80 80 81 81 81 82 83 84 85 86 87 88 89 90 91 91 91 92 92 93	3-6 4-5	4-5 3-6 2-7-1	7-11 7-11	YR 69 70 711 72 73 74 75 76 77 78 81 81 83 84 88 88 89 90 91	1-5 3-3	3-3 3-3	4-8 6-6 6-5	YR 99 70 711 712 73 734 75 76 777 78 80 81 82 82 82 82 83 90 91 91 92	0-6 3-3 6-0	1-5 3-3 1-5	1-11 6-6 7-5	YR 69 70 71 72 73 74	_	_	
.71 .72	4-4-4-6-3-6-3-6-3-6-5-4-5-4-5-4-5-4-5-4-5-4-5-4-5-4-5-4-5	2-7 3-6	7-11 6-12	'71 '72	3-6 4-5 2-7 5-4 3-6 5-3 5-4	2-7-1 4-4	4-14-1 9-8	'71 '72	2-3 3-3	4-2 3-3	6-5 6-6	'71 '72	6-0 2-4	4-2	6-6	'7Ĭ '72	=		
72 73 74 75	3-6 6-3	3-6 3-6	6-12 9-9	'73 '74	3-6 5-3	4-4 5-4 3-6 6-3	8-10 8-9	'73 '74	4-2 4-2	3-3 2-4	6-6 7-5 6-6 7-5	'73 '74	2-4 3-3 2-4 1-5	3-3 2-4	6-6 4-8 5-7	'73 '74	_	_	=
'75 '76	3-6 3-6	4-5 5-4		'75 '76	5-4 3-6	4-5	11-7 7-11	'75 '76	3-3 1-5	4-2 3-3	7-5 4-8	'75 '76	1-5 5-1	4-2 2-4	7-5	'75 '76 '77	_	=	=
'76 '77 '78 '79 '80 '81	4-5 5-4	5-4 3-6 2-7	7-11 7-11	'77 '78	3-6 8-1 4-5 5-4 8-1 5-3 6-3 4-5 7-2 3-6 6-3	4-5 5-4 5-4 4-5 1-5	12-6 9-9	'77 '78	1-5 2-4 3-3 4-2	3-3 3-3 3-3	4-8 5-7 6-6	'77 '78	5-1 3-3 3-3	3-3 2-4	6-6 5-7	'77 '78 '79	_	_	=
'79 '80	3-6 4-5	4-5 2-7 5-1	7-11 6-12 10-3	'79 '80	5-4 8-1	5-4 4-5	10-8 12-6 6-9	'79 '80	4-2 6-0 2-1	3-3 4-2 2-1	7-5 10-2 4-2 7-5 8-4 7-5 5-7 4-8 9-3 4-8 5-7 7-5 6-6 8-4	'79 '80	3-3 3-3 1-3	4-2 4-2 1-2	7-5 7-5 2-5	'80	=	=	=
'82 '82	5-2 4-5	3-6	7-11	'81 '82	5-4 6-3	1-5 4-5	10-8	'82 '82	2-1	5-1	4-2 7-5	'82 '82	1-3 2-4	1-2 2-4 4-2	4-8	'81 '82 '83 '84 '85 '86	=	=	=
'82 '83 '84	4-5 4-5	3-6	7-11	'84 '84	4-5	5-4 4 E	9-9 9-9	'84	2-4 6-0 2-4	5-1 2-4 5-1	7-5	'84	2-4 4-2 3-3	4-2	8-4 7-5	63 184	=	Ξ	=
'85 '86 '87	4-5 7-2	7-2 4-5	8-10 7-11 9-8 11-7 11-7	'86 '87	3-6 6-3	6-3 5-4	11-7 9-9 11-7	'86 '87	2-4 5-1	4-2 2-4 4-2	4-8 9-3	'86 '87	3-3 2-4 2-4	4-2 3-3 3-3	7-5 5-7 5-7	'86 '87	=	_	
'88 '89 '90	4-5 4-5 7-2 2-7 5-4 7-2	3-6 6-3 3-6 5-3 7-2 4-5 6-3 6-3		'88 '89	8-1 2-7	4-5 3-6 5-4 4-5 6-3 5-4 5-4 3-6 4-5	13-5	'88 '89	1-5 2-4 5-1 4-2 2-4 4-2	0-6 3-3 3-3	4-8 5-7	'88 '89	4-2	3-3	7-5	'87 '88 '89	=	Ξ	=
.90 .91	7-2 0-6	6-3 6-6	11-7 13-5 6-12	'90 '91	8-1 2-7 7-2 3-3 3-6 4-2	4-5 4-8	5-13 11-7 7-11	·90 ·91	4-2 2-4 4-2	3-3 4-2	7-5 6-6	·90	3-3 4-2 4-2 3-3 3-3	4-2 3-3 3-3 2-4	7-5 7-5 7-5	'90 '91 '92	=	=	=
191 192 193	0-6 4-5 5-2	6-6 5-4 3-3	6-12 9-9 8-5	'92 '93	3-6 4-2	4-8 3-6 3-4	6-12 7-6	'92 '93	6-0	4-2 4-2 4-2	8-4 10-2	'92 '93	3-3 3-3	0-6	7-5 5-7 3-9	'93	_	=	_
'94 '95 '96	3-0 1-2 5-1	5-2 3-2 2-4 1-4 1-2 2-4 1-2 2-1 1-2	8-2 4-4 7-5	'94 '95 '96 '97 '98 '99	5-2 3-1 5-1	2-1 1-2 3-3 2-3 1-5 1-2	7-3 4-3 8-4	'94 '95 '96 '97 '98 '99	6-0 3-3 3-3	6-0 4-2 1-5	12-0 7-5 4-8	'94 '95 '96 '97 '98	2-4 3-4 5-1 3-2 2-1 3-3	3-3 4-2	5-7 7-6	'94 '95	_	_	=
·96 ·97 ·98	5-1 4-2	2-4 1-4	7-5 5-6	.96 .97	5-1 4-2	3-3 2-3	8-4 6-5	'96 '97	3-3 5-1	1-5 3-2	4-8 8-3	'96 '97	5-1 3-2	4-3 3-3	9-4 6-5	'96 '97 '98	3-0	2-1	2-1
·99	4-2 1-5 1-2	2-4	5-6 2-7 3-6	99	4-2 2-1 4-2	1-2	6-5 3-6 5-4	99	5-1 2-2 3-1	3-2 2-2 2-2	8-3 4-4 5-3	,99 ,98	3-3	3-3 1-5 1-2	3-6 4-5	'qq	3-0	0-3	0-3
00 01 02	3-0 2-1	2-1 1-2	3-4 5-1 3-3	'01 '02	1-2 1-2	1-3 1-2 2-1	2-5 2-4 3-3	'01 '02	2-1 1-2 3-1	2-1 0-3	3-5 3-3 3-4	'01 '02	0-3 1-2 2-1	3-3 1-3 2-1	3-6 2-5 4-2	100 101 102		1-2	1-2
03 04 05	2-2 3-0 2-1 2-1 3-1 3-0	1-2 1-1 2-1	3-3 4-2 5-1	'03 '04	1-2 1-2 1-2 1-2 1-2 2-1 1-2	0-3 1-2 1-2	1-5 3-3 2-4	100 101 102 103 104 105	3-0 1-2 0-3	1-5 2-1 0-3 1-2 0-4 1-2	4-2 1-6	'03 '04	4-0 0-2 1-2	3-0 1-3 2-1	7-0 1-5 3-3	02 03 04 05	Ξ	Ξ	=
'05 '06	3-0 2-1	2-1 1-2	5-1 3-3	'05 '06	1-2 2-1	1-2 1-3	2-4 3-4	'05 '06	0-3 0-3	1-2 1-2	1-5 1-5	'05 '06	1-2 3-0	2-1 2-1	3-3 5-1	105 106	_	_	3-3
106 107 108	2-1 1-2 3-1	1-2 1-2 1-2	3-3 2-4 4-3	'07 '08	2-1 3-0 1-2	1-3 2-1 0-3	3-4 5-1 1-5	106 107 108	0-3 1-2 0-3	1-2 1-2 1-2	2-4 1-5	'07 '08	3-0 2-1 0-4	2-1 2-2 0-3	5-1 4-3 0-7	106 107 108	1-2 2-1	3-0 1-2	4-2 3-3
'09 '10	1-3 3-0 3-2	2-2 2-1 1-2	3-5 5-1 4-4	100 101 102 103 104 105 106 107 108 109 110	1-3 3-1 3-0	0-3 0-2 1-2	1-6 3-3 4-2	10 11 11	2-1 2-1	0-3 1-2	2-4 3-3	'09 '10	1-2	1-2	2-4	109 10	2-1 1-2 2-1 1-2 2-1 2-1	1-2 3-0 1-2 1-2 0-3 1-2	2-4 2-4
'11 '12	1-1	1-2	4-4 2-3	11 12	3-0 3-1	1-2	A-3	11 12	1-2	3-1 2-1	3-6 3-3 4-2 1-5 1-5 2-4 1-5 2-4 3-3 3-2 4-3	'11 '12	3-1 3-0	1-2 2-1	4-3 5-1	'11	2-1 1-2	1-2 1-2	3-3 2-4
'13 '14	1-3 3-0	2-1 1-3	2-3 3-4 4-3	'12 '13 '14 '15 '16 '17	3-1 0-3 2-2 1-2 2-2 2-1	0-3 0-3	0-6 2-5	12 13 14 15 16 17	3-0 2-2	2-2 2-1	5-2 4-3	001 022 033 044 055 066 07 088 099 110 111 122 133 114 115 116	2-1 2-1	1-2 3-1	3-3 5-2	'12 '13 '14 '15 '16 '17	1-2 1-1 0-2 0-3 1-1 2-0	1-2 0-2 1-1 2-1 0-2 0-2	1-3 1-3
'15 '16 '17	3-0 2-1 2-2	1-4 2-1 1-2	4-3 4-2 3-4	15 16	1-2 2-2	1-2 3-0 1-2	2-4 5-2 3-3	15 16	2-1 1-2 2-1	3-1 2-2	5-2 3-4 5-2	15 16	3-0 2-1 2-1	0-4 2-2 3-0	3-4 4-3 5-1	15 16 17	0-3 1-1 2-0	2-1 0-2 0-2	2-4 1-3 2-2
118	4-0	1-2	5-2	17 18 19 10T	1-2	1-3	3-3 2-5 2-5	117 118 119 TOT	2-1 2-1 1-2	2-1 2-2	5-2 4-2 3-4 258-229	17 18 19 TOT	1-2	1-2	2-4	'18	2-0 2-1 1-1 25-20	3-0	3-3 4-2 3-3 2-4 2-4 3-3 2-4 1-3 1-3 2-4 1-3 2-2 5-1 2-2
19 101 70s	1-2 160-152 39-50	3-1 144-173 34-57 47-39 34-34	4-3 304-325 73-107	TOT 70s	174-142 1 44-45 55-35 40-22 14-17	1-2 127-183-1 3 41-49-1	2-5 01-325-1 85-93-1	TOT 700	130-109 29-30	2-1 2-2 128-120 31-29 31-26	258-229 60-50	TOT 70s	125-118 31-29	3-0 119-131 28-32 32-25 24-34	244-249 59-61	19 TOT 70s	25-20	1-1 19-29	42-47
80s 90s	39-50 41-47 31-27	47-39 34-34	65-61	80s 90s	55-35	40-47	95-82	70s 80s 90s	29-30 32-25 38-18	31-26 33-22	60-59 63-51 71-40	80s 90s	31-29 27-31 32-25	32-25 24-34	59-61 59-56 56-59	80s 90s	3-0	2-4	<u> </u>
00s 10s	22-12	13-17	35-29 38-29 55-45	90s 00s 10s	14-17 18-17	127-183-1 3 41-48-1 40-47 24-39 9-23 9-21	64-61 23-40 27-38	00s 10s	13-18 17-13	33-22 8-26 22-14 26-25	21-44 39-27 46-50	00s 10s	1Δ-17	17-19	31-36 38-26	00s 10s	9-6 13-15 19-20	2-4 7-8 10-17 16-23	16-14 21-29 33-41
Nats	23-11 33-18	15-18 22-27	55-45	Nats	26-25	13-33	39-58	Nats	20-25		46-50	Nats	21-10 28-19	17-16 24-25	52-44	Nats			33-41
YR	BO:	STON ROAD	TOTAL	YR	CHIC:	AGO (AL) Road	TOTAL	YR	CLE HOME	VELAND ROAD	TOTAL	YR	DE:	TROIT Road	TOTAL	YR	HOME HOME	0-6 2-4 5-1 2-4	TOTAL
YR '69 '70	=	=	=	YR -69 -70 -71 -72 -73 -74 -75 -76 -77 -78 -79	=	=	=	YR 69 '70 '71 '72 '73 '74 '75 '76 '77 '78	=	=	=	YR 69 70 71 72 73 74 75 76 77 78	=	=	=	YR 69 70 71 72	1-5 2-4 3-3 2-4	2-4	1-11 4-8 8-4 4-8
71 72 73 74 75 76 77 78 79		Ξ		71 72 73		Ξ	Ξ	71 72 73		Ξ	Ξ	71 72 73		Ξ		72 72	2-4 4-2	2-4 2-4	4-8 6-6
74 75	=	=	Ξ	'74 '75	=		=	'74 '75	=	=	=	'74 '75	=		=	'73 '74 '75 '76 '77 '78 '79	4-2 1-5 3-3	2-4 5-1 1-5	6-6 4-8
'76 '77	_	_	_	'76 '77	_	_	=	'76 '77	=	=	_	'76 '77	_	_	=	'76 '77	1-5 2-4 4-2 4-2	1-5 2-4 2-4 1-5	2-10 4-8
'78 '79		_		'78 '79	=	_		'78 '79	=	=	=	'78 '79	_	=	=	'78 '79	4-2 4-2	2-4 1-5	6-6 5-7
'80 '81 '82	=	=	=	'80 '81	=	=		'80 '81	=	=	=	'80 '81	=	_	=	'80 '81	3-3 1-3	4-2 1-2 4-2 1-5 2-4 2-4	7-5 2-5
82	=	=		'82 '83	Ξ	=		'82 '83	Ξ	Ξ	=	'82 '83	Ξ	_		182 183	4-2 3-3	4-2 1-5	8-4 4-8
'83 '84 '85	=	=	=	'84 '85	=	=	=	184 185	=	Ξ	=	'84 '85	=	=	=	'84 '85	3-3 4-2	2-4 2-4	5-/ 6-6
'86 '87 '88 '89 '90 '91	=			80 81 82 83 84 85 86 87 88 89 90 91		=		'86 '87			Ξ	'86 '87		=		'80 '81 '82 '83 '84 '85 '86 '87 '88 '89	3-3 1-3 4-2 3-3 3-3 4-2 3-3 2-4 5-1 4-2	1-5 2-4 4-2 3-3 3-3 4-2	4-8 5-7 6-6
.89 .89	Ξ	Ξ		'89 '90		_		,89 ,00	Ξ	_		.89 .00	Ξ	_		'89 '90	5-1 4-2	3-3	8-4 7-5
'92	_	Ξ	Ξ	'91 '92	Ξ	Ξ	=	'91 '92	Ξ	Ξ	Ξ	'91 '92	Ξ	Ξ	Ξ	·91	6-0	4-2 2-4	10-2 4-8
'93 '94	Ξ	=	=	'93 '94	=		=	'93 '94	=		=	'93 '94		=	=	'92 '93 '94	2-4 4-2 2-1	2-4 3-3 2-1 3-3 4-2	7-5 4-2
'93 '94 '95 '96 '97 '98	_			'93 '94 '95 '96 '97 '98		_	_	80 81 82 83 84 85 86 87 88 89 91 91 92 93 94 95 96 97		_		80 81 82 83 84 85 86 87 88 89 90 91 91 92 93 94 95 96	_		_	195 196 197	0-6 5-2 2-3	3-3 4-2	3-9 9-4
'97 '98	3-0		3-0 0-3	'97 '98	=	Ξ	=	'97 '98	=	=	=	'97 '98	3-0	=	3-0	'97 '98	2-3 1-5	1-5 1-2	3-8 2-7
99 00 01	3-0 1-2	0-3	3-0 0-3 1-2	100	=	Ξ		100	=	=		100	Ξ	Ξ	=	100	4-2 0 2	1-2	5-4 0-6
02 03 04		=	1-2	'99 '00 '01 '02 '03 '04		2-1	2-1	199 100 101 102 103 104	2-1	Ξ	2-1	'99 '00 '01 '02 '03 '04 '05 '06	Ξ	1-2	1-2	198 199 100 101 102 103	1-5 0-3 4-2 0-3 1-2 2-1 2-1 1-3 3-1 2-1	1-2 2-4 1-2 0-3 2-1 1-2 2-1 1-3 3-1 1-2 1-3 1-3 1-4 4-0	6-6-6-4-10-8-6-7-5-5-4-8-7-6-6-6-8-7-6-8-7-6-8-8-7-6-8-8-7-6-8-8-7-6-8-8-7-6-8-8-7-6-8-8-7-6-8-8-7-6-8-8-7-6-8-8-7-6-8-8-8-7-6-8-8-8-8
'04 '05	Ξ	Ξ		'04 '05	2-1	Ξ	2-1	104 105	Ξ	Ξ		'04 '05		Ξ		104 105	2-1 1-3	2-1 1-2	4-2 2-5
105 106 107	Ξ	0-3	0-3	'05 '06 '07	Ξ	Ξ		105 106 107	2-1	=	2-1	.06 .07	0-3	Ξ	<u> </u>	104 105 106 107	3-1 2-1	1-3 3-1	4-4 5-2
'08	1-2	=	1-2	'08 '09	=	=	=	'08 '09	=	=	=	'08 '09	_	=	=	108 109	1-2 2-0	1-2 1-3	2-4 3-3
10 11	1-2 — — — — — — — — — — —	3-0 1-2 4-11	1-2 — 3-0	'10 '11	0-3		0-3 2-1	'10 '11	Ξ	1-2	1-2	'10 '11	Ξ	0-3	0-3 — — 2-2	'08 '09 '10 '11 '12 '13 '14 '15 '16 '17 '18 '19	1-2 2-0 3-1 2-1 3-1	1-3 1-2	2-4 3-3 4-4 3-3 7-1 — 4-0 — 2-1
12	=	3-0	3-0	12 13	3-0	=	3-0	12 13	=	1-2	1-2	12 13	2-0	0-2	2-2	12 13	3-1	4-0	/-1
14 15	=	1-2	1-2	14 15	=	_	_	14 15	_	_	_	14 15	_	=	_	114 115	2-0 — 0-0	2-0 — 2-1	4-0
17	_	=	0-3	117	=	Z-1 —	Z-1 —	17	1-1	1-1	Z-Z	17	2-1	=	Z-1 —	117 117	0-0	2-1	2-1
19		4.11	12-18	19	2-0	1-1	3-1	19	3-0		3-0	19	7.4	2-1	2-1 10.12	19 107	110-115	97-120	207-244
108 109 110 111 112 113 114 115 116 117 118 119 110 110 110 110 110 110 110 110 110	8-7 ————————————————————————————————————	4-11	12-10	108 099 10 111 122 13 14 15 16 17 18 19 TOT 70s 80s	0-3 	2-1 	14-0	08 09 10 111 122 13 14 15 16 17 18 19 TOT 70s 80s	1-1 3-0 8-3 4-2 4-1 6-2	1-2 1-2 1-2 1-1 1-1 1-1 1-1 1-1	1-2 	'08 '09 '10 '11 '12 '13 '14 '15 '16 '17 '18 '19 'T0T T0s 80s	2-0 2-1 2-1 ———————————————————————————————	3-6	10-12	70s	26-34 31-27	23-37	49-71 55-60
90s 00s 10s	6-0 2-4	0-3 0-6 4-2 4-5	6-3 2-10	90s 00s	2-1	2-1	4-2	90s 00s 10s	4-2	=	4-2	90s 00s	0-3	1-2	1-5	70s 80s 90s 00s 10s	26-28 18-16	25-29 13-20	51-57 31-36
10s Nats	0-3 1-5	4-2 4-5	6-3 2-10 4-5 5-10	10s Nats	5-3 5-3	5-3 5-3	0-3 2-1 3-0 2-1 2-1 2-1 14-8 4-2 10-6 10-6	10s Nats	4-1 6-2	3-5 3-5	7-6 9-7	10s Nats	4-1 4-4	0-3 	2-1 2-1 10-12 1-5 6-7 6-10	10s Nats	110-115 26-34 31-27 26-28 18-16 10-3 19-10	97-129 23-37 24-33 25-29 13-20 10-6 17-17	207-244 49-71 55-60 51-57 31-36 20-9 36-27
																			93
																		2	33

ANNUAL SEASON SERIES (CONTINUED)

HISTORY AND

NATIONALS

FRANCHISE RECORD BOOK—MONTREAL EXPOS (1969-2004) AND WASHINGTON NATIONALS (2005-PRESENT)

Washington Nationals (2005-present)

RFK Stadium (2005-07), Nationals Park (2008-present)

Montreal Expos (1969-2004)

Jarry Park (1969-76), Olympic Stadium (1977-2004)

CATEGORY	CLUB GENERAL	RECORD
Most Wins, Season Home		
Most Losses, Season Home Most Losses, Season Road		57 [1969] 56 [2008]
Most Consecutive Wins, Home		13 [Aug. 28-Sept. 15, 1979]
Most Consecutive Losses, Home		12 [May 13-June 4, 1969]
Most Wins Over One Club, Home Most Wins Over One Club, Road		10 [ATL, 2015] 9 [at NYM, 2014]
Most Losses To One Club, Home Most Losses To One Club, Road		8 [ATL in 2001 and NYM in 2006] 9 [FLA in 2003]
Most Times Shut Out, Season		21 [2008]
Largest Margin of Victory Largest Margin of Victory, Shutout Largest Margin of Defeat	MARGIN OF VICTORY	21 [July 30, 1978 vs. MIA (W25-4)] 19 [July 30, 1978 at ATL] 18 [May 24, 2000 at SF (L0-18)]
	ONE-RUN GAMES —	
Most Consecutive One-Run Wins Most Consecutive One-Run Losses	DEFICITS OVERCOME	
Largest Deficit Overcome To Win Largest Deficit Overcome To Win, Home Largest Deficit Overcome To Win, Road Largest Deficit Overcome To Win, 9th Inning	9 [May 16, 1997 vs. SFG (down 2-11, W14-13) and July 15 9 [May 16, 1997 vs. SFG (down 2-11, W14-13) and July 15 	5, 2018 vs. MIA (down 0-9, W14-12)] 5, 2018 vs. MIA (down 0-9, W14-12)] 8, 2015 at ATL (down 2-10, W13-12)] 2019 vs. NYM (down 4-10, W11-10]
Largest Lead Relinquished In LossLargest Lead Relinquished In Loss, Home Largest Lead Relinquished In Loss, Road	9 [July 20, 20, 20, 20, 20, 20, 20, 20, 20, 20,	012 vs. ATL (up 9-0 after 5, L10-11)] 012 vs. ATL (up 9-0 after 5, L10-11)] .ug. 28, 1998 at SD (led 8-1, L8-12)]

	LENGTH OF GAME
Longest Game, 9 innings	
	4:01 [Sept. 25, 2016 at PIT W(10-7)
	• •
Longest Game, Extra Innings, Road	
Longest Game, Innings Played	
Longest Game, Innings Played, Home	
Longest Game, Innings Played, Road	19 [July 7, 1985 vs. HOU (W6-3)
Shortest Game 9 innings	
	1:38 [April 18, 1973 vs. PHI (W2-1)
, 3	1:36 [July 6, 1969 at PHI (G2, W5-0)]
· •	
	2:04 [Sept. 21, 1982 at NYM (10 inn., G1, L1-2)
	2:10 [July 31, 1977 vs. LAD (10 inn., L2-8)]
• •	2:04 [Sept. 21, 1982 at NYM (10 inn., G1, L1-2)
	PERSONNEL ———————————————————————————————————
Most Players Used, Season	
Most Players Used, Game, Both Clubs	51 [Sept. 7, 2008 at ATL (ATL 28, WSH 23) and Sept. 3, 2014 at LAD (WSH 26, LAD 25)
CATEGORY	CLUB BATTING RECORD
	RUNS SCORED —
Most Runs Scored, Season	
	14 [Aug. 17, 2019 vs. MIL (14 inn., L14-15) and Aug. 13, 1999 at COL (10 inn., W14-13)
Most Runs Scored, Win	
	14 [Aug. 17, 2019 vs. MIL (14 inn., L14-15)
	21 [April 28, 1996 at COL (W21-9)
Most Runs Scored, Road Win	
Most Runs Scored, Road Win	21 [April 28, 1996 at COL (W21-9)
Most Runs Scored, Road Win	

	HITS —
Most Hits, Game	
Fewest Hits, Game	
Most Extra-Base Hits, Season	
Most Singles, Season	
Most Doubles, Game	
Most Triples, Season	
Most Home Runs, Season, Home Games	
Most Home Runs, Game, Home	1978 at ATL (W19-0), July 27, 2017 vs. MIL (W15-2), Aug. 18 vs. MIL (W16-8)]
Most Consecutive Plate Appearances With A Home Run Most Consecutive Games Hitting at Least One Home Run	
Most Pinch-Hit Home Runs, Game Most Grand Slams, Season	
Most RBI, Season Most RBI, Game Most RBI, Inning	RBI
	NALKS/STRIKEOUTS
Most Walks, 9-inning Game	
Most Strikeouts, 9-inning Game	

	STOLEN BASES —
Most Stolen Bases, Season	
Most Times Caught Stealing, Game	
Most Total Bases, Season	
Most Times Hit By Pitch, Game	
Most Sacrifice Flies, Game	
Most Sacrifice Bunts, Game	
Most GIDP, Game	
Most Runners Left On Base, 9-inning Game	
Most Pinch Hits, Game	
CATEGORY	CLUB PITCHING RECORD
Highest ERA, Season	EARNED RUN AVERAGE
Highest ERA, SeasonLowest ERA, Season	— EARNED RUN AVERAGE —
Highest ERA, Season	### EARNED RUN AVERAGE ###
Highest ERA, Season Lowest ERA, Season Most Complete Games, Season Fewest Complete Games, Season Most Consecutive Complete Games Most Shutouts, Season Fewest Shutouts, Season Most Consecutive Shutouts	### EARNED RUN AVERAGE ### 5.13 [2000] ### 3.03 [2014] ### COMPLETE GAMES ### 49 [1971] ### 0 [2007] ### 4 [June 28-July 1 and 1974 June 7-11, 1981] ### SHUTOUTS ### 19 [2014] ### 3 [2002, 2006 and 2009] ### 4 [May 8-12, 1985]
Highest ERA, Season Lowest ERA, Season Most Complete Games, Season Most Consecutive Complete Games. Most Shutouts, Season Most Shutouts, Season Most Consecutive Shutouts. Most Hits Allowed, Season Most Hits Allowed, Game Fewest Hits Allowed, Inning	### EARNED RUN AVERAGE 5.13 [2000] 3.03 [2014] COMPLETE GAMES 49 [1971] 0 [2007] 4 [June 28-July 1 and 1974 June 7-11, 1981] SHUTOUTS 19 [2014] 3 [2002, 2006 and 2009]

= EARNED RUNS ALLOWED
— HOME RUNS ALLOWED —
vs. MIL (L, 14-15), June 4, 2003 vs. ANA (L2-11) and April 5, 1997 vs. COL (L3-15)]
HIT BATSMEN
92 [2006]
4 [MANY TIMES; last: April 7, 2019 (W12-9)]
21 [1984 and 1985]
WALKS —
352 [2014]
STRIKEOUTS
WILD PITCHES —
RELIEF PITCHING
2.54 [1974]
SAVES —
PERSONNEL —
31 [2019]

CATEGORY	CLUB FIELDING RECORD
	FIELDING PERCENTAGE -
•	
owest Fielding Percentage, Season	
	ERRORS —
	184 [1969
	6 [MANY TIMES; last: Sept. 8, 2006 at COL (L8-11)
	8 [MANY TIMES; last: Sept. 8, 2006 at COL (L8-11)
, , ,	
	13 [June 2-15, 2011 and June 25-July 9, 2014
· ·	
	— DOUBLE PLAYS —
	OUTFIELD ASSISTS
nost outher Assists, dame	THATT TIMES, last. Aug. 7, 2004 at 1100 (WO-S)
CATEGORY II	NDIVIDUAL BATTING RECORD
	— GAMES PLAYED —
Most Games Played, Career	1767 [Tim Wallach
Most Games Played, Season	162 [MANY TIMES Lost Tree Turner 2019
	102 [WANT TIMES; Tast: Hea Tuffler, 2016
	276 [Vladimir Guerrero, April 21, 1998-Aug. 30, 1999
	276 [Vladimir Guerrero, April 21, 1998-Aug. 30, 1999
Most Consecutive Games Started (DH Included)	
Most Consecutive Games Started (DH Included)	
Most Consecutive Games Started (DH Included)	
Most Consecutive Games Started (DH Included)	
Most Runs Scored, Career	
Most Consecutive Games Started (DH Included)	
Most Consecutive Games Started (DH Included)	
Most Runs Scored, Career	
Most Runs Scored, Career	
Most Runs Scored, Career	
Most Consecutive Games Started (DH Included)	
Most Consecutive Games Started (DH Included)	276 [Vladimir Guerrero, April 21, 1998-Aug. 30, 1999
Most Consecutive Games Started (DH Included)	276 [Vladimir Guerrero, April 21, 1998-Aug. 30, 1999
Most Consecutive Games Started (DH Included)	276 [Vladimir Guerrero, April 21, 1998-Aug. 30, 1999
Most Runs Scored, Career	276 [Vladimir Guerrero, April 21, 1998-Aug. 30, 1999
Most Runs Scored, Career	276 [Vladimir Guerrero, April 21, 1998-Aug. 30, 1999
Most Runs Scored, Career Most Runs Scored, Season Most Runs Scored, Season Most Runs Scored, Season Most Runs Scored, Game. BATTING AVERAGE Highest Batting Average, Career (Min. 500 Games) Highest On-Base Percentage, Career (Min. 500 Games) Highest On-Base Percentage, Season Highest Slugging Percentage, Career (Min. 500 Games) Highest Slugging Percentage, Season Most At-Bats, Career Most At-Bats, Season Most At-Bats, 9-inning Game Most At-Bats, Extra Innings	276 [Vladimir Guerrero, April 21, 1998-Aug. 30, 1999
Most Runs Scored, Career	276 [Vladimir Guerrero, April 21, 1998-Aug. 30, 1999
Most Runs Scored, Career	276 [Vladimir Guerrero, April 21, 1998-Aug. 30, 1999
Most Runs Scored, Career	276 [Vladimir Guerrero, April 21, 1998-Aug. 30, 1998
Most Runs Scored, Career Most Runs Scored, Season Most Runs Scored, Season Most Runs Scored, Season Most Runs Scored, Season Most Runs Scored, Game BATTING AVERAGE Highest Batting Average, Career (Min. 500 Games) Highest On-Base Percentage, Career (Min. 500 Games) Highest Slugging Percentage, Season Highest Slugging Percentage, Season Most At-Bats, Career Most At-Bats, Season Most At-Bats, Fextra Innings Most Plate Appearances, Career Most Plate Appearances, 9-inning Game7 [Rondell White, Most Plate Appearances, Extra Innings Most Plate Appearances, Extra Innings	276 [Vladimir Guerrero, April 21, 1998-Aug. 30, 1999

	,	Į	٩
1	1))
ľ	V	1	/

	HITS —
,	
	6 [Anthony Rendon, April 30, 2017 vs. NYM (W23-5)
	6 [Rondell White, June 11, 1995 at SFG (13 inn., W10-8)
	47 [Al Oliver, Aug. of 1982, Marquis Grissom, June of 1994 and Daniel Murphy, May of 2016
• • • • • • • • • • • • • • • • • • • •	- , , , , , , , , , , , , , , , , , , ,
	—— HITTING, HOME RUN STREAKS ————————————————————————————————————
	4 [MANY TIMES; last: Bryce Harper, April 14-17, 2016
•	MULTI-HIT GAMES — MULTI-HIT GAMES
Most Multi-Hit Games Career	MULTI-HIT GAMES —
	65 [Tim Raines, 1986 and Mark Grudzielanek, 1996
	8 [Cristian Guzman, Aug. 26-Sept. 3, 2008 and Bryan Little, Sept. 28, 1983-April 7,1984
	EXTRA-BASE HITS
	89 [Alfonso Soriano. 2006
Most Extra-Base Hits, Month	
	SINGLES —
Most Singles, Career	
Most Singles, Game	5 [MANY TIMES; last: Trea Turner, June 24, 2017 vs. CIN (W18-3)
	DOUBLES —
Most Doubles, Career	401 [Ryan Zimmerman
	TRIPLES —
	82 [Tim Raines
Most Triples, Season	
• •	
	HOME RUNS
	115 [Jose Vidro
Most Home Runs, Season	
Most Home Runs, Season, Home	25 [Vladimir Guerrero, 2000
	22 [Andre Dawson, 1983 and Alfonso Soriano, 2006
	8 [Gary Carter, 1977 against PIT and Bryce Harper, 2015 against PHI
	42 [Bryce Harper, 2015
Most Home Runs, Season, Right-Handed Hitte	r

Most Hama Puna Cassan As 1P	
	11 [Ryan Zimmerman, 2017]
	13 [Bryce Harper, 2015]
	11 [Vladimir Guerrero, 1998]
· · · · · · · · · · · · · · · · · · ·	9 [Brad Wilkerson, 2004; Alfonso Soriano, 2006]
	8 [Vladimir Guerrero, 2000]
Most RBI, Career, Left-Handed Hitter	
Most RBI, Career, Switch Hitter	
Most RBI, Season	
	75 [Vladimir Guerrero, 1999]
	23 [Hubie Brooks, 1985 against PIT]
Most RBI, Season, As 1B	106 [Al Oliver, 1982]
	101 [Gary Carter, 1980]
Most RBI, Season, As P	
, ,	
	29 [Ryan Zimmerman, 2017]
Most RBI, May, Season	
Most RBI, July, Season	
Most RBI, July, Season	

Most Consecutive Games with RBI	10 [Anthony Rendon, April 30 vs. NYM (W23-5) and Mark Reynolds, July 7, 2018 vs. MIA (W18-4)]
Most Multi-RBI Games, Career Most Multi-RBI Games, Season	
	WALKS/STRIKEOUTS —
Most Walks, Season Most Walks, 9-inning Game	
Most Intentional Walks, Season Most Intentional Walks, 9-inning Game	
Most Strikeouts, Season Fewest Strikeouts, Season (Min. 502 Pla Most Strikeouts, Game	
	STOLEN BASES —
Most Stolen Bases, Career Most Stolen Bases, Season Most Stolen Bases, Game Most Stolen Bases, Inning	
	Being Thrown Out
Most Times Caught Stealing, Season Most Times Caught Stealing, Game	
	MISCELLANEOUS —
Most Total Bases, Season	
Most Times Hit By Pitch, Season	
Most Sacrifice Flies, Season	
Most Sacrifice Bunts, Season	
Most GIDP, Season Most GIDP, 9-inning Game	

Most Pinch Hits, Career	
Most Pinch Hits, Season	
Highest Pinch-Hit Batting Average, Career (50 Pinch-Hit AE	346 [Jamey Carroll]
Highest Pinch-Hit Batting Average, Season (10 Pinch-Hit M	linimum)421 [Andrew Stevenson, 2019]
Most Pinch-Hit Home Runs, Season	4 [Hal Breeden, 1973 and Adam Lind, 2017]
	47 [Jose Morales]
Most Pinch-Hit RBI, Season	24 [Jose Morales, 1976]
Most Hits Ry A Pitcher Career	
	2 [MANY TIMES; last: Stephen Strasburg, 2017]
Most Hits By A Pitcher, Game	
	— ROOKIES
	—— ROOKIES ————————————————————————————————————
•	620 [Warren Cromartie, 1977]
,	176 [Ryan Zimmerman, 2006]
	22 [Bryce Harper, 2012 and Juan Soto, 2018]
Most RBI, Season	110 [Ryan Zimmerman, 2006]
,	IIV [Nyan Zimmerman, 2000]
Most Stolen Bases, Season	
Most Stolen Bases, Season	71 [Tim Raines, 1981]
Most Stolen Bases, Season Longest Consecutive-Game Hitting Streak CATEGORY IN	
Most Stolen Bases, Season Longest Consecutive-Game Hitting Streak CATEGORY IN	
Most Stolen Bases, Season Longest Consecutive-Game Hitting Streak CATEGORY IN	
Most Stolen Bases, Season	
Most Stolen Bases, Season	71 [Tim Raines, 1981]
Most Stolen Bases, Season	
Most Stolen Bases, Season	### TITIM Raines, 1981
Most Stolen Bases, Season	### Table
Most Stolen Bases, Season	### Table
Most Stolen Bases, Season	### TITIM Raines, 1981
Most Stolen Bases, Season	
Most Stolen Bases, Season	
Most Stolen Bases, Season	### Table
Most Stolen Bases, Season	71 [Tim Raines, 1981] 17 [Ryan Zimmerman, June 28-July 18, 2006] DIVIDUAL PITCHING GAMES 425 [Tim Burke] 92 [Mike Marshall, 1973] GAMES STARTED 393 [Steve Rogers, 1977] INNINGS 2837.2 [Steve Rogers, 1977] 179.0 [Mike Marshall, 1973] 11.2 [Bill Stoneman, Sept. 1, 1972 at CIN (L0-1)]
Most Stolen Bases, Season	T1 [Tim Raines, 1981] T7 [Ryan Zimmerman, June 28-July 18, 2006] T7 [Ryan Zimmerman, June 28-July 18, 2006] T8 [Record Parks
Most Stolen Bases, Season	71 [Tim Raines, 1981]
Most Stolen Bases, Season	71 [Tim Raines, 1981]
Most Stolen Bases, Season	71 [Tim Raines, 1981] 17 [Ryan Zimmerman, June 28-July 18, 2006] DIVIDUAL PITCHING GAMES 425 [Tim Burke] 92 [Mike Marshall, 1973] GAMES STARTED 393 [Steve Rogers, 1977] INNINGS 2837.2 [Steve Rogers, 1977] 179.0 [Mike Marshall, 1973] 11.2 [Bill Stoneman, Sept. 1, 1972 at CIN (L0-1)] 8.1 [Mike Marshall, Sept. 7, 1973 vs. NYM (G2, L2-4)] WINS 158 [Steve Rogers, 2012] 13 [Ross Grimsley, 1978]
Most Stolen Bases, Season	### TITIM Raines, 1981 ### TITIM RECORD ### TITIM Raines, 1981 ### TITIM Raines, 1981 ### TITIM Raines, 1981 ### TITIM RECORD ### TITIM Raines, 1981 ### TITIM Raines, 1983 ### TITIM Raines, 1981 ### TITIM Raines, 1981 ### TITIM RECORD ### TITIM RECORD ### TITIM RECORD ### TITIM RECORD ### TITIM RAINES ### TITIM RECORD ###

Most Consecutive Wins, Starter Most Consecutive Wins, Reliever	
	LOSSES —
Most Losses, Career	
Most Consecutive Losses, Reliever	
Lowest ERA, Career (Min. 500 IP)	
	COMPLETE GAMES —
Most Complete Games, Career Most Complete Games, Season Most Consecutive Complete Games	
Most Shutouts Carper	SHUTUUTS
Most Shutouts, Season	
	NO-HITTERS —
Most No-Hitters, Career	2 [Bill Stoneman and Max Scherzer] 2 [Max Scherzer, June 20, 2015 vs. PIT and Oct. 3, 2015 at NYM]
	PERFECT GAME ————————————————————————————————————
	— CONSECUTIVE SCORELESS INNINGS —
Most Consecutive Scoreless Innings, Starter	
	HITS ALLOWED —
Most Hits Allowed, Game	
	RUNS ALLOWED —
Most Runs Allowed, Season	
	EARNED RUNS ALLOWED
Most Earned Runs Allowed, Season	
	HOME RUNS ALLOWED
Most Home Runs Allowed, Season	
Most Hit Rateman Carpar	HIT BATSMEN
Most Hit Batsmen, Season	

V	VALKS —————
Most Walks, Season	
Fewest Walks, Season (Min. 162 Innings)	
STR	IKFOUTS
Most Strikeouts, Career, Left-Handed Pitcher	
Most Strikeouts, Career, Right-Handed Pitcher	
Mact Strikaaute Saasan	
	14 [Jeff Fassero, Aug. 11, 1996 vs. CHI (W4-3)]
Most Strikeouts, Game, Reliever	
	SFG (7th inn., W2-1); Jon Rauch, April 26, 2006 vs. CIN (8th inn., L0-5)]
	PITCHES
	•
*	- ' ' '
· ·	
Most Saves, Season	47 [Chad Cordero, 2005]
Most Saves, Pre All-Star Break	31 [Chad Cordero, 2005]
Most Saves, Post All-Star Break	24 [Mel Rojas 1986]
Most Consecutive Appearances Farning a Save	15 [Chad Cordero, June 5-July 2, 2005]
	BALKS
	SALKS
Most Balks, Casson	
	2 [MANY TIMES; last: Stephen Strasburg, Sept. 8, 2013 at MIA (W6-4)]
RC	
0	
	4 [Carl Morton, 1970]
	14 [Chad Cordero, 2004]
Most Strikeouts	

1B 7893 [Andres Galarraga] 2B 1801 [Jose Vidro] 3B 1354 [Tim Wallach] SS 1442 [Chris Speier] OF 3354 [Andre Dawson] C 7345 [Gary Carter] P 237 [Steve Rogers] Most Putouts, Season 18 1B 362 [Dave Cash, 1978] 2B 362 [Dave Cash, 1978] 3B 162 [Tim Wallach, 1984] SS 291 [Chris Speier, 1982] OF 435 [Andre Dawson, 1983] C 1094 [Wilson Ramos, 2016] P 30 [Steve Rogers, 1974]	CATEGORY	INDIVIDUAL FIELDING	RECORD
B		FIELDING PERCENTAGE	
28			
38			
SS			
OF			
C			
P			
Highest Fielding Percentage, Season (Among those who qualified) 1			
B	Р		
28	Highest Fielding Percentage, Seas	on (Among those who qualified)	
28	1B		
SS			
OF. 1.000 [Denard Span, 2013] C 998 [Brian Schneider, 2004] P. 1.000 [MANY PLAYERS; last: Patrick Corbin, 2019] Most Putouts, Career IB 7893 [Andres Galarraga] 2B 1801 [Jose Vidro] 3B 1354 [Tim Wallach] SS 1442 [Chris Speier] OF 3554 [Andre Dawson] C 7,7345 [Gary Carter] P. 237 [Steve Rogers] Most Putouts, Season 1B 1B 1464 [Andres Galarraga, 1988] 2B 362 [Dave Cash, 1978] 3B 162 [Tim Wallach, 1984] SS 291 [Chris Speier] OF 435 [Andre Dawson, 1983] C 1094 [Wilson Ramos, 2016] P. 30 [Steve Rogers, 1974] ASSISTS Most Assists, Career IB 592 [Andres Galarraga] 2B 2,277 [Jose Vidro] 3B 30 [Steve Rogers, 1974] Most Assists, Career IB 592 [Andres Galarraga] B <td< td=""><td>3B</td><td></td><td></td></td<>	3B		
C	SS		
Putouts Putouts Putouts Putouts	0F		1.000 [Denard Span, 2013]
Most Putouts, Career			
Most Putouts, Career	P	1.000 [MA	NY PLAYERS; last: Patrick Corbin, 2019]
Most Putouts, Career		PUTOUTS —	
1801 Jose Vidro 38	Most Putouts, Career		
38			
SS			
OF 3554 [Andre Dawson] C .7345 [Gary Carter] P .237 [Steve Rogers] Most Putouts, Season .1464 [Andres Galarraga, 1988] 1B .362 [Dave Cash, 1978] 3B .162 [Tim Wallach, 1984] SS .291 [Chris Speier, 1982] OF .435 [Andre Dawson, 1983] C .1094 [Wilson Ramos, 2016] P .30 [Steve Rogers, 1974] ASSISTS Most Assists, Career .2737 [Jose Vidro] 1B .92 [Andres Galarraga] 2B .2737 [Jose Vidro] 3B .3285 [Tim Wallach] SS .2551 [Chris Speier] OF .103 [Andre Dawson, 1906] C .843 [Gary Carter] P .462 [Steve Rogers] Most Assists, Season .18 [Al Oliver, 1983] 1B .118 [Al Oliver, 1983] 2B .464 [Danny Espinosa, 2011] 3B .383 [Tim Wallach, 1985] SS .514 [Orlando Cabrera, 2001] OF .24 [Ellis Valentine, 1978 and Warren Cromartie, 1978] OF .108 [Gary Carter, 1980] </td <td></td> <td></td> <td></td>			
C .7345 [Gary Carter] P .237 [Steve Rogers] Most Putouts, Season .1464 [Andres Galarraga, 1988] 2B .362 [Dave Cash, 1978] 3B .162 [Tim Wallach, 1984] SS .291 [Chris Speier, 1982] OF .435 [Andre Dawson, 1983] C .1094 [Wilson Ramos, 2016] P .30 [Steve Rogers, 1974] ASSISTS Most Assists, Career .592 [Andres Galarraga] 2B .2737 [Jose Vidro] 3B .3285 [Tim Wallach] SS .2551 [Chris Speier] OF .051 [Andre Dawson] C .843 [Gary Carter] P .462 [Steve Rogers] Most Assists, Season .18 [Al Oliver, 1983] 1B .18 [Al Oliver, 1983] 2B .464 [Danny Espinosa, 2011] 3B .383 [Tim Wallach, 1985] SS .514 [Orlando Cabera, 2001] 3B .383 [Tim Wallach, 1985] C .24 [Ellis Valentine, 1978 and Warren Cromartie, 1978] C .108 [Gary Carter, 1980]			
P			
Most Putouts, Season 1B			
18	Υ		237 [Steve Rogers]
2B 362 [Dave Cash, 1978] 3B 162 [Tim Wallach, 1984] SS 291 [Chris Speier, 1982] OF 435 [Andre Dawson, 1983] C 1094 [Wilson Ramos, 2016] P 30 [Steve Rogers, 1974] ASSISTS Most Assists, Career 1B 592 [Andres Galarraga] 2B 2737 [Jose Vidro] 3B 3285 [Tim Wallach] SS 2551 [Chris Speier] OF 103 [Andre Dawson] C 843 [Gary Carter] P 462 [Steve Rogers] Most Assists, Season 118 [Al Oliver, 1983] 1B 464 [Danny Espinosa, 2011] 3B 464 [Danny Espinosa, 2011] 3B 383 [Tim Wallach, 1985] SS 514 [Orlando Cabrera, 2001] OF 24 [Ellis Valentine, 1978 and Warren Cromartie, 1978] C 108 [Gary Carter, 1980]	Most Putouts, Season		
38	1B		1464 [Andres Galarraga, 1988]
SS			
OF. 435 [Andre Dawson, 1983] C 1094 [Wilson Ramos, 2016] P 30 [Steve Rogers, 1974] Most Assists, Career 1B 592 [Andres Galarraga] 2B 2737 [Jose Vidro] 3B 3285 [Tim Wallach] SS. 2551 [Chris Speier] OF. 103 [Andre Dawson] C 843 [Gary Carter] P 462 [Steve Rogers] Most Assists, Season 118 [Al Oliver, 1983] 2B 464 [Danny Espinosa, 2011] 3B 383 [Tim Wallach, 1985] SS 514 [Orlando Cabrera, 2001] OF 24 [Ellis Valentine, 1978 and Warren Cromartie, 1978] C 108 [Gary Carter, 1980]			
C			
ASSISTS			
Most Assists, Career Separate Separate			
Most Assists, Career 1B 592 [Andres Galarraga] 2B 2737 [Jose Vidro] 3B 3285 [Tim Wallach] SS. 2551 [Chris Speier] OF. 103 [Andre Dawson] C 843 [Gary Carter] P. 462 [Steve Rogers] Most Assists, Season 118 [Al Oliver, 1983] 2B 464 [Danny Espinosa, 2011] 3B 383 [Tim Wallach, 1985] SS. 514 [Orlando Cabrera, 2001] OF. 24 [Ellis Valentine, 1978 and Warren Cromartie, 1978] C 108 [Gary Carter, 1980]	P		30 [Steve Rogers, 1974]
1B .592 [Andres Galarraga] 2B .2737 [Jose Vidro] 3B .3285 [Tim Wallach] SS .2551 [Chris Speier] OF .103 [Andre Dawson] C .843 [Gary Carter] P .462 [Steve Rogers] Most Assists, Season .118 [Al Oliver, 1983] 2B .464 [Danny Espinosa, 2011] 3B .383 [Tim Wallach, 1985] SS .514 [Orlando Cabrera, 2001] OF .24 [Ellis Valentine, 1978 and Warren Cromartie, 1978] C .108 [Gary Carter, 1980]		ASSISTS —	
2B 2737 [Jose Vidro] 3B 3285 [Tim Wallach] SS 2551 [Chris Speier] OF 103 [Andre Dawson] C .843 [Gary Carter] P 462 [Steve Rogers] Most Assists, Season 118 [Al Oliver, 1983] 2B 464 [Danny Espinosa, 2011] 3B 383 [Tim Wallach, 1985] SS 514 [Orlando Cabrera, 2001] OF 24 [Ellis Valentine, 1978 and Warren Cromartie, 1978] C 108 [Gary Carter, 1980]	Most Assists, Career		
3B 3285 [Tim Wallach] SS 2551 [Chris Speier] OF 103 [Andre Dawson] C 843 [Gary Carter] P 462 [Steve Rogers] Most Assists, Season 18 1B 118 [Al Oliver, 1983] 2B 464 [Danny Espinosa, 2011] 3B 383 [Tim Wallach, 1985] SS 514 [Orlando Cabrera, 2001] OF 24 [Ellis Valentine, 1978 and Warren Cromartie, 1978] C 108 [Gary Carter, 1980]			
SS. 2551 [Chris Speier] OF. 103 [Andre Dawson] C .843 [Gary Carter] P 462 [Steve Rogers] Most Assists, Season 118 [Al Oliver, 1983] 2B 464 [Danny Espinosa, 2011] 3B 383 [Tim Wallach, 1985] SS. 514 [Orlando Cabrera, 2001] OF. 24 [Ellis Valentine, 1978 and Warren Cromartie, 1978] C 108 [Gary Carter, 1980]			
0F. 103 [Andre Dawson] C			
C			
P. 462 [Stevé Rogers] Most Assists, Season 118 [Al Oliver, 1983] 2B 464 [Danny Espinosa, 2011] 3B 383 [Tim Wallach, 1985] SS. 514 [Orlando Cabrera, 2001] 0F 24 [Ellis Valentine, 1978 and Warren Cromartie, 1978] C 108 [Gary Carter, 1980]			
Most Assists, Season .118 [Al Oliver, 1983] 2B .464 [Danny Espinosa, 2011] 3B .383 [Tim Wallach, 1985] SS .514 [Orlando Cabrera, 2001] OF .24 [Ellis Valentine, 1978 and Warren Cromartie, 1978] C .108 [Gary Carter, 1980]			
1B			462 [Steve Rogers]
2B 464 [Danny Espinosa, 2011] 3B 383 [Tim Wallach, 1985] SS 514 [Orlando Cabrera, 2001] OF 24 [Ellis Valentine, 1978 and Warren Cromartie, 1978] C .108 [Gary Carter, 1980]	Most Assists, Season		110 [M 01: 1002]
3B 383 [Tim Wallach, 1985] SS. 514 [Orlando Cabrera, 2001] OF. 24 [Ellis Valentine, 1978 and Warren Cromartie, 1978] C 108 [Gary Carter, 1980]			
SS			
0F			
C108 [Gary Carter, 1980]			
I			
	1		

TRIPLE YOUR PLEASURE

	ERRORS —
Most Errors, Career	
1B	73 [Andres Galarraga]
2B	71 [Jose Vidro]
	147 [lan Desmond]
	87 [Vladimir Guerrero]
	73 [Gary Carter]
Most Errors, Season	
Most Errors, Game	/ [MANT TIMES; last: Steve Rogers, 1377]
	3 [MANY TIMES; last: Randy Ready, Sept. 10, 1993 vs. CIN, 10 inn.]
P	

It took 1,882 games, and more than 11 seasons in D.C. before the Nationals experienced the thrill of turning a triple play.

On July 29, 2016 at AT&T Park in San Francisco, the Nationals clung to a 4-1 lead in the bottom of the eighth inning. The Giants loaded the bases with nobody out, bringing the dangerous Brandon Crawford to the plate. Dusty Baker brought lefty Sammy Solis in to pitch and bolstered his defense, inserting shortstop Danny Espinosa and first baseman Ryan Zimmerman behind Solis. Some may be inclined to refer to this as a "triple switch," but Espinosa was inserted straight up for Wilmer Difo, while Solis and Zimmerman entered on a "double switch."

Crawford ripped a line drive directly at Zimmerman, who was playing the line to prevent an extra base hit. Zimmerman caught the line drive and stepped on first base to double off Buster Posey. Former National Denard Span read the line drive off the bat as a base hit and broke from third base, assuming he would trot home. Zimmerman calmly tossed the ball across the diamond, where Anthony Rendon was waiting near the bag. He caught it, stepped on third base and completed the first triple play in Washington Nationals history (2005-present). It was also the first 3-3-5 triple play in Major League history.

Beyond that historic night, below are some notes on where the triple play fits into Washington's baseball history.

THE LAST TIME A D.C.-BASED TEAM HIT INTO A TRIPLE PLAY: May 19, 2010 vs. NYM. Cristian Guzman laced a sinking liner to center field that resulted in an unconventional 8-2-6-3 triple play. Angel Pagan retired Guzman by snagging the line drive, but Pagan's throw to second base was off target and bounced toward the mound, where the catcher Henry Blanco raced to scoop it up. Blanco immediately fired the ball to shortstop Jose Reyes at second base to double off Livan Hernandez. Reyes then gunned the ball to first baseman like Davis, who toed the bag to "triple" off Myjer Morgan, who began the play at first base.

THE LAST TRIPLE PLAY TURNED BY THE WASHINGTON SENATORS: July 30, 1968 at Cleveland Stadium. It was an unassisted triple play turned by Ron Hansen, who caught Joe Azcue's popup before tagging Dave Nelson (began play on second base) and Russ Snyder (began play on first base) out in sequence to cap the bottom of the first inning.

THE LAST TIME A DC-BASED TEAM TURNED A TRIPLE PLAY IN A HOME GAME: April 24, 1954 vs. BOS. With runners on first (Billy Goodman) and second (Tom Brewer) base, BOS' Karl Olsen popped up a bunt and the AL Nationals turned a 1-6-3 triple play as left-handed pitcher Mickey McDermott and shortstop Mel Hoderlein each recorded a putout and an assist on the play. First baseman Roy Sievers finished feat with a putout.



WASHINGTON NATION

NOTE: 355 players appeared in at least one game with the Washington Nationals in 14

seasons (2005-19).
PLAYERS / PITCHERS BY SEASON
200555 total / 25 pitchers
200657 total / 29 pitchers
200747 total / 26 pitchers
200850 total / 25 pitchers
200955 total / 30 pitchers
2010
201144 total / 24 pitchers
2012
2013
2014
2015
2016
2017
201853 total / 31 pitchers
201950 total / 31 pitchers
A (12)
ABAD, Fernando

	49 total / 24 pitchers
2018	53 total / 31 pitchers
2019	50 total / 31 pitchers
A	50 total / 31 pitchers (12)2013
ABAD, Fernando	2013
ABREU. Winston	2007
ADAMS, Austin	2017-18
ADAMS, Matt	2018-19
ALBALADEJU, Jonathar	2017-16 2018-19 1. 2007 2017 2011 13
ALBERS, Matt	2017
ANDERSON, Marion	2006
ANKIEL, KICK	
ARMAS JR., IOHY	2007
ASTACIO, PEGIO	2006
AVALA Luis	2005 2007 09
AIALA, LUISR	2010 2005, 2007-08
RACSIK Mike	2007
BAFRGA Carlos	200
BALESTER Collin	2005 2008-11
BARD, Josh	2009
BARRACI OUGH, Kyle	2008-11
BARRERA, Tres	2019
BARRETT, Aaron	2014-16, 2019
BATISTA, Miguel	2014-16, 2019 2014-16, 2010
BATISTA, Tony	2007 2017
BAUTISTA, Rafael	2017
BEIMEL, Joe	2009
BELISLE, Matt	2016 2007-09
BELLIARD, Ronnie	2007-09
BENNETT, Gary	2005 2005-10
DERGMANN, Jason	2003-11
DERIVADINA, RUGEI	2008-13
RI ANCO Topy	2001
RI ANTON Inc	2017
BLAZEK Michael	2019
BLEVINS, Jerry	2014
BONIFACIO, Emilio	2008
BOOKER, Chris	2011 2005 2012 2012 2014 2006 2006-07
BOURQUE, James	2019 2006-07
BOWIE, Micah	2006-07
BRAY, Bill	2006
BRODERICK, Brian	2011
BROWN, Corey	2000-07 2010 2011-13
BRUNEY, Brian	2010
BURKE, Jamie	2009-10
BURNETT, Sean	2009-12, 16
BUKKISS, Emmanuel	2011-13 2010 2009-10 2009-12, 16 2015 2005-06
BIKU, Marlon	2005-06 (30)

C (30) =	
CABRERA, Asdrubal	
CABRERA, Daniel	2009
CAMPBELL. Brett	2006
CAPPS. Matt	2010
CAPPS, Matt CARPENTER, David	2015
CARRASCO, Hector	2005
CARROLL, Brett	2012
CARROLL, Jamey	2005
CASTILLA, Vinny	2005
CASTO. Korv	2007-08
CASTRO, Bérnie	2006
CEDENO, Xavier	2013-15
CFPICKY Matt	2005
CHAVEZ, Endy	2005
CHAVEZ, Endy CHICO, Matt	2007-08, 2010
CHURCH, Ryan	2005-07
CINTRON, Alex	2009
CLAYTON, Royce	2006
CLIPPARD, Tyler	2008-14
COFFEY, Todd	2011
COLE, A.J	2015-17
COLLINS, Tim	2018
COLOME, Jesus	
CORA, Alex	2011
CORBIN, Patrick	2019
CORCORAN, Roy	2006
CORDERO, Chad	2005-08
CORDERO, Jimmy	2018
CORDERO, Wilfredo	2005
CRUZ, Deivi	2005

ALS ALL-TIME ROS	TER
DAVIS, Erik DAVIS, Erik DAVIS, Erik DAVIS, Erik DAVIS, Lorik DE LOS SANTOS, Abed DeBOSA, Mark DESMOND, lan DESIS, Davis DEN DEKKER, Mett DESMOND, lan DEN DERWIER, Ross DERWIER, Ross DEWILER, Ross DOBRIS, Greg DOOLTITIE, Sean DORTA, Melvin DOZIER, Brian DOZIER, Brian DRESE, Ryan DRESE, Ryan DRESE, Ryan DRESE, Ryan DRESE, Ryan DRESE, Ryan DIKE, ZACH DUKES, Lijah DUKE, Joen ERJON, Adam ESDEN, Jees ESCOBAR, Alex ESCOBAR, Vanel ESSCHORA, Johnny ESTRADA, JOHNNY ESTRADA	2013 2005 .2005-06 2017 2015 2013 2012 2015-16
DESMONU, Ian. 2007, DIFO, Wilmer 2008, Greg 2001, Milmer 2008, Greg 2001, Milmer 20	.2009-15 2009-14 .2015-19 2014 .2017-19 2006 2019 .2005-06 .2016-17 .2012-13
DUKES, Elijah. DUNN, Adam. E (9) EATON, Adam EISCHEN, Joey. ELIAS, Roenis ENCISH, Joese	.2008-09 .2009-10 .2017-19 .2005-06 2019
ESCOBAR, Alex ESCOBAR, Yunel ESPINOSA, Danny ESTRADA, Johnny ESTRADA, Marco F(5)	2016 2015 .2010-16 2008 .2008-09
FEDDE, ETICK. FICK, Robert FISTER, Doug. FLORES, Jesus	.2017-19 .2006-07 .2014-15 2011-12 2014
GARCIA, Christian GAUDIN, Chad GIOLITO, Lucas GLOVER, Koda GODWIN, Tyrell GOMES, Yan. GOMES, Jonny	2012 2011 2016 .2016-19 2005 2019
GONZALEZ, Alberto. GONZALEZ, Michael. GONZALEZ, Gio GONZALEZ, Wiki. GOODWIN, Brian. GORZELANNY, Tom GOTT, Trevor.	.2008-10 2012 .2012-18 2006 .2016-18 .2011-12 .2016-18
GRACE, Matt. GREEN, Grant GRYBOSM, Kevin GUERRA, Javy. GUILLEN, Jose. GUTHRIE, Jeremy. GUZMAN, Cristian	.2015-19 2017 2006 2019 .2005-06 2017 2007-10
HLUNES, Jesus GARATE, Victor GARCIA, Christian GARCIA, Christian GARCIA, Christian GARCIA, Christian GARCIA, Christian GARCIA, Christian GOLUDIN, Christian GONDA, Lander, Christian GONZALEZ, Globerto, Control Control GONZALEZ, Wiki GOONZALEZ, Wiki GOONZALEZ, Wiki GOONZALEZ, Wiki GOONZALEZ, Wiki GOONZALEZ, Wiki GOONZALEZ, Wiki GOUZHAN, Torror GONZALEZ, Wiki GOUZHAN, Fortan GONZALEZ, Wiki GOUZHAN, Christian GOUZHAN, Christian GOUZHAN, Christian GULER, Javy GUILLEN, Jose GUIHEN, Jose GUIHEN, Jose GUIHEN, Jose GUIHEN, Jose GUIHAN, Gristian JOSOT HAIRSTON J., Jerry, HAIRSTON J., Jerry, HAIRSTON J., Jerry, HAIRSTON J., Jerry, HAIRSTON, Soott HAIRAMONDS, Jeffrey HARREN, Dan HARPER, Brandon HARPER, Broee HARRIS, Brendan HARPER, Broee HARRIS, Grendan HARRER, Grendan HARRER, Jerry HERNANDEZ, Christ HERNANDEZ, Livian 2005-06, HERNANDEZ, Meise	2011 .2013-14 2005 2005 .2007-09 2013
HARYER, Brandon HARPER, Bryce HARRIS, Brendan HARRIS, Willie HEISEY, Chris HELLICKSON, Jeremy HERNANDEZ, Anderson HERNANDEZ, Anderson	2006 .2012-18 .2005-06 .2008-10 .2016-17 .2018-19 .2008-09
HERNERA Kelvin HILL, Shawn HILL, Shawn HILL, Taylor HINCKLEY, Mike HOLLAND, Greg HORGAN, Joe HUBSON, Daniel HUGHES, Travis LITIBLE, Cocar	2003-11 2018 .2006-08 .2014-15 .2008-09 2018 2005 2019
IZTURIS, Cesar	2012
Z(URIX, Cesar 1(8)	2006 112, 2017 2015 2019 2007 2008-09 2015 .2013-15
KARNS, Nathan KEARNS, Austin KELLY, Shawn KELLY, Shawn KELLY, Kenny KENDRICK, Howie KENNEDY, Adam KENSING, Logan KJEBOOM, Spencer	2013 .2006-09 .2016-18 2005 .2017-19 2010 2009 2018-19

KIEBOOM, Carter	2019
KIEBOUM, Carter KIM, Sun-woo KIMBALL, Cole KING, Ray KINTZLER, Brandon KOBERNUS, Jeff KROL, Ian	2005
KING, Ray	2007-08
KOBERNUS, Jeff	.2013-14
KROL, IanL (17)	ZU13
L (17) LANGERHANS, Ryan LANNAN, John LANGAN, John LAROCHE, Adam LATOS, Mat LECROY, Matthew LEDEZMA, Wil LEOR, Sandy LIDGE, Brad LIND, Adam LOALZA, Esteban LOBATON, Jose LO DUGA, Paul LOMARNO, George LOMBARNOZZI, Steve LOPEZ, Felipe LOPEZ, Felipe LOPEZ, Symaldo LOPEZ,	2007-08
LaROCHE, Adam	.2011-14
LeCROY, Matthew	2016
LEDEZMA, Wil	2012 14
LIDGE, Brad	2012
LIND, Adam LOAIZA, Esteban	2017
LOBATON, Jose	.2014-17
LOGAN, Nook.	.2006-07
LOMBARD, George LOMBARDOZZI, Steve	2006
LOPEZ, Felipe	.2006-08
LOPEZ, Reymildo MacDUGAL Mike MacNoWAR (nb MACKOWAR (nb MADSON, Ryan MALEVSKI, Gary MALDONADO, Carlos MARGUS, Jason MARGUS, Margus MARGUS, Margus MARGUS, Shairon MARGUS, Shairon MARGUS, Shairon MARGUS, Shairon	2010
MACKOWIAK, Rob	2009
MADSON, Ryan	2017-18
MALDONADO, Carlos20	10, 2012
MANNING, Charlie MARQUIS. Jason	2008 .2010-11
MARRERÓ, Chris20	11, 2013
MARTIN, Rafael	2015
MARTIS, Shairon MATEO Henry	2008-09
MARTIN, Nafael MARTIN, Rafael MARTIS, Shairon. MARTIS, Shairon. MATEO, Henry MATOS, Luis MATINELIS, Ryan MAXWELL, Justin MAYA, Yunesky. 2010- MCCOWIN, Kyle MCLOUTH, Nate. MELANCON, Mark MENCH, Kevin. MELINGE, Lastings	2006
MAXWELL, Justin2007,	2009-10
MAYA, Yunesky2010- McGOWIN Kyle	11, 2013 2018-19
McLOUTH, Nate	2014
MENCH, Kevin	2016
MILLEDGE, Lastings	2008-09
MILONE, Tommy20	11, 2018
MONTERO, Miguel	2018
McGOWIN, Kyle McLOUTH, Nate. MCLOUTH, Nate. MCLANCON, Mark MENCH, Kevin. MILLEDGE, Lastings MILLER, Justin. MILLER, Justin. MILORE, Tommy. 20 MOKE, Graret. MONTZ, Luke. MONTZ, Luke. MORSE, Nyer. MUNDS, Wer. MUNDS, Wer. MUNDS, Wer. MUNDS, Amie. MUNDS, Amie. MUNDS, Amie. MUNDS, Amie. MUNDS, Amie.	2012-15
MORGAN, Nyjer	.2009-10
MURSE, Mike	2007
MURPHY, Daniel	.2016-18
MUNDZ, Arnie. MURPHY, Daniel. N (5) NADY, Xavier. NIEVES, Wil. NITKOWSKI, C.J.	2012 .2008-10
NITKOWSKI, C.J.	2005
NIA, Layrice	2011 2019
O'CONNOR Mike 20	nc 2000
OCHIVON, MINE. OHKA, Tomo. OHLENDORF, Ross. OLSEN, Scott ORR, Pete. ORTIZ, Ramon OSIK Keith	2005
OHLENDORF, Ross	2013
ORR, Pete	2008 00
OLSEN, Scott	2006
OSUNA, Antonio	2005
OSUK, Antonio OSUNA, Antonio OSUNA, Antonio P (14) PADILLA Jorge PAPELBON, Jonathan PARRA, Gerardio PAITERSON, Corey, PAITERSON, John PEACOCK, Brad PERNA, Wily Mo PERALTA, Joel PEREZ, Beltran PEREZ, Eury PEREZ, Gliver	2009
PARRA, Gerardo	2019
PATTERSON, Corey PATTERSON, John	2005-07
PEACOCK, Brad	2011
PERALTA, Joel	2010
PEREZ, Beltran	2012-13
PEREZ, Odalis	2008
PERRY, Ryan	2012
PETIT, Yusmeiro	2016
R (26) RABURN, Ryan. RAINEY, Janner. RAINEY, Janner. RAMREZ, Santiago. RAMOS, Wilson RASNER, Darrell RAUCH, Jon. READ, Raudy. CREDDING, Tim. RENDON, Anthony. RESTOVICH, Michael. REYWRICES, Mark. REYWOLDS, Mark. REYWOLDS, Mark.	2017
RAINEY, TannerRAMIREZ, Santiago	2019
RAMOS, Wilson	.2010-16
RAUCH, Jon	2005
READ, Raudy20 REDDING. Tim	17, 2019 2007-08
RENDON, Anthony	.2013-19
REVERE, Ben	2007
REYNOLDS, MarkRFYNOLDS, Matt.	2018

. 2019	RIVERA, Saul	2006-09
. 2005	RIVERO, Felipe	2015-16
. 2019 . 2005 . 2011 07-08	ROARK, Tanner	2013-18
07-08 17-18	ROBINSON, Clint	2015-16
13-14	RODRIGHEZ Foliv	2017-19
.2013	RODRIGUEZ, Tenzy	2011-13
	RODRIGUEZ, Ivan	2010-11
07-08	RODRIGUEZ, Jefry	2018
07-12	ROMERO, Enny	2017-18
11-14	ROSENTHAL Trevor	2019
2016	P7EDC7VNSKI Marc	2015-19
.2016 .2006 .2009 12-14 .2012 .2017 .2005 14-17	S (37)	2010
12-14	SANCHES, Brian	2008
. 2012	SANCHEZ, Adrian	2017-19
. 2017	SANCHEZ, Anibal	2019
. 2005	SCHERZER, Wax	2015-19
2008	SCHNFIDER Rrian	2005-07
. 2008 06-07 . 2006	SCHRODER Chris	2006-08
. 2006	SEGOVIA, Zack	2009
11-13 06-08	SEVERINO, Atahualpa	2010-11
06-08	SEVERINO, Pedro	2015-18
.2016	SHELL, Steven	2008-09
2009	SIERRA Moises	2018
2008	SIMONTACCHI, Jason	2010
17-18	SIPP, Tony	2019
05-06	SLATEN, Doug	2010-11
. 2009 . 2008 17-18 05-06 . 2012 . 2008	SLEDGE, Terrmel	2005
. 2008 10-11	SOLANO Ibanatan	2012 12
2013	SOLIS Sammy	2015-18
. 2013 09-10	SORIANO. Alfonso	2006
. 2015 08-09	SORIANO, Rafael	2013-14
08-09	SOSA, Jorge	2009
05-06	SOTO, Juan	2018-19
. 2006	SOUZA JR., Steven	2014
. 2006 11-14 09-10 . 2013 18-19	SPAN, Dellard	2013-13
2013	SPIVEY, Junior	2007-06
18-19	STAIRS, Matt	2011
.2014 .2016 .2010 08-09	STAMMEN, Craig	2009-15
. 2016	STANTON, Mike	2005-06
. 2010	STEVENSON, Andrew	2017-19
18_19	STRASRIEG Stenhen	2010-13
	orrando direction and a second	
.2018	STRICKI AND. Hunter	2019
. 2018 08-10	STRICKLAND, Hunter SUERO, Wander	2019
18-19 , 2018 08-10 , 2018	STRICKLAND, Hunter SUERO, Wander2012	2019 2018-19 -13, 2018
. 2018 08-10 . 2018 . 2008	STRICKLAND, Hunter	2019 2018-19 -13, 2018
, 2018 08-10 , 2018 , 2008 12-15	STRICKLAND, Hunter SUERO, Wander SUZUKI, Kurt	2019 2018-19 -13, 2018
, 2018 08-10 , 2018 , 2008 12-15 09-10 09-12	STRICKLAND, Hunter. SUERO, Wander SUZUKI, Kurt. 2012 TAVAREZ, Julian. TAVERAS, Willy. TAVIOR Michael A	2019 2018-19 -13, 2018 2009 2010 2014-19
, 2018 08-10 . 2018 . 2008 12-15 09-10 09-12 . 2007	STRICKLAND, Hunter- SUERO, Wander SUZUKI, Kurt	2019 2018 -13, 2018 2009 2014 -19 2014 -15
, 2018 08-10 , 2018 , 2008 12-15 09-10 09-12 , 2007 16-18	STRICKLAND, Hunter. SUERO, Wander SUZUKI, Kurt. 2012 TAVAREZ, Julian. TAVERAS, Willy. TAYLOR, Michael A. THORNTON, Matt TORRES, Carlos.	2019 2018-19 -13, 2018 2009 2010 2014-19 2014-15 2018
2018 08-10 .2018 .2008 12-15 09-10 09-12 .2007 16-18	STRICKLAND, Hunter SUZUKI, Kurt	
.2018 08-10 .2018 .2008 12-15 09-10 09-12 .2007 16-18	STRICKAND, Hunter SUZUKI, Kurt. 2012 TAVAREZ, Julian. THINI TAVERAS, Willy TAYLOR, Michael A. THORNTON, Matt TORRES, Carlos TRABER, Billy TRACY, Chad.	
.2018 08-10 .2018 .2008 12-15 09-10 09-12 .2007 16-18	STRICKLAND, Hunter SUZUKI, Kurt. 2012 TAVAREZ, Julian TAYLERA, Willy TAYLOR, Michael A. HHORNTON, Matt TORRIES, Carlos. TRAGER, Billy TRAGER,	
2018 08-10 .2018 .2008 12-15 09-10 09-12 .2007 16-18 .2012 08-10 .2015	STRICKAND, Hunter. SUERO, Wander. SUZUKI, Kurt	
.2018 .2018 .2018 .2008 12-15 .09-10 .2007 16-18 .2012 .2012 .208-10 .2005 .2011 .2019	SIRICKAND, Hunter SUZUKI, Kurt. 2012 TAVAREZ Julian TY(11) TAVAREZ Julian TAYUERAS WIII) TAYUERAS WIIID. TAYUERAS WIIID. TAYUERAS WIIID. TAYUERAS WIIID. TAYUERAS WIIID. TARADER BIIIV. TRABER BIIV.	
.2018 08-10 .2018 .2008 12-15 09-10 09-12 .2007 16-18 .2012 08-10 .2005 .2011 .2019	SIRICKAND, Hunter SUZUKI, Kurt	
2018 08-10 08-10 2018 2008 12-15 09-10 09-12 2007 16-18 2012 08-10 2005 2019 2008	STRICKLAND, Hunter SUZUKI, Kurt. 2012 TAYAREZ, Julian. 1(11) TAYAREZ, Julian. 1AYERAS, Willy TAYLOR, Michael A. 1HORNTON, Matt TORRES, Carlos. 1RABER, Billy 1. TRALY, Chad. 1. TREINEN, Blake TUCKER, T.J. 1URNER, Jacob. 1URNER, Jacob. 1URNER, Tea. 1000 UGGLA, Dan. 10(5)	
2018 08-10 2018 2018 2008 12-15 09-10 09-12 2007 16-18 2012 2015 2011 2019 2008 2008	SIRICKAND, Hunter SUZUKI, Kurt. 2012 TAVAREZ, Julian. T(11) TAVAREZ, Julian. TAYLOR, Michael A. HHORNTON, Michael A. HHORNTON, Matt TORRES, Carlos. TRABER, Billy. TRACY, Chad. TRENEN, Blake TUCKER, 1J	
2018 08-10 2018 2018 2018 2018 12-15 199-10 199-12 2007 16-18 2012 08-10 2015 2011 2019 2008 2008 2008 2008	STRICKAND, Hunter SUZUKI, Kurt	
2018 08-10 2018 2008 12-15 09-10 09-12 2007 16-18 2012 2012 2012 2019 2008 2005 2019 2	SIRICKAND, Hunter SUZUKI, Kurt. 2012 TAVAREZ Julian T(11) TAVAREZ Julian T(11) TAYAPERA, Wilhy TAYLOR, Michael A. THONNYON, Matt TORRIES, Carlos. TREADER, Billy TREINEN, Blades TUCKER, TJ TURNER, Jacob TURNER, Irea UGGLA, Dan VARGAS, Claudio VENTERS, Johnny VENTO, Mike	
2018 08-10 .2018 .2018 .2018 .2018 .2012 .09-10 .09-12 .2017 .2017 .2012 .2016 .2011 .2019 .2018 .2019	SIRICKAND, Hunter SUZUKI, Kurt	
2018 08-10 2018 12-15 09-10 12-15 09-10 16-18 2012 08-10 2005 2011 2019 2008 2005 2011 2009 2008 2005	SIRICKAND, Hunter SUZUKI, Kurt	
2018 08-10 2018 2008 12-008 12-15 09-10 09-12 2007 16-18 2012 2015 2015 2011 2008 2005 2013 2009-10 08-09 2006 2005 2005 2005 2005	SIRICKLAND, Hunter SUZUKI, Kurt. 2012 TAVAREZ, Julian. 1011 TAVAREZ, Julian. 1011 TAYLERAS, Willy. 1AYLOR, Michael A. 11HORNTON, Matt 10RRES, Carlos RABER, Billy RRACY, Chad 1RENER, ISA 10 URNER, Jacob 10RNER, Jacob 10RNER, Trea 10 UGGLA, Dan V(6) VARGAS, Claudio V(6) VARGAS, Claudio V(7) VENTERS, Johnny VENTO, Mike VIDRO, Jose VILLONE, Ron. 1000	
2018 08-10 2018 2018 2018 2018 12-15 199-10 199-12 2007 16-18 2012 2012 2013 2019 2008 2005 2006 2006 2006 2006	SIRICKAND, Hunter SUZUKI, Kurt	
2018 08-10 2018 2018 2018 2018 2008 2018 2008 2012 215 99-10 99-12 2007 16-18 2012 2019 2008 2005 2011 2008 2005 2019 2008 2005 2005 2009 15-16	SIRICKAND, Hunter SUZUKI, Kurt. 2012 TAVAREZ, Julian T(11) TAVAREZ, Julian TAYLERA, Willy TAYLOR, Michael A. HHORNTON, Matta TORRES, Carlos TRABER, Billy TRACY, Chad TRENEN, Blake TUCKER, J.J. 10 TURNER, Jacob TURNER, Frea U(1) VENTERS, Johnny VENTO, Mike VIDRO, Jose VILLORE, Ron. VOTH, Austin W(18) WAGNER, Ryan WALKER, Fiver	2019-19-2018-1
2018 08-10 2018 2018 2018 2018 2018 12-15 09-10 199-10 199-12 2007 16-18 20012 2005 2005 2005 2005 2009 15-16 2009 15-19 2009	SIRICKAND, Hunter SUZUKI, Kurt	2019 2018-19 -13, 2018 -2009 -2019 -2010 -2014-15 -2018 -2018 -2018 -2018 -2018 -2018 -2018 -2019
2018 08-10 2018 2018 2018 12-15 2008 12-15 09-10 09-12 2007 12-10 16-18 2012 2017 2008 2005 2011 2008 2005 2013 2008 2005 2019 2008 2005 2019 2008 2005 2019 2008 2005 2019 2008	SIRICKAND, Hunter SUZUKI, Kurt. 2012 TAVAREZ, Julian T(11) TAVAREZ, Julian TAYLOR, Michael A. HHORNYON, Matt TORRIES, Carlos. TRABER, Billy TRABER, Billy TRABER, Billy TRABER, Billy TRABER, Billy TRABER, Billy TRABER, Trea UTIONER, T.J. TURNER, Johnny VENTO, Mike UDRO, Jose UTIONER, Ron. WOTH, Austin WAGNER, Ryan WALKER, Flyler. WALKER, Flyler. WALKER, Flyler.	2019 2019 2019 2018 2019 2009 2009 2010 2014 2014 2014 2014 2014 2014 2016 2017 2017 2017 2017 2017 2018 2019 2019 2019 2019 2019 2019 2018 2019 2018 2019 2018 2019 2019 2019 2019 2019 2019 2019 2019
2018 08-10 2018 2018 2018 12-15 09-10 2018 12-15 09-10 12-15 09-10 12-15 09-10 12-10	SIRICKLAND, Hunter SUZUKI, Kurt. 2012 TAVAREZ, Julian. 1011 TAVAREZ, Julian. 1011 TAVERAS, Willy. 1AYLOR, Michael A. 11HORNTON, Matt 10RRES, Carlos RRABER, Billy RRACY, Chad RRENEN, Blake 1UCKER, I.J. 1URNER, Jacob 1URNER, Jacob 1URNER, Jacob 1URNER, Trea V(6) VARGAS, Claudio VRIERS, Johnny VENIO, Mike VUIDRO, Jose VILLONE, Ron. V(16) WAGNER, Ryan WALKER, Tyler WALKER, Tyler WALKER, Tyler WALKER, Tyler WALKER, Tyler WARRO, Danley WARRO, Danley WARRO, Danley WARRO, Danley WARRO, Bayley WARRO, Bayley	2019 2019 2018 2018 2019 2019 2010 2010 2011 2014 2016 2016 2016 2016 2017 2017 2017 2017 2017 2017 2017 2017
2018 88-10 2018 82-10 2018 12-15 2008 12-15 2012 2012 2016 16-18 2012 2012 2008 2005 2011 2008 2005 2019 2008 2005 2019 2008 2006 2005 2019 2008 2006 2007 2019	SIRICKAND, Hunter SUZUKI, Kurt	2019 2019 2018-19 -13, 2018 2009 2019 2010 2010 2011 2014 2012 2012 2012 2012
2018 88-10 88-10 2018 12-15 99-12 2007 16-18 2012 2012 2011 2008 2005 2013 99-10 2008 2006 2006 2006 2006 2006 2006 200	SIRICKAND, Hunter SUZUKI, Kurt. 2012 TAVAREZ, Julian T(11) TAVAREZ, Julian TAYLOR, Michael A. HHORNTON, Matth TORRES, Carlos TRABER, Billy TRACE, Chad TRENEN, Blabe TUCKER, TJ. TURNER, Jacob TURNER, Jacob TURNER, Tea UGGLA, Dan U(1) VENTERS, Johnny VENTO, Mike VIDRO, Jose VILLONE, Ron. VOTH, Austin WAGNER, Ryan WALKER, Vijer WALKER, Vijer WALKER, Vijer WALKER, Vijer WARDS, Brandon. WELLS, Kip WARTSON, Brandon. WELLS, Kip	
2018 08-10 2018 2018 21018 22018 22018 22019 212-15 2007 216-18 2012 2005 2015 2011 2008 2005 2009 2006 2009 2006 2009 2006 2019 2008 2009 2006 2009 2009 2006 2009 2009 2006 2009 2009	SIRICKAND, Hunter SUZUKI, Kurt	
2018 88-10 2018 82-10 2018 12-15 99-12 2007 16-18 2012 2011 2011 2019 2008 2005 2010 2005 2010 2005 2010 2005 2010 2006 2010 2006 2010 2006 2010 2006 2010 2006 2010 2006 2010 2006 2010 2006 2010 2010	SIRICKAND, Hunter SUZUKI, Kurt. 2012 TAVAREZ, Julian. 7(11) TAVAREZ, Julian. 7(11) TAVAREZ, Julian. 7(11) TAYLOR, Michael A. 7(11) TAYLOR, Michael A. 7(11) TAYLOR, Michael A. 7(11) TAYLOR, Michael A. 7(11) TRAGER, Billy TRAGER, Billy TRAGER, Billy TRAGER, Billy TRAGER, Billy TRAGER, Billy TRAGER, Claudio URNER, Isaco URGIA, Dan VARGAS, Claudio VENTERS, Johnny VENTO, Mike VIDRO, Jose VILLONE, Ron. VOTH, Austin. W(15) WAGNER, Ryan WALKER, Tyler WALKER, Tyler WALKER, Tyler WALKER, Siph WARSON, Brandon. WELLS, Kip WERTH, Jayson WHITE, Matt.	2019 2019 2019 2018-19 2018-19 2009 2009 2010 2014-15 2014-15 2014-15 2016-07 2017 2017 2017 2017 2018 2019 2019 2019 2019 2019 2019 2019 2019
2018 88-10 2018 12-15 2008 12-15 2007 16-18 2012 2008 2005 2011 2019 2006 2005 2010 2006 2006 2006 2007 2009 15-16 2009 15-16 2009 15-16 2009 15-16 2009 15-16 2009 15-16 2009 15-16 2009 15-17 2009 15-16 2009 1	SIRICKAND, Hunter SUZUKI, Kurt	2019 2019 2018-19 -13, 2018 -13, 2018 -2018-19 -2019
2018 08-10 08-10 08-10 10-10 1	SIRICKAND, Hunter SUZUKI, Kurt. 2012 TAVAREZ, Julian T(11) TAVAREZ, Julian T(11) TAYAREZ, Julian TAYLOR, Michael A. HHORNYON, Matt TORRIES, Carlos. TRABER, Billy TRABER, Billy TRABER, Billy TRABER, Billy TRABER, Billy TRABER, Billy TRABER, Trea U(1) UGGLA, Dan U(1) VARGAS, Claudio VENITERS, Johnny VENITO, Mike VIDRO, Jose VILLONE, Ron. VOTH, Austin WCHL, Ron. WOTH, Austin WCHL, Ron. WOTH, Austin WCHLS, Kip WARON, Cinen-Ming WARO, Daryle WARON, Cinen-Ming WARO, Daryle WARON, Srandon. WELLS, Kip WARON, Brandon. WELLS, Kip WARON, Brandon. WILLERS, Mip WARON, Brandon. WILLERS, Mip WARON, Brandon. WILLERS, Mip WHILERS, Mip WHILERS, WILLERS, WILLERS, MIN, WILLERS, MIN, Strandon. WILLERS, Mip WEITH, Jayson. WILLERS, Mip WILLERS, MILLERS, MILL	2019 2019 2018 2018 2019 2019 2019 2019 2019 2011 2014 2014 2014 2014 2014 2014 2014
.2018 08-10 2.2018 08-10 2.2018 09-10 2.2018 09-10 2.2017 16-18 2.2017 16-18 2.2017 2.2016 2.2019 2.	SIRICKAND, Hunter SUZUKI, Kurt. 2012 TAVAREZ, Julian. 7(11) TAVAREZ, Julian. 7(11) TAVAREZ, Julian. 7(11) TAVERAS, Willy. 7(14) TAVERAS, Garlos. 7(14) TRAESER, Billy. 7(14) TRAESER, Laurian. 7(14) TURNER, Jacob. 7(14) TURNER, Jacob. 7(14) TURNER, Jacob. 7(14) TURNER, Trea. 7(15) TURNER, Trea. 7(15) TURNER, Trea. 7(15) WAGNER, Trea. 7(15) WAGNER, Fyan. 7(15) WAGNER, Ryan. 7(16) WAGNER, Ryan. 7(16) WAGNER, Ryan. 7(16) WAGNER, Pyan. 7(16) WAGNER, STAEN.	
.2018 8-10 8-10 8-10 8-10 8-10 8-10 8-10 8-10	SIRICKAND, Hunter SUZUKI, Kurt	2019 2019 2018-19 -13, 2018 -2009 -2019 -2010 -2011 -2011 -2011 -2012 -2012 -2012 -2012 -2012 -2013 -2014 -2015 -2015 -2015 -2015 -2016 -2017 -2019
2018 8-10 2018 8-10 2018 8-10 2018 9-10 2018 9-10 2019 9-12 2017 16-18 2017 2017 2017 2018 2017 2019 2017 2019 2017 2019 2017 2019 2017 2019	SIRICKAND, Hunter SUZUKI, Kurt. 2012 TAVAREZ, Julian T(11) TAVAREZ, Julian T(11) TAVAREZ, Julian TAVERAS, Willy TAYLOR, Michael A. HHORNTON, Matth TORRES, Carlos TRABER, Billy TRACY, Chad TRENEN, Blake TUCKER, 1J. TUCKE	
2018 8-10 2018 8-10 2018 8-10 2018 8-10 2018 12-15 2007 16-18 2017 2007 2007 2007 2007 2007 2007 2007	SIRICKAND, Hunter SUZUKI, Kurt	2019 2019 2018-19 2018-19 2018-19 2019 2019 2019 2010 20119 20119 20119 20119 2012-11 2012-11 2012-11 2015-19 2015 2015-19 2015 2016 2017 2017 2017 2017 2018 2018 2018 2018 2018 2019 2019 2019 2019 2019 2019 2019 2019
.2018 08-10 2.2018 08-10 2.2018 08-10 2.2018 08-10 2.2018 08-10 2.2018 08-10 2.2016 08-10 2.2012 08-2005 2.2011 08-2005 2.2015 2.2015 2.2016 08-10 2.2016 08-10 2.2016 08-10 2.2016 08-10 2.2016 08-10 2.2016 08-10 2.2016 08-10 2.2016 08-10 2.2016 08-10 2.2016 08-10 2.2016 08-10 2.2016 08-10 2.2016 08-10 2.2016 08-10 2.2016 08-10 2.2016 08-10 2.2016 08-10 2.2016 08-10 2.2017 08-10 2.2017 08-10 2.2018 08-10 2	RIVERA, Saul	
. 2019 . 2006	V(1)	
. 2019 . 2006 10-16	V(1)	
2018 88-10 2018 88-10 2018 89-10 2018 12-15 2018 12-15 2019 99-12 2007 16-18 2017 2017 2017 2018 2019 2008 2005 2011 2019 2008 2005 2011 2019 2006 2011 2019 2006 2010		

WASHIN	GIUN	NA
Brandon Watson	2005-07	Jeffre
Tyrell Godwin1	2005	Junior Ryan
Willie Harris	2008	_
Nyjer Morgan Steve Lombardozzi Wilmer Difo	2009-10	Don B Alfons
Wilmer Difo	2015-19	Josh V
2 =	2005	Rob N Albert
Jamey Carroll Damian Jackson	2005	Matt :
Damian Jackson Felipe Lopez	2006-08	Tyler I Dusty
Roger Bernadina Denard Span Adam Eaton	2008-12	Howie
		Chip
lose Vidro Jesus Flores Wilson Ramos Eury Perez	2005-06	Anton
lesus Flores Wilson Ramos	2007-09	Rober Alex C
Eury Perez	2013	Jamie Alex C
Asdrubal Cabrera Michael A. Taylor	2015-19	Jerry I
Asdrubal Cabrera Michael A. Taylor 4		Bob H Asdru
Henry Mateo Deivi Cruz	2005-06	Asuru
Brendan Harris D'Angelo Jimenez	2006	Eddie
D'Angelo Jimenez Ryan Langerhans	2007 2007	Mann Rick E
Data Arr	2008	Chris Bob H
Corey Patterson Pat ListachCoa Rick EcksteinCoa	2009 ch. 2009-10	Chris
Rick Eckstein Coa	ch, 2011-13	Victor
David DeJesus 7ach Walters	2013	Mark
David DeJesus Zach Walters Reed Johnson Howie Kendrick	2015	Bob F
nowie kendrick Dave MartinezN	2017 lgr. 2018-19	Cristi
5_		Jerry Brett
Carlos Baerga Davey Lopes(2005 Coach, 2006	Dan H
Kory Casto	2007-08	Nate Dave
lim KigglemanN Davev JohnsonN	lgr, 2009-11 lgr. 2011-13	Matt
Yunel Escobar	2015	
Kory CastoM Jim RigglemanM Davey JohnsonM Yunel Escobar Grant Green Adrian Sanchez	2017	Bob N Mike
0		Justin Wily N
Jose Guillen D'Angelo Jimenez	2007	Paul I Josh V
Emilio Bonifacio Anderson Hernandez Ian Desmond	2008	Josn 1 Bo Po
an Desmond	2009-11	Emm
Cesar Izturis Anthony Rendon	2012	Victor
		Tom N
Brad Wilkerson Wiki Gonzalez	2005	Georg Tim R
Wiki Gonzalez Felipe Lopez	2006	Sean Nate
Nook Logan Roger Bernadina	2006-07	Alejai
Emilio Bonifacio	2008	Andre
losh Bard Ivan Rodriguez	2019	Terrm
Mark DoRosa	2012	Matth Melvi
Scott Hairston Trea Turner	2013-14	Tim T
8 _		Rick I
Marlon Anderson Chris Snelling	2006	Dann Chad
Aaron Roono	2008	Micha Matt
Jorge PadillaCo John McLarenCo Danny Espinosa	2009 ach, '10-11	Ryan
Danny Espinosa	2012-16	Jake I
Brian Goodwin Carter Kieboom	2018	Ryan
9 _		Tyler Scott
Vinny Castilla Bernie Castro Lenny HarrisCoa	2005	Layno
Lenny HarrisCoa	ch, 2007-08	Kevin Matt
Marquis Grissom (lim Lett	Coach, 2009 ch. 2010-13	Aniba
Matt WilliamsN	lgr, 2014-15	Frank
Ben Revere Rafael Bautista	2017-18	Adam
Brian Dozier	2019	Layno
Royce Clayton	2006	Ian D Danie
Brandon Harper Ronnie Belliard	2006	Kyle E
Tim Foli	Coach. 2010	Esteb
Brian Bixler	2011	Luis I
Corey Brown	2011-13	Dmitr Jason
Stephen Drew Chip Hale(Coach, 2018	Xavie
Yan Gomes	2019	Steve

		TIME NUM		
effrey Hammonds	2005	John Patterson	2005-07	Chad Cordero
unior Spivey Ryan Zimmerman	2005	Brian Sanches Willie Harris	2008	Kip Wells Jamie Burke
12 =	2000-13	Drew Storen	2003-10	Brian Bruney
Oon Buford		A.J. Cole	2016-18	Kevin Mench
Alfonso Soriano	2006	Juan Soto	2018-19	Tom Gorzelanny Tony TarascoCo Koda Glover
osh Wilson	2007	23 =	0005.03	Tony TarascoCo
Rob Mackowiak Alberto Gonzalez	2008	Brian Schneider Johnny Estrada	2005-07	Matt Wieters
Matt Stairs	2008-10	Luke Montz	2008	Aaron Barrett
Tyler Moore Dusty BakerM	2013-15	Wil Nieves	2009-10	33
Ousty BakerM	gr, 2016-17	Collin Balester	2011	Edwin Jackson
łowie Kendrick	2018	Jhonatan Solano	2012-13	Roger Bernadina
Chip Hale	Joacn, 2019	Pedro Severino Marc Rzepczynski	2015	Greg Dobbs Doug Fister
Antonio Osuna	2005	Erick Fedde	2017-19	Matt Grace
Robert Fick	2006-07	24 =		34
Alex Cintron	2009	Nick Johnson'0	5-06, '08-09	Tomo Ohka
amie Burke Alex Cora	2010	Pete Orr	2009	Travis Hughes
erry Blevins	2011	Matt Stairs Rick Ankiel	2011 12	Pedro Astacio Ray King
Rob HenleyCoa	ch. 2016-19			Elijah Dukes
Bob Henley Coa Isdrubal Cabrera	2019	Matt LeCroy Coa	ch, 2014-15	Bryce Harper
14 =		Jacque Jones Coa Tim Bogar Coa	ch, 2016-17	35
Eddie Rodriguez C	oach, '05-06			Rick Short
Manny Acta M	gr, 2007-09	25 =		John Wetteland
Rick Eckstein Chris Marrero	2011 2012	Wil Cordero	2005	Ryan Wagner
Bob Henley Coa		Ryan Zimmerman Marlon Byrd	2005	Craig Stammen Chris Speier Co
hris Heisey	2016-17	Austin Kearns	2007-09	Henry Blanco Co
hris Heisey lictor Robles	2017	Carlos Maldonado	2010	36
Aiguel Montero	2018	Tyler Walker	2010	Tony Armas Jr Levale Speigner
Mark Reynolds	2018	Adam LaRoche	2011-14	Levale Speigner
Bob Henley0	Juacii, ZU19	Clint Robinson Joe Dillon Coa	2015-16	Ray King
======================================	005. '07-10		ıcıı, 2010-19	Charlie Manning Tyler Clippard
erry Hairston Jr	2011	J.J. Davis Marlon Byrd	2005	Sammy Solis
Brett Carroll	2012	Marlon Byrd	2005	Sammy Solis Tony Sipp
an Haren	2013	Ramon Ortiz	2006	37
late McLouth	2014	John Lannan	2007	Dave Huppert
lavey Lopes Coa Natt Adams	2016-17	Wily Mo Pena	2007-08	Travis Hughes
//att Adams16 =		Jerome Williams Logan Kensing	2007	Mike Bacsik
lob Natal		Jesus Flores	2011-12	Levale Speigner Pat Listach
Aike Vento	2006	Jeff Kobernus	2013-14	Stephen Strasburg
ustin Maxwell	2007	Dan Uggla	2015	38
Vily Mo Pena	2007	Trevor Gott	∠016, 2018	Gary Majewski
Paul Lo Ducaosh Willingham	2008	Dan Jennings	2017	Kevin Gryboski
3o Porter Coa	ch. 2011-12	27 =		Joel Hanrahan
mmanuel Burriss	2015	Zach Day	2006	Michael Morse Taylor Jordan
/ictor Robles	2018-19	Rick Aponte Coa	ach. 2007-08	Mat Latos
17 =	1 0000	Jordan Zimmermani Shawn Kelley	n 2009-15	Jacob Turner
fom McCraw George Lombard	Joach, 2005	28 =	2016-18	Derek Lilliquist . Co
ieorge Lonibard lim Redding	2007-08	Tony Blanco	2005	39
im Redding Sean Burnett	2009-12. 16	Austin Kearns	2006	Joe Horgan Kenny Kelly
Nate Schierholtz	2014	Austin Kearns Jerry Morales Coa	ch, 2007-08	Brett Campbell
Alejandro De Aza	2017	Mike Morse	2009-10	Brett Campbell Pat Corrales Co
Indrew Stevenson	2019	Jayson Werth	2011-17	Shairon Martis
18 <u></u>	2005	Kurt Suzuki		Tyler Walker Co Rick Schu Co
errmel Sledge Natthew LeCroy		Gary Bennett	2005	Jonny Venters
lelvin Dorta	2006	Tony Beasley	Coach, 2006	40
im Tolman Coa	ch, 2007-08	Ross Detwiler	2007	Zach Day
Rick Eckstein C	oach, 2009)	Michael Restovich	2007	Rilly Traher
lanny Espinosa	2010-11	Ryan Langerhans	2008	Collin Balester Chien-Ming Wang
Chad Tracy Nichael A. Taylor	2012-13	Jorge Sosa Willy Taveras		Chien-Ming Wang. Wilson Ramos
Natt Belisle	2016	Yunesky Maya	2010-11	Edwin Jackson
yan Raburn	2017	Ratael Soriano	2013-14	Kelvin Herrera
áke Noll		Xavier Cedeno	2015	41
19 =	0005.03	Pedro Severino		Shawn Hill41
Ryan Church	2005-07	Roenis Elias		Wil Ledezma
yler Clippard Scott Olsen	2008	Mike Stanton	2005.06	Ron Villone Trent Jewett
aynce Nix	2035-10	Chris Booker	2005-06	Trent Jewett Brad Peacock
levin Frandsen	2014	Chris Booker Justin Maxwell	2009-10	Sandy Leon
Natt Reynolds	2018	Jonny Gomes	2011	Joe Ross
nibal Sanchez	2019	Zach Duke	2012-13	42
rank Pohinson	ACD INE OF	Aaron Barrett Koda Glover	2014-16	Jackie Robinson
rank Robinson! dam Kennedy		31 =		Dmitri Young
aynce Nix		Sun-woo Kim		Nationals Team
an Desmond	2012-15	Darrell Rasner		Bill Bray43
	2016-18	Daryle Ward	2006	Roy Corcoran
aniel Murphy	2019	John Lannan	2008-12	Jesus Colome
íyle Barracloug		Yunesky Maya	2013	Miguel Batista
(yle Barracloug 21 ==	2005	Vauior Cod		
(yle Barracloug 21 = Esteban Loaiza	2005	Xavier Cedeno	2014	Rick Ankiel
Kyle Barracloug 21 = Esteban Loaiza uis Matos	2005	Xavier Cedeno Max Scherzer	2014	Rick Ankiel Brian Bixler
steban Loaiza uis Matos Omitri Young	2005 2006 2007-08	Xavier Cedeno	2014	Rick Ankiel Brian Bixler Steve McCatty
(yle Barracloug	2005 2006 2007-08 2010-11	Xavier Cedeno	2014	Rick Ankiel Brian Bixler Steve McCatty Ross Ohlendorf
kyle Barracloug	2005 2006 2007-08 2010-11 2012 2014	Xavier Cedeno	2014	Rick Ankiel Brian Bixler Steve McCatty Ross Ohlendorf Mark Melancon
(yle Barracloug	2005 2006 2007-08 2010-11 2012 2014 2015-16	Xavier Cedeno	2014	Rick Ankiel Brian Bixler Steve McCatty Ross Ohlendorf

NUMERICA	L KOSTEK
22	32
2005-07 les 2008 2009-10 2011-15 2016-18	Chad Cordero2005-08 Kip Wells2009
2009-10	Jamie Burke2009
2011-15	Drion Drupov 2010
2016-18	Kevin Mench2010
2018-19	Tony Tarasco Coach 2013-15
ider2005-07	New Control Control
ida2008	Matt Wieters2017-18
2008	Aaron Barrett22
2009-10 ter2011	Edwin Jackson2012
lann 2012-13	Roger Rernadina 2013
ino2015	Greg Dobbs2014
zynski2016 2017 10	Greg Dobbs 2014 Doug Fister 2015 Matt Grace 2016-19
24	34
ynski 2016 2017-19 24 n'05-06, '08-09 2011 2011-12 2012-13 Coach, 2014-15 SCoach, 2018-19 2026	Tomo Ohka2005
2009	Travis Hughes2005 Pedro Astacio2006
2011-12	Ray King 2007
2012-13	Ray King
Coach, 2014-15	Bryce Harper2012-18
S COach, 2016-17 Coach 2018-19	35 Rick Short2005
	John WettelandCoach, 2006
2005	Ryan Wagner 2006-07
erman2005	Craig Stammen
2006 ns2007-09	Henry Rlanco Coach 2018-19
	36
	Tony Armas Jr2005-06 Levale Speigner2007
the 2011-14	Levale Speigner2007
Coach. 2018-19	Ray King
26	Charlie Manning
2005	Sammy Solis2016-18
2005	Inny Sinn 2019
1 2007	Dave Hunnert Coach 2005
2005 2005 2006 2007 2007 2007-08	37
ams2007	Mike Bacsik2007
2011-12	Levale Speigner2008
s2013-14	Levale Speigner
ams	38 Gary Majewski 2005-06
2016, 2018	Gary Majewski 2005-06
s2019	Kevin Gryboski2006 Joel Hanrahan2007-09
	Michael Morse 2011-12
2006	
Coach, 2007-08	Mat Latos
nermann 2009-15 y2016-18	Derek Lilliquist . Coach. 2018-19
20	39
2005 ns	Joe Horgan2005
s Coach. 2007-08	Kenny Kelly2005 Brett Campbell2006
2009-10	Pat Corrales Coach, '07-09, '11 Shairon Martis2009
h2011-17 2019	Shairon Martis2009
29	Tyler Walker2010 Rick Schu Coach, 2013-17
t2005 yCoach, 2006	Jonny Venters2019
yCoach, 2006	40
er2007 tovich2007	Zach Day2005
rhans 2008	Zach Day 2005 Billy Traber 2006-07 Collin Balester 2008-09 Chien-Ming Wang 2011-12 Wilson Ramos 2013-16
2009	Chien-Ming Wang 2011-12
s2010 ya2010-11 ino2013-14	Wilson Ramos
no2013-14	Edwin Jackson2017 Kelvin Herrera2018
no2015 ino2016-18	41
ino2016-18	Shawn Hill2006-08
30 ————2019	Wil Ledezma2009
n2005-06	Ron Villone
r2006-07 ell2009-10	Trent Jewett
ell2009-10 s2011	Sandy Leon
	Joe Ross 2015-19
2012-13 tt2014-16	Jackie RobinsonMLB, ret.
2017-19	Dmitri Young4/16/07 only
= 31 ====== n2005	Nationals TeamMult. Times
er2005	Bill Bray2006
2006 12008-12	Rov Corcoran2006
ı2008-12 ya2013	Jesus Colome
no2014	Miguel Batista2010
r2015-19	Rick Ankiel2011 Brian Bixler2011
	Steve McCatty Coach, 2012 Ross Ohlendorf2013
	Ross Ohlendorf2013 Mark Melancon2016
	Mark Melancon2015 Matt Albers2017

2	Preston Wilson2005	Kei
9	Preston Wilson 2005 Alex Escobar 2006 Lastings Milledge 2008 Adam Dunn 2009-10 Trent Lewett 2011-13 Casey Janssen 2015 Lucas Giolito 2016 Ryan Madson 2017-18 Trevor Rosenthal 44 Paniel Hufson 44	Sar Chi
)	Adam Dunn	Ma Ma
2	Casey Janssen2015	Bri
5	Lucas Giolito	Eur Tay
3	Trevor Rosenthal44	Tim
3 9 9 9 9 9 9 9 9 9 9 9 9 9 9 9 9 9 9 9	Daniel Hudson	Lui
2	Claudio Vargas2005	Lui Vic
3	Ryan Drese	Lui Chi
5	Chris Schroder2007 Odalis Perez2008	Joe
9	Daniel Cabrera	Gre Fer
5	Doug Slaten2010-11	
5	Ryan Perry2012 Blake Treinen2016-17	Jas Ch:
7	Andrew Stevenson 2017-18	Tyle
3	Patrick Corbin2019	Nat Tan
	Pandy St. Claire Coach '05.00	_
5	Doe Bisenius 2010 Tommy Milone 2011, 2018 Ian Krol 2014-15 Oliver Pérez 2016-17	Joe Mic
7	lan Krol2013	Zao
5	Matt Thornton	Dre Fer
9	Patrick Corbin2019	Dou
	Endy Chavez 2005	Jon Jer
7	Matt Cepicky2005	_
3	C. J. Nitkowski	Mic
1	Felix Rodriguez2006	Ste Ata
3	Matt Chico	Tan Jos
,	47 Endy Chavez 2005 Matt Cepicky 2005 C. J. Nitkowski 2005 C. J. Nitkowski 2005 Matt White 2005 Felix Rodriguez 2006 Matt Chico 2007-08, 10 Gio Gonzalez 2012-18 Howie Kendrick 2019	Cai
5	48 Hector Carrasco2005	_
7	Mike O'Connor2006	J.D. Tod
3	Mike O'Connor	Ma
9	Brian Goodwin	Jus Hui
		_
ŝ	49	Liva
9	Arnie Munoz2007	_
5	Garrett Mock2009-10	Tim Joe
ŝ	Carlos Maldonado2012	Abe
9	Reynaldo Lopez,2016	Tre Sea
-	Moises Sierra2018	_
5	Jacon Cimentoschi 2007	Wir Her
î	2007 Garrett Mock	Sea
9	Jesse English2010	Xav
7		,,,,,,,,,,,,,,,,,,,,,,,,,,,,,,,,,,,,,,,
9	Ion Rauch 2005-08	Xav Bla
5	, on madon	Spe
	Shairon Martis	Spe Jan
7	Jon Rauch 2005-08 Shairon Martis 2008 J.D. Martin 2010 Michael Gonzalez 2012	Jan Col
7	Shairon Martis 2008 J.D. Martin 2010 Michael Gonzalez 2012 Erik Davis 2013 Mike Maddux Coach, 2016-17	Jan Col Rai
7	Michael Gonzalez2012 Erik Davis	Jan Col
7	Michael Gonzalez2012 Erik Davis	Jan Col Rai
7 9 2 6 7 8	Michael Gonzalez2012 Erik Davis	Col Rai Jefi A.J.
7 8 8 8 8 9	Michael Gonzalez2012 Erik Davis	Col Rai Jefi A.J.
7 9 2 6 7 8 9 9	Michael Gonzalez2012 Erik Davis	Col Rai Jefi A.J.
7 9 2 6 7 8 9 9 0 1	Michael Gonzalez. 2012 Erik Davis 2013 Mike Maddux. Coach, 2016-17 Wander Suero 2018-19 T.J. Tucker 2005 Saul Rivera 2006-9 Joel Peralta 2010-19 Ryan Mattheus 2011-14 Rafael Martin 2015 Yusmeiro Petit 2016 Immy Corden 2018	Spe Jan Col Rai Jefi A.J.
89 = 5677899 = 6669256679 = 5566199079 = 5792678 = 88990114	Michael Gonzalez. 2012 Firik Davis 2013 Mike Maddux Coach , 2016-17 Wander Suero 2018-17 TJ. Tucker 2005 Saul Rivera 2006-09 Joel Peralta 2010 Ryan Mattheus 2011-14 Rafael Martin 2015 Vusneiro Petit 2016 Jimmy Gordero 2018 Michael Blazek 2019 Michael Blazek 2019	Col Rai Jefi A.J.
792678 - 8990149	Michael Gonzalez. 2012 Errik Davis 2013 Mike Maddux. Coach, 2016-17 Wander Suero 2018-19 TJ. Tucker. 2005 Saul Rivera. 2006-9 Joel Peralta. 2010 Ryan Mattheus. 2011-14 Rafael Martin. 2015 Yusmeiro Petit. 2016 Michael Blazek. 2019	Spe Jan Col Rai Jefi A.J.
9	Michael Gonzalez. 2012 Firik Davis 2013 Mike Maddux Coach, 2016-17 Wander Suero 2018-19 T.J. Tucker 2006-09 Saul Rivera 2006-09 Joel Peraita 2010 Ryran Mattheus 2011-14 Rafael Martin 2015 Yusmeiro Petit 2016 Jimmy Gordero 2018 Michael Blazek 2019 Randy Knorr. Coach, '06, 09, Tach Van	Spen Jan Col Rai Jefri A.J. Aus Enri Feli Tre:
9 = :.	Michael Gonzalez. 2012 Firik Davis 2013 Mike Maddux Coach, 2016-17 Wander Suero 2018-19 T.J. Tucker 2006-09 Saul Rivera 2006-09 Joel Peraita 2010 Ryran Mattheus 2011-14 Rafael Martin 2015 Yusmeiro Petit 2016 Jimmy Gordero 2018 Michael Blazek 2019 Randy Knorr. Coach, '06, 09, Tach Van	Spe Jan Col Rai Jefi A.J.
9 :. y	Michael Gonzalez. 2012 Firik Davis 2013 Mike Maddux Coach, 2016-17 Wander Suero 2018-19 T.J. Tucker 2006-09 Saul Rivera 2006-09 Joel Peraita 2010 Ryran Mattheus 2011-14 Rafael Martin 2015 Yusmeiro Petit 2016 Jimmy Gordero 2018 Michael Blazek 2019 Randy Knorr. Coach, '06, 09, Tach Van	Spen Jan Col Rai Jefri A.J. Aus Enri Feli Tre:
e S S	Michael Gonzalez 2012 Erik Davis 2013 Mike Maddux Coach, 2016-17 Wander Suero 2018-19 TJ. Tucker 2005 Saul Rivera 2006-09 Jole Peralta 2011-14 Rafael Martin 2015 Yusmeiro Pettt 2016 Jimmy Oordero 2018 Randy Knorr Cach 2016 Jonathan Albaladejo 2007 Wil Nieves 2008 Dan Radison Coach, 10-11 Rafael Martin 2015 Jonathan Albaladejo 2007 Wil Nieves 2008 Dan Radison Coach, 10-11 Rafael Martin 2016 Austen Williams 2018-19 Radison Coach 10-11 Rafael Martin 2016 Austen Williams 2018-19	Jefi A.J. Aus Ennr Fel Ton
e S S	Michael Lonzalez 2012 Fink Davis 2013 Mike Maddux Coach, 2016-17 Wander Suero 2018-19 TJ. Tucker 2006-09 Joel Peralta 2010-09 Joel Pera	Spe Jan Col Ran Jefi A.J. Aus Enn Trei Ton Jeri
9 :.ys :666901	Michael Lonzalez 2012 Firsh Davis 2013 Mike Maddux Coach, 2016-17 Wander Suero 2018-19 T.J. Tucker 2006-09 Saul Rivera 2006-09 Loel Peralta 2010-19 Ryan Mattheus 2011-14 Rafael Martin 2015 Vusmeiro Petit 2016 Jimmy Cordero 2018 Randy Knorr 2018 Randy Knorr 2018 Michael Blazek 2019 Jonathan Albaladejo 2007 Wil Nieves 2038 Jonathan Albaladejo 2007 Wil Nieves 2018-19 Austen Williams 2018-19 Brendan Harris 50 Brendan Harris 2018-19 Brendan Harris 2005 John Halams 2005	Jefi A.J. Aus Ennr Fel Ton
9 	Michael Gonzalez	Col Raal Jefi A.J. Ennr Feli Tree Jeri Lass
9 = y s = 6 6 9 0 1 1 2	Michael Lonzalez 2012 Fink Davis 2013 Mike Maddux Coach, 2016-17 Wander Suero 2018-19 TJ. Tucker 52 TJ. Tucker 2005 Saul Rivera 2006-09 loel Peralta 2018 Rayan Mattheus 2011-14 Rafael Martin 2015 Yusmeiro Petit 2016 Jimmy Dordero 2018 Randy Knorr 2018 Randy Knorr 2018 Michael Blazek 2019 Jan Radison Coach 766, 09, 2019 Wil Nieves 2018 Dan Radison Coach 710-11 Rafael Martin 2018 Austen Williams 2018-19 Brendan Harris 2018-19 Brendan Harris 2005 John Halama 2005 Beltran Perez 2006 Beltran Perez 2006 Michael Prez 2006 Beltran Perez 2006 Michael Oronnor 2008 Beltran Perez 2006 Michael Oronnor 2008	Speg Jan Col Rau Jefr Aus Enn Feli Tre Ton Jerr Las
9 = y s = 6 6 9 0 1 1 2	Michael Gonzalez	Col Raal Jefi A.J. Ennr Feli Tree Jeri Lass
9 = y s = 6 6 9 0 1 1 2	Michael Gonzalez	Col Raal Jefi A.J. Ennr Feli Tree Jeri Lass
77 99 22 67 77 88 99 99 90 11 11 12 12 13 13 14 14 15 16 16 17 17 18 18 18 18 18 18 18 18 18 18 18 18 18	Michael Lonzalez 2012 Fink Davis 2013 Mike Maddux Coach, 2016-17 Wander Suero 2018-19 TJ. Tucker 52 TJ. Tucker 2005 Saul Rivera 2006-09 loel Peralta 2018 Rayan Mattheus 2011-14 Rafael Martin 2015 Yusmeiro Petit 2016 Jimmy Dordero 2018 Randy Knorr 2018 Randy Knorr 2018 Michael Blazek 2019 Jan Radison Coach 766, 09, 2019 Wil Nieves 2018 Dan Radison Coach 710-11 Rafael Martin 2018 Austen Williams 2018-19 Brendan Harris 2018-19 Brendan Harris 2005 John Halama 2005 Beltran Perez 2006 Beltran Perez 2006 Michael Prez 2006 Beltran Perez 2006 Michael Oronnor 2008 Beltran Perez 2006 Michael Oronnor 2008	Col Raal Jefi A.J. Ennr Feli Tree Jeri Lass

Santiago Ramirez Chris Schroder Marco Estrada Matt Capps Brian Broderick Eury Perez Taylor Hill	200
Matt Capps	2008-0
Brian Broderick	201
Taylor Hill	2014-1
Luis Ayala Victor Garate Luis Atilano Christian Garcia Joe Blanton	2005, '07-0
victor Garate Luis Atilano	201
Christian Garcia	201
Greg Holland Fernando Rodney.	201
Jason Bergmann Chad Gaudin Tyler Moore Nathan Karns	2005-1
Tyler Moore	201
Nathan Karns Tanner Roark	201
Joey Eischen Michael Hinckley . Zack Segovia Drew Storen Fernando Abad	2005-0
Zack Segovia	200
הופש סנטרפח Fernando Abad	201
Doug Fister	2014-1
Drew Storen Fernando Abad Doug Fister Jonathan Papelbo Jeremy Hellickson	2013-1
Steven Shell	2008-0
Micah Bowie Steven Shell Atahualpa Severin Tanner Roark Jose Lobaton	2010-1
Jose Lobaton Carlos Torres	2014-1
Carlos Torres 60	
J.D. Martin Todd Coffey	200
Matt Grace Justin Miller Hunter Strickland	201
Hunter Strickland	2010-1
Eivan Hernandez	'05-06. '09-1
Kyle McGowin	2018-1
Tim Foli	Coach, 200
Joel Peralta Abel de Los Santo:	201 s201
Trevor Gott	201
Abel de Los Santo: Trevor Gott	2017-1
Winston Abreu Henry Rodriguez Sean Doolittle	200
Sean Doolittle	6
Blake Treinen Snencer Kiehoom	2014-1
Xavier Cedeno Blake Treinen Spencer Kieboom. James Bourque 65	2010, 201
Cole Kimball	201
Cole Kimball Raudy Read	2017, 201
Jefry Rodriguez	201
A.J. Cole	201
70	
Austin Adams	2017-1
Enny Romero	2017-1
Tres Barrera	201
Tony Batista	200
======================================	201
85 Lastings Milledge	
88	
Gerardo Parra 97	201
Joe Beimel	200

NATIONAL LEAGUE MOST VALUABLE PLAYER

2012

2015

WASHINGTON NATIONALS INDIVIDUAL AWARDS

YEAR	PLAYER	STATS
2015	Bryce Harper330, 38 2B, 42 HR, 9	9 RBI, 124 BB, 118 R
NATIO	NAL LEAGUE CY YOUNG AWARD	
		CTATO
YEAR	PLAYER	STATS
2016	Max Scherzer	20-7, 2.96
2017	Max Scherzer	16-6, 2.51
NATIO	NAL LEAGUE MANAGER OF THE YEAR	

YEAR	MANAGER	AWARDED BY
2012	Davey Johnson	BBWAA
2014	Matt Williams	BBWAA
NATIO	DNAL LEAGUE ROOKIE OF THE YEAR	

EXEC	UTIVE OF THE YEAR	
YEAR	EXECUTVE	AWARDED BY
2012 2019		Boston Chapter of the BBWAA Baseball America
2019		Boston Chapter of the BBWAA

POST	SEASON	
YEAR	PLAYER	ROUND
2019	Howie Kendrick National Leag	ue Championship Series MVP
2019	Stephen Strasburg	World Series MVP

HEART AND HUSTLE AWARD

HEAR	I AND HOSTEE AWARD	
YEAR	PLAYER	AWARDED BY
2019	Howie Kendrick	MLB Players Alumni Association
HANK	AARON AWARD	\blacksquare
VEAD	DLAVED	AWADDED DV

NATI	ONAL LEAGUE COMEBACK PLAYER OF THE YEAR
YEAR	PLAYER STATS
2007	Dmitri Young (MLB/MLBPA) .320, 38 2B, 13 HR, 74 RBI, .378 OBP
2016	Anthony Rendon (MLB)270, 38 2B, 20 HR, 85 RBI, .348 OBP
2017	Ryan Zimmerman (MLBPA)303, 33 2B, 36 HR, 108 RBI, .573 SLG

Bryce Harper (OF) Major League Baseball

MLDF	PA PLATERS CHUICE AWARDS)
YEAR	PLAYER(S)	AWARD
2007	Dimitri Young	NL Comeback Player of the Year
2015	Bryce Harper	NL Most Outstanding Player
2016	Daniel Murphy	NL Most Outstanding Player
2017	Max Scherzer	NL Most Outstanding Pitcher
2017	Ryan Zimmerman	NL Comeback Player of the Year
2019	Anthony Rendon	NL Most Outstanding Player

TOPP	S MLB ROOKIE ALL-STAR TEAM
YEAR	PLAYER(S) STATS
2006	Ryan Zimmerman287, 47 2B, 3 3B, 20 HR, 110 RB
2008	John Lannan9-15, 3.91 ERA, 117 K
2010	Stephen Strasburg5-3, 2.91 ERA, 92 K
2011	Danny Espinosa236, 29 2B, 5 3B, 21 HR, 66 RBI, 17 SB
2012	Bryce Harper270, 26 2B, 9 3B, 22 HR, 59 RBI, 18 SB
	Steve Lombardozzi
2016	Trea Turner
2018	Juan Soto
2019	Victor Robles255, 33 2B, 3 3B, 17 HR, 65 RBI, 28 SB, 86 R
2016 2018	Steve Lombardozzi

IUN	CONIGLIARO AWARD	
YEAR	PLAYER	AWARDED BY
2014	Wilson Ramos (C)	Boston Chapter of the BBWA
LOUI	SVILLE SLUGGER SILVER SLUG	GERS
YEAR	PLAYER(S)	STATS
2006		
2009	Ryan Zimmerman (3B)	
2010	Ryan Zimmerman (3B)	
2012	Ian Desmond (SS)	
	Adam LaRoche (1B)	
	Stephen Strasburg (RHP)	
2013	lan Desmond (SS)	
2014	lan Desmond (SS)	
	Anthony Rendon (3B)	
2015	Bryce Harper (OF)	
2016		347, 25 HR, 104 RB
2017	Daniel Murphy (2B)	322, 23 HR, 93 RB
2019		
	* * * * * * * * * * * * * * * * * * * *	

RAWLINGS GOLD GLOVES

Ryan Zimmerman.....

2012	Adam LaRoche1B
NAT	IONAL LEAGUE ALL-STARS
YEAR	PLAYER(S)ALL-STAR GAME SITE
2005	Livan Hernandez (RHP), Chad Cordero (RHP)DET
2006	Alfonso Soriano* (OF)PIT
2007	Dmitri Young (1B)
2008	Cristian Guzman (SS)
2009	Ryan Zimmerman (3B)STL
2010	Matt Capps (RHP)LAA
2011	Tyler Clippard (RHP)ARI
2012	Gio Gonzalez (LHP), Bryce Harper (OF),
	Stephen Strasburg, (RHP), Ian Desmond (SS)KCR
2013	Bryce Harper* (OF), Jordan Zimmermann (RHP)NYM
2014	Tyler Clippard (RHP), Jordan Zimmermann (RHP) MIN
2015	Bryce Harper* (OF), Max Scherzer (RHP)CIN
2016	Bryce Harper* (OF), Daniel Murphy (2B), Wilson Ramos (C),
	Max Scherzer (RHP), Stephen Strasburg (RHP)SDP
2017	Bryce Harper* (OF), Daniel Murphy* (2B), Ryan Zimmerman* (1B),
	Max Scherzer* (RHP), Stephen Strasburg (RHP)MIA
2018	Bryce Harper* (OF), Max Scherzer* (RHP),
	Sean Doolittle (LHP)WSH
2019	Max Scherzer (RHP), Anthony Rendon (3B)
	* — National League All-Star starter
DС	MEDIA AWARDS
D.C.	MEDIA AWANDS

YEAR	PLAYERS
2016	Daniel Murphy (Player), Max Scherzer (Pitcher), Ryan Zimmerman
	(Good Guy)
2017	Anthony Rendon (Player), Max Scherzer (Pitcher), Ryan Zimmerman
	(Good Guy)
2018	Bryce Harper (Player), Max Scherzer (Pitcher), Sean Doolittle (Good
	Guy)
	2017

2019 Anthony Rendon (Player), Stephen Strasburg (Pitcher), Sean Doolittle (Good Guy)

WEEKLY AND MONTHLY AWARDS

NL PLAYER OF THE WEEK PERIOD
1. Nick Johnson* (.545, 5 RBI)
2. Ryan Zimmerman* (.519, 11 RBI) July 30-Aug. 5, 2007
3. Willie Harris (.583, 2B, 3B, HR, 5 runs) July 17-20, 2008
4. Cristian Guzman* (.529, 4 2B, 7 RBI)Aug. 25-31, 2008
5. Josh Willingham* (.435, 3 HR, 11 RBI) July 27-Aug. 2, 2009
6. Stephen Strasburg (2-0, 2.19 ERA, 2 GS)June 7-13, 2010
7. Ryan Zimmerman* (.500, 3 HR, 7 RBI)Aug. 15-21, 2011
8. Ryan Zimmerman (.444, 4 HR, 7 RBI)July 16-22, 2012
9. Jordan Zimmermann (Back-to-back SHO)June 2-8, 2014
10. Jayson Werth (.450, 5 2B, 2 HR, 9 RBI) June 30-July 6, 2014
11. Adam LaRoche* (.333, 4 HR, 10 RBI, 3 BB) Sept. 1-7, 2014
12. Jordan Zimmermann (No-hitter) Sept. 22-28, 2014
13. Bryce Harper (.455, 2B, 6 HR, 13 RBI) May 4-10, 2015
14. Bryce Harper (.533, 2 2B, 3B, 3 HR, 9 RBI) May 11-17, 2015
15. Max Scherzer (No-hitter)
16. Bryce Harper* (.519, 5 HR, 10 RBI, 5 BB) Sept. 14-20, 2015
17. Stephen Strasburg* (2-0, 0.60 ERA, 24 K) Sept. 14-20, 2015
18. Max Scherzer (No-hitter)Sept. 28-Oct. 4, 2015
19. Bryce Harper* (.346/.400/.846, 4 HR)April 11-17, 2016
20. Danny Espinosa (.423, 5 HR, 17 RBI June 27-July 3, 2016
21. Bryce Harper (.550, 3 HR, 17 RBI, 7 BB)April 17-23, 2017
22. Ryan Zimmerman (.500, 5 HR, 13 RBI)April 24-30, 2017
23. Anthony Rendon (.636/.714/1.545, 9 RBI) July 10-16, 2017
24. Adam Eaton (.615, 2 2B, 2 HR, 5 RBI, 7 R)March 30-April 1, 2018
25. Max Scherzer (2-0, 1.13 ERA, 21 SO, BB, CG) April 9-15, 2018
26. Mark Reynolds (.625, 2 2B, 3 HR, 12 RBI, 3 BB) July 2-8, 2018
27. Ryan Zimmerman (.476, 3 2B, 3 HR, 12 RBI) Aug. 6-12, 2018
28. Bryce Harper (.438, 2 2B, 2 HR, 7 RBI, 12 BB) Sept. 3-9, 2018
29. Max Scherzer (2-0, 1.13 ERA, 24 SO, 0 BB)June 24-30, 2019
30. Anthony Rendon (.793 SLG, 3 2B, 3 HR, 7 RBI) Aug. 18-25, 2019

	_		
*	Cn.	-Winn	ıρr

NL RELIEVER OF THE MONTH	PERIOD
1. Sean Doolittle (1.64 ERA, 8 SV, 11 G)	Sept. 2017
NL PLAYER OF THE MONTH	PERIOD
 Jayson Werth (.367, 2 2B, 7 HR, 22 RBI, .450 OBP) 	July 2013
2. Jayson Werth (.337, 11 2B, 6 HR, 24 RBI, 7 R)	July 2014
3. Bryce Harper (.360, 13 HR, 28 RBI, 22 BB, 24 R)	May 2015
4. Bryce Harper (.286, 9 HR, 24 RBI, 15 XBH, 5 SB)	April 2016
5. Daniel Murphy (.416, 8 2B, 7 HR, 23 RBI)	May 2016
6. Daniel Murphy (.346, 11 2B, 3B, 6 HR, 23 RBI)	July 2016
7. Ryan Zimmerman (.420, 8 2B, 11 HR, 29 RBI, 22 R) .	April 2017

	PITCHER OF THE MONTH	PERIOD
1.		
2.	Stephen Strasburg (2-0, 1.13 ERA, 5 GS)	
3.	Gio Gonzalez (5-0, 2.25 ERA, 5 GS)	
4.	Jordan Zimmermann (4-0, 0.97 ERA, 6 GS)	
5.	Max Scherzer (5-1, 1.67 ERA, 6 GS)	
6.	Max Scherzer (3-2, 2.33 ERA, 5 GS, No Hitter)	
7.	Stephen Strasburg (4-1, 2.08 ERA, 37 SO, 12 BB)	
8.	Max Scherzer (3-2, 0.99 ERA, 51 SO, 6 BB)	June 2017
9.	Stephen Strasburg (4-0, 0.83 ERA, 40 SO, 7 BB)	Sept. 2017
10	. Max Scherzer (5-1, 1.62 ERA, 57 SO, 9 BB)	April 2018
11	. Max Scherzer (4-0, 2.21 ERA, 63 SO, 10 BB)	May 2018
12	. Max Scherzer (6-0, 1.00 ERA, 68 SO, 5 BB)	June 2019
13	. Stephen Strasburg (5-0, 1.14 ERA, 44 SO, 7 BB)	July 2019
NL I	ROOKIE OF THE MONTH	PERIOD
1.	Ryan Church (.377, HR, 11 RBI)	May 2005
2.	Bryce Harper (.271, 5 2B, 4 3B, 4 HR, 10 RBI)	May 2012
3.	Bryce Harper (.330, 8 2B, 3 3B, 7 HR, 14 RBI) Se	pt./0ct. 2012
4.	Trea Turner (.357, 6 2B, 3 3B, 5 HR, 11 SB, 27 R)	Aug. 2016
5.	Trea Turner (.339, 5 2B, 2 3B, 8 HR, 15 SB) Se	ept/Oct. 2016
6.	Juan Soto (.317, 6 2B, 6 HR, 15 RBI, 18 BB, 19 R)	June 2018
7.	Juan Soto (.299, 52B, 3B, 5 HR, 15 RBI, 16 BB, 18 R	2)July 2018
8.	Juan Soto (.283, 6 2B, 6 HR, 20 RBI, 16 BB, 15 R)	Sept. 2018
		·
NL I	PLAY OF THE WEEK	PERIOD
1.	Anthony Rendon May	20-26, 2019
2.	Victor RoblesJune	10-16, 2019
	DELIVERY MAN OF THE MONTH	PERIOD
	Chad Cordero (0.00 ERA, 15 saves, 16 G)	
	Matt Capps (0.68 ERA, 10 saves, 12 G)	
3.	Tyler Clippard (0.00 ERA, 10 saves, 12 G)	June 2012

	5	
7	IJ,	

NA	TIONALS BATTING LEADERS –	- ALL	-TIME (2005-PRESENT)		
R	ATTING AVERAGE (min 1000 AB) =		HITS —		TOTAL BASES
1.	Daniel Murphy	1.	*****	1.	Ryan Zimmerman3039
2.	Michael Morse	2.	Anthony Rendon 994	2.	Bryce Harper1693
3.	Denard Span	3.	Bryce Harper922	3.	Anthony Rendon 1677
4.	Trea Turner	4.	lan Desmond 917	4.	lan Desmond
5.	Anthony Rendon	5.	Jayson Werth781	5.	Jayson Werth 1284
6.	Nick Johnson	6.	Danny Espinosa598	6.	Danny Espinosa1027
7.	Cristian Guzman282	7.	Cristian Guzman581	7.	Trea Turner908
T8.	Ryan Zimmerman279	T8.	Trea Turner	8.	Wilson Ramos907
T8.	Bryce Harper	T8.	Wilson Ramos566	9.	Cristian Guzman801
10.	Wilson Ramos268	10.	Adam LaRoche	10.	Adam LaRoche761
			POURI FO		
	JGGING PERCENTAGE (min 1000 AB) =		DOUBLES ————		RBI
1.		1.	Ryan Zimmerman	1.	Ryan Zimmerman
2.	Adam Dunn	2.	Anthony Rendon	2.	Anthony Rendon 546
3.	Michael Morse	3.	lan Desmond	3.	Bryce Harper521
4.	Bryce Harper512	4.	Bryce Harper	4.	lan Desmond
5.	Anthony Rendon	5.	Jayson Werth	5.	Jayson Werth
6.	Ryan Zimmerman	6.	Danny Espinosa	6.	Wilson Ramos
7. 8.	Nick Johnson	7. 8.	Nick Johnson	7. 8.	Danny Espinosa
o. 9.		o. 9.	Trea Turner	o. 9.	
9. 10.	Adam LaRoche	9. 10.	Daniel Murphy	9. 10.	Daniel Murphy226 Trea Turner216
	GAMES ———		TRIPLES ———		WALKS —
1.	Ryan Zimmerman1689	1.	Cristian Guzman28	1.	Ryan Zimmerman630
T2.	lan Desmond 927	2.	Trea Turner25	2.	Bryce Harper585
T2.	Bryce Harper 927	3.	Ryan Zimmerman22	3.	Anthony Rendon409
4.	Anthony Rendon916	4.	lan Desmond21	4.	Jayson Werth 403
5.	Jayson Werth808	5.	Denard Span19	5.	Nick Johnson286
6.	Danny Espinosa779	6.	Bryce Harper 18	6.	Adam LaRoche246
7.	Wilson Ramos578	7.	Anthony Rendon15	7.	lan Desmond232
8.	Cristian Guzman550	T8.	Danny Espinosa12	8.	Danny Espinosa221
9.	Michael A. Taylor536	T8.	Willie Harris12	9.	Adam Dunn193
10.	Adam LaRoche489	10.	Wilmer Difo11	10.	Juan Soto
	RUNS		HOME RUNS		STOLEN BASES —
1.	Ryan Zimmerman936	1.	Ryan Zimmerman270	1.	Trea Turner 159
2.	Bryce Harper 610	2.	Bryce Harper 184	2.	lan Desmond 122
3.	Anthony Rendon 571	3.	Anthony Rendon136	3.	Michael A. Taylor 77
4.	Jayson Werth 450	4.	lan Desmond 110	4.	Bryce Harper75
5.	lan Desmond 424	5.	Jayson Werth 109	5.	Denard Span62
6.	Danny Espinosa337	6.	Danny Espinosa92	6.	Danny Espinosa60
7.	Trea Turner332	7.	Wilson Ramos83	7.	Nyjer Morgan58
8.	Cristian Guzman265	8.	Adam LaRoche82	8.	Roger Bernadina56
9.	Adam LaRoche234	9.	Adam Dunn76	9.	Jayson Werth55
10.	Nick Johnson 228	10.	Michael Morse 67	10.	Felipe Lopez49

SCOUTING | RESEARCH | PLAYER DEV.

NA	TIONALS BATTING I	LEADERS -	– SIN	GLE-SEASON (2005-PR	resent)		•	
	—— BATTING AVERAGE —		_	HITS			TOTAL BASES	
1.	Daniel Murphy	2016	T1.	Daniel Murphy184	2016	1.	Alfonso Soriano 362	2006
2.	Bryce Harper	2015	T1.	Denard Span 184	2014	2.	Bryce Harper 338	2015
3.	Daniel Murphy	2017	3.	Cristian Guzman 183	2008	3.	Anthony Rendon 326	2019
4.	Dmitri Young	2007	4.	Trea Turner 180	2018	4.	Ryan Zimmerman 320	2009
5.	Anthony Rendon319	2019	5.	Alfonso Soriano 179	2006	5.	Daniel Murphy316	2016
6.	Jayson Werth	2013	6.	Ryan Zimmerman 178	2009	6.	Ryan Zimmerman 300	2017
7.	Cristian Guzman316	2008	T7.	Anthony Rendon 176	2014	T7.	Adam Dunn 299	2010
8.	Yunel Escobar	2015	T7.	Ryan Zimmerman 176	2006	T7.	Ryan Zimmerman 299	2007
9.	Anthony Rendon308	2018	T9.	Anthony Rendon 174	2019	9.	Juan Soto297	2019
10.	Wilson Ramos	2016	T9.	Ryan Zimmerman 174	2007	10.	Adam LaRoche 291	2012
	CAMEC			DOUBLES			RBI	
T1.	GAMES 162	2018	T1.	Doniel Murphy 47	2016	1	Anthony Rendon 126	2019
				Daniel Murphy 47		1.		
T1.	Ryan Zimmerman 162	2007	T1.	Ryan Zimmerman 47	2006	T2.	Juan Soto	2019
3.	Austin Kearns	2007	3. T4.	Nick Johnson 46 Anthony Rendon 44	2006 2019	T2. 4.	Ryan Zimmerman 110	2006 2017
4.	Danny Espinosa 160	2012		•			Ryan Zimmerman 108	
T5. T5.	Adam Dunn	2009	T4.	Anthony Rendon 44	2018	5.	Ryan Zimmerman 106 Adam Dunn 105	2009
	Alfonso Soriano 159	2006	T6. T6.	Ryan Church	2007 2017	6.		2009
T8.	lan Desmond	2013		Daniel Murphy	2017	7.	Daniel Murphy 104	2016
T8.	Adam Dunn 158	2010 2011	T5. 9.	Ryan Zimmerman 43 Brad Wilkerson 42	2007	8. T9.	Adam Dunn 103	2010 2018
T8. T11.	Danny Espinosa 158 MANY PLAYERS 157	2011	T10.	Anthony Rendon 41	2003	T9.	Bryce Harper 100 Adam LaRoche 100	2018
111.	IVIAINT FLATENS 137		T10.	Alfonso Soriano 41	2017	T9.	Anthony Rendon 100	2012
			110.	Allulisu sullallu 41	2000	13.	Anthony Rendon 100	2017
	AT-BATS —		_	TRIPLES —			WALKS —	
1.	Trea Turner 664	2018	1.	Denard Span 11	2013	1.	Bryce Harper 130	2018
2.	Ryan Zimmerman 653	2007	2.	Bryce Harper 9	2012	2.	Bryce Harper 124	2015
3.	Alfonso Soriano 647	2006	T3.	Denard Span8	2014	3.	Adam Dunn 116	2009
4.	Ryan Zimmerman 614	2006	T3.	Trea Turner 8	2016	4.	Nick Johnson 110	2006
5.	Anthony Rendon 613	2014	T5.	Adam Eaton7	2019	T5.	Juan Soto110	2019
T6.	Denard Span 610	2013	T5.	Wilmer Difo7	2018	T5.	Bryce Harper 108	2016
T6.	Denard Span 610	2014	T5.	Cristian Guzman 7	2009	T7.	Anthony Rendon 84	2017
T6.	Ryan Zimmerman 610	2009	T5.	Nyjer Morgan7	2010	T7.	Brad Wilkerson 84	2005
9.	Felipe Lopez603	2007	T5.	Ben Revere 7	2016	9.	Jayson Werth 83	2014
10.	lan Desmond 600	2013	T5.	Brad Wilkerson 7	2005	10.	Adam LaRoche 82	2014
			T11.	MANY PLAYERS 6				
	RUNS —		_	HOME RUNS		_	STOLEN BASES	0017
1.	Alfonso Soriano 119	2006	1.	Alfonso Soriano 46	2006	1.	Trea Turner 46	2017
2.		2015	2.	Bryce Harper42	2015	2.	Trea Turner 43	2018
3.	Anthony Rendon 117	2019	T3.	Adam Dunn	2009	3.	Alfonso Soriano 41	2006
4.	Anthony Rendon 111	2014	T3.	Adam Dunn	2010	4.	Trea Turner	2019
T5.	Juan Soto	2019	5.	Ryan Zimmerman 36	2017	5.	Nyjer Morgan 34	2010
T5.	Ryan Zimmerman 110	2009	T6.	Anthony Rendon 34	2019	6.	Trea Turner	2016
T7.	Adam Eaton	2019	T6.	Juan Soto	2019	7.	Denard Span 31	2014
T7.	Bryce Harper103	2018	T6.	Bryce Harper34	2018	8.	Victor Robles	2019
T7.	Trea Turner	2018	T9.	Adam LaRoche	2012	9.	lan Desmond	2011
10.	Nick Johnson 100	2006	T9.	Ryan Zimmerman 33	2009	T10. T10.	lan Desmond 24 Felipe Lopez 24	2014 2007
								7007
ח וחם	- Led National League					T10. T10.	Lastings Milledge 24 Nyjer Morgan 24	2008 2009

NATIONALS PITCHING LEADERS — ALL-TIME (2005-PRESENT)

	GAMES PITCHED ———		GAMES STARTED ———		ERA (MIN 250.0 IP)	
1.	Tyler Clippard414	1.	Stephen Strasburg239	1.	Tyler Clippard	2.68
2.	Drew Storen	2.	Gio Gonzalez213	2.	Max Scherzer	2.74
3.	Sean Burnett 255	3.	Jordan Zimmermann 178	3.	Drew Storen	3.02
4.	Saul Rivera245	4.	Max Scherzer 158	4.	Doug Fister	3.10
5.	Stephen Strasburg239	5.	Tanner Roark 141	5.	Stephen Strasburg	3.17
6.	Jon Rauch236	6.	John Lannan134	6.	Jordan Zimmermann	3.32
7.	Craig Stammen 229	7.	Livan Hernandez129	7.	Jon Rauch	3.40
8.	Chad Cordero 224	8.	Ross Detwiler 69	8.	Tanner Roark	3.59
9.	Gio Gonzalez213	9.	Joe Ross 57	9.	Gio Gonzalez	3.62
10.	Blake Treinen185	10.	Jason Bergmann50	10.	Ross Detwiler	3.82
	WINS		INNINGS —		STRIKEOUTS —	
1.	Stephen Strasburg112	1.		1.	Stephen Strasburg	1695
2.		2.	Gio Gonzalez1253.1	2.	Max Scherzer	
3.		3.	Jordan Zimmermann 1094.0	3.	Gio Gonzalez	
4.		4.	Max Scherzer 1050.2	4.	Jordan Zimmermann	
5.		5.	Tanner Roark 935.0	5.	Tanner Roark	
6.		6.	Livan Hernandez828.2	6.	Tyler Clippard	530
7.	John Lannan42	7.	John Lannan783.2	7.	Livan Hernandez	
8.		8.	Craig Stammen 490.2	8.	John Lannan	
9.	, ,,	9.	Ross Detwiler 471.0	9.	Craig Stammen	
T10.		10.	Tyler Clippard 464.0	10.		
T10.			,			
T10.	Joe Ross21					
	LOSSES ———		—— COMPLETE GAMES ———		WALKS ALLOWED =	
1	Gio Gonzalez65	1.		1.		485
2.		2.	Jordan Zimmermann8	2.	Stephen Strasburg	
3.	· -	3.	Livan Hernandez6	3.		
4.		4.		4.	Tanner Roark	
5.	Jordan Zimmermann50	T5.	John Lannan 2	5.	Livan Hernandez	
6.		T5.	John Patterson	6.	Max Scherzer	
7.	Max Scherzer	T5.	Stephen Strasburg	7.	Jordan Zimmermann	
8.		T8.	MANY PLAYERS1	8.	Tyler Clippard	
T9.	Jason Bergmann24	10.	WWW I EN LIGHT	9.	Ross Detwiler	
	Tyler Clippard24			10.		
T9.				10.	Jason Dergmann	100
	SAVES ———		SHUTOUTS ———		— HOME RUNS ALLOWE	n ——
1	Chad Cordero	T1.		1.		
2.		T1.	Jordan Zimmermann4	2.	Max Scherzer	
T3.		T3.	Gio Gonzalez2	3.	Jordan Zimmermann	
T3.				3. 4.		
13. 5.		T3.	Livan Hernandez	4. 5.	Tanner Roark	
	Matt Capps26	13. T6.	MANY PLAYERS1	5. 6.	Livan Hernandez	
T6. T6.		10.	IVIANT I LATERS	o. 7.	John Lannan	
8.	Jon Rauch23			7. 8.	Jason Bergmann	
o. 9.				o. 9.		
10.					Craig Stammen	
IU.	mark moralloull			10.	orang otanininon	40

2015

2007

2007

2008

2005

2019

2019

2018

2015

3. Dan Haren 28

T4. Tim Redding 27

T4. Max Scherzer 27

T6. Mike Bacsik......26

T8. Jason Bergmann........... 25

Livan Hernandez......25

Patrick Corbin24

Stephen Strasburg 24

Tanner Roark24

T10. Jordan Zimmermann 24

T8.

T10.

N/	ATIONALS PITCHING	LEADERS -	– SIN	IGLE-SEASON (2005-P	RESENT)		-	
	—— GAMES PITCHED —			—— GAMES STARTED —			——— SHUTOUTS ——	
1.	Jon Rauch 88	2007	1.		2005	1.	Max Scherzer 3	2015
T2.	Jon Rauch85	2006	T2.	Esteban Loaiza34	2005	T2.	Jordan Zimmermann 2	2013
T2.	Saul Rivera85	2007	T2.	Max Scherzer 34	2016	T2.	Jordan Zimmermann 2	2014
4.	Gary Majewski 79	2005	T2.	Stephen Strasburg 34	2014	T4.	MANY PLAYERS1	
T5.	Wander Suero 78	2019	T5.	MANY PLAYERS33				
T5.	Tyler Clippard 78	2010						
T7.	Chad Cordero 76	2007						
T7.	Saul Rivera76	2008						
8.	Tyler Clippard 75	2014						
T10.	Tyler Clippard 74	2012						
T10.	Chad Cordero74	2005						
	wins —			INNINGS —			ERA	
1.	Gio Gonzalez21	2012	1.		2005	1.		2014
2.		2016	2.	Max Scherzer 228.2	2015	2.	Max Scherzer 2.51	2017
3.		2013	3.	Max Scherzer 228.1	2016	3.	Stephen Strasburg 2.52	2017
T4.	Stephen Strasburg 18	2019	4.	Max Scherzer 220.2	2018	4.	Max Scherzer 2.53	2018
T4.	Max Scherzer18	2018	5.	Esteban Loaiza 217.0	2005	5.	Jordan Zimmermann . 2.66	2014
T6.	Doug Fister16	2014	6.	Stephen Strasburg 215.0	2014	6.	Max Scherzer 2.79	2015
T6.	Tanner Roark 16	2016	7.	Jordan Zimmermann 213.1	2013	7.	Tanner Roark 2.83	2016
T6.	Max Scherzer 16	2017	8.	Livan Hernandez 211.2	2010	8.	Tanner Roark 2.85	2014
T9.	MANY PLAYERS15		9.	Tanner Roark 210.0	2016	9.	Gio Gonzalez2.89	2012
			10.	Stephen Strasburg . 209.0	2019	10.	Max Scherzer 2.92	2019
	LOSSES —			INNINGS (RELIEVERS ONLY	') ——		STRIKEOUTS —	
1.	Ramon Ortiz 16	2006	1.	Saul Rivera 93.0	2007	1.	Max Scherzer 300	2018
T2.	Tanner Roark15	2018	2.	Jon Rauch 91.1	2006	2.	Max Scherzer 284	2016
T2.	John Lannan15	2008	3.	Tyler Clippard 91.0	2010	3.	Max Scherzer 276	2015
4.	Dan Haren 14	2013	T4.	Tyler Clippard 88.1	2011	4.	Max Scherzer 268	2017
T5.	Livan Hernandez 13	2011	T4.	Craig Stammen 88.1	2012	5.	Stephen Strasburg 251	2019
T5.	John Lannan13	2009	6.	Jon Rauch 87.1	2007	6.	Max Scherzer`243	2019
T5.	John Lannan13	2011	7.	Gary Majewski 86.0	2005	7.	Stephen Strasburg 242	2014
T8.	Tony Armas 12	2006	8.	Joel Hanrahan 84.1	2008	8.	Patrick Corbin 238	2019
T8.	Livan Hernandez 12	2010	9.	Saul Rivera84.0	2008	9.	Gio Gonzalez207	2012
T8.	Odalis Perez 12	2008	10.	Craig Stammen 81.2	2013	10.	Stephen Strasburg 204	2017
T8.	Max Scherzer 12	2015						
	SAVES —			— COMPLETE GAMES —			— HOME RUNS ALLOWED =	
1.	Chad Cordero 47	2005	T1.	Max Scherzer 4	2015	1.	Ramon Ortiz 31	2006
	Rafael Soriano 43	2013	T1.	Jordan Zimmermann 4	2013	T1.	Max Scherzer 31	2016

3. Jordan Zimmermann 3 2014

T4. Max Scherzer 2 2018

T4. Max Scherzer 2 2017

2012

2005

2010

2009

2005

T4. Gio Gonzalez......2

T4. Livan Hernandez..... 2

T4. Livan Hernandez.....2

T4. John Lannan.....2

T4. John Patterson...... 2

T11. MANY PLAYERS...... 1

T2. Drew Storen......43

4. Chad Cordero 37

T5. Tyler Clippard 32

T5. Rafael Soriano...... 32

T7. Sean Doolittle......29

T7. Chad Cordero 29

T7. Drew Storen......29

10. Matt Capps 26

2011

2007

2012

2014

2019

2006

2015

WASHINGTON NATIONALS RECORD BOOK (2005-PRESENT)

Washington Nationals (2005-present)

RFK Stadium (2005-2007) Nationals Park (2008-present)

CATEGORY	CLUB GENERAL	RECORD
Most Wins, Season		51 [2014] 50 [2017]
Most Losses, Season		
Most Consecutive Wins (single season)		12 [June 2-25, 2005]
Most Consecutive Losses (single season)		7 [May 15-20, 2009]
Most Wins Over One Club, Season Most Wins Over One Club, Home Most Wins Over One Club, Road		
Most Losses To One Club, Season		8 [NYM in 2006] 8 [PHI in 2009]
Most Shut-Out Wins, Season		
Highest Single-Game Paid Attendance (reg. season and P	ostseason)	45,966 [Game 5, 2012 NLDS vs. STL]

	THE FIRSTS OF THE WASHING	TON NATIONALS (ALL OCCURRED APRIL 4, 2005 AT PHI UNLESS OTHERWISE NOTED)
	FEAT	PLAYER
	First starting lineup:	
	First batter/hit:	Brad Wilkerson (bloop single to RF in first inning off Jon Lieber)
		Livan Hernandez (called strike)
	First run scored	Nick Johnson (scored on Sledge groundout in 2nd inning)
	First double	Brian Schneider (2nd inning)
	First triple	Brad Wilkerson (7th inning, April 6 at PHI)
	First home run	Terrmel Sledge (2-run shot off Jon Lieber in the 6th inning)
ıΣ	First grand slam	Brad Wilkerson (August 4 vs. LAD off Duaner Sanchez)
STS		
1 <u>22</u>	First multi-home run game	Jose Guillen (2 home runs, April 13 at ATL)
뽎	First home run allowed	
	First RBI	
NATIONALS	First walk	
I≤	First strikeout	
I Z	First stolen base	
12	First cycle	
	First reliever	
I≤	First win	Joey Eischen (in relief, April 6 at PHI in 7-3 victory)
 -	First win for starting pitcher	
	First loss	Livan Hernandez
	First save	
		Luis Ayala (April 6 at PHI)
		Brian Schneider (first inning on attempted stolen base)
	First strikeout victim	
	First shutout	
	First complete-game shutout	John Patterson (August 4 vs. LAD)
	First no-hitter	Jordan Zimmermann (September 28, 2014 vs. MIA)

LONGEST GAME, INNINGS	LONGEST GAME, TIME / 9 INN.	LONGEST GAME, TIME
# INN. DATE (RESULT)	T.O.G. DATE (RESULT)	T.O.G. DATE (RESULT)
187/17/16 vs. PIT (L1-2)	4:37 10/12/17 vs. CHI (L8-9)*	6:2310/4/14 vs. SFG (L1-2)*
HINN. DAIE (RESUL!) 18	4:3210/13/16 vs. LAD (L3-4)*	5:564/24/16 vs. MIN (W6-5)
164/24/16 vs. MIN (W6-5)	4:22 10/1/17 vs. PIT (L8-11)	5:487/17/16 vs. PIT (L1-2)
166/24/14 at MIL (W4-2)	4:149/23/18 vs. NYM (L6-8)	5:40 8/19/19 vs. MIL (L14-15)
	4:12 10/10/16 at LAD (W8-3)*	5:34 9/3/14 at LAD (W8-5)
158/17/13 at ATL (W8-7)	4:10 9/4/18 vs. STL (L8-11)	5:298/17/13 at ATL (W8-7)
1510/4/09 at ATL (W2-1)	4:019/25/16 at PIT (W10-7)	5:226/24/14 at MIL (W4-2)
	MARGIN OF VICTORY	
Largest Margin of Victory		
Largest Margin of Victory, Shutout		
Largest Margin of Defeat		
Largest Margin of Defeat, Shutout		
	ONE-RUN GAMES —	
Most Consecutive One-Run Games		
Most Consecutive One-Run Wins		
Most Consecutive One-Run Losses		, ,
	DEFICITS OVERCOME	
Largest Deficit Overcome To Win		
Largest Deficit Overcome To Win, Home		
Largest Deficit Overcome To Win, Road		
Largest Deficit Overcome To Win, 9th Inn. or Late	r6 [Sept. 3, 201	9 vs. NYM (down 10-4 after T9th, W11-10)]
	LEADS RELINQUISHED —	
Largest Lead Relinquished In Loss	9 [July 20,	, 2012 vs. ATL (up 9-0 after 5 inn., L10-11)]
Largest Lead Relinquished In Loss, Home	9 [July 20,	, 2012 vs. ATL (up 9-0 after 5 inn., L10-11)]
Largest Lead Relinquished In Loss, Road		
Largest Lead Relinquished In Loss, 9th Inning of	Later 5 [Sept. 17, 2	005 at SDP (up 5-0 in 9th, L5-8 in 12 inn.)]
	LENGTH OF GAME	
Longest Game, 9 innings*		4:22 [Oct. 1, 2017 vs. PIT (L8-11)]
Longest Game, 9-innings, Home*		4:22 [Oct. 1, 2017 vs. PIT (L8-11)]
Longest Game, 9-innings, Road*		4:01 [Sept. 25, 2016 at PIT (W10-7)]
Longest Game, Extra Innings*	5	:56 [April 24, 2016 vs. MIN (16 inn., W6-5)]
Longest Game, Extra Innings, Home		
Longest Game, Extra Innings, Road*		
Longest Game, Innings Played*		19 [luly 17 vo DIT /I 1 2)]
Longest Game, Innings Played, Home*		
Longest Game, Innings Played, Road		
Shortest Game		
Shortest Game		
Shortest Game	•	
Shortest Game, Extra Innings		.2:32 [May 10, 2014 at OAK (10 inn., L3-4)]
Shortest Game, Extra Innings, Home		
Shortest Game, Extra Innings, Road		.2:32 [May 10, 2014 at OAK (10 inn., L3-4)]
	PERSONNEL —	
Most Players Used, Season		
Fewest Players Used, Season		40 [2014]
Most Players Used, 9-inning Game		
Most Players Used, Game		
Most Players Used, Game, Both Clubs	51 [Sept. 7, 2008 at ATL (ATL 28, WSH 23)	and Sept. 3, 2014 at LAD (WSH 26, LAD 25)]

THE LONGEST GAMES IN NATIONALS HISTORY (* = POSTSEASON)

^{* -} Not including Postseason

CATEGORY	CLUB BATTING RECORD
	RUNS SCORED —
Most Runs Scored, Season	
Most Runs Scored, 9-inning Game	
· · · · · · · · · · · · · · · · · · ·	14 [Aug. 17, 2019 vs. MIL (14 inn., L14-15)]
	14 [Aug. 17, 2019 vs. MIL (14 inn., L14-15
	17, [May 20, 2011 at BAL (W17-5) and June 29, 2018 at PHI (W17-7)
	14 [Aug. 17, 2019 vs. MIL (14 inn., L14-15
Most Runs Scored, Road Loss	11 [April 27, 2009 at PHI (L11-13)
	11 [April 27, 2017 at COL, T7th, W (16-5)]
	32 [Sept. 24-26, 2007 at NYM, Aug. 1-3, 2016 at ARI and Aug. 16-18 vs. MIL
Nost Runs Scored, 4-Game Series	
Nost Combined Runs, Game (Both Teams)	29 [July 31, 2018 vs. NYM (W25-4) and Aug. 17, 2019 vs. MIL (14 inn., L14-15
Most Consecutive Games, Scoring Run(s)	
Vost Consecutive Games, Shut Out	
BATTING AV	ERAGE, ON-BASE, SLUGGING PERCENTAGES —
lighest Batting Average, Season	
lighest On-Base Percentage, Season	
	AT-BATS —
	50 [July 31, 2018 vs. NYM (W25-4)]
Most At-Bats, Game, Extra Innings	
	HITS —
Nost Hits, Season	1447 [2017]
Vlost Hits, Game	
Vlost Hits, Game, Win	
Most Hits, Game, Loss	18 [Aug. 17, 2019 vs. MIL (14 inn., L14-15)
Most Consecutive Plate Appearances with a Hit	
ewest Hits, Season	
ewest Hits, Game	
ewest Hits, Game, Loss	
	EXTRA-BASE HITS
Nost Extra-Base Hits, Season	557 [2017]
Nost Extra-Base Hits, Game	13 [July 27, 2017 vs. MIL (W15-2)]
	SINGLES —
	964 [2008]
Most Singles, Game	
	DOUBLES —
Most Doubles, Season	
	8 [July 5, 2014 vs. CHI (W13-0)]
	TRIPLES

	HOME RUNS
Most Home Runs, Season, Home Games Most Home Runs, Season, Road Games	231 [2019] 130 [2019] 108 [2017] 32 [PHI in 2019]
Most Home Runs, Game, Home	
Most Consecutive Plate Appearances With A Hom Most Consecutive Games Hitting at Least One Ho	
Most Pinch-Hit Home Runs, Game Most Grand Slams, Season	
Most RBI, Season	RBI
Most Walks, Season	
Most Strikeouts, 9-inning Game	
	STOLEN BASES —
Most Stolen Bases, Game Most Stolen Bases, Inning	
Most Times Caught Stealing, Game	
	MISCELLANEOUS
Most Total Bases, Game	
Most Times Hit By Pitch, Game	
Most Sacrifice Flies, Game	
Most Sacrifice Bunts, Game	
Most GIDP, Game	
Most Runners Left On Base, 9-inning Game	
Most Pinch Hits, 9-inning Game	

CATEGORY	CLUB PITCHING RECORD
	EARNED RUN AVERAGE
Highest ERA, Season	
Lowest ERA, Season	
	COMPLETE GAMES —
•	
	SHUTOUTS —
	2
	HITS ALLOWED —
	Julie 27, 2007 at ATE (E0-15), Sept. 26, 2014 vs. MIA (E7-15) and July 6, 2016 vs. MIA (E2-10)
, 0	RUNS ALLOWED —
	874 [2009
•	
•	
	EARNED RUNS ALLOWED
	803 [2006
Fewest Earned Runs Allowed, Season	
	HOME RUNS ALLOWED
	7 [Aug. 17, 2019 vs. MIL (14 inn., L14-15)]
,	
, ,	
	ters
	e Run
Most Grand Slams Allowed, Season	
	HIT BATSMEN —
	92 [2006]
	2 [MANY TIMES; last: Aug. 18, 2019 at BAL, B1st, (W8-1)
, 3	WALKS ————————————————————————————————————
	629 [2009
	13 [Aug. 10, 2008 at MIL (13 inn., L4-5)
	93 [2006
Most Intentional Walks Issued Come	

	STRIKEOUTS —
Most Strikeouts, Extra Innings	20 [Aug. 17, 2013 at ATL, (15 inn, W8-7), April 24, 2016 vs. MIN (16 inn., W6-5)
Most Strikeouts, Inning	4 [April 26, 2006 vs. CIN (8th inn., L0-5)]
Most Strikeouts, Game, Bullpen	
	WILD PITCHES
	74 [2009]
Most Wild Pitches, Game	
	RELIEF PITCHING
Most Polisf Appearance Coopen	RELIEF PITCHING
Most Relief Innings Sasson	
- ·	
	SAVES ————————————————————————————————————
	51 [2005 and 2012]
Fewest Saves, Season	
	PERSONNEL —
Most Pitchers Used, Extra Innings	10 [Sept. 3, 2014 at LAD (14 inn., W8-5) and Sept. 7, 2016 vs. ATL (11 inn., W5-4)]
CATEGORY	CLUB FIELDING RECORD
	FIELDING PERCENTAGE
	ERRORS —
Most Errors Sassan	143 [2009]
•	
	3 [MANY TIMES; last May 23, 2015 vs. PHI (4th inn., L1-8)]
Most Errors, Extra Innings, Both Clubs	
· •	• • •
Most Consecutive Errorless Games	
	DOUBLE PLAYS —
	5 [June 6, 2009 vs. NYM (W7-1)]
	7 [MANY TIMES; last: June 27, 2012, WSH (4) at COL (3), W11-5
Most Double Plays, Extra Inning Game, Both Clubs	5 [MANY TIMES; last: April 21, 2015, WSH (3) vs. STL (2) - 10 inn., W2-1

Most Outfield Assists, Season

SCOUTING | RESEARCH | PLAYER DEV.

CATEGORY	INDIVIDUAL BATTING RECORD
	GAMES PLAYED
Most Games Played, Career	1689 [Ryan Zimmermar
Most Games Played, Season	
	205 [Ryan Zimmerman, Sept. 19, 2006-May 3, 2008
Most Consecutive Games Started (DH Included)	205 [Ryan Zimmerman, Sept. 19, 2006-May 3, 2008
	RUNS SCORED
Nost Runs Scored. Career	936 [Ryan Zimmermar
Most Runs Scored Season	
	AGE, ON-BASE, SLUGGING PERCENTAGES
Highest On-Rase Percentage Career (Min. 500 Games)	
0	
	-BATS, PLATE APPEARANCES
Most At-Bats, Game, Extra Innings	8 [MANY TIMES; last: Asdrúbal Cabrera, Aug. 17, 2019 vs. MIL (14 inn., L14-15
Most Plate Appearances, Career	7129 [Ryan Zimmerman
Most Plate Appearances, Season	
Most Plate Appearances, 9-inning Game	
Most Plate Appearances, Game, Extra Innings	8 [MANY TIMES; last: Asdrúbal Cabrera, Aug. 17, 2019 vs. MIL (14 inn., L14-15
Most Plate Appearances, Inning	
Most Consecutive Plate Appearances Reaching Base Sa	fely10 [Nick Johnson, June 18-20, 2009
	——— HITS —————
Most Hits, Career	1740 [Ryan Zimmerman
Most Hits, Season	184 [Denard Span, 2014 and Daniel Murphy, 2016
Most Hits, 9-inning Game	6 [Anthony Rendon, April 30, 2017 vs. NYM (W23-5
Most Hits, Game, Extra Innings	5 [Elijah Dukes, June 20, 2008 vs. TEX (14 inn., W4-3
Most Hits, Inning	
	47 [Daniel Murphy, May 2016
Most Hits, Month, March/April	37 [Ryan Zimmerman, 201
Most Hits, Month, May	47 [Daniel Murphy, 2010
Most Hits, Month, June	40 [Dmitri Young, 2007 and Cristian Guzman, 2008
Most Hits, Month, July	40 [Nyjer Morgan, 2009
Most Hits, Month, Aug	
Most Consecutive Plate Appearances With a Hit	
Н	ITTING, HOME RUN STREAKS —
Longest Consecutive-Game Hitting Streak	30 [Ryan Zimmerman, April 8-May 13, 2009
Longest Consecutive-Game Home Run Streak	4 [MANY TIMES; last: Bryce Harper, April 14-17, 2016
	— MULTI-HIT GAMES —
Most Multi-Hit Games, Season	58 [Denard Span, 2014
Most Consecutive Multi-Hit Games	8 [Cristian Guzman, Aug. 26-Sept. 3, 2008
M 1 M 101 111 0 M 11	15 [Daniel Murphy, May 2016, Trea Turner, Aug. 2016

SCOUTING RESEARCH PLAYER DEV.

	EXTRA-BASE HITS
Most Extra-Base Hits, Career	693 [Ryan Zimmerman]
Most Extra-Base Hits, Season	
	======================================
Most Singles, Career	
Most Singles, Season	
	5 [MANY TIMES; last: Trea Turner, June 24, 2017 vs. CIN (W18-3)]
	DOUBLES —
	401 [Ryan Zimmerman]
	47 [Ryan Zimmerman, 2006 and Daniel Murphy, 2016]
	3 [MANY TIMES; last: Ryan Zimmerman, July 5, 2019 vs. KC (11 inn., L4-7)]
	TRIPLES —
	HOME RUNS
M	HUME RUNS
	270 [Ryan Zimmerman]
	270 [Ryan Zimmerman]
Most Home Runs, Season	
	8 [Bryce Harper vs. PHI, 2015]
	24 [Danny Espinosa, 2016]
Most Home Runs Season As 1R	
	11 [Ryan Zimmerman, 2017]
	13 [Bryce Harper, 2015]
	9 [lan Desmond, 2013, Danny Espinosa, 2016 and Anthony Rendon, 2019]
	10 [Ryan Zimmerman, 2012]
, , ,	11 [Alfonso Soriano, 2006]
· · · · · · · · · · · · · · · · · · ·	11 [Ryan Zimmerman, 2013 and Bryce Harper, 2015]
Most Home Runs Pre All-Star Break	27 [Alfonso Soriano, 2006]
,	
,	
Most Multi-Homer Games, Career	
	7 [Adam Dunn, 2010 and Ryan Zimmerman, 2017]

	un
Most Grand Slams, Career	
	2 [MANY TIMES; last: Danny Espinosa and Bryce Harper, 2016 and Gerardo Parra, 2019 2 [Josh Willingham, July 27, 2009 at MIL (W14-6)
	RBI
Most RBI, Career, Switch Hitter	
Most RBI, Single Month, Season	29 [Ryan Zimmerman, March/April 2017 and Anthony Rendon, Aug. 2019
	29 [Ryan Zimmerman, 2017
Most RBI July Season	
Most RBI, Sept./Oct., Season	28 [Ryan Zimmerman 2012, Wilson Ramos 2013 and Anthony Rendon 2018
	ndon, April 30, 2017 vs. NYM (W23-5) and Mark Reynolds, July 7, 2018 vs. MIA (W18-4)
	4 [MANY TIMES; last: Gerardo Parra, Sept. 28, 2019 vs. CLE B2nd (W10-7)
	244 [Ryan Zimmerman
	WALKS/STRIKEOUTS —
Most Walks, 9-inning Game	
	1307 [Ryan Zimmerman
Most Strikeouts, Season	
	nces)

STOL	EN BASES —————
Most Stolen Bases, Game	18 & June 27, 2017 and Michael A. Taylor, Aug. 17, 2019 at TOR (L6-8)]
Most Stolen Bases, Inning2	[MANY TIMES; last: Michael A. Taylor, Sept. 29 vs. CLE (6th inn., W8-3)]
Most Consecutive Stolen Bases Without Being Thrown Out	24 [Roger Bernadina, June 9, 2010-June 24, 2011]
Most Times Caught Stealing Career	37 [lan Desmond]
Most Times Caught Stealing, Season	17 [Alfonso Soriano, 2006 and Nyjer Morgan, 2010]
Most Times Caught Stealing, Game	
	ELLANEOUS
Most Total Bases, Career	3039 [Ryan Zimmerman]
Most Total Bases, Season	
	16 [Anthony Rendon, April 30, 2017 vs. NYM (W23-5)]
Most Times Hit By Pitch Career	
Most Times Hit Ry Pitch, Gason	
	2 [MANY TIMES; last: Victor Robles, Aug. 3, 2019 vs. ARI (L7-18)]
	-
Most Sacrifice Flies, Career	
Most Sacrifice Flies, Season	
	55 [Stephen Strasburg]
	15 [Nyjer Morgan, 2010 and Livan Hernandez, 2011]
Most Sacrifice Bunts, Game	3 [Gio Gonzalez, May 2, 2015 at NYM (W1-0)]
Most GIDP, Career	203 [Ryan Zimmerman]
Most GIDP, Season	26 [Ryan Zimmerman, 2007]
Most GIDP, 9-inning Game	3 [Ryan Zimmerman, June 21, 2011 vs. SEA (W6-5)]
Most GIDP, Game, Extra Innings2	[MANY TIMES; last Gerardo Parra, July 31, 2019 vs. ATL (10 inn., L4-5)]
Most Pinch-Hit Appearances, Career	125 [Chad Tracy]
Most Pinch-Hit Appearances, Season	
Most Pinch Hits Career	23 [Chad Tracy]
Highest Pinch-Hit Batting Average, Season (10 Pinch-Hit AB Minim	um)421 [Andrew Stevenson, 2019]
Most Pinch-Hit Home Runs, Career	4 [Adam Lind]
Most Pinch-Hit Home Runs, Season	4 [Adam Lind, 2017]
	16 [Chad Tracy]
Most Pinch-Hit RBI, Season	13 [Adam Lind, 2017]
Most Hits By A Pitcher, Career	
	4 [Livan Hernandez and Stephen Strasburg]
Most Home Runs By A Pitcher, Season	2 [Livan Hernandez, 2005 and Stephen Strasburg, 2017]
Most Hits By A Pitcher, Game	3 [MANY TIMES; last: Stephen Strasburg, July 18, 2019 at ATL (W14-3)]
Most RBI By A Pitcher, Game	
R	DOKIES —————
Most Games Season	
	176 [Ryan Zimmerman, 2006]

Most RBI, Season	22 [Bryce Harper, 2012 and Juan Soto, 2018 110 [Ryan Zimmerman, 2006
CATEGORY	IDIVIDUAL PITCHING RECORD
	GAMES ————————————————————————————————————
	— GAMES STARTED —
Most Starts, Season	
	INNINGS
Most Innings Pitched, Game, Reliever	6.0 [Ross Ohlendorf, July 21, 2013 vs. LAD (L2-9)
	wins
Most Wins, Career	112 [Stephen Strasburg
.,	21 [Gio Gonzalez, 2012
	12 [Jordan Zimmermann, 2013 12 [Gio Gonzalez, 2012 and Max Scherzer, 2016
	ez, 2005, Gio Gonzalez, 2012, Jordan Zimmermann, 2013 & Stephen Strasburg, 2016
	33 [Tyler Clipparc
Most Consecutive Wins, Starter [when rec. the decision] Most Consecutive Wins, Reliever	
	LOSSES —
	65 [Gio Gonzalez
Nost Losses, Season	
Most Consecutive Losses, Starter	
	ERA —
owest ERA, Season (among those qualified)	
	= COMPLETE GAMES =
Most Consecutive Complete Games	4 [Jordan Zimmermann, 2013 and Max Scherzer, 2015 2 [Jordan Zimmermann, June 8-13, 2014 and Max Scherzer, June 14-20, 2015
Nost Shutouts, Career	4 [Jordan Zimmermann and Max Scherzer

	NO-HITTERS — NO-HITTERS — 2 [Max Scherzer, June 20, 2015 vs. PIT and Oct. 3, 2015 at NYM
	PERFECT GAME —
	— CONSECUTIVE SCORELESS INNINGS —
	HITS ALLOWED
Most Hits Allowed Career	HTTS ALLOWED — 1185 [Stephen Strasburg
	RUNS ALLOWED —
Most Runs Allowed, Career	
Most Formed Pune Allowed Corner	EARNED RUNS ALLOWED506 [Stephen Strasburg
Most Farned Runs Allowed, Galeer	
Most Earned Runs Allowed, Game	
	HOME RUNS ALLOWED
Most Home Runs Allowed, Season	31 [Ramon Ortiz, 2006 and Max Scherzer, 2016
	4 [MANY TIMES; last: Stephen Strasburg, June 15, 2019 vs. ARI (L3-10)
Most Home Runs Allowed, Inning	
	HIT BATSMEN
	4 [Livan Hernandez, July 20, 2005 vs. COL (L3-2)
	WALKS ————————————————————————————————————
	485 [Gio Gonzalez
Most Walks, Season	
	STRIKEOUTS — STRIKEOUTS
	SIKINEUUIS 1695 [Stephen Strasburg
	522 [Tyler Clippard
· · · · · · · · · · · · · · · · · · ·	
	12 [Gio Gonzalez, Sept. 25, 2014 vs. NYM (G2, W3-0) and Sept. 16, 2015 at PHI (W(12-2)
Most Strikeouts, Game, Reliever	7 [MANY TIMES; last: A.J. Cole, May 23, 2015 vs. PHI (L1-8)
Most Strikeouts, Inning	4 [Jon Rauch, April 26, 2006 vs. CIN, 8th inn., (L0-5)

	itches, Career										
	itches, Season										
Most Wild P	itches, Game										L (L4-9)
	, Career										
	, Season										
	, Pre All-Star Break , Post All-Star Break										
Most Conse Most Conse	cutive Appearances Ea cutive Team Games Ea	arning a Save arning a Save		4 [Mike MacD	ougal. Aug	15 r. 2-5. 2009	(Chad Cond Drever)	Gordero, Jui w Storen, J	ne 5-July une 10-1	2, 2005] 4. 2011]
	cutive Successfully Co										
			P SAVE S	EASONS IN	NATIONAL	S HISTOR	Y (2005-1	-			
	RK RELIEVER 1. Chad Cordero	SEASON 2005	G 74	INN. 74.1	SV 47	SvOp 54	SV% 87.0	BS 7	HOLDS 0	ERA 1.82	BAA .198
T ₩	2. Rafael Soriano	2013	68	66.2	43	49	87.8	6	0	3.11	.251
ᅵ우ᅵᅢ	2. Drew Storen 4. Chad Cordero	2011 2007	73 76	75.1 75.0	43 37	48 46	89.6 80.4	5 9	3 1	2.75 3.36	.204 .260
₩ T	5. Tyler Clippard	2012	74	72.2	32	37	86.5	5	13	3.72	.204
S I	5. Rafael Soriano 7. Sean Doolittle	2014 2019	64 63	82.1 60.0	32 29	39 35	82.1 82.9	7 6	0 2	3.19 4.05	.223 .260
	7. Chad Cordero	2006	68	73.1	29	33	87.9	4	0	3.19	.215
	7. Drew Storen 0. Matt Capps	2015 2010	58 47	55.0 46.0	29 26	34 30	85.3 86.7	5 4	5 0	3.44 2.74	.220 .274
	0. Sean Doolittle	2017	30	30.0	25	22	95.5	i	ĭ		.204
				RA	ı kc						
	Career								4 [St	ephen St	rasburg]
Most Balks,	Season			3	[Ramon 0	rtiz, 2006,	Yunesky Ma	aya, 2010	and Aníba	al Sánche	ez, 2019]
WOSE BAIKS,	Game								sept. 8, 20	13 at IVII <i>F</i>	1 (VVO-4)]
M+ O									70.10	. M - !	I.: 000F1
	S										
	s Pitched										
	/84: : 100.01 :	ngs)							3.91 [Jol	hn Lanna	ın, 2008]
	(Minimum 100.0 Innir					1 [Ross	Detwiler, SI				en, 2009]
Lowest ERA Most Compl	lete Games										
Lowest ERA Most Compl Most Shutor	lete Gamesuts										
Lowest ERA Most Compl Most Shuto Most Saves	lete Gamesuts								8 [K	oda Glov	er, 2017]
Lowest ERA Most Compl Most Shutor Most Saves Most Striked	lete Games uts								8 [K 117 [Jol	oda Glov hn Lanna	er, 2017] ın, 2008]
Lowest ERA Most Compl Most Shuto Most Saves	lete Gamesutsouts			NDIVIDUA	L FIELDIN	IG			8 [K 117 [Jol	oda Glov hn Lanna Rl	er, 2017]
Lowest ERA Most Compl Most Shutor Most Saves Most Striker CATEGOR Highest Fiel	lete Games uts puts Y	eer (Minimum	250 game	INDIVIDUA FIELDING P	L FIELDIN Ercentac	IG SE			8 [K 117 [Jol	oda Glov hn Lanna Rl	er, 2017] in, 2008] ECORD
Lowest ERA Most Compl Most Shutor Most Saves Most Striker CATEGOR Highest Fiel	lete Gamesouts	eer (Minimum	250 game	INDIVIDUA Fielding P	L FIELDIN Ercentac	IG GE			8 [K 117 [Jol	oda Glov hn Lanna Rl	er, 2017] in, 2008] ECORD LaRoche]
Lowest ERA Most Compl Most Shutor Most Saves Most Striker CATEGOR Highest Fiel	lete Games	eer (Minimum	250 game	NDIVIDUA Fielding P	L FIELDIN Ercenta(IG GE			8 [K 117 [Jol 994	oda Glov hn Lanna Rl L [Adam I [Danny E	er, 2017] in, 2008] ECORD LaRoche] (spinosa)
Lowest ERA Most Compl Most Shutor Most Saves Most Striker CATEGOR Highest Fiel	lete Games	eer (Minimum	250 game	NDIVIDUA FIELDING P	L FIELDIN ERCENTA(IG GE			8 [K 117 [Jol 994 989 972	oda Glov hn Lanna Rl I [Adam I [Danny E [Anthony	er, 2017] in, 2008] ECORD LaRoche] Spinosa] Rendon]
Lowest ERA Most Compl Most Shutot Most Saves Most Striker CATEGOR Highest Fiel 2 3 5	lete Games	eer (Minimum	250 game	NDIVIDUA Fielding P	L FIELDIN ERCENTA(IG SE			8 [K 117 [Jol 994 989 972	oda Glov hn Lanna Rl I [Adam I [Danny E [Anthony .979 [Tre	er, 2017] in, 2008] ECORD LaRoche] [spinosa] Rendon] a Turner]
Lowest ERA Most Compl Most Shutou Most Saves Most Striker CATEGOR Highest Fiel	lete Games	eer (Minimum	250 game	NDIVIDUA Fielding P	L FIELDIN ERCENTA(IG BE			8 [K 117 [Jol 994 989 972	oda Glov hn Lanna RI I [Adam I [Danny E [Anthony .979 [Tre 95 [Dena	er, 2017] in, 2008] ECORD LaRoche] (spinosa) Rendon] a Turner] rd Span]
Lowest ERA Most Compl Most Shutor Most Saves Most Striked CATEGOR Highest Fiel 2 3 5 6 6 6 6 6 6 6 6 6 6 6 6	lete Games	eer (Minimum	250 game	NDIVIDUA FIELDING P	L FIELDIN	DE .				oda Glov hn Lanna RI I [Adam I [Danny E [Anthony .979 [Tre 95 [Dena 4 [Wilsor	er, 2017] in, 2008] ECORD LaRoche] spinosa] Rendon] a Turner] rd Span] n Ramos]
Lowest ERA Most Compl Most Shutor Most Saves Most Striker CATEGOR Highest Fiel 2 3 5 6 6 Highest Fiel	lete Games	eer (Minimum	250 game	NDIVIDUA FIELDING P ss)	L FIELDIN	IG SE				RI I [Adam I [Danny E [Anthony .979 [Tre 95 [Dena 4 [Wilson 87 [Sean]]	er, 2017] Inn, 2008] ECORD LaRoche] Ispinosa] Rendon] a Turner] rd Span] n Ramos] Burnett]
Lowest ERA Most Compl Most Shutor Most Saves Most Striker CATEGOR Highest Fiel 2 3 5 6 6 Highest Fiel Highest Fiel	lete Games	eer (Minimum	250 game	NDIVIDUA FIELDING P ss)	L FIELDIN	996 [N	lick Johnson	1, 2005 a		oda Glov hn Lanna RI I [Adam I [Danny E [Anthony .979 [Tre 95 [Dena 4 [Wilsor 87 [Sean	er, 2017] in, 2008] ECORD LaRochel spinosal Rendon a Turner rd Span n Ramos] Burnett In, 2016]
Lowest ERA Most Compl Most Shutor Most Saves Most Striker CATEGOR Highest Fiel 2 3 5 6 6 Highest Fiel 1 2 3 5 6 6 Highest Fiel 1 2 3	lete Games	eer (Minimum	250 game	NDIVIDUA FIELDING P Ps)	L FIELDIN		lick Johnson	1, 2005 a		oda Glov hn Lanna RI I [Adam I [Danny E [Anthony .979 [Tre 95 [Dena 4 [Wilsor 87 [Sean mmerma Vilmer Di	er, 2017] in, 2008] ECORD LaRoche] ispinosa] Rendon] a Turner] rd Span] n Ramos] Burnett] in, 2016] fo, 2018]
Lowest ERA Most Compl Most Shutor Most Saves Most Striker CATEGOR Highest Fiel 2 3 5 6 6 Highest Fiel 1 2 3 5 6 6 7 8 8 8 9 9 1 1 2 3 8 8 9 9 1 1 2 3 8 9 9 1 1 2 3 8 9 1 2 3 8 9 1 1 2 3 3 8 9 1 1 2 3 3 8 9 1 1 2 3 3 8 9 1 1 2 3 3 8 9 1 1 2 3 3 8 9 1 1 2 3 3 3 8 9 1 1 2 3 3 3 8 9 1 1 2 3 3 3 3 4 4 4 4 4 4 4 4 4	lete Games	eer (Minimum	250 game	NDIVIDUA FIELDING P Ps)	L FIELDIN		lick Johnson	1, 2005 a		RI I [Adam I [Danny E [Anthony .979 [Tre 995 [Dena 4 [Wilson 87 [Sean]] I [Mind	er, 2017] an, 2008] ECORD LaRoche] spinosa] Rendon] a Turner] rd Span] n Ramos] Burnett] an, 2016] fo, 2018] on, 2018]
Lowest ERA Most Compl Most Shutor Most Saves Most Striker CATEGOR Highest Fiel G G G F Highest Fiel 2 3 5 6 6 7 8 8 8 8 8 8 8 8 8 8 8 8	lete Games	eer (Minimum	250 game	NDIVIDUA FIELDING P es)	L FIELDIN ERCENTA(996 [N	lick Johnson	n, 2005 a		RI I [Adam I [Danny E [Anthony 979 [Tre 95 [Sean William Formula William Formula Read Formula Re	er, 2017] an, 2008] ECORD LaRoche] spinosa] Rendon] a Turner] ard Span] n Ramos] Burnett] an, 2016] fo, 2018] on, 2018] er, 2018]

330

		PUTOUTS ————————————————————————————————————
Most Putout		
1	В	
2	В	
		853 [Ryan Zimmerman]
S	S	
0	F	
C		
Р		
Most Putout		
1	В	
		ASSISTS —————
Most Assists	s, Career	
2	В	
3	В	
		2447 [lan Desmond
0	F	53 [Bryce Harper
		158 [Gio Gonzalez
Most Assists	s, Season	
1	B	
2	В	
Р		
		ERRORS —
Most Errors,		EKKUKS —
WIUSE ETTUTS,	Daitti	
		27 [Danny Espinosa
		31 [Bryce Harper
Most Errors,		
WIUSE ETTUTS,	D	
1	D D	
U D		
Most Errors,	udille D	
P		2 [MANY TIMES; last: Doug Fister, April 27, 2015 at ATL (L4-8)]

TFX

* Expos Trade

12/12/2014

PLAYER DEV

LIST OF MOST-RECENT TRADES INVOLVING EACH OF THE OTHER 29 BALLCLUBS (AS OF 12/19/19) NATIONALS RECEIVED DIVISION / TEAM NL East 3/27/2016 1B Nate Freiman INF/OF Tyler Moore International Slot Value MIA 10/10/2018 RHP Kyle Barraclugh INF/OF Matt Reynolds NYM 2/12/2018 Cash Considerations 7/28/2017 INF/OF Howie Kendrick LHP McKenzie Mills **NL** Central 8/21/2018 INF Andruw Monasterio, Player To Be Named 2B Daniel Murphy CHI RHP Tanner Rainey C/1B KJ Harrison, INF Gilbert Lara CIN 12/12/2018 RHP Tanner Roark LHP Gio Gonzalez, International Slot Value MIL 8/31/2018 PIT 9/26/2016 INF Christopher Bostick Cash Considerations STL 8/21/2018 1B Matt Adams NL West 7/30/2011 INF Zachary Walters RHP Jason Marquis ARI COL 7/31/2009 RHP Ryan Mattheus, RHP Robinson Fabian LHP Joe Beimel LAD 8/31/2018 RHP Andrew Istler RHP Ryan Madson SDP 12/2/2016 C Derek Norris RHP Pedro Avila SFG 2/13/2019 Cash Considerations RHP Trevor Gott AL East 10/3/2001* Conditional Deal OF Tim Raines BOS 3/30/2015 Cash Considerations C Sandy Leon NYY 4/23/2018 Cash Considerations RHP A.J. Cole TBR 2/7/2017 LHP Enny Romero RHP leffrey Rosa TOR 7/31/2019 RHP Daniel Hudson RHP Kyle Johnston **AL Central** CLE 11/30/2018 C Yan Gomes RHP Jefry Rodriguez, OF Daniel Johnson, INF Andruw Monasterio .5/26/2017 PTBN or Cash Considerations (Cash) INF Steve Lombardozzi, LHP lan Krol, LHP Robbie Ray CWS OF Rvan Raburn 12/2/2013 DET RHP Doug Fister 6/18/2018 RHP Jacob Condra-Bogan OF Brian Goodwin KCR MIN 7/21/2017 RHP Brandon Kintzler LHP Tyler Watson AL West HOII 3/26/2007 INF Wade Robinson C Danny Ardoin LAA . 12/10/2016 RHP Austin Adams, RHP Kyle McGowin INF Danny Espinosa OAK 8/5/2018 International Slot Value RHP Shawn Kelley, Cash Considerations SEA 7/31/2019 RHP Roenis Elias, RHP Hunter Stirckland LHP Taylor Guilbeau, LHP Aaron Fletcher

LHP Ross Detwiler

INF Chris Bostick, RHP Abel De Los Santos

			CHROI	NOLOGICAL LIS	T OF NATIONALS EJE	CTIONS (20	05-19)		
Г	DATE	NATIONAL EJECTED SIT	E / OPPONENT	DATE	NATIONAL EJECTED SIT	E / OPPONENT	DATE	NATIONAL EJECTED SI	TE / OPPONENT
PRESS EJECT	April 30, 2005 May 17, 2005 July 16, 2005 July 18, 2005 July 18, 2005 Sep. 13, 2005 Sep. 14, 2005 April 6, 2006 April 6, 2006 April 29, 2006 May 13, 2006 May 13, 2006 May 17, 2006 July 19, 2007 July 26, 2007 July 27, 2008 April 17, 2008 April 17, 2008 July 8, 2008 April 17, 2009 July 19, 2009 Aug. 21, 2009 Aug. 21, 2009 April 15, 2010 April 16, 2010 April 16, 2010 April 16, 2010 April 17, 2010	Robinson, Frank. Robinson, Frank Byrd, Marlon Guzman, Cristian. Vidro, Jose Robinson, Frank Guillen, Jose. Robinson, Frank Rodriguez, Felix Jackson, Damian Robinson, Frank Fick, Robert. Fick, Robert. Fick, Robert. Fick, Robert. Voung, Dmitri Acta, Manny Lannan, John Corrales, Pat Flores, Jesus Perez, Odalis Acta, Manny Leststein, Rick Riggleman, Jim	E/OPPOMENT VS. NYM VS. NYL VS. FLA at MIL VS. FLA at MIL VS. COL at NYM at STL at ATL at CLI vs. COL at PHI vs. COL at PHI at ATL vs. ARI vs. FLA at ATL vs. MIL at PHI at ATL vs. MIL at ATL vs. MIL at PHI at PHI at PHI vs. MIL at PHI vs. MIL at PHI vs. MIL at PHI vs. MIL at SMIL vs. MIL at SMIL vs. MIL	DATE Aug. 18, 2010 Aug. 18, 2010 Aug. 28, 2010 Aug. 28, 2010 Aug. 28, 2010 Sep. 1, 2010 Apri 6, 2011 May 22, 2011 May 27, 2011 June 5, 2011 June 5, 2011 June 5, 2011 June 25, 2011 Aug. 26, 2011 Aug. 26, 2011 Aug. 27, 2011 Aug. 28, 2012 Sep. 15, 2012 May 5, 2013 May 12, 2013 July 13, 2013 July 13, 2013 July 12, 2013 Aug. 16, 2013	NATIONAL EJECTED SIT Riggleman, Jim Zimmerman, Ryan Radison, Dan Olsen, Scott Morgan, Nijer Slaten, Doug Riggleman, Jim Rarjus, Jason Riggleman, Jim Lariston Jr., Jerry Riggleman, Jim Corfes, Pat Johnson, Davey Harper, Bryce Gonzalez, Gio Johnson, Davey Bryce Harper Kurt Suzuki Bryce Harper Jayson Werth Davey Johnson Stephen Strasburg Davey Johnson Stephen Strasburg Davey Johnson Scott Hairston Randy Monor	E / OPPONENT at ATL at ATL vs. STL at FLA at ARI a	DATE May 30, 2015 July 31, 2015 Aug. 15, 2015 Sep. 23, 2015 May 9, 2016 May 15, 2016 May 15, 2016 May 15, 2016 Aug. 27, 2016 Sep. 25, 2016 May 9, 2017 June 29, 2017 Aug. 5, 2017 Aug. 5, 2017 Aug. 8, 2018 April 7, 2018 July 26, 2017 Aug. 8, 2018 April 7, 2018 July 28, 2018 Aug. 8, 2018 Aug. 31, 2018 Sept. 16, 2019 May 7, 2019 May 23, 2019 May 23, 2019 June 21, 2019	Yunel Escobar Bryce Harper Steve McCatty Jonathan Papelbon Bryce Harper Rick Schu Anthony Rendon Bryce Harper AJ. Cole Daniel Murphy Bryce Harper Justy Baker Bryce Harper Matt Wieters Trea Turner Anthony Rendon Dave Martinez Kevin Long Juan Soto Kevin Long Mark Reynolds Matt Wieters Chip Hale Bryce Harper Dave Martinez Anthony Rendon Dave Martinez Chip Hale Bryce Harper Joan Mark Reynolds Matt Wieters Chip Hale Bryce Harper Joan Martinez Anthony Rendon Howie Kendrick Dave Martinez Gerardo Parra Adam Eaton	at CIN at NYM at SFG vs. BAL vs. BH vs. BM at SFG vs. BAL vs. BM vs. CIN at PIT vs. BAL at SFG vs. CIN at CH vs. MIL at CH vs. MIL at CH vs. MIL at CH vs. MIL at CH vs. NYM vs. NYM vs. NYM vs. NYM at MIL at ATL vs. NYM at MIL at ATL vs. NYM vs. SYM vs. S
	Aug. 22, 2009 April 12, 2010 April 16, 2010	Riggleman, Jim Riggleman, Jim Dunn, Adam	vs. MIL	Aug. 16, 2013 Aug. 16, 2013 Aug. 16, 2013	Stephen Strasburg Davey Johnson Scott Hairston		May 23, 2019 May 23, 2019 June 21, 2019	Howie Kendrick Dave Martinez Gerardo Parra	at NY at NY vs. A vs. L/ vs. L/ at A at A

On Aug. 10, 2010, the Washington Nationals unveiled their Ring of Honor at Nationals Park, honoring baseball Hall of Famers with distinct ties to Washington's baseball heritage. The display, located directly behind home plate and extending to the right field facade, features Hall of Famers and those with distinguised histories with the Washington Nationals, Washington Senators, Homestead Grays and Montreal Expos.

The Nationals, in conjunction with the National Baseball Hall of Fame and Museum in Cooperstown, NY, initially developed the following criteria to honor Hall of Famers: The player had to be elected to the National Baseball Hall of Fame, the player had to have played or managed with the Washington Nationals, Washington Senators, Homestead Grays or Montreal Expos, the player had to have played significant years with those teams. In 2016, the criteria was adjusted to honor others who have made significant contributions to the game of baseball in Washington, D.C.

James "Cool Papa" Bell

Grays Center Fielder (1932, 1943-46)

Ray Brown

Grays Pitcher (1932-45, 1947-48)

Gary Carter

Expos Catcher (1974-84, 1992)

Joe Cronin

RING OF HONOR AT NATIONALS PARK

Senators Shortstop (1928-34)

Andre Dawson

Expos Center Fielder (1976-86)

Rick Ferrell

Senators Catcher (1937-41, 1944-45, 1947)

Josh Gibson

Grays Catcher (1937-46)

Goose Goslin

Senators Left Fielder (1921-30, 1933, 1938)

Senators Pitcher, Manager & Owner (1912-49)

Bucky Harris

Senators Second Baseman & Manager (1919-28, 1935-42, 1950-54)

Frank Howard

Senators Outfielder/First Baseman (1965-71)

Walter Johnson

Senators Pitcher (1907-27)

Harmon Killebrew

Senators First Baseman (1954-60)

Buck Leonard

Grays First Baseman (1934-50)

Heinie Manush

Senators Left Fielder (1930-35)

Cumberland Posey

Grays Outfielder, Manager & Owner (1911-46)

Expos Outfielder (1979-90, 2001)

Sam Rice

Senators Right Fielder (1915-33)

Frank Robinson

Expos/Nationals Manager (2002-06)

Ivan "Pudge" Rodriguez

Nationals Catcher (2010-11)

Jayson Werth

Nationals Outfielder (2011-17)

Jud Wilson

Grays Third Baseman (1931-32, 1940-45)

Early Wynn

Senators Pitcher (1939-44, 1946-48)

WASHINGTON, DC AND THE BASEBALL HALL OF FAME AND MUSEUM



NATIONAL BASEBALL HALL OF FAME AND MUSEUM

25 Main Street, Cooperstown, New York 13326 PHONE: (607) 547-7200 FAX: (607) 547-2044 **PUBLIC RELATIONS: (607) 547-0215**

EMAIL ADDRESS: info@baseballhalloffame.org

WEB SITE: baseballhall.org

SUMMER HOURS: Memorial Day Weekend - Labor Day Weekend: 9 a.m. to 9 p.m.

OFF-SEASON HOURS: 9 a.m. to 5 p.m.

Calvin Coolidge.

game on September 30, 1971.

Tickets from the Senators first game at RFK Stadium on April 9, 1962 and last

Ball signed by the entire 1924 World Champion Senators team and President

Numerous Virginia Tech caps worn by the Nationals—April 17, 2007 vs. ATL-just hours after lone gunman killed 33 students, faculty and staff on

Game-used balls used from each of Max Scherzer's two no-hitters, June 20,

Cap worn by Max Scherzer when he struck out 20 Tigers on May 11, 2016.

Blacksburg, VA campus located just 250 miles from DC.

2015 vs. Pittsburgh and Oct. 3, 2015 at New York.

HOLIDAY CLOSINGS: Thanksgiving Day, Christmas Day, New Year's Day.

SENATORS IN THE BASEBALL HALL OF FAM	E (17)	EXPOS IN THE BASEBA	ALL HALL OF FAME (11)
HALL-OF-FAMER YEAR INDUCTED	YEARS WITH SENATORS	HALL-OF-FAMER	YEAR INDUCTED	YEAR(S) WITH EXPOS
Stan Coveleski (RHP)1969 * Spitballer won 215 career games, tossed 3 CG in '2	1925-27 N World Series	Gary Carter (C)^ * Three-time Gold Glover wa	2003 s an 11-time All-Star Hit	1974-84
Joe Cronin (SS)1956	1928-34	Andre Dawson (OF)^	2010	1976-86
* Seven-time AL All-Star, led Nationals to '33 pennan'		* Rookie of the Year in 1977		
Ed Delahanty (OF)1945	1902-03	Vladimir Guerrero (OF)^	2018	1996-2003
* Career .346 hitter tallied 2,593 hits. Hit 4 HR in ga	me (7/13/1896).	* Four-time All-Star and thr	ee-time Silver Slugger with	n Montreal
Rick Ferrell (C)1984	1937-41, '44-45, '47	Randy Johnson (LHP)	2015	1988-89
* Held AL games caught record (1,806) until trumped	by Fisk in '88.	* 10-time All-Star, five-time		
Lefty Gomez (LHP)1972	1943	Pedro Martinez (RHP) * Eight-time All-Star, 2004	2015 World Series, only Exporto	1994-97
* Four-time 20-game winner, helped NYY claim 7 pen		Tony Perez (1B)	2000	1977-79
Goose Goslin (OF)^1968	1921-30, '33, '38	* 1,652 career RBI most am		2077 70
* On all three WSH pennant-winning clubs. Posted 10	•	Tim Raines (OF)^	2017	1979-90, 2001
Clark Griffith (executive)1946 * "The Old Fox" was a revolutionary player, manager a	1912-14	* Only player to total 70 or n	nore stolen bases in six co	nsecutive seasons.
Bucky Harris (outfielder)^1975	1919-28	Frank Robinson (OF/1B)	1982	2002-04
* Player/manager of 1924 World Champions Nationals		* Only player to win NL (196		
Whitey Herzog (manager)2010	1956-58	Lee Smith (RHP) * Was MLB's all-time saves	2019 leader (478) from 1993-20	1997
* Managed in three World Series (1982, 1985, 1987).		Larry Walker (1B/OF)	2020	1989-94
Walter Johnson (RHP)^1936	1907-27	* Made his MLB debut and s		
* The Big Train posted 417 wins, 3508 K's, 110 SHO d	uring career.	Dick Williams (MGR)	2008	1977-81
Harmon Killebrew (1B/3B/0F)1984	1954-60	* Veterans Committee selec		season berth (1981).
* Began career in DC and 84 of 573 career homers ca		^ - spent majority of career with the E	xpos bold -	— dons Expos cap on H.O.F. plaque
Heinie Manush (OF)^1964 * .330 career hitter. Hit .362 in first season with WAS	1930-35	NATIONALS IN THE BA	SEBALL HALL OF FAM	(E (1)
Sam Rice (0F)^1963	1915-33	HALL-OF-FAMER	YEAR INDUCTED	YEAR(S) WITH NATIONALS
* Most career hits (2,987) without being member of 3		Ivan "Pudge" Rodriguez (C)	2017	2010-11
Al Simmons (0F)1953	1937-38	* 14-time All-Star, 13-time		
* Hit .300 and drove in 100-plus runs 11 straight sea		NATIONAL CHIODI D CED	IEC ADTIEACTO IN THE D	ACEDALL ILO E
George Sisler (1B)1939	1928	NATIONALS WORLD SER	IES AKTIFACTS IN THE B	ASEBALL H.U.F.
* Twice hit .400 or better. Held single-season hits ma	rk (257) until '04.		rick off the right field foul p	oole for the go-ahead home
Tris Speaker (OF)1937	1927	run in Game 7	rice MVD Charles Chrocker	a in his Come Cuistani
* MLB's all-time leader in doubles (792), tallied 3,515		* A jersey worn by World Sei		,
Early Wynn (RHP)1972 * Posted 300 wins, five 20-win seasons in AL-record 2	1939, '41-44, '46-48	* The ball hit by Juan Soto 1	cher Max Scherzer in Gam	e /
	ns Washington cap on H.O.F. plaque	* A hoodie worn by manage		
		* A bat used by Anthony Re		
WASHINGTON-AREA PLAYERS IN THE HOF		* The spikes worn by Kurt S		
HALL-OF-FAMER YEAR INDUCTED		* The glove used by reliever		
Leon Day (RHP/INF)2003		THE GIVE USES BY THICKE	. oando Rodnoj	
* Alexandria, VA native was power pitcher who played	for Newark.	OTHER NOTABLE ARTI	FACTS IN THE BASEB	ALL H.O.F.
SENATORS/EXPOS BROADCASTERS (FORD C.	FRICK AWARD)			z) and Vinny Castilla's bat
HALL-OF-FAMER YEAR	TEAM	(first homer in 33 summer 14, 2005 vs. ARI	s at RFK Stadium) from Na	tionals' home opener, April


Senators

Senators

Expos

Arch McDonald1999

Dave Van Horne......2011



FRONT OFFICE	TITLE	RESIDENCE
Mike Rizzo	President of Baseball Operations and General Manager	-
Doug Harris	Assistant General Manager & Vice President, Player Personnel	
Kris Kline	Assistant General Manager & Vice President, Scouting Operations	
Phil Rizzo	Senior Advisor to the General Manager	
Jack McKeon	Senior Advisor to the General Manager	
Kasey McKeon	Director, Player Procurement	
Mark Baca	Assistant Director, Amateur Scouting	
Jeff Zona	Director, Pitching Evaluation & Special Asst. to the President of Baseball Ops & GM.	Mechanicsville, VA
Steve Arnieri	Special Assistant to the President of Baseball Operations & GM	
Chuck Cottier	Special Assistant to the President of Baseball Operations & GM	Edmonds, WA
Mike Cubbage	Special Assistant to the President of Baseball Operations & GM	Keswick, VA
Mike Daughtry	Special Assistant to the President of Baseball Operations & GM	St. Charles, IL
Dan Jennings	Special Assistant to the President of Baseball Operations & GM	Mobile, AL
Ron Rizzi	Special Assistant to the President of Baseball Operations & GM	Joppa, MD
Jay Robertson	Special Assistant to the President of Baseball Operations & GM	Surprise, AZ
Bob Schaefer	Special Assistant to the President of Baseball Operations & GM	Ft. Myers, FL
Pete Vuckovich	Special Assistant to the President of Baseball Operations & GM	Johnstown. PA
De Jon Watson	Special Assistant to the President of Baseball Operations & GM	
Terry Wetzel	Special Assistant to the President of Baseball Operations & GM	Overland Park, KS
Eddie Longosz	Director, Scouting Operations	
Jonathan Tosches	Manager, Advance Scouting	
Greg Ferguson	Coordinator, Advance Scouting	
Jim Cuthbert	Major League Advance Scout	0 ,
Colin Sabean	Major League Professional Scout	,
CROSSCHECKERS	TERRITORY	RESIDENCE
Fred Costello	West	
Jimmy Gonzales	Midwest	,
Alan Marr	East	
AREA SUPERVISORS	TERRITORY	RESIDENCE
Justin Bloxom	IA, IN, IL, MN, WI, MO	
Bryan Byrne	N. CA, NV	
Brian Cleary	KY, OH, TN, MI	
Ben Gallo	S. CA, HI	
Jerad Head	KS, ND, NE, SD, AR, OK	
Tommy Jackson		
Brandon Larson	C. FL, N. FL	
	S. TX, S. LA	
Steve Leavitt	C. CA, S. CA	
John Malzone	CT, MA, ME, NH, NJ, NY, RI, VT	
Alex Morales	Puerto Rico, S. FL, Southeast Crosschecker	
Bobby Myrick	D.C., MD, VA, DE, WV, NC, PA	
Scott Ramsay	AK, ID, MT, OR, WA, WY, Canada	
Eric Robinson	AL, GA, SC, Independent League Coordinator	
Mitch Sokol	AZ, CO, El Paso, Las Vegas, NM, UT	
Cody Staah	N TY N I A MS	Callege Station TY

Cody Staab

SCOUTING DEPARTMENT



Doug Harris



Kris Kline





Jack McKeon











Chuck Cottier





Mike Daughtry



Dan Jennings















Eddie Longosz



Jonathan Tosches



Greg Ferguson





Colin Sabean





Fred Costello



Jimmy Gonzales



Alan Marr





Bryan Byrne



Brian Cleary



Ben Gallo



Jerad Head











Alex Morales



Bobby Myrick



Scott Ramsay



Eric Robinson





337

SCOUTING RESEARCH PLAYER DEV.

INTERNATIONAL SCOUT	ING DEPARTMENT DIRECTORY	
FRONT OFFICE	TITLE	RESIDENCE
Johnny DiPuglia	Vice President and Assistant General Manager, International Operations .	Hollywood, FL
Mike Cadahia	Director, International Operations	Miami Springs, FL
Fausto Severino	Director, Latin American Scouting	West Palm Beach, FL
German Robles	Coordinator, Venezuela	• • • • • • • • • • • • • • • • • • • •
Taisuke Sato	Assistant, International Scouting	
Jazhiel Morel	Domincan Republic Academy Administrator	Santo Domingo, DOM
CROSSCHECKERS	TERRITORY	RESIDENCE
	1	
Tony Arias	International	
Modesto Ulloa	Latin America	0.,
Ricardo Vasquez	Latin America	
Alex Rodriguez	Latin America	Niami Springs, FL
AREA SCOUTS	TERRITORY	RESIDENCE
Eduardo Cabrera	Colombia	Cartagena, COL
David Leer	Curacao and Aruba	Noord, AW
Pablo Arias	Dominican Republic Supervisor	Bani, DOM
Virgilio De Leon	Dominican Republic	
Carlos Ulloa	Dominican RepublicSan	
Bolivar Pelletier	Dominican Republic	0 /
Miguel Ruiz	Panama	**
Salvador Donadelli	Venezuela	,
Juan Indriago	Venezuela	,
Ronald Morillo	Venezuela	,
Juan Muñoz	Venezuela	,
Oscar Alvarado	Venezuela	Valencia, VEN

INTERNATIONAL SCOUTING DEPARTMENT



Johnny DiPuglia





Fausto Severino



German Robles



Taisuke Sato



Jazhiel Morel



Tony Arias



Modesto Ulloa



Ricardo Vasquez



Alex Rodriguez



Eduardo Cabrera



David Leer



Pablo Arias



Virgilio De Leon



Carlos Ulloa



Bolivar Pelletier



Miguel Ruiz



Salvador Donadelli



Juan Indriago



Ronald Morillo



Juan Muñoz



Oscar Alvarado



SPECIAL ASSISTANTS / SCOUTING EXECUTIVES

KASEY McKEON

= Director, Player Procurement

McKeon joined the Nationals on Oct. 27, 2009 as Director of Player Procurement...He enters his 11th season with Washington after working seven seasons (2003-09) with then Rockies as an assistant to Dan O'Dowd, the Rockies Executive Vice President and General Manager... Colorado won the 2007 National League Championship in the first of two Postseason appearances made during his tenure there...McKeon also serves as a Team USA Committee member...Previously worked for Cincinnati, Cleveland and San Diego in various scouting capacities, including a stint as the Reds scouting director...Served on Team USA's Selection Committee in 2003...Is a graduate of San Diego State University...Played two professional seasons as a catcher in the Tigers' chain...Father, Jack McKeon, is a senior advisor to Mike Rizzo.

Baca, entering his 13th season with the Washington Nationals, transitioned to his current role of Assistant Director of Amateur Scouting in Nov. 2017 after spending the previous four seasons (2014-17) as Washington's national supervisor...From 2010-13, he served as the national crosschecker, covering the Western region of the United States...Baca started with Washington in 2008, serving as an area scout covering the talent-rich region of Southern California...He covered that same region as an area scout for Arizona (2001-07), with whom he earned a World Series ring in 2001...Prior to his stint with Arizona, worked as an area scout for Montreal (1995-2000) and Cleveland (1993-95)...Baca attended Cal State-Fullerton and was selected by the Angels in the 22nd round of the 1987 First-Year Player Draft.

JEFF ZONA — Director, Pitching Evaluation & Special Assistant to the President of Baseball Operations and General Manager

Zona enters his 14th season with Washington and second with the added title of Director of Pitching Evaluation...He was promoted to his position of Special Assistant on Nov. 21, 2013...From 2009-13, Zona served as the national crosschecker covering the Eastern region of the United States...He spent the 2008 and 2009 campaigns as a Major League scout and became the national crosschecker following the 2009 season...He joined Washington's amateur scouting staff as the eastern crosschecker in Sept. of 2006...Zona previously spent 16 years with Boston, earning a World Series ring in 2004...He attended Virginia Commonwealth University in Richmond, Va. and played three professional seasons with Boston and Atlanta before joining the Boston scouting staff in 1991.

STEVE ARNIERI

Special Assistant to the President of Baseball Operations and General Manager

Steve Arnieri was named Special Assistant to the President of Baseball Operations and General Manager on Dec. 23, 2014...He is entering his 15th year with the Nationals after joining the organization as an area supervisor in the fall of 2006, scouting amateur players in the Midwest, Upper Midwest and Canada...During his tenure, he signed eventual Major Leaguers James Bourque, Jordan Zimmermann and Jake Smolinski and provided scouting reports on Blake Treinen, Drew Storen, Tanner Roark and Aaron Barrett...He covered the same region for the San Francisco Giants from 1999-2006 and, prior to that, worked from 1996-98 as an associate scout for Boston...From 1991-95, he scouted the Midwest for the White Sox organization, working with current Nationals GM Mike Rizzo...He also served as the hitting coach for Rookie-Level Bristol (CWS) in 1995...He began his scouting career as an associate scout for the Chicago White Sox in 1988 and stayed there until 1989...He worked as the hitting coach for Rookie-Level Butte (TEX) in 1990 and from 1982-87, served as the hitting coach for the University of Illinois...Arnieri joined the coaching ranks in 1980 as an assistant coach for his alma mater, Northern Illinois University, where he played outfield for two seasons (1977-78)...He began his collegiate career at Harper (IL) Community College where he played two seasons (1975-76)...Arnieri resides in Barrington, Ill., with his wife and two daughters.

CHICK COTTIED -

= Special Assistant to the President of Baseball Operations and General Manager

Chuck Cottier returns for his 11th season as Special Assistant to Nationals General Manager Mike Rizzo...Cottier joined Washington's staff following six seasons as a scout for the Los Angeles Dodgers (pro scout, 2007) and New York Yankees (advance scout, 2002-06)... During most of the 22-year period from 1979-2000, he coached in the big leagues with New York (NL), Seattle, Chicago (NL), Baltimore and Philadelphia...He skippered the Mariners for parts of three seasons from 1984-86, posting a 98-119 mark in 217 contests...Cottier replaced Del Crandell as manager with 27 games remaining in the 1984 season and held that out until 28 games into the 1986 campaign...He served as Philadelphia's bench coach from 1997-2000...Cottier began his manager/coaching career in the Minor Leagues in 1971...He played parts of nine Major League seasons as a second baseman with Milwaukee (1959-60), Detroit (1961), Washington (1961-65) and California (1968-69) before suffering a career-ending Achilles injury in May 1969...He posted 63 doubles, 17 triples, 19 homers, 127 RBI and 28 stolen bases in 580 MLB games.

SPECIAL ASSISTANTS / SCOOTING EXECUTIVES

Cubbage enters his sixth season with the Nationals after joining the organization from the Tampa Bay Rays, where he served as a Special Assignment Scout for nine seasons (2006-14)...He draws on over 29 years of Major League coaching and scouting experience...He is a member of the 2020 class of the Virginia Sports Hall of Fame...In 2019, he was inducted into the Valley Baseball League Hall of Fame and in 2018, he was inducted into the Norfolk Tides Hall of Fame...In 2017, he earned the Mid-Atlantic Scouts Association Career Recognition Award...While with the Rays, he was integral in their development into a perennial contender...From 2002-03, Cubbage served as the Boston Red Sox third base coach and, prior to that, worked as Houston's bench coach (2001) and third base coach (1997-2000)...He worked seven seasons (1991-96) as New York's Major League first and third base coach...Following his playing career, Cubbage joined the coaching ranks with the New York Mets, where he managed in their Minor League system from 1983-89 and was interim manager of the big league club for seven games during the 1991 season...He played parts of eight seasons for the Mets (1981), Twins (1977-80) and Rangers (1974-1976)...Cubbage is a native of Charlottesville, Va. and attended the University of Virginia before being drafted by the Washington Senators in the second round of the 1971 Draft...He was awarded the first full baseball scholarship to UVA and also played two years of football for the Cavaliers...In 2018, he was inducted into the University of Virginia Baseball Hall of Fame....Cubbage resides in Keswick, Va., with his wife Jan...He has one daughter, Jennifer, who lives in McLean, Va., and two grandchildren, Connor and Maddie.

Daughtry begins his 11th season with the Washington Nationals, serving as a professional scout covering the Midwest...He joined the Nationals after spending 10 seasons (2001-10) as a scout and supervisor for the Arizona Diamondbacks...Prior to that, he enjoyed stints with Texas (1987-2000), the MLB Scouting Bureau (1986-87), Pittsburgh (1985) and Philadelphia (1973-85)...Was offered a playing contract with the Montreal Expos in 1969 but, due to military status, was not able to sign and ended up playing the season in the Mexican League... Enlisted in the United States Air Force, ending his season, but allowed him to finish his college degree that fall...Began his collegiate career at Blinn (TX) Junior College before graduating from Sul Ross State (TX) University in 1970.

Jennings returns for his fifth season with the Nationals after spending the previous 13 years (2002-15) with the Florida/Miami Marlins...
Jennings came to Washington on the heels of the unique experience of serving the Miami Marlins both in an executive role (most recently as vice president and general manager) and in an on-field capacity, serving as the Marlins' field manager from May 18, 2015 through the end of the season...He joined the Florida Marlins in 2002 as vice president of player personnel and began his ascension through their front office, also serving as the Marlins' assistant general manager & VP of player personnel, before his promotion to general manager on Sept. 29, 2013...Prior to joining the Marlins, Jennings was the director of scouting for the Tampa Bay Devil Rays for more than seven seasons (1995-2001), during which the Rays signed and developed more than 50 Major League players — including Josh Hamilton, Carl Crawford, Jason Hammel, James Shields and Rocco Baldelli...Jennings began his career as an associate scout for the Cincinnati Reds in 1986 and moved to an area scout role with the Seattle Mariners in 1988...Jennings, who serves on the Board of Directors for the MLB Scout of the Year program and the Professional Baseball Scouts Foundation, was elected into the Professional Baseball Scouts Hall of Fame in 2012...An undrafted right-handed pitcher who was signed by the New York Yankees out of a 1984 tryout camp, he played collegiately for the University of Southern Missission). before graduating from William Carev College in Hattiesburg. Miss... in 1984.

Ron Rizzi joined the Nationals as a Special Assistant to the General Manager on Nov. 1, 2011...With more than 40 years of scouting experience, Rizzi is entering his 10th season with the Nationals...He was inducted into the Mid-Atlantic Scouts Association Hall of Fame in the fall of 2014...Has scouted for the Dodgers (1999-2011), Brewers (1989-99), Mariners (1989) and Pirates (1978-88)...Players signed/acquired include: Dodgers (Dave Roberts, Cesar Izturis, Giovanni Carrara, Randy Wolf, Guillemo Mota, Ron Belisario, George Sherrill, Carlos Monasterios), Brewers (Ron Belliard, Graeme Lloyd, Jose Mercedes, Al Reyes, Ben Sheets), Mariners (Jeff Nelson) and Pirates (Mike Bielecki, John Smiley, Stan Belinda, Rick Reed, Scott Bullett)...He attended City College of New York, where he was an All-American pitcher in 1967, and did his graduate studies at New York University & Johns Hopkins University...A native of the Bronx, N.Y., Rizzi now resides in Joppa, Md.

Jay Robertson begins his 11th season as a Special Assistant to Mike Rizzo...Prior to joining the Nationals, Robertson spent eight seasons as special assistant to the general manager with the Rangers, working under the leadership of John Hart (2002-05) and Jon Daniels (2006-09)...He enjoyed an 11-year tenure (1990-2001) with Cleveland, culminating with appointment as special assistant to General Manager John Hart for the 2000-01 campaigns...He helped the Tribe to six Postseason appearances, including two American League Championships (1995, 1997)...During his time as Cleveland's scouting director, the Indians signed Richie Sexson, Sean Casey, Russell Branyan and Jaret Wright, among others...Robertson pitched for five seasons in Toronto's chain before enjoying both coaching and scouting stints with the Phillies and Twins.

COMMUNITY

NATIONALS PHILANTHROPIES

FRONT OFFICE | MANAGER | OWNERSHIP | COACHING STAFF

PLAYER:

SPECIAL ASSISTANTS / SCOUTING EXECUTIVES

Special Assistant to the President of Baseball Operations and General Manager

Schaefer joined the Nationals as Special Assistant to the General Manager on Nov. 29, 2010...This will mark his 10th season with the Nationals and in total, he owns more than 40 years of scouting, managing and coaching experience...He joined the Nationals after serving as Joe Torre's bench coach with the Dodgers from 2008-10, the first two of which resulted in berths in the National League Championship Series (2008, 2009)...He spent the 2007 season as the bench coach for the Oakland Athletics...He also coached for eight years with the Kansas City Royals, serving as first base coach (1988-90) and bench coach (1991)...He then returned to Kansas City as bench coach from 2002-05...He twice skippered Kansas City in an interim capacity (1991, 2005)...Schaefer previously served as a special assistant to the GM for Kansas City (1992), Boston (1993), Atlanta (2006), and Baltimore (1999-01)...From 1993-98, Schaefer served as the Director of Player Development for the Boston Red Sox...During his seven-year Minor League managerial career, Schaefer led his teams to three championships and was twice named South Atlantic League Manager of the Year (1980 and 1981) as well as Eastern League Manager of the Year in 1986...He played shortstop for three seasons in the St. Louis chain after being selected in the 13th round of the 1966 June Amateur Draft... Schaefer attended the University of Connecticut where in 1965, he played in the College World Series and in 1966 led the NCAA in home runs while captaining the team...He earned a Bachelors and Masters degree in Education from UConn...He and his wife, Betty, have two daughters (Lori and Jamie) and two granddaughters (Kate and Alli).

PETE VUCKOVICH =

Special Assistant to the President of Baseball Operations and General Manager

Vuckovich joined the Nationals on Sept. 18, 2017 after spending the 2016 and 2017 campaigns as a professional scout for the Arizona Diamondbacks...2020 will mark his 45th year in professional baseball...Prior to his stint with the Diamondbacks, he served as a special assistant to the general manager in Seattle (2011-15) and from 1992-2011, he spent 20 seasons with the Pittsburgh Pirates in the roles of Major League pitching coach (1997-2000), assistant general manager/director of player personnel (1996), special assistant to the general manager (1994-95, 2001-2011) and as a Minor League pitching coordinator (1992-93)...Following his playing career (1989-91), he was a part of the broadcast team for the Milwaukee Brewers...His 11-year Major League career included winning the 1982 American League Cy Young Award as well as stints with Chicago-AL (1975-76), Toronto (1977), St. Louis (1978-80) and Milwaukee (1981-83, 1985-86)...In 286 games (186 starts), he went 93-69 with 38 complete games, 10 saves, a 3.66 ERA and 882 strikeouts...He and his wife, Anna, reside in Johnstown, Pa...They have three sons, Lazo, Peter Jr. and Damian...Appeared in the movie "Major League" as Clu Haywood, a fictional New York Yankees hitter.

DE JON WATSON =

Special Assistant to the President of Baseball Operations and General Manager

Watson enters his fourth season with the Nationals after joining the club on Jan. 4, 2017...He spent the previous two seasons (2015-16) as the senior vice president of baseball operations for the Arizona Diamondbacks...2020 marks his 35th season in professional baseball... During his time with the D-backs, Watson increased the franchise's focus in the international market, playing a key role in the team's signing of Cuban free agents Yasmany Tomás and Yoan López...Prior to joining Arizona, Watson spent 2007-14 with the Los Angeles Dodgers, rising to the role of vice president of player development...In 2010, TOPPS named the Dodgers as Organization of the Year...The prestigious award dates back to 1966 and highlights the Major League team that has shown outstanding performance, depth and talent throughout their Major and Minor League teams...Prior to joining the Dodgers, Watson served as director of professional scouting for the Cleveland Indians (2004-06) and was a pro scout in Cincinnati from 2001-03 after serving as the Reds' director of scouting from 1998-2000...Watson began working in Major League Baseball in 1991 with the Florida Marlins and served as an area scout when the club won its first World Championship in 1997....A graduate of Santa Monica (CA) High School, Watson attended West Los Angeles Community College and was a third-round draft choice of the Kansas City Royals in 1985...He played five seasons in the Minor Leagues before moving into a scouting role...He and his wife, Joal, reside in Chandler, Ariz., with their daughter, Mia, and sons, Michael, De Jon Jr. and Jianni.

TERRY WETZEI

Special Assistant to the President of Baseball Operations and General Manager

Wetzel enters his sixth season with the Nationals after spending the previous 15 seasons (2000-14) as a special assignment scout for the Colorado Rockies...In Aug. 2018, Wetzel was inducted into the Professional Baseball Scouts Hall of Fame...Prior to joining Colorado, Wetzel served as Kansas City's senior director of scouting from 1997-2000, covering amateur, professional and international ranks...He began his scouting career in 1983 as a part-time scout with the Royals, where he would spend the next 17 seasons before elevating to the role of senior director...During his 37-year scouting career, the 57-year-old Wetzel has been honored with several scouting awards, including the 1994 Kansas City Royals' Ewing M. Kauffman Scout of the Year Award, the 2000 TOPPS Scout of the Year Award, and the 2003 Colorado Rockies' Pat Daugherty Scout of the Year Award...Wetzel was inducted into the Texas Baseball Hall of Fame in 2011 and has been a member of the USA Baseball Selection Committee since 2000...He was recently selected to the Midwest Scouts Association Hall of Fame (2014)... Wetzel graduated from Concordia University-Nebraska with a Bachelor of Science degree with a major in mathematics and received his master's in education from Valparaiso (IN) University.

SPECIAL ASSISTANTS / SCOUTING EXECUTIVES

EDDIE LONGOSZ -

Longosz enters his 10th year with the Nationals, his fifth in his current role as Director of Scouting Operations...He was promoted from assistant director to director following the 2015 season...In his role, he assists Mike Rizzo on all aspects of Washington's amateur, professional and international scouting operation...Longosz previously served as a scouting assistant from 2011-14...He joined the club as a baseball operations intern during 2010 Spring Training in Viera, Fla. before earning full-time status following the season...Longosz, a Washington, D.C. native, attended St. Albans School in Washington, D.C. playing baseball and basketball...He continued his baseball playing career collegiately at the University of Richmond (VA)...He graduated from the University of Richmond in 2009 with a degree in business administration with a concentration in finance...Longosz resides in Washington, DC with his wife, Natalie Garagiola.

INTERNATIONAL SCOUTING EXECUTIVES

MIKE CADAHIA

Director, International Operations

Cadahia joins the Nationals after spending the previous two seasons (2017-19) as an international crosschecker for the Arizona Diamondbacks...From 2011-17 and 2002-08, he worked as a scouting supervisor for the Miami Marlins...Between those stints, he was the national crosschecker for the Seattle Mariners from 2008-11...From 1999-2002, he worked as a special assignment scout, east coast supervisor and international crosschecker for the Toronto Blue Jays...He began his scouting career by covering South Florida for the Texas Rangers (1995-99) and California Angels (1991-95)...Cadahia is a native of Cuba and resides in Miami Springs, Florida with his wife Raquel, daughter Crystal and sons Michael and Alex.

FAUSTO SEVERINO =

Director, Latin American Scouting

Severino returns to the Nationals for his 11th season and first as the Director of Latin American Scouting...Severino has held several roles in Washington's International Operations department since joining the organization in 2009...He served as Latin America crosschecker from 2016-19 after spending the previous six seasons (2010-15) working at Washington's Dominican Summer League Academy...He was promoted to director of Dominican Summer League Academy operations in November of 2014...He joined the Nationals in November of 2009 as the Dominican academy administrator...In addition to his responsibilities scouting Latin America, Severino is tasked with overseeing the day-to-day operations of Washington's Dominican Academy in Boca Chica, Dominican Republic with the assistance of Latin America crosschecker, Alex Rodriguez...Severino earned a master's degree in sports management from Barry University in Miami and his bachelor's degree in sports management from Point Park University in Pittsburgh, Pa.

SCOUTING RESEARCH PLAYER DEV.

		-YEAR PLAYER D						•
RD	OVERALL	PLAYER	POS	B/T	HT	WT	DOB	SCHOOL
1	17	Jackson Rutledge	RHP	R/R	6-8	245	4/1/1999	San Jacinto College North (TX)
3	94	Drew Mendoza	3B	L/R	6-5	225	10/10/1997	Florida State University
4	123	Matt Cronin	LHP	L/L	6-2	195	9/20/1997	University of Arkansas
5	153	Tyler Dyson	RHP	R/R	6-4	220	12/24/1997	University of Florida
6	183	Jackson Cluff	SS	L/R	6-0	185	12/3/1996	Brigham Young University
7	213	Todd Peterson	RHP	R/R	6-5	230	1/22/1998	Louisiana State University
8	243	Jeremy Ydens	OF	R/R	6-2	200	7/3/1997	University of CalifLos Angeles
9	273	Hunter McMahon	RHP	R/R	6-3	185	4/9/1998	Texas State University
10	303	Andrew Pratt	C	R/R	6-3	225	7/24/1996	Lubbock Christian Univ. (TX)
11	333	J.T. Arruda	SS	L/R	5-10	180	10/20/1997	Fresno State University (CA)
12	363	Orlando Ribalta	RHP	R/R	6-7	245	3/5/1998	Miami Dade CC (FL)
13	393	Jake Randa	OF	L/L	6-1	195	12/14/1998	Northwest Florida State College
14	423	Lucas Knowles	LHP	L/L	6-1	175	3/14/1998	Central Arizona College
15	453	Davis Moore	RHP	R/R	6-4	220	3/4/1998	Fresno State University (CA)
16	483	Junior Martina	SS	R/R	6-0	190	12/12/1997	Western Okla. State College
17	513	Amos Willingham	RHP	R/R	6-4	225	8/21/1998	Georgia Tech
18	543	Mason Doolittle	C	R/R	6-4	225	7/10/1998	Palm Beach CC (FL)
19	573	Tyler Yankosky	RHP	L/R	6-6	225	5/28/1998	Millersville University (PA)
20	603	Jack Dunn	SS	R/R	6-2	185	9/5/1996	Northwestern University (IL)
21	633	Kevin Strohschein	OF	R/R	6-1	215	7/25/1997	Tennessee Tech University
22	663	Allan Berrios	C	R/R	5-10	180	8/9/1997	Western Okla. State College
23	693	Michael Cuevas	RHP	R/R	6-2	150	6/29/2001	William J. Brennan HS (TX)
24	723	Jake Alu	3B	L/R	5-10	175	4/6/1997	Boston College
25	753	Parker Quinn	1B	R/R	6-3	220	7/19/1996	Hofstra University (NY)
26	783	Dupree Hart	2B	R/R	5-7	170	11/7/1996	College of Charleston (SC)
27	813	Jaylen Hubbard	3B	R/R	5-11	200	7/24/1996	Texas State University
28	843	Jordan Bocko	RHP	R/R	5-11	195	1/10/1997	University of California-Irvine
29	873	Brandon Gonzales	SS	R/R	6-3	165	4/17/2001	James Madison High School (TX)
30	903	Troy Stainbrook	LHP	L/L	6-6	250	10/31/1996	Biola University (CA)
31	933	Brady Stover	LHP	L/L	6-2	195	5/8/1998	South Dakota State
32	963	Dylan Beasley	RHP	R/R	6-5	205	12/2/1997	Berry College (GA)
33	993	Cutter Clawson	LHP	L/L	6-1	200	12/29/2000	Laguna Beach High School (CA)
34	1023	Anthony Gomez	2B	R/R	6-0	185	10/02/1996	Univ. of Texas Rio Grande Valley
35	1053	Bryce Osmond	RHP	R/R	6-3	185	9/5/2000	Jenks High School (OK)
36	1083	Sam Wibbels	RHP	R/R	6-1	200	10/28/2000	Hastings High School (NE)
37	1113	Trei Cruz	SS	S/R	6-1	175	7/5/1998	Rice University (TX)
38	1143	Tyler LaRue	C	R/R	6-1	220	7/12/2000	Blanco High School (TX)
39	1173	Jake Bennett	LHP	L/L	6-5	225	12/2/2000	Bixby High School (OK)
40	1203	Jaden Brown	SS	R/R	6-1	193	10/18/2001	St. Marcellinus SS (ON)

Players who signed with the Nationals are in **bold**.

BASEBALL OPERATIONS	
Provident of Resolvall Operations and Conoral Manager	Mike Ri
ssistant General Manager	Mike DeBart
testeen in Dasseal preatrons and useriari manager sistant General Manager & Vice President, Finance. sistant General Manager enior Analyst, Baseball Operations. oordinator, Baseball Operations.	James Bac
aseball Operations Video Coordinator	James Good
LAYER DEVELOPMENT	
ssistant General Manager & Vice President, Player Personnel	
ce President, and Senior Advisor to the General Manager	Bob Bo
sistant General Manager ce President, and Senior Advisor to the General Manager rector, Minor League Operations. mior Advisor to the General Manager, Player Development anager, Minor League Operations.	
anager, Minor League Operations	
orida Operations Manager	
ASEBALL RESEARCH AND DEVELOPMENT sistant General Manager, Baseball Research and Development	
nior Analyst, Baseball Research and Development	Scott Van Len
enior Analyst, Baseball Research and Development	
rector, Software Development. snior Analyst, Baseball Research and Development. lalyst, Baseball Research and Development.	David Higg
nalyst, Baseball Research and Development	Saui Forn
enior Developer, Baseball Research and Development:	Jay
eveloper, Baseban Research and Developmentata Engineer	
nalyst, Dasebali Research and Development. nalyst, Basebali Research and Development. nalyst, Basebali Research and Development. neinro Developer, Basebali Research and Development. eveloper, Basebali Research and Development. tata Engineer.	
INDIX CERBUE DUDIVIDIALUMS O-Field Coordinator/Infield Coordinator O-Field Coordinator itting Coordinator.	Jeff Gai
itting Coordinator	Troy Ging
tching Coordinator	Brad Holn
atching Coordinator	Michael Bar
utfield/Baserunning Coordinator	
edical Rehab Coordinator	Jon Kotre
ssistant Medical Coordinatortrength and Conditioning Coordinator.	Jeft All
lajor/Minor League Equipment & Clubhouse Coordinator	Calvin Minas
linor League Glubnouse & Equipment Goordinator	
uality Control Coordinator. atching Coordinator. uttleid/Baserunning Coordinator. ehabilitation and Dominican Republic Pitching Coordinator. edicial Rehab Coordinator . ssistant Medical Coordinator . trength and Conditioning Coordinator . ajor/Minor League Equipment & Clubhouse Coordinator . linor League Clubhouse & Equipment Coordinator . ayayer Education and Cultural Development Coordinator . RESNO GRIZZUES anager .	TRIPLE-A PACIFIC COAST LEAD
anagertting Coach	
tching Coach	Michael Te
thletic Trainer	Eric Monta Mike War
mette namer rength & Conditioning Coach ARNASBUSG SENATORS anager titing Coach	DOUBLE-A EASTERN LEAI
anager	Billy Gardne
TCDING GOACD	
rhletic Trainer	TD Swint
REDERICKSBURG NATIONALS	SINGLE-A CAROLINA LEA
anager	Tripp Kei
itting Coachtching Coach	lustin I
hletic Trainer rength & Conditioning Coach	
GERSTOWN SUNS	SINGLE-A SOUTH ATLANTIC LEA
an a	Mario Lis
ining Coach Iching Coach Inletic Irainer	Jorge M
hletic Trainer	
rength & Conditioning Coach	
neut i anier rength & Conditioning Coach <i>BURN DUUSLEDAYS</i> anager ting Coach	SHORT-SEASON SINGLE-A NEW YORK-PENN LEA Patrick Ander
tting Coach	Mark Ha
tching Coach	Frankiii bi
rength and Conditioning Coach	Ryan G
ULF COAST LEAGUE NATIONALS	ROOKIE-LEVEL GULF COAST LEA
anageritting Coach	
itting Coach	Larry Pa
thletic Trainer	Jacob Mi
	ROOKIE-LEVEL DOMINICAN SUMMER LEA
OMINICAN SUMMER LEAGUE NATIONALS	
OMINICAN SUMMER LEAGUE NATIONALS eld Coordinator / Manager	Sandy Marti Freddy Guzn

Outfield Coach
Assistant Pitching Coach
Tryout Assistant
Strength & Conditioning Coach

Athletic Trainer..... Latin American Training Coordinator... ...Freddy Guzman ...Edwin HurtadoWilson Valdez

...Emiliano Alcantara Stolmy Pimentel Anthony RosarioSanto Del Rosario

Miguel Cabrera Manny Moore

RESEARCH AND DEVELOPMENT

LEE MENDELOWITZ

= Director, Baseball Research

Mendelowitz enters his seventh season with the Nationals and first season as the Director of Baseball Research...In this position, he oversees the work of baseball analysts in the Baseball Research and Development group whose findings are used to inform decision making throughout Washington's Baseball Operations department...Prior to his current role, Mendelowitz served as a senior analyst in Washington's Baseball R&D department...Mendelowitz started with the Nationals as an intern in Baseball R&D during the 2014 season...He earned a bachelor's degree in applied physics from Cornell (NY) University in 2008 and a PhD in applied math from University of Maryland in 2015. Mendelowitz is originally from Bergen County, New Jersey and now resides in Washington, D.C. with his wife Diana.

ISAAC GERHART-HINES

Director, Software Development

Gerhart-Hines enters his sixth season with the Nationals and his first season as the Director of Software Development...In this role, he manages programmers in the Research and Development group and oversees the development of internal applications, which facilitate the utilization of baseball information throughout the Baseball Operations department...He joined Washington in 2015 and for the last five seasons (2015-19), he worked as a developer in the Baseball R&D group...Gerhart-Hines previously worked as a Senior Developer at Amazon.com in Seattle from 2010 to 2015...Gerhart-Hines earned a bachelor's degree in Computer Science from Drexel (PA) University in 2010...He is originally from Reading, Pennsylvania and now resides in Washington, D.C.

PLAYER DEVELOPMENT

RYAN THOMAS

= Director, Minor League and Florida Operations

Thomas enters his 15th year with the Washington Nationals, his fourth in his current role of Director of Minor League and Florida Operations...He served the previous five seasons (2011-15) as assistant director of Minor League operations...He assists Doug Harris and Mark Scialabba on all aspects of Washington's player development system...Thomas previously served as coordinator of player development (2008-10) and player development assistant (2006-08)...He joined the club as a media relations intern during the 2006 season before earling full-time status following the season...Thomas graduated from the University of Miami (FL) in 2003 with a degree in business administration and earned his MBA from Miami in 2005...While at the University of Miami, Thomas worked in the Athletic Department as a student assistant with the Hurricane Club...Thomas resides in Wellington, Fla., with his wife, Sara, and son, R.J.

SPIN WILLIAMS =

Senior Advisor to the General Manager, Player Development

Williams returns for his 15th season in the Washington chain after joining the Nationals in 2006 as a pitching consultant...In 2016, he was the recipient of the ninth-annual Mike Coolbaugh award from Minor League Baseball, presented annually to "an individual who has shown outstanding baseball work ethic, knowledge of the game, and skill in mentoring young players on the field"...During his tenure with the organization, he has mentored Stephen Strasburg, Jordan Zimmermann, Tanner Roark, Erick Fedde, Reynaldo Lopez and Lucas Giolito, among others...Prior to his role with Washington, Williams spent 27 seasons as a member of the Pittsburgh Pirates organization in a wide variety of roles...He served Pittsburgh at the Major League level for 12 seasons as pitching coach (2000-05) and bullpen coach (1994-2000)...He joined Pittsburgh's Minor League coaching ranks as a player/coach with Single-A Greenwood in 1981...From there, he held a plethora of pitching-coach posts in the Bucs' Minor League system...Began pro career as a player with Bradenton of the Gulf Coast League in 1979... Also coached in the Florida Instructional League (five years) and in winter league baseball in Venezuela and Colombia...Served as pitching coach with Maryvale in the Arizona Fall League in 1998...Was inducted into the lowa Baseball Coaches Hall of Fame in February of 2002.

JEFF GARBER — Co-Field Coordinator

Garber enters his 13th season in the Nationals' chain and 10th as Field Coordinator...Prior to joining the Washington system, he spent 20 years in Kansas City's organization as a player, coach and manager...His Minor League coordinator positions with the Royals included Minor League field coordinator, outfield coordinator and coordinator of instruction...Garber managed six seasons in the Royals' system with stops at Single-A Wilmington (1999-02) and Single-A Spokane (1997-98) where he posted a 399-310 (.563) career record as manager... He won the Carolina League Co-Championship with Wilmington in 1999...Coached with Spokane in 1996...Selected by Kansas City in the 10th round of 1988 June Draft and played in the minors with the Royals from 1988-95 as a utility infielder/outfielder...Honored with the Dick Howser Award in 2000 for contributions to the Kansas City organization...Received degrees from James Madison (VA) University and Valdosta State (GA) University...Resides in Tallahassee, Fla. with his wife, Michele, and children, Madison and Jackson.

TOMMY SHIELDS — Co-Field Coordinator

Shields enters his sixth season with Washington after spending three seasons (2012-14) as manager of Kansas City's short-season Single-A affiliate, Burlington Royals...Shields was named Appalachian League Manager of the Year in 2012 after leading the Royals to a 38-22 record and the Appy League East Division title...He joined the Royals after spending six years as Atlanta's Minor League infield coordinator and during that six-year stretch, he also served as their field coordinator from 2007-10...From 1995-2005, Shields worked for the Cardinals as an area scout and managed the New Jersey Cardinals of the New York-Penn League for three seasons (2001-03)...From 1995-98, he worked in Baltimore's system leading Single-A Delmarva to a South Atlantic League title...Shields was selected by Pittsburgh in the 15th round of the 1986 Amateur Draft out of the University of Notre Dame and played parts of eight Minor League seasons with Pittsburgh (1986-90), Baltimore (1991-92) and Chicago-NL (1993-94)...He made his Major League debut in 1992 with Baltimore but earned his first MLB plate appearance with the Cubs in 1993...Shields resides in Lititz, Pa., with his wife, Melonni and kids, Kelsey, Derrick, Samantha and Connor.

Holman moves from Triple-A Fresno's pitching coach to the role of Minor League Pitching Coordinator in 2020...In his three seasons as a pitching coach in Washington's system, Holman has worked with eventual Major Leaguers Tanner Rainey, James Bourque, Jimmy Cordero, Kyle McGowin, Wander Suero, Austin Voth and Austen Williams, among others...He joined Washington after spending the previous two seasons (2016-17) as the bullpen coach of the Texas Rangers...He was promoted to that role after spending seven seasons (2009-15) as a pitching coach through various levels of Texas' Minor League system...Holman was selected co-recipient of the Bobby Jones Player Development Man of the Year Award after the 2013 season...He began his coaching career with six seasons (2002-07) in Seattle's organization...He went 1-3 with three saves and a 3.72 ERA in 19 appearances with Seattle in 1993...He appeared in 170 Minor League games with Kansas City (1990), Seattle (1991-95), Colorado (1995) and Baltimore (1995)...Holman attended Auburn (AL) University and was originally selected by Kansas City in the 35th round of the 1990 First-Year Player Draft...He and his wife Stephanie have two daughters, Jessi and Tiffani.

TROY GINGRICH — Hitting Coordinator

Gingrich enters his seventh season as Minor League Hitting Coordinator after serving as the hitting coach for two seasons (2012-13) at Triple-A Syracuse...The 2020 campaign will mark Gingrich's 17th year (2004-present) as a coordinator/coach in the organization (Montreal/Washington)...Following the 2013 season, he served as hitting coach of the Arizona Fall League's Mesa Solar Sox...Spent 2008-11 as Double-A Harrisburg's hitting coach, helping the Senators to an Eastern League Western Division title in 2011 and a playoff appearance in 2010...In addition to his tenure with Harrisburg, he spent three years (2005-07) as hitting coach with Single-A Potomac and one season (2004) with Vermont of the short-season Single-A New York-Penn League...During his tenure with the organization has worked with Juan Soto, Bryce Harper, Anthony Rendon, Michael A. Taylor, Trea Turner, Pedro Severino, Wimer Difo, Victor Robles, Adrian Sanchez, among others...Gingrich enjoyed a four-year pro career at the Minor League level as an outfielder before retiring in 2004 to begin his coaching career... Played collegiately at the University of Arizona...Graduate of Apache Junction (AZ) High School...He is married and lives in San Diego, Calif.

MICHAEL BARRETT — Catching Coordinator

Barrett returns for his sixth season as Washington's Minor League Catching Coordinator...In his role, he instructs catchers throughout the Nationals Minor League system...Also served as the manager of the GCL Nationals in 2015...Posted a 24-34 record in his first experience as a manager...Played 12 Major League seasons...Was a first-round pick by Montreal in 1995 and made his Major League debut with the Expos in 1998...Spent his first six seasons with the Expos before stints with Chicago-AL (2004-07), San Diego (2007-08) and Toronto (2009)...The former catcher hit .263 with 98 home runs and 424 RBI in 1,054 games over his 12-year Major League career...In 2005, won the National League Silver Slugger Award after hitting .276 with 32 doubles, 16 home runs and 61 RBI in 133 games...Since retiring, has been actively involved with the University of North Georgia baseball program...Resides in Atlanta, Ga. with his wife, Stephanie, and his children. Grace and Andrew.

MINOR LEAGUE COORDINATORS

MATT LeCROY

Quality Control Coordinator

LeCroy embarks on his first season as the Quaility Control Coordinator after four seasons (2016-19) as the manager of the Double-A Harrisburg Senators...2020 will mark his 12th season in a coaching role with the Washington Nationals organization...Under his tutelage, Aaron Barrett made his return to the Major Leagues in 2019 following significant arm injures...In 2018, Juan Soto made the jump from Harrisburg to the Major Leagues after just eight games...Victor Robles and Raudy Read made the jump from Double-A to the Major Leagues in 2017... LeCroy spent two seasons (2014-15) on the Nationals Major League staff, serving as Matt Williams' bullpen coach...LeCroy served as a Minor League manager in the Nationals' chain from 2009-13...He spent 2012 and 2013 managing at Double-A Harrisburg, including a 2013 season in which four of his players made their MLB debuts straight from Double-A: Anthony Rendon, Taylor Jordan, Nathan Karns and lan Krol...Managed Single-A Potomac in 2011 and enjoyed two seasons (2009-10) as skipper at Single-A Hagerstown...Joined the Nationals coaching ranks prior to the 2009 season after retiring as a player in 2008...In addition to Soto, Robles, Read and Rendon, LeCroy had a hand in the development of Trea Turner, Wilmer Difo, Lucas Giolito, Reynaldo Lopez, and Brian Goodwin among many others...In eight Major League seasons with Minnesota (2000-05, 2007) and Washington (2006), LeCroy batted .260 with 68 doubles, 60 home runs and 218 RBI a 476 games...LeCroy learned from three of the highest-regarded managers in MLB: Tom Kelly (2000-01), Ron Gardenhire (2002-05, 2007), and Frank Robinson (2006)...He was selected 50th overall in the 1997 First-Year Player Draft out of Clemson (SC) University...Resides in Belton, S.C. with his wife, Holly, and their five children: Isabella, Maggie, Noah, Max and Mabree.

GARY THURMAN — Outfield/Baserunning Coordinator

Thurman enters his eighth season as the Nationals Minor League Outfield/Baserunning Coordinator...He brings more than 20 years of experience as a manager, coach or instructor in professional baseball...Prior to joining Washington in 2013, he spent the 2012 campaign with the Miami Marlins as their first base coach and outfield/baserunning coordinator...From 2008-11, he worked in the Cleveland chain as their Minor League outfield/baserunning coordinator and prior to that, spent nine seasons as a coach or manager in the Seattle organization... During 2007, his final season with Seattle, he served as their first base coach as well as the team's outfield/baserunning coordinator...He was selected 21st overall in the first round of the 1983 First-Year Player Draft by the Kansas City Royals...Played 16 professional seasons, including big league sints with the Royals (1990-92), Detroit Tigers (1993), Seattle Mariners (1995) and New York Mets (1997).

MARK GRATER

Rehab and Dominican Republic Pitching Coordinator

Grater returns for his 18th season with the organization and 14th as Rehab Pitching Coordinator...He served as pitching coach in 2006 for short-season Single-A Vermont and also served as pitching coach for Single-A Savannah (2005), Double-A Harrisburg (2004), Brevard County of the Single-A Florida State League (2003) and GCL Expos (2002)...Grater coached in the St. Louis system for six seasons, the first of which came as pitching coach with short-season New Jersey in 1997...He pitched in nine Major League games with St. Louis (1991), and Detroit (1993), posting a 3.38 ERA...During his pro career, Grater led the American Association (24 in 1992) and Florida State League (32 in 1989) in saves...He was drafted by St. Louis in 1986 as a 24th-round selection out of Florida International University...Nicknamed "The Saver."

	FLATEN	IEAM	AWAND
	Rhett Wiseman	Harrisburg Senators	Eastern League Player of the Week
	Rhett Wiseman	Harrisburg Senators	Eastern League Player of the Month
	Jacob Wilson	Fresno Grizzlies	Pacific Coast League Player of the Week
	Jacob Rhinesmith	Hagerstown Suns	South Atlantic League All-Star
S	Gilbert Lara	Hagerstown Suns	South Atlantic League All-Star
Ձ∣	Malvin Pena	Potomac Nationals	Carolina League Pitcher of the Week
۲	Andrew Lee	Potomac Nationals	Carolina League mid-seasonAll-Star
≥I	Jakson Reetz	Potomac Nationals	Carolina League mid-season All-Star
2019 MINOR LEAGUE AWARDS	Cole Freeman	Potomac Nationals	Carolina League mid-season All-Star
ш	Nick Banks	Potomac Nationals	Carolina League mid-season All-Star
ᇐᅵ	Aldrem Corredor	Potomac Nationals	Carolina League mid-season All-Star
¥۱	Ben Braymer	Harrisburg Senators	Eastern League Pitcher of the Week
<u>ш</u> I	Ben Braymer	Harrisburg Senators	Eastern League mid-season All-Star
≂I	Tres Barrera	Harrisburg Senators	Eastern League mid-season All-Star
뚱	lan Sagdal	Harrisburg Senators	Eastern League mid-season All-Star
ŽΙ	Rhett Wiseman	Harrisburg Senators	Eastern League mid-season All-Star
ŢI	Andrew Stevenson	Fresno Grizzlies	Pacific Coast League Player of the Week
<u> </u>	Yadiel Hernandez	Fresno Grizzlies	Pacific Coast League All-Star
٣I	Dakota Bacus	Fresno Grizzlies	Pacific Coast League All-Star
ឧ।	Adrián Sanchez	Harrisburg Senators	Eastern League Player of the Month
	Cole Freeman	Potomac Nationals	Carolina League Player of the Week
	Junior Martina	GCL Nationals	Gulf Coast League Player of the Month
	Cartier Kieboom	Fresno Grizzlies	SiriusXM All-Star Futures Game

Carolina League post-season All-Star

PLAYER	TEAM	AWARD
Cole Freeman	Potomac Nationals Ca	rolina League post-season All-Star
Aaron Barrett	Harrisburg Senators Ea	astern League post-season All-Star
Carter Kieboom	Fresno Grizzlies Pacific	Coast League post-season All-Star
Michael A. Taylor	Harrisburg Senators	Eastern League Player of the Week
Wilmer Difo		fic Coast League Player of the Week
Carson Teel	Potomac Nationals C	arolina League Player of the Month
Junior Martina	GCL Nationals	GCL post-season All-Star
Leandro Emiliani	GCL Nationals	GCL post-season All-Star
Evan Lee	Auburn Doubledays	New York-Penn League All-Star
Fausto Segura	Auburn Doubledays	New York-Penn League All-Star
Ricardo Mendez	Auburn Doubledays	New York-Penn League All-Star
Caldioli Sanfler	Auburn Doubledays	New York-Penn League All-Star
Jakson Reetz	Potomac Nationals	MiLB.com Organization All-Star
KJ Harrison	Hagerstown Suns/Potomac National	
Cole Freeman	Potomac Nationals	MiLB.com Organization All-Star
lan Sagdal	Harrisburg Senators	MiLB.com Organization All-Star
Carter Kieboom	Fresno Grizzlies	MiLB.com Organization All-Star
Yadiel Hernandez	Fresno Grizzlies	MiLB.com Organization All-Star
Jose Marmolejos		lies MiLB.com Organization All-Star
Andrew Stevenson	Harrisburg/Fresno/Washington	MiLB.com Organization All-Star
Matt Reynolds	Fresno Grizzlies	MiLB.com Organization All-Star
Mario Sanchez		lies MiLB.com Organization All-Star
Tim Cate		lls MiLB.com Organization All-Star
Aaron Barrett	Harrisburg Senators	MiLB.com Organization All-Star

Aldrem Corredor

Potomac Nationals

MINOR LEAGUE COORDINATORS

Kotredes enters his seventh season as Medical and Rehab Coordinator...He moved to his current role after spending the 2013 season as a trainer with the Double-A Harrisburg Senators...2020 marks his 12th season with the Washington Nationals...Spent the 2011 and 2012 seasons with Single-A Hagerstown and worked the 2009-10 seasons with the Rookie-Level GCL Nationals...Prior to joining the Nationals, worked three years (2006-08) with the San Francisco organization, all with the Salem-Keizer Volcanoes of the short-season Northwest League...He graduated from the University of Maine in 2005 with a degree in Kinesiology and Physical Education.

Allred begins his 13th year in the Washington system, third in this role...He spent five seasons (2013-17) with Triple-A Syracuse...Joined the Chiefs in 2013 after spending the 2011-12 seasons with Double-A Harrisburg...Prior to his stint with the Senators, he served as athletic trainer with Single-A Potomac (2009-10) and Single-A Hagerstown (2008)...Began tenure with the Washington organization after spending one season (2007) with the Macon Music of the Independent South Coast League...Graduated in 2006 from Texas State University with a Bachelor of Science in athletic training...While attending Texas State, worked as a student trainer for the Bobcats athletic department... Allred, a Texas native, is NATA certified.

TONY ROGOWSKI — Strength and Conditioning Coordinator

Rogowski is entering his 11th season with the Washington Nationals, his fourth as Strength and Conditioning Coordinator...Rogowski enjoyed two stints (2010, 2012-16) as the strength and conditioning coach of the Double-A Harrisburg Senators...He spent the 2011 season with the Single-A Potomac Nationals...Rogowski joined the organization in February 2010 after two seasons (2008-09) as a player in the independent Continental Baseball League and the independent Arizona League...Rogowski graduated from the University of Alabama - Huntsville in 2009 where he was a member of the baseball team and a student assistant coach...He earned a master's degree from California University of Pennsylvania in 2013...Rogowski and his wife, Nicole, reside in Winter Park, Fla.

CALVIN MINASIAN — Major/Minor League Equipment Coordinator

Minasian begins his 10th season in the Washington chain, adding to his more than 30 years of experience in professional baseball...

He has worked in both equipment and player development, having served as a Major and Minor League scout for Toronto during the 2010 season...Previously worked as the assistant clubhouse and equipment manager for the Texas Rangers...Minasian began his career in MLB working as a ball boy for the Texas Rangers at age 10...He has a degree in finance from the University of Texas at Arlington and is originally from Chicago, III.

2019 MINOR LEAGUE PLAYERS OF THE YEAR

The The Washington Nationals selected the following players as their 2019 Minor League Players of the Year:

- Player of the Year Outfielder Yadiel Hernandez
- Defensive Player of the Year Infielder Luis García
- Seventh-annual Bob Boone Award Winner Catcher Jakson Reetz
- Pitcher of the Year Left-handed pitcher Tim Cate
- Baserunner of the Year Infielder/Outfielder Cole Freeman

e)

Hernandez, 31, paced Washington's Minor League system in home runs (33), RBI (90), slugging percentage (.604), OPS (1.009), hits (142), extra-base hits (56) and runs scored in his third season in Washington's Minor League system. He led Nationals full-season Minor Leaguers in batting average (.323), while his .406 on-base percentage ranked second, Hernandez was named Fresno's team Most Valuable Player and was selected to the Triple-A All-Star game in his first full Triple-A season.

Hernandez capped the 2019 campaign in strong fashion, hitting .379 with a .464 on-base percentage and an .811 slugging percentage in the final 26 games of the season. He recorded 13 home runs, 28 RBI, 15 walks and 21 runs scored from Aug. 4 through Sept. 1.

Cate, 21, led qualified Nationals Minor League pitchers in strikeouts (139), starts (26) and ranked second in in ERA (3.07) and WHIP (1.14). He went 11-9 with a 3.07 ERA in 26 starts between Single-A Hagerstown and Single-A Potomac. Cate recorded 139 strikeouts, 32 walks and six home runs in 143.2 innings pitched in his third professional season.

He began the season with the Hagerstown Suns where he posted a 2.82 ERA and 73 strikeouts in 70.1 innings pitched across 13 starts. Cate earned the promotion to the Potomac Nationals on June 17 where he went 7-4 with a 3.31 ERA and 66 strikeouts in 13 starts. From July 27 to Aug. 26, he went 4-1 with a 2.43 ERA, 33 strikeouts, seven walks and two home runs allowed.

As the youngest player in the Double-A Eastern League, the 19-year-old García is the first recipient of the organization's Defensive Player of the Year award. He appeared in 93 games at shortstop and 38 games at second base for the Harrisburg Senators, García led the Eastern League with 312 infield assists and was charged with just 16 errors. His 129 games played led the Senators and ranked second in Washington's Minor League system.

The versatile García hit .257 with 22 doubles, four triples, four homers, 30 RBI, 17 walks, 11 stolen bases and 66 runs scored for the Senators. He ranked among Nationals Minor Leaguers in hits (4th, 135) and runs scored (7th, 66), in his third professional season. From May 30, through the end of the season, García hit .282 with 17 doubles, three triples, four homers, 22 RBI and 43 runs scored.

Freeman, 24, is the first recipient of the organization's Baserunner of the Year Award. He led the organization with 31 stolen bases and ranked among Nationals Minor Leaguers in runs scored (2nd, 82), hits (2nd, 141), batting average (5th, .311), walks (5th, 53), doubles (6th, 27) and on-base percentage (7th, .394).

In 123 games for the Single-A Potomac Nationals, the second-year pro hit .311 with 27 doubles, three triples, three homers, 49 RBI, 53 walks, 31 stolen bases and 82 runs scored. He struck out just 60 times while posting a .394 on-base percentage and a .404 slugging percentage. Both his .311 batting average and .394 on-base percentage ranked second in the Carolina League.

Reetz, 23, becomes the seventh recipient of the Bob Boone Award, which is granted annually to the Nationals Minor Leaguer who best demonstrates the professionalism, leadership, loyalty, passion, selflessness, durability, determination and work ethic required to play the game the 'Washington Nationals Way.'

Reetz hit .253 with 18 doubles, two triples, 13 home runs, 55 RBI, 46 walks, three stolen bases and 54 runs scored in 96 games for the Single-A Potomac Nationals. He made 86 starts at catcher and his 13 home runs bested his previous career-high of five in 2018.

In his sixth professional season, Reetz ranked among Nationals farmhands in on-base percentage (8th, .370), walks (8th, 46), home runs (9th, 13) and OPS (9th, .812).

WASHINGTON NATIONALS ORGANIZATIONAL AWARD WINNERS

ı	2019:	OF Yadiei Hernandez (Player of the Year), LHP IIIII Gate (Pitcher of the Year), INF Luis Garcia (Defensive Player of the
		Year), INF/OF Cole Freeman (Baserunner of the Year), C Jakson Reetz (Boone)
	2018:	INF Carter Kieboom (Player of the Year), LHP Ben Braymer/RHP Wil Crowe (co-Pitcher of the Year), INF Jake Noll (Boone
	2017:	OF Daniel Johnson (Player of the Year), RHP Wander Suero (Pitcher of the Year), C Raudy Read (Boone)
	2016:	1B Jose Marmolejos (Player of the Year), RHP Reynaldo Lopez (Pitcher of the Year), OF Rafael Bautista (Boone)
	2015:	1B Jose Marmolejos (Player of the Year), RHP Austin Voth (Pitcher of the Year), RHP Austen Williams (Boone)
	2014:	OF Steven Souza Jr. (Player of the Year), RHP Lucas Giolito (Pitcher of the Year), INF Wilmer Difo (Boone)
	2013:	OF Billy Burns (Player of the Year), RHP Taylor Jordan (Pitcher of the Year), 2B Tony Renda (Boone)
	2012:	INF Matthew Skole (Player of the Year), RHP Nathan Karns (Pitcher of the Year)
		man, and a superior of the sup

2011: INF Steve Lombardozzi (Player of the Year), RHP Brad Peacock (Pitcher of the Year)

OF Tyler Moore (Player of the Year), LHP Tom Milone (Pitcher of the Year) 2010:

2009: C Derek Norris (Player of the Year), RHP Brad Meyers (Pitcher of the Year) 2008:

OF Leonard Davis (Player of the Year), RHP Jordan Zimmermann (Pitcher of the Year) 2007: OF Justin Maxwell (Player of the Year), LHP John Lannan (Pitcher of the Year)

2006: INF Kory Casto (Player of the Year), RHP Zechry Zinicola (Pitcher of the Year) 2005: INF Kory Casto (Player of the Year), LHP Michael O'Connor (Pitcher of the Year)

PHILANTHROPIES

NATIONALS

FRONT OFFICE OWNERSHIP

RANDY KNORR =

Knorr enters his third season as the leader of Washington's Triple-A affiliate...He has managed eight seasons (2005-08, 2010-11, 2018-present) in the Nationals' Minor League system where he had a hand in the development of many of the Nationals' homegrown Major League players...He returned to the dugout in 2018 after spending the 2016-17 seasons as a Senior Advisor to General Manager Mike Rizzo in the field of player development...He returned to the player development side in 2016 after spending the previous four seasons (2012-15) as Washington's Major League bench coach...He began serving as the Nationals' bench coach during the 2012 NL East Championship season, his third stint on Washington's Major League coaching staff (bullpen coach final three months of 2006, entire 2009 season)... In 2010, he skippered the Double-A Harrisburg Senators, a club that boasted Stephen Strasburg, Tanner Roark, Drew Storen and Danny Espinosa, among other eventual big leaguers...Managed Single-A Potomac from 2006-08....Potomac's championship in 2008 was the first captured by a Nationals domestic club since the team's D.C. arrival in 2005...His first managerial experience came in 2005 with Single-A Savannah...That 2005 club included eventual big leaguers Ryan Zimmerman, Ian Desmond and Roger Bernadina, among others...Played 19 professional seasons, including parts of 11 Major League campaigns...A catcher, Knorr played in 253 big league games for the Blue Jays (1991-95), Astros (1996-97, 1999), Marlins (1998), Rangers (2000) and Expos (2001)...Earned World Series rings with the Blue Jays in 1992 and 1993...Knorr resides in Tampa, Fla.

Tejera moves to Triple-A Fresno after spending two seasons (2018-19) with the Double-A Harrisburg Senators...He served as the GCL Nationals pitching coach from 2011-17...2020 marks his 10th season in Washington's system...With Harrisburg, he oversaw the development of current and eventual Major Leaguers James Bourque, Erick Fedde, Austin Voth, Austen Williams, among others...Following the 2017 season, he served as pitching coach for the Mesa Solar Sox of the Arizona Fall League...With that club, he worked with current Nationals farmhands Dakota Bacus, Jimmy Cordero, Kyle McGowin and Austen Williams...While with the GCL Nationals, he was tasked with being one of the first pitching coaches to welcome newly signed and drafted players to Washington's organization...Prior to joining Washington's system, he spent nine seasons with Bethune-Cookman (FL) University... Worked as pitching coach and recruiting coordinator for the Cats... Enjoyed two seasons (1998-99) of pro ball in the Mexican Baseball League...Attended New Mexico State University where he pitched and

played shortstop.

MICHAEL TEJERA =

BRIAN DAUBACH = Hitting Coach

Daubach, in his 10th season in the Washington chain, returns to the Triple-A ranks for his fifth season as hitting coach...Tutored eventual big leaguers Victor Robles, Brian Goodwin, Trea Turner, Adrián Sanchez, Spencer Kieboom and Andrew Stevenson during his run as Syracuse's hitting coach...He spent 2013-14 as the manager of Double-A Harrisburg...Skippered Nationals Minor League clubs to three first place finishes in five seasons...Led the Potomac Nationals to both first and second-half Carolina League North titles before falling to Salem (BOS) in the Mills Cup Championship in 2013...In 2012, led Hagerstown to its second consecutive first-place finish, going 82-55... In 2011, managed Hagerstown to a 75-64 record in first season as skipper...Managed the American Defenders of independent Can-Am League (2009) and served as hitting coach for the Nashua Pride (2008) in the same league...Spent parts of eight seasons in the majors with Florida (1998), Boston (1999-02 & 2004), Chicago-AL (2003) and New York-NL (2005)...Won a World Series title in 2004 with the Red Sox...Hit .259 with 139 doubles, 93 homers and 333 RBI in 661 games at the big league level.

ERIC MONTAGUE = - Athletic Trainer

Montague embarks on his third Triple-A season after spending the previous four seasons (2014-17) with Double-A Harrisburg...2020 will be his 22nd season in professional baseball and his eighth season in the Nationals organization after 10 seasons at various levels of the Houston Astros' chain...Joined Washington's chain in 2013 with Single-A Potomac before joining Harrisburg the following season...Spent the 2011-12 seasons with Double-A Corpus Christi and prior to that, worked from 2004-10 with Salem and Lancaster, both Advanced-A affiliates of the Houston Astros...In 2003, Montague worked with Single-A Lexington after spending the 2002 campaign with Martinsville of the Rookie-Level Appalachian League...Prior to joining the Astros, he worked four seasons (1998-2001) in the Mets organization...Attended Mississippi State University, where he served as a student athletic trainer while earning his Bachelor of Science degree in fitness.

HARRISBURG SENATORS (DOUBLE-A)



Eastern League — Nationals/Expos Affiliate Since: 1991

Stadium: First National Bank Field (2010) — PHONE: (717) 231-4444

Team President: Kevin Kulp (KKulp@senatorsbaseball.com)

Media Contact and Radio Voice: Terry Byrom (TByrom@senatorsbaseball.com)

2019 Record: 76-63, 2nd Place, Eastern League Western Division

BILLY GARDNER JR. =

Manager

Gardner returns to the dugout after spending the previous two seasons (2018-19) as Washington's Roving Minor League Coordinator...He last managed Triple-A Syracuse from 2014-17...2020 will mark his 31st season in professional baseball...He has 23 years of Minor League managing experience, collecting over 1,500 managerial wins (1,524-1,466, .510)...Managed International League All-Stars Trea Turner, Brian Goodwin and Rafael Martin in 2016...Was named the manager of the International League in the 2015 Triple-A All-Star Game...Led the Chiefs to an 81-62 record and captured the International League North Division championship in 2014...Was named 2014 International League Manager of the Year, his second such league citation (Southern League, 2012)...Served the previous seven seasons (2007-13) as the manager of the Montgomery Biscuits, the Double-A affiliate of the Tampa Bay Rays...Was named the 2012 Southern League Manager of the Year and was cited by Baseball America as the Best Manager Prospect in the Southern League following the 2010 campaign...Led Montgomery to a Southern League title in 2007, his first season at the helm...Managed Single-A Dayton (CIN) in 2006, and prior to that, spent three seasons (2003-05) in the Kansas City chain...Led Single-A Wilmington to the Carolina League playoffs in 2003 and 2004...From 1995-2002, worked his way throughout the Boston Red Sox Minor League system, with stops at Single-A Sarasota (2002), Double-A Trenton (2000-01), Single-A Augusta (1999), Single-A Michigan (1997-98), Short-Season Lowell (1996) and Rookie-level Butte (1995)...Spent two seasons (1993-94) as a coach in the Red Sox Minor League system...Was selected by Kansas City in the 50th round of the 1987 First-Year Player Draft out of the University of Hartford...Played two Minor League seasons before returning to Hartford to take his first coaching job... Resides in Cleveland, Ohio with his wife, Kristie...They have three children: Joshua, Jaycie and Abbie.

SAM NARRON — Pitching Coac

Narron enters his ninth season as a coach in the Nationals' chain, first with Double-A Harrisburg...He spent the previous two seasons (2018-19) as the pitching coach of Single-A Potomac...With Potomac, Tim Cate (2019) and Ben Braymer/Wil Crowe (2018) were named Washington's Minor League Pitchers of the Year...Crowe was named Carolina League Pitcher of the Year in 2018 as well...Narron spent four seasons (2014-17) with Single-A Hagerstown...Following the 2016 season, he served as the pitching coach of the Glendale Desert Dogs of the Arizona Fall League...Spent the 2012-13 seasons as the pitching coach for short-season Auburn...Has worked with eventual Major Leaguers Erick Fedde, Lucas Giolito, Koda Glover and Reynaldo Lopez, as well as Nationals prospects...Joined the Nationals in 2012 after enjoying a nine-year playing career...Pitched in the Texas and Milwaukee Minor League chains...Made his big league debut with Texas, July 30, 2004 vs. Oakland...MLB debut was lone big league appearance...Went 75-48 with a 4.08 ERA in 215 games (168 starts) during his pro career...Originally drafted by the Rangers in the 15th round of 2002 First-Year Player Draft...Played collegiately at East Carolina (NC) University...Grandson of former big league catcher and coach Sam Narron...Cousins Jerry and Johnny are veteran Major League coaches.

BRIAN RUPP — Hitting Coach

Rupp enters his ninth season with the Nationals organization, fifth as hitting coach of the Harrisburg Senators...He spent two seasons (2014-15) as hitting coach for Single-A Potomac...Served in the same capacity for Single-A Hagerstown in 2013...Managed Potomac in 2012, his first season in the Washington system...Prior to joining Washington, Rupp spent the previous eight seasons as a coach or manager in the Royals' system...Was manager of Single-A Wilmington from 2009-11...Earned the 2008 Dick Howser Award, given annually to the Royals' top Minor League manager, after leading Burlington (IA) to the Midwest League title...Skippered his club to the playoffs in five of eight seasons with the Royals...Drafted by St. Louis in the 43rd round of the 1992 Draft...Played seven seasons in their Minor League system...Joined the Cardinals Minor League coaching staff and served as manager for Peoria (1999), New Jersey (2001) and Johnson City (2002)...Also spent the 2000 season as hitting coach at Arkansas...He resides in Florissant, Mo., with his wife, Stacie, and son, Andrew.

Swinford enters his third season with the Senators after spending three seasons with Single-A Potomac (2015-17)...The 2020 season will be his tenth season in the Nationals organization...Following the 2015 season, worked with the Mesa Solar Sox of the Arizona Fall League... Spent the 2013 season with Single-A Hagerstown and prior to that, was short-season Single-A Auburn's athletic trainer for the 2011-12 seasons...Prior to joining Washington, worked in Baltimore's chain as head athletic trainer from 2007-10 with Bluefield Orioles of the Rookie-level Appalachian League as well as the assistant athletic trainer/head strength coach from 2004-06 with Single-A Frederick... Graduated from McKendree (IL) College in 2003 with a degree in athletic training and physical education...Full name is Theren (T.D.) Dwight Swinford III.

FREDERICKSBURG NATIONALS (SINGLE-A)



Carolina League — Nationals Affiliate Since: 2005 Stadium: TBD (2020) — PHONE: (540) 858-4242 General Manager: Nick Hall (NHall@frednats.com)

Media Contact and Radio Voice: Erik Bremer (EBremer@frednats.com)
2019 Record: 53-84 (5th place, Carolina League Northern Division)

TRIPP KEISTER — Manage

Keister begins his ninth season in the Washington system, sixth as the skipper of Single-A Fredricksburg...In five seasons as Potomac's manager, Keister led the club to three postseason appearances (2018, 2016, 2014)...Under Keister's leadership in 2018, Potomac advanced to the Mills Cup Championship game for the second time as manager...They fell, 2-1, in 11 innings to Buies Creek (HOU)...Potomac won the first half Northern Division Championship (37-30) and finished with the top overall record in the Northern Division (74-62)...In 2018, Keister managed eventual big leaguer Juan Soto and each of Washington's Minor League award winners (Carter Kieboom, Ben Braymer, Wil Crowe and Jake Noll)...During the 2017 season, he managed one of the top prospects in Minor League Baseball, Victor Robles, as well as Washington's Minor League Player of the Year, Daniel Johnson...Led Potomac to a share of the second half Northern Division title with a 39-31 record in the season's second half in 2016...Fell to Lynchburg in the Northern Division Championship Series...Was cited by Baseball America as the best manager in the Carolina League...Following the 2015 season, managed the Salt River Rafters of the Arizona Fall League...Led Potomac to the 2014 Mills Cup Championship, topping Myrtle Beach 3-1 in the best-of-five series...The Nationals went 78-58 during that season...In 2013, led Single-A Hagerstown to an 80-57 record, a first-half South Atlantic League Northern Division championship and a berth in the South Atlantic League Championship Series...Managed the GCL Nationals in 2012, his first season as a professional manager...Spent the previous 16 seasons as a coach at the collegiate level, most recently with Division III Wesley (DE) College...He has coached at the University of South Carolina, Delaware State University and Wesley College...Also served as an area scout for San Diego, Philadelphia, Pittsburgh and Baltimore...Played four seasons in the minors after being selected by the Mets in the 32nd round of the 1992 First-Year Player Draft...A graduate of McKean (DE) High School, Keister earned a Bachelor of Science degree in physical education at the University of Delaware in 1992.

JUSTIN LORD — Pitching Coach

Lord joins the Nationals organization after seven seasons (2013-19) as a pitching coach in the Baltimore Orioles Minor League system... He spent the 2019 season with the Single-A Frederick Keys...He also worked three seasons (2013, 2017-18) with Single-A Delmarva and three seasons with Single-A Aberdeen (2014-16)...Following the 2016 season, he served as the pitching coach for the Peoria Javelinas of the Arizona Fall League...Prior to joining Baltimore's system he was the pitching coach for the independent Southern Illinios Miners (2011-12) and Pensacola Pelicans (2009-10)...Lord pitched professionally for the independent St. Paul Saints (2006-08) as well as stints in the Pittsburgh (2004-05) and Kansas City (2001-03) chains...Lord attended Chipola (FL) Junior College and Florida State University... He resides in Grovetown, Ga.

LUIS ORDAZ — Hitting Coach

Ordaz returns to Single-A Potomac for his fifth season...Under his tutelage, four of the last five Nationals Minor League Players of the Year have come from Potomac (2018-Carter Kieboom, 2017-Daniel Johnson, 2015, 2016-Jose Marmolejos)...During his four seasons with Potomac, Ordaz has worked with top prospects Juan Soto, Victor Robles and Andrew Stevenson, among others...He spent the 2014 and 2015 seasons with Single-A Hagerstown, working with eventual Major Leaguers Wilmer Difo and Spencer Kieboom...Under his watch, Difo was named the 2014 South Atlantic League Most Valuable Player...Prior to his stint with the Suns, he spent three years (2011-13) as the hitting coach at short-season Single-A Auburn...2011 marked his second year exclusively as an instructor after spending the 2010 campaign as a player/coach with Triple-A Syracuse...Enjoyed a seven-year MLB playing career with St. Louis (1997-99), Kansas City (2000-02) and Tampa Bay (2006)...Ordaz, a native of Maracaibo, VEN, played shortstop (122 games), second base (71 games) and third base (10 games)...Made his MLB debut with the Cardinals on Sept. 3, 1997 vs. Chicago (AL)

DON NEIDIG — Athletic Trainer

Neidig is in his eighth season with the Nationals organization, third with Single-A Fredericksburg...He spent the previous four seasons (2014-17) with Single-A Hagerstown...He worked the 2013 season with the GCL Nationals and the 2012 season working in the Pittsburgh chain for the State College Spikes of the New York-Penn League and prior to that, worked for the Rookie-level Gulf Coast League Pirates in Bradenton, Fla....Neidig graduated from Lock Haven (PA) University where he worked as a student instructor, teaching anatomy.

HAGERSTOWN SUNS (SINGLE-A)



South Atlantic League — Nationals Affiliate Since: 2007

Stadium: Municipal Stadium (1930) — **PHONE**: (301) 791-6266 General Manager: Travis Painter (Travis.Painter@hagerstownsuns.com)

Media Contact and Radio Voice: TBA

2019 Record: 65-75 (5th Place, South Atlantic League Northern Division)

MARIO LISSON — Manager

Lisson embarks on his first season with Single-A Hagerstown in 2020 after two seasons (2018-19) as the manager of the GCL Nationals... He joined the managerial ranks after a 16-year professional playing career that included stints in the Kansas City (2002-12), San Francisco (2014) and Washington (2015-17) organizations...Lisson also garnered playing experience thanks to eight seasons playing in the Venezuelan Winter League with Caracas (2006-07) and Magallanes (2011-18)...In addition, he spent the 2016 season playing for Saltillo of the Mexican League...Lisson played in more than 1,800 professional games between the three leagues...He hit .257 with 264 doubles, 17 triples, 148 home runs, 700 RBI, 206 stolen bases and 691 runs scored in 1,322 Minor League games between his stints with Kansas City, San Francisco and Washington's systems...A native of Caracas, VEN, Lisson originally signed with Kansas City as a non-drafted free agent on April 1, 2002.

Rice joins the Nationals organization after spending the previous six seasons (2014-19) as a pitching coach in the Los Angeles Angels chain....He spent the 2019 season with Triple-A Salt Lake...Rice's time with the Angels' system included stints as pitching coordinator with Double-A Arkansas (2016-17) and Mobile (2014-15, 2018)...From 2008-13, he worked as a pitching coach in San Francisco's system with Triple-A Fresno (2009-13) and Single-A San Jose (2008)...Prior to his time with the Giants, he worked eight seasons (2000-07) as the Minor League pitching coordinator for the Seattle Mariners and five seasons (1995-99) as a pitching coach at the Single-A and Double-A levels...Rice pitched six seasons in Seattle's system, making his Major League debut in 1991, going 1-1 with a 3.00 ERA in seven games (two starts)...He graduated from the University of Arkansas in 1987...He currently resides in Colorado Springs, CO.

JORGE MEJIA — Hitting Coach

Mejia moves to Single-A Hagerstown after seven seasons (2014-19) as the hitting coach of the GCL Nationals...2020 will be his ninth season in Washington's system...Under his guidance in 2016, Juan Soto was named the Gulf Coast League's Most Valuable Player...Joined the GCL squad after two seasons (2012-13) with Washington's Dominican Summer League affiliate...Joined the coaching ranks in 2011 as a hitting instructor in San Diego's Minor League system after a nine-year professional playing career...Spent the previous five professional seasons in various independent leagues, playing for Calgary (Golden Baseball League, 2008-10), Brockton (Can-Am, 2007), Quebec (Can-Am, 2007), and Rio Grande (United League, 2007)...Prior to that, Mejia enjoyed two seasons (2004-05) in the Reds' chain after playing the previous five years (1999-2003) with Oakland.

DARREN YOOS — Athletic Trainer

Yoos begins his eighth year in the Nationals organization...He returns to Single-A Hagerstown for his third season after serving short-season Single-A Auburn since the 2013 season...Spent the 2012 campaign in Boston's chain with the Double-A Portland Sea Dogs...Prior to his work with the Red Sox, Yoos served as the head athletic trainer for Watertown (CT) High School from 2008-11...Yoos is from Watertown, Conn., and graduated from Southern Connecticut State University in 2008.

AUBURN DOUBLEDAYS (SINGLE-A)



Short-season New York-Penn League — Nationals Affiliate Since: 2011

Stadium: Falcon Park (1995) — **PHONE:** (802) 655-4200

General Manager: Bob Scarbrough (Bob.Scarbrough@auburndoubledays.com)
Media Contact: Bob Scarbrough (Bob.Scarbrough@auburndoubledays.com)
2019 Record: 30-46 (6th place, New York-Penn League Pickney Division)

PATRICK ANDERSON =

- Manager

Anderson joins the Auburn Doubledays after six seasons (2014-19) as the manager of Single-A Hagerstown...2020 will mark his eighth season a manager in Washington's Minor League system...Anderson posted a .500 or better record in four of his six seasons as the skipper of the Suns...For the second time in three years, Anderson guided the Hagerstown Suns to the South Atlantic League playoffs in 2016... Earned the 2016 bid after claiming the Northern Division first-half championship (43-27, .614)...Under his watch, Wilmer Difo was named South Atlantic League MVP (2014), Jose Marmolejos was named Washington Nationals Minor League Player of the Year in 2015 and Daniel Johnson took home the award in 2017...In 2014, Anderson led the Hagerstown Suns to the South Atlantic League Championship Series, falling to Asheville (COL) in the best-of-five series...Was promoted to Single-A Hagerstown after leading the Rookie-level GCL Nationals to a 49-9 (.845) record and a Gulf Coast League Championship in 2013, his first season as a member of the Nationals organization...The 49-9 record established a Minor League Baseball record for the best domestic regular-season winning percentage... Was the head baseball coach at Hofstra (NY) University from 2009-12 and from 2001-08 he worked in the Kansas City organization as a Minor League hitting and catching instructor...Prior to his stint with the Royals, Anderson spent four seasons as an assistant coach and recruiting coordinator at Hofstra...During the summer of 2000, he worked as the hitting coach for the Orleans Cardinals of the Cape Cod League...Anderson began his collegiate coaching career at Gannon University (PA), where he worked as an assistant coach and recruiting coordinator from 1996-97... Anderson, a native of nearby Silver Spring, Md., was an All-Met Selection for Paint Branch High School in Montgomery County...He graduated from Mars Hill (NC) College in 1997 where he earned degrees in business administration and physical education and currently resides in Levittown, N.Y....Anderson's wife, Larissa, is currently the head softball coach at Missouri University.

FRANKLIN BRAVO — Pitching Coach

Bravo is in his 18th season as a pitching coach in the Washington system...He returns to short-season Single-A for the third season...He served the same role with Auburn from 2009-11...Bravo spent four seasons (2014-17) with Single-A Potomac...During his tenure, he has tutored Major Leaguers Erick Fedde, Koda Glover, A.J. Cole, Lucas Giolito, Reynaldo Lopez, Austin Voth and Taylor Jordan, among many others...Helped Austen Williams earn the 2015 "Bob Boone" Award...He spent the 2012 and 2013 campaigns at Single-A Hagerstown...Prior to that, Bravo worked three seasons for the Nationals short-season affiliates in Vermont (2009-10) and Auburn (2011)...Spent four seasons (2005-08) as pitching coach of the GCL Nationals...Served as pitching coach of short season Vermont in 2004 and the Expos' Dominican Summer League entry in 2003...Played five seasons in Pittsburgh's Minor League system, retiring after the 2000 season...In 1999 at Hickory of the Single-A South Atlantic League, posted a 7-1 record with a 3.22 ERA in 34 games (eight starts) to finish second in the organization in ERA (3.21)...Resides in Santo Domingo, DOM.

MARK HARRIS — Hitting Coach

Harris enters his fifth season with short-season Single-A Auburn after spending two seasons (2014-15) as Double-A Harrisburg's hitting coach...In his role with Auburn, Harris is one of the first big league hitting coaches to work with draft picks and international signings... Under Harris' guidance in 2014, Michael A. Taylor experienced a breakout campaign that saw him hit .313 with 22 home runs in 98 games for Double-A Harrisburg...In addition to Taylor, Harris has tutored eventual Major Leaguers Carter Kieboom, Juan Soto, Tres Barrera, Trea Turner, Wilmer Difo, Victor Robles, Raudy Read, Pedro Severino, Billy Burns, among many others...Spent the 2013 campaign with the Single-A Potomac Nationals...It was his second stint with Potomac...Worked as Hagerstown's hitting coach in 2012 and spent 2011 as Potomac's hitting coach...Joined the Nationals' organization in 2011 after spending the previous four seasons (2007-10) with the Kansas City Royals...Served as Kansas City's Minor League infield coordinator from 2008-10 and worked one season (2007) as a roving coach...Has enjoyed stints as a scout and coach in the Texas and Philadelphia chains, respectively...Runs a private baseball academy...Played in the Yankees Minor League system after being selected in first round (No. 25) of 1978 January Draft...Resides in Gainesville, Va.

KIRBY CRAFT — Athletic Trainer

Craft begins his seventh season in professional baseball...He moved to short-season Single-A Auburn in 2018 after spending the previous four seasons with the GCL Nationals...The University of Pittsburgh-Bradford graduate is NATA certified...He played baseball (catcher) for four seasons for the Panthers...Gained athletic training experience while at Pitt during a year-long internship with the Cleveland Indians' operation in the Phoenix area, while working for Perfect Game USA, and at Verrado High School in Buckeye, Ariz.

E MANAGER COACHING STAFF

LAYERS

2019 I REVIEW

GCL NATIONALS (ROOKIE-LEVEL)



Gulf Coast League — Nationals Affiliate Since: 2005

Stadium: FITTEAM Ballpark of the Palm Beaches (2017) — PHONE: (844) 676-2017

2019 Record: 26-23, 3rd Place, Gulf Coast League Eastern Division

RALPH "ROCKET" WHEELER =

Manager

Wheeler embarks on his first season as the GCL Nationals manager after spending the 2019 season as the skipper of the Auburn Doubledays...He joined the Nationals system in 2019 after 16 years as a manager in the Atlanta Braves chain...2020 marks his 28th season as a minor league manager...Wheeler spent the 2017 and 2018 seasons with the Single-A Rome Braves...He took over the club on June 22, 2017...He opened the 2017 season as a minor league on-field advisor for the Braves...In 16 seasons with the Braves, Wheeler put together a 867-967 (.473) record as a manager...While a member of Atlanta's system, he managed at Single-A Rome (2017-18, 2003-05), Single-A Myrtle Beach/Carolina (2016, 2006-10), Rookie-Level Danville (2015), Gulf Coast League (2012-14) and Double-A Mississippi (2011)...In 2009, he managed the Carolina League All-Star Game...In 2008, was named minor league Manager of the Year by Baseball America, as well as the Carolina League Manager of the Year after leading Myrtle Beach to a franchise-record 89 regular-season wins...In 2003, he led Rome to the South Atlantic League Championship...During the 2008 offseason, Wheeler managed the Mesa Solar Sox of the Arizona Fall League...Prior to joining the Atlanta organization, Wheeler spent 26 seasons (1977-2002) in the Toronto Blue Jays organization a player, coach and manager...He was named the 1999 Florida State League Manager of the Year (Dunedin Blue Jays) and in 1996 while at St. Catharine, he was awarded the inaugural Bobby Mattick Award for excellence in player development after being named the Manager of the Year in the New York-Penn League...His coaching career began in 1981 while he was a full-time player at Single-A Florence of the South Atlantic League...He was selected by Toronto in the 13th round of the 1997 Draft out of the University of Houston...He played six seasons in the Toronto farm system...While playing baseball at Houston, he majored in health and physical education...Wheeler resides in the Myrtle Beach, S.C., area and has one son, Marty, and a daughter, Kate.

LARRY PARDO — Pitching Coach

Pardo enters his third season as the GCL Nationals pitching coach...He joined Washington's organization in 2018 after spending the previous two seasons with the Atlanta Braves as their Director of International Player Development...Pardo served as the pitching coach for the Arizona League Diamondbacks for two seasons (2014-15)...Prior to joining the Diamondbacks, he worked as an amateur scout for the Houston Astros from 2010-12...His career with the Astros was highlighted by the signing of infielder Carlos Correa...Pardo worked as a scout for the Milwaukee Brewers for four seasons (2001, 2004-06) where he was credited with signing Ryan Braun and Michael Brantley... Pardo went 17-39 with a 5.16 ERA in 158 games across seven Minor League seasons...He was originally selected by the Texas Rangers in the sixth round of the 1984 Draft out of Christopher Columbus High School in Miami, Fla...Resides in Miami, with his wife, Ileana, and children, Lawrence, Jr. and Katrina.

AMAURY GARCIA — Hitting Coach

Garcia embarks on his 11th season with Washington, first as the hitting coach of the GCL Nationals...He spent the previous four seasons (2016-19) as hitting coach with Single-A Hagerstown...Under his guidance in 2018, Juan Soto progressed through the South Atlantic League, while Luis Garcia hit .297 as the youngest player in the league...As hitting coach in 2017, Daniel Johnson enjoyed a breakout campaign and Jake Noll ranked in the top 10 in the South Atlantic League in many offensive categories...Garcia spent the 2014 and 2015 seasons as the hitting coach of the short-season Single-A Auburn Doubledays and the 2012 and 2013 seasons as the hitting coach of the GCL Nationals...Worked the 2010 and 2011 seasons with DSL Nationals...Also works with the Nationals' top young prospects during the Florida Instructional League that follows the regular season...Has worked with eventual Major Leaguers Bryce Harper, Anthony Rendon, Brian Goodwin, Victor Robles, Andrew Stevenson, among others...Played 12 professional seasons, including a 10-game stint in the majors with Florida during the 1999 season...Resides in Santo Domingo, DOM.

JACOB MEYER =

= Athletic Trainer

Meyer enters his third season with the GCL Nationals after joining the organization in 2018...Meyer recieved his Masters degree from Grand Valley (MI) State University in 2016 after earning his Bachelor of Science in Athletic Training from Manchester (IN) University in 2014... At Manchester, he was a member of the football team...Meyer worked as a graduate assistant in the athletic training program for Grand Valley State from 2014 to 2016 and during the summers of 2015, 2016 and 2017, he served as the head athletic trainer for the SouthShore RailCats of the Independent American Association.

DSL NATIONALS (ROOKIE-LEVEL)



Dominican Summer League — Nationals Affiliate Since: 2005

Stadium: Las Americas Complex (1997)

2019 Record: 22-42, 9th Place, Dominican Summer League San Pedro South Division

SANDY MARTINEZ =

— Manager

= Pitching Coach

Martinez is entering his 10th season as the manager of the Dominican Summer League Nationals...Has managed some of the top international talent in Washington's system, including Wilmer Difo, Victor Robles, Juan Soto, Yasel Antuna, Luis Garcia, and Anderson Franco, among others...Enjoyed a 15-year professional career before becoming a coach in the Nationals' organization...Hit .230 with 32 doubles, four triples, six home runs and 51 RBI in 218 games during parts of eight Major League seasons with Toronto (1995-97), Chicago-NL (1998-99), Florida (2000), Montreal (2001), Cleveland (2004), and Boston (2004)...Was behind the plate for the Cubs when Kerry Wood struck out 20 batters on May 6, 1998 vs. Houston...Resides in Santo Domingo, DOM.

Hurtado takes over the role as Dominican Summer League pitching coach in 2020...He is a veteran of 12 seasons as a manager and coach (2008-19) throughout Mexico, Colombia and Venezuela and also spent parts of three Major Leagues seasons playing for the Seattle Mariners (1996-97) and the Toronto Blue Jays (1995), appearing in 43 games across those three seasons...He brings more than 20 seasons of professional playing experience in the United States, Dominican Republic, Venezuela, Japan, Korea and Mexico.

FREDDY GUZMAN — Hitting Coach

Guzman returns to the DSL Nationals for his third season in 2020...He joined the coaching ranks after a 16-year professional career that included parts of five Major League seasons...A switch-hitting outfielder, Guzman spent time in the San Diego (2001-06), Texas (2006-07), Detroit (2008), Seattle (2009), Boston (2009), Baltimore (2009) and New York-AL (2009) systems...He made his Major League debut with San Diego in 2004 and would go on to appear in big league games with Texas in 2006 and 2007, New York in 2009 and Tampa Bay in 2013... Guzman spent the last seven seasons (2011-17) playing in the Mexican League for Monclova (2011), Minatitlan (2011), Carmen (2012-15), Union Laguna (2016), Tijuana (2016) and Quintana Roo (2017)...He was originally signed by the San Diego Padres on April 17, 2000.

WILSON VALDEZ — Infield Coach

Valdez, a former Major League infielder, is the new infield coach for the DSL Nationals...Valdez spent parts of seven seasons with the Cincinnati Reds (2012), Philadelphia Phillies (2010-11), New York Mets (2009), Los Angeles Dodgers (2007), San Diego Padres (2005), Seattle Mariners (2005) and Chicago White Sox (2004).

Pimentel joins the Nationals organization in 2020 as the assistant pitching coach for the DSL Nationals...He appeared in 33 games in parts of three seasons with the Texas Rangers (2015) and Pittsburgh Pirates (2013-14).

Moore is entering his sixth season with the DSL Nationals after joining the organization in 2015...Prior to joining Washington's system, Moore served as the assistant athletic trainer for the Salem Red Sox, the Single-A Carolina League affiliate of the Boston Red Sox...Before getting his start in professional baseball, Moore worked at Breakthru Physical Therapy in Voorhees, N.J...A native of Mount Holly, N.J., Moore graduated from Rowan (NJ) University in 2013 with a Bachelor of Science in athletic training.

MIGUEL CABRERA — Athletic Trainer

Cabrera is entering his 17th season with the Expos/Nationals organization...The longest tenured member of Washington's DSL player development staff, Cabrera joined the franchise in 2004 after serving the private sector from 2000-03...Began his professional career as a trainer's assistant for Pittsburgh from 1998-99...Resides in Santo Domingo, DOM.

TOP PROSPECT LISTS

2020 BASEBALL AMERICA TOP 30

- Carter Kieboom, INF 2. Luis Garcia, INF
- Jackson Rutledge, RHF 3.
- Wil Crowe, RHP
- Tim Cate LHP
- 5
- Drew Mendoza, 1B
- Andry Lara, RHP
- Mason Denaburg, RHP 9 Yasel Antuna INF
- 10 Seth Romero, LHP
- Tres Barrera, C
- Eddy Yean, RHP
- Jeremy De La Rosa, OF Matt Cronin, LHP
- 15. Jake Irvin, RHP
- Jackson Cluff, INI
- 17. Tyler Dyson, RHP
- 18. Reid Schaller, RHP Israel Pineda, C
- Ben Braymer, LHP 20.
- Cole Freeman 2B/0F 21
- James Bourque, RHP 22.
- Joan Adon, RHP 23.
- Jackson Tetreault RHP 24 Malvin Pena, RHP 25
- 26 Nick Banks OF
- 27. Steven Fuentes, RHP
- Jakson Reetz, C 20
- Nick Raquet, LHP 30. Jhonatan German, RHP

2020 MLBPIPELINE.COM TOP 30

- Carter Kieboom, INF
- Luis Garcia, INF 2. 3. Jackson Rutledge, RHF
- 4. Wil Crowe, RHP
- Mason Denaburg, RHP
- Tim Cate, LHP
- Drew Mendoza, 1B
- Yasel Antuna, INF Jeremy De La Rosa, OF
- Israel Pineda, C
- Matt Cronin, LHP
- Seth Romero, LHF
- 13. Reid Schaller, RHP
- Ben Braymer, LHP 14.
- Andry Lara, RHP
- Joan Adon, RHP 16.
- 17. Tres Barrera, C
- Gage Canning, OF 18.
- 19 Tyler Dyson, RHP
- Steven Fuentes, RHP 20
- 21 Malvin Pena RHP
- James Bourque, RHP
- 23. Jackson Tetreault, RHP
- Nick Banks, OF
- 25 Gilbert Lara, INF
- Cole Freeman, 2B/OF 26
- 27. Telmito Agustin, OF
- Jhonatan German, RHP
- Nick Raquet, LHP
- Justin Connell, OF

2019 BASEBALL AMERICA TOP 10

- Victor Robles, Ol
- 2. Carter Kieboom, INF Luis Garcia, INF 3
- Mason Denaburg, RHP 4.
- 5 Wil Crowe RHP 6
- Seth Romero, LHP
- 8 Sterling Sharp, RHP
- 9 Yasel Antuna INF

Tim Cate, LHP

- 10. Jake Irvin, RHP

8.

2018 BASEBALL AMERICA TOP 10

- Victor Robles, Ol 2 Juan Soto, OF
- Erick Fedde, RHP
- Carter Kieboom, SS
- Seth Romero, LHP 5.
- 6. Luis Garcia, SS
- Wil Crowe, RHP
- 8. Daniel Johnson, OF
- 9 Raudy Read C.
- Yasel Antuna, SS 10.

2017 BASEBALL AMERICA TOP 10

- Victor Robles Of 2 Frick Fedde RHP
- 3. Juan Soto, OF
- 4 Wilmer Difo, INF
- Andrew Stevenson, OF
- Koda Glover, RHP
- Luis Garcia, SS Carter Kieboom, SS
- Pedro Severino, C
- Austin Voth, RHP

2016 BASEBALL AMERICA TOP 10

- Lucas Giolito, RHF 2. Trea Turner, INF
- Victor Robles, OF 3.
- Erick Fedde, RHP 4
- Revnaldo Lopez. RHP 5
- Wilmer Difo. INF
- A.J. Cole, RHP
- 8 Andrew Stevenson, OF 9 Austin Voth, RHP
- 10. Anderson Franco, 3B

2015 BASEBALL AMERICA TOP 10

- Lucas Giolito, RHP 2. Michael A. Taylor, OF
- Reynaldo Lopez, RHP
- Frick Fedde, RHP
- 5. Steven Souza Jr., OF
- A.J. Cole, RHP
- Wilmer Difo, INF
- Drew Ward, 3B 8
- 9. Brian Goodwin, Of
- 10. Nick Pivetta, RHP

2014 BASEBALL AMERICA TOP 10

- Lucas Giolito, RHF
- 2 A.I. Cole, RHP
- 3 Brian Goodwin, OF
- 4 Matt Skole, 1B/3B 5
- Robbie Ray, LHP Sammy Solis, LHP
- Michael Taylor, OF Jake Johansen, RHP
- Nathan Karns, RHP 10. Steven Souza Jr. OF

2013 BASEBALL AMERICA TOP 10

- Anthony Rendon, 3E
- Lucas Giolito, RHP 2. Brian Goodwin, OF
- 3.
- Matt Skole, 1B/3B
- 5 Nathan Karns RHP
- 6 Christian Garcia, RHP
- Eury Perez, OF Sammy Solis, LHP
- 9 Matt Purke THP 10. Zach Walters, SS

2012 BASEBALL AMERICA TOP 10

- Bryce Harper, Ol
- 2. Anthony Rendon, 3B
- Danny Espinosa, INF
- A.J. Cole, RHP 5. Brian Goodwin, OF
- 6. Alex Meyer, RHP
- Matt Purke, LHP 8. Sammy Solis, LHP
- Derek Norris C q
- Steve Lombardozzi, INF

2011 BASEBALL AMERICA TOP 10

- Bryce Harper, OF
- 2 Derek Norris C
- 3. Danny Espinosa, SS
- 4. A.J. Cole, RHP 5 Wilson Ramos, C
- 6. Sammy Solis, LHP
- 7. Cole Kimball, RHP
- Eury Perez, OF 8. Chris Marrero, 1B Brad Peacock, RHP.

- 2010 BASEBALL AMERICA TOP 10 Stephen Strasburg, RHF
- Derek Norris, C 2.
- Drew Storen, RHP 3.
- Ian Desmond SS 4
- Danny Espinosa. INF 5
- Chris Marrero, 1B 6. Jeff Kobernus, 2B
- 8 Justin Maxwell, OF

9

Michael Burgess, OF 10. Destin Hood, OF

- 2009 BASEBALL AMERICA TOP 10
- Jordan Zimmermann, RHI
- 2. Ross Detwiler, LHP
- Chris Marrero, 1B Michael Burgess, OF
- 5. Jack McGeary, LHP
- Derek Norris, C
- 7 Destin Hood, OF
- 8 Adrian Nieto C J.P. Ramirez, OF 9.

10. Esmailyn Gonzlaez, SS

- 2008 BASEBALL AMERICA TOP 10
- Chris Marrero 1B
- 2. Ross Detwiler, LHP 3 Collin Balester, RHP
- 4 Michael Burgess, OF 5. Jack McGeary, LHP
- Josh Smoker, RHP 6. Jordan Zimmermann, RHP Justin Maxwell, OF
- 9. Colton Wilems, RHP 10. John Lannan, LHP

2007 BASEBALL AMERICA TOP 10

- Collin Balester, RH
- Chris Marrero, 1B
- Colton Wilems, RHP
- Kory Casto, 3B
- Esmailyn Gonzalez, SS Zenchry Zincolia, RHP
- Glenn Gibson, LHP
- Matt Chico, LHP
- 9 Stephen King, SS 10 lan Desmond, SS

2006 BASEBALL AMERICA TOP 10

- Ryan Zimmerman, 3B
- 2 Collin Balester, RHP
- Clint Everets, RHP
- Ian Desmond, SS
- Kory Casto, 3B
- 6. Mike Hinkley, LHP
- Bill Bray, LHP
- Larry Broadway, 1B/0F Daryl Thompson, RHP

Frank Diaz, OF

- Mike Hinkley, LHF
- 2
- 3. Ryan Church, OF
- Brendon Harris, 3B
- Daryl Thompson, RHP
- 2005 Baseball America top 10
- Larry Broadway, OF
- Clint Everts, RHP
- Bill Bray, LHP
- Darrell Rasner, RHP Kory Casto, 3B Collin Balester, RHP

MINOR LEAGUE PLAYERS

ABREIL IIIAN - RHP **OD AGE:** 19

HT: 6-2 WT: 190 BATS: R THROWS: R OBTAINED: Signed as a non-drafted free agent, Dec. 13, 2019

BORN: 6/12/00 Pepillo Salcedo, DOM

CAREER NOTES: SIGNED BY: Modesto Ulloa

W L CG SHO S۷ ΙP Н ER HB BB SO SO/9 WP BK BAA DID NOT PITCH / Signed Late

ACOSTA, JEISEL — C

THROWS: R OD AGE: 18 HT: 6-0 WT: 170 BATS: R BORN: 9/4/01 Santo Domingo, DOM

OBTAINED: Signed as a non-drafted free agent, July 2, 2018.

CAREER NOTES: 2019: Tallied 14 RBI and 15 walks in 33 games for the DSL Nationals. SIGNED BY: Modesto Ulloa

TB 2B 3B HR RBI SH SF HP OPS E AVG AR SB CS OBP DID NOT PLAY / Signed Late 2018 2019 DSL Nationals 227 33 110 15 27 36 1 Λ 1/ Λ Λ 3 15 27 328 303 631 5 MINORS TOTALS .227 119 36 0 0 27 .328 .303 .631

ADON, JOAN — RHP

OD AGE: 21 HT: 6-2 WT: 185 BATS: R THROWS: R BORN: 8/12/98 Santo Domingo, DOM

OBTAINED: Signed as a non-drafted free agent, July 2, 2016.

CAREER NOTES: 2020: Enters the season rated as the No. 23 prospect in Washington's system by Baseball America and the No. 16 prospect by MLBPipeline.com. 2019: His 11 wins were tied for most among Nationals farmhands, while ranking tied for second among South Atlantic League hurlers...Allowed three earned runs or fewer in 19 of 22 appearances (21 starts)...Entered the season rated as the No. 12 prospect in Washington's system by Baseball America. SIGNED BY: Pablo Arias

YEAR	CLUB	W	L	ERA	G	GS	CG	SHO	SV	IP	Н	R	ER	HR	НВ	BB	SO	SO/9	WP	BK	BAA
2016									DID	NOT PITCH	l / Signe	d Late									
2017	DSL Nationals	2	1	3.54	13	0	0	0	1	28.0	24	13	11	1	6	9	31	10.0	7	0	.240
2018	GCL Nationals	2	0	2.29	13	0	0	0	2	19.2	20	16	5	0	6	13	29	13.3	1	1	.250
	Auburn	1	1	7.36	7	0	0	0	0	11.0	13	10	9	2	3	9	11	9.0	4	0	.310
2019	Hagerstown	11	3	3.86	22	21	0	0	0	105.0	93	47	45	8	8	44	90	7.7	13	1	.237
MINO	RS TOTALS	16	5	3.85	55	21	0	0	3	163.2	150	86	70	11	23	75	161	8.9	25	2	.244

AGUSTIN, TELMITO - OF

OD AGE: 23 HT: 5-10 BATS: L THROWS: L BORN: 10/9/96 Charlotte Amalie, U.S. Virgin Islands WT: 160

OBTAINED: Signed as a non-drafted free agent, Oct. 10, 2013.

CAREER NOTES: 2020: Enters the season rated as the No. 27 prospect in Washington's system by MLBPipeline.com. 2019: Recorded 19 doubles, three triples, nine home runs and 42 RBI in his first full season at Single-A Potomac...Entered the season rated as the No. 14 prospect in Washington's system by Baseball America and the No. 12 prospect by MLBPipeline.com. 2018: Hit .273 with 12 doubles, three triples, six homers, 35 RBI, 25 walks and 38 runs scored in 81 games between Single-A Potomac and short-season Single-A Auburn...Entered the season rated as the No. 25 prospect by Baseball America and the No. 28 prospect in Washington's system by MLB.com. 2017: Appeared in a career-high 113 games, setting career marks in nearly every offensive category along the way... Entered the season rated as the No. 28 prospect in Washington's system, per Baseball America and the No. 26 prospect per MLB.com. 2016: Tied for fourth on the club with a career-high five home runs. 2015: Was named an MiLB.com Organization All-Star...Made his domestic debut...Hit .344 with nine doubles, four triples, one home run, 22 RBI, 10 stolen bases and 18 runs scored in 45 games between GCL and short-season Single-A Auburn. SIGNED BY: Miguel Richardson

YEAR	CLUB	AVG	G	AB	R	Н	TB	2B	3B	HR	RBI	SH	SF	HP	BB	SO	SB	CS	OBP	SLG	OPS	Ε
2013								DI	D NOT I	PLAY / S	Signed I	Late										
2014	DSL Nationals	.300	60	220	56	66	109	14	10	3	41	4	5	6	40	47	25	7	.413	.495	.908	8
2015	GCL Nationals	.331	38	130	13	43	58	8	2	1	18	1	1	0	9	17	9	2	.371	.446	.817	3
	Auburn	.400	7	30	5	12	17	1	2	0	4	1	0	0	1	5	1	1	.419	.567	.986	1
2016	Hagerstown	.265	72	238	35	63	92	12	1	5	30	3	2	0	16	71	14	9	.309	.387	.695	5
	GCL Nationals	.000	1	4	0	0	0	0	0	0	0	0	0	0	0	2	0	0	.000	.000	.000	0
2017	Potomac	.206	33	102	12	21	28	4	0	1	14	5	0	1	6	27	3	2	.275	.257	.532	2
	Hagerstown	.277	80	296	45	82	135	18	4	9	37	3	2	1	13	74	9	4	.456	.308	.764	6
2018	Potomac	.302	63	205	31	62	93	10	3	5	30	2	3	3	20	43	7	3	.368	.454	.822	4
	Auburn	.186	18	70	7	13	18	2	0	1	5	0	1	1	5	20	1	0	.247	.257	.504	2
2019	Potomac	.236	112	394	39	93	145	19	3	9	42	3	4	1	30	107	9	6	.289	.368	.657	5
MINO	RS TOTALS	.269	484	1689	243	455	695	88	25	34	221	22	18	13	140	413	78	34	.327	.411	.738	32

OBTAINED: Signed as a non-drafted free agent, July 2, 2014.

CAREER NOTES: 2019: Tossed his first career complete game on Aug. 24 at Delmarva (7.0 IP, H, ER, 2 BB, 6 SO)...Ranked among Nationals farmhands in games started (14th, 25) and strikeouts (5th, 117)...Entered the season rated as the No. 26 prospect in Washington's system by Baseball America and the No. 25 prospect by MLBPipeline. com. 2018: Led the Hagerstown Suns and ranked tied for sixth in the South Atlantic League with a career-high 23 starts. 2017: His 3.04 ERA between the GCL Nationals and short-season Single-A Auburn was the best in Washington's system among qualified pitchers. SIGNED BY: Eduardo Rosario

YEAR	CLUB	W	L	ERA	G	GS	CG	SHO	SV	IP	Н	R	ER	HR	HB	BB	SO	SO/9	WP	BK	BAA
2014									DID	NOT PITCH	l / Signe	ed Late									
2015	DSL Nationals	0	5	3.98	14	14	0	0	0	54.1	48	37	24	2	13	33	50	8.3	16	0	.236
2016	GCL Nationals	0	3	5.21	7	4	0	0	0	19.0	21	15	11	1	4	14	12	5.7	8	0	.292
2017	Auburn	0	1	5.63	2	2	0	0	0	8.0	11	6	5	0	0	6	6	6.8	1	0	.367
	GCL Nationals	3	1	2.55	9	6	0	0	0	42.1	29	15	12	3	1	14	43	9.1	5	0	.192
2018	Hagerstown	4	8	5.32	23	23	0	0	0	118.1	135	86	70	21	14	44	80	6.1	13	1	.290
2019	Hagerstown	5	12	5.28	25	25	1	0	0	122.2	128	81	72	17	13	54	117	8.6	24	0	.271
MINOF	RS TOTALS	12	30	4.79	80	74	1	0	0	364.2	372	240	194	44	45	165	308	7.6	67	1	.267

ALDONIS, PABLO — LHP

OD AGE: 18 HT: 6-1 WT: 160 BATS: L THROWS: L BORN: 3/21/02 Tamayo, DOM

OBTAINED: Signed as a non-drafted free agent, July 2, 2019.

CAREER NOTES: SIGNED BY: Modesto Ulloa

 YEAR CLUB
 W L
 ERA
 G
 GS
 CG
 SHO
 SV
 IP
 H
 R
 ER
 HR
 HB
 BB
 SO
 SO/9
 WP
 BK
 BAA

 2019
 DID NOT PITCH / Signed Late

ALU, JAKE—INF

OD AGE: 22 HT: 5-10 WT: 275 BATS: L THROWS: R BORN: 4/6/97 Hamilton, NJ SCHOOL: Boston College

OBTAINED: Selected in the 24th round of the 2019 First-Year Player Draft.

CAREER NOTES: 2019: Ranked among short-season Single-A Auburn batters in RBI (1st, 25), triples (3rd, 2), stolen bases (T4th, 3), total bases (T5th, 49), hits (7th, 37) and doubles (10th, 5). COLLEGE: Hit .343 (81-for-236) with 18 doubles, one triple, four homers, 40 RBI and 51 runs scored for the Eagles...Named to the 2019 Third Team All-ACC Team. HIGH SCHOOL: Set the PDS record for career hits, recording his 100th on April 28, 2015. SIGNED BY: John Malzone

YEAR CLUB	AVG	G	AB	R	Н	TB	2B	3B	HR	RBI	SH	SF	HP	BB	SO	SB	CS	OBP	SLG	OPS	E
2019 Auburn	.257	45	144	13	37	49	5	2	1	25	0	1	0	7	32	3	1	.289	.340	.630	5
MINORS TOTALS	.257	45	144	13	37	49	5	2	1	25	0	1	0	7	32	3	1	.289	.340	.630	- 5

 AMOROSO, THONY — RHP

 OD AGE:
 21
 HT:
 6-0
 WT:
 154
 BATS:
 R
 THROWS:
 R
 BORN:
 8/2/98 Caracas, VEN

OBTAINED: Signed as a non-drafted free agent, July 2, 2016.

CAREER NOTES: 2019: Allowed one unearmed run across 11.2 innings pitched, striking out 14 batters against three walks in seven relief appearances between the DSL and GCL Nationals. 2018: Ranked tied for sixth in the Dominican Summer League with seven saves. SIGNED BY: Juan Munoz

YEAR	CLUB	W	L	ERA	G	GS	CG	SHO	SV	IP	Н	R	ER	HR	HB	BB	SO	SO/9	WP	BK	BAA
2016									DID I	NOT PITCH	/ Signe	d Late									
2017	DSL Nationals																14	6.7	5	0	.293
2018	DSL Nationals	2	0	3.07	16	0	0	0	7	29.1	18	11	10	0	4	21	38	11.7	6	0	.188
2019	GCL Nationals	0	0	0.00	3	0	0	0	2	4.2	2	1	0	0	1	2	5	9.6	0	0	.125
	DSL Nationals	0	0	0.00	4	0	0	0	0	7.0	2	0	0	0	2	1	9	11.6	1	0	.091
MINO	DC TOTAL C	3	1	2 72	38	Λ	Λ	Λ	10	50.2	11	27	10	1	Q	38	66	0.06	12		211

AMPARO, YEURI — OF

OD AGE: 18 HT: 6-2 WT: 170 BATS: R THROWS: R BORN: 9/25/01 Hato Mayor, DOM

OBTAINED: Signed as a non-drafted free agent, July 2, 2018.

G	AKEE	K MUIES:	ZU I J:	Recorded	a seas	uii-iiigii	IUUI IIII	2 on was	3. IJ VS	. DOL U	alullia	is blue.	Iaiiie	1199	itais	111 13 6	шешри	5 (00.0	/0). •	SIUNEL	DI: IVIC	Juesto Oi	ilua	
ΥI	EAR	CLUB		AVG	G	AB	R	Н	TB	2B	3B	HR	RBI	SH	SF	HP	BB	SO	SB	CS	OBP	SLG	OPS	E
20	018									DII	D NOT F	LAY / S	igned L	ate										_
20	019	DSL Nation	nals	.195	45	154	21	30	34	4	0	0	6	1	0	5	15	42	13	2	.287	.221	.508	8
M	INNR	2 IATOT 2		195	45	154	21	30	34	4	0	0	6	1	0	5	15	42	13	2	287	221	508	- 8

ANTUNA, YASEL — INF

OD AGE: 20 HT: 6-0 WT: 170 BATS: S THROWS: R BORN: 10/26/99 Peravia, DOM

OBTAINED: Signed as a non-drafted free agent, July 2, 2016.

CAREER NOTES: 2020: Enters the season rated as the No. 9 prospect in Washington's system by Baseball America and the No. 8 prospect by MLBPipeline.com. 2019: Was placed on the 7-Day Injured List on April 4...Appeared in three games while on a rehab assignment with the GCL Nationals...Entered the season rated by Baseball America as Washington's No. 9 prospect and by MLBPipeline.com as Washington's No. 7 prospect. 2018: Spenth is first full professional season at Single-A Hagerstown...Played shortstop (67 G) and second base (9 G)...Entered the season as the No. 10 prospect in Washington's system, according to Baseball America and the No. 8 prospect by MLB.com. 2017: Ranked third among Nationals farmhands and just outside of the top 10 in the GCL in batting average (14th, 301)...Split time between shortstop (20 starts) and third base (15 starts)...Was the fourth-youngest position player in the GCL....Entered the season rated as the No. 25 prospect in Washington's system, per Baseball America and the No. 19 prospect per MLB.com. 2016: Was ranked as the No. 14 prospect in the 2016 international signing class by Baseball America and MLB.com. SIGNED BY: Pablo Arias

YEAR	CLUB	AVG	G	AB	R	Н	TB	2B	3B	HR	RBI	SH	SF	HP	BB	SO	SB	CS	OBP	SLG	OPS	E
2016								DII	I TON C	PLAY / S	igned L	ate										
2017	GCL Nationals	.301	48	173	25	52	69	8	3	1	17	0	2	1	23	29	5	5	.382	.399	.781	26
2018	Hagerstown	.220	87	323	44	71	107	14	2	6	27	0	4	3	32	79	8	7	.293	.331	.624	29
2019	GCL Nationals	.167	3	6	1	1	1	0	0	0	0	0	0	0	2	1	0	0	.375	.167	.542	0
MINOF	RS TOTALS	.247	138	502	70	124	177	22	5	7	44	0	6	4	57	109	13	12	.325	.353	.678	55

ARIAS, ANDRY —)F																				
OD AGE: 19 HT	6-3 W	T: 180	BATS	: L	THROV	/S : L	B0	RN: 6/	19/00 \$	San Cris	stobal	, DOM									
OBTAINED: Signed																					
CAREER NOTES: 2	119 : Appear	ed in 32	games fo	or the G	CL Nati	onals, co	ollectin	g four o	loubles	, three	home	rs, 10	RBI ar	nd seve	n stole	n base	s. SI (ENED BY	: Pablo	Arias	
YEAR CLUB	AVG	G	AB	R	Н	TB	2B	3B	HR	RBI	SH	SF	HP	BB	SO	SB	CS	OBP	SLG	OPS	E
2017							DII	O NOT F	PLAY / S	igned L	.ate										
2018 DSL Nationa	ıls .270	61	226	33	61	93	9	7	3	40	0	4	6	28	48	3	3	.360	.412	.771	9
2019 GCL Nation	als .195	32	113	19	22	35	4	0	3	10	0	0	2	19	39	7	0	.321	.310	.631	2
MINORS TOTALS	.245	93	339	52	83	128	13	7	6	50	0	4	8	47	87	10	3	.347	.378	.724	11
ARIAS, YANIEL —	RHP																				

OD AGE: 17 HT: 6-2

WT: 193 BATS: R THROWS: R BORN: 07/2/02 Licey, DOM OBTAINED: Signed as a non-drafted free agent, Oct. 2, 2019.

CAREER NOTES: SIGNED BY: Modesto Ulloa

YEAR CLUB GS CG SHO SV ΙP ER HR HB BB SO SO/9 WP BK BAA DID NOT PITCH / Signed Late

ARRUDA, J.T. - INF

HT: 5-10 WT: 180 BATS: L THROWS: R BORN: 10/20/97 Clovis, CA SCHOOL: Fresno State University (CA) OD AGE: 22

OBTAINED: Selected in the 11th round of the 2019 First-Year Player Draft.

CAREER NOTES: 2019: Led short-season Single-A Auburn in nearly every offensive category with a .245 AVG, .351 OBP, .347 SLG, .698 OPS, five triples, 30 walks, and 15 extra-base hits while he tied for first in hits (48), doubles (10) and total bases (68)...Also ranked second on the team with six stolen bases while his 20 RBI were tied for second and his 22 runs scored were tied for third. COLLEGE: Hit .338 (72-for-213) with 11 doubles, three triples, eight home runs, 39 RBI and four steals during his redshirt sophomore season... Started all 54 games for the Bulldogs as a redshirt freshman, one of only two 'Dogs to start every game. SIGNED BY: Bryan Byrne

YEAR CLUB	AVG	G	AB	R	Н	TB	2B	3B	HR	RBI	SH	SF	HP	BB	SO	SB	CS	OBP	SLG	OPS	E
2019 Auburn	.245	61	196	22	48	68	10	5	0	20	1	0	2	30	50	6	3	.351	.347	.698	8
MINORS TOTALS	.245	61	196	22	48	68	10	5	0	20	1	0	2	30	50	6	3	.351	.347	.698	8

ATENCIO, JOSE — RHP

OD AGE: 18 HT: 5-11 WT: 165 BATS: R THROWS: R BORN: 9/18/01 Maracaibo, VEN

OBTAINED: Signed as a non-drafted free agent, July 2, 2018.

CAREER NOTES: SIGNED BY: Ronald Morillo

YEAR CLUB	W	L	ERA	G	GS	CG	SHO	SV	IP	Н	R	ER	HR	HB	BB	S0	SO/9	WP	BK	BAA
2018								DID N	OT PITCH A	' Signed	l Late									
2019 DSL Nationals	0	0	27.00	1	0	0	0	0	0.1	1	1	1	0	0	0	1	27.0	0	0	.500
MINORS TOTALS	0	0	27.00	1	0	0	0	0	0.1	1	1	1	0	0	0	1	27.0	0	0	.500

BAEZ, JOAN — RHP

THROWS: R BORN: 12/26/94 San Cristobal DOM OD AGE: 25 HT: 6-3 WT: 190 BATS: R

OBTAINED: Signed as a non-drafted free agent, April 25, 2014.

CAREER NOTES: 2019: In 46 relief appearances between Double-A Harrisburg and Triple-A Fresno, went 4-3 with a 3.39 ERA (24 ER/63.2 IP)...Recorded five saves in six opportunities for the Senators. 2018: Ranked eighth among qualified Nationals farmhands with a 3.79 ERA, while his 11 wins were tied for third...Led Potomac and ranked fifth in the Carolina League with 25 starts...Also led the club with 101 strikeouts...Entered the season rated as the No. 27 prospect by Baseball America and the No. 29 prospect in Washington's system by MLB.com...Following the season, went 2-0 with a 2.57 ERA in 12 games for Aguilas Cibaenas of the Dominican Winter League. 2017: Went 6-8 with a 3.42 ERA in 21 games (20 starts) between Single-A Potomac and the GCL Nationals...Entered the season rated as the No. 29 prospect in Washington's system, per Baseball America and the No. 20 prospect per MLB.com...Baseball America also cited him as having the "Best Curveball" in Washington's system. 2016: Ranked among Nationals farmhands in ERA (8th, 3.94) and strikeouts (5th, 119)...Led the Hagerstown Suns and posted career highs in many categories, including games started (27), innings pitched (125.2), strikeouts (119)...Tied for the club lead with nine wins...From Aug. 2 to the end of the season, went 3-0 with a 2.19 ERA (9 ER/37.0 IP) in seven starts...Entered the season rated as the No. 18 prospect in Washington's system, per Baseball America and MLB.com. 2014: Moved from the DSL Nationals to the GCL in early Aug....Was named DSL mid-season All-Star. SIGNED BY: Modesto Ulloa

YEAR	CLUB	W	L	ERA	G	GS	CG	SHO	SV	IP	Н	R	ER	HR	HB	BB	SO	SO/9	WP	BK	BAA
2014	DSL Nationals	4	1	1.15	11	11	0	0	0	54.2	33	16	7	1	4	17	49	8.1	5	0	.168
	GCL Nationals	1	3	3.78	4	3	0	0	0	16.2	18	13	7	2	1	3	12	6.5	3	0	.254
2015	Hagerstown	0	1	11.32	3	3	0	0	0	10.1	13	13	13	1	1	6	6	5.2	2	1	.295
	GCL Nationals	1	3	2.13	9	9	0	0	0	42.1	31	11	10	0	0	19	42	8.9	7	0	.211
	Auburn	2	2	7.13	5	5	0	0	0	17.2	21	14	14	0	2	14	17	8.7	1	1	.313
2016	Hagerstown	9	7	3.94	27	27	0	0	0	125.2	120	66	55	5	11	64	119	8.5	21	1	.258
2017	Potomac	4	8	3.87	17	17	1	0	0	79.0	64	45	34	3	8	66	65	7.4	16	1	.229
	GCL Nationals	2	0	1.47	4	3	0	0	0	18.1	9	4	3	0	2	5	23	11.3	2	0	.150
2018	Potomac	9	9	3.79	25	25	0	0	0	123.1	104	61	52	9	8	69	101	7.4	12	0	.231
2019	Harrisburg	3	1	2.35	22	0	0	0	5	30.2	23	10	8	2	2	12	32	9.4	1	0	.200
	Fresno	1	2	4.36	24	0	0	0	0	33.0	32	20	16	4	0	20	18	4.9	5	0	.258
MINO	RS TOTALS	36	37	3.57	151	103	1	0	5	551.2	468	273	219	27	39	295	484	7.9	75	4	.232

BANKS, NICK — OF OD AGE: 25 HT: 6-0

WT: 215 BATS: L THROWS: L

BORN: 11/18/94 Tomball, TX

SCHOOL: Texas A&M University

OBTAINED: Selected in the fourth round of the 2016 First-Year Player Draft.

CAREER NOTES: 2020: Enters the season rated as the No. 26 prospect in Washington's system by Baseball America and the No. 24 prospect by MLBPipeline.com. 2019: Named a mid-season Carolina League All-Star...Awarded the Carolina League All-Star Game Top Star, going 3-for-4 with a go-ahead three-run homer in the eighth inning... Reached base safely in 17 straight games from April 25- May 19, batting .342 with seven doubles two home runs and seven RBI...His 33 doubles were tied for second most in the Nationals system...Promoted to Double-A Harrisburg on July 10 and hit .288 in 45 games. 2018: Began the season with Single-A Hagerstown before being promoted to Single-A Potomac on June 21...Was named a South Atlantic League mid-season All-Star. 2017: Ranked among Hagerstown hitters in hits (3rd, 111), doubles (3rd, 24) and RBI (3rd, 58)...Entered the season rated as the No. 8 prospect in Washington's system per MLB.com. 2016: Reported to short-season Single-A Auburn following the 2016 Draft...Earned New York-Penn League All-Star honors...Led Auburn in RBI (19), ranked second on the club in hits (64) and tied for fourth in doubles (8). COLLEGE: Hit .289 (66-for-288) with 13 doubles, three triples, nine home runs, 49 RBI, 22 walks, seven stolen bases and 47 runs scored during his junior season at Texas A&M...Was named MVP of the 2016 SEC Tournament and helped the Aggies as they advanced to the Super Regionals of the NCAA Tournament...As a sophomore in 2015, earned American Baseball Coaches Association third-team All-America honors and was named second-team All-SEC...He ranked fourth in the SEC in batting average (.364), fifth in on-base percentage (.450) and sixth in hits (87). SIGNED 8Y: Twe Wilt

porou	itago (i roo) ana o		10 (01)		,																	
YEAR	CLUB	AVG	G	AB	R	Н	TB	2B	3B	HR	RBI	SH	SF	HP	BB	SO	SB	CS	OBP	SLG	OPS	E
2016	Auburn	.277	60	231	18	64	74	8	1	0	19	4	2	1	11	37	7	2	.310	.320	.631	3
2017	Hagerstown	.252	122	440	52	111	164	24	4	7	58	5	4	3	31	90	14	7	.303	.373	.676	1
2018	Hagerstown	.260	56	200	25	52	79	9	0	6	27	0	1	1	13	45	10	4	.307	.395	.702	1
	Potomac	.263	64	232	27	61	88	11	2	4	30	1	3	3	14	52	1	0	.310	.379	.689	0
2019	Potomac	.271	69	280	41	76	124	21	0	9	35	1	0	4	19	54	2	2	.327	.443	.770	0
	Harrisburg	.288	45	156	19	45	64	12	2	1	21	0	0	2	15	41	6	0	.358	.410	.769	1
MINO	RS TOTALS	.266	416	1539	182	409	593	85	9	27	190	11	10	14	103	319	40	15	.316	.385	.701	6

BARTOW, FRANKIE — RH

OD AGE: 23 HT: 6-3 WT: 180 BATS: R THROWS: R
OBTAINED: Selected in the 11th round of the 2018 First-Year Player Draft.

BATS: R THROWS: R BORN: 2/26/97 Miami, FL SCHOOL: University of Miami (FL)

CAREER NOTES: 2019: Went 2-2 with 10 saves and a 1.86 ERA (11 ER/53.1 IP) in 37 appearances for Single-A Potomac...The 10 saves were third most among Nationals farmhands. 2018: Reported to short-season Single-A Auburn before being promoted to Single-A Hagerstown on June 27. COLLEGE: Went 5-0 with a 3.12 ERA (14 ER/40.0 IP) with 32 strikeouts against 14 walks in his junior season at Miami. SIGNED BY: Alex Morales

YEAR	CLUB	W	L	ERA	G	GS	CG	SHO	SV	IP	Н	R	ER	HR	HB	BB	SO	SO/9	WP	BK	BAA
2018	Auburn	1	0	0.00	2	0	0	0	0	4.0	0	0	0	0	0	0	3	6.8	0	0	.000
	Hagerstown	3	2	5.32	15	0	0	0	3	23.2	29	15	14	4	1	2	15	5.7	0	0	.309
2019	Potomac	2	2	1.86	37	0	0	0	10	53.1	41	13	11	2	2	16	33	5.6	3	0	.215
MINO	RS TOTALS	6	4	2.78	54	0	0	0	13	81.0	70	28	25	6	3	18	51	5.7	3	0	.236

BASANTA, DELKIS — OF

OD AGE: 18 HT: 6-3 WT: 175 BATS: R THROWS

BATS: R THROWS: R BORN: 2/4/02 EI Tigre, VEN

OBTAINED: Signed as a non-drafted free agent, July 2, 2018.

CAREER NOTES: 2019: Went 3-for-6 with two doubles, one triple, five RBI and four runs scored on July 11 at DSL Orioles 2. SIGNED BY: Salvador Donadelli

YEAR CLUB	AVG	G	AB	R	Н	TB	2B	3B	HR	RBI	SH	SF	HP	BB	SO	SB	CS	OBP	SLG	OPS	Ē
2018							DI	D NOT F	PLAY / S	Signed L	.ate										$\overline{}$
2019 DSL Nationals	.130	27	77	10	10	16	4	1	0	8	0	1	1	4	18	0	0	.181	.208	.389	1
MINORS TOTALS	.130	27	77	10	10	16	4	1	0	8	0	1	1	4	18	0	0	.181	.208	.389	$\overline{1}$

.255

n .267 .222 .489 n

Λ

n n

> .356

Λ

.354 .609

BAIITISTA RAFAFI — DE OD AGE: 27 **HT**: 6-2 WT: 194 BATS: R THROWS: R BORN: 3/8/93 Santo Domingo, DOM

OBTAINED: Signed as a non-drafted free agent, Jan. 3, 2012.

CAREER NOTES: 2019: Recorded his first career multi-homer game on June 26 vs. Williamsport. 2018: Suffered a season-ending knee injury on May 17. 2017: Began the season with Triple-A Syracuse before being summoned to the Major Leagues on April 29... Recorded first MLB hit, May 6 at Philadelphia... Enjoyed three stints with the Nationals in 2017...Appeared in right field (11 G/4 GS), center field (1 G) and left field (1 G)...Hit .259 with 11 doubles, two triples, 14 RBI, 14 walks, and 30 runs scored in 56 MiLB games...Appeared in 18 games for Gigantes del Cibao of the Dominican Winter League (.174, 3B, 3 RBI, 6 SB). 2016: Spent the entire season at Double-A Harrisburg...Set career-highs in nearly every offensive category...Recipient of the third-annual "Bob Boone Award"...Led the Eastern League in hits (153) while his 56 stolen bases tied for the most in Minor League Baseball...Ranked eighth among Nationals farmhands with a .282 batting average...Named Eastern League Player of the Week on Sept. 4. 2015: Hit .275 with 10 doubles, two triples, one homer, 14 RBI, 26 stolen bases and 32 runs scored in 66 games...Ranked tied for eighth in the Carolina League with 23 stolen bases... His 26 SB ranked fourth among Nationals farmhands. 2014: In his first full professional season, his 69 stolen bases ranked third in all of Minor League Baseball...Led the South Atlantic League in runs scored (97). 2013: Spent the entire season with the GCL Nationals...Led all qualified Nationals Minor Leaguers and was sixth among Gulf Coast League hitters with a .322 batting average... Also ranked among GCL hitters in runs scored (1st, 44), stolen bases (T1st, 26), hits (2nd, 65), and on-base percentage (7th, .400). 2012: In his first professional season, led the Dominican Summer League with 47 stolen bases. SIGNED BY: Pablo Arias

YEAR CLUB ΔR TR 2B 3B HR RBI SH SF CS OBP SLG NPS F .395 2012 DSL Nationals .815 **GCL Nationals** .322 .400 .391 Hagerstown Potomac .272 .318 .325 .643 GCL Nationals .313 .500 .813 .313 Auhurn n n n Harrisburg .282 .344 .341 .685 .250 Syracuse n .313 .222 .160 .382 Washington .160 GCL Nationals n Washington nnn ĥ Λ Λ N n Λ Λ Λ Λ nnn nnn nnn Harrisburg .200 .311 .111

BEASLEY, DYLAN — RHP

Syracuse

Hagerstown

Harrisburg

MINORS TOTALS

MIR TOTALS

Auburn .366 .395 .463

.208

n n n n

.285

n n n n n

BORN: 12/2/97 Rome, GA BATS- R HT- 6-5 WT- 205 THROWS: R OBTAINED: Selected in the 32nd round of the 2019 First-Year Player Draft.

SCHOOL: Berry College (GA)

n

n

CAREER NOTES: 2019: Made 11 appearances out of the bullpen between the GCL Nationals and short-season Single-A Auburn. COLLEGE: Pitched to a 4.63 ERA (29 ER/56.1 IP) while going 5-0 and registering one complete game in 11 appearances (10 starts)...Led his team with 48 strikeouts...Slashed .313/.383/.435 at the plate while ranking third among Vikings' batters with 34 RBI and 12 extra-base hits (9 2B, 2 3B, HR)...Was a member of Berry College's first SAA Championship team in 2018, having appeared in all 42 games (13 as a pitcher). SIGNED BY: Eric Robinson

in an in games (10 as	o a pico	1017.			0 110011															
YEAR CLUB	W	L	ERA	G	GS	CG	SHO	SV	IP	Н	R	ER	HR	HB	BB	SO	SO/9	WP	BK	BAA
2019 GCL Nationals	0	0	3.00	7	0	0	0	1	12.0	11	5	4	1	1	4	8	6.0	2	0	.256
Auburn	1	0	0.00	4	0	0	0	0	6.0	5	0	0	0	0	1	5	7.5	0	0	.227
MINORS TOTALS	1	0	2.00	11	0	0	0	1	18.0	16	5	4	1	1	5	13	6.5	2	0	.246

BERRIOS, ALLAN -- C

THROWS: R BORN: 8/9/97 Mayaguez, PR SCHOOL: Western Oklahoma State College OD AGE: 22 HT: 5-10 WT: 180 BATS: R

OBTAINED: Selected in the 22nd round of the 2019 First-Year Player Draft.

CAREER NOTES: 2019: Reported to the GCL Nationals following the 2019 First-Year Player Draft. COLLEGE: Hit .427 with 12 home runs, 58 RBI, 72 runs scored and 17 stolen

bases in 2019...In 2018, hit .295 with 10 home runs, 38 RBI, 37 runs and six steals. SIGNED BY: Jerad Head

YEAR CLUB	AVG	G	AB	R	Н	TB	2B	3B	HR	RBI	SH	SF	HP	BB	SO	SB	CS	OBP	SLG	OPS	E
2019 GCL Nationals	.237	12	38	7	9	11	2	0	0	2	1	0	1	4	6	1	0	.326	.289	.615	1
MINORS TOTALS	.237	12	38	7	9	11	2	0	0	2	1	0	1	4	6	1	0	.326	.289	.615	1

BICHETTE. DANTE - INF THROWS: R OD AGE: 27 HT: 6-1 WT: 210 BATS: R BORN: 9/26/92 Orlando, FL SCHOOL: Orangewood Christian Maitland (FL) OBTAINED: Signed as a Minor League free agent, June 7, 2019. CAREER NOTES: 2019: Played his third full season at Double-A and his first in Washington's system. 2016: Spent the full season at Double-A Trenton, batting .243 (89-for-367) with 45 runs, 19 doubles, nine home runs, 49 RBI and 53 walks in 114 games...Split time between first base (57 G/55 GS) and third base (41 G/38 GS)...Recorded his first career multi-home run game on Aug. 29 at New Hampshire (4-for-5, 2B, 2 HR, 3 RBI). 2014: Led Tampa in RBI (64), doubles (27) and total bases (165)...Recorded a league-leading 20-game hitting streak from June 25-July 18, batting .329 (26-for-79) with 12 runs, nine doubles, one homer, 10 walks and 15 RBI during that span. 2013: Entered the season ranked No. 9 among Yankees prospects by MLB.com. 2012: Led South Atlantic League third basemen in chances (336), putouts (85) and assists (230). 2011: Selected by the New York Yankees in the second round of the 2011 First-Year Player Draft... His father, Dante Bichette, was drafted by the California Angels in 1984 and played in the Majors until 2001 when he ended his career with the Boston Red Sox...His brother, Bo Bichette, plays for the Toronto Blue Jays. SIGNED BY: Jeff Deardorff (NYY) RBI SH SF YEAR CILIB AVG AB TR 2B 3B HR SN SB NRP Ε .505 .951 2011 GCL Yankees .342 67 41 .446 52 196 17 47 250 Staten Island 143 2 7 1 1 4 0 0 1 1 n 0 0 2 0 1 .571 821 0 0 0 4 .322 2012 Charleston .248 122 471 67 117 156 24 3 3 46 7 44 94 3 .331 .653 21 47 144 0 2 0 .292 .331 2013 Charleston 214 114 435 93 16 61 6 43 119 623 18 1 1 2014 Tampa .271 109 402 56 109 165 27 9 64 n 5 3 50 90 1 3 .352 .410 763 11 Trenton .224 18 67 15 21 3 0 1 4 0 1 6 11 0 0 .297 .313 .611 1 2015 223 45 157 12 35 47 7 15 n n 2 12 31 n 1 287 299 .586 2 Tampa 1 1 Trenton .228 67 254 15 58 81 11 3 2 32 0 3 1 13 48 0 0 .266 .319 .585 8 2016 367 89 49 0 3 4 1 .342 .715 9 Trenton .243 114 45 137 19 9 53 81 4 .373 2017 Trenton .262 72 244 27 64 86 8 4 33 n n 35 49 n 1 352 352 .705 2018 DID NOT PLAY .297 2019 Harrisburg 73 256 31 76 103 13 2 33 19 38 402 750 MINORS TOTALS .254 788 2856 341 724 1043 145 18 385 36 306 604 .331 .365 .696 94 46 BLANCO, MIRTON - RHP BATS: R THROWS: R HT: 6-5 WT: 181 BORN: 7/10/02 Caracas, VEN **OD AGE: 17** OBTAINED: Signed as a non-drafted free agent, July 11, 2018. CAREER NOTES: SIGNED BY: German Robles YEAR CLUB SHO SV ΙP HR ΗВ BB SO SO/9 WF BAA CG Н ER BK DID NOT PITCH / Signed Late **DSI Nationals** 0 0 19 2019 4.71 0 28.2 15 0 36 8.5 8 0 .175 MINORS TOTALS 471 28.2 19 36 27 .175 0 17 0 BOCKO, JORDAN — RHP BORN: 1/10/97 Laguna Niguel, CA OD AGE: 23 HT: 5-11 WT: 195 BATS: R THRNWS- R SCHOOL: University of California-Irvine OBTAINED: Selected in the 28th round of the 2019 First-Year Player Draft. CAREER NOTES: 2019: Went 1-1 with a 1.96 ERA (5 ER/23.0 IP) in 12 outings with short-season Single-A Auburn. COLLEGE: Went 4-1 with one save, a 5.91 ERA (23 ER/35.0 SIGNED BY: Ben Gallo IP) and 42 strikeouts in 23 games (one start) during his senior season. YEAR CLUB SV ΙP ERA GS CG SHO HB BB SU BK RΔΔ 2019 Auburn 1 96 n 4.3 200 U 0 MINORS TOTALS 1.96 0 16 4.3 .200 BRINLEY, RYAN - RHP HT: 6-1 WT: 200 BATS: L THROWS: R BORN: 4/9/93 Georgetown, TX SCHOOL: Sam Houston (TX) State University OBTAINED: Selected in the 27th round of the 2015 First-Year Player Draft. CAREER NOTES: 2018: Entered the season cited by Baseball America as having the "Best Changeup" in Washington's system. 2017: Named an Eastern League mid-season All-Star...Ranked fifth among Nationals farmhands with seven saves...Struck out a career-high 40 batters. 2016: Ranked second in Washington's system with 16 saves... Despite pitching in just 32 games with Potomac, his 16 saves ranked third in the Carolina League...Began the season with Single-A Potomac before being promoted to Double-A Harrisburg in late June...Returned to Potomac in early Aug....Was cited by Baseball America as having the "Best Changeup" in the Carolina League...Following the season, went 1-1 with a 2.53 ERA in nine games for the Glendale Desert Dogs of the Arizona Fall League. 2015: Reported to the Gulf Coast League following the 2015 Draft...Saw action in 21 games across three levels of Washington's system. COLLEGE: Served as the closer in 2015...Went 3-2 with eight saves and a 2.74 ERA in 21 games/four starts... Posted 36 strikeouts against just 10 walks...In 24.1 innings pitched and 17 relief appearances, did not allow a run and fanned 27 batters with just five walks...The pitcher/ catcher transferred to Sam Houston State from Temple (TX) Junior College. SIGNED BY: Tyler Wilt YEAR CLUB CG SHO S۷ SO/9 BAA ERA BB SO GCL Nationals 2015 n 2 0 n n n 286 Λ 2 ۸ n 2 N 10 Λ 184 Auburn 0.87 n Λ Λ 10 1 1 1 0 8.7 1 1 2 1.89 11 0 0 0 1 19.0 22 10 4 1 1 1 6 2.8 0 0 .278 Hagerstown 2016 4 1 1.37 32 0 0 16 39.1 28 7 6 0 7 34 7.8 0 0 .196 Potomac 0 1 Harrisburg 0 2 11.12 8 0 0 0 0 11.1 14 14 5 2 2 Δ 3.2 1 0 .362 2017 Harrisburg 4 4 37 n 0 n 45.0 48 26 23 2 1 13 40 8.0 1 0 .265 4.60 2018 DID NOT PITCH / Injured 2019 DID NOT PITCH / Injured MINORS TOTALS 3.40 98 127.0 124 48 94 6.7 0 .251 BUSTAMANTE, KEINER -

OD AGE: 18

YEAR CLUB

2010

HT: 6-1

WT: 160

OBTAINED: Signed as a non-drafted free agent, July 4, 2019. **CAREER NOTES: SIGNED BY:** Salvador Donadelli

AVG

BATS: 1

THROWS: R

H TB

BORN: 1/14/02 Puerto La Cruz, VEN

DID NOT PLAY / Signed Late

3B HR RBI

SH SF HP

BB SO SB CS

OBP

OPS

SLG

BORN: 10/15/00 Santo Domingo, DOM

ER HR HB BB SO SO/9 WP BK BAA

ΙP Н

40.1 40 33 26

0 40.1 40 33

DID NOT PITCH / Signed Late

261

BTA	GE: 20 HT: 6-1 INED: Signed as a	non-		d free	BATS: agent, J		THROW 2017.	S : R	BOI	RN: 2/19/	00 David	PAN									
	ER NOTES: SIGNE	D BY:	Migu L	el Ruiz ERA	G	GS	CG	SHO	SV	IP	Н	R	ER	HR	НВ	BB	SO	SO/9	WP	BK	BAA
017									DID	NOT PITCH	I / Signe	d Late									
018	DSL Nationals	3	5	6.32	18	3	0	0	1	37.0	44	31	26	1	3	15	25	6.1	11	0	.29
	DSL Nationals	3	5	4.11	19	0	0	0	2	35.0	34	23	16	0	9	19	39	10.0	12	1	.25
IINO	RS TOTALS	6	10	5.25	37	3	0	0	3	72.0	78	54	42	1	12	34	64	8.0	23	1	.28
ANN	NING, GAGE — OF																				
	GE: 22 HT: 5-1	-	WT:		BATS:		THROW			RN: 4/23/	97 Ramo	na, CA			SCHOO	IL: Ariz	ona Sta	te Univer	sity		
	INED: Selected in												D: 1:		0010				(; DE		
	ER NOTES: 2020: yettevilleHit safe																				
	yettevinenit said ig Nationals minor																				
	2018: Clubbed si																				
	-season Single-A A																				
	s during his junion																				
	n with 11 triples																				
1 20	18. SIGNED BY: M	litch S	Sokol		•		,		•												
EAR	CLUB	A۱	/G	G	AB	R	Н	TB	2B	3B H	R RBI	SH	SF	HP	BB S	SO S	B CS	OBP	SLG	OP	S
018	Auburn	.31	15	14	54	13	17	32	3	3	2 7	0	0	0	5	18	0 2		.593	.96	5
	Hagerstown	.22	23	31	112	15	25	46	9	0	4 16	0	0	0	11	36	2 (.294	.411	.70	4
019		.24		10	41	7	10	14	1		1 5		0	0			6 (.341	.63	7
	Potomac	.23		101	369	44	88	126	17		3 40		0	6			8 4		.341	.65	
INO	RS TOTALS	.24	13	156	576	79	140	218	30	9 1	0 68	3	0	6	51 1	81 1	.6 6	.311	.378	.69	0
SIAI	INED: Selected in	the 33	3rd ro	und of	the 201	7 First	Year Pla	ver Dra		RN: 6/1/9) Salita F	illa, GA			301100	IL: UIIIV	reisity t	ot Souther	rn Califo	rnia	
ARE	INED: Selected in ER NOTES: 2019: or-178) with a tear	Matcl	ned a	career-	high wit	h thre	e hits on	Aug. 17	ft. ' at Staf	e College.	COLLEG	E: Earr			2 Honora	ble Men	tion ho	nors in 20)17 after		ıg .28
ARE 50-fo	ER NOTES: 2019: or-178) with a tear	Matcl n-hig	ned a h 36 l	career- RBIWa	high wit as tied f	h thre or the	e hits on team lea	Áug. 17 id with	ft. 7 at Stat seven h	e College. ome runs	COLLEG and led t	E : Earr he tear	n with	nine st	? Honora olen bas	ble Men es. SIG	tion ho	nors in 20 f: Steve L)17 after .eavitt	battin	
ARE 50-fo	ER NOTES: 2019: or-178) with a tear CLUB	Matcl n-hig A \	ned a h 36 l /G	career- RBIWa	high wit as tied f AB	h thre or the R	e hits on team lea H	Aug. 17 ad with TB	ft. 7 at Stat seven h 2B	e College. ome runs 3B H	COLLEG and led t	E: Earr he tear	sF	nine sto	Honora olen bas	ble Men es. SIG SO S	tion ho	nors in 20 7: Steve L	17 after eavitt SLG	battin OP	s
50-fc EAR 017	er Notes: 2019: or-178) with a tear CLUB GCL Nationals	Match n-hig AV .09	ned a h 36 l /G 91	career- RBIWa G 11	high wit as tied f AB 22	h thre or the R 0	e hits on team lea H 2	Aug. 17 ad with TB 2	ft. 7 at Stat seven h 2B 0	e College. ome runs 3B H	COLLEG and led t R RBI	E: Earr he tear SH 0	sF 0	nine sto	Honora olen bas BB	ble Men es. SIG SO S	tion ho	nors in 20 7: Steve L 3 OBP 0 .231	017 after eavitt SLG .091	oP .32	S
ARE 50-fo EAR 017 018	ER NOTES: 2019: or-178) with a tear CLUB GCL Nationals Auburn	Matcl n-hig A \	ned a h 36 l /G 91 60	career- RBIWa	high wit as tied f AB	h thre or the R	e hits on team lea H	Aug. 17 ad with TB	ft. 7 at Stat seven h 2B	e College. ome runs 3B H 0	COLLEG and led t R RBI 0 0 0 9	E: Earr he tear SH 0 1	sF	nine sto	Honora olen bas BB 3 7	ble Men es. SIG SO S 9	tion hori NED BY B CS 0 (nors in 20 7: Steve L S OBP 0 .231 0 .343	17 after eavitt SLG	0P .32 .64	S 2
50-fc EAR 017 018 019	er Notes: 2019: or-178) with a tear CLUB GCL Nationals	Match n-hig AV .09	ned a h 36 l /G 91 50 58	career- RBIWa G 11 28	high wit as tied f AB 22 96	h thre or the R 0 13	e hits on team lea H 2 25	Aug. 17 nd with TB 2 29	ft. 7 at Stat seven h 2B 0 2	e College. ome runs 3B H 0 1	COLLEG and led t R RBI 0 0 0 9	E: Earr he tear SH 0 1	SF 0 0	HP 1 5	Honora olen bas BB : 3 7	ble Men es. SIG SO S 9 24	tion hori NED BY B CS 0 (nors in 20 7: Steve L 6	017 after eavitt SLG .091 .302	oP .32	S 2 5
64RE 50-fo 017 018 019	ER NOTES: 2019: or-178) with a teal CLUB GCL Nationals Auburn Auburn RS TOTALS	Match n-hig AV .09 .26	ned a h 36 l /G 91 50 58	career- RBIWi G 11 28 42	high with as tied for AB 22 96 132	h thre or the R 0 13 24	e hits on team lea H 2 25 34	Aug. 17 nd with TB 2 29 55	ft. 7 at Stat seven h 2B 0 2 10	e College. ome runs 3B H 0 1	COLLEG and led t R RBI 0 0 0 9 3 20	E: Earr he tear SH 0 1 0	SF 0 0 1	#P 1 5 0	Honora olen bas BB : 3 7	ble Men es. SIG SO S 9 24	tion hori NED BY 0 (0 0 (2	nors in 20 7: Steve L 6	017 after eavitt SLG .091 .302 .417	OP .32 .64	S 2 5
EARE 50-fo 017 018 019 11NO	ER NOTES: 2019: or-178) with a teal CLUB GCL Nationals Auburn Auburn RS TOTALS Y, YIMI — RHP GE: 19 HT: 6-3	Matcl m-hig .09 .26 .25	ned a h 36 l /G 91 60 58 14	Career- RBIW G 11 28 42 81	high with as tied for AB 22 96 132 250	h three or the R 0 13 24 37	e hits on team lea H 2 25 34 61	Aug. 17 ad with TB 2 29 55 86	ft. 7 at Stat seven h 2B 0 2 10 12	e College. ome runs 3B H 0 1	COLLEG and led t R RBI 0 0 0 9 3 20 3 29	E: Earr he tean SH 0 1 0	sF 0 0 1	#P 1 5 0 6	Honora olen bas BB : 3 7	ble Men es. SIG SO S 9 24	tion hori NED BY 0 (0 0 (2	nors in 20 7: Steve L 6	017 after eavitt SLG .091 .302 .417	OP .32 .64	S 2 5
EARE 50-fo 2017 2018 2019 MINO DARI DBTA	ER NOTES: 2019: or-178) with a teal CLUB GCL Nationals Auburn RS TOTALS TY, YIMI — RHP SE: 19 HT: 6-3 INED: Signed as a	Matcl n-hig .09 .26 .25 .24	ned a h 36 l / G 91 60 58 14 WT: 3	Career- RBIW G 11 28 42 81 200 ed free :	high with as tied for AB 22 96 132 250 BATS: agent, June 25 10 25	h three or the R 0 13 24 37	e hits on team lea H 2 25 34 61	Aug. 17 ad with TB 2 29 55 86	ft. 7 at Stat seven h 2B 0 2 10 12	e College. ome runs 3B H 0 1 1	COLLEG and led t R RBI 0 0 0 9 3 20 3 29	E: Earr he tean SH 0 1 0	sF 0 0 1	#P 1 5 0 6	Honora olen bas BB : 3 7	ble Men es. SIG SO S 9 24	tion hori NED BY 0 (0 0 (2	nors in 20 7: Steve L 6	017 after eavitt SLG .091 .302 .417	OP .32 .64	S 2 5
EARE 50-fd (EAR 017 018 019 MINO CARL DAG CARL CARL CARL CARL CARL CARL CARL CARL	ER NOTES: 2019: or-178) with a teal CLUB GCL Nationals Auburn RS TOTALS YY, YIMI — RHP SE: 19 HT: 6-3 INED: Signed as a ER NOTES: SIGNE	Matcl n-hig .09 .26 .25 .24	ned a h 36 l / G 91 60 58 14 WT: 3	Career- RBIW G 11 28 42 81 200 ed free :	high with as tied for AB 22 96 132 250 BATS: agent, Joa	h three or the R 0 13 24 37	e hits on team lea H 2 25 34 61 THROW	Aug. 17 ad with TB 2 29 55 86	ft. 7 at Stat seven h 2B 0 2 10 12	e College. ome runs 3B H 0 1 1	COLLEG and led t R RBI 0 0 0 0 9 3 20 3 29	E: Earr he tean SH 0 1 0	sF 0 0 1	#P 1 5 0 6	Honora olen bas BB : 3 7	ble Men es. SIG SO S 9 24	tion hori NED BY 0 (0 0 (2	nors in 20 7: Steve L 6	017 after eavitt SLG .091 .302 .417	OP .32 .64 .75	S 2 5 2 3
2017 2018 2019 MINO CARL DD AG DBTA	ER NOTES: 2019: or-178) with a teal CLUB GCL Nationals Auburn RS TOTALS YY, YIMI — RHP SE: 19 HT: 6-3 INED: Signed as a ER NOTES: SIGNE	Match n-hig .09 .26 .25 .24	ned a h 36 l /G 91 60 58 14 WT: :	Career- RBIWa 6 11 28 42 81 200 ed free :	high with as tied for AB 22 96 132 250 BATS: agent, Joa	h three or the R 0 13 24 37	e hits on team lea H 2 25 34 61	Aug. 17 ad with TB 2 29 55 86	ft. 7 at Stat seven h 2B 0 2 10 12 BOI	e College. ome runs 3B H 0 1 2 RN: 3/1/0	COLLEG and led t R RBI 0 0 9 33 20 3 29 L San Per	E: Earr he tean SH 0 1 0 1	sF 0 0 1 1	HP 1 5 0 6	P Honora olen bas BB 3 7 16 26	ble Men es. SIG SO S 9 24 34 67	tion horizontal by the control of th	nors in 20 /: Steve L S OBP 0 .231 0 .343 1 .336 1 .329	017 after eavitt SLG .091 .302 .417 .344	OP .32 .64	S 2 5
EARE 50-fe 017 018 019 11NO EART EARE 017	ER NOTES: 2019: or-178) with a tear CLUB GCL Nationals Auburn Auburn FX TOTALS VY YIMI — REIP SE: 19 HT. 6-3 INED: Signed as a ER NOTES: SIGNE CLUB	Match n-hig .09 .26 .25 .24	ned a h 36 l /G 91 60 58 14 WT: :	Career- RBIWa 6 11 28 42 81 200 ed free :	high with as tied for AB 22 96 132 250 BATS: agent, Joan G	h three or the R 0 13 24 37	e hits on team lea H 2 25 34 61 THROW	Aug. 17 ad with TB 2 29 55 86	ft. 7 at Stat seven h 2B 0 2 10 12 BOI	e College. ome runs 3B H 0 1 2 RN: 3/1/0	COLLEG and led t R RBI 0 0 9 33 20 3 29 L San Per	E: Earr he tean SH 0 1 0 1	sF 0 0 1 1	HP 1 5 0 6	P Honora olen bas BB 3 7 16 26	ble Men es. SIG SO S 9 24 34 67	tion horizontal by the control of th	nors in 20 /: Steve L S OBP 0 .231 0 .343 1 .336 1 .329	017 after eavitt SLG .091 .302 .417 .344	OP .32 .64 .75	S 2 2 5 5 2 3 3
ARE 50-fc EAR 017 018 019 IINO EAR EAR 017 018 017 018 017 018 019	ER NOTES: 2019: or-178) with a teat CLUB GCL Nationals Auburn Auburn RS TOTALS Y, YIMI — RHP BE: 19 HT: 6-3 INED: Signed as a ER NOTES: SIGNE CLUB DSL Nationals	Matcl m-hig AV .09 .26 .25 .24 B non-D BY:	med a h 36 l /G 01 60 68 WT:: WT:: 0	200 ed free esto UII ERA	high with as tied of AB 22 96 132 250 BATS: agent, Joba G	th three for the R 0 13 24 37 R ully 2, 2	e hits on team lea H 2 25 34 61 THROW 2017.	Aug. 17 ad with TB 2 29 55 86 S: R	ft. 7 at Stat seven h 2B 0 2 10 12 BOI	e College. ome runs 3B H 0 1 2 RN: 3/1/0 IP NOT PITCI 12.2	COLLEG and led t R RBI 0 0 0 9 33 20 3 29 L San Per	E: Earr he tean SH 0 1 0 1 dro de N	SF 0 0 1 1	HP 1 5 0 6 s, DOM	P. Honora olen bas BB 3 7 16 26	ble Men es. SIG SO S 9 24 34 67	so	nors in 20 f: Steve L S OBP 0 .231 0 .343 1 .336 1 .329	017 after eavitt SLG .091 .302 .417 .344	OP .32 .64 .75 .67	S 2 2 5 5 2 3 3
EARE 017 018 019 11NO EARE EAR 017 018 019	ER NOTES: 2019: or-178) with a tear CLUB GCL Nationals Auburn Auburn FX TOTALS VY YIMI — REIP SE: 19 HT. 6-3 INED: Signed as a ER NOTES: SIGNE CLUB	Matcl m-hig .09 .26 .25 .24 . non- D BY:	med a h 36 l /G 01 60 68 WT:: WT:: 0	career-RBIW: G 11 28 42 81 200 ed free : esto UII ERA	high with as tied of AB 22 96 132 250 BATS: agent, Joba G	th three or the R 0 13 24 37 R ully 2, 2	e hits on team lea H 2 25 34 61 THROW 2017.	Aug. 17 ad with TB 2 29 55 86 S: R	ft. 7 at Stat seven h 2B 0 2 10 12 BOI	e College. ome runs 3B H 0 1 2 RN: 3/1/0 IP NOT PITCI 12.2	COLLEG and led t R RBI 0 0 0 0 9 3 20 3 29 I San Per H I / Signe	E: Earr he tean SH 0 1 0 1 dro de N	SF 0 0 1 1	HP 1 5 0 6 s, DOM	P. Honora olen bas BB 3 7 16 26	ble Men es. SIG SO S 9 24 34 67	so	nors in 20 f: Steve L S OBP 0 .231 0 .343 1 .336 1 .329	017 after eavitt SLG .091 .302 .417 .344	OP .32 .64 .75 .67	S 2 5 5 2 3 3 .21
EARE 50-fd (EAR 7017 1018 1019 MINO 1018 1019 MINO 1019 MINO 1018 MINO	ER NOTES: 2019: or-178) with a tear CLUB GCL Nationals Auburn Auburn Auburn FS TOTALS TY, YIMI — RHP SE: 19 HT. 6-3 INED: Signed as a ER NOTES: SIGNE CLUB DSL Nationals RS TOTALS	Matcl m-hig AN .09 .26 .25 .24 .09 .00 .00 .00 .00 .00 .00 .00 .00 .00	med a h 36 l /G 01 60 68 WT:: WT:: 0	200 ed free esto UII ERA	high with as tied of AB 22 96 132 250 BATS: agent, Joba G	th three for the R 0 13 24 37 R ully 2, 2	e hits on team lea H 2 25 34 61 THROW 2017.	Aug. 17 ad with TB 2 29 55 86 S: R	ft. 7 at Statseven h 28 0 2 10 12 BOI SV DID 0	e College. ome runs 3B H 0 1 1 2 RN: 3/1/0 IP NOT PITCI 12.2 DID NO	COLLEG and led t R RBI 0 0 0 0 9 3 20 3 29 I San Per H / Signe 9 T PITCH	E: Earr he team SH 0 1 0 1 dro de N	Nacorís ER 11	nine str HP 1 5 0 6 s, DOM	P. Honora olen bas BB 3 7 16 26 HB	ble Men es. SIG SO S 9 24 34 67	so	nors in 20 f: Steve L S OBP D .231 D .343 L .336 L .329 SO/9	017 after .eavitt SLG .091 .302 .417 .344	OP .32 .64 .75 .67	S 2 5 2 3
EARE 50-16 (CAR) (ER NOTES: 2019: or-178) with a teat CLUB GCL Nationals Auburn Auburn RR TOTALS TY, YIMI — RHP SEE: 19 HT: 6-3 INED: Signed as a ER NOTES: SIGNE CLUB DSL Nationals RR TOTALS	Matcl m-hig AV .09 .26 .22 .22 .20 By:	med a h 36 l /G 01 60 68 WT:: WT:: 0	career- RBIW G 11 28 42 81 200 ed free sesto UII ERA 7.82	high with as tied of AB 22 96 132 250 BATS: agent, Joba G	R 0 13 24 37 R R Quly 2, 2 GS	e hits on team lea H 2 25 34 61 THROW 2017.	Aug. 17 ad with TB 2 29 55 86 SHO 0	ft. 7 at Stat Stat Seven h 2B 0 2 10 12 BOIL 0 0 0	e College. ome runs 3B H 0 1 1 2 RN: 3/1/0 IP NOT PITCI 12.2 DID NO 12.2	COLLEG and led t R RBI 0 0 0 0 9 3 20 3 29 I San Per H H/Signe 9 T PITCH	E: Earr he tean SH 0 1 0 1 dro de N R R 1 1	Nation N	nine str HP 1 5 0 6 s, DOM HR 0	P. Honora olen bas BB 3 7 16 26 HB	ble Men es. SIG SO S 9 24 34 67	so	nors in 20 f: Steve L S OBP D .231 D .343 L .336 L .329 SO/9	017 after .eavitt SLG .091 .302 .417 .344	OP .32 .64 .75 .67	S 2 5 5 2 3 3 .21
EARE 50-fo EAR 017 018 019 11NO EART 10D AG 10D AG 1	ER NOTES: 2019: or-178) with a tear CLUB GCL Nationals Auburn Auburn Auburn FS TOTALS Y.YIMI — RHP SE: 19 HT. 6-3 INED: Signed as a ER NOTES: SIGNE CLUB DSL Nationals RS TOTALS ILLO, ISAN — INF EE: 18 HT. 6-1 INED: Signed as a	Matcl m-hig AN	wt: 0	career- RBIW G 11 28 42 81 200 ed free sesto UIII ERA 7.82 7.82	high with as tied ff AB 22 96 132 250 BATS: agent, Ji 12 BATS: agent, Ji	R R GS 0	te hits on team lea H	Aug. 17 ad with TB 2 29 55 86 SHO 0	ft. 7 at Stat Stat Seven h 2B 0 2 10 12 BOIL 0 0 0	e College. ome runs 3B H 0 1 1 2 RN: 3/1/0 IP NOT PITCI 12.2 DID NO	COLLEG and led t R RBI 0 0 0 0 9 3 20 3 29 I San Per H H/Signe 9 T PITCH	E: Earr he tean SH 0 1 0 1 dro de N R R 1 1	Nation N	nine str HP 1 5 0 6 s, DOM HR 0	P. Honora olen bas BB 3 7 16 26 HB	ble Men es. SIG SO S 9 24 34 67	so	nors in 20 f: Steve L S OBP D .231 D .343 L .336 L .329 SO/9	017 after .eavitt SLG .091 .302 .417 .344	OP .32 .64 .75 .67	S 2 5 5 2 3 3 .21
ARE 50-fc 50	ER NOTES: 2019: or-178) with a tear CLUB GCL Nationals Auburn RS TOTALS Y, YIMI — RHP SE: 19 HT: 6-3 INED: Signed as a ER NOTES: SIGNE CLUB DSL Nationals RS TOTALS "ILLO, I SAN — INF SE: 18 HT: 6-1 INED: Signed as a ER NOTES: SIGNE CLUB DSL Nationals RS TOTALS	Matcl m-hig AV .09 .26 .22 .22 .22 .00 0 0 0 0 0 0 0 0 0 0 0 0	wt: 0	career- RBIWi G 11 28 42 81 200 ed free eesto UII ERA 7.82	high with as tied ff AB 22 96 132 250 BATS: agent, Ji 12 BATS: agent, Ji 20 20 20 20 20 20 20 20 20 2	R R Q Q Q Q Q Q Q Q Q Q Q Q Q Q Q Q Q Q	## hits on team lead ## 2 25 34 61 THROW 0017. CG 0 0 THROW 2018.	Aug. 17 ad with TB 2 29 55 86 SHO 0	ft. 7 at Stat Stat Seven h 2B 0 2 10 12 B00 0 0 0 B00	e College. ome runs 3B H 0 1 1 2 RN: 3/1/0 IP NOT PITCI 12.2 DID NO 12.2 RN: 12/3/0	COLLEG Rand led to Rand Rand Rand Rand Rand Rand Rand Rand	E: Earring the team of the tea	Nation N	N	P Honora dolen bas BB : 3 7 16 26 1	ble Men es. SIG S S	SO 9 9	solve L S Solve	017 after eavitt SL6 .091 .302 .417 .344	DP .32 .64 .75 .67 BK 0	BAA .21
ARE EAR OLD AGE EAR EAR EAR EAR EAR EAR EAR EAR EAR EA	ER NOTES: 2019: or-178) with a teat CLUB GCL Nationals Auburn RS TOTALS TY, YIMI — RHP SE: 19 HT: 6-3 INED: Signed as a ER NOTES: SIGNE CLUB DSL Nationals RS TOTALS ILLO, ISAN — INF SE: 18 HT: 6-1 INED: Signed as a ER NOTES: SIGNE CLUB CLUB SIGNED CLUB CLUB CLUB CLUB CLUB CLUB CLUB CLUB	Matcl m-hig AN	wt: 0	career- RBIW G 11 28 42 81 200 ed free sesto UIII ERA 7.82 7.82	high with as tied ff AB 22 96 132 250 BATS: agent, Ji 12 BATS: agent, Ji	R R GS 0	te hits on team lea H	Aug. 17 ad with TB 2 29 55 86 SHO 0	ft. 7 at Stat Stat Seven h 28 0 2 10 12 800 0 0 800	e College. ome runs 3B H 0 1 1 2 RN: 3/1/0 IP NOT PITCI 12.2 DID NO 12.2 RN: 12/3/	COLLEG COLLEG COLLEG R R RBII O O O O O 9 O 9 O 3 3 20 O O O O O O O O O O O O O O O O O O O	E: Earring the team of the tea	Nation N	nine str HP 1 5 0 6 s, DOM HR 0	P Honora dolen bas BB : 3 7 16 26 1	ble Men es. SIG S S	so	solve L S Solve	017 after .eavitt SLG .091 .302 .417 .344	OP .32 .64 .75 .67	BAA .21
CARE SO-FG S	ER NOTES: 2019: or-178) with a teat CLUB GCL Nationals Auburn RS TOTALS TY, YIMI — RHP SE: 19 HT: 6-3 INED: Signed as a ER NOTES: SIGNE CLUB DSL Nationals RS TOTALS ILLO, ISAN — INF SE: 18 HT: 6-1 INED: Signed as a ER NOTES: SIGNE CLUB CLUB SIGNED CLUB CLUB CLUB CLUB CLUB CLUB CLUB CLUB	Matcl m-hig AV .09 .26 .22 .22 .22 .00 0 0 0 0 0 0 0 0 0 0 0 0	wt: 0	career- RBIWi G 11 28 42 81 200 ed free eesto UII ERA 7.82	high with as tied ff AB 22 96 132 250 BATS: agent, Ji 12 BATS: agent, Ji 20 20 20 20 20 20 20 20 20 2	R R Q Q Q Q Q Q Q Q Q Q Q Q Q Q Q Q Q Q	## bits on team lead ## 2 25 34 61 THROW 0017. CG 0 0 THROW 2018.	Aug. 17 ad with TB 2 29 55 86 SHO 0	ft. 7 at Stat Stat Seven h 28 0 2 10 12 800 0 0 800	e College. ome runs 3B H 0 1 1 2 RN: 3/1/0 IP NOT PITCI 12.2 DID NO 12.2 RN: 12/3/0 3B H NOT PLAY	COLLEG COLLEG COLLEG R R RBII O O O O O 9 O 9 O 3 3 20 O O O O O O O O O O O O O O O O O O O	E: Earring the team of the tea	Nation N	N	2 Honoran S BB S 3 7 16 26 HB 3 3 BB 3 BB 3 BB 3 BB 3 BB 3 BB 3 B	BB 14	SO 9 9	nors in 200 f: Steve L	017 after eavitt SL6 .091 .302 .417 .344	DP .32 .64 .75 .67 BK 0	S 2 2 5 5 2 2 3 3 .21 .21

11

THROWS: R

CG SHO SV

BATS: R

WT: 185

OBTAINED: Signed as a non-drafted free agent, Oct. 10, 2018.

L ERA

5.80

CAREER NOTES: SIGNED BY: Modesto Ulloa

CASTRO, ANDRES — RHP OD AGE: 19 HT: 6-2

2018 2019 DSL Nationals

MINORS TOTALS

CASTRO, SEBASTIAN — INF

OD AGE: 17 HT: 6-1 WT: 168 BATS: R THROWS: R BORN: 12/25/02 Valencia, VEN

OBTAINED: Signed as a non-drafted free agent, Dec. 20, 2019.

CAREER NOTES: SIGNED BY: German Robles

 YEAR CLUB
 AVG
 G
 AB
 R
 H
 TB
 2B
 3B
 HR
 RBI
 SH
 SF
 HP
 BB
 SO
 SB
 CS
 OBP
 SLG
 OPS
 E

 2019

CATE, TIM — LHP

OD AGE: 22 HT: 6-0 WT: 185 BATS: L THROWS: L BORN: 9/30/97 Manchester, CT SCHOOL: University of Connecticut

OBTAINED: Selected in the second round of the 2018 First-Year Player Draft.

CAREER NOTES: 2020: Enters the season rated as the No. 5 prospect in Washington's system by Baseball America and the No. 6 prospect by MLBPipeline.com...Also has the "Best Control" in Washington's system, per Baseball America. 2019: Named the Washington Nationals Minor League Pitcher of the Year...Ranked in the Nationals system among qualified pitchers in strikeouts (1st, 139), wins (T1st, 11) and innings pitched (2nd, 143.2)...Struck out a career-high 10 batters across 6.0 innings of one-run ball on Aug. 2 vs. Wilmington...Made 13 starts for Single-A Hagerstown before being promoted to Single-A Potomac...Entered the season rated by Baseball America as Washington's No. 6 prospect and by MLBPipeline.com as Washington's No. 8 prospect...Was also cited by Baseball America as having the "Best Curveball" in Washington's system. 2018: Went 2-6 with a 5.02 ERA in 13 games (12 starts) between short-season Single-A Auburn and Single-A Hagerstown...Began the season with Auburn before being promoted to Hagerstown Aug. 15. COLLEGE: During his senior season at UCONN, he went 5-4 with a 2.91 ERA (17 ER/52.2 IP) and 67 strikeouts in 11 games (seven starts)...Was cited by many publications as having one of the best curveballs of any pitcher in the 2018 First-Year Player Draft...Left UCONN as the all-time leader in career strikeouts with 270. SIGNED BY: John Malzone

YEAR	CLUB	W	L	ERA	G	GS	CG	SHO	SV	IP	Н	R	ER	HR	HB	BB	SO	SO/9	WP	BK	BAA
2018	Auburn	2	3	4.65	9	8	0	0	0	31.0	34	18	16	1	2	10	29	7.5	6	0	.272
	Hagerstown	0	3	5.57	4	4	0	0	0	21.0	23	15	13	4	1	6	19	8.1	1	0	.271
2019	Hagerstown	4	5	2.82	13	13	0	0	0	70.1	61	29	22	2	0	13	73	9.3	7	0	.232
	Potomac	7	4	3.31	13	13	1	0	0	73.1	71	30	27	4	0	19	66	8.1	9	0	.255
MINO	RS TOTALS	13	15	3.59	39	38	1	0	0	195.2	189	92	78	11	3	48	184	8.5	23	0	.252

CAULFIELD, PHIL — INF

OD AGE: 25 HT: 5-8 WT: 170 BATS: L THROWS: R BORN: 12/30/94 Burlingam, CA SCHOOL: Loyola Marymount (CA) University OBTAINED: Selected in the 32nd round of the 2017 First-Year Player Draft.

CAREER NOTES: 2019: Made eight appearances for short-season Single-A Auburn before being promoted to Single-A Hagerstown on July 4...Registered a career-high four RBI on July 14 at Lakewood. 2018: Began the season with short-season Single-A Auburn before being promoted to Single-A Hagerstown on July 20...10 of his 23 hits between the two stops went for extra bases. 2017: Reported to the GCL Nationals following the Draft...Began his professional career with a five-game hitting streak. COLLEGE: Was a first team All-WCC selection in 2016 and 2017...Over his two seasons at Loyola Marymount University, he hit .341 (125-for-367) with 14 doubles, four triples, three home runs, 51 RBI, 65 runs and 17 stolen bases in 101 games. SIGNED BY: Steve Leavitt

YEAR	CLUB	AVG	G	AB	R	Н	TB	2B	3B	HR	RBI	SH	SF	HP	BB	SO	SB	CS	OBP	SLG	OPS	E
2017	GCL Nationals	.250	18	56	6	14	15	1	0	0	6	0	1	1	7	12	2	0	.338	.268	.606	1
2018	Auburn	.263	14	38	4	10	18	4	2	0	6	0	0	2	4	7	0	0	.364	.474	.837	1
	Hagerstown	.188	24	69	7	13	18	3	1	0	4	7	1	1	6	14	1	0	.260	.261	.521	1
2019	Auburn	.346	8	26	4	9	14	2	0	1	3	0	1	0	2	5	0	0	.379	.538	.918	1
	Hagerstown	.250	35	120	12	30	49	5	1	4	26	4	1	3	7	29	1	2	.305	.408	.714	4
MINO	RS TOTALS	.246	99	309	33	76	114	15	4	5	45	11	4	7	26	67	4	2	.315	.369	.684	- 8

CEDENO, JOSE — RHP

OD AGE: 18 HT: 6-3 WT: 170 BATS: R THROWS: R BORN: 10/5/01 Chitré, PAN

OBTAINED: Signed as a non-drafted free agent, July 2, 2018.

CAREER NOTES: SIGNED BY: Miguel Ruiz YEAR CLUB ERA GS CG SHO SV R ER HR HB BB SO/9 BK BAA DID NOT PITCH / Signed Late 2018 2019 DSL Nationals 0 34.1 29 18 .228 MINORS TOTALS 3 3 3.41 0 0 34.1 18 3 32 8.4 0 .228 11 29 4 11 5

CHU, GILBERTO — LHP

OD AGE: 22 HT: 5-11 WT: 160 BATS: L THROWS: L BORN: 11/19/97 Panama City, PAN

OBTAINED: Signed as a non-drafted free agent, July 2, 2014.

CAREER NOTES: 2019: Made 15 appearances (two starts) for short-season Single-A Auburn, going 3-2 with one save while posting a 2.68 ERA (13 ER/43.2 IP)...Struck out a career-high eight batters across 4.0 innings on Aug. 23 vs. West Virginia. SIGNED BY: Miguel Ruiz

YEAR	CLUB	W	L	ERA	G	GS	CG	SHO	SV	IP	Н	R	ER	HR	НВ	BB	SO	SO/9	WP	BK	BAA
2014									DID	NOT PITCH	l / Signe	d Late									
2015	DSL Nationals	3	3	2.55	18	1	0	0	0	49.1	39	18	14	1	0	15	43	7.8	3	0	.217
2016	DSL Nationals	1	4	3.18	11	11	0	0	0	51.0	40	23	18	2	3	9	50	8.8	4	0	.215
2017	Auburn	2	1	3.86	7	0	0	0	0	18.2	18	10	8	1	1	6	12	5.8	1	0	.243
	GCL Nationals	1	1	2.84	9	0	0	0	0	19.0	19	7	6	1	1	5	24	11.4	0	0	.241
2018	Auburn	2	2	3.66	18	0	0	0	1	32.0	32	16	13	0	2	7	26	7.3	1	2	.254
2019	Auburn	3	2	2.68	15	2	0	0	1	43.2	34	13	13	1	0	14	42	8.7	0	2	.213
MINOR	RS TOTALS	12	13	3.03	78	14	0	0	2	213.2	182	87	72	6	7	56	197	8.3	9	4	.226

CLUFF, JACKS	ON — INF					
OD AGE: 23	HT: 6-0	WT: 185	BATS: L	THROWS: R	BORN: 12/3/96 Littleton, CO	SCHOOL: Brigham Young University
OBTAINED: Se	elected in the	sixth round of	the 2019 Firs	t-Year Player Draft.		

CAREER NOTES: 2020: Enters the season rated as the No. 16 prospect in Washington's system by Baseball America. 2019: Appeared in 62 games for Single-A Hagerstown...
Ranked among Hagerstown batters in triples (1st, 5), home runs (74th, 5), extra-base hits (76th, 18), stolen bases (6th, 11), total bases (7th, 88), runs scored (7th, 33),
walks (78th, 26) and hits (9th, 55). COLLEGE: Hit .327 (65-for-199) with 20 doubles, three triples, four homers, 56 RBI, 12 stolen bases and 57 runs scored in 53 games
during his sophomore season at BYU...Named to the West Coast Conference First-team and twice earned Collegiate Baseball's National Player of the Week honors during the
2019 season. SIGNED BY: Mitch Sokol

YEAR CLUB	AVG	G	AB	R	Н	TB	2B	3B	HR	RBI	SH	SF	HP	BB	SO	SB	CS	OBP	SLG	OPS	E
2019 Hagerstown	.229	62	240	33	55	88	8	5	5	19	2	4	8	26	63	11	5	.320	.367	.687	7
MINORS TOTALS	.229	62	240	33	55	88	8	5	5	19	2	4	8	26	63	11	5	.320	.367	.687	7

COLMENARES, JOSE — C

OD AGE: 17 HT: 5-10 WT: 165 BATS: R THROWS: R BORN: 8/23/02 El Tocuyo, VEN

OBTAINED: Signed as a non-drafted free agent, Aug. 23, 2018.

CAREER NOTES: SIGNED BY: Juan Indriago

YEAR CLUB	AVG	G	AB	R	Н	TB	2B	3B	HR	RBI	SH	SF	HP	BB	SO	SB	CS	OBP	SLG	OPS	E
2018							DI	D NOT F	PLAY / S	igned l	.ate										_
2019 DSL Nationals	.143	15	42	3	6	6	0	0	0	5	0	2	4	2	5	0	1	.240	.143	.383	2
MINORS TOTALS	.143	15	42	3	6	6	0	0	0	5	0	2	4	2	5	0	1	.240	.143	.383	2

CONDRA-BOGAN, JACOB — RH

OD AGE: 25 HT: 6-3 WT: 220 BATS: R THROWS: R BORN: 8/30/94 Duncan, SC SCHOOL: Georgia Southern University

OBTAINED: Acquired from Kansas City in exchange for OF Brian Goodwin, July 22, 2018.

CAREER NOTES: 2019: Went 7-4 with a 3.61 ERA (25 ER/62.1 IP) with 50 strikeouts against 11 walks in 38 appearances (one start) for Double-A Harrisburg. 2018: Struck out 53 batters against just six walks in 28 games...Ranked ninth among all Single-A pitchers (min. 40.0 IP) with an 8.83 SO/BB ratio...Went 1-1 with five saves and a 3.00 ERA (9 ER/27.0 IP) in 17 games between Single-A Lexington and Single-A Wilmington before being acquired by Washington...Had 40 strikeouts against just three walks, a 0.89 WHIP and 13.3 strikeouts per 9.0 innings...Was signed by the Kansas City Royals as a Minor League free agent on Jan. 31, 2018 out of the independent Frontier League. 2017: Went 1-0 with a 1.17 ERA (2 ER/15.1 IP) in 11 appearances for the Washington Wild Things of the independent Frontier League...Was originally drafted by the Toronto Blue Jays in the 32nd round of the 2017 First-Year Player Draft, but did not sign.

VEAD	OLUD	14/	$\overline{}$	ED4	_	00	00	CHO	CV	ID.		_	FD	IID	IID	nn.		CO /O	WD	DΙ	DAA
YEAR	CLUB	w	L	ERA	G	GS	CG	SHO	SV	IP	Н	R	ER	HR	HB	BB	SO	SO/9	WP	BK	BAA
2018	Lexington	1	1	2.08	16	0	0	0	5	26.0	18	9	6	2	0	2	39	13.5	2	0	.189
	Wilmington	0	0	27.00	1	0	0	0	0	1.0	3	3	3	0	0	1	1	9.0	0	0	.600
	Potomac	1	2	2.40	11	0	0	0	2	15.0	8	5	4	0	2	3	13	7.8	1	0	.157
2019	Harrisburg	7	4	3.61	38	1	0	0	1	62.1	52	28	25	6	3	11	50	7.2	3	0	.228
MINOR	RS TOTALS	9	7	3.28	66	1	0	0	8	104.1	81	45	38	8	5	17	103	8.9	6	0	.214

CONNELL, JUSTIN — OF

OD AGE: 21 HT: 6-1 WT: 185 BATS: R THROWS: R BORN: 3/11/99 Barcelona, ESP SCHOOL: American Heritage (FL) High School OBTAINED: Selected in the 11th round of the 2017 First-Year Player Draft.

CAREER NOTES: 2020: Enters the season rated as the No. 30 prospect in Washington's system by MLBPipeline.com. 2019: Recorded 28 multi-hit efforts, including two four-hit games on May 13 and June 28, both against Delmarva...His 108 hits, 59 runs scored and 49 walks were second-most among Hagerstown batters, while his 20 doubles were tied for second most. 2018: Recorded more walks (21) than strikeouts (20) in 39 games between the GCL and short-season Single-A Auburn. 2017: Reported to the GCL Nationals following the Draft...Batted .323 with four doubles, seven RBI, and 17 runs scored in 30 games...He stole five bases in seven attempts. HIGH SCHOOL: Played both shortstop and outfield while at American Heritage High School in Plantation, Fla...Playing in 26 games in his Senior year, he batted .218 (12-for-55) with three doubles, four RBI, and 16 runs scored...He was named to the Rawlings-Perfect Game All-Florida Region Honorable Mention. SIGNED BY: Jimmy Gonzalez

YEAR	CLUB	AVG	G	AB	R	Н	TB	2B	3B	HR	RBI	SH	SF	HP	BB	SO	SB	CS	OBP	SLG	OPS	Ε
2017	GCL Nationals	.323	30	96	17	31	35	4	0	0	7	0	2	1	14	10	5	2	.407	.365	.772	1
2018	GCL Nationals	.244	25	78	17	19	23	1	0	1	7	2	1	1	11	12	7	2	.341	.295	.636	0
	Auburn	.263	14	38	4	10	11	1	0	0	3	0	1	1	10	8	1	2	.420	.289	.709	0
2019	Hagerstown	.249	120	433	59	108	139	20	1	3	38	14	4	10	49	75	13	10	.337	.321	.658	3
MINO	RS TOTALS	.260	189	645	97	168	208	26	1	4	55	16	8	13	84	105	26	16	.353	.322	.676	4

CORREDOR, ALDREM — INF/OF

OD AGE: 24 HT: 6-0 WT: 202 BATS: L THROWS: L BORN: 10/27/95 Miranda, VEN

OBTAINED: Signed as a non-drafted free agent, July 12, 2012.

CAREER NOTES: 2019: Named a mid-season and post-season Carolina League All-Star...Ranked among CL batters in RBI (1st, 89), doubles (1st, 34), hits (2nd, 140), extrabase hits (3rd, 43), total bases (3rd, 201) and AVG (5th, 283)...Hit safely in 19 straight games July 28- August 21, going 24-for-68 (.353) with six doubles, nine RBI and eight walks. 2018: Ranked third among Nationals farmhands in batting average (.300) and fourth in RBI (67)... Was named an Organization All-Star by MLBPipeline.com... Played for Leones del Caracas of the Venezuelan Winter League following the season (.250, 2 2B, 7 RBI, 11 BB, 9 R). 2017: Ranked ninth in the South Atlantic League with 30 doubles...Was named a South Atlantic League mid-season All-Star. 2016: His. 290 average ranked fifth among Nationals farmhands and 10th in the Gulf Coast League... Played for Leones del Caracas of the Venezuelan Winter League. SIGNED BY: Juan Muñoz

YEAR	CLUB	AVG	G	AB	R	Н	TB	2B	3B	HR	RBI	SH	SF	HP	BB	SO	SB	CS	OBP	SLG	OPS	E
2012								DI	D NOT F	PLAY / S	Signed I	ate										_
2013	DSL Nationals	.265	57	196	32	52	66	8	3	0	18	1	3	1	27	23	4	4	.352	.337	.689	3
2014	GCL Nationals	.235	32	85	15	20	23	3	0	0	19	1	1	1	25	18	2	2	.411	.271	.682	0
2015	DSL Nationals	.303	63	218	39	66	91	12	2	3	41	2	3	3	39	44	3	2	.411	.417	.828	11
2016	GCL Nationals	.290	42	169	18	49	64	8	2	1	26	0	4	0	21	28	1	1	.361	.379	.740	3
2017	Hagerstown	.261	120	449	53	117	170	30	4	5	55	4	2	4	47	109	4	1	.335	.379	.714	6
2018	Hagerstown	.289	56	187	21	54	77	7	2	4	30	1	1	2	17	33	0	0	.353	.412	.764	2
	Potomac	.311	59	219	24	68	100	17	0	5	37	0	4	0	19	46	0	0	.360	.457	.816	1
2019	Potomac	.283	127	495	60	140	201	34	0	9	89	1	5	4	36	104	2	2	.333	.406	.739	3
MINO	RS TOTALS	.280	556	2018	262	566	792	119	13	27	315	10	23	15	231	405	16	12	.355	.392	.748	29

CRONIN, MATT — LHP

OD AGE: 22 HT: 6-2 WT: 195 BATS: L THROWS: L BORN: 9/20/97 Navarre, FL SCHOOL: University of Arkansas

OBTAINED: Selected in the fourth round of the 2019 First-Year Player Draft.

CAREER NOTES: 2020: Enters the season rated as the No. 14 prospect in Washington's system by Baseball America and the No. 11 prospect by MLBPipeline.com. 2019: Reported to Single-A Hagerstown following the 2019 First-Year Player Draft...Pitched to a 0.82 ERA (2 ER/22.0 IP) in 17 relief appearances with 41 strikeouts, 11 walks and a ..153 opponents' batting average. COLLEGE: Went 1-0 with 12 saves and a 2.00 ERA (6 ER/27.0 IP) en route to being named a third-team All-American by Collegiate Baseball and second-team All-SEC...Recorded 26 saves in three collegiate seasons, second-most in school history...Entered the 2019 First-Year Player Draft rated by Baseball America as the No. 73 prospect. SIGNED 8Y: Jerad Head

YEAR	CLUB	W	L	ERA	G	GS	CG	SHO	SV	IP	Н	R	ER	HR	НВ	BB	SO	SO/9	WP	BK	BAA
2019	Hagerstown	0	0	0.82	17	0	0	0	1	22.0	11	3	2	1	1	11	41	16.8	1	0	.153
MINOR	RS TOTALS	0	0	0.82	17	0	0	0	1	22.0	11	3	2	1	1	11	41	16.8	1	0	.153

CROPLEY, TYLER — C

OD AGE: 24 HT: 5-11 WT: 185 BATS: R THROWS: R BORN: 12/10/95 Sioux City, IA SCHOOL: University of Iowa

OBTAINED: Selected in the eighth round of the 2018 First-Year Player Draft.

CAREER NOTES: 2019: Launched first career home run on May 26 at Delmarva...Threw out 15 of 31 (48.4%) base runners in 25 games behind the plate. 2018: Hit .310 with two doubles, nine RBI, nine walks and six runs scored in 14 games between the GCL Nationals and short-season Single-A Auburn. COLLEGE: Led the Hawkeyes in batting at .342 and had 20 doubles, nine home runs, 50 RBI and 43 runs scored in 53 games during his senior season...Named First-team All-Big Ten after ranking in doubles (T1st, 20), 0BP (5th, .449), SLG (6th, .578), RBI (6th, 50) and AVG (10th, .342)...Was named Second-team All-American by Collegiate Baseball...Was a semifinalist for the Johnny Bench Award, given annually to the top catcher in Division I baseball. SIGNED BY: Brandon Larson

YEAR	CLUB	AVG	G	AB	R	Н	TB	2B	3B	HR	RBI	SH	SF	HP	BB	SO	SB	CS	OBP	SLG	OPS	E
2018	GCL Nationals	.367	10	30	3	11	12	1	0	0	8	0	0	1	8	2	1	0	.513	.400	.913	0
	Auburn	.167	4	12	3	2	3	1	0	0	1	0	0	1	1	1	0	0	.286	.250	.536	0
2019	Hagerstown	.187	41	123	14	23	34	5	0	2	8	2	1	7	12	32	1	2	.294	.276	.570	3
MINNI	2 IATOT 29	218	55	165	20	36	49	7	Λ	2	17	2	- 1	q	21	35	2	2	337	291	634	3

CRUZ, RONY — INF

OD AGE: 18 HT: 5-9 WT: 150 BATS: R THROWS: R BORN: 10/24/01 San Jose de Las Matas, DOM

OBTAINED: Signed as a non-drafted free agent, Dec. 13, 2019.

CAREER NOTES: SIGNED BY: Modesto Ulloa

 YEAR CLUB
 AVG
 G
 AB
 R
 H
 TB
 2B
 3B
 HR
 RBI
 SH
 SF
 HP
 BB
 SO
 SB
 CS
 OBP
 SLG
 OPS

 2019
 DID NOT PLAY / Signed Late

CUEVAS, MICHAEL — RHP

OD AGE: 18 HT: 6-2 WT: 150 BATS: R THROWS: R BORN: 6/29/01 San Antonio, TX SCHOOL: William J. Brennan High School (TX)

OBTAINED: Selected in the 23rd round of the 2019 First-Year Player Draft.

CAREER NOTES: 2019: Appeared in eight games (one start) for the GCL Nationals...Pitched to a 0.59 ERA (1 ER/15.1 IP). HIGH SCHOOL: In his senior season, Cuevas went 7-3 with a 2.14 ERA (15 ER/63.0 IP) with 93 strikeouts in 14 appearances (nine starts), including three complete games and three saves...At the plate, he hit .333 (35-for-121) with eight doubles, one triple, 15 RBI and 24 runs scored. SIGNED BY. Brandon Larson

YEAR CLUB	W	L	ERA	G	GS	CG	SHO	SV	IP	Н	R	ER	HR	HB	BB	SO	SO/9	WP	BK	BAA
2019 GCL Nationals	1	0	0.59	8	1	0	0	1	15.1	10	1	1	0	2	8	9	5.4	0	0	.200
MINORS TOTALS	1	0	0.59	8	1	0	0	1	15.1	10	1	1	0	2	8	9	5.4	0	0	.200

DAILY, COLE -	— INF					
OD AGE: 23	HT: 5-11	WT: 170	BATS: L	THROWS: R	BORN: 11/28/96 Springfield, IL	SCHOOL: University of Notre Dame (IN)
OBTAINED: Se	elected in the	21st round of	the 2018 Firs	t-Year Player Draft.		

CAREER NOTES: 2019: Hit .251 with nine doubles, 16 RBI, 26 walks and eight steals in 71 games for Single-A Hagerstown...Reached base safely in a season-high 12 straight games July 16-28, batting .333 (15-for-45) with two doubles, three RBI and eight runs scored over that stretch. 2018: Appeared in 53 games for short-season Single-A Auburn in his first professional season, hitting .275 (50-for-182). COLLEGE: The starting shortstop hit .268 (60-for-224) with 14 doubles, a triple, three home runs and 22 RBI in his 2018 senior season...He stole a team-high 14 bases and was second on the team in runs scored (39). SIGNED BY: Justin Bloxom

YEAR	CLUB	AVG	G	AB	R	Н	TB	2B	3B	HR	RBI	SH	SF	HP	BB	SO	SB	CS	OBP	SLG	OPS	E
2018	Auburn	.275	53	182	30	50	59	6	0	1	16	3	1	1	18	36	5	2	.342	.324	.666	1
2019	Hagerstown	.251	71	243	24	61	70	9	0	0	16	4	2	2	26	47	8	9	.326	.288	.614	9
MINO	RS TOTALS	.261	124	425	54	111	129	15	0	1	32	7	3	3	44	83	13	11	.333	.394	.636	10

DAVIDSON, AUSTIN - INF

BORN: 1/3/93 Oxnard, CA SCHOOL: Pepperdine (CA) University HT: 6-0 WT: 180 BATS: 1

ORTAINED. Selected in the 13th round of the 2014 First-Year Player Draft.

CAREER NOTES: 2019: Began the season with Double-A Harrisburg before joining Single-A Potomac for the remainder of the year...Drew at least 40 walks for the fourth consecutive season. 2018: Ranked seventh in Washington's Minor League system with a .292 batting average...Recorded a career-high 37 extra-base hits and a .482 slugging percentage in 112 games between Single-A Potomac and Double-A Harrisburg. 2017: Set career marks in hits (103), doubles (22), triples (4), RBI (53) and stolen bases (9)...Entered the season having the "Best Strike-Zone Discipline" in Washington's system, per Baseball America. 2016: Hit .272 with 21 doubles, three triples, nine home runs, 43 RBI, 49 walks and 57 runs scored in 96 games between Single-A Hagerstown and Single-A Potomac...Was promoted to Potomac on July 8...Posted a .377 on-base percentage and a .443 slugging percentage between the two stops. 2015: Spent the entire season at Single-A Hagerstown...Tied for third on the club with six home runs, despite playing in just 83 games. COLLEGE: Was a two-time All-West Coast Conference selection, garnering first-team honors during the 2014 campaign, his junior season... Was named to the WCC All-Freshman team after hitting .277 with nine doubles, one triple, three home runs and 38 RBL...Was selected by the Boston Red Sox in the 21st round of the 2011 First-Year Player Draft. SIGNED BY: Ben Gallo

YEAR	CLUB	AVG	G	AB	R	Н	TB	2B	3B	HR	RBI	SH	SF	HP	BB	SO	SB	CS	OBP	SLG	OPS	E
2014	Auburn	.248	43	153	17	38	59	13	1	2	22	0	3	1	11	26	1	0	.298	.386	.684	6
	Hagerstown	.188	4	16	3	3	6	0	0	1	4	0	0	0	2	3	1	1	.278	.375	.653	1
2015	Hagerstown	.202	83	258	34	52	81	11	0	6	31	7	7	14	26	47	6	7	.302	.314	.616	13
2016	Hagerstown	.285	49	165	29	47	78	14	1	5	22	1	4	2	21	26	3	3	.365	.473	.837	5
	Potomac	.258	47	151	28	39	62	7	2	4	21	2	1	5	28	20	2	0	.389	.411	.800	3
2017	Potomac	.272	102	379	48	103	154	22	4	7	53	0	3	5	45	80	9	4	.354	.406	.760	13
2018	Potomac	.319	18	69	9	22	33	4	2	1	13	0	1	2	10	7	4	1	.415	.478	.893	1
	Harrisburg	.285	94	267	38	76	129	17	3	10	42	0	2	1	33	46	1	1	.363	.483	.846	6
2019	Harrisburg	.225	75	213	33	48	76	16	0	4	21	0	1	3	29	50	0	3	.325	.357	.682	3
	Potomac	.236	24	89	10	21	26	5	0	0	8	0	0	1	11	19	1	2	.327	.292	.619	1
MINOF	RS TOTALS	.255	539	1760	249	449	704	109	13	40	237	10	22	34	216	324	28	22	.344	.400	.744	52

DAY CHANDIFR - RHP

THROWS: R SCHOOL: Vanderbilt (TN) University OD AGE: 22 HT: 6-5 **WT**: 175 BATS: R BORN: 5/24/97 Westerville, OH

OBTAINED: Selected in the seventh round of the 2018 First-Year Player Draft.

CAREER NOTES: 2019: Went 3-4 with one save while posting a 4.30 ERA (32 ER/67.0 IP) across 31 relief appearances for Single-A Hagerstown. 2018: Pitched out of the bullpen in his first professional season...Went 1-2 with two saves and a 3.41 ERA with a .220 opp. AVG in 12 games between the GCL Nationals and short-season Single-A Auburn COLLEGE: Went 1-1 with four saves and a 3.22 FRA (13 FR/36.1 IP) while striking out 45 in 18 games (three starts) in 2018 SIGNED BY: Brian Cleary

Aubui	II. OULLLUL. II	CIIL I-I	WILLII	ioui savo	3 anu	u J.ZZ	LIVY (1	J LIVJU	.1 11 / 111	ilic strikini	g out 4) III 10 §	samos i	LIII CC 31	tarts) III	2010.	JIUNL	, DI. DII	an oica	ıy	
YEAR	CLUB	W	L	ERA	G	GS	CG	SHO	SV	IP	Н	R	ER	HR	HB	BB	SO	SO/9	WP	BK	BAA
2018	GCL Nationals	0	0	1.80	2	0	0	0	0	5.0	3	1	1	1	0	0	5	9.0	0	0	.167
	Auburn	1	2	3.68	10	0	0	0	2	29.1	24	13	12	3	6	9	24	7.4	5	0	.229
2019	Hagerstown	3	4	4.30	31	0	0	0	1	67.0	72	36	32	4	8	24	56	7.5	13	0	.279
MINNI	2 IATOT 29	Δ	6	4 00	43	Λ	0	Λ	3	101.1	99	50	45	8	14	33	85	7.5	18	Λ	260

DE LA CRUZ, CHRISTOPHER - OF

OD AGE: 18 HT: 5-11 WT: 145 BATS: L THROWS: L BORN: 3/29/01 Santo Domingo, DOM

OBTAINED: Signed as a non-drafted free agent, July 2, 2017.

CAREER NOTES: 2019: Played in his second full season for the DSL Nationals...Matched a career-high with three RBI on June 7 at DSL Angels...His 14 stolen bases were tied for fifth among Nationals minor leaguers. SIGNED BY: Modesto Ulloa

Tot mitti among Hattone	113 11111101 10	uguere	. Olulle		Houcsto	Onou															
YEAR CLUB	AVG	G	AB	R	Н	TB	2B	3B	HR	RBI	SH	SF	HP	BB	SO	SB	CS	OBP	SLG	OPS	E
2017							DII	D NOT I	PLAY / S	Signed I	Late										
2018 DSL Nationals	.179	49	145	29	26	31	1	2	0	11	3	1	3	22	23	4	2	.298	.214	.512	3
2019 DSL Nationals	.243	48	169	23	41	55	5	3	1	14	0	1	2	23	25	14	2	.338	.325	.664	3
MINORS TOTALS	.213	97	314	52	67	86	6	5	1	25	3	2	5	45	48	18	4	.320	.274	.594	6 _

DE LA ROSA, JEREMY - OF

OD AGE: 18 HT: 5-11 WT: 160 BATS: L THROWS: L BORN: 1/16/02 Santo Domingo, DOM

OBTAINED: Signed as a non-drafted free agent, July 2, 2018.

CAREER NOTES: 2020: Enters the season rated as the No. 13 prospect in Washington's system by Baseball America and the No. 9 prospect by MLBPipeline.com. 2019: Opened

ilis professional career j	piayilig zo	games	tor the	GCL IVa	tionais	.nit .su	4 (7-10	1-23) W	nui sev	eli Kbi,	live v	valks	anu m	ne runs	scored	1 MITH	KISP.	SIGNED	DI: WIOC	iesto ono	Ja
YEAR CLUB	AVG	G	AB	R	Н	TB	2B	3B	HR	RBI	SH	SF	HP	BB	SO	SB	CS	OBP	SLG	OPS	Ē
2018							DII	D NOT F	PLAY / S	igned L	.ate										_
2019 GCL Nationals	.232	26	82	14	19	30	1	2	2	10	0	2	3	12	29	3	2	.343	.366	.709	1
MINORS TOTALS	.232	26	82	14	19	30	1	2	2	10	0	2	3	12	29	3	2	.343	.366	.709	1

DE LA ROSA, MANUEL — RHP OD AGE: 20 **HT**: 6-3 WT: 182 BATS: R THROWS: R BORN: 6/8/99 Sabana Grande de Boya, DOM OBTAINED: Signed as a non-drafted free agent, July 2, 2017. CAREER NOTES: 2019: Made 17 relief appearances in his second full season with the DSL Nationals...Struck out a career-high six batters over 3.0 innings of one-run ball on July 6 vs. DSL Cardinals Blue. SIGNED BY: Virgilio De Leon YEAR CILIR W Т FRA G GS CG SHO SV ΙP Н FR HR HR RR SN Sn/9 WP RK RAA R 2017 DID NOT PITCH / Signed Late

0 .205 2018 DSL Nationals 3.51 n n 0 25.2 18 15 18 6.3 11 n 2019 DSL Nationals 2 2 6.27 17 0 0 0 33.0 23 27 23 0 17 37 10.1 0 .198 12 MINORS TOTALS 5.06 3/1 58.2 42 42 84 201

DE LOS SANTOS, JOSE -BORN: 1/14/97 Monte Plata DOM **OD AGE:** 23 HT: 6-3 WT: 190 BATS: R THRNWS: R OBTAINED: Signed as a non-drafted free agent, Dec. 15, 2015.

CAREER NOTES: 2019: Went 1-0 with a 1.69 ERA (1 ER/5.1 IP) in four relief appearances for the GCL Nationals. SIGNED BY: Virgilio De Leon

W L ERA G GS CG SHO SV ΙP Н R ER HR HB BB SO/9 WP BK BAA DID NOT PITCH / Signed Late 2015 2016 DSL Nationals 1 4.01 15 0 0 1 33.2 41 19 15 1 14 23 6.1 1 0 .308 2017 GCL Nationals 3 1 5.75 15 0 0 0 1 20.1 23 17 13 2 6 11 15 6.6 3 2 .280 9 .300 2018 Auburn 1 Λ 9.00 6 0 0 0 0 8.0 q 8 Λ 3 8 5 5.6 2 0 2019 GCL Nationals 0 1 69 Λ n n n 0 5.1 8 3 1 n 5 17 0 n .400 MINORS TOTALS 2 4.95 67.1 81 48 38 5.9 .306

DENABURG, MASON — RHP OD AGE: 20 HT: 6-4 WT: 195 BATS: R THROWS: R BORN: 8/8/99 Cape Canaveral, FL SCHOOL: Merritt Island (FL) High School OBTAINED: Selected in the first round (No. 27 overall) of the 2018 First-Year Player Draft.

CAREER NOTES: 2020: Enters the season rated as the No. 8 prospect in Washington's system by Baseball America and the No. 5 prospect by MLBPipeline.com. 2019: Struck out a season-high five batters across 4.0 scoreless innings in his professional debut on June 24 at GCL Cardinals... Entered the season rated by Baseball America and MLBPipeline.com as Washington's No. 4 prospect...Was also cited by Baseball America as having the "Best Fastball" in Washington's system. 2018: Did not pitch for the GCL Nationals, but participated in instructional league following the 2018 season. HIGH SCHOOL: Went 5-1 with a 1.27 ERA (5 ER/35.1 IP) in eight starts during his senior season at Merritt Island High School...Struck out 73 batters while walking just 10...Entered the 2018 First-Year Player draft rated by Baseball America as the No. 22 draft prospect and by MLB.com as the No. 24 draft prospect. SIGNED BY: Alan Marr

YEAR CLUB	W	L	ERA	G	GS	CG	SHO	SV	IP	Н	R	ER	HR	HB	BB	SO	SO/9	WP	BK	BAA
2018									DID NOT	PITCH										
2019 GCL Nationals	1	1	7.52	7	4	0	0	0	20.1	23	22	17	1	6	14	19	8.4	4	0	.288
MINORS TOTALS	1	1	7.52	7	4	0	0	0	20.1	23	22	17	1	6	14	19	8.4	4	0	.288

DIAZ, GERALDI — C **OD AGE:** 19 HT: 6-0 WT: 196 BATS: L THRNWS- R BORN: 7/8/00 Puerto Plata. DOM OBTAINED: Signed as a non-drafted free agent, Nov. 10, 2016.

THRNWS- R

BATS: R

CARE	ER NOTES: 2019:	Hit safely	y in a se	eason-hi	gh six g	games fr	om Aug	ust 7-1	.7, batt	ing .36	3 (7-for	-19) v	vith tv	vo dou	bles ov	er that	stretc	h. SIE	INED BY	: Moises	s de la N	lota
YEAR	CLUB	AVG	G	AB	R	Н	TB	2B	3B	HR	RBI	SH	SF	HP	BB	SO	SB	CS	OBP	SLG	OPS	Ē
2016								DII	D NOT F	PLAY / S	igned L	.ate										_
2017	DSL Nationals	.229	51	175	20	40	57	12	1	1	18	0	2	4	25	30	0	0	.335	.326	.661	4
2018	DSL Nationals	.244	53	160	20	39	60	12	3	1	28	1	1	13	29	31	3	2	.399	.375	.774	5
2019	GCL Nationals	.280	24	75	16	21	28	4	0	1	7	1	1	5	13	11	1	2	.415	.373	.788	1
MINO	RS TOTALS	.244	128	410	56	100	145	28	4	3	53	2	4	22	67	72	4	4	.376	.354	.729	10

DOOLITTLE, MASON - C HT: 6-4 WT: 225 BATS: R THROWS: R BORN: 7/10/98 Jupiter, FL SCHOOL: Palm Beach Community College (FL) **OD AGE: 21** OBTAINED: Selected in the 18th round of the 2019 First-Year Player Draft.

CAREER NOTES: 2019: Played in 13 games for the GCL Nationals following the 2019 First-Year Player Draft. COLLEGE: Started his college career at LSU before transfering to PBSC...Rated No. 147 among the nation's top players by Perfect Game...2017 and 2016 Perfect Game All-American...2016 Under Armour All-American. SIGNED BY: Alex Mor

1 000		nong the n	ation 5	top playe	as by a	of foot at	111102	/1/ uiii	12010	CITCUL	dunic /	/	ciicai	201	o onuc	71111100		illolloc	an. Olun	LD D1. 7	TICK ITIOI C	1103
YEAR	CLUB	AVG	G	AB	R	Н	TB	2B	3B	HR	RBI	SH	SF	HP	BB	SO	SB	CS	OBP	SLG	OPS	E
2019	GCL Nationals	.262	13	42	6	11	20	6	0	1	8	0	0	1	7	18	1	0	.380	.476	.856	1
MINO	RS TOTALS	.262	13	42	6	11	20	6	0	1	8	0	0	1	7	18	1	0	.380	.476	.856	1

BORN: 1/18/96 Round Rock, TX SCHOOL: Lamar (TX) University HT: 6-0 WT: 170 OBTAINED: Selected in the ninth round of the 2018 First-Year Player Draft. CAREER NOTES: 2018: Began his professional career with the GCL Nationals before being promoted to short-season Single-A Auburn on June 23. COLLEGE: Went 6-5 with a 4.00 ERA (36 ER/81.0 IP) while striking out 51 in 17 games (nine starts)...Tossed two complete games...Is the son of former MLB player Travis Driskill. SIGNED BY: Tyler Wilt

		,		0		0		,			0			-		1 . / .					
YEAR	CLUB	W	L	ERA	G	GS	CG	SHO	SV	IP	Н	R	ER	HR	HB	BB	SO	SO/9	WP	BK	BAA
2018	GCL Nationals	0	0	9.00	1	0	0	0	0	2.0	3	2	2	0	0	0	0	0.0	1	0	.333
	Auburn	1	4	9.00	15	0	0	0	1	24.0	37	28	24	6	0	8	21	7.9	2	0	.352
2019										DID NOT	PITCH										
MINO	RS TOTALS	1	4	9.00	16	0	0	0	1	26.0	40	30	26	6	0	8	21	7.3	3	0	.351

DRISKILL, TANNER -

OD AGE: 24

- RHP

DUNLAP, ALEX	— C					
OD AGE: 25	HT: 6-2	WT : 195	BATS: R	THROWS: R	BORN: 10/6/94 The Woodlands, TX	SCHOOL: Stanford (CA) University
ODTAINED. Co	looted in the	20th round of	the 2017 Fire	+ Voor Blover Dreft		

CAREER NOTES: 2019: Set career-high marks in RBI (22), walks (32) and runs scored (19)...Matched a career-high with 11 doubles...Reached base safely in a season-high 12 straight games from May 1-June 8. 2017: Reported to the GCL Nationals following the 2017 Draft...Recorded a multi-homer game on July 25 vs. GCL Astros. COLLEGE: Missed the second half of the 2017 season due to injury, but was an All-Pac-12 honoree in 2016...In 2016, he posted a .292 batting average, a .392 on-base percentage and led all starters with a .447 slugging percentage. SIGNED BY: Bryan Byrne

iou ui	otartoro mitir a	., 0.088	6 po.c	ontago.			.,															
YEAR	CLUB	AVG	G	AB	R	Н	TB	2B	3B	HR	RBI	SH	SF	HP	BB	SO	SB	CS	OBP	SLG	OPS	E
2017	GCL Nationals	.239	24	71	10	17	27	1	0	3	12	0	1	6	8	12	0	1	.360	.380	.741	0
2018	Syracuse	.250	4	8	0	2	2	0	0	0	1	0	0	1	1	2	0	0	.400	.250	.650	0
	GCL Nationals	.294	6	17	2	5	7	2	0	0	3	0	0	0	2	4	0	0	.368	.412	.780	1
	Hagerstown	.277	35	112	15	31	55	9	0	5	16	1	3	6	13	26	0	0	.373	.491	.864	1
2019	Potomac	.231	59	186	19	43	63	11	0	3	22	0	1	3	32	62	0	0	.351	.339	.690	2
MINO	RS TOTALS	.249	128	394	46	98	154	23	0	11	54	1	5	16	56	106	0	1	.361	.391	.752	4

DUNN, JACK - INF

OD AGE: 23 HT: 6-2 WT: 185 BATS: R THROWS: R BORN: 9/5/96 Alpharetta, GA SCHOOL: Northwestern University (IL)

OBTAINED: Selected in the 20th round of the 2019 First-Year Player Draft.

CAREER NOTES: 2019: Played in 52 games for short-season Single-A Auburn following the 2019 First-Year Player Draft. COLLEGE: Was a first team All-Big Ten selection in 2019 and started every game at shortstop...Finished with 230 hits in his collegiate career, good for ninth in Northwestern history...Recorded 19 multi-hit games, the most on the team for the second consecutive year...Was a third team All-Big Ten selection in 2018 and played and started every game at shortstop. SIGNED BY: Justin Bloxom

YEAR CLUB	AVG	G	AB	R	Н	TB	2B	3B	HR	RBI	SH	SF	HP	BB	SO	SB	CS	OBP	SLG	OPS	E
2019 Auburn	.255	52	157	22	40	45	2	0	1	11	2	1	6	16	30	3	0	.344	.287	.631	7
MINORS TOTALS	.255	52	157	22	40	45	2	0	1	11	2	1	6	16	30	3	0	.344	.287	.631	7

DYSON, TYLER — RHP

OD AGE: 22 HT: 6-4 WT: 220 BATS: R THROWS: R BORN: 12/24/97 Bradenton, FL SCHOOL: University of Florida

OBTAINED: Selected in the fifth round of the 2019 First-Year Player Draft.

CAREER NOTES: 2020: Enters the season rated as the No. 17 prospect in Washington's system by Baseball America and the No. 19 prospect by MLBPipeline.com. 2019: Assigned to the GCL Nationals following the 2019 First-Year Player Draft...Promoted to short-season Single-A Auburn on July 10. COLLEGE: Went 3-2 with a 4.95 ERA (24 ER/43.2 IP) and 34 strikeouts in 11 games (nine starts) for the University of Florida in 2019. SIGNED BY: Alan Marr

YEAR CLUB	W	L	ERA	G	GS	CG	SHO	SV	IP	Н	R	ER	HR	НВ	BB	SO	SO/9	WP	BK	BAA
2019 GCL Nationals	0	0	0.00	1	1	0	0	0	2.0	0	0	0	0	0	0	3	13.5	0	0	.000
Auburn	2	1	1.14	8	8	0	0	0	31.2	20	8	4	1	3	8	14	4.0	1	0	.192
MINORS TOTALS	2	1	1.07	9	9	0	0	0	33.2	20	8	4	1	3	8	17	4.5	1	0	.182

EMILIANI, LEANDRO — INF/OF

OD AGE: 20 **HT**: 6-1 **WT**: 180 **BATS**: L **THROWS**: L **BORN**: 3/22/00 San Antero, COL

OBTAINED: Signed as a non-drafted free agent, July 5, 2017.

CAREER NOTES: 2019: Ranked among Nationals farmhands in OBP (1st, .467), OPS (3rd, .947), SLG (8th, .480) and AVG (8th, .299)...Reached base safely in 20 straight games from July 28-August 28, hitting .328 (20-for-61) with seven doubles and 14 RBI in that time. SIGNED BY: Eduardo Cabrera

84	o saij 20 mag	,aot 20,		,_0 (_0	01/			,,,,,,,,,,,,,,,,,,,,,,,,,,,,,,,,,,,,,,							u. u. o	abioia						
YEAR	CLUB	AVG	G	AB	R	Н	TB	2B	3B	HR	RBI	SH	SF	HP	BB	SO	SB	CS	OBP	SLG	OPS	E
2017								DII	NOT F	PLAY / S	igned L	ate.										_
2018	GCL Nationals	.245	43	151	21	37	60	12	1	3	23	1	2	2	9	32	0	0	.293	.397	.690	7
2019	GCL Nationals	.299	39	127	20	38	61	11	0	4	28	0	0	7	33	42	0	1	.467	.480	.947	3
MINO	RS TOTALS	.270	82	278	41	75	121	23	1	7	51	- 1	2	9	42	74	0	1	.381	.435	.816	10

EPPLER, TYLER — RHP

OD AGE: 27 HT: 6-5 WT: 230 BATS: R THROWS: R BORN: 1/5/93 College Station, TX SCHOOL: Sam Houston State (TX)

OBTAINED: Signed as a Minor League free agent, Jan. 8, 2020.

CAREER NOTES: 2018: Entered the season rated as the Pirates' No. 29 prospect by Baseball America. 2017: Entered the season ranked as Pittsburgh's No. 18 farmhand according to Baseball America. 2016: Spent his first full season at Double-A Altoona...Named an Eastern League mid-season All-Star. 2014: Ranked sixth in the New York-Penn League in ERA (2.49) and second in WHIP (0.95) and batting average (.213) in his first professional season...Originally selected by the Pittsburgh Pirates in the sixth round of the 2014 First-Year Player Draft. COLLEGE: Compiled a career record of 14-8 with a 3.28 ERA in 33 appearances (29 starts)...Named a second team All-Southland Conference in 2014 after going 9-6 with a 3.20 ERA and 67 strikeouts. SIGNED BY: Trevor Haley (PTI)

YEAR	CLUB	W	L	ERA	G	GS	CG	SHO	SV	IP	Н	R	ER	HR	НВ	BB	SO	SO/9	WP	BK	BAA
2014	Jamestown	3	2	2.49	14	14	0	0	0	68.2	54	24	19	6	1	11	49	6.4	1	0	.213
2015	Bradenton	6	1	2.58	14	12	1	0	1	66.1	58	23	19	1	1	14	46	6.2	1	0	.232
	Altoona	0	1	10.13	1	1	0	0	0	5.1	4	6	6	1	0	3	3	5.1	0	0	.211
2016	Altoona	9	10	3.99	27	27	1	0	0	162.1	176	78	72	14	6	33	106	5.9	3	2	.280
2017	Indianapolis	8	9	4.89	27	21	1	0	0	136.1	159	83	74	23	4	33	96	6.3	4	0	.292
2018	Indianapolis	13	6	3.59	28	25	0	0	0	153.0	160	63	61	13	6	39	118	6.9	0	1	.272
2019	Orix (Japan)	6	10	4.83	41	_	0	0	0	78.1	103	47	42	3	1	17	62	7.1	4	0	_
MINO	RS TOTALS	39	32	3.82	111	100	3	0	1	592.0	611	277	251	58	18	133	418	6.4	9	3	.267
JAPAN	TOTALS	6	10	4.83	41	_	0	0	0	78.1	103	47	42	3	1	17	62	7.1	4	0	_

BATS: R

BATS: R

THROWS: R

THROWS: L

TB 2B 3B

CG

BORN: 7/17/02 Cotui, DOM

DID NOT PITCH / Signed Late

BORN: 4/15/99 Caracas, VEN

DID NOT PLAY / Signed Late

HR RBI SH SF HP

12 0 0 0 11

HR ΗВ BB SO SO/9

> BB SO

SB CS

8

OBP SLG

.375 .388 .763 1

.319

BK BAA

OPS

.652

ΙP Н

CAREER NOTES: 2019: Drew a career-high three walks on Aug. 22 vs. GCL Mets. 2018: Named a Dominican Summer League mid-season All-Star. SIGNED BY: Juan Indriago

WT: 150

W L ERA

WT: 170

G AB

57 214 36 67 83 4 6 0 34 1 3 5 18 37

OBTAINED: Signed as a non-drafted free agent, July 3, 2017.

AVG

.313

.245 30 102 10 25 34 4

OBTAINED: Signed as a non-drafted free agent, Dec. 13, 2019.

CAREER NOTES: SIGNED BY: Modesto Ulloa

FARIAS, VICTOR — RHP HT: 6-2

FERNANDEZ, BRAIAN — OF

OD AGE: 20 HT: 6-1

2018 DSL Nationals

2019 GCL Nationals

OD AGE: 17

YEAR CLUB

YEAR CLUB

2019

MIN	ORS TOTALS	.291	l 8	37 3	16	46	92	117	8	7	1	46	1	3	5	29	61	13	11	.357	.370	.727	'
	RRER, JOSE A. — LHI																						
	AGE: 20 HT: 5-1		VT : 18		BATS:		THROV	/S: L	ВО	RN: 3/	3/00 N	laimón,	DOM										
	AINED: Signed as a REER NOTES: SIGNED					uly Z, Z	017.																
	R CLUB	W	L	ERA	G	GS	CG	SHO	SV		IP	Н	R	ER	HR	Н	R I	ВВ	SO	SO/9	WP	BK	BAA
201			•	LILL		- 40		0110		NOT P									-	00/0	***	DIK	DAN
	8 DSL Nationals	1	1	3.60	14	0	0	0	0).0	28	21	12	0		6	11	53	15.9	9	0	.230
201		2	3	2.91	9	2	0	0	0		1.2	13	8	7	0			13	24	10.0	5	0	.173
	IORS TOTALS	3	4	3.31	23	2	0	0	0		1.2	41	29	19	0			24	77	13.4	14	0	.208
ΞĪ	ORES, JECKSSON — I	INF																					
	AGE: 26 HT: 5-1		VT : 14	15 E	BATS:	R	THROV	/S : R	BO	RN: 10)/28/93	Cuida	d Boliv	ar, VE	N								
	AINED: Signed as a																						
	REER NOTES: 2019:																						
	e, hitting .314 (144-1																						
	aks of 12 games or i																					stolen	bases
	Oth, 13). 2012: Finis																						
	R CLUB	AVE			AB	R	Н	TB	2B	3B	HR	RBI	SH	SF	HP	BB	SO	SB	CS	OBP	SLG	OPS	
201		.238			43	25	34	37	3	0	0	15	5	2	3	27	20	10	7	.366	.259	.624	
201		.224			28	55	51	62	9	1	0	24	8	2	11	42	37	13	9	.367	.272	.639	
01		.246			42	25	35	39	4	0	0	17	5	2	1	23	25	13	3	.351	.275	.626	
01		.244			60	20	39	52	7	3	0	16	2	2	1	10	18	6	4	.289	.325	.614	
01		.305			41	29	43	57	9	1	1	15	3	0	3	15	19	15	5	.384	.404	.788	
01		.205			59	35	53	80	11	2	4	27	11	3	9	16	38	21	4	.272	.309	.581	
01	7 Wilmington	.257	7 9	96 3	04	31	78	104	14	3	2	21	21	3	3	24	63	7	5	.314	.342	.656	11
201	8 Northwest Arkansa	as .314	1 12	22 4	59	74	144	202	31	3	7	52	10	2	7	30	72	27	7	.363	.440	.804	15
01	9 Omaha	.249	11	16 4	10	48	102	142	14	1	8	52	13	7	6	42	75	17	5	.323	.346	.669	16
IIN	IORS TOTALS	.258	3 66	60 22	46	342	579	775	102	14	22	239	78	23	44	229	367	129	49	.335	.345	.680	111
407	ANCISCO, MICHAEL –	DUE)																				
	AGE: 18 HT: 6-1		VT : 16	33 E	BATS:	R	THROV	/S : R	ВО	RN: 5/	13/01	Santo D	omine	o. DOI	M								
	AINED: Signed as a					une 11	, 2019.																
	REER NOTES: SIGNED	W W	Modes1	to Ulloa ERA	G	GS	CG	SHO	SV		IP	Н	R	ER	HR	Н	R I	BB	SO	SO/9	WP	BK	BAA
	9 DSL Nationals	0	1	0.00	8	0	0	0	2		2.0	8	2	0	- 0		3	1	11	8.3	0	0	.195
	IORS TOTALS	0	1	0.00	8	0	0	0	2		2.0	8	2	0	0		3	1	11	8.3	0	0	.195
En	NCOIC OLIVED	ne.																					
	ANCOIS, OLIVER — (Age: 17 ht: 6-0		VT : 16	60 E	BATS:	L	THROV	VS: L	ВО	RN: 7/	11/02	Puerto I	Plata.	DOM									
	AINED: Signed as a					uly 12,	2018.																
	REER NOTES: SIGNED	AVE			AB	R	Н	ТВ	2B	3B	HR	RBI	SH	SF	HP	ВВ	SO	SB	CS	OBP	SLG	OPS	E
201		A	•		ND.					D NOT F								05		05.	OLU	0. (
	9 DSL Nationals	.190			58	11	11	14	1	1	0	3	0	0	2	10	11	1	3	.329	.241	.570	
MIN	IORS TOTALS	.190) 1	19	58	11	11	14	1	1	0	3	0	0	2	10	11	1	3	.329	.241	.570	0

FREEMAN, COLE - INF					
OD AGE: 25 HT: 5-9	WT : 175	BATS: R	THROWS: R	BORN: 9/27/94 Metairie, LA	SCHOOL: Louisiana State University
OBTAINED: Selected in t	he fourth round	of the 2017 Fi	rst-Year Player Draf	t.	

CAREER NOTES: 2020: Enters the season rated as the No. 21 prospect in Washington's system by Baseball America and the No. 26 prospect by MLBPipeline.com...Also is the "Fastest Baserunner" in Washington's system, per Baseball America. 2019: Named a Carolina League All-Star, CL Player of the Week (July 8-14) and CL post-season All-Star. Was awarded the 2019 Nationals Minor League Baserunner of the Year award...Ranked among Nationals farmhands in steals (1st, 31), hits (2nd, 141), runs scored (2nd, 82), AVG (5th, .311) and walks (6th, 53)...Also ranked in the Carolina League in hits (1st), runs scored (1st), steals (2nd), AVG (2nd), OBP (2nd, .394), OPS (4th, .798) and doubles (5th, 27)...Ended the year on a 10 game hit streak, going 17-for-36 (472) with three doubles. 2018: Ranked among South Atlantic League hitters in runs scored (3rd, 78), doubles (4th, 32) and stolen bases (7th, 26)...His 26 stolen bases were the most in Washington's system...Was named an Organization All-Star by MLBPipeline.com. COLLEGE: The College World Series runner-up led LSU with a .315 batting average while collecting 18 extra-base hits, 41 RBI and 54 runs scored...Ranked second among SEC players with 19 stolen bases in 2017 and compiled 45 steals in 61 attempts in his two seasons at LSU...He also stood out in the 2016 Cape Cod Baseball League, as he was named a CCBL All-Star and led the circuit with a .374 batting average...In 2016, he received SEC All-Defensive Team honors and made the SEC Academic Honor Roll... Was selected by Los Angeles (NL) in the 18th round of the 2016 First-Year Player Draft, but did not sign. SIGNED 8Y: Ed Gustafson

	0 1						,		,		0										
YEAR CLUB	AVG	G	AB	R	Н	TB	2B	3B	HR	RBI	SH	SF	HP	BB	SO	SB	CS	OBP	SLG	OPS	E
2017								DID NO	T PLAY	/ Injure	d										_
2018 Hagerstown	.266	122	447	78	119	166	32	3	3	43	8	4	16	47	59	26	8	.354	.371	.725	17
2019 Potomac	.311	123	453	82	141	183	27	3	3	49	14	3	11	53	60	31	6	.394	.404	.798	13
MINORS TOTALS	.289	245	900	160	260	349	59	6	6	92	22	7	27	100	119	57	14	.374	.388	.762	30

FUENTES, STEVEN — RHP

OD AGE: 22 HT: 6-2 WT: 175 BATS: R THROWS: R BORN: 5/4/97 Puerto Armuelles, PAN

OBTAINED: Signed as a non-drafted free agent, July 19, 2013.

CAREER NOTES: 2020: Enters the season rated as the No. 27 prospect in Washington's system by Baseball America and the No. 20 prospect by MLBPipeline.com. 2019: Started the season with Single-A Potomac before being promoted to Double-A Harrisburg on May 8...Went 6-5 with a 2.23 ERA (20 ER/80.2 IP) and one save in 23 games (11 starts) between the two clubs. 2018: Went 5-4 with six saves and a 2.78 ERA in 33 games between Single-A Hagerstown and Single-A Potomac...Held opponents to a .200 batting average...Struck out 70 batters against just 18 walks. SIGNED BY: Miguel Ruiz

YEAR	CLUB	W	L	ERA	G	GS	CG	SHO	SV	IP	Н	R	ER	HR	HB	BB	SO	SO/9	WP	BK	BAA
2013									DID	NOT PITCH	l / Signe	ed Late									
2014	DSL Nationals	2	3	2.30	15	9	0	0	0	54.2	50	24	14	2	8	17	62	10.2	4	0	.236
2015	GCL Nationals	3	4	5.22	11	6	0	0	0	39.2	46	29	23	3	5	15	33	7.5	7	0	.282
2016	Auburn	2	1	3.65	17	1	0	0	3	49.1	53	23	20	0	3	10	47	8.6	6	2	.275
2017	Hagerstown	4	3	4.41	25	1	0	0	2	63.1	80	33	31	9	6	13	53	7.5	4	0	.308
	Potomac	0	1	7.71	2	1	0	0	0	2.1	2	2	2	0	0	4	0	0.0	0	0	.250
2018	Hagerstown	2	1	2.35	9	0	0	0	3	23.0	17	7	6	0	0	2	27	10.6	1	0	.201
	Potomac	3	3	3.00	24	0	0	0	3	45.0	33	19	15	1	2	16	43	8.6	1	3	.198
2019	Potomac	1	1	0.53	8	0	0	0	1	17.0	8	3	1	0	1	7	26	13.8	1	0	.136
	Harrisburg	5	4	2.69	15	11	0	0	0	63.2	63	22	19	1	3	15	63	8.9	2	0	.252
MINNI	RS TOTALS	22	21	3 29	126	29	0	0	12	358.0	352	162	131	16	28	99	354	8 9	26	5	.252

GARCIA, JUAN — INF

OD AGE: 17 HT: 6-0 WT: 170 BATS: R THROWS: R BORN: 2/17/03 La Romana, DOM

OBTAINED: Signed as a non-drafted free agent, July 2, 2019

CAREER NOTES: SIGNED BY: Riki Vasquez

YEAR CLUB AVG G AB R H TB 2B 3B HR RBI SH SF HP BB SO SB CS OBP SLG OPS E 2019 DID NOT PLAY / Signed Late

GERALDO, ANGEL — INF

OD AGE: 18 HT: 6-1 WT: 160 BATS: R THROWS: R BORN: 6/14/01 Azua, DOM

OBTAINED: Signed as a non-drafted free agent, July 5, 2018

CAREER NOTES: 2019: His 16 doubles and 60 hits led the DSL Nationals, while his 30 RBI ranked second on the team...Hit safely in 10 straight games from Aug. 10-23, batting .385 (15-for-39) with three doubles, one triple and eight RBI. SIGNED BY: Modesto Ulloa

YEAR CLUB	AVG	G	AB	R	H	TB	2B	3B	HR	RBI	SH	SF	HP	BB	SO	SB	CS	OBP	SLG	OPS	E
2018							DII	D NOT F		igned L											_
2019 DSL Nationals	.282	55	213	23	60	81	16	1	1	30	2	2	5	6	36	4	3	.314	.380	.694	13
MINORS TOTALS	.282	55	213	23	60	81	16	1	1	30	2	2	5	6	36	4	3	.314	.380	.694	13

GERALDO, MANUEL—SS

OD AGE: 23 HT. 6-1 WT: 170 BATS: S THROWS: R BORN: 9/23/96 Azua, DOM

OBTAINED: Signed as a Minor League free agent, Dec. 12, 2019.

CAREER NOTES: 2019: Set career marks in double (22), triples (9) and RBI (53) while the nine triples ranked tied for third in the California League. 2018: Named a South Atlantic League mid-season All-Star.. Earned SAL Player of the Month honors for May, having batted .384 (38-for-99) with six homers and 20 RBI... Entered the season having the "Best Infield Arm" in the Giants minor league system, per Baseball America. 2017: Named a Northwest Leauge mid-season All-Star. 2014: Marked his first professional season... Driginally signed by San Francisco as a non-drafted free agent, July 2, 2013.

YEAR	CLUB	AVG	G	AB	R	Н	TB	2B	3B	HR	RBI	SH	SF	HP	BB	SO	SB	CS	OBP	SLG	OPS	E
2014	DSL Giants	.251	62	231	35	58	78	8	6	0	29	2	1	11	14	54	16	5	.323	.338	.661	29
2015	DSL Giants	.328	65	274	50	90	118	11	4	3	37	2	0	3	21	45	18	7	.383	.431	.813	21
2016	Salem-Keizer	.298	62	272	47	81	101	10	5	0	32	2	3	2	14	69	13	7	.333	.371	.705	21
	Augusta	.162	43	142	12	23	25	2	0	0	7	1	1	4	4	51	9	2	.205	.176	.381	6
2017	Augusta	.165	30	115	13	19	32	2	1	3	10	0	0	2	3	34	5	0	.200	.278	.478	8
	Salem-Keizer	.301	73	276	38	83	102	8	1	3	40	3	3	5	12	77	23	12	.338	.370	.707	13
2018	Augusta	.294	124	486	71	143	187	15	1	9	52	3	3	3	30	121	24	9	.337	.385	.722	19
2019	San Jose	.255	121	475	61	121	176	22	9	5	53	6	1	2	28	136	18	2	.298	.371	.669	15
MINO	RS TOTALS	.272	580	2271	327	618	819	78	27	23	260	19	12	32	126	587	126	44	.318	.361	.679	132

GOMEZ, ANTHONY — INF

OD AGE: 23 **HT:** 6-0 **WT:** 185 **BATS:** R **THROWS:** R **BORN:** 10/2/96 Hollywood, FL

SCHOOL: University of Texas Rio Grande Valley

OBTAINED: Selected in the 34th round of the 2019 First-Year Player Draft.

CAREER NOTES: 2019: Played in 21 games for the GCL Nationals following the 2019 First-Year Player Draft. COLLEGE: In his senior season at UTRGV, batted. 312 (69-for-221) with 10 doubles, two triples, four home runs, 49 RBI, 30 walks, five stolen bases and 39 runs scored...Led the team with 22 multi-hit games and 13 multi-RBI contests in 2019. SIGNED BY: Johnny DiPuglia

YEAR CLUB	AVG	G	AB	R	Н	TB	2B	3B	HR	RBI	SH	SF	HP	BB	SO	SB	CS	OBP	SLG	OPS	E
2019 GCL Nationals	.220	21	59	8	13	16	3	0	0	2	0	0	0	8	13	1	2	.313	.271	.585	1
MINORS TOTALS	.220	21	59	8	13	16	3	0	0	2	0	0	0	8	13	1	2	.313	.271	.585	1

GOMEZ, MIGUEL — RHP

OD AGE: 18 HT: 6-3 WT: 170 BATS: R THROWS: R BORN: 9/10/01 Panama City, PAN

OBTAINED: Signed as a non-drafted free agent, April 9, 2019.

UBTAINED: Signed as a non-drafted free agent, April 9, 2019.

CAREER NOTES: SIGNED BY: Miguel Ruiz

YEAR CLUB SO/9 ERA GS CG S۷ ΙP Н ER HB BB SO WF BK BAA G R HR 2019 DSL Nationals 0 3.45 0 28.2 29 22 7.0 .266 MINORS TOTALS 0 3.45 28.2 29 266 GOMEZ, NIOMAR

OD AGE: 21 HT: 6-3 WT: 173 BATS: R THROWS: R BORN: 9/9/98 Güiria, VEN

OBTAINED: Signed as a non-drafted free agent, July 2, 2016.

CAREER NOTES: 2019: Struck out a career-high nine batters across 5.0 scoreless innings on June 21 at Mahoning Valley...Made one appearance for Single-A Hagerstown after being promoted from short-season Single-A Auburn on Aug. 31. SIGNED BY: Salvador Donadelli

YEAR	CLUB	W	L	ERA	G	GS	CG	SHO	SV	IP	Н	R	ER	HR	НВ	BB	SO	SO/9	WP	BK	BAA
2016									DID	NOT PITCH	l / Signe	ed Late									
2017	DSL Nationals	1	3	4.07	12	12	0	0	0	55.1	49	29	25	2	4	21	53	8.6	3	1	.241
2018	GCL Nationals	0	1	8.24	8	6	0	0	0	31.2	49	30	29	2	3	8	27	7.7	1	0	.360
	Auburn	2	1	3.00	4	4	0	0	0	21.0	22	8	7	0	2	5	14	6.0	0	0	.275
2019	Auburn	1	5	4.26	12	12	0	0	0	57.0	63	37	27	4	5	27	67	10.6	3	1	.276
	Hagerstown	0	1	19.64	1	1	0	0	0	3.2	8	8	8	2	0	1	2	4.9	0	0	.444
MINO	RS TOTALS	4	11	5.12	37	35	0	0	0	168.2	191	112	96	10	14	62	163	8.7	7	2	.287

 GOMEZ, RAFAEL
 — RHP

 OD AGE:
 21
 HT:
 6-0
 WT:
 178
 BATS:
 R
 THROWS:
 R
 BORN:
 6/15/98 Azua, DOM

OBTAINED: Signed as a non-drafted free agent, June 14, 2016.

UARLI	LK MUTES: SIGNE	:וט ט	ı aus	to severii	IIU																
YEAR	CLUB	W	L	ERA	G	GS	CG	SHO	SV	IP	Н	R	ER	HR	HB	BB	SO	SO/9	WP	BK	BAA
2016	DSL Nationals	1	2	2.25	7	3	0	0	1	24.0	32	9	6	0	2	4	20	7.5	2	0	.323
2017	DSL Nationals	6	3	4.09	11	11	0	0	0	55.0	56	31	25	1	6	14	47	7.7	7	0	.265
2018	GCL Nationals	3	4	6.12	11	5	0	0	0	42.2	54	32	29	2	3	10	26	5.5	5	1	.309
2019	Auburn	2	6	6.36	13	10	0	0	0	58.0	80	43	41	5	6	23	36	5.6	2	0	.333
MINO	RS TOTALS	12	15	5.06	42	29	0	0	1	179.2	222	115	101	8	17	51	129	6.5	16	1	.306

OBTAINED: Signed as a non-drafted free agent, July 2, 2018.

CARE	ER NOTES: 2019: I	Reached b	ase saf	ely in 15	straigh	t games	June 5-	29, rec	ording	two dou	ıbles, tı	wo trip	iles, o	ne hom	ier and	11 RBI	in tha	t time.	SIGNED	BY: Vir	gilio De Le	.eon
YEAR	CLUB	AVG	G	AB	R	Н	TB	2B	3B	HR	RBI	SH	SF	HP	BB	SO	SB	CS	OBP	SLG	OPS	Ē
2018								DIE	I TON C	PLAY / S	igned I	Late										_
2019	DSL Nationals	.256	49	172	24	44	76	9	4	5	32	0	2	6	22	47	1	3	.356	.442	.798	2
MINO	RS TOTALS	.256	49	172	24	44	76	9	4	5	32	0	2	6	22	47	1	3	.356	.442	.798	_2

GONZALEZ, MERANDY — RHP

OD AGE: 24 HT: 6-0 WT: 216 BATS: R THROWS: R BORN: 10/9/95 Cotui, DOM

OBTAINED: Signed as a Minor League free agent, Jan. 7, 2020.

CAREER NOTES: 2019: Began the year with Single-A Palm Beach before joining Double-A Springfield...Played five games (two starts) for the GCL Cardinals during a rehab stint. 2018: Made his Major League debut on April 19 at Milwaukee...In three stints with Miami, went 2-1 with a 5.73 ERA (14 ER/22.0 IP) and 19 strikeouts over eight appearances (one start)...Earned his first career win on April 25 at Los Angeles (NL). 2017: Combined for a 13-3 record with one save and a 1.66 ERA (24 ER/130.1 IP) between Single-A Columbia, Single-A St. Lucie and Single-A Jupiter...Named South Atlantic League mid-season All-Star and SAL Player of the Month in April. 2013: Made his professional debut with the DSL Mets...Originally signed by New York (NL) as a non-drafted free agent, March 6, 2013.

YEAR	CLUB	W	L	ERA	G	GS	CG	SHO	SV	IP	Н	R	ER	HR	HB	BB	SO	SO/9	WP	BK	BAA
2013	DSL Mets2	4	1	2.82	14	2	0	0	1	44.2	39	18	14	0	2	16	29	5.8	5	2	.234
2014	DSL Mets2	0	2	5.48	6	5	0	0	0	21.1	24	16	13	1	3	8	22	9.3	3	0	.286
	DSL Mets1	3	2	2.39	8	8	0	0	0	37.2	29	14	10	2	4	9	27	6.5	3	0	.215
2015	GCL Mets	2	1	2.05	4	2	1	1	0	22.0	9	6	5	1	1	3	25	10.2	1	1	.120
	Kingsport	2	2	2.82	9	7	0	0	0	44.2	40	18	14	1	5	19	39	7.9	1	0	.240
2016	Brooklyn	6	3	2.87	14	14	0	0	0	69.0	65	29	22	2	2	27	71	9.3	7	0	.254
2017	Columbia	8	1	1.55	11	11	0	0	0	69.2	50	16	12	3	6	13	65	8.4	1	0	.200
	St. Lucie	4	2	2.23	6	6	0	0	0	36.1	33	12	9	1	0	8	24	5.9	2	1	.232
	Jupiter	1	0	1.11	5	3	0	0	1	24.1	18	4	3	0	1	5	14	5.2	2	0	.212
2018	Jacksonville	3	6	4.32	14	14	0	0	0	73.0	68	37	35	7	5	33	47	5.8	7	1	.256
	Miami	2	1	5.73	8	1	0	0	0	22.0	31	14	14	4	0	8	19	7.8	0	0	.326
2019	Palm Beach	1	0	0.00	2	0	0	0	0	2.0	1	0	0	0	0	1	2	9.0	0	0	.143
	GCL Cardinals	0	0	0.00	5	2	0	0	0	6.0	4	0	0	0	0	2	10	15.0	0	0	.211
	Springfield	2	3	6.64	34	1	0	0	4	40.2	54	33	30	5	2	31	39	8.6	6	1	.318
MINOR	RS TOTALS	36	23	3.06	132	75	1	1	6	491.1	434	203	167	23	31	175	414	7.6	38	6	.238
MLB T	OTALS	2	1	5.73	8	1	0	0	0	22.0	31	14	14	4	0	8	19	7.8	0	0	.326

GONZALEZ, PEDRO — RHP

OD AGE: 19 HT: 6-2 WT: 183 BATS: R THROWS: R BORN: 7/16/00 Chitré, PAN

OBTAINED: Signed as a non-drafted free agent, Dec. 27, 2016.

CAREER NOTES: 2019: Threw 5.0 no-hit innings with a career-high seven strikeouts on Aug. 3 at GCL Cardinals. SIGNED BY: Miguel Ruiz

					0						-0					0					
YEAR	CLUB	W	L	ERA	G	GS	CG	SHO	SV	IP	Н	R	ER	HR	HB	BB	SO	SO/9	WP	BK	BAA
2017	DSL Nationals	1	3	5.30	12	12	0	0	0	52.2	65	35	31	2	4	21	44	7.5	14	0	.300
2018	DSL Nationals	3	1	1.46	7	7	0	0	0	37.0	27	8	6	1	4	8	39	9.5	5	0	.200
	GCL Nationals	1	2	9.60	5	2	0	0	0	15.0	20	20	16	4	3	5	14	9.0	0	0	.313
2019	GCL Nationals	1	2	3.81	8	2	0	0	2	28.1	25	15	12	1	3	15	21	6.7	3	0	.245
	Auburn	1	4	9.69	5	5	0	0	0	13.0	19	20	14	0	3	7	9	6.2	2	0	.306
MINO	RS TOTALS	7	12	4.87	37	28	0	0	2	146.0	156	98	79	8	13	56	128	7.9	24	0	.269

GUILLEN, ANGEL — RHP

OD AGE: 23 HT: 6-2 WT: 150 BATS: R THROWS: R BORN: 1/24/97 Maracay, VEN

OBTAINED: Signed as a non-drafted free agent, July 2, 2013.

CAREER NOTES: 2019: Began the season with Single-A Hagerstown before being promoted to Single-A Potomac on Aug. 2...Posted a 3.27 ERA (28 ER/77.0 IP) with six saves in 29 games (two starts) between the two clubs. 2018: Named a mid-season New York-Penn League All-Star. SIGNED BY: Salvado Donadelli

YEAR	CLUB	W	L	ERA	G	GS	CG	SHO	SV	IP	Н	R	ER	HR	HB	BB	SO	SO/9	WP	BK	BAA
2013									DID	NOT PITCH	I / Sign	ed Late									
2014	DSL Nationals	0	0	7.94	5	0	0	0	0	5.2	7	8	5	0	1	4	2	3.2	4	0	.304
2015	DSL Nationals	1	4	6.08	17	1	0	0	1	26.2	32	18	18	2	2	10	37	12.5	0	0	.296
2016	DSL Nationals	4	1	1.67	12	11	0	0	0	54.0	39	17	10	2	2	12	50	8.3	5	1	.205
2017	Auburn	0	3	4.30	5	2	0	0	0	14.2	17	16	7	5	2	2	14	8.6	2	0	.279
	GCL Nationals	2	1	3.42	11	1	0	0	1	23.2	23	9	9	1	0	5	19	7.2	3	0	.264
2018	Auburn	5	2	2.84	15	2	0	0	1	57.0	49	26	18	3	5	15	49	7.7	11	2	.240
2019	Hagerstown	1	3	3.32	22	2	0	0	5	62.1	50	28	23	4	2	21	73	10.5	6	1	.213
	Potomac	0	0	3.07	7	0	0	0	1	14.2	14	6	5	0	3	4	14	8.6	1	0	.241
MINO	RS TOTALS	13	14	3.31	94	19	0	0	9	258.2	231	128	95	17	17	73	258	9.0	32	4	.239

HARRISON, KAINOA JOHN (KJ) — INF/C

OD AGE: 23 HT: 6-0 WT: 208 BATS: R THROWS: R BORN: 8/11/96 Kailua, HI SCHOOL: Oregon State University

OBTAINED: Acquired from Milwaukee along with INF Gilbert Lara in exchange for LHP Gio Gonzalez, Aug. 31, 2018.

CAREER NOTES: 2019: Started the season with Single-A Hagerstown before being promoted to Single-A Potomac on April 26...Ranked among Nationals minor league hitters in walks (5th, 59), doubles (6th, 29), extra-base hits (7th, 43) and RBI (9th, 63)...Reached base safely in 19 straight games from May 18-June 7. 2018: Appeared at first base (54 G) and catcher (26 G)...Was tied for fifth in the Midwest League with 29 doubles...Was acquired by the Nationals at the end of the Minor League season...Did not appear in a game in Washington's chaim...Entered the season rated by Baseball America as the No. 16 prospect and by MLB.com as the No. 29 prospect in Milwaukee's Minor League system. 2017: Hit .308 with 14 doubles, 10 homers, 33 RBI, 23 walks and 38 runs scored in 48 games for Rookie-level Helena. COLLEGE: Was selected by Milwaukee in the third round of the 2017 First-Year Player Draft...Played three seasons at Oregon State University...Was three-time All-Pac-12 Conference first team...Was the Pac-12 Freshman of the Year....Was selected in the 25th round of the 2014 MLB First-Year Player Draft by the Cleveland Indians, but did not sign...His father, Kenny, played baseball at Hawaii and later professionally in the Pirates and Twins systems as well as in Japan. SIGNED BY. Shawn Whalen (MIL)

YEAR	CLUB	AVG	G	AB	R	Н	TB	2B	3B	HR	RBI	SH	SF	HP	BB	SO	SB	CS	OBP	SLG	OPS	E
2017	Helena	.308	48	185	38	57	101	14	0	10	33	0	3	3	23	55	0	0	.388	.546	.934	1
2018	Wisconsin	.228	115	417	45	95	160	29	0	12	51	0	5	5	39	147	2	2	.298	.384	.682	3
2019	Hagerstown	.404	16	57	11	23	37	8	0	2	16	0	0	1	8	10	0	0	.485	.649	1.134	0
	Potomac	.344	101	357	49	87	143	21	1	11	47	0	1	4	51	98	2	1	.344	.401	.744	1
MINOF	RS TOTALS	.258	280	1016	143	262	441	72	1	35	147	0	9	13	121	310	4	3	.342	.434	.776	5

0

BTAI		— LHF	,																		
	IE: 20 HT: 5-1		NT: 16		BATS: I		THROW 2016	S : L	BOF	RN: 8/3/99	Barcelo	ıa, VEN	V								
ΔKFI	ER NOTES: 2019: \$							rs of one	e_hit sc	nreless reli	ef on Aug	20 v	Gree	nville '	2018- Ir	his fir	st dome	etir seas	on went	3-0 w	ith two
	and a 2.31 ERA in																				
	CLUB	W	L	ERA	G	GS	CG	SHO	SV	IP	Н	R	ER	HR	НВ	ВВ	SO	SO/9	WP	BK	BAA
16		2	1	1.32	8	0	0	0	1	13.2	3	2	2	0	1	5	14	9.2	0	0	.073
117	DSL Nationals	1	1	2.10	12	12	0	0	0	55.2	43	17	13	0	5	22	61	9.7	5	1	.216
	GCL Nationals	2	0	2.14	13	0	0	0	2	33.2	29	10	8	0	2	-8	31	8.3	0	1	.228
	Auburn	1	0	2.77	3	0	0	0	0	13.0	7	4	4	0	2	6	10	6.9	1	1	.152
119	Auburn	3	1	2.51	10	1	0	0	0	32.1	30	12	9	0	0	5	33	9.2	3	0	.254
	Hagerstown	1	2	5.00	6	0	0	0	1	18.0	17	10	10	0	0	6	16	8.0	2	0	.250
NOI	RS TOTALS	10	5	2.49	52	13	0	0	4	166.1	129	55	46	0	10	52	165	8.9	11	3	.215
arn	IANDEZ. DANIEL —	- INF																			ĺ
	E: 19 HT: 6-0		NT : 17	70	BATS: I	L '	THROW	'S : R	BOF	RN: 9/21/0	0 San Ju	an de l	os Mor	ros. VE	N						
BTAI	INED: Signed as a				gent, Ju									,							
REI	ER NOTES: SIGNED	D BY: J	Juan Ir	ndriago																	
	CLUB	AVG	3	G	AB	R	Н	TB	2B	3B HF		SH	SF	HP	BB	SO S	SB C	S OBP	SLG	OP	S I
17										NOT PLAY											
18 19	DSL Nationals	.255	5 5	58 1	196	32	50	73	11	3 2 DID NO		1	2	9	25	55	12 :	3 .362	.372	.73	5 27
	RS TOTALS	.255	5 5	58 1	196	32	50	73	11	3 2		1	2	9	25	55	12 :	3 .362	.372	.73	5 2
e Ag	e-A Auburn before I ggies to the school aign, as he was na		oromot																		
AR				earance	in the	Colleg	ge World	on Aug. d Series	2. COLI Name	.EGE: As the d to the SE	ne team's EC All-De	Friday fensive	y starte e team	er, Hill p in 201	osted a 7Also	3.18 El receive	RA in 96 d recog	6.1 inning gnition fo	gs (16 st r his 201	arts), l 16 sopl	eadin; nomor
		med to	the All	earance I-Ameri	in the	Colleg and tea	ge World m by <i>B</i>	on Aug. d Series <i>aseball</i>	2. COLI Name <i>America</i>	.EGE: As the description of the second secon	ne team's C All-De team by t	Friday fensive he Nat	y starte e team tional C	er, Hill p in 201 Collegia	osted a 7Also te Basel	3.18 El receive pall Wri	RA in 96 ed recog ters Ass	6.1 inning gnition fo sociation.	gs (16 st r his 201 SIGNED	arts), l l6 sopl BY: Ty	eading nomore ler Wil
		med to W	the All	earance I-Ameri ERA	in the ca seco	Colleg and tea	ge World m by <i>B</i>	on Aug. d Series <i>aseball</i> SHO	2. COLI Name America SV	.EGE: As the description of the SE and third IP	ne team's C All-De team by t	Friday fensive he Nat	y starte e team ional C ER	er, Hill p in 201 Collegia HR	osted a 7Also te Basel HB	3.18 El receive all Write BB	RA in 96 ed recog ters Ass SO	6.1 inning nition for sociation.	gs (16 st r his 201 SIGNED WP	arts), I 16 sopl BY: Ty BK	eading nomor ler Wil BAA
	Auburn	med to W 0	the All	earance I-Ameri ERA 2.63	in the ca seco	Collegond tea	ge World m by <i>B</i>	on Aug. d Series aseball SHO 0	2. COLI sName America SV 0	EGE: As the description of the SE and third IP 13.2	ne team's C All-De team by t H 12	Friday fensive he Nat R 7	y starte e team tional C ER 4	er, Hill p in 201 Collegia HR 0	osted a 7Also te Basel HB 0	3.18 El receive pall Write BB 3	RA in 96 ed recog ters Ass SO 9	5.1 inning gnition for sociation. SO/9 5.9	gs (16 st r his 201 SIGNED WP 1	arts), I 16 sopi BY: Ty BK 0	eading nomor ler Wil BAA .214
17	Auburn Hagerstown	med to W	the All	ERA 2.63 6.07	in the ca seco	Collegond tea GS 3 6	ge World m by Ba CG 0 0	on Aug. d Series aseball SHO 0 0	2. COLI Name America SV	d to the SE, and third IP 13.2 29.2	ne team's EC All-De team by t H 12 41	Friday fensive he Nat R 7 22	y starte e team cional C ER 4 20	er, Hill p in 201 Collegia HR 0 4	osted a 7Also te Basel HB 0 3	3.18 El receive pall Write BB 3 5	RA in 96 ed recog ters Ass SO 9 30	5.1 inning gnition for occiation. SO/9 5.9 9.1	gs (16 st r his 201 Signed WP 1 7	arts), I 16 sopt BY: Ty BK 0 0	eading nomore ler Wil BAA .214 .318
17	Auburn Hagerstown Hagerstown	w 0 0	the All	ERA 2.63 6.07 3.08	in the ca seco	Collegond tea	ge World m by <i>B</i>	on Aug. d Series aseball SHO 0	2. COLI sName America SV 0 0	EGE: As the description of the SE and third IP 13.2	ne team's C All-De team by t H 12	Friday fensive he Nat R 7	y starte e team tional C ER 4	er, Hill p in 201 Collegia HR 0	7Also te Basel HB 0 3 4	3.18 El receive pall Write BB 3	RA in 96 ed recog ters Ass SO 9	5.1 inning gnition for sociation. SO/9 5.9	gs (16 st r his 201 SIGNED WP 1	arts), I 16 sopi BY: Ty BK 0	eading nomor ler Wil .214 .318 .250
17 18	Auburn Hagerstown	w 0 0 4	the All	ERA 2.63 6.07	in the ca seco	GS GS 3 6 10	ge World m by B CG 0 0	on Aug. d Series aseball SHO 0 0 1	2. COLI sName America SV 0 0 0	ege: As the decision of the SE and third IP 13.2 29.2 49.2	ne team's CC AII-De team by t H 12 41 46 8	Friday fensive he Nat R 7 22 22 4	y starte e team ional C ER 4 20 17	er, Hill p in 201 Collegia HR 0 4	osted a 7Also te Basel HB 0 3	3.18 El receive pall Writ BB 3 5 18	RA in 96 d recog ters Ass SO 9 30 35	5.1 inning gnition fo sociation. SO/9 5.9 9.1 6.3	gs (16 star his 201 SIGNED WP 1 7 5	arts), I 16 sopt BY: Ty BK 0 0	eading nomor ler Wil .214 .318 .250
17 18 19	Auburn Hagerstown Hagerstown	w 0 0 4	the All	ERA 2.63 6.07 3.08	in the ca seco	GS GS 3 6 10	ge World m by B CG 0 0	on Aug. d Series aseball SHO 0 0 1	2. COLI sName America SV 0 0 0	EGE: As the distribution of the SE (a), and third (b) (b) (c) (c) (c) (c) (c) (c) (c) (c) (c) (c	ne team's CC AII-De team by t H 12 41 46 8	Friday fensive he Nat R 7 22 22 4	y starte e team cional C ER 4 20 17	er, Hill p in 201 Collegia HR 0 4	7Also te Basel HB 0 3 4	3.18 El receive pall Writ BB 3 5 18	RA in 96 d recog ters Ass SO 9 30 35	5.1 inning gnition fo sociation. SO/9 5.9 9.1 6.3	gs (16 star his 201 SIGNED WP 1 7 5	arts), I 16 sopt BY: Ty BK 0 0	BAA .214 .318 .250
17 18 19 NO I	Auburn Hagerstown Hagerstown GCL Nationals RS TOTALS LDO, ABRAHAN	0 0 4 0 4 RHP	the All 1 1 3 2	ERA 2.63 6.07 3.08 4.50	e in the ca second 4 6 10 2	Collegond tea GS 3 6 10 2	ge World m by B CG 0 0 1	on Aug. d Series aseball SHO 0 0 1 0	2. COLI sName <i>America</i> SV 0 0 0 0 0 0 0	EGE: As the SEE, and third IP 13.2 29.2 49.2 6.0 ID NOT PITO 99.0	ne team's CC All-De team by H 12 41 46 8 CH / Injui	Friday fensive the Nat R 7 22 22 4 red 55	y starte e team cional C ER 4 20 17 3	er, Hill p in 201 Collegia HR 0 4 0 0	osted a 7Also te Basel HB 0 3 4 2	3.18 El receive pall Writ BB 3 5 18 4	RA in 96 d recog ters Ass SO 9 30 35 5	5.1 inning gnition fo cociation. SO/9 5.9 9.1 6.3 7.5	gs (16 st r his 201 SIGNED WP 1 7 5	arts), I 16 sopl BY: Ty BK 0 0 0	BAA .214 .318 .250
17 18 19 NOI RAI	Auburn Hagerstown Hagerstown GCL Nationals	0 0 4 0	the All 1 1 3 2	ERA 2.63 6.07 3.08 4.50 4.00	e in the ca second 4 6 10 2 22	Collegond tea GS 3 6 10 2 21	ge World m by B CG 0 0 1 0 1 1 THROW	on Aug. d Series aseball SHO 0 0 1 0	2. COLI sName <i>America</i> SV 0 0 0 0 0 0 0	LEGE: As the distribution of the SE (see and third) IP 13.2 29.2 49.2 6.0 ID NOT PITO	ne team's CC All-De team by H 12 41 46 8 CH / Injui	Friday fensive the Nat R 7 22 22 4 red 55	y starte e team cional C ER 4 20 17 3	er, Hill p in 201 Collegia HR 0 4 0 0	osted a 7Also te Basel HB 0 3 4 2	3.18 El receive pall Writ BB 3 5 18 4	RA in 96 d recog ters Ass SO 9 30 35 5	5.1 inning gnition fo cociation. SO/9 5.9 9.1 6.3 7.5	gs (16 st r his 201 SIGNED WP 1 7 5	arts), I 16 sopl BY: Ty BK 0 0 0	BAA .214 .318 .250
17 18 19 Noi Rai Age	Auburn Hagerstown Hagerstown GCL Nationals RS TOTALS LDO, ABRAHAN EE: 21 HT: 6-0 INED: Signed as a ER NOTES: SIGNEI	W 0 0 4 0 0 4	the All 1 1 3 2 7 WT: 17 rafted Modes	ERA 2.63 6.07 3.08 4.50 4.00	e in the ca second 4 6 10 2 22 BATS: If gent, Min	Collegond tea GS 3 6 10 2 21 R ay 31,	ge World m by B. CG 0 0 1 0 1 THROW 2018.	on Aug. d Series aseball SHO 0 0 1 0	2. COLI sName America SV 0 0 0 0 0 0	EGE: As the dother SE, and third IP 13.2 29.2 49.2 6.0 ID NOT PITO 99.0 RN: 10/7/9	ne team's EC All-De team byt H 12 41 46 8 CH / Injui	fensive he Nat R 7 22 22 4 red 55	y starte e team cional C ER 4 20 17 3 44	er, Hill p in 201 Collegia HR 0 4 0 0	osted a 7Also te Basel HB 0 3 4 2	3.18 El receive pall Writ BB 3 5 18 4	RA in 96 d recog ters Ass SO 9 30 35 5	5.1 inning gnition for sociation. S0/9 5.9 9.1 6.3 7.5	gs (16 st. r his 201 SIGNED WP 1 7 5 1	arts), I l6 sopl BY: Ty BK 0 0 0	eadin; nomorn ler Wil BAA .214 .318 .250 .348
17 18 19 Noi Rai Rei Ar	Auburn Hagerstown Hagerstown GCL Nationals RS TOTALS LOO, ABRAHAN EE: 21 HT: 6-0 INCE: Signed as a ER NOTES: SIGNET CLUB	W 0 0 4 0 4 0 W N 1 1 1 1 1 1 1 1 1 1 1 1 1 1 1 1 1 1	the All 1 1 3 2 7 WT: 17 rafted Modes: L	ERA 2.63 6.07 3.08 4.50 4.00 free ag to Ulloa ERA	e in the ca second 4 6 10 2 22 BATS: If gent, Mai	Collegond tea GS 3 6 10 2 21 R ay 31,	ge World m by B. CG 0 0 1 0 1 THROW 2018.	on Aug. d Series aseball SHO 0 0 1 0	2. COLI sName America SV 0 0 0 0 0 0 0	EGE: As the dother SE, and third IP 13.2 29.2 49.2 6.0 ID NOT PITO 99.0 IP	ne team's EC All-De team byt H 12 41 46 8 CH / Injui 107	Friday fensive he Nat R 7 22 22 4 red 55	y starte e team cional C ER 4 20 17 3 44	er, Hill p in 201 Collegia HR 0 4 0 0	osted a 7Also te Basel HB 0 3 4 2 9	3.18 El receive pall Writ BB 3 5 18 4 30	RA in 96 d recog ters Ass SO 9 30 35 5 79	5.1 inning gnition for cociation. S0/9 5.9 9.1 6.3 7.5 7.2	gs (16 st. r his 201 SIGNED WP 1 7 5 1 14	arts), I l6 sopl BY: Ty BK 0 0 0	eading nomore ler Wil BAA .214 .318 .250 .348
17 18 19 NOI RAI REI AR 18	Auburn Hagerstown Hagerstown GCL Nationals RS TOTALS LOO, ABRAHAN SE: 21 HT: 6-0 NED: Signed as a ER NOTES: SIGNEL CLUB DSL Nationals	W 0 0 4 0 0 4 0 W 1 1 1 1 1 1 1 1	the All 1 1 3 2 7 WT: 17 rafted Modest L 3	ERA 2.63 6.07 3.08 4.50 4.00 free ag to Ulloa ERA 3.65	e in the ca second 4 6 10 2 22 BATS: If gent, Min	Collegond tea GS 3 6 10 2 21 R Ray 31,	ge World m by B. CG 0 0 1 0 1 THROW 2018.	on Aug. d Series aseball SHO 0 0 1 0 1 SS: R	2. COLI sName America SV 0 0 0 0 0 0 0 0	EGE: As the dother SE, and third IP 13.2 29.2 49.2 6.0 ID NOT PITO 99.0 IP 44.1	e team's C All-De team by the standard of the	Friday fensive he Nat R 7 22 22 4 4 red 55	y startet e e team ER 4 20 17 3 44 ER 18	er, Hill p in 201 Collegia HR 0 4 0 0 4	osted a 7Also te Basel HB 0 3 4 2	3.18 El receive pall Writ BB 3 5 18 4 30	RA in 96 d recog ters Ass SO 9 30 35 5 79 SO 55	5.1 inning gnition for sociation. S0/9 5.9 9.1 6.3 7.5 7.2	gs (16 st. r his 201 SIGNED WP 1 7 5 1 1 4 WP 12	arts), I d 6 sopil BY: Tyy BK 0 0 0 0 0	eading nomore ler Will BAA .214 .318 .250 .348 .273
17 18 19 NOI RAI AR 18 19	Auburn Hagerstown Hagerstown GCL Nationals RS TOTALS LDO, ABRAHAN EE: 21 HT: 6-0 INED: Signed as a ER NOTES: SIGNET CLUB DSL Nationals GCL Nationals	W 0 0 4 0 0 4 0 W 1 1 1 1	the All L 1 1 3 2 7 WT: 17 rafted Modes: L 3 3	ERA 2.63 6.07 3.08 4.50 4.00 Free ag to Ulloa ERA 3.65 1.99	e in the ca second 4 6 10 2 22 BATS: I gent, Mai G 12 6	Colleg ond tea GS	ge World m by B. CG	on Aug. d Series aseball SHO 0 0 1 0 1 SE: R	2. COLI 3Name America SV 0 0 0 0 0 0 0 0 0 0 0 0 0	EGE: As tid to the SE ; and third IP 13.2 29.2 49.2 6.0 ID NOT PITO 99.0 IP 10/7/9 IP 44.1 22.2	e team's C All-De team by the	Friday Fr	y starte e team of the team of	er, Hill p in 201 Collegia HR 0 4 0 0 4	osted a 7Also te Basel HB 0 3 4 2 9	3.18 El receive pall Write BB 3 5 18 4 30 BB 27 13	RA in 96 d recog ters Ass SO 9 30 35 5 79 SO 55 13	5.1 inning mition for sociation. S0/9 5.9 9.1 6.3 7.5 7.2 S0/9 11.2 5.2	gs (16 st. r his 201 SIGNED WP 1 7 5 1 1 4 WP 12 1 1	arts), I de sopl BY: Ty BK 0 0 0 0	BAA .214 .318 .250 .348 .273
17 18 19 NOI RAI REI AR 18	Auburn Hagerstown Hagerstown GCL Nationals RS TOTALS LOO, ABRAHAN SE: 21 HT: 6-0 NED: Signed as a ER NOTES: SIGNEL CLUB DSL Nationals	W 0 0 4 0 0 4 0 W 1 1 1 1 1 1 1 1	the All 1 1 3 2 7 WT: 17 rafted Modest L 3	ERA 2.63 6.07 3.08 4.50 4.00 free ag to Ulloa ERA 3.65	e in the ca second 4 6 10 2 22 BATS: If gent, Min	Collegond tea GS 3 6 10 2 21 R Ray 31,	ge World m by B. CG 0 0 1 0 1 THROW 2018.	on Aug. d Series aseball SHO 0 0 1 0 1 SS: R	2. COLI sName America SV 0 0 0 0 0 0 0 0	EGE: As the dother SE, and third IP 13.2 29.2 49.2 6.0 ID NOT PITO 99.0 IP 44.1	e team's C All-De team by the standard of the	Friday fensive he Nat R 7 22 22 4 4 red 55	y startet e e team ER 4 20 17 3 44 ER 18	er, Hill p in 201 Collegia HR 0 4 0 0 4	osted a 7Also te Basel HB 0 3 4 2	3.18 El receive pall Writ BB 3 5 18 4 30	RA in 96 d recog ters Ass SO 9 30 35 5 79 SO 55	5.1 inning gnition for sociation. S0/9 5.9 9.1 6.3 7.5 7.2	gs (16 st. r his 201 SIGNED WP 1 7 5 1 1 4 WP 12	arts), I d 6 sopil BY: Tyy BK 0 0 0 0 0	eadin; nomori ler Will BAA .214 .318 .250 .348 .273
117 118 119 1NOI AREI 118 118 119 1NOI	Auburn Hagerstown Hagerstown GCL Nationals RS TOTALS LOO, ABRAHAN EE: 21 HT: 6-0 INED: Signed as a ER NOTES: SIGNET CLUB DSL Nationals GCL Nationals RS TOTALS LOO, BERNARDO	M	the All L 1 1 3 2 7 WT: 17 rafted Modes: L 3 3 6	ERA 2.63 6.07 3.08 4.50 4.00 ERA 3.65 1.99 3.09	BATS: 1 22 BBATS: 1 12 6 18	Collegond tea GS 3 6 10 2 21 R R 7 3 10	ge World m by B. CG	on Aug. d Series aseball SHO 0 1 1 SHO 0 0 1 0 0 1 0 0 0 0 0 0 0	2. COLL 3Name America SV 0 0 0 0 0 0 0 0 0 0 0	EGE: As tid to the SE, and third in the SE, and the SE, a	ne team's CC All-De team by t H 12 41 46 8 CH / Injui 107 8 Santo H 35 19 54	Friday fensive the Nat R 7 22 22 4 4 red 55	y starte e team (ional 0 ER 4 20 17 3 44 4 4 4 5 5 23	er, Hill p in 201 Collegia HR 0 4 0 0 4	osted a 7Also te Basel HB 0 3 4 2 9	3.18 El receive pall Write BB 3 5 18 4 30 BB 27 13	RA in 96 d recog ters Ass SO 9 30 35 5 79 SO 55 13	5.1 inning mition for sociation. S0/9 5.9 9.1 6.3 7.5 7.2 S0/9 11.2 5.2	gs (16 st. r his 201 SIGNED WP 1 7 5 1 1 4 WP 12 1 1	arts), I de sopl BY: Ty BK 0 0 0 0	eading nomore ler Will BAA .214 .318 .250 .348 .273
17 18 19 NOI RAI 18 19 NOI	Auburn Hagerstown Hagerstown GCL Nationals GCL Nationals LDO, ABRAHAN EE: 21 HT: 6-0 BERNARDOSE GCL Nationals GCL Nationals GCL Nationals RS TOTALS LDO, BERNARDO EE: 19 HT: 6-2	M	The All L 1 1 3 2 7 7 17 17 17 17 18 18	ERA 2.63 6.07 3.08 4.50 4.00 ERA 3.65 1.99 3.09	BATS: 1 BATS: 1 BATS: 1	Collegond tea GS 3 6 10 2 21 21 RR 3 10 RR RR RR RR RR RR RR	ge World m by B. CG	on Aug. d Series aseball SHO 0 1 1 SHO 0 0 1 0 0 1 0 0 0 0 0 0 0	2. COLL 3Name America SV 0 0 0 0 0 0 0 0 0 0 0	EGE: As tid to the SE ; and third IP 13.2 29.2 49.2 6.0 ID NOT PITO 99.0 IP 10/7/9 IP 44.1 22.2	ne team's CC All-De team by t H 12 41 46 8 CH / Injui 107 8 Santo H 35 19 54	Friday fensive the Nat R 7 22 22 4 4 red 55	y starte e team (ional 0 ER 4 20 17 3 44 4 4 4 5 5 23	er, Hill p in 201 Collegia HR 0 4 0 0 4	osted a 7Also te Basel HB 0 3 4 2 9	3.18 El receive pall Write BB 3 5 18 4 30 BB 27 13	RA in 96 d recog ters Ass SO 9 30 35 5 79 SO 55 13	5.1 inning mition for sociation. S0/9 5.9 9.1 6.3 7.5 7.2 S0/9 11.2 5.2	gs (16 st. r his 201 SIGNED WP 1 7 5 1 1 4 WP 12 1 1	arts), I de sopl BY: Ty BK 0 0 0 0	eading nomore ler Will BAA .214 .318 .250 .348 .273
17 18 19 NOI RAI 18 19 NOI RAI 19 NOI	Auburn Hagerstown Hagerstown GCL Nationals RS TOTALS LOO, ABRAHAN EE: 21 HT: 6-0 INED: Signed as a ER NOTES: SIGNET CLUB DSL Nationals GCL Nationals GCL Nationals STOTALS LOO, BERNARDO EE: 19 HT: 6-2 INED: Signed as a	M	The All L 1 1 3 2 7 7 Trafted Modes L 3 3 6 MT: 16 rafted MT: 16 rafted Trafted Modes L 3 3 6 MT: 16 Trafted MT: 17 Trafted MT: 18 Trafte	ERA 2.63 6.07 3.08 4.50 4.00 4.00 ERA 3.65 1.99 3.09	BATS: 1 G G 18 BATS: 1 gent, Missing G 18 BATS: 1 gent, Ju	Collegond tea GS 3 6 10 2 21 21 RR 3 10 RR RR RR RR RR RR RR	ge World m by B. CG	on Aug. d Series aseball SHO 0 1 1 SHO 0 0 1 0 0 1 0 0 0 0 0 0 0	2. COLL 3Name America SV 0 0 0 0 0 0 0 0 0 0 0	EGE: As tid to the SE, and third in the SE, and the SE, a	ne team's CC All-De team by t H 12 41 46 8 CH / Injui 107 8 Santo H 35 19 54	Friday fensive the Nat R 7 22 22 4 4 red 55	y starte e team (ional C ER 4 20 17 3 44 4 4 4 5 5 23	er, Hill p in 201 Collegia HR 0 4 0 0 4	osted a 7Also te Basel HB 0 3 4 2 9	3.18 El receive pall Write BB 3 5 18 4 30 BB 27 13	RA in 96 d recog ters Ass SO 9 30 35 5 79 SO 55 13	5.1 inning mition for sociation. S0/9 5.9 9.1 6.3 7.5 7.2 S0/9 11.2 5.2	gs (16 st. r his 201 SIGNED WP 1 7 5 1 1 4 WP 12 1 1	arts), I de sopl BY: Ty BK 0 0 0 0	eading nomored ler Wilti BAA .214 .318 .250 .348 .273
017 018 019 INOI IRAI 018 019 INOI IRAI 0 AG 3TAI	Auburn Hagerstown Hagerstown GCL Nationals RS TOTALS LOD, ABRAHAN EE: 21 HT: 6-0 NIED: Signed as a ER NOTES: SIGNET GCL Nationals GCL Nationals RS TOTALS LOD, BERNARDO EE: 19 HT: 6-2 NIED: Signed as a ER NOTES: SIGNET	M	The All L 1 1 3 2 7 7 Trafted Modes L 3 3 6 MT: 16 rafted MT: 16 rafted Trafted Modes L 3 3 6 MT: 16 Trafted MT: 17 Trafted MT: 18 Trafte	ERA 2.63 6.07 4.00 4.00 ERA 3.65 1.99 3.09 free age to Ulloz	BATS: 1 G G 18 BATS: 1 G G 18 BATS: J G G 18	College ond tea GS 3 6 10 2 21 21 3 3 3 10 3 3 3 3 3	ge World m by B. CG	on Aug. d Series aseball SHO 0 1 1 SHO 0 0 1 0 1 SHO 0 0 0 1 SHO 0 0 0 0 0 0 0 0 0 0 0 0 0	2. COLIName America SV	EGE: As tid to the SE, and third IP 13.2 29.2 49.2 6.0 ID NOT PITO 99.0 IP 44.1 22.2 67.0 RN: 5/20/0	ne team's 1C All-Debete team byt H 12 41 46 8 8 CH / Inju 107 8 Santo H 35 19 54	Friday fensive he Nat R 7 22 22 4 red 55 Doming R 27 12 39	y starte e team y starte e team ER 4 20 17 3 44 go, DOI	HR 201 WM HR 201 A 4 A 0 A 4 B 1 A 3	osted a 7Also te Basel HB	3.18 El receive al l Writing BB 3 5 18 4 4 330 BB 27 13 40	RA in 96d recognition of the control	5.1 inning inition for cociation. \$0/9 9.1 6.3 7.5 7.2 \$0/9 11.2 9.1	gs (16 st r his 201 SIGNED WP 17 5 1 14 WP 12 1 1 13	arts), I (6 sopi BY: Ty BK 0 0 0 0	eading nomore ler Wil ¹ BAA .214 .318 .250 .348 .273
17 18 19 10 AG 3 TAI 3 AREI 18 19 10 AG 3 TAI 4 AREI 4 AREI 5 AR	Auburn Hagerstown Hagerstown GCL Nationals RS TOTALS LOD, ABRAHAN EE: 21 HT: 6-0 NIED: Signed as a ER NOTES: SIGNET GCL Nationals GCL Nationals RS TOTALS LOD, BERNARDO EE: 19 HT: 6-2 NIED: Signed as a ER NOTES: SIGNET	M	the All L 1 1 3 2 7 WT: 17 rafted Modesi L 3 3 6	ERA 2.63 6.07 3.08 4.50 4.00 4.00 ERA 3.65 1.99 3.09	BATS: 1 G G 18 BATS: 1 gent, Missing G 18 BATS: 1 gent, Ju	Collegond tea GS 3 6 10 2 21 21 RR 3 10 RR RR RR RR RR RR RR	ge World m by B. CG	on Aug. d Series aseball SHO 0 0 1 0 1 SS: R SHO 0 0 0	2. COLI. 2. COLI. 3. Name America SV 0 0 0 0 0 0 B00 SV 0 0 0 B00 SV 0 0 0 0 SV 0 0 0 0 SV 0 0 0 0 0 0	EGE: As tid to the SE, and third in the SE, and the SE, a	le team's 10 All-December 11	Friday fensive he Nat R 7 22 22 4 eed 55 Doming R 27 12 39	y starte e team (ional C ER 4 20 17 3 44 4 4 4 5 5 23	er, Hill p in 201 Collegia HR 0 4 0 0 4	osted a 7Also te Basel HB 0 3 4 2 9	3.18 El receive pall Write BB 3 5 18 4 30 BB 27 13	RA in 96 d recog ters Ass SO 9 30 35 5 79 SO 55 13	5.1 inning mition for sociation. S0/9 5.9 9.1 6.3 7.5 7.2 S0/9 11.2 5.2	gs (16 st. r his 201 SIGNED WP 1 7 5 1 1 4 WP 12 1 1	arts), I de sopl BY: Ty BK 0 0 0 0	eading nomore ler Willi BAA .214 .318 .250 .348 .273
D17 D18 D19 INOI D AG BTAI AREI D AG BTAI AREI EAR D18 D AG BTAI AREI EAR D18	Auburn Hagerstown Hagerstown GCL Nationals RS TOTALS LOD, ABRAHAN EE: 21 HT: 6-0 NIED: Signed as a ER NOTES: SIGNET GCL Nationals GCL Nationals RS TOTALS LOD, BERNARDO EE: 19 HT: 6-2 NIED: Signed as a ER NOTES: SIGNET	M	the All L 1 1 3 2 7 7 7 7 7 7 7 7 7	ERA 2.63 6.07 4.00 4.00 ERA 3.65 1.99 3.09 free age to Ulloz	BATS: 1 G G 18 BATS: 1 G G 18 BATS: J G G 18	College ond tea GS 3 6 10 2 21 21 3 3 3 10 3 3 3 3 3	ge World m by B. CG	on Aug. d Series aseball SHO 0 1 1 SHO 0 0 1 0 1 SHO 0 0 0 1 SHO 0 0 0 0 0 0 0 0 0 0 0 0 0	2. COLI. 2. COLI. 3. Name America SV 0 0 0 0 0 0 B00 SV 0 0 0 B00 SV 0 0 0 0 SV 0 0 0 0 SV 0 0 0 0 0 0	EGE: As tid to the SE, and third IP 13.2 29.2 6.0 ID NOT PIT 99.0 IP 44.1 22.2 67.0 IP 19.5 SRN: 5/20/0	le team's 10 All-December 11	Friday fensive he Nat R 7 22 22 4 eed 55 Doming R 27 12 39	y starte e team y starte e team ER 4 20 17 3 44 go, DOI	HR 201 WM HR 201 A 4 A 0 A 4 B 1 A 3	osted a 7Also te Basel HB	3.18 El receive al l Writing BB 3 5 18 4 4 330 BB 27 13 40	RA in 96d recognition of the control	5.1 inning inition for cociation. \$0/9 9.1 6.3 7.5 7.2 \$0/9 11.2 9.1	gs (16 st r his 201 SIGNED WP 17 5 1 14 WP 12 1 1 13	arts), I (6 sopi BY: Ty BK 0 0 0 0	eading nomore ler Wil ¹ BAA .214 .318 .250 .348 .273

HOWARD, HAYDEN — LHP

OD AGE: 26 HT: 6-5 WT: 193 BATS: R THROWS: L BORN: 3/26/94 Carrolton, TX

SCHOOL: Texas Tech University

OBTAINED: Selected in the 12th round of the 2016 First-Year Player Draft.

CAREER NOTES: 2019: Went 4-2 with a 3.12 ERA (21 ER/60.2 IP) and three saves in 36 relief appearances during his second full season at Single-A Potomac. Went 3-1 with a 2.87 ERA in 35 outings...Held left-handed batters to a .193 batting average with 34 strikeouts and just eight walks. 2017. Spent the entire season with Single-A Hagestown...Posted a 2.82 ERA and five saves in 29 relief appearances...28 of his 29 appearances were at least one inning...From May 21 through the end of the season, posted a 1.05 ERA (6 ER/51.2 IP) in 21 relief outings...Did not allow a home run during that stretch. 2016: Reported to the GCL Nationals following the 2016 Draft...Was promoted to short-season Single-A Auburn on July 11. COLLEGE: In his first season at Texas Tech, went 9-3 with eight saves and a 2.39 ERA in 33 appearances (one start)...Played junior college ball at Seward (KS) Community College in 2013 and 2015, while redshirting at Texas A&M in 2014... In his freshman year at Seward Community College, Howard posted an 8-3 record with a 1.69 ERA...His 1.69 ERA was the second lowest ERA in Seward history...In 2015, as a redshirt sophomore, Howard led the team with 80 strikeouts in 13 starts...Was originally selected by Oakland in the 39th round of the 2013 First-Year Player Draft. SIGNED BY: Ed Gustafson

YEAR	CLUB	W	L	ERA	G	GS	CG	SHO	SV	IP	Н	R	ER	HR	HB	BB	SO	SO/9	WP	BK	BAA
2016	GCL Nationals	1	0	0.00	1	0	0	0	0	2.0	0	0	0	0	0	1	2	9.0	0	0	.000
	Auburn	0	2	5.06	11	0	0	0	0	21.1	28	13	12	1	0	9	12	5.1	1	0	.322
2017	Hagerstown	4	2	2.95	31	2	0	0	5	76.1	77	38	25	6	3	23	74	8.7	6	0	.253
2018	Potomac	3	1	2.87	35	0	0	0	1	62.2	56	24	20	4	1	24	61	8.8	3	0	.242
2019	Potomac	4	2	3.12	36	0	0	0	3	60.2	62	23	21	4	6	19	59	8.8	5	0	.271
MINOR	2 IATOT 25	12	7	3 15	114	2	0	0	9	223 0	223	98	78	15	10	76	208	8.4	15	0	260

HOWELL, JACOB — RHP

OD AGE: 24 HT: 6-3 WT: 180 BATS: R THROWS: R BORN: 8/9/95 Orange, TX

ORN: 8/9/95 Orange, TX SCHOOL: Delta State (MS) University

SCHOOL: University of Oklahoma

OBTAINED: Selected in the 21st round of the 2016 First-Year Player Draft.

CAREER NOTES: 2019: Returned to action for the first time sincú July 1, 2017...Started the season with Single-A Hagerstown and was promoted to Single-A Potomac on Aug.
1...Made 24 appearances out of the bullpen between the two clubs. 2016: Reported to the GCL following the 2016 Draft...Was promoted to short-season Single-A Auburn on
June 27 and to Single-A Hagerstown on July 5. COLLEGE: In his first season at Delta State, Howell went 1-3 in 18 appearances as a reliever...He struck out 45 and walked 15
in 34.1 innings during the season...Transferred to Delta State from Angelina (TX) Junior College, where he had a 5-3 record as a starter...In 14 starts his sophomore season,
Howell threw two complete games and struck out 71 batters in 86 innings, while only walking 23. SIGNED BY: Eric Robinson

YEAR	CLUB	W	Т	ERA	G	GS	CG	SHO	SV	IP	ŤH	R	ER	HR	НВ	BB	SO	SO/9	WP	BK	BAA
			<u>-</u>		u i	u ₃	ou ^	_	- O	1.0		- ^	LIN		110	00	- 1	50/3	***		
2016	GCL Nationals	U	U	0.00	1	0	U	U	U	1.2	0	0	0	0	U	U	1	5.4	0	0	.000
	Auburn	1	0	0.00	2	0	0	0	0	5.0	2	0	0	0	0	0	6	10.8	0	0	.118
	Hagerstown	1	1	4.57	8	0	0	0	0	21.2	20	11	11	1	0	7	15	6.2	5	0	.238
2017	Hagerstown	0	1	9.72	5	0	0	0	0	8.1	12	9	9	1	1	7	9	9.7	1	0	.333
2018									DII	D NOT PITO	CH / Inju	ıred									
2019	Hagerstown	1	1	2.67	18	0	0	0	2	30.1	22	9	9	0	0	10	36	10.7	4	0	.214
	Potomac	0	1	15.26	6	0	0	0	1	7.2	13	15	13	1	0	4	10	11.7	1	0	.382
MINO	RS TOTALS	3	4	5.06	40	0	0	0	3	74.2	69	44	42	3	1	28	77	9.3	11	0	.248

HUBBARD, JAYLEN - INF

OD AGE: 23 HT: 5-11 WT: 200 BATS: R THROWS: R BORN: 7/24/96 Missouri City, TX SCHOOL: Texas State University

OBTAINED: Selected in the 27th round of the 2019 First-Year Player Draft.

CAREER NOTES: 2019: Reported to the GCL Nationals following the 2019 First-Year Player Draft. COLLEGE: Led the Bobcats with a .323 (70-for-217) batting average in 54 starts with 17 doubles, four triples, eight home runs, 30 RBI, 34 walks, 13 hit by pitch, nine stolen bases and 59 runs scored...His four triples and eight homers also led the team...Was named a 2019 All-Sun Belt Conference Second Team member, his second time earning the honor in his collegiate career...Was also selected to the 2019 Shriners College Classic All-Tournament Team SIRMER BY. Randon Larson

ounege olassie /ili loan	iumont it	,uiii. Ui	unted b	i. Dian	uon Lui	3011															
YEAR CLUB	AVG	G	AB	R	Н	TB	2B	3B	HR	RBI	SH	SF	HP	BB	SO	SB	CS	OBP	SLG	OPS	E
2019 GCL Nationals	.179	24	67	14	12	18	1	1	1	12	0	0	3	13	17	5	0	.337	.269	.606	4
MINORS TOTALS	.179	24	67	14	12	18	1	1	1	12	0	0	3	13	17	5	0	.337	.269	.606	4

HURTADO, JORGE — OF

OD AGE: 19 **HT**: 6-1 **WT**: 165 **BATS**: R **THROWS**: R **BORN**: 10/15/00 Maracay, VEN

OBTAINED: Signed as a non-drafted free agent, July 3, 2017.

CAREER NOTES: SIGNED BY: German Robles

OANLEN HOTES. STUNE	D DI. GCI	man ive	DICS																		
YEAR CLUB	AVG	G	AB	R	Н	TB	2B	3B	HR	RBI	SH	SF	HP	BB	SO	SB	CS	OBP	SLG	OPS	E
2017							DII	NOT F	PLAY / S	igned L	ate										_
2018 DSL Nationals	.277	54	195	27	54	85	11	7	2	43	0	3	3	16	60	3	3	.336	.436	.772	7
2019 GCL Nationals	.272	31	114	15	31	50	12	2	1	14	0	1	1	10	40	4	2	.333	.439	.772	5
A STATUT SAUNIM	275	85	309	42	85	135	23	q	3	57	0	Δ	Δ	26	100	7	5	335	437	772	12

IRVIN. JAKE — RHP

OD AGE: 23 HT: 6-6 WT: 225 BATS: R THROWS: R BORN: 2/18/97 Edina, MN

OBTAINED: Selected in the fourth round of the 2018 First-Year Player Draft.

CAREER NOTES: 2020: Enters the season rated as the No. 15 prospect in Washington's system by Baseball America. 2019: Ranked among qualified Nationals farmhands in ERA (2nd, 3.79), WHIP (2nd, 1.25), wins (T6th, 8), innings pitched (6th, 128.1) and strikeouts (7th, 113)...Worked five or more innings in 20 of his 25 starts...Entered the season rated by Baseball America as Washington's No. 10 prospect and by MLBPipeline.com as Washington's No. 17 prospect. 2018: Posted a 1.74 ERA and a .211 opp. AVG in 11 games (seven starts) between the GCL Nationals and short-season Single-A Auburn...Began the season in the GCL before being promoted to Auburn on Aug. 19. COLLEGE: Was a three-year starter for the Sooners...Went 6-2 with a 3.41 ERA (36 ER/95.0 IP) and 115 strikeouts in 16 starts in 2018...Was named first-team All-Big 12. SIGNED BY: Ed Gustafson

YEAR	CLUB	W	L	ERA	G	GS	CG	SHO	SV	IP	Н	R	ER	HR	HB	BB	SO	SO/9	WP	BK	BAA
2018	GCL Nationals	1	0	1.42	7	3	0	0	0	12.2	10	6	2	0	0	3	9	6.4	0	0	.213
	Auburn	0	0	2.25	4	4	0	0	0	8.0	6	2	2	0	0	4	6	6.8	2	0	.207
2019	Hagerstown	8	8	3.79	25	25	0	0	0	128.1	122	64	54	14	4	38	113	8.6	8	0	.249
MINOF	RS TOTALS	9	8	3.50	36	32	0	0	0	149.0	138	72	58	14	4	45	128	7.7	10	0	.244

ISTLER, ANDRI	EW — RHP					
OD AGE: 27	HT : 5-11	WT : 175	BATS: R	THROWS: R	BORN: 9/18/92 Toledo, OH	SCHOOL: Duke (NC) University

DBTAINED: Acquired from Los Angeles (NL) in exchange for RHP Ryan Madson, Aug. 31, 2018. **CAREER NOTES:** 2019: Posted a 0.75 ERA (3 ER/36.0 IP) with 42 strikeouts against 10 walks in 26 relief appearances between Single-A Potomac and Double-A Harrisburg. **2018:** Did not pitch in Washington's organization following the trade...Went 4-4 with a 2.37 ERA in 41 games (one start) between three levels of Los Angeles' Minor League system...Recorded 73 strikeouts against 19 walks (3.84 SO/BB), a 0.89 WHIP and held opposing batters to a .188 batting average...Of his 40 relief appearances, 30 were longer than one inning. **2017:** Spent the entire season at Single-A Rancho Cucamonga...Was named California League mid-season All-Star. **2015:** Appeared in 22 games

YEAR	CLUB W		L	ERA	G	GS	CG	SHO	SV	IP	Н	R	ER	HR	НВ	BB	SO	SO/9	WP	BK	BAA
2015	Ogden 2		1	8.38	22	1	0	0	1	29.0	49	27	27	1	0	12	25	7.8	2	1	.377
2016	Ogden 0		0	1.04	7	0	0	0	1	8.2	6	4	1	0	0	3	8	8.3	2	0	.188
2016	Great Lakes 0		0	0.96	11	0	0	0	1	18.2	11	3	2	0	1	2	21	10.1	0	0	.167
2017	Rancho Cucamonga4	ļ	6	4.28	47	0	0	0	14	61.0	72	30	29	4	1	16	67	9.9	6	1	.303
2018	Rancho CucamongaO)	0	2.65	10	0	0	0	1	17.0	8	7	5	1	0	4	20	10.6	4	0	.136
	Tulsa 4		4	2.53	29	1	0	0	1	57.0	42	21	16	1	1	13	46	7.3	0	1	.212
	Oklahoma City 0		0	0.00	2	0	0	0	0	5.2	2	0	0	0	2	2	7	11.1	0	0	.105
2019	Potomac 1		2	0.73	16	0	0	0	0	24.2	20	5	2	0	1	5	35	12.8	2	0	.215
	Harrisburg 0		0	0.79	10	0	0	0	2	11.1	10	1	1	0	0	5	12	9.5	0	0	.238
MINNI	RS TOTALS 11		13	3 21	154	2	0	0	21	233.0	220	98	83	7	6	62	241	9.3	16	3	251

JAMESON, CHA	ARLS — RHP					
OD AGE: 19	HT: 6-1	WT : 175	BATS: R	THROWS: R	BORN:	1/27/01 Punto Fijo, VEN

OBTAINED: Signed as a non-drafted free agent, July 3, 2017.

during his first professional season.

JIMENEZ, LUIS - RHP

CAREER NUTES:	SIGNEL	J BT:	копа	ia ivioriii	D																
YEAR CLUB		W	L	ERA	G	GS	CG	SHO	SV	IP	Н	R	ER	HR	HB	BB	SO	SO/9	WP	BK	BAA
2017									DID I	NOT PITCH	/ Signe	d Late									
2018 DSL Nati	onals	1	2	0.31	17	0	0	0	2	29.0	25	4	1	0	1	8	18	5.6	5	0	.236
2019 GCL Nati	ionals	2	0	6.48	11	0	0	0	1	16.2	23	13	12	1	2	10	16	8.6	0	0	.338
MINORS TOTALS		3	2	2.56	28	0	0	0	3	45.2	48	17	13	1	3	18	34	6.7	- 5	0	.276

OD AG	E: 18	HT: 6-2	WT:	165 I	BATS: 1	R '	THROW	/S: R	BORI	N: 7/6/01	Puerto	Plata, I	MOC								
OBTAI	NED: Sig	ned as a non	-drafte	d free ag	ent, Ju	ly 2, 20	018.														
CARE	R NOTES	: SIGNED BY	Mode	sto Ulloa	l																
YEAR	CLUB	W	L	ERA	G	GS	CG	SHO	SV	IP	Н	R	ER	HR	HB	BB	SO	SO/9	WP	BK	BAA
2018									DID N	NOT PITCH.	/ Signe	d Late									

2018								DID	NOT PITCH	/ Signe	d Late									
2019 DSL Nationals	3	2	7.71	15	0	0	0	0	28.0	29	26	24	2	7	27	31	10.0	8	0	.279
MINORS TOTALS	3	2	7.71	15	0	0	0	0	28.0	29	26	24	2	7	27	31	10.0	8	0	.279
JONES, HUNTER — OF																				

DD AGE: 28 HT: 6-2 WT: 185 BATS: R THROWS: R BORN: 8/17/91 Seattle, WA SCHOOL: Lakewood High School (CA)

OBTAINED: Signed as a Minor League free agent, Jan. 27, 2018

OBTAINED: Signed as a Minor League free agent, Jan. 27, 2018

CAREER NOTES: 2018: Split time between Double-A Harrisburg and Triple-A Syracuse...Named Eastern League Player of the Week on July 22...His .301 batting average ranked second among Nationals farmhands. 2017: Spent his first full season at Double-A Birmingham... 2016: Hit .270 with 20 doubles, eight triples, seven home runs, 47 RBI and 78 runs scored in 132 games between Single-A Winston-Salem and Double-A Birmingham...Named a Carolina League mid-season All-Star. 2010: Reported to the AZL Indians after being selected by Cleveland in the 11th round of the 2010 First-Year Player Draft. SIGNED BY: Jason Smith

YEAR	CLUB	AVG	G	AB	R	Н	TB	2B	3B	HR	RBI	SH	SF	HP	BB	SO	SB	CS	OBP	SLG	OPS	E
2010	AZL Indians	.190	11	42	4	8	8	0	0	0	1	0	0	1	5	13	5	0	.292	.190	.482	2
2011	AZL Indians	.257	23	74	5	19	23	2	1	0	9	1	2	0	9	9	5	2	.329	.311	.640	1
2012	Mahoning Valley	.230	52	174	17	40	49	5	2	0	11	6	0	1	12	41	3	3	.283	.282	.565	2
2013									DI	D NOT I	PLAY											
2014	Kannapolis	.205	41	156	27	32	54	5	1	5	15	0	1	7	16	45	11	2	.306	.346	.652	1
	Great Falls	.351	28	111	28	39	64	7	3	4	15	0	1	0	12	24	9	1	.411	.577	.988	0
2015	Kannapolis	.205	46	166	25	34	38	4	0	0	9	2	3	5	21	42	15	3	.308	.229	.537	2
	AZL White Sox	.226	7	31	6	7	9	0	1	0	1	0	0	0	3	6	7	1	.294	.290	.584	0
2016	Winston-Salem	.286	90	364	62	104	146	13	7	5	34	4	4	7	37	70	31	10	.359	.401	.760	0
	Birmingham	.226	42	133	16	30	45	7	1	2	13	2	3	4	11	29	2	0	.298	.338	.636	4
2017	Birmingham	.222	121	410	36	91	144	22	5	7	44	4	2	12	36	86	11	3	.302	.351	.653	2
2018	Harrisburg	.298	70	255	30	76	96	5	3	3	27	2	1	5	31	46	12	5	.384	.376	.760	1
	Syracuse	.305	37	131	19	40	61	9	3	2	17	0	2	1	10	28	1	0	.354	.466	.820	0
2019	Fresno	.250	2	4	1	1	1	0	0	0	0	0	0	0	1	1	1	0	.400	.250	.650	0
	Harrisburg	.168	55	155	18	26	39	4	0	3	10	0	1	4	14	49	4	2	.253	.252	.504	3
MINOR	RS TOTALS	.248	625	2206	294	547	777	83	27	31	206	21	20	47	218	489	117	32	.326	.352	.678	18

KARP, ANDREW — RHP

OD AGE: 24 HT: 6-1 WT: 204 BATS: R THROWS: R BORN: 9/30/95 Winter Garden, FL SCHOOL: Florida State University

OBTAINED: Selected in the sixth round of the 2018 First-Year Player Draft.

CAREER NOTES: 2018: Went 0-1 with a 2.25 ERA in six games (four starts) between the GCL Nationals and short-season Single-A Auburn. COLLEGE: Went 8-4 with a 3.97 ERA (36 ER/81.2 IP) with 97 strikeouts in 16 games (15 starts) in 2018. SIGNED BY: Alan Marr

YEAR CLUB	W	L	ERA	G	GS	CG	SHO	SV	IP	Н	R	ER	HR	НВ	BB	SO	SO/9	WP	BK	BAA
2018 GCL Nationals	0	1	3.00	5	3	0	0	0	9.0	10	4	3	1	0	3	9	9.0	1	0	.278
Auburn	0	0	0.00	1	1	0	0	0	3.0	1	0	0	0	0	0	2	6.0	0	0	.100
2019								DID	NOT PITO	CH / Inju	red									
MINORS TOTALS	0	1	2.25	6	4	0	0	0	12.0	11	4	3	1	0	3	11	8.3	1	0	.239

KELLER, ALEC — OF

OD AGE: 27 HT: 6-2 WT: 200 BATS: L THROWS: R BORN: 5/13/92 Richmond, VA SCHOOL: Princeton (NJ) University

OBTAINED: Selected in the 17th round of the 2014 First-Year Player Draft.

CAREER NOTES: 2019: His .302 AVG for Triple-A Fresno was seventh-highest among Nationals farmhands...Hit safely in a season-high eight straight games from June 18-29, batting .483 (14-for-29) with two doubles, one home run, five RBI and 10 runs scored. 2018: Ranked first among Nationals Minor Leaguers (min. 200 AB) with a .337 batting average between Single-A Potomac and Double-A Harrisburg...Was named and Carolina League year of the Week on June 10...Was named an Organization All-trat by MLBPipeline.com. 2016: Ranked seventh among Nationals farmhands and ninth in the Carolina League with a .285 batting average...Led the Potomac Nationals in hits (125) and RBI (63). 2015: Ranked fifth among Nationals farmhands with a .294 batting average...Hit .294 with 22 doubles, six triples, 35 RBI, 11 stolen bases and 59 runs scored in 114 games between Single-A Hagerstown and Single-A Potomac...Was promoted to Potomac on June 30. COLLEGE: Was the lvy League's Player of the Year in 2014 after hitting .327 (48-for-147) with eight doubles, four triples, two home runs, 19 RBI, 20 runs scored and seven stolen bases...His .327 average led the club and ranked second in the lvy League...Ranked fourth in the league in on-base percentage (.396) and hits (48)...Split time between second base and centerfield...Was a three-time All-vy League First-team selection during his four-year career...Led the lvy League (.378) in hitting during his junior season...Is a native of Richmond, Va. where he attended Douglas Freeman High School. SIGNED BY: John Malzone

YEAR	CLUB	AVG	G	AB	R	Н	TB	2B	3B	HR	RBI	SH	SF	HP	BB	SO	SB	CS	OBP	SLG	OPS	E
2014	Auburn	.100	2	10	0	1	1	0	0	0	2	0	0	0	0	1	0	0	.100	.100	.200	0
2015	Hagerstown	.302	61	245	36	74	97	13	5	0	18	6	1	2	15	38	8	6	.346	.396	.742	0
	Potomac	.283	53	180	23	51	62	9	1	0	17	0	3	0	15	25	3	3	.333	.344	.677	1
2016	Potomac	.285	117	438	57	125	164	20	5	3	63	2	2	1	35	78	14	2	.338	.374	.713	2
2017	Harrisburg	.264	77	288	41	76	102	13	2	3	18	1	0	4	18	60	6	1	.316	.354	.670	1
2018	Potomac	.340	29	100	17	34	45	6	1	1	14	1	3	1	15	12	2	2	.420	.450	.820	0
	Harrisburg	.336	61	223	34	75	99	12	3	2	21	1	1	2	14	30	1	2	.379	.444	.823	2
2019	Fresno	.302	119	381	63	115	147	19	2	3	45	2	4	3	25	61	10	0	.346	.386	.732	4
MINO	RS TOTALS	.295	519	1865	271	551	717	92	19	12	198	13	14	13	137	305	44	16	.345	.384	.730	10

KLOBOSITS, GABE — RHP

OD AGE: 24 HT: 6-7 WT: 270 BATS: L THROWS: R BORN: 5/16/95 Katy, T

OBTAINED: Selected in the 36th round of the 2017 First-Year Player Draft.

BORN: 5/16/95 Katy, TX SCHOOL: Auburn (AL) University

CAREER NOTES: 2019: Tossed 17.1 scoreless innings of relief in 11 games between Single-A Potomac and Single-A Hagerstown...Also made seven appearances for the GCL Nationals...Entered the season rated as the No. 27 prospect in Washington's system by Baseball America and the No. 23 prospect by MLBPipeline.com. 2018: Went 1-1 with a 2.20 ERA in 11 games for Single-A Potomac. 2017: Began the season with the GCL Nationals before being protect do short-season Single-A Aburn on July 3 and Single-A Hagerstown on Aug. 27...Recorded a 1.47 ERA (5 ER/30.2 IP) and 10.0 strikeouts/9.0 IP in 20 relief appearances between the three stops. COLLEGE: Appeared in 38 games for Auburn University across two seasons, making seven starts...Struck out 64 batters in 77.0 innings off work. SIGNED BY: Tyler Wilt

YEAR	CLUB	W	L	ERA	G	GS	CG	SHO	SV	IP	Н	R	ER	HR	HB	BB	SO	SO/9	WP	BK	BAA
2017	GCL Nationals	1	0	0.00	2	0	0	0	0	4.0	3	1	0	0	0	1	5	11.3	1	0	.214
	Auburn	0	0	1.66	15	0	0	0	5	21.2	19	4	4	0	1	6	18	7.5	3	0	.244
	Hagerstown	0	0	1.80	3	0	0	0	1	5.0	1	1	1	0	0	1	11	19.8	1	0	.063
2018	Potomac	1	1	2.20	11	0	0	0	1	16.1	14	9	4	0	2	11	18	9.9	2	0	.226
2019	Potomac	0	0	0.00	7	0	0	0	0	12.1	6	0	0	0	1	4	8	5.8	0	0	.150
	GCL Nationals	0	0	5.79	7	0	0	0	0	9.1	9	6	6	1	0	4	6	5.8	1	0	.250
	Hagerstown	0	0	0.00	4	0	0	0	0	5.0	1	0	0	0	0	3	5	9.0	0	0	.063
MINO	RS TOTALS	2	1	1.83	49	0	0	0	7	73.2	53	21	15	1	4	30	71	8.7	8	0	.202

KNOWLES, LUCAS — LHP

OD AGE: 22 HT: 6-1 WT: 175 BATS: L THROWS: L BORN: 3/14/98 Bremerton, WA SCHOOL: Central Arizona College

OBTAINED: Selected in the 14th round of the 2019 First-Year Player Draft.

CAREER NOTES: 2019: Made eight appearances (two starts) between the GCL Nationals and short-season Single-A Auburn following the 2019 First-Year Player Draft. COL-LEGE: Went 9-2 with a 1.23 ERA in 15 games (12 starts) for Central Arizona as they won the 2019 NJCAA Division 1 Championship...He struck out 94 batters in 80.1 innings pitched. SIGNED BY: Mitch Sokol

YEAR CLUB	W	L	ERA	G	GS	CG	SHO	SV	IP	Н	R	ER	HR	HB	BB	SO	SO/9	WP	BK	BAA
2019 GCL Nationals	0	0	0.00	2	0	0	0	0	4.0	3	0	0	0	0	0	3	6.8	0	0	.214
Auburn	1	1	4.00	6	2	0	0	0	18.0	15	11	8	2	2	2	13	6.5	0	0	.217
MINORS TOTALS	1	1	3.27	8	2	0	0	0	22.0	18	- 11	8	2	2	2	16	6.5	0	0	.217

LARA, ANDRY — RHP

OD AGE: 17 HT: 6-4 WT: 180 BATS: R THROWS: R BORN: 1/6/03 Coro, VEN

OBTAINED: Signed as a non-drafted free agent, July 2, 2019.

CAREER NOTES: 2020: Enters the season rated as the No. 7 prospect in Washington's system by Baseball America and the No. 15 prospect by MLBPipeline.com. SIGNED BY: Ronald Morillo

YEAR CLUB W L ERA G GS CG SHO SV IP H R ER HR HB BB SO SO/9 WP BK BAA 2019 DID NOT PITCH / Signed Late

LARA, GILBERT — INF					
OD AGE: 22 HT: 6-4	WT: 198	BATS: R	THROWS: R	BORN: 10/30/97 Bani, DOM	
OBTAINED: Acquired from	n Milwaukee aloi	ng with INF/C	KJ Harrison in excl	change for LHP Gio Gonzalez, Aug. 31, 2018	

CAREER NOTES: 2020: Enters the season rated as the No. 25 prospect in Washington's system by MLBPipeline.com. 2019: Named a mid-season South Atlantic League All-Star...Played 81 games for Single-A Hagerstown before being promoted to Single-A Potomac on July 4...His 68 RBI and 122 hits ranked sixth and tied for ninth, respectively, among Nationals farmhands...Hit safely in 19 straight games from April 14-May 5, going 29-for-81 (.381) with seven doubles, one triple, three homer runs, 16 RBI and 16 uns scored. 2018: Did not appear in Washington's system following the trade...Hit .249 with 26 doubles, two triples, five homers, 46 RBI, 18 walks and 45 runs scored in 115 games for Single-A Wisconsin. 2017: Missed time after being placed on the 60-Day DL on July 21 with a broken right ankle. 2016: Entered the season as the No. 5

prospect in the Brewers organization according to Baseball America. 2015: Entered the season as the sixth-best prospect in the Brewers organization according to Baseball America...Was signed by Milwaukee as a non-drafted free agent, July 20, 2014. SIGNED BY: Julio De La Cruz (MIL)

CLUB	AVG	G	AB	R	Н	TB	2B	3B	HR	RBI	SH	SF	HP	BB	SO	SB	CS	OBP	SLG	OPS	E
AZL Brewers	.248	51	202	29	50	67	4	5	1	25	0	1	2	9	41	3	3	.285	.332	.617	13
Helena	.205	12	44	2	9	12	3	0	0	5	0	0	0	5	12	0	0	.286	.273	.559	2
Helena	.250	59	228	30	57	73	10	0	2	28	0	3	3	12	59	2	1	.293	.320	.613	17
Wisconsin	.193	67	223	18	43	60	6	1	3	22	0	1	1	9	79	0	0	.226	.269	.495	17
Helena	.500	1	4	0	2	2	0	0	0	1	0	0	0	0	1	0	0	.500	.500	1.000	0
Wisconsin	.249	115	430	45	107	152	26	2	5	46	0	2	2	18	94	1	2	.281	.353	.634	10
Hagerstown	.248	81	319	40	79	122	12	2	9	49	1	0	1	22	71	2	3	.298	.382	.681	17
Potomac	.232	52	185	20	43	67	10	1	4	19	2	2	1	3	52	1	0	.246	.362	.608	7
S TOTALS	.239	438	1635	184	390	555	71	11	24	195	3	9	10	78	409	9	9	.276	.339	.615	83
	AZL Brewers Helena Helena Wisconsin Helena Wisconsin Hagerstown Potomac	AZL Brewers .248 Helena .205 Helena .250 Wisconsin .193 Helena .500 Wisconsin .249 Hagerstown .248 Potomac .232	AZL Brewers .248 51 Helena .205 12 Helena .250 59 Wisconsin .193 67 Helena .500 1 Wisconsin .249 115 Hagerstown .248 81 Potomac .232 52	AZL Brewers .248 51 202 Helena .205 12 44 Helena .250 59 228 Wisconsin .193 67 223 Helena .500 1 4 Wisconsin .249 115 430 Hagerstown .248 81 319 Potomac .232 52 185	AZL Brewers .248 51 202 29 Helena .205 12 44 2 Helena .250 59 228 30 Wisconsin .193 67 223 18 Helena .500 1 4 0 Wisconsin .249 115 430 45 Hagerstown .248 81 319 40 Potomac .232 52 185 20	AZL Brewers .248 51 202 29 50 Helena .205 12 44 2 9 Helena .250 59 228 30 57 Wisconsin .193 67 223 18 43 Helena .500 1 4 0 2 Wisconsin .249 115 430 45 107 Hagerstown .248 81 319 40 79 Potomac .232 52 185 20 43	AZL Brewers .248 51 202 29 50 67 Helena .205 12 44 2 9 12 Helena .250 59 228 30 57 73 Wisconsin .193 67 23 18 43 60 Helena .500 1 4 0 2 2 2 Wisconsin .249 115 430 45 107 152 Hagerstown .248 81 319 40 79 122 Potomac .232 52 185 20 43 67	AZL Brewers .248 51 202 29 50 67 4 Helena .205 12 44 2 9 12 3 Helena .250 59 228 30 57 73 10 Wisconsin .193 67 223 18 43 60 6 6 Helena .500 1 4 0 2 2 0 Wisconsin .249 115 430 45 107 152 26 Hagerstown .248 81 319 40 79 122 12 Potomac .232 52 185 20 43 67 10	AZL Brewers .248 51 202 29 50 67 4 5 Helena .205 12 44 2 9 12 3 0 Helena .250 59 228 30 57 73 10 0 Wisconsin .193 67 223 18 43 60 6 1 Helena .500 1 4 0 2 2 0 0 Wisconsin .249 115 430 45 107 152 26 2 Wisconsin .248 81 319 40 79 122 12 2 Potomac .232 52 185 20 43 67 10 1	AZL Brewers .248 51 202 29 50 67 4 5 1 Helena .205 12 44 2 9 12 3 0 0 Helena .250 59 228 30 57 73 10 0 2 Wisconsin .193 67 223 18 43 60 6 1 3 Helena .500 1 4 0 2 2 0 0 0 Wisconsin .249 115 430 45 107 152 26 2 5 Hagerstown .248 81 319 40 79 122 12 2 9 Potomac .232 52 185 20 43 67 10 1 4	AZL Brewers .248 51 202 29 50 67 4 5 1 25 Helena .205 12 44 2 9 12 3 0 0 5 Helena .250 59 228 30 57 73 10 0 2 28 Wisconsin .193 67 223 18 43 60 6 1 3 22 Helena .500 1 4 0 2 2 0 0 0 1 Wisconsin .249 115 430 45 107 152 26 2 5 46 Hagerstown .248 81 319 40 79 122 12 2 9 49 Potomac .232 52 185 20 43 67 10 1 4 19	AZL Brewers .248 51 202 29 50 67 4 5 1 25 0 Helena .205 12 44 2 9 12 3 0 0 5 0 Helena .250 59 228 30 57 73 10 0 2 28 0 Wisconsin .193 67 223 18 43 60 6 1 3 22 0 Helena .500 1 4 0 2 2 0 0 0 1 0 Wisconsin .249 115 430 45 107 152 26 2 5 46 0 Wisconsin .248 81 319 40 79 122 12 2 9 49 1 Potomac .232 52 185 20 43 67 10 1 4 19 2	AZL Brewers .248 51 202 29 50 67 4 5 1 25 0 1 Helena .205 12 44 2 9 12 3 0 0 5 0 0 Helena .250 59 228 30 57 73 10 0 2 28 0 3 Wisconsin .193 67 233 18 43 60 6 1 3 22 0 1 Helena .500 1 4 0 2 2 0 0 0 1 0 0 Wisconsin .249 115 430 45 107 152 26 2 5 46 0 2 Hagerstown .248 81 319 40 79 122 12 2 9 49 1 0 Potomac .232 52 185 20 43 67 10 1 4 19 2 2	AZL Brewers .248 51 202 29 50 67 4 5 1 25 0 1 2 Helena .205 12 44 2 9 12 3 0 0 5 0 0 0 3 3 Helena .250 59 228 30 57 73 10 0 2 28 0 3 3 Wisconsin .193 67 223 18 43 60 6 1 3 22 0 1 1 0 0 0 1 1 1 1 1 0 2 2 0 0 0 1 0	AZL Brewers .248 51 202 29 50 67 4 5 1 25 0 1 2 9 Helena .205 12 44 2 9 12 3 0 0 5 0 0 0 5 Helena .250 59 228 30 57 73 10 0 2 28 0 3 3 12 Wisconsin .193 67 223 18 43 60 6 1 3 22 0 1 1 9 1 9 Helena .500 1 4 0 2 2 0 0 0 1 0 0 0 0 Wisconsin .249 115 430 45 107 152 26 2 5 46 0 2 2 18 Hagerstown .248 81 319 40 79 122 12 2 9 49 1 0 1 2 Potomac .232 52 185 20 43 67 10 1 4 19 2 2 <td>AZL Brewers .248 51 202 29 50 67 4 5 1 25 0 1 2 9 41 Helena .205 12 44 2 9 12 3 0 0 5 0 0 0 5 12 Helena .250 59 228 30 57 73 10 0 2 28 0 3 3 12 59 Wisconsin .193 67 223 18 43 60 6 1 3 22 0 1 1 9 79 Helena .500 1 4 0 2 2 0 0 0 1 0 0 0 0 1 Wisconsin .249 115 430 45 107 152 26 2 5 46 0 2 2 18 94 Hagerstown .248 81 319 40 79 122 12 9 49 1 0 1 22 71 70 Potomac .232 52 185 20 43 67 <t< td=""><td>AZL Brewers</td><td>AZL Brewers</td><td>AZL Brewers</td><td>AZL Brewers</td><td>AZL Brewers</td></t<></td>	AZL Brewers .248 51 202 29 50 67 4 5 1 25 0 1 2 9 41 Helena .205 12 44 2 9 12 3 0 0 5 0 0 0 5 12 Helena .250 59 228 30 57 73 10 0 2 28 0 3 3 12 59 Wisconsin .193 67 223 18 43 60 6 1 3 22 0 1 1 9 79 Helena .500 1 4 0 2 2 0 0 0 1 0 0 0 0 1 Wisconsin .249 115 430 45 107 152 26 2 5 46 0 2 2 18 94 Hagerstown .248 81 319 40 79 122 12 9 49 1 0 1 22 71 70 Potomac .232 52 185 20 43 67 <t< td=""><td>AZL Brewers</td><td>AZL Brewers</td><td>AZL Brewers</td><td>AZL Brewers</td><td>AZL Brewers</td></t<>	AZL Brewers				

LEE, ANDREW — RHP

OD AGE: 26 HT: 6-5 WT: 225 BATS: L THROWS: R BORN: 12/2/93 Louisville, KY SCHOOL: University of Tennessee

OBTAINED: Selected in the 11th round of the 2015 First-Year Player Draft.

CAREER NOTES: 2019: Named a mid-season Carolina League All-Star after posting a 3.45 ERA (27 ER/70.1 IP) in 16 appearances (11 starts) for Single-A Potomac... Promoted to Double-A Harrisburg on July 1, pitching to a 2.56 ERA (11 ER/38.2 IP) in 11 games (four starts) for the Senators. 2018: Began the season as a reliever before converting to starter for his final 10 games...Went 2-3 with a 4.27 ERA and a .158 opp. AVG in 10 starts...Went 2-2 with a 4.29 ERA and a .186 opp. AVG in 10 relief outlings. 2016: Did not allow his first professional home run until his eighth start of the season, May 16 vs. Lakewood (PH)...Made 11 starts before being placed on the disabled list with a right elbow strain, ending his season. 2015: Went 5-1 with a 1.63 ERA in 10 games (five starts) between three levels of Washington's Minor League system...Posted a 10.9 SO/9.0 IP ratio...Tossed 22.1 scoreless innings spanning his first 12 professional appearances, allowing his first earned run on Aug. 21...The other six runs came in his last start of the season...Made 11 appearances out of the bullpen before making five starts from Aug. 16-Sept. 6. COLLEGE: Led the Volunteers with nine saves, going 4-2 with a 2.67 ERA (8 ER/27.0 IP) in 21 appearances out of the bullpen... Struck out 32 and walked just five... Also hit .306 with 10 doubles, two triples, nine home runs, 31 RBI and 22 runs scored in 41 games at first base... His nine home runs were second on the club. SIENED BY: Marc Baca

YEAR	CLUB	W	L	ERA	G	GS	CG	SHO	SV	IP	Н	R	ER	HR	HB	BB	SO	SO/9	WP	BK	BAA
2015	GCL Nationals	1	0	0.00	1	0	0	0	0	1.0	0	0	0	0	0	0	1	9.0	0	0	.000
	Auburn	1	0	0.00	5	0	0	0	0	8.1	5	0	0	0	0	1	12	13.0	0	0	.172
	Hagerstown	3	1	2.15	10	5	0	0	0	29.1	18	8	7	0	1	9	34	10.4	4	0	.171
2016	Hagerstown	2	2	3.71	11	11	0	0	0	51.0	45	25	21	1	4	18	46	8.1	6	0	.243
2017	GCL Nationals	0	0	0.00	1	1	0	0	0	1.2	0	0	0	0	0	1	1	5.4	0	0	.000
2018	Hagerstown	4	5	4.28	20	10	0	0	0	67.1	39	38	32	4	1	57	86	11.5	10	0	.166
2019	Potomac	2	5	3.45	16	11	0	0	0	70.1	53	32	27	4	3	33	76	9.7	11	0	.208
	Harrisburg	0	1	2.56	11	4	0	0	0	38.2	27	15	11	3	0	17	30	7.0	2	0	.196
MINO	2 IATAT 2D	13	1/	3 30	75	12	Λ	Λ	Λ	267.2	197	110	QΩ	12	۵	136	286	0.6	33	Λ	106

 LEE:, EVAN — LHP

 OD AGE:
 22
 HT:
 6-1
 WT:
 200
 BATS:
 L
 THROWS:
 L
 BORN:
 6/18/97 Bryant,
 AR
 SCHOOL

OD AGE: 22 HT: 6-1 WT: 200 BATS: L THROWS: L BORN: 6/18/97 Bryant, AR SCHOOL: University of Arkansas-Fayetteville OBTAINED: Selected in the 15th round of the 2018 First-Year Player Draft.

CAREER NOTES: 2019: Appeared in 12 games (three starts) for short-season Single-A Auburn, going 3-2 with a 2.65 ERA (10 ER/34.0 IP). 2018: Spent his first professional season with the GCL Nationals. COLLEGE: A two-way player, he appeared in 18 games as an outfielder in 2018, hitting .300 (15-for-50) with two doubles, three home runs and 15 RBI...He made 15 appearances as a pitcher and finished the 2018 season 4-3 with a 5.00 ERA (10 ER/18 IP), 14 strikeouts and 10 walks. SIGNED BY: Ed Gustafson

unu z	o mbiiiiiio iiiaao 1	o appo	ou. u	000 00 0	pitolioi	unu n		tilo Lo I	0 000001		u 0.00	L	,, 10	/,	oti iiiooi	ato ama	20 1141			Lu uuc	taroon
YEAR	CLUB	W	L	ERA	G	GS	CG	SHO	SV	IP	Н	R	ER	HR	HB	BB	SO	SO/9	WP	BK	BAA
2018	GCL Nationals	0	0	5.40	2	0	0	0	0	1.2	1	1	1	0	0	4	1	5.4	0	0	.167
2019	Auburn	3	2	2.65	12	3	0	0	0	34.0	30	13	10	2	3	17	44	11.6	2	1	.240
MINO	RS TOTALS	3	2	2.78	14	3	0	0	0	35.2	31	14	11	2	3	21	45	11.4	2	1	.237

LORA, ALDO — LHP OD AGE: 18 HT: 6-7 WT: 240 BATS: L THROWS: L BORN: 6/20/01 Mao, DOM

OBTAINED: Signed as a non-drafted free agent, Jan. 28, 2019.

CAREER NOTES: SIGNED BY: Modesto Ulloa

YEAR CLUB W L ERA GS CG SHO SV ΙP R FR HR BB SO SO/9 WP BK BAA DID NOT PLAY

LOWERY, JAKE	— С					
OD AGE : 29	HT: 6-0	WT: 200	BATS: L	THROWS: R	BORN: 7/21/90 Richmond, VA	SCHOOL: James Madison (VA) University
ORTAINED, SI	annd ac a Mir	or Loague fro	agont April	16 2016		

CAREER NOTES: 2019: Was limited to 12 games with Double-A Harrisburg due to time on the Injured List. 2018: Spent most of the season on the Disabled List...Played 28 games between Triple-A Syracuse and Double-A Harrisburg. 2014: Played his first full season at Double-A Akron. 2011: Led the New York-Penn League with 30 extra-base hits and 54 walks while he shared the league lead with 23 doubles...Selected by the Cleveland Indians in the fourth round of the 2011 First-Year Player Draft. SIGNED BY: Bob Mayer (CLE)

YEAR CIUR. AVG. 6. AR. 8. H. TR. 28. 38. HB. RRI SH. SF. HP. RR. SO. SR. CS. ORP. SIG. OPS. F.

TEAR	LLUD	AVG	u	AD	ĸ	п	ID	2 D	JD	пк	KDI	эп	Эľ	ПP	DD	20	9D	L3	UDP	3Lu	UPS	E
2011	Mahoning Valley	.245	69	253	43	62	105	23	1	6	43	0	2	1	54	56	3	2	.377	.415	.792	7
2012	Carolina	.222	59	203	20	45	66	15	0	2	25	1	1	0	28	71	0	1	.315	.325	.640	8
	Lake County	.248	39	137	25	34	69	10	2	7	28	3	1	0	24	39	1	0	.358	.504	.862	1
2013	Carolina	.195	12	41	4	8	15	2	1	1	5	0	0	0	9	12	0	0	.340	.366	.706	1
	Akron	.275	70	236	22	65	106	21	1	6	28	0	1	0	33	66	0	0	.363	.449	.812	6
2014	Akron	.201	66	219	27	44	72	7	3	5	19	0	4	2	33	71	1	0	.306	.329	.635	7
2015	Akron	.164	50	177	17	29	49	9	1	3	19	1	2	0	19	50	1	1	.242	.277	.519	4
2016	Harrisburg	.000	2	4	1	0	0	0	0	0	1	0	1	0	2	1	0	0	.286	.000	.286	0
	Potomac	.212	17	52	4	11	18	4	0	1	10	0	1	1	11	14	0	0	.354	.346	.700	0
2017	Potomac	.153	19	59	7	9	18	1	1	2	11	0	2	0	8	31	0	0	.246	.305	.551	2
	Harrisburg	.214	19	56	6	12	16	4	0	0	5	0	0	0	10	16	0	0	.333	.286	.619	0
2018	Harrisburg	.317	16	41	8	13	23	1	0	3	14	0	0	0	7	9	0	0	.417	.561	.978	1
	Syracuse	.162	12	37	3	6	8	2	0	0	2	1	0	0	7	13	0	0	.295	.216	.511	0
2019	Harrisburg	.222	12	27	3	6	9	3	0	0	2	0	0	0	6	10	0	0	.364	.333	.697	2
MINOF	RS TOTALS	.223	462	1542	190	344	574	102	10	36	212	6	15	4	251	459	6	4	.331	.372	.703	39

LUIS, ANDRY — INF

OD AGE: 17 HT: 6-0 WT: 150 BATS: L THROWS: R BORN: 1/14/03 San Pedro de Macoris, DOM

OBTAINED: Signed as a non-drafted free agent, Aug. 13, 2019.

CAREER NOTES: SIGNED BY: Virgilio De Leon

YEAR CLUB	AVG	G	AB	R	Н	TB	2B	3B	HR	RBI	SH	SF	HP	BB	SO	SB	CS	OBP	SLG	OPS	E
2019							DI	D NOT F	PLAY / S	Signed L	Late										_

MAPES, TYLER — RHP

OD AGE: 28 HT: 6-2 WT: 205 BATS: R THROWS: R BORN: 7/18/91 Plano, TX SCHOOL: Tulane (LA) University

OBTAINED: Selected in the 30th round of the 2014 First-Year Player Draft.

CAREER NOTES: 2019: Struck out a career-high 106 batters across 25 starts for Double-A Harrisburg...Set a career-high with 10 strikeouts over 8.0 innings on Aug. 2 vs. Richmond. 2018: Returned to the mound to go 7-3 with a 2.63 ERA in 20 starts between Single-A Potomac and Double-A Harrisburg...Was named a Carolina League midseason All-Star. 2016: Recorded four complete games, tied for the most in Minor League Baseball...Led Washington's system and was tied for first in the Eastern League in wins (12)...Ranked third in the Eastern League and fourth among Nationals farmhands in ERA (3.19)...Was named an Eastern League mid-season All-Star and Eastern League Pitcher of the Week on June 19. 2015: Went 7-3 with one save and a 2.23 ERA in 32 games/eight starts between Single-A Hagerstown and Single-A Potomac...Was promoted to Potomac after just two appearances for Hagerstown...Went 5-1 with a 1.29 ERA (6 ER/42.0 IP) in eight starts...Allowed just one home run as a starting pitcher...
Went 2-2 with a 2.96 ERA (18 ER/54.2 IP) in 24 relief appearances...Posted a 1.14 ERA (3 ER/23.2 IP) in 17 appearances between the GCL Nationals and short-season Single-A Auburn. COLLEGE: Posted a team-best 2.20 ERA (20 ER/81.2 IP) while going 5-5 in 13 starts for the Green Wave in 2014...Struck out 59 while walking just 15... Earned Conference USA Pitcher of the Week Honors and was a 2011 NICAA Third-team All-America at Navarro (TX) College...Began his collegiate career at the U.S. Naval Academy before transferring to Navarro and eventually Tulane. SIGNED BY: Tyler Wiit

YEAR	CLUB	W	L	ERA	G	GS	CG	SHO	SV	IP	Н	R	ER	HR	НВ	BB	SO	SO/9	WP	BK	BAA
2014	GCL Nationals	0	0	0.00	2	0	0	0	0	2.0	1	0	0	0	0	0	2	9.0	0	0	.167
	Auburn	1	1	1.25	15	0	0	0	5	21.2	20	4	3	1	1	6	14	5.8	0	0	.256
2015	Hagerstown	1	0	0.00	2	0	0	0	0	6.0	3	0	0	0	0	0	4	6.0	0	0	.136
	Potomac	6	3	2.38	30	8	0	0	1	90.2	94	30	24	3	3	17	71	7.0	5	1	.269
2016	Harrisburg	12	10	3.19	25	25	4	1	0	155.0	154	61	55	11	10	39	78	4.5	4	1	.263
2017	· ·								D	ID NOT PIT	CH / Inj	ured									
2018	Potomac	6	1	1.76	12	12	1	1	0	66.1	52	14	13	0	2	15	52	7.1	0	0	.218
	Harrisburg	1	2	3.95	8	8	0	0	0	43.1	48	23	19	3	1	12	34	7.1	6	0	.273
2019		6	7	5.00	25	25	0	0	0	133.1	157	85	74	14	6	43	106	7.2	10	0	.289
MINO	RS TOTALS	33	24	3.26	119	78	5	2	6	518.1	529	217	188	32	23	132	361	6.3	25	2	.265

MAKCANU, EL	IEL — KHP						
OD AGE: 17	HT: 6-1	WT: 170	BATS: R	THROWS: R	BORN:	7/9/02 Rio Barrancas	VEN
OBTAINED: Sig	gned as a noi	n-drafted free	agent, May 6	, 2019.			

CADEED NOTES. CICNED DV. Cormon Doblos

CAREER NOTES: SIGNE	D BY:	Germ	ian Roble	S																
YEAR CLUB	W	L	ERA	G	GS	CG	SHO	SV	IP	Н	R	ER	HR	HB	BB	SO	SO/9	WP	BK	BAA
2019 DSL Nationals	1	0	3.09	6	0	0	0	2	11.2	11	4	4	0	1	3	6	4.8	1	0	.244
MINORS TOTALS	1	0	3.09	6	0	0	0	2	11.2	11	4	4	0	1	3	6	4.8	1	0	.244

UU Ab	NCONZ, KYLE — I E: 23 ht: 5-1		185	BATS:	L	THROW	S : R	BOF	RN: 5/24/	96 San I	se, CA			SCHO	OL: Ca	ıl Polv Sa	ın Luis Ob	ispo		
OBTAI	NED: Selected in t	he 24th	round of	f the 201	8 First-	Year Pla	yer Dra	ft.												
	R NOTES: 2019: F																			
	BI (3rd, 39), walks 47-for-166) betwee																			
	305 (69-for-226)																			
	CLUB	AVG	G	AB	R	Н	ТВ	2B		IR RB		SF	HP	ВВ		SB C		SLG	OPS	
	GCL Nationals	.250	2	4	0	1	1	0	0	0 0		0	0	0	1	0 (.250	.500	
	Aubrun	.284	45	162	20	46	58	5	2	1 19	0	0	0	18	5	5		.358	.714	1
2019	Hagerstown	.247	106	372	58	92	131	20	2	5 39		3	6	45	76		.336	.352	.688	
	Potomac	.174	7	23	2	4	4	0	0	0 2		0	1	0	6		0 .208	.174	.382	
IINUI	RS TOTALS	.255	160	561	80	143	194	25	4	6 60	3	3	/	63	127	18	7 .336	.346	.682	2 1
IARQ	UEZ, FRANKLIN —	- LHP																		
	E: 17 HT: 6-0		: 165	BATS:	L	THROW	S: L	BOF	RN: 12/6/	02 Puert	La Cri	ız, VEN	l							
BTAI	NED: Signed as a	non-draf	fted free			019														
	R NOTES: SIGNED																			
	CLUB	W L	. ER	A G	GS	CG	SHO	SV	IP.	H	R	ER	HR	НВ	BB	SO	SO/9	WP	BK	BA
)19								DIL	NOT PIT	CH / Sign	ed Late	!								
IARN	UEZ, JOSE — RHF)																		
	E: 18 HT: 6-6		196	BATS:	R	THROW	S : R	BOF	RN: 12/1/	'01 Cuma	na. VFI	V								
	NED: Signed as a										,									
ARE	R NOTES: SIGNED	BY: Sa	lvador D	onadelli																
	CLUB	W L	. ER	A G	GS	CG	SHO	SV	IP	Н	R	ER	HR	HB	BB	SO	SO/9	WP	BK	BA
018	DOL N:								NOT PITC								4.0			
	DSL Nationals	0 0			0	0	0	0	9.0	9	9	4	0	1	5	4	4.0	2	0	.24
INUI	RS TOTALS	0 0	4.0	0 5	0	0	0	0	9.0	9	9	4	0	1	5	4	4.0	2	0	.24
018	CLUB	AVG	G	AB	R	Н	TB			ID DD	011	۸-		BY: Virg				010	00/	_
								2B		IR RB		SF	HP	BB	SO	SB C	S OBP	SLG	OPS	S
	DSL Nationals	.257	55	210	32	54		DID	NOT PLA	Y / Signed	l Late		HP	ВВ	SO	SB C				
	DSL Nationals RS TOTALS	.257	55 55	210 210	32	54 54	94				l Late 0	2 2		_			1 .310	.448 .448	.758	3 :
MINOF	RS TOTALS Ina, Junior — in	.257 F	55				94	DID 7 7	NOT PLA 9 9	7 / Signed 5 29 5 29	I Late 0 0	2	HP 6	BB	SO 67	SB C:	1 .310	.448	.758	3
MINOF Mart DD AG	RS TOTALS Ina, Junior — In E: 22 ht: 6-0	.257 F WT	55 : 190	210 BATS:	32 R	54 THROW	94 94 S : R	7 7 80F	NOT PLA	7 / Signed 5 29 5 29	I Late 0 0	2	HP 6	11 11	67 67	10 10	1 .310	.448 .448	.758 .758	3
MINOF Mart Od Ag Obtai	RS TOTALS INA, JUNIOR — IN E: 22 HT: 6-0 NED: Selected in t	.257 F WT the 16th	55 : 190 round of	210 BATS: f the 201	32 R 9 First-	54 THROW Year Pla	94 94 S : R ayer Dra	DID 7 7 Bof ft.	9 9 9 RN: 12/12	7 / Signed 5 29 5 29 2/97 Wille	Late 0 0 mstad	2 2 CUW	6 6	11 11 SCHO	67 67 OL: We	10 10 estern Ok	1 .310 1 .310 dahoma S	.448 .448 tate Col	.758 .758 lege	3
MINOF Mart Od Ag Obtai Care	RS TOTALS INA, JUNIOR — IN E: 22 HT: 6-0 NED: Selected in t ER NOTES: 2019:	.257 F WT the 16th Hit .338	55 : 190 round of (46-for-	210 BATS: f the 201 -136) wit	32 R 9 First- h six d	54 THROW Year Pla oubles, t	94 94 S: R ayer Dra three tri	DID 7 7 BOF ft. iples, fo	NOT PLA 9 9 9 RN: 12/12 ur home	7 / Signer 5 29 5 29 2/97 Willer runs, 20	Late 0 0 mstad	2 2 CUW	HP 6 6	11 11 SCHO ed in 3	67 67 IOL : We	10 10 estern Ok	1 .310 1 .310 klahoma S	.448 .448 tate Coll	.758 .758 lege Promo	3 3 oted
MINOF MART OD AG OBTAI CAREE short-	RS TOTALS INA, JUNIOR — IN E: 22 HT: 6-0 NED: Selected in terrores: 2019: season Single-A A	.257 IF WT the 16th Hit .338 uburn on	55 : 190 round of (46-for- Aug. 29	210 BATS: f the 201 -136) wit . COLLEG	R 9 First- h six d iE: Hit	THROW Year Pla oubles, 1 .339 (83	94 94 S: R ayer Dra three tri	DID 7 7 BOF ft. iples, fo 8) with r	NOT PLA 9 9 RN: 12/12 ur home i	7 / Signed 5 29 5 29 2/97 Wille runs, 20 l les, three	Late 0 0 mstad, RBI and triple,	2 2 CUW 1 33 ru 14 hon	HP 6 6 ns scor	11 11 SCHO ed in 39 51 RBI	67 67 IOL: We	10 10 estern Ok	1 .310 1 .310 klahoma S	.448 .448 tate Coll	.758 .758 lege Promo	3 3 oted
MINOF MART DD AG DBTAI CAREE hort- it .39	RS TOTALS INA, JUNIOR — IN E: 22 HT: 6-0 NED: Selected in terrores: 2019: season Single-A Ar 17 (69-for-174) with	.257 IF WT the 16th Hit .338 uburn on th 15 dou	55 : 190 round of (46-for- Aug. 29 ibles, or	BATS: f the 201 -136) wit . COLLEG	R 9 First- h six do iE: Hit 12 horr	THROW Year Pla oubles, 1 .339 (83 ne runs,	94 94 S: R ayer Dra three tri I-for-20 54 RBI,	DID 7 7 BOF ft. iples, fo 8) with r six stea	NOT PLA 9 9 RN: 12/12 ur home in nine doub als and 72	7 / Signed 5 29 5 29 2/97 Willer runs, 20 les, three 2 runs scr	I Late 0 0 mstad, RBI and triple, pred. \$	2 2 CUW 1 33 ru 14 hon IGNED	HP 6 6 ns scorne runs, BY: Je	BB 11 11 SCHO ed in 3: 51 RBI, rad Hea	67 67 10L: We	10 10 estern Ok	1 .310 1 .310 klahoma S ne GCL Na 70 runs sc	.448 .448 tate Coll stionals oredAs	.758 .758 lege .Promo	8 1 8 1 oted
MART D AG Btai Arei hort- it .39	RS TOTALS INA, JUNIOR — IN E: 22 HT: 6-0 NED: Selected in terrores: 2019: season Single-A A	.257 IF WT the 16th Hit .338 uburn on	55 : 190 round of (46-for- Aug. 29	210 BATS: f the 201 -136) wit . COLLEG	R 9 First- h six d iE: Hit	THROW Year Pla oubles, 1 .339 (83	94 94 S: R ayer Dra three tri	DID 7 7 BOF ft. iples, fo 8) with r	NOT PLA 9 9 RN: 12/12 ur home in nine doub als and 72	7 / Signed 5 29 5 29 2/97 Wille runs, 20 l les, three	I Late 0 0 mstad RBI and triple, ored. S	2 2 CUW 1 33 ru 14 hon	HP 6 6 ns scor	11 11 SCHO ed in 39 51 RBI	67 67 IOL: We	SB C: 10 10 estern Okes with the als and 7	1 .310 1 .310 klahoma S ne GCL Na 70 runs sc	.448 .448 tate Coll	.758 .758 lege Promo	8 1 8 1 oted hma
MARTI D AG BTAI AREI hort- it .39 EAR 019	RS TOTALS INA, JUNIOR — IN E: 22 HT: 6-0 NED: Selected in t ER NOTES: 2019 season Single-A AI 77 (69-for-174) wit CLUB GCL Nationals Auburn	.257 F WT the 16th Hit .338 uburn on th 15 dou AVG .338 .176	55 : 190 round of (46-for-Aug. 29 ibles, or G 39 4	210 BATS: f the 201 -136) wit COLLEGE triple, AB 136 17	R 9 First- h six do iE: Hit 12 hom R 33 3	THROW Year Pla oubles, 1 .339 (83 ne runs, H 46 3	94 94 S: R Hayer Dra three tri 1-for-20 54 RBI, TB 70 3	BOF 7 7 BOF fft. iples, fo 8) with r six stea 2B 6 0	NOT PLA 9 9 9 RN: 12/12 ur home in nine doub als and 72 3B I 3 0	Y / Signed 5 29 5 29 2/97 Wille runs, 20 les, three 2 runs sco IR RB 4 20 0 3	RBI and triple, ored. SH	2 2 CUW 133 ru 14 hom IGNED SF 0	HP 6 6 ns scorne runs, BY: Jer HP 11 0	11 11 SCHO ed in 39 51 RBI rad Hea BB 20 1	67 67 60L: We 9 game , 19 ste	SB C3 10 10 10 estern Okes with the last and 7 SB C3 4 0	1 .310 1 .310 slahoma S ne GCL Na 70 runs sc S OBP 2 .461 1 .222	.448 .448 .448 .448 .448 .448 .448 .448	.758 .758 lege Promo s a fresi .976 .398	3 1 1 1 1 1 1 1 1 1 1 1 1 1 1 1 1 1 1 1
MARTI D AG BTAI AREI hort- it .39 EAR 019	RS TOTALS INA, JUNIOR — IN E: 22 HT: 6-0 NED: Selected in t ER NOTES: 2019: season Single-A AI 7 (69-for-174) with CLUB GCL Nationals	.257 WT the 16th Hit .338 uburn on th 15 dou AVG .338	55 : 190 round of (46-for- Aug. 29 ibles, or G	210 BATS: f the 201 -136) wit . COLLEGE triple, AB 136	R 9 First- h six d iE: Hit 12 hom R 33	THROW. Year Pla oubles, 1 .339 (83 ne runs, H	94 94 S: R eyer Dra three tri I-for-20 54 RBI, TB 70	DID 7 7 7 BOF ft. iples, fo 8) with r six stea 2B 6	9 9 rRN: 12/12 ur home nine doub als and 72 3B F	7 / Signed 5 29 5 29 2/97 Willer runs, 20 eles, three 2 runs sco IR RB 4 20	RBI and triple, ored. SH	2 2 , CUW 1 33 ru 14 hon IGNED SF 0	HP 6 6 ns scorne runs, BY: Jei HP	11 11 SCHO ed in 39 51 RBI rad Hea BB 20	67 67 60L: We 9 game , 19 ste	SB C3 10 10 10 estern Okes with the last and 7 SB C3 4 0	1 .310 1 .310 dahoma S ne GCL Na 70 runs sc S OBP 2 .461	.448 .448 .448 .tate Coll .tionals oredAs	.758 .758 lege .Promo s a fres	3 B oted hma
MARTI D AG BTAI AREI hort- it .39 EAR 019	IS TOTALS INA_JUNIOR — IN E: 22 HT: 6-0 NED: Selected in t ER NOTES: 2019: season Single-A Ai 77 (69-for-174) wil CLUB GCL Nationals Auburn STOTALS	.257 F WT the 16th Hit .338 uburn on th 15 dou AVG .338 .176 .320	55 : 190 round of (46-for-Aug. 29 ibles, or G 39 4	210 BATS: f the 201 -136) wit COLLEGE triple, AB 136 17	R 9 First- h six do iE: Hit 12 hom R 33 3	THROW Year Pla oubles, 1 .339 (83 ne runs, H 46 3	94 94 S: R Hayer Dra three tri 1-for-20 54 RBI, TB 70 3	BOF 7 7 BOF fft. iples, fo 8) with r six stea 2B 6 0	NOT PLA 9 9 9 RN: 12/12 ur home in nine doub als and 72 3B I 3 0	Y / Signed 5 29 5 29 2/97 Wille runs, 20 les, three 2 runs sco IR RB 4 20 0 3	RBI and triple, ored. SH	2 2 CUW 133 ru 14 hom IGNED SF 0	HP 6 6 ns scorne runs, BY: Jer HP 11 0	11 11 SCHO ed in 39 51 RBI rad Hea BB 20 1	67 67 60L: We 9 game , 19 ste	SB C3 10 10 10 estern Okes with the last and 7 SB C3 4 0	1 .310 1 .310 slahoma S ne GCL Na 70 runs sc S OBP 2 .461 1 .222	.448 .448 .tate ColltionalsoredAs .515 .176	.758 .758 lege Promo s a fresi .976 .398	3 B oted hma
MINOR MARTI DD AG DBTAI CAREN HOT- NINOR	IS TOTALS INA_JUNIOR — IN EE: 22 HT: 6-0 NED: Selected in t ER NOTES: 2019: season Single-A Ar T (69-for-174) wit CLUB GCL Nationals Auburn RS TOTALS INEZ, ADRIAN —	.257 WT the 16th Hit .338 uburn on th 15 dot AVG .338 .176 .320	55 : 190 round of (46-for-Aug. 29 ibles, or G 39 4 43	210 BATS: f the 201 -136) wit . COLLEGE the triple, AB 136 17 153	32 R 9 First- h six do iE: Hit 12 hom R 33 3	THROW. Year Pla oubles, 1 .339 (83 ne runs, H 46 3 49	94 94 S: R eyer Dra three tri 1-for-20 54 RBI, TB 70 3 73	BOF fft. iples, fo 8) with r six stea 2B 6 0	NOT PLA 9 9 9 RN: 12/12 ur home inine doub als and 72 3B is 3 0 3	7 / Signer 5 29 5 29 2/97 Wille runs, 20 l les, three 2 runs scr IR RB 4 20 0 3 4 23	RBI and triple, ored. SH	2 2 , CUW 1 33 ru 14 hon 1GNED SF 0 0	HP 6 6 ns scorne runs, BY: Jer HP 11 0	11 11 SCHO ed in 39 51 RBI rad Hea BB 20 1	67 67 60L: We 9 game , 19 ste	SB C3 10 10 10 estern Okes with the last and 7 SB C3 4 0	1 .310 1 .310 slahoma S ne GCL Na 70 runs sc S OBP 2 .461 1 .222	.448 .448 .tate ColltionalsoredAs .515 .176	.758 .758 lege Promo s a fresi .976 .398	3 B oted hma
MINOR MART DD AG DBTAI CAREE short- nit .39 (EAR E019 MINOR MART DD AG	IS TOTALS INA_JUNIDR—IN E. 22 HT. 6-0 NED: Selected in 1 ER NOTES: 2019: season Single-A A 17 (69-for-174) wit CLUB GCL Nationals Auburn RS TOTALS INEZ_ADRIAN E: 21 HT. 6-0	.257 WT the 16th Hit .338 Jburn on th 15 dot AVG .338 .176 .320 RHP	55 : 190 round of (46-for-Aug. 29 ibles, or G 39 4 43	210 BATS: f the 201 -136) wit . COLLEGE the triple, AB 136 17 153	32 R 9 First- h six do iE: Hit 12 hom R 33 36	THROW Year Pla oubles, 1 .339 (83 ne runs, H 46 3 49	94 94 S: R eyer Dra three tri 1-for-20 54 RBI, TB 70 3 73	BOF fft. iples, fo 8) with r six stea 2B 6 0	NOT PLA 9 9 9 RN: 12/12 ur home in nine doub als and 72 3B I 3 0	7 / Signer 5 29 5 29 2/97 Wille runs, 20 l les, three 2 runs scr IR RB 4 20 0 3 4 23	RBI and triple, ored. SH	2 2 , CUW 1 33 ru 14 hon 1GNED SF 0 0	HP 6 6 ns scorne runs, BY: Jer HP 11 0	11 11 SCHO ed in 39 51 RBI rad Hea BB 20 1	67 67 60L: We 9 game , 19 ste	SB C3 10 10 10 estern Okes with the last and 7 SB C3 4 0	1 .310 1 .310 slahoma S ne GCL Na 70 runs sc S OBP 2 .461 1 .222	.448 .448 .tate ColltionalsoredAs .515 .176	.758 .758 lege Promo s a fresi .976 .398	3 B oted hma
MINOR MARTI DD AG DBTAI CAREE Short- nit .39 YEAR 2019 MINOR MARTI DD AG DBTAI	IS TOTALS INA_JUNIOR — IN INA_JUNIOR — IN E. 22 HT. 6-0 NED: Selected in 1 R NOTES: 2019: season Single-AA 17 (69-for-174) wid CLUB GCL Nationals Auburn STOTALS INEZ_ADRIAN — E. 21 HT. 6-0 NED: Signed as a	.257 WT the 16th Hit .338 Juburn on th 15 dou AVG .338 .176 .320 RHP WT non-draf	55 : 190 round of (46-for-Aug. 29 ibles, or	BATS: f the 201-136) wit . COLLEG triple, AB 136 17 153	32 R 9 First- h six do iE: Hit. 12 hom R 33 36	THROW Year Pla oubles, 1 .339 (83 ne runs, H 46 3 49	94 94 95: R Byer Dra three tri 1-for-20 54 RBI, 70 3 73	BOF	NOT PLA 9 9 9 ur home in nine doub als and 72 3B i 3 0 3	7 / Signer 5 29 5 29 5 29 7 Willer runs, 20 1 les, three 2 runs sor 1	mstad RBI and triple, ored. S SH	2 2 CUW 1 33 ru 14 hom 1GNED 0 0	ns scor ne runs, BY: Jer HP 11 0	11 11 SCHO ed in 3: 51 RBI, rad Hea BB 20 1	67 67 60L: We 9 game, 19 stend 50 28 5	10 10 estern Okes with the als and 7 SB C: 4 2 0 4 3	1 .310 1 .310 dahoma S me GCL Na 70 runs sc S OBP 2 .461 1 .222 3 .438	.448 .448 .448 .448 .448 .448 .448 .448	.758 .758 .758 .Promo s a fresi .976 .399 .915	ated obted shape of the shape o
MINOR MARTI ID AG BETAI CAREE ID AG MINOR MARTI ID AG BETAI CAREE THE GO MINOR MARTI ID AG MINOR MARTI ID AG MINOR MARTI ID AG MINOR MARTI ID AG MINOR	INA, JUNIDR—IN INA, JUNIDR—IN INA, JUNIDR—IN E: 22 HT: 6-0 NED: Selected in 1 R NOTES: 2019. 17 (69-for-174) wit CLUB GCL Nationals Auburn RS TOTALS INEZ, ADRIAN— E: 21 HT: 6-0 NED: Signed as a RR NOTES: 2019. 12 Nationals on Jul	.257 WT the 16th Hit .338 Juburn on th 15 dou .338 .176 .320 RHP WT non-draf Started t	55 190 round of (46-for-Aug. 29 ibles, or G 39 4 43 192 fted free seas	BATS: f the 201-136) with COLLEGE triple, AB 136 17 153 BATS: e agent, A son with s	R 9 First- h six do iE: Hit 12 hom R 33 36	THROW Year Pla oubles, 1 .339 (83 ne runs, H 46 3 49 THROW , 2016. eason Si	94 94 94 S: R ayer Dra three tri I-for-20 54 RBI, TB 70 3 73	DID 7 7 80F ft. iples, fo 8) with r six stea 2B 6 0 6	NOT PLA 9 9 9 ur home inine doub als and 73 3B i 3 0 3	7 / Signer 5 25 5 29 5 29 7 Wille runs, 20 1 les, three 2 runs scri 1 R RB 4 20 0 3 4 23 8 Guayut a 1.50 ER	Late 0 0 0 mstad, RBI ancc triple, ored. SSH 0 0 0 0 A (1 EF	2 2 CUW 1 33 ru 114 hom IGNED 0 0	HP 6 6 6 mns scorrer runs, BY: Jet HP 11 0 11	BB 11 11 SCHO ed in 39 51 RBI rad Hea BB 20 1 21	67 67 67 0L: We 9 game 1, 19 ste d SO 28 5 33	SB C: 10 10 estern Okes with the als and 7 SB C: 4 0 4 :	1 .310 1 .310 dahoma S me GCL Na 70 runs sc S OBP 2 .461 1 .222 3 .438	.448 .448 .448 .448 .448 .448 .448 .448	.758 .758 .758 .Promo s a fresi .976 .399 .915	ated obted shape of the shape o
MINOP MARTI DD AG BBTAI CARE Chort- iit .39 EAR CO19 MINOP MARTI DD AG BBTAI CARE EAR EAR EAR EAR EAR EAR EAR EAR EAR	IS TOTALS INA_JUNIDR —IN INA_JUNIDR —IN INA_JUNIDR —IN INA_JUNIDR —IN E: 22 HT: 6-0 NED: Selected in 1 R NOTES: 2019: season Single-A A I/O (9-for-174) wit CLUB GCL NATIONALS AUBURN INEZ, ADRIAN E: 21 HT: 6-0 NED: Signed as a R NOTES: 2019: L Nationals on Jul CLUB CLUB	.257 WT the 16th Hit .338 Juburn on th 15 dou .338 .176 .320 RHP WT non-draf Started t	55 190 round of (46-for-Aug. 29 ibles, or G 39 4 43 192 fted free seashing to a	BATS: f the 201 -136) wit . COLLEG ne triple, AB 136 17 153 BATS: a agent, A con with s a 2.84 ER	R 9 First-h six do iE: Hit. 12 hom R 33 36 R a.pril 22	THROW. Year Plaoubles, 1 339 (83) 10 runs, H 46 3 49 THROW, , 2016. eason Si R/12.2 IF	94 94 94 SS: R seper Draw 1-for-20 54 RBI, TB 70 3 73 SS: R ingle-A	BOF Auburn, three sar SV	NOT PLA 9 9 9 ur home inine doub als and 73 3B i 3 0 3	7 / Signer 5 29 5 29 7 Wille 1 2 1 2 1 2 1 2 1 2 1 2 1 2 1 2 1 2 1	RBI and triple, ored. S SH 0 0 0 0 0 0 0 0 0 0 0 0 0 0 0 0 0	2 2 CUW 1 33 ru 114 hom IGNED 0 0	HP 6 6 6 mns scorrer runs, BY: Jet HP 11 0 11	BB 11 11 SCHO ed in 39 51 RBI rad Hea BB 20 1 21	67 67 67 0L: We 9 game 1, 19 ste d SO 28 5 33	SB C: 10 10 estern Okes with the als and 7 SB C: 4 7 7 8 9 9 10 10 10 10 10 10 10 10 10 10 10 10 10	1 .310 1 .310 dahoma S me GCL Na 70 runs sc S OBP 2 .461 1 .222 3 .438	.448 .448 .448 .448 .448 .448 .448 .448	.758 .758 .758 .Promo s a fresi .976 .399 .915	BA
MARTI ID AG BTAI AREE hort- it .39 EAR 019 MARTI ID AG BTAI AREE he GC EAR 016	IN TOTALS INA_JUNIOR — IN INA_JUNIOR — IN E: 22 HT: 6-0 NED: Selected in 1 R NOTES: 2019: season Single-AA 17 (69-for-174) wid CLUB GCL Nationals Auburn INEZ, ADRIAN — E: 21 HT: 6-0 NED: Signed as a R NOTES: 2019: L Nationals on Jul CLUB DSL Nationals	.257 WT the 16th Hit .338 Jburn on AVG .338 .176 .320 RHP WT non-draf Started t y 4, pitcl W L	55 190 round of (46-for-Aug. 29 ibles, or G 39 4 43 192 fted free seashing to a ER 3.8	BATS: f the 201-136) with COLLEGE triple, AB 136 17 153 BATS: e agent, A son with sa 2.84 ER G G 14	R 9 First-h six du RE: Hit. 12 hom R 33 3 36 R R ppril 22 short-se A (4 EF GS 1	THROW. Year Pla oubles, 1 .339 (83 ne runs, H 46 .3 .49 THROW, 2016. eason Si R/12.2 IF CG	94 94 94 Ss: R syer Dra three tri -for-20 54 RBI, 70 3 73 Ss: R single-A	BOF BOF BOF SV 0	NOT PLA 9 9 9 RN: 12/12 ur home inine doub als and 72 3B is 3 0 3 0 3 Posting a ves in 11 IP 37.1	7 / Signer 5 29 5 29 5 29 7 Wille runs, 20 les, three 2 runs sci 18 RB 4 20 0 3 4 23 8 Guayut a 1.50 ER relief app	Late	2 2 2 CUW 1 33 ru 14 hom 16 NED 0 0 0 0 0 0 0 0 0 0 0 0 0 0 0 0 0 0 0	HP 6 6 6 Ins scorrer runs, BY: Jet HP 11 0 11 GNED E HR 0	BB 11 11 11 SCHO scholar 11 11 SCHO SCHO SCHO SCHO SCHOLAR 11 11 11 11 11 11 11 11 11 11 11 11 11	67 67 67 OL: We od	10 10 10 ses with the session of the	1 .310 1 .310 dahoma S me GCL Na 70 runs sc S OBP 2 .461 1 .222 3 .438 appearanc SO/9	.448 .448 .448 .448 .448 .448 .448 .448	.758 .758 .758 .758 .Promo a a fresi .970 .399 .915	oted hhma
MINOR MARTI DD AG DBTAI CARE CHOT- LIT .39 MINOR MARTI DD AG DBTAI CARE CHOT COLOR C	IS TOTALS INA_JUNIOR—IN INA_JUNIOR—IN EE: 22 HT: 6-0 NED: Selected in 1 ER NOTES: 2019: season Single-A Ai 7 (69-for-174) wit CLUB GCL Nationals Auburn RS TOTALS INEZ_ADRIAN— E: 21 HT: 6-0 NED: Signed as a ER NOTES: 2019: L Nationals on Jul CLUB DSL Nationals DSL Nationals DSL Nationals	.257 WT the 16th Hit .338 Jburn on th 15 dou .338 .176 .320 RHP WT non-draft Started t y 4, pitcl W I 1 1 1 1	55 : 190 round of (46-for-Aug. 29 ubles, or G 39 4 43 : 192 itted free the seas ning to a 5. ER 3.8 3.7	210 BATS: f the 201 -136) with COLLEGE triple, AB 136 17 153 BATS: a agent, A con with s a 2.84 ER A G 6 14 1 6	R 9 First-h six du RE: Hit. 12 hom R 33 3 36 R R ppril 22 short-se A (4 EF GS 1 1	THROW Year Pla oubles, 1 .339 (83 ne runs, H 46 3 49 THROW , 2016. eason Si R/12.2 IF CG 0 0	94 94 94 Ss: R super Draa three tri 1-for-20 54 RBI, 70 3 73 Ss: R single-A 9) with 1 SH0 0	BOF	NOT PLA 9 9 9 IV 12/13 IV 16/16 IV 16/16	7 / Signer 5 29 5 29 5 29 7 Wille runs, 20 1 les, three 2 runs scr 1 R RB 4 20 0 3 4 23 8 Guayuh a 1.50 ER relief app H 3 12	Late	2 2 2 CUW 13 33 ru 14 hon 16 NED 0 0 0 W	6 6 6 8 8 9 9 9 9 9 9 9 9 9 9 9 9 9 9 9	11 11 SCH0 SCH0 ed in 39 51 RBI and Hea BB 20 1 21 21 DDDDDDDDDDDDDDDDDDDDDDDDDDDD	67 67 67 10L: We d 9 game 1, 19 ste d 5 5 33	10 10 sestern Ok	1 .310 1 .310 dahoma S dahoma S one GCL Na 70 runs sc S OBP 2 .461 1 .222 3 .438 appearanc SO/9 7.7 6.4	.448 .448 .448 .448 .448 .448 .448 .448	.758 .758 .758 .758 .758 .758 .758 .758	8 1 1 1 1 1 1 1 1 1 1 1 1 1 1 1 1 1 1 1
INOP MARTI ID AG IBTAI AREA hort- it .39 EAR 019 IINOP IINOP MARTI ID AG IBTAI BAREA 016 017 018	IS TOTALS INA, JUNIDR—IN INA, JUNIDR—IN INA, JUNIDR—IN INA, JUNIDR—IN IN OTES: 2019: Season Single-A A I7 (69-for-174) wit CLUB GCL NATIONALS AUDUM INEC, ADRIAN—E: 21 HT: 6-0 NED: Signed as a ER NOTES: 2019: L NATIONALS OBL DSL NATIONALS	.257 F WT the 16th Hit .338 Juburn on th 15 dou AVG .338 .176 .320 RHP WT non-draf Started t y 4, pitcl W L 1 1 1 1 4 2	55 : 190 cround of (46-for-Aug. 29 dbles, or	BATS: f the 201 -136) with the country of the triple, AB 136 17 153 BATS: e agent, A con with s a 2.84 ER A G 6 14 1 6 17	R 9 First- h six do EE: Hit. 12 hom R 33 36 R R pril 22 short-sr A (4 EF GS 1 0	THROW Year Plaoubles, 3, 339 (83) are runs, H 46 3 49 THROW 7, 2016. 6207 CG 0 0	94 94 95: R see Reper Draw three tri 1-for-20 54 RBI, 70 3 73 73 S: R see Reper Draw three tri 54 RBI, 65 RBI, 70 0 0 0	BOF	NOT PLA 9 9 9 In the doublest and 7: 3B in 3 0 3 Posting sives in 11 IP 37.1 17.0 28.1	7 / Signer 5 25 5 25 5 26 2 / 97 Wille Les, three 2 runs, 20 l Les, three 2 runs ab 8 d 4 20 3 4 23 4 23 H H 3 1.50 ER reflief apl H 3 5 12 2 8	Late	2 2 2 CUW 1 33 ru 14 hon 16 NED 0 0 0 W	HP 6 6 6 8 Ins scorr le runs, BY: Jei HP 11 0 11 GNED E HR 0 0 1	### SCHO SCHO SCHO SCHO ### SCHO SCHO ### SCHO ##	67 67 60 OL: We obtained the state of the st	10	1 .310 1 .310 dahoma S ne GCL Na 70 runs sc S OBP 2 .461 1 .222 3 .438 appearanc SO/9 7.7 6.4 10.5	.448 .448 .448 .448 .448 .448 .448 .448	.758 .758 .758 .758 .758 .8 a fresi .976 .398 .915 .915 .900 .900 .900 .900 .900	med .25 .20 .25
MINOR MARTINE CAREE CO. 19 MINOR MARTINE CAREE CO. 19 MINOR MARTINE CO. 16 MINOR MARTINE CO. 16 MINOR MARTINE CAREE CO. 16 MINOR MARTINE CO. 16 MINOR MARTIN	INA_JUNIDR — IN INA_JUNIDR — IN INA_JUNIDR — IN ED: Selected in 1 R NOTES: 2019: season Single-AA I7 (69-for-174) wif CLUB GCL Nationals Auburn INEZ, ADRIAN — E: 21 HT: 6-0 NED: Signed as a R NOTES: 2019: CLUB DSL Nationals on Jul CLUB DSL Nationals DSL Nationals Auburn Auburn DSL Nationals Auburn Aubu	.257 F	55 : 190 : 190 : 46-for-round of (46-for-round of (46-for-roud of (46-for-round of (46-for-round of (46-for-round of (46-for-	210 BATS: f the 201 1-136) wit COLLEGE triple, AB 136 17 153 BATS: e agent, A con with s a 2.84 ER A G 66 14 66 61 47 0 4	R 9 First-th six di SiE: Hit. 12 hom R 33 3 36 Short-ser 4 (4 EF 65 1 1 0 0 0	THROW 7-2016. CG 0 0 0 0 0 0	94 94 94 Ss: R styler Dra three tri t-for-20 54 RBI, 70 3 73 Ss: R single-A P) with 1 SHO 0 0 0	BOF BOF BOF BOF BOF BOF BOF BOF	NOT PLA 9 9 9 9 RN: 12/12 3 3 0 3 0 3 0 3 0 3 0 3 1 1 1 1 1 1 1 1 1 1 1 1 1	7 / Signeter 5 25 25 25 25 25 27 27 Willels, three lees, three 2 27 27 27 27 27 27 27 27 27 27 27 27 2	RBI and triple, some standard of the standard	2 2 2 CUW 1 33 ru 14 hon 16NED 0 0 0 0 W R/6.0 IF ER 16 7 9 1	HP 6 6 6 8 Ins score runs, BY: Jel HP 11 0 11 0 0 11 0	BB 11 11 SCHO 11	67 67 60 OL: We obtained by the state of the	10 10 10 10 10 10 10 10 10 10 10 10 10 1	1 .310 1 .310 1 .310 klahoma S ne GCL Na 70 runs sc S 0BP 2 .461 1 .222 3 .438 appearanc S0/9 7.7 6.4 10.5 9.0	.448 .448 .448 .448 .448 .448 .448 .448	.758 .758 .758 .758 .758 .758 .758 .758	ned BA .25 .20 .25 .13
INOP JARI D AG BTAI AREE hort- it .39 EAR 019 INOP JARI D AG BTAI AREE ne GC EAR 016 017 018 019	IS TOTALS INNA_IUNIDR—IN E: 22 HT: 6-0 NED: Selected in 1 E: NOTES: 2019: ER NOTES: 2019: GCL NationalS Auburn RS TOTALS INNEZ, ADRIAN—E: 21 HT: 6-0 NED: Signed as a ER NOTES: 2019: CL Nationals on Jul CLUB DSL Nationals	.257 F WT WT He 16th Hit .338 uburn on th 15 dou AVG .338 .176 .320 RHP WT 1 1 1 1 1 4 2 2 1 1 1 1 1 1 1 1 1 1 1 1	55 : 190 round of (46-for- 40g-29 ibles, or 6 39 4 43 : 192 : 192 : ER 3.8 3.8 3.8 3.8 3.8 3.8 3.8 3.8 3.8 3.8	BATS: 6 the 2011 136) with the 2011 136) with the 2011 136 136 17 153 BATS: 8 a agent, A A G G 14 11 6 6 7 0 0 4 4 11	R 9 First-h six di kiE: Hit 12 hom R 33 3 36 8 R R pril 22 short-sis A (4 EF GS 1 1 0 0 0 0 0 0	THROW Year Pla oubles, 1, 339 (83 ie runs, H 46 3 49 THROW 7, 2016. eason Si R/12.2 IF CG 0 0 0 0	94 94 94 SS: R styler Dra three tri -for-20 54 RBI, 70 3 73 SS: R single-A SHO 0 0 0 0	BOFF RL BOFF R	NOT PLA 9 9 9 RN: 12/1: ur home ur home inine doub sls and 7: 3 3 0 3 3 0 3 3 1 1 1 1 1 1 1 1 1 1 1 1 1	7 / Signete 5 25 25 5 25 5 25 5 25 5 25 5 25 5 2	Late	2 2 2 CUW 133 ruu 14 hom 16NED 0 0 0 0 W M R/6.0 IF 16 7 9 1 4	HP 6 6 6	## 11	67 67 67 00L: We 9 game 1 19 ste d SO 28 5 33 33	10	310 310 310 310 310 310 310 310 310 310	.448 .448 .448 .448 .448 .448 .448 .448	.758 .758 .758 .Promo a a fres OPS .977 .399 .915 BK 0 0 0 0	88 1 1 1 1 1 1 1 1 1 1 1 1 1 1 1 1 1 1
MARI D AG BTAI AREE hort- it .39 EAR 019 UNOF MARI D AG BTAI AREE ne GC EAR 016 017 018 019	INA_JUNIDR — IN INA_JUNIDR — IN INA_JUNIDR — IN ED: Selected in 1 R NOTES: 2019: season Single-AA I7 (69-for-174) wif CLUB GCL Nationals Auburn INEZ, ADRIAN — E: 21 HT: 6-0 NED: Signed as a R NOTES: 2019: CLUB DSL Nationals on Jul CLUB DSL Nationals DSL Nationals Auburn Auburn DSL Nationals Auburn Aubu	.257 F	55 : 190 round of (46-for- 40g-29 ibles, or 6 39 4 43 : 192 : 192 : ER 3.8 3.8 3.8 3.8 3.8 3.8 3.8 3.8 3.8 3.8	BATS: 6 the 2011 136) with the 2011 136) with the 2011 136 136 17 153 BATS: 8 a agent, A A G G 14 11 6 6 7 0 0 4 4 11	R 9 First-th six di SiE: Hit. 12 hom R 33 3 36 Short-ser 4 (4 EF 65 1 1 0 0 0	THROW 7-2016. CG 0 0 0 0 0 0	94 94 94 Ss: R styler Dra three tri t-for-20 54 RBI, 70 3 73 Ss: R single-A P) with 1 SHO 0 0 0	BOF BOF BOF BOF BOF BOF BOF BOF	NOT PLA 9 9 9 9 RN: 12/12 3 3 0 3 0 3 0 3 0 3 0 3 1 1 1 1 1 1 1 1 1 1 1 1 1	7 / Signeter 5 25 25 25 25 25 27 27 Willels, three lees, three 2 27 27 27 27 27 27 27 27 27 27 27 27 2	RBI and triple, some standard of the standard	2 2 2 CUW 1 33 ru 14 hon 16NED 0 0 0 0 W R/6.0 IF ER 16 7 9 1	HP 6 6 6 8 Ins score runs, BY: Jel HP 11 0 11 0 0 11 0	BB 11 11 SCHO 11	67 67 60 OL: We obtained by the state of the	10	1 .310 1 .310 1 .310 klahoma S ne GCL Na 70 runs sc S 0BP 2 .461 1 .222 3 .438 appearanc S0/9 7.7 6.4 10.5 9.0	.448 .448 .448 .448 .448 .448 .448 .448	.758 .758 .758 .758 .758 .758 .758 .758	ned BA .25 .20 .25 .13
INOP MARTI D AG BTAI AREE hort- it .39 EAR 019 UNINOP MARTI D AG BTAI AREE 016 017 018 019	IS TOTALS INNA_IUNIDR—IN E: 22 HT: 6-0 NED: Selected in 1 E: NOTES: 2019: ER NOTES: 2019: GCL NationalS Auburn RS TOTALS INNEZ, ADRIAN—E: 21 HT: 6-0 NED: Signed as a ER NOTES: 2019: CL Nationals on Jul CLUB DSL Nationals	.257 F WT He 16th Hit .338 Jburn on 176 .338 .176 .320 WT non-dral Started t y 4, pitcl 1 1 1 4 2 1 0 1 2 8 6	55 : 190 round of (46-for- 40g-29 ibles, or 6 39 4 43 : 192 : 192 : ER 3.8 3.8 3.8 3.8 3.8 3.8 3.8 3.8 3.8 3.8	BATS: 6 the 2011 136) with the 2011 136) with the 2011 136 136 17 153 BATS: 8 a agent, A A G G 14 11 6 6 7 0 0 4 4 11	R 9 First-h six di kiE: Hit 12 hom R 33 3 36 8 R R pril 22 short-sis A (4 EF GS 1 1 0 0 0 0 0 0	THROW Year Pla oubles, 1, 339 (83 ie runs, H 46 3 49 THROW 7, 2016. eason Si R/12.2 IF CG 0 0 0 0	94 94 94 SS: R styler Dra three tri -for-20 54 RBI, 70 3 73 SS: R single-A SHO 0 0 0 0	BOFF RULE STATE ST	NOT PLA 9 9 9 RN: 12/1: ur home ur home inine doub sls and 7: 3 3 0 3 3 0 3 3 1 1 1 1 1 1 1 1 1 1 1 1 1	7 / Signete 5 25 25 5 25 5 25 5 25 5 25 5 25 5 2	Late	2 2 2 CUW 133 ruu 14 hom 16NED 0 0 0 0 W M R/6.0 IF 16 7 9 1 4	HP 6 6 6	## 11	67 67 67 00L: We 9 game 1 19 ste d SO 28 5 33 33	10	310 310 310 310 310 310 310 310 310 310	.448 .448 .448 .448 .448 .448 .448 .448	.758 .758 .758 .Promo a a fres OPS .977 .399 .915 BK 0 0 0 0	88 1 1 1 1 1 1 1 1 1 1 1 1 1 1 1 1 1 1
MARTINOP MARTIN	INA. JUNIDR—IN INA. JUNIDR—IN INA. JUNIDR—IN INA. JUNIDR—IN E: 22 HT: 6-0 NED: Selected in 1 IN OES: 2019: Season Single-A A IV (69-for-174) with CLUB GCL Nationals Auburn INET. ADRIAN E: 21 HT: 6-0 NED: Signed as a INET. ADRIAN LL Nationals on Jul CLUB DSL Nationals DSL Nationals DSL Nationals Auburn GCL Nationals Auburn GCL Nationals STOTALS INET. ADRIAN E: 21 HT: 6-0 IN OES: 2019: IN OES:	.257 WTT WTT WTT WTS WTS WTS WTS WT	55 : 190 round of (46-for-Aug. 29 slbles, or G G G G G G G G G G G G G G G G G G	BATS:	R 9 First-h ist di E: Hit 12 horr R 33 36 R R pril 22 short-si A (4 EF GS 1 0 0 0 2	54 THROW Year Pla oubles, 1, 339 (83 46 46 3 49 THROW , 2016. 0 0 0 0 THROW	94 94 94 95: R syer Dra three tri f-for-20 54 RBI, TB 70 3 73 73 73 SS: R single-A 0 0 0 0 0	BOFF BOFF BOFF BOFF BOFF BOFF BOFF BOFF	NOT PLA 9 9 9 RN: 12/1: ur home ur home inine doub sls and 7: 3 3 0 3 3 0 3 3 1 1 1 1 1 1 1 1 1 1 1 1 1	7 / Signete 5 25 25 27 27 Wille 5 25 27 27 Wille 5 27 27 27 Wille 10 27 27 27 27 27 27 27 27 27 27 27 27 27	I Late 0 0 0 mstad, RBI and triple, ored. S SH 0 0 0 0 0 iin, DOI A (1 ER 20 10 11 2 6 49	2 2 R CUW 1 33 ru 14 hom 16NED 0 0 0 0 0 W W R/6.0 IF Eds. SI 16 7 9 1 4 37	6 6 6 8 8 8 8 9 9 9 9 9 9 9 9 9 9 9 9 9	## 11	67 67 67 00L: We 9 game 1 19 ste d SO 28 5 33 33	10	310 310 310 310 310 310 310 310 310 310	.448 .448 .448 .448 .448 .448 .448 .448	.758 .758 .758 .Promo a a fres OPS .977 .399 .915 BK 0 0 0 0	BAA .25 .20 .25 .13 .20
MARTI D AG BTAI AREE hort- it .39 EAR 019 IINOF MARTI 016 017 018 019 IINOF IINOF MARTI D AG BTAI	INA_JUNIDR—IN INA_JUNIDR—IN INA_JUNIDR—IN INA_JUNIDR—IN INA_JUNIDR—IN INA_JUNIDR—IN INA_JUNIDR—IN INA_JUNIDR—IN INA_JUNIDR—IN INEC. 2019: Season Single-A A Auburn INEC. ADRIAN INEC. ADRIAN INEC. ADRIAN INEC. Signed as a ER NOTES: 2019: L'Actionals Auburn GCL Nationals Auburn GCL Nationals STOTALS INEC. Signed as a STOTALS INEC. Signed as a INEC. Signed as a INEC. Signed as a INEC. Signed INA INITIAL INI	.257 WTT WTT WTT WT 1 WT 2 WT 3 WT	55 : 190 round of (46-for-Aug. 29 ibles, or G 39 4 43 :: 192 fted free the seas soning to a 3.8. 3.7. 3.8. 3.8	BATS: 8 BATS: 1753 BATS: 1754 BATS: 1755 BAT	R 9 First-h ist di E: Hit 12 horr R 33 36 R R pril 22 short-si A (4 EF GS 1 0 0 0 2	54 THROW Year Pla oubles, 1, 339 (83 46 46 3 49 THROW , 2016. 0 0 0 0 THROW	94 94 94 95: R syer Dra three tri f-for-20 54 RBI, TB 70 3 73 73 73 SS: R single-A 0 0 0 0 0	BOFF BOFF BOFF BOFF BOFF BOFF BOFF BOFF	NOT PLA 9 9 9 9 12/13 12/13 13/14 13	7 / Signete 5 25 25 27 27 Wille 5 25 27 27 Wille 5 27 27 27 Wille 10 27 27 27 27 27 27 27 27 27 27 27 27 27	I Late 0 0 0 mstad, RBI and triple, ored. S SH 0 0 0 0 0 iin, DOI A (1 ER 20 10 11 2 6 49	2 2 R CUW 1 33 ru 14 hom 16NED 0 0 0 0 0 W W R/6.0 IF Eds. SI 16 7 9 1 4 37	6 6 6 8 8 8 8 9 9 9 9 9 9 9 9 9 9 9 9 9	## 11	67 67 67 00L: We 9 game 1 19 ste d SO 28 5 33 33	10	310 310 310 310 310 310 310 310 310 310	.448 .448 .448 .448 .448 .448 .448 .448	.758 .758 .758 .Promo a a fres OPS .977 .399 .915 BK 0 0 0 0	88 86 95 50 88 88 88 88 88 88 88 88 88 88 88 88 88
MINOR MARTINE DE AGRECA DE LA COMPANIA DEL C	INA. JUNIDR—IN INA. JUNIDR—IN INA. JUNIDR—IN INA. JUNIDR—IN E: 22 HT: 6-0 NED: Selected in 1 IN OES: 2019: Season Single-A A IV (69-for-174) with CLUB GCL Nationals Auburn INET. ADRIAN E: 21 HT: 6-0 NED: Signed as a INET. ADRIAN LL Nationals on Jul CLUB DSL Nationals DSL Nationals DSL Nationals Auburn GCL Nationals Auburn GCL Nationals STOTALS INET. ADRIAN E: 21 HT: 6-0 IN OES: 2019: IN OES:	.257 WTT WTT WTT WT 1 WT 2 WT 3 WT	55 : 190 round of (46-for-Aug. 29 ibles, or G 39 4 43 :: 192 fted free the seas soning to a 3.8. 3.7. 3.8. 3.8	BATS: 8 BATS: 1753 BATS: 1754 BATS: 1755 BAT	R 9 First-h ist di E: Hit 12 horr R 33 36 R R pril 22 short-si A (4 EF GS 1 0 0 0 2	54 THROW Year Pla oubles, 1, 339 (83 46 46 3 49 THROW , 2016. 0 0 0 0 THROW	94 94 94 95: R syer Dra three tri f-for-20 54 RBI, TB 70 3 73 73 73 SS: R single-A 0 0 0 0 0	BOFF BOFF BOFF BOFF BOFF BOFF BOFF BOFF	NOT PLA 9 9 9 9 12/13 12/13 13	7 / Signete 5 25 25 27 27 Wille 5 25 27 27 Wille 5 27 27 27 Wille 10 27 27 27 27 27 27 27 27 27 27 27 27 27	I Late 0 0 mstad, RBI and triple, ored. S SH 0 0 0 0 in, DOI A (1 EF bearand R 20 11 2 6 49	2 2 3 CUW 1 33 ru 14 hom 16NED 5F 0 0 0 0 W R/6.0 IF Eees. SI ER 7 9 1 4 37	6 6 6 8 8 8 8 9 9 9 9 9 9 9 9 9 9 9 9 9	## 11	67 67 67 00L: We 9 game 1 19 ste d SO 28 5 33 33	10	1 .310 1 .310 1 .310 1 .310 2	.448 .448 .448 .448 .448 .448 .448 .448	.758 .758 .758 .Promo a a fres OPS .977 .399 .915 BK 0 0 0 0	8 8 8 8 8 8 8 8 8 8 8 8 8 8 8 8 8 8 8

19

18

.315 .301 .616

.284 .303 .587 25

MATIA	AS, ADDIEL — INF																					
OD AG	E: 19 HT: 6-1	WT:	170	BATS:	R	THROW	'S : R	BO	DRN: 10)/17/00	Villa L	a Mat	a, D0	M								
OBTAI	NED: Signed as a	non-draf	ted free	agent, .	July 2, 2	2017.																
CARE	ER NOTES: SIGNEI	D BY: Mod	desto U	lloa																		
YEAR	CLUB	AVG	G	AB	R	Н	TB	2B	3B	HR	RBI	SH	SF	HP	BB	SO	SB	CS	OBP	SLG	OPS	E
2017								DI	D NOT F	PLAY / S	igned I	ate										_
2018	DSL Nationals	.095	36	116	8	11	15	4	0	0	9	0	1	0	14	39	0	0	.191	.129	.320	16
2019	DSL Nationals	.189	39	148	25	28	40	9	0	1	10	0	0	6	5	51	1	0	.245	.270	.516	21
MINO	RS TOTALS	.148	75	264	33	39	55	13	0	1	19	0	1	6	19	90	1	0	.221	.208	.429	37
MATO	S, WILFRIDO — II	NF																				
OD AG	E: 19 HT: 5-1	1 WT:	160	BATS:	R	THROW	'S : R	BO	DRN : 9/	28/00 .	limani,	DOM										
OBTAI	NED: Signed as a	non-draf	ted free	agent, .	July 2, 2	2017.																
CARE	ER NOTES: SIGNEI	D BY: Mod	desto U	lloa																		
YEAR	CLUB	AVG	G	AB	R	Н	TB	2B	3B	HR	RBI	SH	SF	HP	BB	SO	SB	CS	OBP	SLG	OPS	E
2017								DI	D NOT F	PLAY / S	igned I	ate										_
2018	DSL Nationals	.243	45	173	27	42	57	2	5	1	20	1	0	4	5	29	3	4	.280	.329	.610	14
	GCL Nationals	.195	11	41	5	8	8	0	0	0	3	1	1	0	2	12	0	0	.227	.195	.422	4

UD AGE: 25	HI: 6-0	WI: 190	RAIZ: K	IHRUWS: K	RUKN:	12/8/94 Franklin, IN	SCH	UUL: Indiana Stat	e University	
OBTAINED: Se	lected in the	31st round of	the 2017 First	-Year Player Draft.						
CAREER NOTE	S: 2019: Ma	de 20 relief a	ppearances fo	r Single-A Potomac.	2018:	Posted a 1.42 ERA with f	ive saves and a	.187 opponents'	batting average in 31 g	games
between Single	e-A Hagerstow	vn and Single-	-A Potomac. 20	117: Made two score	eless ap	pearances (3.0 IP) with the	GCL Nationals	before being prom	oted to short-season Sir	ngle-A
Auburn on luly	E COLLECE.	Doctod o E 1	ropord and a A	00 EDA /25 ED/55	n ID) in	night starts and fanned CO	hattara while ha	Iding appeaing hi	Horo to a 222 average of	during

0

le-A Auburn on July 5. COLLEGE: Posted a 5-1 record and a 4.09 ERA (25 ER/55.0 IP) in eight starts and fanned 68 batters while holding opposing hitters to a .223 average during his junior season...Ranked 32nd in the country with 11.13 strikeouts per 9.0 innings. SIGNED BY: Justin Bloxom

YEAR	CLUB	W	L	ERA	G	GS	CG	SHO	SV	IP	Н	R	ER	HR	НВ	BB	SO	SO/9	WP	BK	BAA
2017	GCL Nationals	0	0	0.00	2	0	0	0	1	3.0	2	0	0	0	0	0	4	12.0	0	0	.182
	Auburn	1	2	6.39	15	0	0	0	2	25.1	34	21	18	5	1	12	29	10.3	2	0	.318
2018	Hagerstown	1	0	0.00	9	0	0	0	1	11.0	7	1	0	0	0	1	17	13.9	0	0	.179
	Potomac	3	4	1.89	22	0	0	0	4	33.1	22	14	7	0	4	19	36	9.7	4	0	.190
2019	Potomac	1	1	6.68	20	0	0	0	0	32.1	33	25	24	5	3	19	29	8.1	3	0	.273
MINOR	RS TOTALS	6	7	4.20	68	0	0	0	8	105.0	98	61	49	10	8	51	115	9.9	9	0	.249

MICHARAN, P	EARSUN — R	Inr				
OD AGE: 23	HT: 6-2	WT: 180	BATS: L	THROWS: R	BORN: 7/1/96 Middleburg, FL	SCHOOL: St. Johns River (FL) State College
OBTAINED: S	igned as a Mi	nor League fre	e agent, May	28, 2019.		

CAREER NOTES: 2019: Posted a 2.79 ERA (9 ER/29.0 IP) with five saves in 19 games between short-season Single-A Auburn and Single-A Hagerstown. 2018: Tossed 68.2 innings for short-season Single-A Boise, the most on the club and the third-most in the Northwest League...His 62 strikeouts were the sixth-most in the league. 2017: Started six games for short-season Single-A Boise in his first professional season. COLLEGE: Was originially selected by COL in the 44th round of the 2017 First-Year Player Draft.

YEAR	CLUB	W	L	ERA	G	GS	CG	SHO	SV	IP	Н	R	ER	HR	НВ	BB	SO	SO/9	WP	BK	BAA
2017	Boise	0	1	4.67	6	6	0	0	0	17.1	20	12	9	2	1	5	8	4.2	0	0	.294
2018	Boise	3	5	6.03	15	14	0	0	0	68.2	92	54	46	7	3	33	62	8.2	9	2	.322
2019	Auburn	1	2	3.52	11	0	0	0	3	15.1	9	9	6	1	4	8	12	7.2	3	0	.164
	Hagerstown	0	2	1.98	8	0	0	0	2	13.2	8	3	3	1	0	1	12	8.2	0	0	.167
MINO	RS TOTALS	4	10	5.01	40	20	0	0	5	115.0	129	78	64	11	8	47	94	7.2	12	2	.282

MENDEZ, RICA	RDO — OF					
OD AGE: 20	HT: 6-0	WT: 155	BATS: L	THROWS: L	BORN: 1/24/00 Barcelona, V	/EN
OBTAINED: Sig	ned as a nor	n-drafted free	agent, July 2,	, 2016.		

2019 GCL Nationals

MCMAHAN DEADCON

MCKINNEY, JEREMY — RHP

MINORS TOTALS

.204 30 93 10 19 28

.225 86 307 42 69 93

CAREER NOTES: 2019: Started the season playing 23 games for Single-A Hagerstown... Assigned to short-season Single-A Auburn on June 17 and played 38 games for the Doubledays...Reached base safely in 10 straight games from Aug. 15-27, batting .324 (11-for-34) with three doubles, a home run, two RBI, five walks and seven runs scored. SIGNED BY: Salvador Donadelli

	D D Ountador D	J																				
YEAR	CLUB	AVG	G	AB	R	Н	TB	2B	3B	HR	RBI	SH	SF	HP	BB	SO	SB	CS	OBP	SLG	OPS	Ē
2016								DII	D NOT F	PLAY / S	Signed L	.ate										
2017	GCL Nationals	.252	44	151	20	38	51	6	2	1	19	4	0	2	13	43	7	3	.319	.338	.657	2
2018	Auburn	.198	54	172	28	34	43	4	1	1	18	2	1	1	17	41	8	4	.272	.250	.522	2
2019	Hagerstown	.194	23	72	11	14	17	1	1	0	5	0	0	1	8	20	5	0	.284	.236	.520	2
	Auburn	.264	38	129	21	34	41	4	0	1	8	0	2	2	16	25	5	8	.349	.318	.667	4
MINO	RS TOTALS	.229	159	524	80	120	152	15	4	3	50	6	3	6	54	129	25	15	.307	.290	.597	10

MENDOZA, DREW - INF OD AGE: 22 HT: 6-5 WT: 225 BATS: L THROWS: R BORN: 10/10/97 Ocoee, FL SCHOOL: Florida State University OBTAINED: Selected in the third round of the 2019 First-Year Player Draft.

CAREER NOTES: 2020: Enters the season rated as the No. 6 prospect in Washington's system by Baseball America and the No. 7 prospect by MLBPipeline.com...Has the "Best Strike-Zone Discipline" in Washington's system, per Baseball America. 2019: Assigned to Single-A Hagerstown following the 2019 First-Year Player Draft...In 55 games played, ranked in the top 10 among Hagerstown batters in doubles (T5th, 12), home runs (T7th, 4), walks (6th, 34), total bases (T8th, 77), RBI (9th, 25), extra-base hits (9th, 16), runs (9th, 23), hits (10th, 53) and stolen bases (10th, 3). COLLEGE: Hit .320 (66-for-206) with 12 doubles, two triples, 16 home runs, 55 RBI, 65 walks and 59 runs scored during his junior season at Florida State...Earned First-team All-ACC honors after leading the conference in walks, on-base percentage (.482) and ranking 10th in slugging percentage (.631)...His 65 walks ranked third in all of NCAA Division 1...Entered the 2019 First-Year Player Draft rated by MLBPipeline.com as the No. 55 draft prospect and by Baseball America as the No. 75 draft prospect. SIGNED BY: Alan Marr

			<u> </u>																		
YEAR CLUB	AVG	G	AB	R	Н	TB	2B	3B	HR	RBI	SH	SF	HP	BB	SO	SB	CS	OBP	SLG	OPS	E
2019 Hagerstown	.264	55	201	23	53	77	12	0	4	25	0	1	3	34	57	3	0	.377	.383	.760	5
MINORS TOTALS	.264	55	201	23	53	77	12	0	4	25	0	1	3	34	57	3	0	.377	.383	.760	5

MERCEDES, EDWIN — C **OD AGE:** 18 HT: 6-1 WT: 180 BATS: R THROWS: R BORN: 10/26/01 Santo Domingo, DOM

OBTAINED: Signed as a non-drafted free agent, July 2, 2018.

5

OANLEN HOTES. STUNE	DI. WIO	16310 01	iva																		
YEAR CLUB	AVG	G	AB	R	Н	TB	2B	3B	HR	RBI	SH	SF	HP	BB	SO	SB	CS	OBP	SLG	OPS	E
2018							DII	O NOT F	PLAY / S	igned l	ate										_
2019 DSL Nationals	.098	22	61	4	6	9	3	0	0	1	0	0	1	8	26	1	1	.214	.148	.362	5
MINORS TOTALS	.098	22	61	4	6	9	3	0	0	1	0	0	1	8	26	1	1	.214	.148	.362	5

MERCEDES, JOSE — RHP **OD AGE:** 19 HT: 6-5 WT: 178 BATS: R THROWS: R BORN: 6/2/00 La Romana, DOM OBTAINED: Signed as a non-drafted free agent, July 2, 2018.

13

CAREER NOTES: 2019: Pitched in 13 games (nine starts) for the DSL Nationals...Struck out a season-high six batters on June 14 at the DSL Angels. SIGNED BY: Modesto Ulloa YEAR CLUB GS CG SHO SV ΙP Н ER BB SO SO/9 Т FRA R HR HR WP RAA DID NOT PITCH / Signed Late 2018 2019 DSL Nationals 0 0 49.1 49 36 0 5.11 13 28 10 34 36 6.6 14 .272 MINORS TOTALS 34 14 272 5 11 491 49 36 28 36 6.6

MEREGILDO, OMAR — INF **OD AGE: 22** HT: 6-1 WT: 185 BATS: R THROWS: R BORN: 8/18/97 Santo Domingo, DOM OBTAINED: Signed as a non-drafted free agent, Aug. 12, 2014.

0

CAREER NOTES: 2019: Started the season at Single-A Hagerstown before being promoted to Single-A Potomac on May 30...Set career highs with 64 hits, 37 RBI and 39 runs scored...Matched a career high with eight home runs, 2018; Ranked second on the club with seven home runs, SIGNED BY: Modesto Ulloa

YEAR	CLUB	AVG	G	AB	R	Н	TB	2B	3B	HR	RBI	SH	SF	HP	BB	SO	SB	CS	OBP	SLG	OPS	E
2014								DII	O NOT F	PLAY / S	Signed L	.ate										
2015	DSL Nationals	.202	65	228	31	46	81	24	1	3	25	1	7	11	32	81	4	2	.320	.355	.675	16
2016	GCL Nationals	.149	28	74	7	11	12	1	0	0	4	0	1	0	6	16	2	1	.210	.162	.372	8
2017	Auburn	.214	55	210	26	45	78	7	1	8	18	1	0	3	12	70	0	1	.267	.371	.638	19
2018	Hagerstown	.268	65	228	23	61	101	19	0	7	34	0	4	3	19	70	0	0	.327	.443	.770	8
2019	Hagerstown	.234	29	94	13	22	38	7	0	3	14	0	2	1	18	35	0	0	.357	.404	.761	3
	Potomac	.228	60	184	26	42	70	11	1	5	23	1	0	3	24	59	0	1	.327	.380	.707	11
MINO	RS TOTALS	.223	302	1018	126	227	380	69	3	26	118	3	14	21	111	331	6	5	.308	.373	.682	65

MILACKI, ROBERT — RHP WT- 210 BATS: R THROWS: R BORN: 11/6/1996 Lake Havasu City, AZ SCHOOL: Arizona Christian University **OD AGE:** 23 HT: 6-2

OBTAINED: Selected in the 38th round of the 2018 First-Year Player Draft. CAREER NOTES: 2019: Posted a 3.70 ERA (10 ER/24.1 IP) with one save in 15 relief appearances for short-season Single-A Auburn. 2018: Went 2-1 with a 3.95 ERA in

seven games for the GCL Nationals. COLLEGE: Made a team-high 15 starts in his junior season, going 6-5 with a 4.26 ERA (39 ER/82.1 IP) while striking out 87 batters and walking 36...He led the team in innings pitched and strikeouts in 2018. SIGNED BY: Mitch Sokol

YEAR	CLUB	W	L	ERA	G	GS	CG	SHO	SV	IP	Н	R	ER	HR	HB	BB	SO	SO/9	WP	BK	BAA
2018	GCL Nationals	2	1	3.95	7	0	0	0	1	13.2	16	9	6	0	0	5	9	5.9	0	0	.286
2019	Auburn	0	2	3.70	15	0	0	0	1	24.1	28	14	10	0	0	17	24	8.9	1	0	.295
MINO	RS TOTALS	2	3	3.79	22	0	0	0	2	38.0	44	23	16	0	0	22	33	7.8	1	0	.291

ODTAI	E: 27 HT: 6-5	i	WT: 2	215	BATS:	. 1	THROW	S: L	BOR	N: 5/11/9	2 Shing	gle Sprii	ngs, CA		SCHOO	DL: St. I	Mary's (College of	Califor	nia	
	NED: Signed as a								•												
	ER NOTES: 2018: eason All-StarHi																				
	Went 6-5 with si																				
	on Astros in the 28																	was ong	illally St	electeu	Dy L
	CLUB	W	L L	ERA	G FIISE	GS	CG	SHO	SV	IP	H	(GA). 3	ER	HR	u Buuz	BB	SO	SO/9	WP	BK	BA
2013	Greeneville	- vv - 5	1	2.08	14	6	0	0	2	47.2	36	14	11	2 2	п в	13	43	8.1	3 3	0	.21
2013	Tri-City	1	2	1.88	21	0	0	0	2	24.0	21	7	5	0	1	9	43 30	11.3	2	0	.21
2014	Quad Cities	0	0	5.87	7		0	0	0	7.2	6					5	30 9	10.6	0	0	.23
2015		-	2			0	-	-	-		-	5	5	2	1	-	-		-	-	
2015	Quad Cities	1		2.25	13	0	0	0	2	16.0	15	8	4	0	3	6	13	7.3	1	0	.24
0010	Lancaster	1	2	3.81	17	0	0	0	2	26.0	30	12	11	2	2	16	22	7.6	0	0	.30
2016	Quebec (IND)	6	0	1.96	44	3	0	0	3	55.0	44	14	12	1	4	20	51	8.3	7	0	_
2017	Hagerstown	4	3	3.03	20	0	0	0	4	29.2	26	11	10	0	2	8	26	7.9	3	0	.23
	Potomac	2	2	4.20	18	1	0	0	2	30.0	30	14	14	1	5	7	26	7.8	2	0	.27
2018	Potomac	0	2	2.60	25	0	0	0	6	34.2	27	13	10	0	1	14	41	10.6	0	0	.21
	Harrisburg	2	1	2.29	15	0	0	0	1	19.2	13	6	5	0	0	7	20	9.2	2	0	.18
2019	Fresno	0	2	8.50	16	0	0	0	0	18.0	25	22	17	2	4	12	19	9.5	1	0	.31
	Harrisburg	6	1	4.64	45	0	0	0	0	36.1	30	13	11	2	4	13	52	12.9	2	0	.21
MINOF	RS TOTALS	22	18	3.20	195	7	0	0	21	289.2	259	125	103	11	24	110	301	9.4	16	0	.24
IND. L	EAGUE TOTALS	6	0	1.96	44	3	0	0	3	55.0	44	14	12	1	4	20	51	8.3	7	0	-
MONT	ERO, RONNI — R																				
	E: 18 HT: 6-3		WT:		BATS:		THROW	S : R	BOR	N: 11/2/0)1 Santo	o Domin	igo, DON	1							
	NED: Signed as a ER NOTES: SIGNE					ay 4, 20	019.														
	CLUB	W	L	ERA	G	GS	CG	SHO	SV	IP	Н	R	ER	HR	НВ	ВВ	SO	SO/9	WP	ВК	BA
2019	DSL Nationals	1	3	2.36	13	6	0	0	0	42.0	38	23	11	1	4	16	33	7.1	- 8	0	.23
	RS TOTALS	1	3	2.36	13	- 6	0	0	0	42.0	38	23	11	1	4	16	33	7.1	- 8	0	.23

Oblinies. Ociococa in the 15th found of the 2015 first fear flagor blant.
CAREER NOTES: 2019: Played one game for the GCL Nationals following the 2019 First-Year Player Draft before being assigned to short-season Single-A Auburn on July
2. COLLEGE: Made 16 appearances (15 starts) in his junior season, going 10-1 with a 3.91 ERA (39 ER/89.2 IP) with 91 strikeoutsMade seven starts in 17 games as a
sophomore, tied for fourth-most on the team. HIGH SCHOOL: A 2016 graduate of Los Osos High School in Rancho Cucamonga, Calif., he was selected a Rawlings-Perfect
Game Honorable Mention All-American and named to the California-All-Region Second Team SIGNED RY: Bryan Byrne

YEAR CLUB	W	L	ERA	G	GS	CG	SHO	SV	IP	Н	R	ER	HR	НВ	BB	SO	SO/9	WP	BK	BAA
2019 GCL Nationals	0	0	18.00	1	0	0	0	0	1.0	2	2	2	0	0	1	2	18.00	0	0	.333
Auburn	0	1	6.00	10	0	0	0	0	12.0	12	9	8	0	1	9	11	8.3	5	0	.279
MINORS TOTALS	0	1	6.92	11	0	0	0	0	13.0	14	11	10	0	1	10	13	9.0	5	0	.286

MURZI, IVAN —	- C				
OD AGE : 18	HT: 6-0	WT: 165	BATS: R	THROWS: R	BORN: 5/28/01 Maracay, VEN
ORTAINED C:		docate at tors		0017	

OBTAINED: Signed as a non-drafted free agent, July 3, 2017.

WT: 168

BATS: R

THROWS: R

OD AGE: 18 HT: 6-1

CAREER NOTES: 2019: His five home runs for the DSL Nationals were tied for the team lead...Hit safely in a season-high nine straight games from July 9-27...Was promoted on Aug. 16, playing two games for the GCL Nationals. SIGNED BY: Eduardo Rosario

	5, p,o	0																				
YEAR	CLUB	AVG	G	AB	R	Н	TB	2B	3B	HR	RBI	SH	SF	HP	BB	SO	SB	CS	OBP	SLG	OPS	E
2017								DII	D NOT F	PLAY / S	igned L	.ate										
2018	DSL Nationals	.180	33	89	13	16	22	6	0	0	4	1	0	8	12	35	3	2	.330	.247	.577	10
2019	DSL Nationals	.216	30	97	14	21	38	2	0	5	13	1	0	5	6	25	3	1	.296	.392	.688	5
	GCL Nationals	.400	2	5	2	2	2	0	0	0	1	0	0	1	1	2	0	0	.571	.400	.971	0
MINO	RS TOTALS	.204	65	191	29	39	62	8	0	5	18	2	0	14	19	62	6	3	.321	.325	.646	15

OD AGE: 18 HT: 6-2		WT: 1	180 E	BATS:	R 1	THROW	S : R	BOR	N: 1/28/0	2 Santo	Domin	go, DON	1							
OBTAINED: Signed as a	non-o	Irafte	d free ag	ent, Ap	oril 1, 2	019.														
CAREER NOTES: SIGNE	D BY:	Mode	sto Ulloa																	
YEAR CLUB	W	Τ	ERA	G	GS	CG	SHO	SV	IP	Н	R	ER	HR	HB	BB	SO	SO/9	WP	BK	BAA
2019 DSL Nationals	1	0	8.46	13	0	0	0	0	27.2	27	27	26	1	5	21	16	5.3	7	0	.262
MINORS TOTALS	1	0	8.46	13	0	0	0	0	27.2	27	27	26	1	5	21	16	5.3	7	0	.262

OBTAINED: S Career not					ent, Se	ept. 26,	2018.					,									
YEAR CLUB		W	L	ERA	G	GS	CG	SHO	SV	IP	Н	R	ER	HR	HB	BB	SO	SO/9	WP	BK	BAA
2018									DID N	NOT PITCH	/ Signe	d Late									
2019 DSL N	Vationals	1	4	5.02	11	9	0	0	0	43.0	37	28	24	2	10	28	23	4.8	12	0	.234
MINORS TOTA	ALS	1	4	5.02	11	9	0	0	0	43.0	37	28	24	2	10	28	23	4.8	12	0	.234

BORN: 2/19/02 Cotui, DOM

PANTOJA, JORGE — RHP

OD AGE: 26 HT: 6-5 WT: 215 BATS: R THROWS: R BORN: 3/26/94 Kissimmee, FL SCHOOL: Alabama State University

OBTAINED: Selected in the 30th round of the 2015 First-Year Player Draft.

CAREER NOTES: 2019: Made 21 relief appearances for Single-A Potomac, posting a 2.59 ERA (9 ER/31.1 IP) with one save. 2018: Posted a 4.24 ERA in 32 games between Single-A Potomac and Single-A Hagerstown. 2017: Posted a 1.87 ERA (12 ER/57.2 IP) in 33 appearances between Single-A Hagerstown and Single-A Potomac. 2016: Went 9-2 with a 3.20 ERA in 34 relief appearances between Single-A Hagerstown and Single-A Potomac... His nine wins tied for the Hagerstown team lead and ranked tied for third

amon	g Nationals farmh	ands.	CULL	EGE: PI	tched p	ırımarı	y as a	middle	reliever	during his	three-y	ear care	eer at A	abama	State.	SIGNEL	JBY: F	ric Kobin:	son		
YEAR	CLUB	W	L	ERA	G	GS	CG	SHO	SV	IP	Н	R	ER	HR	HB	BB	SO	SO/9	WP	BK	BAA
2015	GCL Nationals	1	1	5.84	12	0	0	0	0	12.1	15	8	8	0	2	3	11	8.0	1	0	.313
2016	Hagerstown	9	1	2.63	28	0	0	0	3	54.2	53	19	16	1	1	10	43	7.1	5	2	.249
	Potomac	0	1	6.30	6	0	0	0	0	10.0	15	9	7	0	3	9	3	2.7	1	0	.239
2017	Hagerstown	1	0	0.93	5	0	0	0	1	9.2	8	1	1	0	0	2	6	5.6	0	0	.235
	Potomac	1	3	2.06	28	0	0	0	1	48.0	51	17	11	2	4	10	34	6.4	3	1	.267
2018	Potomac	0	4	4.68	25	1	0	0	2	50.0	49	33	26	5	3	16	42	7.6	4	1	.254
	Hagerstown	0	1	2.63	7	0	0	0	0	13.2	13	5	4	1	1	1	9	5.9	0	0	.250
2019	Potomac	0	0	2.59	21	0	0	0	1	31.1	32	11	9	2	4	12	25	7.2	1	0	.274
MINO	RS TOTALS	12	11	3.21	132	1	0	0	8	229.2	236	103	82	- 11	18	63	173	6.8	15	4	.265

PASCAL, JUAN — INF

OD AGE: 22 HT: 6-1 WT: 175 BATS: R THROWS: R BORN: 11/6/97 La Romana, DOM

OBTAINED: Signed as a non-drafted free agent, Nov. 17, 2015.

CAREER NOTES: 2019: Was limited to 23 games for Single-A Hagerstown before landing on the 7-Day Injured List on May 19...Entering the year, was cited by Baseball America as having the "Best Infield Arm" in Washington's system. SIGNED BY: Virgilio De Leon

as iiai	ring the best filling	ciu Ai iii	III wasi	iiiigtuii s	System	. Siuni	: וט טו:	viigiiiu	DE LEU	111												
YEAR	CLUB	AVG	G	AB	R	Н	TB	2B	3B	HR	RBI	SH	SF	HP	BB	SO	SB	CS	OBP	SLG	OPS	E
2015								DII	D NOT I	PLAY / S	igned L	_ate										
2016	DSL Nationals	.239	57	209	29	50	56	6	0	0	17	1	2	7	17	35	10	7	.315	.268	.583	18
2017	GCL Nationals	.196	30	92	9	18	22	4	0	0	10	3	2	1	7	17	3	0	.255	.239	.494	6
	Auburn	.164	17	55	4	9	11	2	0	0	5	1	0	1	2	19	3	0	.207	.200	.407	5
2018	Auburn	.227	14	44	3	10	12	2	0	0	4	1	0	1	1	11	2	0	.261	.273	.534	0
	Hagerstown	.186	37	113	7	21	27	4	1	0	8	3	1	3	10	27	5	2	.268	.239	.507	8
2019	Hagerstown	.181	23	72	8	13	13	0	0	0	5	1	0	1	7	19	2	0	.263	.181	.443	6
MINOR	RS TOTALS	.207	178	585	60	121	141	18	1	0	49	10	5	14	44	128	25	9	.276	.241	.517	43

PEGUERO, FRANCYS — RHP

OD AGE: 24 HT: 6-2 WT: 170 BATS: R THROWS: R BORN: 10/4/95 Hato Mayor, DOM

OBTAINED: Signed as a non-drafted free agent, June 14, 2013.

CAREER NOTES: 2019: Made 17 starts for Single-A Hagerstown, posting a 2.95 ERA (30 ER/91.2 IP) with 80 strikeouts against 19 walks...Was promoted to Single-A Potomac on July 22, making nine appearances (four starts) and pitching to a 3.28 ERA (9 ER/24.2 IP). 2018: Ranked fifth in the New York-Penn League with a 2.93 ERA...His 1.00 WHIP was good for second in the league. 2016: In his first domestic season, went 3-1 with a 3.42 ERA in 14 games (five starts) between short-season Single-A Auburn and the GCL Nationals...In five starts, went 3-0 with a 2.38 ERA (6 ER/22.2 IP)...Struck out 19 batters with just three walks (6.33 SOVBB). 2015: Began his career as an infielder, hitting. 223

with t	wo doubles, one ho	mer, 1	4 RBI	l, six wall	s, one	stolen	base ai	nd 14 ru	ns score	ed in 41 ga	mes fro	m 2013	-14Tra	ansition	ed to th	e moun	d in 20	l5. Sign i	ED BY:	Modest	o Ulloa
YEAR	CLUB	W	L	ERA	G	GS	CG	SHO	SV	IP	Н	R	ER	HR	HB	BB	SO	SO/9	WP	BK	BAA
2013										DID NO	T PITCH										
2014										DID NO	T PITCH										
2015	DSL Nationals	3	1	1.82	22	0	0	0	12	34.2	22	7	7	2	2	7	52	13.5	7	0	.177
2016	Auburn	0	1	6.14	6	0	0	0	0	14.2	22	15	10	2	2	1	18	11.0	0	1	.324
	GCL Nationals	3	0	2.20	8	5	0	0	1	32.2	31	12	8	2	1	5	34	9.4	4	0	.269
2017									DI	D NOT PIT	CH / Inj	ured									
2018	Auburn	5	3	2.93	14	13	0	0	0	67.2	54	22	22	7	4	14	46	6.1	6	1	.217
2019	Hagerstown	2	8	2.95	17	17	0	0	0	91.2	96	40	30	12	5	19	80	7.9	7	0	.264
	Potomac	1	1	3.28	9	4	0	0	0	24.2	24	10	9	4	0	0	24	8.8	2	0	.247
MINO	RS TOTALS	14	14	2.91	76	39	0	0	13	266.0	249	106	86	29	14	55	254	8.6	26	2	.242

PEGUERO, JAI	RON — LHP				
OD AGE: 22	HT: 6-0	WT: 177	BATS: L	THROWS: L	BORN: 6/14/97 Santo Domingo, DOM
ORTAINED: Si	gned as a no	n-drafted free	agent March	12 2016	

YEAR	CLUB	W	L	ERA	G	GS	CG	SHO	SV	IP	Н	R	ER	HR	HB	BB	SO	SO/9	WP	BK	BAA
2016	DSL Nationals	0	5	4.91	13	1	0	0	0	33.0	34	24	18	0	1	14	31	8.5	5	0	.262
2017	DSL Nationals	1	1	1.84	9	9	0	0	0	44.0	40	11	9	1	3	9	37	7.6	2	1	.238
	GCL Nationals	1	1	5.56	5	0	0	0	0	11.1	13	8	7	1	0	4	9	7.1	0	0	.283
2018	GCL Nationals	0	0	1.74	5	0	0	0	1	10.1	10	2	2	0	3	4	8	7.0	0	0	.256
2019	Auburn	0	0	0.00	4	0	0	0	1	4.2	3	0	0	0	1	2	4	7.7	0	0	.200
	GCL Nationals	0	1	2.70	8	0	0	0	1	13.1	9	5	4	1	1	4	14	9.5	2	0	.191
MINOF	RS TOTALS	2	8	3.09	44	10	0	0	3	116.2	109	50	40	3	9	37	103	7.9	9	1	.245

CAREER NOTES: SIGNED BY: Moises de la Mota

PENA. BRYAN — LHP																						
OD AGE: 20 HT: 6-	1	WT:	175	BATS:	L	THROW	S: L	BO	RN: 1/1	10/00	Santo I	Ooming	go, DO	M								
$\textbf{OBTAINED:} \ \ Signed \ \ as$					uly 2, 2	2017.						,										
CAREER NOTES: SIGN	ED BY:	Mode	esto Ulli	oa																		
YEAR CLUB	W	L	ERA	G	GS	CG	SHO	SV		IP	Н	R	ER	HR	HE	В	В	SO	SO/9	WP	BK	BAA
2017								DID	NOT PI	TCH/	Signed	Late										
2018 DSL Nationals	3	2	2.93	12	12	0	0	0	55	.1	49	25	18	0	1	. 2	24	45	7.3	7	2	.239
2019 GCL Nationals	2	2	0.92		2	0	0	0	29	.1	24	4	3	0	3			34	10.4	2	0	.231
MINORS TOTALS	5	4	2.23	23	14	0	0	0	84	.2	73	29	21	0	4	3	35	79	8.4	9	2	.236
PENA, LANDERSON —																						
OD AGE: 22 HT: 6-	-	WT:		BATS:		THROW	S : R	BO	RN: 10.	/14/97	7 Azua,	DOM										
OBTAINED: Signed as																						
CAREER NOTES: 2019			-seasor	ı Single	-A Aub	urn with	four ho	me run	s. SIGI	NED B	Y : Mod	esto U	lloa									
YEAR CLUB	AV	G	G	AB	R	Н	TB	2B	3B	HR	RBI	SH	SF	HP	BB	SO	SB	CS	OBP	SLG	OP	
2016 DSL Nationals	.21	0	34	119	13	25	31	4	1	0	14	2	3	5	9	36	9	3	.287	.261	.54	
2017 DSL Nationals	.26	1	51	157	32	41	58	3	4	2	15	4	0	6	12	39	13	10	.337	.369	.70	-
2018 GCL Nationals	.18	7	41	107	10	20	30	2	1	2	9	0	1	1	11	41	4	2	.267	.280	.54	
2019 Auburn	.22	6	40	106	13	24	42	4	1	4	11	0	0	1	6	36	3	1	.274	.396	.67	1 0
MINORS TOTALS	.22	5	166	489	68	110	161	13	7	8	49	6	4	13	38	152	29	16	.296	.329	.62	5 9

PENA, MALVIN — RHP

BATS: R THROWS: R BORN: 6/24/97 Santo Domingo, DOM OD AGE: 22 HT: 6-2 WT- 180

OBTAINED: Signed as a non-drafted free agent, June 6, 2014.

CAREER NOTES: 2020: Enters the season rated as the No. 25 prospect in Washington's system by Baseball America and the No. 21 prospect by MLBPipeline.com. 2019: Made a career-high 23 starts for Single-A Potomac...Struck out a career-high nine batters on April 14 at Winston-Salem...Entered the season rated as the No. 28 prospect in Washington's system by Baseball America. SIGNED BY: Modesto IIIIna

wasiii	ngton a ayatcin by	Dusci	oun i	imonioa.	Olulitzi	. DI. I	Houcst	o onou													
YEAR	CLUB	W	L	ERA	G	GS	CG	SHO	SV	IP	Н	R	ER	HR	НВ	BB	SO	SO/9	WP	BK	BAA
2014	DSL Nationals	1	1	5.46	13	3	0	0	0	29.2	37	23	18	2	1	11	21	6.4	5	1	.306
2015										DID NO	T PITCH										
2016	DSL Nationals	0	2	11.37	2	2	0	0	0	6.1	6	9	8	0	0	7	5	7.1	0	0	.240
2017	Auburn	0	0	3.86	2	0	0	0	1	7.0	10	3	3	0	1	4	5	6.4	0	0	.357
	GCL Nationals	1	3	5.44	10	7	0	0	0	41.1	45	29	25	7	1	18	39	8.5	5	0	.274
2018	Auburn	3	0	1.80	4	4	0	0	0	20.0	20	5	4	0	0	3	20	9.0	2	1	.253
	Hagerstown	3	1	3.60	6	6	0	0	0	30.0	37	15	12	1	0	4	27	8.1	2	2	.289
2019	Potomac	5	9	6.20	23	23	1	0	0	107.1	112	80	74	20	11	38	87	7.3	1	1	.265
MINO	RS TOTALS	13	16	5.36	60	45	1	0	1	241.2	267	164	144	30	14	85	204	7.6	15	5	.276

PEÑA, RONALD — RHP

HT: 6-4 WT: 195 BATS: R THROWS: R OBTAINED: Selected in the 16th round of the 2012 First-Year Player Draft

BORN: 9/19/91 West Palm, FL SCHOOL: Palm Beach State Community College

CAREER NOTES: 2019: Entered the season rated as Washington's No. 29 prospect, per Baseball America. 2018: Went 2-3 with six saves and a 2.37 ERA in a career-high 38 games between Single-A Potomac and Double-A Harrisburg...Posted double-digit strikeout per 9.0 inning numbers (11.4) for the first time in his career...His 2.75 SO/BB ratio was a career-best...Was a Carolina League mid-season All-Star for the second straight season. 2017: Played his first full season at Single-A Potomac...Was named a Carolina League mid-season All-Star. 2012: Appeared in five games (three starts) between the GCL Nationals and short-season Single-A Auburn in his first professional season. COLLEGE: Began his collegiate career at the College of Charleston (SC) before transfering to Palm Beach State Community College...Went 9-2 with a 2.72 ERA in 14 starts for Palm Beach State in 2012. SIGNED BY: Alex Morales

YEAR	CLUB	W	L	ERA	G	GS	CG	SHO	SV	IP	Н	R	ER	HR	НВ	BB	SO	SO/9	WP	BK	BAA
2012	GCL Nationals	0	1	3.00	3	3	0	0	0	6.0	2	2	2	0	0	1	5	7.5	0	0	.100
	Auburn	1	0	2.84	2	0	0	0	0	6.1	3	3	2	0	0	0	4	5.7	0	0	.136
2013	Hagerstown	4	3	3.48	28	10	0	0	1	88.0	89	40	34	4	1	34	55	5.6	7	2	.263
2014	Potomac	3	2	5.96	13	11	0	0	0	51.1	63	37	34	7	4	20	19	3.3	2	0	.303
	GCL Nationals	0	0	0.00	1	0	0	0	0	2.0	0	0	0	0	0	0	3	13.5	0	0	.000
	Hagerstown	1	0	3.00	1	0	0	0	0	3.0	4	1	1	0	0	0	0	0.0	0	0	.364
2015	GCL Nationals	1	0	0.00	2	0	0	0	0	4.0	1	0	0	0	0	0	4	9.0	0	0	.083
2016	GCL Nationals	0	0	4.50	4	0	0	0	0	6.0	6	4	3	0	0	1	5	7.5	1	0	.240
	Hagerstown	0	0	3.86	5	0	0	0	2	8.0	8	3	3	2	1	3	3	3.4	0	0	.242
2017	Potomac	2	3	5.70	31	0	0	0	1	47.1	56	32	30	3	2	21	45	8.6	9	1	.292
2018	Potomac	1	1	1.98	17	0	0	0	1	27.1	19	6	6	0	1	9	38	12.5	1	0	.196
	Harrisburg	1	2	4.68	21	0	0	0	5	25.0	21	15	13	5	1	15	28	10.1	2	0	.219
2019	Harrisburg	1	1	3.44	25	0	0	0	0	34.0	32	16	13	3	3	15	40	10.6	5	0	.256
	Fresno	0	0	12.00	13	0	0	0	0	15.0	24	21	20	3	2	13	17	10.2	7	0	.364
MINO	RS TOTALS	15	13	4.48	166	24	0	0	10	323.1	328	180	161	27	15	132	266	7.4	34	3	.262

PENA, VIANDE	L — INF				
OD AGE : 19	HT: 5-8	WT: 148	BATS: S	THROWS: R	BORN: 11/22/00 Azua, DOM
OBTAINED: Sig	gned as a non	-drafted free	agent, July 2,	2017.	
CAREER NOTES	S: 2019: His .	.359 AVG (47-f	or-131) was t	the highest among	g qualified Nationals farmhands, while his .936 OPS ranked fourthHis 47 hits w
most in the GC	CLHit safely	in 11 straight	games from	August 8-27, goir	ng 22-for-44 (.500). SIGNED BY: Pablo Arias

most	iii tiic doliiit sa	iciy iii 11	Julian	t guillos	1101117	ugust o	27, 501	115 22	101 44 (.000).	OIGHEL	,	i ubio	711143								
YEAR	CLUB	AVG	G	AB	R	Н	TB	2B	3B	HR	RBI	SH	SF	HP	BB	SO	SB	CS	OBP	SLG	OPS	E
2017								DII	O NOT F	LAY / S	igned L	.ate										
2018	DSL Nationals	.250	65	240	49	60	86	13	5	1	24	2	0	6	47	51	4	2	.386	.358	.744	16
2019	GCL Nationals	.359	37	131	27	47	63	10	3	0	15	0	0	2	21	31	6	3	.455	.481	.935	8
MINO	RS TOTALS	.288	102	371	76	107	149	23	8	1	39	2	9	8	68	82	10	5	.409	.402	.811	24

were tied for seventh-

UD AG	E : 21 HT : 5-1	LO WT :	186	BATS:	R	THROW	S : R	BO	ORN: 4/	16/98	<i>V</i> alenci:	a, VEN									
OBTAI	NED: Signed as a	non-draf	ted free	agent, J	luly 2, 2	016.															
CARE	ER NOTES: 2019:	Matched	a caree	r-high w	ith thre	e home	runs.	2017:	Ranked	among	DSL hi	tters i	n dou	bles (1	Г5th, 17	7). SIG	NED B	Y: Ron	ald Mor	llo	
VEAD	CLUB	AVG	٠	AR	D	Н	TB	2B	3B	HR	RBI	CH	٩2	HP	BB	SO	SB	CS	OBP	SLG	OPS
ILAK	GLUD	AVG	u	AD	I.		טו	20	JD	IIIN	KDI	311	31	ш	טט	30	JU	US	ODI	JLU	0.0
2016	GLUB	AVG	u	AD	- N	- "	10		ID NOT F				31	III	00	30	JU	US	ODI	JLU	0.0

TEAR	GLUB	AVG	u	AD	ĸ	п	ID	ZD	JD	пк	KDI	эп	ЭF	ПP	DD	20	9D	υS	UBP	3Lti	UPS	E
2016								DI	D NOT I	PLAY / S	igned L	.ate										
2017	DSL Nationals	.313	61	224	34	70	104	17	4	3	34	0	3	7	20	38	5	3	.382	.464	.846	5
2018	GCL Nationals	.310	29	100	21	31	40	6	0	1	21	0	5	2	6	14	2	0	.345	.400	.745	5
	Auburn	.476	6	21	4	10	13	3	0	0	5	0	0	0	5	3	0	0	.577	.619	1.196	0
2019	Auburn	.221	40	145	16	32	47	6	0	3	16	0	2	2	10	18	2	1	.277	.324	.601	2
MINO	RS TOTALS	.292	136	490	75	143	204	32	4	7	76	0	10	11	41	73	9	4	.353	.416	.770	12

L FIVININO.	MIG — 1	•					
OD AGE: 2	24 HT :	6-4	WT: 215	BATS: R	THROWS: R	BORN: 2/19/96 St. Charles, MO	SCHOOL: Drury (MO) University
ORTAINED	 Selecte 	d in the 2	8th round of t	the 2017 First	t-Year Player Draft		

CAREER NOTES: 2019: Tallied a career-high 17 doubles, fourth-most among Hagerstown batters. COLLEGE: Became the third player from Drury University to be selected in the Major League Baseball draft in the program's 11-year history and is the first position player ever to be taken...Was named a second-team All-Midwest Region selection by the National Collegiate Baseball Writers Association and won first team All-Great Lakes Valley Conference honors...Hit ..355 (76-for-214) with 11 doubles, a triple, eight home runs, 49 RBI, 17 walks and 39 runs scored in 56 games during his final season. SIGNED BY: Brandon Larson

YEAR	CLUB	AVG	G	AB	R	Н	TB	2B	3B	HR	RBI	SH	SF	HP	BB	SO	SB	CS	OBP	SLG	OPS	E
2017	Auburn	.205	32	117	10	24	30	6	0	0	9	0	0	1	4	25	0	0	.238	.256	.494	4
2018	Hagerstown	.250	1	4	1	1	1	0	0	0	0	0	0	0	0	0	0	0	.250	.250	.500	0
	Auburn	.248	44	149	16	37	52	6	0	3	32	0	2	3	16	19	0	0	.329	.349	.678	7
2019	Hagerstown	.209	63	201	16	42	60	16	1	0	20	1	1	3	36	59	2	1	.336	.299	.635	7
	GCL Nationals	.375	3	8	0	3	6	3	0	0	1	0	0	0	2	2	0	0	.500	.750	1.250	0
MINO	RS TOTALS	.223	143	479	43	107	149	31	1	3	62	1	3	7	58	105	2	1	.314	.311	.626	18

MINUKS TUTALS	.223	143	4/9	43	107	149	31	1	3	02	1	3	/	36	105	2	1	.314	.311	.020	10
DEDONI ANTHONY																					
PERONI, ANTHONY — C				_							-			-							_
OD AGE: 23 HT: 5-1		F: 175	BATS:		THROWS	S: R	BOR	N: 12	12/96	Hamilto	on Squ	ıare, N	N)	SC	HOOL: N	Mercer (Count	y (NJ) C(;		

OBTAINED: Selected in the 14th round of the 2017 First-Year Player Draft.

CAREER NOTES: 2019: Appeared in 41 games for short-season Single-A Auburn. COLLEGE: Put together one of the best seasons of any junior college player in 2017, ranking

30th in NJCAA Division	II with 75	nits, 10	Jth in ho	me runs	s (15), a	nd four	th in do	oubles	(24). S	IGNED	BA: 10	nn Ma	alzone								
YEAR CLUB	AVG	G	AB	R	Н	TB	2B	3B	HR	RBI	SH	SF	HP	BB	SO	SB	CS	OBP	SLG	OPS	Ē
2017 Auburn	.500	2	2	0	1	1	0	0	0	0	0	0	0	0	0	0	0	.500	.500	1.000	0
2018 GCL Nationals	.177	28	79	10	14	22	5	0	1	9	0	1	2	16	19	1	0	.327	.278	.605	2
2019 Auburn	.216	41	125	15	27	39	6	0	2	13	1	0	2	16	27	0	0	.315	.312	.627	4
2 IATOT 29ONIM	204	71	206	25	42	62	11	0	3	22	1	1	4	32	46	1	0	321	301	622	- 6

PETERSON, TODD — RHP					
OD AGE: 22 HT: 6-5	WT: 230	BATS: R	THROWS: R	BORN: 1/2/98 St. Petersburg, FL	SCHOOL: Louisiana State University
OBTAINED: Selected in the	seventh round	of the 2019	First-Year Player D	raft.	

CAREER NOTES: 2019: Assigned to the GCL Nationals following the 2019 First-Year Player Draft before being promoted to short-season Single-A Auburn on July 5. COLLEGE: What 5-2 with three sayes a 3 83 FRA (19 FR/44 2 IP) and 40 strikenuls in 28 games (one start) for the Tigers in 2019. SIGNET BY: Brandon Larson

WOIL	-2 WILL LINCE SAV	cs, a c	J.00 L	.IVU (12 F	.11/ 44.2	. 11 / 411	u +0 3	tiincouts	ili Zo g	annes (one	start/	UI LIIC	iigus ii	1 2013.	JIUITE	יוטט. נ	Jianiuui	Laisuii			
YEAR	CLUB	W	L	ERA	G	GS	CG	SHO	SV	IP	Н	R	ER	HR	HB	BB	SO	SO/9	WP	BK	BAA
2019	GCL Nationals	0	0	9.00	1	0	0	0	0	2.0	4	2	2	0	0	0	2	9.0	0	0	.400
	Auburn	2	1	3.19	9	5	0	0	0	36.2	34	18	13	2	1	11	24	5.9	3	0	.243
MINOR	S TOTALS	2	1	3.49	10	5	0	0	0	38.2	38	20	15	2	1	11	26	6.1	3	0	.253

PETERSON, TO	IMMY — RHI	•					
OD AGE: 26	HT: 6-1	WT: 205	BATS: R	THROWS: R	BORN	: 10/11/93 New Port Richey, FL	SCHOOL: University of South Florida
OBTAINED: Se	lected in the	12th round of	the 2015 Firs	t-Year Player Draft.		-	-

CAREER NOTES: 2017: Recorded 10 saves and a 2.58 ERA (11 ER/38.1 IP) in 28 games between Single-A Hagerstown and Single-A Potomac...His 10 saves ranked fourth among Nationals farmhands...Struck out 39 batters in 38.1 innings (9.2 SO/9.0 IP). 2016: Went 4-2 with eight saves and a 2.64 ERA in 38 games between Single-A Hagerstown and Single-A Potomac...His eight saves were tied for fifth among Nationals Minor Leaguers. 2015: Saw action at three levels of Washington's system...Ranked second on Auburn with four saves. COLLEGE: Led the American Athletic Conference (AAC) in saves (16) and ranked second in appearances (31)...Was named Second-team All-AAC following the 2015 season...Went 4-1 with 16 saves and a 1.93 ERA (14 R/46.2 IP) in 31 appearances...Struck out 54, walked 16 and held opposing batters to a .187 average. SIGNED BY: Buddy Hernandez

YEAR	CLUB	W	L	ERA	G	GS	CG	SHO	SV	IP	Н	R	ER	HR	НВ	BB	SO	SO/9	WP	BK	BAA
2015	GCL Nationals	0	0	0.00	1	0	0	0	0	1.0	1	0	0	0	0	0	0	0.0	0	0	.250
	Auburn	0	0	2.66	16	0	0	0	4	20.1	21	7	6	0	0	4	13	5.8	0	0	.269
	Hagerstown	0	1	7.50	3	0	0	0	0	6.0	7	5	5	0	1	4	4	6.0	1	0	.318
2016	Hagerstown	4	1	2.11	24	0	0	0	8	38.1	31	9	9	2	4	3	34	8.7	3	0	.220
	Potomac	0	1	3.66	14	0	0	0	0	19.2	21	11	8	1	2	11	22	10.1	2	0	.276
2017	Hagerstown	0	1	2.42	16	0	0	0	9	22.1	20	9	6	2	0	5	25	10.1	2	0	.238
	Potomac	0	0	2.81	12	0	0	0	1	16.0	6	5	5	0	1	8	14	7.9	2	0	.113
2018									DI	D NOT PIT	CH / Inju	ıred									
2019									DI	D NOT PIT	CH / Inju	ıred									
MINOF	RS TOTALS	4	4	2.84	86	0	0	0	22	123.2	107	46	39	5	8	35	112	8.2	10	0	.234

PINEDA, ISRAEL — C

WT: 190 BATS: R THROWS: R BORN: 4/3/00 Maracay, VEN **OD AGE:** 19 HT: 5-11

OBTAINED: Signed as a non-drafted free agent, July 2, 2016.

CAREER NOTES: 2020: Enters the season rated as the No. 19 prospect in Washington's system by Baseball America and the No. 10 prospect by MLBPipeline.com. 2019: Recorded a career-high four RBI on May 13 at Delmarva...Entered the season rated as the No. 15 prospect in Washington's system by Baseball America and the No. 20 prospect by MLBPipeline.com. 2018: Named a New York-Penn League mid-season All-Star...Hit three of his four homers prior to the All-Star break...Following the season, was cited by Baseball America as the No. 9 prospect in the New York-Penn League. SIGNED BY: German Robles

YEAR CLUB	AVG	G	AB	R	Н	TB	2B	3B	HR	RBI	SH	SF	HP	BB	SO	SB	CS	OBP	SLG	OPS	E
2016							DII	D NOT I	PLAY / S	Signed I	Late										_
2017 GCL Nationals	.288	17	59	10	17	26	5	2	0	12	0	2	0	4	13	0	0	.323	.441	.764	2
2018 Auburn	.273	46	165	25	45	64	7	0	4	24	0	2	6	12	35	0	0	.341	.388	.728	3
2019 Hagerstown	.217	101	374	48	81	114	12	0	7	35	1	3	3	30	102	1	2	.278	.305	.583	4
MINORS TOTALS	.239	164	598	83	143	204	24	2	11	71	1	7	9	46	150	1	2	.300	.341	.641	9

PUZU, MIGUEL	. — КНР					
OD AGE: 20	HT: 6-4	WT: 185	BATS: R	THROWS: R	BORN:	10/11/99 Santiago, DOM
OBTAINED: Sig	ned as a nor	n-drafted free	agent, Dec. 2	27, 2017.		

CAREER NOTES: SIGNED BY: Johnny DiPuglia

BAA YEAR CLUB CG SHO S۷ FR HR BB 20/9 BK FRΔ 22 IF Н WF 2018 DSL Nationals n 0 0 50.2 46 28 20 26 .249 2019 GCL Nationals 0 0 8.10 5 0 0 0 16.2 22 18 15 15 11 5.9 0 .328 MINORS TOTALS .270 4 68 67 1 68 46 44

PRATT, ANDREW -

WT⋅ 225 BATS: R THROWS: R BORN: 7/24/96 Albuquerque, NM SCHOOL: Lubbock Christian University (TX) OD AGE: 23 HT: 6-3

OBTAINED: Selected in the 10th round of the 2019 First-Year Player Draft.

CAREER NOTES: 2019: Reported to short-season Single-A Auburn following the 2019 First-Year Player Draft. COLLEGE: Hit. 358 (64-for-179) with 16 doubles, 13 homers, 54 RBI, 37 walks and 47 runs scored in 52 games during his senior season...Named First-team All-Heartland Conference after leading the league with a .483 on-base percentage and tying for the conference lead with 13 home runs. SIGNED BY: Brandon Larson

YEAR CLUB	AVG	G	AB	R	Н	TB	2B	3B	HR	RBI	SH	SF	HP	BB	SO	SB	CS	OBP	SLG	OPS	E
2019 Auburn	.161	34	118	10	19	30	3	2	1	7	0	1	2	12	46	0	0	.248	.254	.502	3
MINORS TOTALS	.161	34	118	10	19	30	3	2	1	7	0	1	2	12	46	0	0	.248	.254	.502	3

PULINARIO, KEYSON - RHP

THROWS: R BORN: 1/30/00 Cambita, DOM **OD AGE: 20** HT: 6-3 WT: 175 BATS: R

OBTAINED: Signed as a non-drafted free agent, July 5, 2018.

CAREER NOTES: SIG	NED BY:	Pablo	Arias																	
YEAR CLUB	W	L	ERA	G	GS	CG	SHO	SV	IP	Н	R	ER	HR	HB	BB	SO	SO/9	WP	BK	BAA
2018								DID N	IOT PITCH A	/ Signed	Late									
2019									DID NOT	PITCH										

QUINN, PARKER — INF

WT: 220 BATS: R THROWS: R BORN: 7/19/96 Jupiter, FL SCHOOL: Hofstra University (NY) OD AGE: 23 HT: 6-3

OBTAINED: Selected in the 25th round of the 2019 First-Year Player Draft

CAREER NOTES: 2019: Reported to the GCL Nationals for his first professional season following the 2019 First-Year Player Draft. COLLEGE: Played in 43 games, starting 39...Batted .212 with three doubles, three homers, 14 RBI and 14 runs scored...Had nine multi-hit games...Fall 2018 Colonial Athletic Association Commissioner's Academic Honor Roll selection...In 2018, played 25 games, starting 24...Played 22 games in 2017, starting 10...Redshirted in 2016. SIGNED BY: John Malzone

	/ [,	0 ,			-,	0		,												
YEAR CLUB	AVG	G	AB	R	Н	TB	2B	3B	HR	RBI	SH	SF	HP	BB	SO	SB	CS	OBP	SLG	OPS	E
2019 GCL Nationals	.163	16	43	5	7	9	2	0	0	1	0	0	1	4	12	1	0	.250	.209	.459	1
MINORS TOTALS	.163	16	43	5	7	9	2	0	0	1	0	0	1	4	12	1	0	.250	.209	.459	1

DEICTETTED MATT

	QUINTANA, RO	ISMAR — OF																				
0	D AGE: 17	HT: 6-1	WT: 17	75	BATS: R	THR	DWS: R		BORN: 2	2/6/03 C	aracas,	VEN										
0	IBTAINED: Sig	ned as a non	-drafted	free ag	gent, July	2, 2019.																
C	AREER NOTES	S: SIGNED BY	: Ronald	l Morill	0.																	
Ÿ	FAR CILIR	ı	VG	G	AB	R H	l TI	R 2R	3B	HR	RBI	SH	SF	HP	RR	SO	SB	CS	OBP	SLG	NPS	ᅚ

RANDA. JAKE — OF			
OD AGE: 21 HT: 6-1 W	F: 195 BATS: L THROWS: L	BORN: 12/14/98 Overland Park KS	SCHOOL: Northwest Florida State College
			SUIDUL: NUTTIWEST FIUTIDA STATE COITEGE
ODTAINED Colooted in the 12th	round of the 2019 First-Year Player I	Deaft	

DID NOT PLAY / Signed Late

CAREER NOTES: 2019: Ranked among short-season Single-A Auburn hitters in runs (1st, 26), AVG (2nd, .236), home runs (T2nd, 3), OBP (2nd, .321), SLG (2nd, .335), OPS (2nd, .556), walks (2nd, 19), hits (3rd, 45), total bases (3rd, 64), extra-base hits (4th, 12), stolen bases (T4th, 3), RBI (T5th, 18) and doubles (5th, 8). COLLEGE: Hit .412 (70-for-170) with 11 doubles, four triples, 13 home runs, 52 RBI and 56 runs scored in 50 games. HIGH SCHOOL: Was First-team All-Conference, First-team All-State and a member of the State Championship team at Shawnee Mission East High School in 2016. SIGNED BY: Alan Marr

YEAR C	CLUB	AVG	G	AB	R	Н	TB	2B	3B	HR	RBI	SH	SF	HP	BB	SO	SB	CS	OBP	SLG	OPS	E
2019 A	\uburn	.236	53	191	26	45	64	8	1	3	18	1	0	5	19	36	3	1	.321	.335	.656	2
MINORS	TOTALS	.236	53	191	26	45	64	8	1	3	18	1	0	5	19	36	3	1	.321	.335	.656	2

RAQUET, NICK — LHP					
OD AGE: 24 HT: 6-0	WT: 215	BATS: R	THROWS: L	BORN: 12/12/95 Boalsberg, PA	SCHOOL: College of William & Mary (VA)
OBTAINED: Selected in the	third round o	f the 2017 Firs	t-Year Player Draft.		

CAREER NOTES: 2020: Enters the season rated as the No. 29 prospect in Washington's system by Baseball America and MLBPipeline.com. 2019: Made 25 starts for Single-A Potomac, posting career bests in wins (11), innings pitched (130.1) and strikeouts (122)...The 11 wins were for tited for the Carolina League lead and were tied for the most among Nationals farmhands...Entered the season rated as the No. 19 prospect in Washington's system by Baseball America and the No. 15 prospect by MLBPipeline.com. 2018: Went 9-9 with a 3.74 ERA in 24 starts between Single-A Hagerstown and Single-A Potomac...His nine wins were tied for second among Nationals Minor Leaguers while his 3.74 ERA was good for seventh...Entered the season rated as the No. 16 prospect in Washington's system by MLB.com and the No. 21 prospect by Baseball America...Was named a 2018 South Atlantic League mid-season All-Star. 2017: Began the season with the GCL Nationals before being promoted to short-season Single-A Auburn on July 3...Was just short of qualifying to be among league leaders, but would have ranked in the top 10 in ERA in the New York-Penn League. COLLEGE: Entered the 2017 season as the seventh-rated prospect in the Colonial Athletic Association, per Baseball America...He made 16 appearances (14 starts), tallying 95 strikeouts across 77.1 innings pitched in his redshirt sophomore season...Played his prep baseball at State College Area High School in Pennsylvania where he ranked as the No. 2 left-handed pitcher and No. 8 overall player in Pennsylvania by Perfect Game before attending the University of North Carolina for his freshman season...As a freshman with the Tar Heels in 2015, he posted a 1.42 ERA in 12 appearances out of the bullpen. SIGNED BY: Bobby Myrick.

YEAR	CLUB	W	L	ERA	G	GS	CG	SHO	SV	IP	Н	R	ER	HR	HB	BB	SO	SO/9	WP	BK	BAA
2017	GCL Nationals	0	0	0.00	1	1	0	0	0	2.0	2	0	0	0	0	0	2	9.0	0	0	.250
	Auburn	3	2	2.45	11	11	0	0	0	51.1	56	19	14	2	1	7	22	3.9	4	1	.283
2018	Hagerstown	4	6	2.79	12	12	2	0	0	67.2	68	29	21	1	2	18	56	7.4	0	1	.262
	Potomac	5	3	4.91	12	12	1	1	0	55.0	72	32	30	3	2	21	36	5.9	6	0	.319
2019	Potomac	11	9	4.07	25	25	1	0	0	130.1	129	72	59	12	8	43	122	8.4	8	0	.256
MINO	2 IATOT 29	23	20	3 64	61	61	4	1	Λ	306.1	327	152	124	18	13	89	238	7.0	18	2	274

KE151	<u>ettek, mait —</u>	– ს																				
OD AG	E: 27 HT: 5	i-10 WT	: 180	BATS	: L	THROW	/S: R	BC	DRN: 5/	5/92 H	auppau	ge, N	Y		SCH	00L:	Hofstra	(NY)	Universi	ty		
OBTAI	NED: Signed as	s a non-dra	fted free	e agent, .	July 19,	, 2013.																
CARE	ER NOTES: 201	5: Set care	er-mark	s in doul	bles (9)	, triples	(2), RBI	(21) a	nd runs	score	1 (24) w	rith Si	ingle-	A Hage	rstown	. SIGN	ED BY:	Paul	Faulk			
YEAR	CLUB	AVG	G	AB	R	Н	TB	2B	3B	HR	RBI	SH	SF	HP	BB	SO	SB	CS	OBP	SLG	OPS	E
2013	Auburn	.253	24	79	9	20	28	1	2	1	5	0	0	0	10	9	0	1	.337	.354	.691	2
2014									DID NO	T PLAY	/ Injure	d										
2015	Hagerstown	.308	59	201	24	62	78	9	2	1	21	0	3	1	14	26	1	1	.352	.388	.740	3
	Potomac	.000	1	3	0	0	0	0	0	0	0	0	0	0	0	1	0	0	.000	.000	.000	0
2016	Hagerstown	.172	10	29	2	5	5	0	0	0	3	0	1	0	8	5	1	0	.342	.172	.515	0
	Potomac	.247	31	89	9	22	32	4	0	2	9	1	1	1	11	15	2	0	.333	.360	.693	1
2017	Hagerstown	.143	11	35	4	5	12	1	0	2	5	0	0	1	3	7	1	0	.231	.343	.574	1
	Potomac	.200	9	25	3	5	7	0	1	0	1	1	0	0	2	8	0	0	.259	.280	.539	0
2018	Syracuse	.000	2	5	0	0	0	0	0	0	1	0	0	0	0	1	0	0	.000	.000	.000	0
	Harrisburg	.152	10	33	2	5	8	0	0	1	4	0	0	0	1	12	0	0	.176	.242	.418	0
	Potomac	.000	5	13	1	0	0	0	0	0	0	0	0	0	4	5	0	0	.235	.000	.235	0
2019	Fresno	.238	9	21	2	5	10	2	0	1	3	0	0	0	3	3	0	0	.333	.476	.810	0
MINOR	RS TOTALS	.242	171	533	56	129	180	17	5	8	52	2	5	3	56	92	5	2	.315	.338	.653	7

REYES, LUIS -	— RHP				
OD AGE: 25	HT: 6-2	WT : 175	BATS: R	THROWS: R	BORN: 9/26/94 Sabana Grande de Palenque, DOM
OBTAINED: Si	gned as a nor	n-drafted free	agent, Aug. 1	22, 2012.	

CAREER NOTES: 2019: Made 31 appearances (seven starts) for Single-A Potomac...His 10 strikeouts across 4.0 scoreless relief innings on Aug. 16 at Winston-Salem matched a career high...Entered the season rated as the No. 24 prospect by MLBPipeline.com. 2018: Made 12 starts for Double-A Harrisburg...His five wins were tied for fifth on the club. 2017: Led Washington's system and ranked fifth in the Carolina League with 133 strikeouts... Also ranked third in the CL in innings pitched (143.1) and tied for seventh in with eight wins...Was named Carolina League Pitcher of the Week on June 11. SIGNED BY: Pablo Arias

YEAR	CLUB	W	L	ERA	G	GS	CG	SHO	SV	IP	Н	R	ER	HR	HB	BB	SU	S0/9	WP	BK	BAA
2012									DID	NOT PITCH	l / Signe	ed Late									
2013	DSL Nationals	5	3	2.82	12	12	0	0	0	54.1	38	19	17	1	11	20	65	10.8	10	1	.199
	GCL Nationals	0	1	6.75	1	1	0	0	0	4.0	4	3	3	1	1	2	1	2.3	0	0	.267
2014	GCL Nationals	1	4	4.42	9	5	0	0	0	36.2	40	19	18	1	4	12	24	5.9	7	0	.282
	Auburn	0	1	2.63	5	5	0	0	0	24.0	19	7	7	1	2	6	19	7.1	2	0	.218
2015	Hagerstown	6	7	4.82	24	24	0	0	0	117.2	117	79	63	10	9	50	72	5.5	13	1	.267
2016	Potomac	4	8	5.60	14	14	0	0	0	70.2	69	50	44	7	6	46	46	5.9	3	2	.260
	Auburn	0	1	1.12	3	3	0	0	0	8.0	6	4	1	0	0	1	3	3.4	3	0	.200
	Hagerstown	0	2	2.81	3	3	0	0	0	16.0	17	9	5	2	2	7	7	3.9	1	0	.274
2017	Potomac	8	13	4.33	26	26	0	0	0	143.1	149	77	69	19	8	56	133	8.4	17	3	.268
2018	Harrisburg	5	6	5.18	12	12	0	0	0	64.1	67	39	37	9	4	32	36	5.0	3	0	.273
	GCL Nationals	0	1	4.50	2	2	0	0	0	4.0	5	3	2	0	0	0	3	6.8	0	0	.278
	Auburn	0	0	0.00	2	2	0	0	0	7.0	2	0	0	0	0	2	7	9.0	0	0	.087
2019	Potomac	5	5	4.81	31	7	0	0	0	76.2	69	46	41	2	5	35	78	9.2	5	0	.236
MINOR	RS TOTALS	34	52	4.41	144	116	0	0	0	626.2	602	355	307	53	52	269	494	7.1	64	7	.255

RHINESMITH, JACOB — OF

BORN: 5/23/1996 Shakopee, MN HT: 6-2 WT: 195 BATS: L THROWS: L SCHOOL: Western Kentucky University

OBTAINED: Selected in the 18th round of the 2018 First-Year Player Draft.

CAREER NOTES: 2019: Ranked among South Atlantic League hitters in doubles (T3rd, 33), extra-base hits (T3rd, 46), hits (T5th, 129), runs (T6th, 72), total bases (8th, 198), RBI (T8th, 67) and walks (10th, 60)...Had three separate nine-game hit streaks on the year and reached base safely in a season-high 19 straight games from April 26-May 18, batting .365 (27-for-74) with eight doubles, one triple, nine RBI and 11 runs scored over that stretch. 2018: Clubbed one home run and 17 extra-base hits in 63 games in his first professional season with short-season Single-A Auburn...His ..283 batting average ranked 10th among Nationals Minor Leaguers...Was named a New York-Penn League mid-season All-Star. COLLEGE: Played at Indian Hills (IA) Community College before joining Western Kentucky for one season, hitting .306 (64-for-209) and recording team-highs in home runs (14), extra-base hits (21), RBI (43), stolen bases (13), slugging percentage (.555) and total bases (116), earning him All-Conference USA First-team honors. SIGNED BY: Brian Cleary

YEAR CLUB	AVG	G	AB	R	Н	TB	2B	3B	HR	RBI	SH	SF	HP	BB	SO	SB	CS	OBP	SLG	OPS	E
2018 Auburn	.283	63	237	39	67	90	12	4	1	32	0	2	2	27	40	6	0	.358	.380	.738	1
2019 Hagerstown	.264	133	489	72	129	198	33	3	10	67	1	4	8	60	85	19	6	.351	.405	.756	5
PIATOT 290NIM	270	196	726	111	196	288	15	7	11	qq	1	6	10	27	125	25	6	353	397	750	-6

RIBALTA, ORLANDO — RH

SCHOOL: Miami Dade Community College (FL) BATS: R THRNWS- R BORN: 3/5/98 Santa Clara, CUB OD AGE: 22 HT: 6-7 WT: 245 OBTAINED: Selected in the 12th round of the 2019 First-Year Player Draft.

CAREER NOTES: 2019: Reported to the GCL Nationals following the 2019 First-Year Player Draft. COLLEGE: Went 2-3 with 10 saves, posting a 3.92 ERA (17 ER/39.0 IP) with 38

STILKEOUTZ III 71	арреата	iices a	15 tile	teams t	IOSEI III	2013.	vvas t	iie iii st ļ	Jiayei III	HON COILES	ge-iviiai	111 111210	iy to iiit	LWU IIUI	ile ruiis	III d 5III	gie sea	3011. 310	NED DI:	HIEXIN	nui aies
YEAR CLUB		W	L	ERA	G	GS	CG	SHO	SV	IP	Н	R	ER	HR	HB	BB	SO	SO/9	WP	BK	BAA
2019 GCL Nat	tionals	2	0	3.18	9	0	0	0	0	17.0	11	7	6	1	4	13	19	10.1	2	3	.196
MINORS TOTALS	S	2	0	3.18	9	0	0	0	0	17.0	11	7	6	1	4	13	19	10.1	2	3	.196

RIVER	O, YOANDER —	INF																				
OD AG	E: 18 HT: 5-9	9 WT :	155	BATS:	R	THROW	S : R	BO	RN: 11	/22/01	, Barqu	isimet	o, VEI	l								
OBTAI	NED: Signed as a	a non-draf	ted free	agent, .	July 2, 3	2018.																
CAREE	R NOTES: 2019:	Played 53	3 games	for the	DSL Na	itionals	.Reache	d base	safely	in a se	ason-h	igh 12	strai	ght ga	mes fro	ım June	e 14- J	uly 2.	SIGNED	BY : 0sc	ar Alvar	ado
YEAR	CLUB	AVG	G	AB	R	Н	TB	2B	3B	HR	RBI	SH	SF	HP	BB	SO	SB	CS	OBP	SLG	OPS	E
2018								DID	NOT I	PLAY / S	Signed	Late										_
2019	DSL Nationals	.249	53	197	25	49	65	4	3	2	23	2	4	2	23	26	8	6	.327	.330	.657	9

YEAR CLUB	AVG	G	AB	R	Н	TB	2B	3B	HR	RBI	SH	SF	HP	BB	SO	SB	CS	OBP	SLG	OPS	E
2018							DIE	NOT F	LAY / S	igned I	ate										_
2019 DSL Nationals	.249	53	197	25	49	65	4	3	2	23	2	4	2	23	26	8	6	.327	.330	.657	9
MINORS TOTALS	.249	53	197	25	49	65	4	3	2	23	2	4	2	23	26	8	6	.327	.330	.657	9
RODRIGUEZ, KEVIN —	RHP																				

BORN: 8/13/00 Panama City, PAN

OD AGE: 19 HT: 6-1 WT: 145 BATS: R THROWS: R OBTAINED: Signed as a non-drafted free agent, July 2, 2018.

CAPEER NOTES: SIGNED BY: Miguel Buiz

OAKEEK HOTES. STURE	J D1.	migu	CITALL																	
YEAR CLUB	W	L	ERA	G	GS	CG	SHO	SV	IP	Н	R	ER	HR	HB	BB	SO	SO/9	WP	BK	BAA
2018								1 DID	NOT PITCH	/ Signe	d Late									
2019 DSL Nationals	2	3	2.67	15	1	0	0	0	30.1	26	21	9	2	1	16	35	10.4	14	0	.228
MINORS TOTALS	2	3	2.67	15	1	0	0	0	30.1	26	21	9	2	1	16	35	10.4	14	0	.228

ROME	RO, CARLOS — R	HP																			
OD AG	E: 20 HT: 6-6		WT: 1	79	BATS: 1	R 1	HROW	S: R	BORI	N: 7/15/9	9 San A	ntonio,	VEN								
OBTAI	NED: Signed as a	non-c	rafte	d free ag	ent, Oc	t. 16, 2	2016.														
CARE	ER NOTES: 2019:	Struck	out a	career-h	nigh nir	ne batt	ers acr	oss 5.0 i	nnings o	f one run	ball on .	July 19 v	s. Bata	via. 20	18: Be	gan the	season	with the	DSL Na	tionals	before
appea	iring in two games	for th	e GCI	Nationa	ılsWe	nt 6-1	with a	1.33 ER	A betwee	en the two	clubs.	SIGNE	BY: S	alvador	Donad	elli					
YEAR	CLUB	W	L	ERA	G	GS	CG	SHO	SV	IP	Н	R	ER	HR	НВ	BB	SO	SO/9	WP	BK	BAA
2016									DIDA	IOT DITOU	10:	41.4.									
2010									יו עוע	IOT PITCH	/ Signe	d Late									
2017	DSL Nationals	4	0	5.12	14	2	0	0	א טוט 2	31.2	/ Signe 29	d Late	18	0	5	16	23	6.5	7	0	.238

8.0 7 3 2

48.0

140.2

39

28

55

59

123

n 3 8 9.0 0 n .226

3 25 41

62

119

7.7

3 0 .303

.232

ROMERO, JHON — RHP OD AGE: 25 HT: 5-10

n 0 2 25 2 1 0 n n

0 5

GCL Nationals

2019 Auburn

MINORS TOTALS

WT: 195 BATS: R THROWS: R BORN: 1/17/95 Cartagena, COL

OBTAINED: Acquired from Chicago (NL) in exchange for RHP Brandon Kintzler, July 31, 2018.

11 10 0 0 0

CAREER NOTES: 2019: Went 3-1 in nine relief appearances for Single-A Potomac...Was placed on the 7-Day Injured List on May 29, ending his 2019 campaign. 2018: Joined

Potomac on July 31 before being promoted to Double-A Harrisburg on Aug. 13.

5.25

	de on July of Beil																				
YEAR	CLUB	W	L	ERA	G	GS	CG	SHO	SV	IP	Н	R	ER	HR	HB	BB	SO	SO/9	WP	BK	BAA
2015	DSL Cubs	0	1	3.60	3	0	0	0	0	5.0	8	3	2	0	0	1	3	5.4	0	0	.364
2016	DSL Cubs 2	0	0	5.06	5	0	0	0	3	5.1	3	4	3	0	0	2	5	8.4	1	0	.158
2017	Eugene	1	0	1.80	8	0	0	0	1	15.0	8	4	3	0	2	5	19	11.4	1	0	.151
	AZL Cubs	0	0	0.00	1	0	0	0	0	1.0	0	0	0	0	0	1	0	0.0	0	0	.000
	South Bend	0	1	0.35	13	0	0	0	3	25.2	7	2	1	0	2	5	34	11.9	1	0	.085
2018	Myrtle Beach	1	2	3.27	32	0	0	0	9	44.0	40	19	16	1	5	17	57	11.7	3	0	.237
	Potomac	0	0	0.00	4	0	0	0	0	5.1	2	0	0	0	0	2	7	11.8	0	0	.111
	Harrisburg	0	0	6.14	6	0	0	0	0	7.1	10	6	5	1	2	3	3	3.7	0	0	.312
2019	Potomac	3	1	6.59	9	0	0	0	0	13.2	17	11	10	2	0	4	7	4.6	2	0	.321
MINO	RS TOTALS	5	5	2.94	81	0	0	0	16	122.1	95	49	40	4	11	40	135	9.9	8	0	.211

ROMERO, SETH — LHP

OD AGE: 23 BATS: L THROWS: L BORN: 4/19/96 West Columbia, TX SCHOOL: University of Houston HT: 6-3 WT: 240 OBTAINED: Selected in the first round (No. 25 overall) of the 2017 First-Year Player Draft.

CAREER NOTES: 2020: Enters the season rated as the No. 10 prospect in Washington's system by Baseball America and the No. 12 prospect by MLBPipeline.com...Has the "Best Slider" in Washington's system, per Baseball America. 2019: Entered the season rated by Baseball America as Washington's No. 7 prospect and by MLBPipeline.com as Washington's No. 6 prospect... Was also cited by Baseball America as having the "Best Slider" in Washington's system. 2018: Underwent "Tommy John" ligament-replacement surgery in mid-Aug....Entered the season rated as the No. 5 prospect in Washington's Minor League system by both Baseball America and MLB.com...Was cited by Baseball America as having the "Best Slider" in the organization. 2017: Reported to the GCL Nationals following the 2017 Draft... Was promoted to short-season Single-A Auburn on Aug. 3. COLLEGE: Was considered one of the top collegiate left-handed pitchers in the 2017 First-Year Player Draft...Struck out 85 batters in 48.2 innings pitched while going 4-5 with a 3.51 ERA in 10 games (seven starts) for the University of Houston in 2017...During his three-year collegiate career, he struck out 290 batters in 226.1 innings pitched (11.53 SO/9.0 IP) and walked just 70 batters (2.78 BB/9.0 IP)...Prior to his 2017 season, was named a preseason second-team All-American by Collegiate Baseball and Baseball America, and a preseason third-team All-American by D1Baseball.com...Was named to the 2017 Golden Spikes Award Preseason Watch List. SIGNED BY: Tyler Wilt

		- p												- pe-							
YEAR	CLUB	W	L	ERA	G	GS	CG	SHO	SV	IP	Н	R	ER	HR	HB	BB	SO	SO/9	WP	BK	BAA
2017	GCL Nationals	0	0	0.00	1	1	0	0	0	2.0	0	0	0	0	0	2	3	13.5	0	0	.000
	Auburn	0	1	5.40	6	6	0	0	0	20.0	19	12	12	0	0	6	32	14.4	3	0	.244
2018	Hagerstown	0	1	3.91	7	7	0	0	0	25.1	20	13	11	3	4	8	34	12.1	3	0	.206
2019									DI	D NOT PIT	CH / Inju	ured									
MINO	RS TOTALS	0	2	4.37	14	14	0	0	0	47.1	39	25	23	3	4	16	69	13.1	6	0	.215

RUIZ,	ADDERLING — C																					
OD AG	E: 28 HT: 6-1	L WI	: 175	BATS:	: R	THROW	/S : R	BC	IRN: 5/	/3/91 C	ambita	Garat	oito, D	OM								
OBTAI	NED: Signed as a	non-dra	fted free	agent,	Feb. 23	, 2010.																
YEAR	CLUB	AVG	G	AB	R	Н	TB	2B	3B	HR	RBI	SH	SF	HP	BB	SO	SB	CS	OBP	SLG	OPS	E
2010	DSL Nationals	.218	49	133	12	29	36	4	0	1	15	3	3	3	11	32	3	2	.287	.271	.557	8
2011	DSL Nationals	.343	34	105	25	36	50	11	0	1	21	0	1	5	9	20	7	1	.417	.476	.893	5
2012	GCL Nationals	.302	11	25	3	5	5	0	0	0	0	0	0	1	2	6	0	0	.286	.200	.486	2
2013	GCL Nationals	.302	26	86	13	26	35	6	0	1	15	1	0	4	12	17	4	3	.412	.407	.819	2
2014	Auburn	.240	11	25	3	6	6	0	0	0	2	0	1	2	5	9	1	1	.394	.240	.634	3
2015	Auburn	.000	2	2	0	0	0	0	0	0	0	0	0	0	0	0	0	0	.000	.000	.000	0
	Harrisburg	.000	1	1	0	0	0	0	0	0	0	0	0	0	0	1	0	0	.000	.000	.000	0
	Potomac	.500	1	4	1	2	5	0	0	1	1	0	0	0	0	1	0	0	.500	1.250	1.750	0
	Hagerstown	.400	3	10	4	4	11	1	0	2	3	0	0	0	1	3	0	0	.455	1.100	1.555	0
2016	Potomac	.000	1	4	0	0	0	0	0	0	0	0	0	0	0	3	0	0	.000	.000	.000	0
	Hagerstown	.138	9	29	2	4	8	1	0	1	6	0	0	0	4	16	0	0	.242	.276	.518	2
2017	Hagerstown	.275	13	40	8	11	14	3	0	0	7	0	1	0	6	19	0	1	.362	.350	.712	0
2018	Hagerstown	.000	1	3	0	0	0	0	0	0	0	0	0	1	0	2	0	0	.250	.000	.250	0
2019									DID NO	T PLAY	/ Injure	d										
MINO	RS TOTALS	.263	162	467	71	123	170	26	0	7	70	4	6	16	50	126	15	8	.351	.364	.715	22

RUSSO, PAUL — INF																					
OD AGE: 24 HT: 5-9	WT:	160	BATS:	L	THROW	S: R	BC	RN: 1	0/24/95	Tampa	a, FL			SCH	00L: 1	Гатра	Catho	lic (FL) F	łS		
OBTAINED: Signed as a	Minor Lea	ague fre	e agent,	March	17, 2019																
CAREER NOTES: 2019:	Made his	profess	sional de	but for	r the GCL	Nation	als, hit	ting .2	250 (13-	for-52)	with 1	hree	riples	and six	RBI ir	15 ga	ımes.				
YEAR CLUB	AVG	G	AB	R	Н	TB	2B	3B	HR	RBI	SH	SF	HP	BB	SO	SB	CS	OBP	SLG	OPS	E
2019 GCL Nationals	.250	15	52	8	13	16	3	0	0	6	0	0	0	5	16	0	1	.316	.308	.624	1
MINORS TOTALS	250	15	52	8	13	16	3	0	0	6	0	0	0	5	16	0	1	.316	.308	.624	1

RUTLEDGE, JACKSON — RHP

OD AGE: 20 HT: 6-8 WT: 245 BATS: R THROWS: R BORN: 4/1/99 Springdale, MO SCHOOL: San Jacinto College North (TX)
OBTAINED: Selected in the first round (No. 17 overall) of the 2019 First-Year Player Draft.

CAREER NOTES: 2020: Enters the season rated as the No. 3 prospect in Washington's system by Baseball America and MLBPipeline.com...Also has the "Best Fastball" in Washington's system, per Baseball America. 2019: Reported to the GCL Nationals following the 2019 First-Year Player Draft...Was promoted to short-season Single-A Auburn on July 5 and then to Single-A Hagerstown on July 23...Went 2-0 with a 2.30 FRA / GER/27.11 Pi) in six starts with Hagerstown. COLLEGE: When 9-2 with a 0.37 FRA (8 ER/82.2 IP) and 134 strikeouts in 13 starts in his first season at San Jacinto (TX) College...His 0.87 ERA led all of NJCAA Division 1, while his 34 strikeouts were good for second and his 14.59 strikeouts per 9.0 innings pitched ranked sixth...Tossed four complete games (two shutouts), allowed just one home run and issued just 30 walks in 2019...For his efforts in 2019, Rutledge was named a semifinalist for the Golden Spikes Award...Was the only semifinalist from a Junior College and was just the fourth Junior College player to be named a semifinalist in the award's history...Entered the 2019 First-Year Player Draft rated by Baseball America as the No. 14 draft prospect and by MLBPipeline.com as the No. 12 draft prospect...Was considered the No. 3 pitching prospect in the Draft by MLBPipeline.com, while Baseball America placed him as the No. 4 pitcher and the second-best right-handed pitching prospect...Began his collegiate career at the University of Arkansas where he went 3-0 with a 3.45 ERA (6 ER/15.2 IP) in 12 games (three starts) in 2018. SIGNEB BY. BRADAD LARSON.

YEAR CLUB	W	L	ERA	G	GS	CG	SHO	SV	IP	Н	R	ER	HR	НВ	BB	SO	SO/9	WP	BK	BAA
2019 GCL Nationals	0	0	27.00	1	1	0	0	0	1.0	4	3	3	0	1	1	2	18.0	2	0	.571
Auburn	0	0	3.00	3	3	0	0	0	9.0	4	4	3	2	1	3	6	6.0	0	0	.133
Hagerstown	2	0	2.30	6	6	0	0	0	27.1	14	9	7	0	1	11	31	10.2	5	0	.151
MINORS TOTALS	2	0	3.13	10	10	0	0	0	37.1	22	16	13	2	3	15	39	9.4	7	0	.169

SAGDAL, IAN — INF

OD AGE: 27 HT: 6-3 WT: 190 BATS: L THROWS: R BORN: 1/6/93 Wenatchee, WA SCHOOL: Washington State University

OBTAINED: Selected in the 16th round of the 2015 First-Year Player Draft.

CAREER NOTES: 2019: Was named an Eastern League mid-season All-Star...Ranked among EL batters in doubles (2nd, 31), hits (6th, 121), extra-base hits (17th, 42), total bases (8th, 182), RBI (8th, 62) and batting average (10th, 271)...His doubles, RBI and walks (42) led all Harrisburg batters. 2018: Led the Carolina League and Washington's Minor League system with a .318 batting average...Led the club and ranked third in the CL with 28 doubles...Was named a Carolina League post-season All-Star...Was named an Organization All-Star by MLBPipeline.com. 2017: Led the club and ranked third in the Carolina League with 69 RBI. 2016: Ranked among South Atlantic League hitters in OPS (4th, 836), batting average (5th, .303), slugging percentage (7th, .474) and doubles (8th, 30)...His .303 batting average ranked third among Nationals farmhands...Was named a South Atlantic League post-season All-Star...Following the season, was named a MiLB Organization All-Star. COLLEGE: Was named 2015-All-Pac-12 honorable mention... Led team in 2015 in batting average (.296), home runs (6), RBI (34), doubles (13), runs scored (35) and stolen bases (13) as a senior...Was the first player in 20 years to lead WSU in all of those categories...Was tied for second in the Pac-12 in triples with five. and was ninth in the conference in slugging percentage (.498). SIGNED BY: Everett Stull

	ir air or tirooo cate	50110011	uo tiou			0.00 1	cp.		, u				,,,,,,,,,,,,,,,,,,,,,,,,,,,,,,,,,,,,,,,	01100 11	· oluge	8 Po.	oomeag	0 (0	٠,. ٠.٠		_,,,,,,,,,,,,,,,,,,,,,,,,,,,,,,,,,,,,,,	, cuii
YEAR	CLUB	AVG	G	AB	R	Н	TB	2B	3B	HR	RBI	SH	SF	HP	BB	SO	SB	CS	OBP	SLG	OPS	E
2015	Auburn	.235	49	162	28	38	53	6	3	1	20	0	4	3	20	36	1	2	.323	.327	.650	9
2016	Hagerstown	.303	108	409	71	124	194	30	5	10	59	1	4	4	36	90	6	2	.362	.474	.836	5
2017	Potomac	.258	123	473	51	122	189	29	4	10	69	1	6	3	33	116	7	1	.307	.400	.707	6
2018	Potomac	.318	101	390	52	124	176	28	3	6	58	0	8	4	35	69	7	4	.373	.451	.824	9
2019	Harrisburg	.271	128	447	58	121	182	31	3	8	62	0	2	1	42	88	1	1	.333	.407	.740	18
MINO	RS TOTALS	.281	509	1881	260	529	794	124	18	35	268	2	24	15	166	399	22	10	.340	.422	.762	47

SANCHEZ, BRYAN — RHF

OD AGE: 17 HT: 6-1 WT: 175 BATS: R THROWS: R BORN: 8/12/02 Santo Domingo, DOM

OBTAINED: Signed as a non-drafted free agent, Nov. 2, 2018.

CAREER NOTES: SIGNED BY: Modesto Ulloa

OARLER HOTES. STURE	, , ,	mouc	oto onou																	
YEAR CLUB	W	L	ERA	G	GS	CG	SHO	SV	IP	Н	R	ER	HR	HB	BB	SO	SO/9	WP	BK	BAA
2018								DID I	NOT PITCH	/ Signe	d Late									
2019 DSL Nationals	1	1	5.63	13	5	0	0	0	24.0	18	19	15	1	6	20	23	8.6	14	0	.205
A INTAL S ANNIM	1	1	5.63	13	- 5	0	0	0	24 0	18	19	15	1	6	20	23	8.6	14		205

SANCHEZ, BRYANTH — C

OD AGE: 19 HT: 5-10 WT: 165 BATS: S THROWS: R BORN: 2/2/01 Cabimas, VEN

OBTAINED: Signed as a non-drafted free agent, July 2, 2018.

CAREER NOTES: SIGNED BY: Ronald Morillo

YEAR CLUB	AVG	G	AB	R	Н	TB	2B	3B	HR	RBI	SH	SF	HP	BB	SO	SB	CS	OBP	SLG	OPS	E
2018							DII	NOT F	LAY / S	igned L	.ate										_
2019 DSL Nationals	.212	19	52	3	11	11	0	0	0	2	0	0	3	1	6	0	0	.268	.212	.479	4
MINORS TOTALS	.212	19	52	3	11	11	0	0	0	2	0	0	3	1	6	0	0	.268	.212	.479	4

SANCHEZ, JOSE — INF

OD AGE: 19 HT: 5-11 WT: 155 BATS: R THROWS: R BORN: 7/12/00 Villa de Cura, VEN

OBTAINED: Signed as a non-drafted free agent, July 12, 2016.

CAREER NOTES: 2019: Started season with Single-A Hagerstown, playing in 37 games for the Suns...Was assigned to short-season Single-A Auburn on June 17, making 60 appearances for the Doubledays...Entered the season rated as the No. 17 prospect in Washington's system by Baseball America and the No. 13 prospect by MLDPipeline. com...Was also cited by Baseball America as being the "Best Defensive Infielder" in Washington's system. 2018: Entered the season rated by Baseball America as being the "Best Defensive Infielder" in Washington's system by MLB.com...Ranked second on the club with 24 walks. 2017: Was one of just two players to play in the GCL during their age-16 season (2nd-youngest player in the league in 2017)...Entered the season rated as the No. 24 prospect in Washington's system, per Baseball America...Is also cited by Baseball America as the No. 24 prospect in Washington's system, per Baseball America SIGNED BY: German Robles Defensive Infielder" in Washington's system... 2016: Was rated as the No. 9 prospect in the 2016 International Signing Class by Baseball America. SIGNED BY: German Robles

YEAR	CLUB	AVG	G	AB	R	Н	TB	2B	3B	HR	RBI	SH	SF	HP	BB	SO	SB	CS	OBP	SLG	OPS	E
2016								DII	D NOT I	PLAY / S	igned l	ate										
2017	GCL Nationals	.209	48	158	22	33	39	3	0	1	20	3	1	2	14	26	0	2	.280	.247	.527	9
2018	Auburn	.230	64	209	20	48	59	9	1	0	23	2	2	1	24	56	1	0	.309	.282	.591	17
2019	Hagerstown	.181	37	116	9	21	23	2	0	0	6	1	1	2	10	36	0	2	.256	.198	.454	14
	Auburn	.182	60	220	19	40	49	9	0	0	16	2	1	4	18	56	1	1	.255	.223	.478	15
MINO	RS TOTALS	.202	209	703	70	142	170	23	1	1	65	8	5	9	66	174	2	5	.277	.242	.519	55

SANCHEZ, MARIO — RHP

OD AGE: 25 HT: 6-1 WT: 166 BATS: R THROWS: R BORN: 10/31/94 Maracaibo, VEN

OBTAINED: Signed as a Minor League free agent, Dec. 17, 2018.

CAREER NOTES: 2019: Won a career-high 10 games between Triple-A Fresno and Double-A Harrisburg...Ranked among qualified Nationals minor leaguers in ERA (1st, 2.85),

WHIP (1st, 0.98), opponent's batting average (1st, .224), wins (4th, 10) and innings pitched (7th, 127.1). SIGNED BY: Salvador Donadelli

YEAR	CLUB	W	L	ERA	G	GS	CG	SHO	SV	IP	Н	R	ER	HR	HB	BB	SO	SO/9	WP	BK	BAA
2012	DSL Nationals	0	2	5.79	8	0	0	0	1	14.0	14	10	9	1	2	7	10	6.4	0	0	.269
2013	DSL Nationals	2	3	2.33	18	5	0	0	0	58.0	46	17	15	2	1	14	54	8.4	8	0	.216
2014	Auburn	6	1	4.11	18	0	0	0	3	35.0	30	20	16	1	2	11	25	6.4	3	0	.236
2015	Hagerstown	7	5	4.86	29	8	0	0	2	90.2	98	58	49	11	2	18	70	6.9	6	4	.271
2016	Potomac	5	0	3.46	32	0	0	0	2	78.0	80	33	30	5	6	22	62	7.2	2	0	.264
2017	Reading	4	2	2.88	19	7	0	0	0	56.1	52	20	18	7	2	13	32	5.1	5	0	.251
2018	GCL Phillies East	0	1	5.40	4	3	0	0	0	5.0	4	3	3	0	0	0	4	7.2	0	0	.222
	GCL Phillies West	0	0	11.25	3	1	0	0	0	4.0	8	5	5	1	0	0	4	9.0	0	0	.400
2019	Fresno	0	2	11.85	4	3	0	0	0	13.2	26	21	18	4	0	6	7	4.6	0	0	.406
	Harrisburg	10	5	2.85	23	19	1	0	0	113.2	94	40	36	16	4	17	111	8.8	2	1	.224
MINOF	RS TOTALS	34	21	3.82	158	46	1	0	8	468.1	452	227	199	48	19	108	379	7.3	26	5	.253
SANF	IFR CAIDIOIL— (NF																			

OD AGE: 22 HT: 6-2 WT: 185 BATS: L THROWS: R BORN: 12/7/97 Barahona, DOM

OBTAINED: Signed as a non-drafted free agent, April 22, 2016.

CAREER NOTES: 2019: Reached base safely in a team-high 19 consecutive games from June 27-July 19...Hit. 357 (25-for-70) with eight doubles, one triple, two home runs, seven RBL and 12 runs scored over the stretch. 2018: Appeared in 23 games for the GCL Nationals... Ranked tied for first on the club with three triples. SIGNED BY: Modesto Ullioa

RBI, and 12 r	uns scored ov	er the s	stretch.	2018:	Appear	ed in 23	games	for the	GCL Na	ationals	Rank	ed tie	d for f	irst on	the clu	ıb with	three t	triples.	SIGNE	DBY: M	odesto U	lloa
YEAR CLUB		AVG	G	AB	R	Н	TB	2B	3B	HR	RBI	SH	SF	HP	BB	SO	SB	CS	OBP	SLG	OPS	Ē
2016									DI	D NOT P	PLAY											
2017 DSL N	ationals	.237	61	224	41	53	72	8	4	1	26	1	5	4	37	54	19	6	.348	.321	.669	2
2018 GCL N	ationals	.221	23	86	14	19	26	1	3	0	6	1	1	1	7	23	7	2	.284	.302	.586	2
2019 Aubur	n	.270	48	178	19	48	68	9	1	3	15	1	0	2	12	46	9	4	.323	.382	.705	2
MINIODS TOTA	10	246	122	100	7.1	120	166	10	Q	1	17	3	6	7	56	122	35	12	330	310	660	- 6

SANTANA, ELIESEL — OF

OD AGE: 17 HT: 6-2 WT: 185 BATS: R THROWS: R BORN: 10/1/02 Santo Domingo, DOM

OBTAINED: Signed as a non-drafted free agent, July 2, 2019.

CAREER NOTES: SIGNED BY: Riki Vasquez

 YEAR CLUB
 AVG
 G
 AB
 R
 H
 TB
 2B
 3B
 HR
 RBI
 SH
 SF
 HP
 BB
 SO
 SB
 CS
 OBP
 SLG
 OPS

 2019
 DID NOT PLAY / Signed Late

SARDINAS, LU	IIS — INF				
OD AGE: 26	HT: 6-1	WT: 180	BATS: S	THROWS: R	BORN: 5/16/93 Bolivar, VEN

OBTAINED: Signed as a Minor League free agent, Jan. 23, 2019.

CAREER NOTES: 2019: Played 82 games in Washington's system between Double-A Harrisburg and Triple-A Fresno. 2018: Began the season with Triple-A Norfolk before having his contract selected by Baltimore on April 17. 2017: Began the season with San Diego and before joining the Orioles organization at the end of May...Earned International Player of the Week honors on Sept. 4. 2016: Set career-highs in nearly every offensive category including games (66), hits (44), home runs (four), RBI (18), and runs scored (25). 2015: Enjoyed two stints with the Brewers...Earned Pacific Coast League Player of the Week honors on Aug. 10...Entered the season as the third-best prospect in Milwaukee's system according to Baseball America. 2014: Made his Major League debut as a defensive replacement on April 20 vs. Chicago (AL) and collected his first Major League hit with an infield single in the eighth inning... At 20 years old, was the third-youngest player to appear in the Majors in 2014. 2013: Split the season between Single-A Myrtle Beach and Double-A Frisco...Rated as the 11th-best prospect in the Texas League by Baseball America at the end of the season. 2012: Spent entire season with Single-A Hickory where he ranked tied for 10th in the South Atlantic League with 32 stolen bases. SIGNED BY: Rafic Saab, Pedra Avila and Mike Daly (TEX)

YEAR	CLUB	AVG	G	AB	R	Н	TB	2B	3B	HR	RBI	SH	SF	HP	BB	SO	SB	CS	OBP	SLG	OPS	E
2010	AZL Rangers	.311	26	103	22	32	36	4	0	0	8	6	1	2	7	15	8	2	.363	.350	.713	7
2011	AZL Rangers	.308	14	52	11	16	20	2	1	0	7	0	2	2	4	10	2	1	.367	.385	.752	4
2012	Hickory	.291	96	374	65	109	133	14	2	2	30	2	3	4	29	52	32	9	.346	.356	.702	21
2013	Myrtle Beach	.298	97	383	69	114	138	15	3	1	31	5	5	7	32	54	27	8	.358	.360	.718	26
	Frisco	.259	29	135	12	35	42	4	0	1	15	1	0	1	4	21	5	2	.286	.311	.597	6
2014	Round Rock	.290	60	262	39	76	98	15	2	1	28	2	1	0	8	39	9	4	.310	.374	.684	9
	Texas	.261	43	115	12	30	36	6	0	0	8	3	0	2	5	21	5	1	.303	.313	.616	4
	Frisco	.253	21	87	12	22	29	5	1	0	9	0	0	0	3	12	1	1	.278	.333	.611	3
2015	Milwaukee	.196	36	97	8	19	21	0	1	0	4	1	1	0	6	25	0	0	.240	.216	.456	2
	Colorado Springs	.282	103	390	51	110	140	17	5	1	33	5	0	1	20	54	16	4	.319	.359	.678	15
2016	San Diego	.287	34	108	13	31	45	6	1	2	13	1	0	0	11	23	3	1	.353	.417	.770	5
	Seattle	.181	32	72	12	13	19	0	0	2	5	3	0	1	1	25	1	1	.203	.264	.467	2
	Tacoma	.252	44	163	17	41	45	4	0	0	17	1	2	2	9	20	7	4	.295	.276	.571	2
	El Paso	.263	5	19	5	5	7	2	0	0	1	0	0	0	3	3	1	0	.364	.368	.732	0
2017	San Diego	.163	29	49	3	8	8	0	0	0	1	0	0	0	4	11	1	0	.226	.163	.389	2
	Norfolk	.319	83	310	34	99	130	10	3	5	30	6	1	2	12	39	6	4	.348	.419	.767	13
2018	Baltimore	.111	8	18	2	2	5	0	0	1	1	0	0	0	2	5	0	0	.200	.278	.478	2
	Norfolk	.264	63	231	25	61	88	15	0	4	21	5	0	1	10	41	2	3	.298	.381	.679	9
2019	Harrisburg	.198	61	167	18	33	44	8	0	1	14	3	3	1	18	25	1	4	.275	.263	.539	10
	Fresno	.333	21	60	6	20	24	2	1	0	7	1	1	1	3	12	0	1	.369	.400	.769	2
MINO	RS TOTALS	.283	723	2736	386	773	974	117	18	16	251	37	19	24	162	397	117	47	.326	.356	.682	127
MLB T	OTALS	.224	182	459	50	103	134	12	2	5	32	8	1	3	29	110	10	3	.274	.292	.566	17

SCHALLER, REID - RHP

OD AGE: 22 HT: 6-3 WT: 210 BATS: R THROWS: R BORN: 4/2/97 Indianapolis, IN OBTAINED: Selected in the third round of the 2018 First-Year Player Draft.

SCHOOL: Vanderbilt (TN) University

CAREER NOTES: 2020: Enters the season rated as the No. 18 prospect in Washington's system by Baseball America and the No. 13 prospect by MLBPipeline.com. 2019: Went 4-3 with a 3.29 ERA (19 ER/52.0 IP) in 12 starts for Single-A Hagerstown...Struck out a career-high eight batters on Aug. 8 at Lexington...Entered the season rated as the No. 11 prospect in Washington's system by Baseball America and the No. 18 prospect by MLBPipeline.com. 2018: Began the season with the GCL Nationals before being promoted to short-season Single-A Auburn on July 30...Allowed just two earned runs while striking out 16 batters and walking three in 11.2 IP in GCL play. COLLEGE: As a redshirt freshman in 2018, went 1-1 with a 3.77 ERA in 28.2 IP across 21 appearances (two starts)...He struck out 39 batters compared to just nine walks...He missed the 2017 season and took a medical redshirt as a result of having "Tommy John" surgery on his right elbow...Went 19-4 with a 2.01 ERA and 200 strikeouts over 153.0 IP in four (ID) High Cohool CICNED DV. Drian Class

years	at Lebalion (ID) n	igii su	1001.	SIUNED	DI: DI	Idli Uit	ary														
YEAR	CLUB	W	L	ERA	G	GS	CG	SHO	SV	IP	Н	R	ER	HR	HB	BB	SO	SO/9	WP	BK	BAA
2018	GCL Nationals	0	1	1.54	5	5	0	0	0	11.2	9	2	2	1	1	3	16	12.3	0	0	.209
	Auburn	2	2	5.90	7	7	0	0	0	29.0	30	19	19	0	1	9	16	5.0	5	0	.268
2019	Hagerstown	4	3	3.29	12	12	0	0	0	52.0	38	21	19	5	1	25	47	8.1	3	0	.205
MINO	DC TOTAL C			2.00	2.4	24	Λ.	Λ	Λ	00.0	77	40	40		2	27	70	7.7	0		220

SEIJAS, KARLO - RHP

OD AGE: 19 WT- 185 BATS - R THROWS: R BORN: 9/6/00 La Victoria. VEN HT: 6-1

OBTAINED: Signed as a non-drafted free agent, July 3, 2017.

CAREER NOTES: 2019: Went 3-1 with a 2.95 ERA (12 ER/36.2 IP) across 11 appearances (two starts) with the GCL Nationals and short-season Single-A Auburn. 2018: Started 12 games for the DSL Nationals...Struck out 48 batters in 54.1 IP (8.0 SO/9 IP). SIGNED BY: German Robles

otarto	a re gamoo ioi in	0 000	riacio	,,,,,,,,,,,,,,,,,,,,,,,,,,,,,,,,,,,,,,,	raon or		111010 1		(0.0 0	,, o ,. o .			man mo	3100							
YEAR	CLUB	W	L	ERA	G	GS	CG	SHO	SV	IP	Н	R	ER	HR	HB	BB	SO	SO/9	WP	BK	BAA
2017									DID I	NOT PITCH	/ Signe	d Late									
2018	DSL Nationals	2	7	5.47	12	12	0	0	0	54.1	53	43	33	2	5	26	48	8.0	9	1	.259
2019	GCL Nationals	3	1	2.76	10	2	0	0	0	32.2	24	10	10	4	3	6	30	8.3	1	0	.207
	Auburn	0	0	4.50	1	0	0	0	1	4.0	4	3	2	0	0	0	5	11.3	0	0	.267
MINO	R TOTALS	5	8	4.45	23	14	0	0	1	91.0	81	56	45	6	8	32	83	8.2	10	1	.241

BATS: R

Team and the 2017 WJCAC All-Conference Baseball Team. SIGNED BY: Ed Gustafson.

AB

15 3 Λ

BATS: R

THROWS: R

27

THROWS: R

BORN: 9/29/97 Toronto, CAN

CAREER NOTES: 2019: Hit .252 (27-for-107) with four doubles, four triples, two homers and 18 RBI in 34 games for short-season Single-A Auburn. 2018: Hit safely in 22 of his 34 games...His eight doubles ranked third in the club. 2017: Reported to the GCL Nationals following the 2017 Draft. COLLEGE: Hit .398 while leading his team with 90 hits, 17 home runs, and 91 RBI while starting in 58 of the team's 59 games...His 17 home runs and 91 RBI each set Midland College single-season records...He also added 12 stolen bases in 13 attempts...He won the Western Junior College Athletic Conference Most Valuable Player Award and was named to both the NJCAA 2017 All-Region Baseball

3B

0 0 14 1 1

n n

8

4 4

12

45

SCHOOL: Midland (TX) Junior College

CS OBP SLG OPS

2 .331

0

4 3

> SO SO/9

7 3.4 4 n 233

20 8.6 6 0 .194

6 44 4 n 222

33 5.7 14

SO SO/9 WF BK BAA

368 467 835 1

.325 .421

.331 .387 .718 4

.345 .676 1

.746

BK BAA

.216

SO

Λ

22

45

9 19 3

5

0

1

9

18

BORN: 6/7/98 Santiago, DOM

WT: 170

AVG

.267

.274 34 113 13 31 39

.252 34 107 13

.264 74 235

WT: 188

OBTAINED: Selected in the 13th round of the 2017 First-Year Player Draft.

SENIOR. ERIC — OF **OD AGE**: 22

YEAR CLUB

2019 Auburn

MINORS TOTALS

GCL Nationals

SEVERINO, WILSON --- RH OD AGE: 21

STAINBROOK, TROY - LHP

HT: 6-4

2018 GCL Nationals

2017

HT: 6-2

OBTAINED: Signed as a non-drafted free agent, July 2, 2016. NATIONALS CAREER NOTES: SIGNED BY: Moises de la Mota YEAR CLUB W ERA CG SHO SV Н ER HR HB BB 2016 DID NOT PITCH / Signed Late 2017 **DSL Nationals** 1 0 2.41 13 n 0 0 0 18.2 17 6 5 n 0 13 2018 DSL Nationals 1 2 6.00 15 0 0 0 3 21.0 14 16 14 1 6 20 0 2019 GCL Nationals 1 5 84 8 n n 0 1 121 10 8 8 n 6 14 FRONT OFFICE OWNERSHIP MINORS TOTALS 2 4.67 36 41 30 27 12 47 SOTO. ADRIAN — RHP OD AGE: 18 HT: 6-5 WT: 220 BATS: R THROWS: R BORN: 4/10/01 Peravia, DOM OBTAINED: Signed as a non-drafted free agent, Dec. 13, 2019. CAREER NOTES: SIGNED BY: Pablo Arias YEAR CLUB W CG SHO SV ΙP Н ER ΗВ BB L GS R HR DID NOT PITCH / Signed Late

> HT: 6-6 THROWS: L SCHOOL: Biola University (CA) WT- 250 BATS: 1 BORN: 10/31/96 Visalia, CA OD AGE: 23 OBTAINED: Selected in the 30th round of the 2019 First-Year Player Draft

CAREER NOTES: COLLEGE: Led the Eagles with a 2.18 ERA (10 ER/41.1 IP), going 2-3 with 53 strikeouts in 10 appearances (eight starts)...He held opponents to a .208 batting average in 2019...The senior finished the season with four straight starts of eight strikeouts or more. SIGNED BY: Ben Gallo

YFAR CLUB L ERA G GS CG SHO ΙP Н FR Sn/9 DID NOT PITCH / Injured 2019

STOECKINGER, JACKSON BATS: L BORN: 2/13/96 Harrodsburg, KY SCHOOL: College of Central Florida OD ΔGF 24 HT: 6-3 WT: 210 THROWS: 1 OBTAINED: Selected in the 12th round of the 2017 First-Year Player Draft.

CAREER NOTES: 2019: Went 2-3 with a team-high five saves, posting a 3.51 ERA (35 ER/89.2 IP) in 29 appearances (10 starts) for Single-A Hagerstown. 2018: Made 21 appearances (19 starts) between Single-A Hagerstown and short-season Single-A Auburn. 2017: Reported to the GCL Nationals following the 2017 Draft. COLLEGE: Made nine appearances (eight starts) in his second season with the Patriots, pitching to a 4.96 ERA (18 ER/32.2 IP) while tallying 28 strikeouts in 32.2 innings...He underwent "Tommy John" ligament replacement surgery in 2016, cutting his season short after only two starts...As a Freshman in 2015 he won Co-Conference Pitcher of the Year honors while pitching for Southeastern (IA) Community College. SIGNED BY: Buddy Hernandez.

YEAR	CLUB	W	L	ERA	G	GS	CG	SHO	SV	IP	Н	R	ER	HR	HB	BB	SO	SO/9	WP	BK	BAA
2017	GCL Nationals	2	0	4.73	8	5	0	0	0	26.2	28	14	14	1	1	7	31	10.5	1	0	.269
2018	Hagerstown	3	6	6.38	14	13	0	0	0	67.2	86	53	48	12	4	11	51	6.8	0	0	.306
	Auburn	3	1	2.08	7	6	0	0	0	34.2	31	8	8	1	6	6	29	7.5	2	0	.244
2019	Hagerstown	2	3	3.51	29	10	0	0	5	89.2	93	40	35	9	6	22	69	6.9	5	0	.271
MINO	RS TOTALS	10	10	4.32	58	34	0	0	5	218.2	238	115	105	23	17	46	180	7.4	8	0	.278

STROHSCHEIN, KEVIN - OF WT: 215 BATS: R THROWS: R BORN: 7/25/97 McDonough, GA SCHOOL: Tennessee Tech University HT: 6-1

OBTAINED: Selected in the 21st round of the 2019 First-Year Player Draft.

CAREER NOTES: 2019: Made his professional debut with the GCL Nationals following the 2019 First-Year Player Draft. COLLEGE: As a senior, hit .382 (89-for-233) with 23 doubles, two triples, 15 home runs, 47 RBI and 57 runs scored...Started all 65 games for the Golden Eagles in 2018, including 11 in right field before an elbow injury restricted him to designated hitter the remainder of the season...Still turned in one of the most complete campaigns in program history, becoming just the fourth person to win OVC Player of the Year for a second time...Slashed .375/.433/.650, ranking in the top 25 in single-season program history in hits, doubles, home runs, RBI, runs scored and slugging percentage. SIGNED BY: Bryan Cleary

	00 010			,																		
YEAR	CLUB	AVG	G	AB	R	Н	TB	2B	3B	HR	RBI	SH	SF	HP	BB	SO	SB	CS	OBP	SLG	OPS	E
2019	GCL Nationals	.302	14	53	7	16	23	2	1	1	7	0	0	0	6	11	1	1	.373	.434	.807	1
MINO	RS TOTALS	.302	14	53	7	16	23	2	1	1	7	0	0	0	6	11	1	1	.373	.434	.807	1

STROM, LEIF -	— RHP					
OD AGE: 22	HT: 6-6	WT: 215	BATS: R	THROWS: R	BORN: 5/17/97 Puyallup, WA	SCHOOL: Pierce (WA) College
OBTAINED: Se	lected in the	21st round of	the 2017 First	t-Year Player Draft.		_

CAREER NOTES: 2019: Made nine appearances (five starts) in stints with the GCL Nationals, short-season Single-A Auburn and Single-A Hagerstown. 2018: Made 11 appearances (nine starts) for the GCL Nationals. COLLEGE: Compiled a 9-0 record and a 2.51 ERA in 20 games (17 starts) over his two-year career at Pierce College, tallying 80 strikeouts in 93.1 innings pitched. SIGNED BY: Scott Ramsay.

YEAR	CLUB	W	L	ERA	G	GS	CG	SHO	SV	IP	Н	R	ER	HR	НВ	BB	SO	SO/9	WP	BK	BAA
2017									DI	D NOT PITO	CH / Inju	ıred									
2018	GCL Nationals	1	3	4.83	11	9	1	0	0	41.0	52	23	22	2	6	10	31	6.8	3	0	.304
2019	Hagerstown	0	0	18.00	4	1	0	0	0	6.0	11	12	12	2	0	11	9	13.5	3	0	.393
	Auburn	2	0	4.66	4	4	0	0	0	19.1	14	11	10	5	3	9	17	7.9	2	0	.203
	GCL Nationals	0	0	20.25	1	0	0	0	0	1.1	4	3	3	0	0	1	1	6.8	0	0	.500
MINO	RS TOTALS	3	3	6.25	20	14	1	0	0	67.2	81	49	47	9	9	31	58	7.7	8	0	.293

SUNDBERG, JACK - OF

OD AGE: 26 HT: 5-11 WT: 195 BATS: L THROWS: R BORN: 7/21/93 Mansfield, CT SCHOOL: University of Connecticut

OBTAINED: Selected in the 26th round of the 2016 First-Year Player Draft.

CAREER NOTES: 2019: Appeared in 49 games for Single-A Potomac throughout the season... Was placed on the 7-Day Injured List on April 15... Appeared in nine rehab games for the GCL Nationals before rejoining Potomac for the remainder of the year. 2018: Appeared in a career-high 113 games...His 51 walks with Single-A Potomac ranked second on the team. 2017: Ranked among Nationals farmhands in stolen bases (3rd, 24) and batting average (10th, .277)...His .361 OBP ranked fifth in the Carolina League, while his 24 stolen bases ranked tied for seventh in the Carolina League and his .277 average ranked ninth. COLLEGE: Batted .258 with five home runs and 28 RBI...Sundberg was tied for the team high in runs (53) and was first in walks (45) and second in triples (three)...Was voted second team All-AAC for two straight seasons (2015-16). SIGNED BY: John Malzone

YEAR	CLUB	AVG	G	AB	R	Н	TB	2B	3B	HR	RBI	SH	SF	HP	BB	SO	SB	CS	OBP	SLG	OPS	E
2016	GCL Nationals	.259	6	27	7	7	12	0	1	1	2	0	0	0	6	6	3	1	.394	.444	.838	0
	Auburn	.269	19	67	5	18	22	0	2	0	5	0	1	0	9	9	4	1	.351	.328	.679	0
	Hagerstown	.242	20	62	7	15	19	4	0	0	7	0	0	0	7	18	5	1	.319	.306	.626	0
2017	Potomac	.277	110	393	56	109	128	14	1	1	28	11	4	2	52	110	24	8	.361	.326	.687	2
2018	Potomac	.261	99	322	47	84	105	10	1	3	34	7	6	3	51	85	8	9	.361	.326	.687	1
	Hagerstown	.200	14	55	4	11	13	2	0	0	4	1	1	1	3	20	2	0	.250	.236	.486	0
2019	GCL Nationals	.219	9	32	3	7	7	0	0	0	6	0	1	0	3	7	1	0	.278	.219	.497	0
	Potomac	.263	49	175	30	46	51	2	0	1	8	4	0	4	22	32	6	4	.358	.291	.650	3
MINO	RS TOTALS	.262	326	1133	159	297	357	32	5	6	94	23	13	10	153	287	53	24	.351	.315	.667	6

TAPANI, RYAN — RHP

BORN: 6/28/94 Wayzata, MN SCHOOL: Creighton (NE) University OD AGE: 25 HT: 6-0 WT: 180 BATS: R THROWS: R

OBTAINED: Selected in the 21st round of the 2018 First-Year Player Draft.

CAREER NOTES: 2019: Went 5-5 with a 3.32 ERA (24 ER/65.0 IP) with 73 strikeouts against 18 walks in 19 games (five starts) for Single-A Hagerstown...Was promoted to Single-A Potomac on July 18, making nine appearances (four starts) for the P-Nats. 2018: Struck out 30 batters while walking just four in 15 games (three starts) in his first professional season with short-season Single-A Auburn. COLLEGE: Went 10-1 in 14 starts, pitching to a 2.38 ERA (25 ER/94.2 IP), recording 95 strikeouts to just 25 walks along the way in 2018...He finished his Blue Jay career tied for the best winning percentage in school history at .867 (13-2) and was named National Collegiate Baseball rs Association Second-team All-American SIGNED RY: Brandon Larson

AALLEEL	3 M330CIALIUII 3ECI	Jiiu-ic	aiii ni	I-MIIICIIU	a11. 31	UNLD) i: Dic	IIIuuii La	213011												
YEAR	CLUB	W	L	ERA	G	GS	CG	SHO	SV	IP	Н	R	ER	HR	HB	BB	SO	SO/9	WP	BK	BAA
2018	Auburn	0	2	3.56	15	3	0	0	2	30.1	29	12	12	1	0	4	30	8.9	0	0	.250
2019	Hagerstown	5	5	3.32	19	5	0	0	0	65.0	63	29	24	6	2	18	73	10.1	5	0	.284
	Potomac	1	3	5.72	9	4	0	0	0	28.1	33	20	18	2	3	8	29	9.2	1	0	.284
MINO	2 IATAT 2D	6	10	3 03	13	12	Λ	Λ	2	122.2	125	61	5.4	0	5	30	122	0.6	6		250

2018 Auburn	0	2	3.56	15	3	0	0	2	30.1	29	12	12	1	0	4	30	8.9	0	0	.250
2019 Hagerstown	5	5	3.32	19	5	0	0	0	65.0	63	29	24	6	2	18	73	10.1	5	0	.284
Potomac	1	3	5.72	9	4	0	0	0	28.1	33	20	18	2	3	8	29	9.2	1	0	.284
MINORS TOTALS	6	10	3.93	43	12	0	0	2	123.2	125	61	54	9	5	30	132	9.6	6	0	.259

TAVERAS, FELIX -OD AGE: 24 HT: 6-2 WT: 155 BATS: R BORN: 7/11/95 Payita, DOM OBTAINED: Signed as a non-drafted free agent, Oct. 11, 2014.

CAREER NOTES: SIGNED BY: Modesto Ulloa

CLUB	W	L	ERA	G	GS	CG	SHO	SV	IP	Н	R	ER	HR	HB	BB	SO	SO/9	WP	BK	BAA
								DID	NOT PITCH	/ Signe	d Late									
DSL Nationals	2	2	5.33	14	13	0	0	0	49.0	44	42	29	3	5	30	45	8.3	12	0	.235
DSL Nationals	4	2	4.61	10	10	0	0	0	41.0	38	24	21	3	9	18	48	10.5	4	2	.241
Auburn	0	0	6.00	1	0	0	0	0	3.0	2	2	2	0	1	3	5	15.0	4	0	.200
								DI	D NOT PITO	CH / Inji	ured									
GCL Nationals	1	2	10.24	5	3	0	0	0	9.2	13	12	11	1	2	5	7	6.5	1	0	.317
RS TOTALS	7	6	5.52	30	26	0	0	0	102.2	97	80	63	7	17	56	105	9.2	21	2	.245
	DSL Nationals DSL Nationals	DSL Nationals 2 DSL Nationals 4 Auburn 0	DSL Nationals 2 2 DSL Nationals 4 2 Auburn 0 0	DSL Nationals 2 2 5.33 DSL Nationals 4 2 4.61 Auburn 0 0 6.00 GCL Nationals 1 2 10.24	DSL Nationals 2 2 5.33 14 DSL Nationals 4 2 4.61 10 Auburn 0 0 6.00 1 GCL Nationals 1 2 10.24 5	DSL Nationals 2 2 5.33 14 13 DSL Nationals 4 2 4.61 10 10 Auburn 0 0 6.00 1 0 GCL Nationals 1 2 10.24 5 3	DSL Nationals 2 2 5.33 14 13 0 DSL Nationals 4 2 4.61 10 10 0 Auburn 0 0 6.00 1 0 0 GCL Nationals 1 2 10.24 5 3 0	DSL Nationals 2 2 5.33 14 13 0 0 DSL Nationals 4 2 4.61 10 10 0 0 Auburn 0 0 6.00 1 0 0 0 GCL Nationals 1 2 10.24 5 3 0 0	DSL Nationals 2 2 5.33 14 13 0 0 0	DSL Nationals 2 2 5.33 14 13 0 0 0 49.0	DSL Nationals 2 2 5.33 14 13 0 0 0 49.0 44	DSL Nationals 2 2 5.33 14 13 0 0 0 49.0 44 42	DSL Nationals 2 2 5.33 14 13 0 0 0 49.0 44 42 29	DSL Nationals 2 2 5.33 14 13 0 0 0 49.0 44 42 29 3	DSL Nationals 2 2 5.33 14 13 0 0 0 49.0 44 42 29 3 5 5 5 5 5 5 5 5 5	DSL Nationals 2 2 5.33 14 13 0 0 0 49.0 44 42 29 3 5 30 DSL Nationals 4 2 4.61 10 10 0 0 0 41.0 38 24 21 3 9 18 Auburn 0 0 6.00 1 0 0 0 0 3.0 2 2 2 0 1 3 DID NOT PITCH / Signed Late 3 3 3 3 3 3 3 3 3 3	DSL Nationals 2 2 5.33 14 13 0 0 0 49.0 44 42 29 3 5 30 45	DSL Nationals 2 2 5.33 14 13 0 0 0 49.0 44 42 29 3 5 30 45 8.3 DSL Nationals 4 2 4.61 10 10 0 0 0 41.0 38 24 21 3 9 18 48 10.5 Auburn 0 0 6.00 1 0 0 0 0 3.0 2 2 2 0 1 3 5 15.0 DID NOT PITCH / Injured 13 12 11 1 2 5 7 6.5 GCL Nationals 1 2 10.24 5 3 0 0 0 9.2 13 12 11 1 2 5 7 6.5	DSL Nationals 2 2 5.33 14 13 0 0 0 49.0 44 42 29 3 5 30 45 8.3 12 DSL Nationals 4 2 4.61 10 10 0 0 0 41.0 38 24 21 3 9 18 48 10.5 4 Auburn 0 0 6.00 1 0 0 0 0 3.0 2 2 2 0 1 3 5 15.0 4 DID NOT PITCH / Signed Late 3 4 42 29 3 5 30 45 8.3 12 3 9 18 48 10.5 4 4 4 4 4 4 4 4 4	DSL Nationals 2 2 5.33 14 13 0 0 0 49.0 44 42 29 3 5 30 45 8.3 12 0 DSL Nationals 4 2 4.61 10 10 0 0 0 41.0 38 24 21 3 9 18 48 10.5 4 2 Auburn 0 0 6.00 1 0 0 0 0 3.0 2 2 2 0 1 3 5 15.0 4 0 DID NOT PITCH / Injured 5 5 7 6.5 1 0 GCL Nationals 1 2 10.24 5 3 0 0 0 9.2 13 12 11 1 2 5 7 6.5 1 0

	CARSON — LHP																				
D AGE			WT: 1		BATS: L		HROW			N: 12/17/	95 Stillv	vater, 0	K		SCHOO	DL: Okl	ahoma S	tate Univ	ersity		
	IED: Selected in t																				
	R NOTES: 2019: 1																				
	being promoted to																				
	nd a 2.39 ERA in																				
	GE : Led the team v		_		_																
	CLUB	W	L	ERA	G	GS	CG	SHO	SV	IP	Н	R	ER	HR	НВ	BB	S0	SO/9	WP	BK	BAA
	GCL Nationals	0	0	3.60	2	2	0	0	0	5.0	4	2	2	0	0	1	7	12.6	0	0	.211
	Auburn	1	0	2.20	12	4	0	0	1	32.2	31	9	8	1	0	6	23	6.3	1	0	.246
	Hagerstown	1	1	1.50	3	0	0	0	0	6.0	5	2	1	0	0	1	10	15.0	1	0	.217
	Potomac	7	3	3.12	25	16	0	0	0	104.0	93	43	37	4	1	32	93	8.0	6	0	.233
NOR	S TOTALS	9	4	2.86	42	22	0	0	1	147.2	128	54	47	5	1	40	133	8.1	8	0	.234
	A, ERICK — INF																				
	: 18 HT : 6-4		WT : 16	-	BATS: R		HROW	S : R	BOR	N: 12/26/0	01, Sant	o Domir	ngo, DO	M							
	IED: Signed as a					y 2, 20	18.														
	R NOTES: SIGNED																				
	CLUB	AV	G	G	AB	R	Н	TB	2B	3B HF			SF	HP	BB	SO S	SB CS	OBP	SLG	OP	S I
18										NOT PLAY	/ Signed										
	DSL Nationals	.21			130	9	28	31	1) 11		0	1		32	1 3		.238	.53	
IORS	S TOTALS	.21	5	38	130	9	28	31	1	1 () 11	. 0	0	1	13	32	1 3	.292	.238	.53	0 6
	AULT, JACKSON —																				
	: 23 HT : 6-5		WT: 1		BATS: R		HROW			N: 6/3/96	Ruskin,	, FL			SCHOO	DL : Sta	te Colleg	ge of Flori	ida		
	IED: Selected in t																				
	R NOTES: 2020:																				
	the season with																				g 85.
ings	over 18 starts fo	r the S	enato	rsEnt	ered the	seaso	n ratad	ac the											noot hu		
n. 2	2018: Entered the	seas	on rat	ed as th	ne No. 10	6 pros	pect by	Baseb	all Amer	<i>ica</i> and th	e No. 17	prospe	ct in V	ashing	ton's sy	stem by	/ MLB.co	mWent	4-9 wit	h a 4.0	7 ER
n. 2 wee	n Single-A Hagers	seas town	on rat and Si	ed as th ingle-A	ne No. 10 Potomac	6 pros cHis	pect by 138 str	<i>Baseb</i> ikeouts	all Amer ranked s	<i>ica</i> and th second am	e No. 17 iong Nat	prospe	ct in V Minor L	ashing eaguers	ton's sy sHis 4	stem by .07 ERA	/ MLB.co ranked	mWent 10th amo	4-9 wit	h a 4.0 ified p	7 ER
m. 2 twee Wash	n Single-A Hagers hignton's Minor Le	seas stown eague	on rat and Si systei	ed as th ingle-A m. 201	ne No. 10 Potomac 7: Repo	6 pros :His rted to	pect by 138 str the GO	Baseba ikeouts CL Natio	all Amer ranked s nals foll	<i>ica</i> and th second am owing the	e No. 17 long Nat 2017 Di	prospe ionals N raftWa	ct in V Minor L as pror	ashing eaguers noted to	ton's sy sHis 4 o short-	stem by .07 ERA season	/ MLB.co ranked	mWent 10th amo	4-9 wit	h a 4.0 ified p	7 ER
n. 2 wee Wash	n Single-A Hagers	seas stown eague	on rat and Si systei	ed as th ingle-A m. 201	ne No. 10 Potomac 7: Repo	6 pros :His rted to	pect by 138 str the GO	Baseba ikeouts CL Natio	all Amer ranked s nals foll	<i>ica</i> and th second am owing the	e No. 17 long Nat 2017 Di	prospe ionals N raftWa	ct in V Minor L as pror	ashing eaguers noted to	ton's sy sHis 4 o short-	stem by .07 ERA season	/ MLB.co ranked	mWent 10th amo	4-9 wit	h a 4.0 ified p	7 ER/
n. 2 wee Vash lecte	n Single-A Hagers hignton's Minor Le	seas stown eague	on rat and Si systei	ed as th ingle-A m. 201	ne No. 10 Potomac 7: Repo	6 pros :His rted to	pect by 138 str the GO	Baseba ikeouts CL Natio	all Amer ranked s nals foll	<i>ica</i> and th second am owing the	e No. 17 long Nat 2017 Di	prospe ionals N raftWa	ct in V Minor L as pror	ashing eaguers noted to	ton's sy sHis 4 o short-	stem by .07 ERA season	/ MLB.co ranked	mWent 10th amo	4-9 wit	h a 4.0 ified p	07 ER/ tcher: L LEGE
n. 2 weer Vash lecte	n Single-A Hagers hignton's Minor Le ed 105 strikeouts	seas town eague over 8	on rat and Si systei 80.1 ir	ed as th ingle-A m. 201 nnings p	ne No. 10 Potomac 7: Repo oitched i	6 pros His rted to n his	pect by 138 str the GO one se	Basebo ikeouts CL Natio ason at	all Amer ranked s nals foll the juni	ica and th second am owing the or college	e No. 17 ong Nat 2017 Di level. S	prospe ionals N raftWa IGNED I	ct in V Minor L as pror BY: Bu	ashing eaguers noted to ddy He	ton's sy sHis 4 o short- rnandez	stem by .07 ERA season	/ MLB.co ranked Single-A	mWent 10th amo Auburn	4-9 wit ong qual on Aug.	h a 4.0 ified p 3. CO	7 ER/ itcher LLEGE
n. 2 wee Vash lecte AR	n Single-A Hagers hignton's Minor Le ed 105 strikeouts CLUB	seas stown eague over 8	on rat and Si syster 80.1 ir L	ed as thingle-Alm. 201 nnings p	ne No. 10 Potomac 7: Repo bitched i G	6 pros cHis rted to n his GS	pect by 138 str the GO one se	Basebook ikeouts CL Nation ason at SHO	ranked s nals foll the juni	ica and th second am owing the or college IP	e No. 17 long Nat 2017 Di level. S H	prospe ionals N raftWa IGNED I R	ct in V Minor L as pror BY: Bu ER	ashing eaguers noted to ddy He HR	ton's sy sHis 4 o short- rnandez HB	stem by .07 ERA season	/ MLB.co ranked Single-A	mWent 10th amo Auburn SO/9	4-9 wit ong qual on Aug.	h a 4.0 ified p 3. CO BK	7 ER/ tcher LLEGE BAA
n. 2 weer Wash lecte AR	n Single-A Hagers hignton's Minor Le ed 105 strikeouts CLUB GCL Nationals	seas stown eague over 8 W	on rat and Si syster 80.1 ir L 0	ed as thingle-Alim. 2013 m. 2013 nnings p ERA 4.50	ne No. 10 Potomac 7: Repo bitched i G	6 pros cHis rted to n his GS 0	pect by 138 str the GO lone se CG 0	Baseba rikeouts CL Nationason at SHO 0	ranked s nals foll the juni	ica and the second am owing the or college IP 2.0	e No. 17 long Nat 2017 Di level. S H	prospe ionals N raftWa IGNED I R	ct in V Minor L as pror BY: Bu ER 1	ashing eaguers noted to ddy He HR	ton's sy sHis 4 o short- rnandez HB 0	stem by .07 ERA season BB	/ MLB.co ranked Single-A	mWent 10th amo Auburn SO/9 9.0	4-9 wit ong qual on Aug.	h a 4.0 ified p 3. CO BK 0	7 ER/ tcher: LLEGE BAA .143
m. 2 tweer Wash Ilecte AR 17	n Single-A Hagers hignton's Minor Le ed 105 strikeouts CLUB GCL Nationals Auburn	e seas stown eague over 8 W 0 2	on rat and Si syster 80.1 ir L 0 2	ed as thingle-Alm. 2017 nnings p ERA 4.50 2.58	ne No. 10 Potomac 7: Repo bitched i G 1	6 pros cHis rted to n his GS 0 6	pect by 138 str the GO lone se CG 0	Basebarikeouts CL National ason at SHO 0	ranked s nals foll the juni SV 0	ica and the second amoving the or college IP 2.0 38.1	e No. 17 long Nat 2017 Di level. S H 1 32	prospe ionals M raftWa IGNED I R 1 15	ct in V Minor L as pror BY: Bu ER 1 11	ashing eaguers noted to ddy He HR 1	ton's sy sHis 4 o short- rnandez HB 0 0	stem by .07 ERA season BB 1 16	MLB.co ranked Single-A SO 2 36	mWent 10th amo Auburn SO/9 9.0 8.5	4-9 wit ong qual on Aug. WP 0 2	h a 4.0 ified p 3. CO BK 0 0	7 ER/ tchers LLEGE BAA .143 .216
m. 2 tweer Wash Ilecte AR 17	n Single-A Hagers hignton's Minor Le ed 105 strikeouts CLUB GCL Nationals Auburn Hagerstown Potomac	e seas stown eague over 8 W 0 2 3	on rat and Si syster 80.1 ir L 0 2	ed as thingle-Alm. 2013 m. 2013 nnings p ERA 4.50 2.58 4.01	ne No. 10 Potomac 7: Repo bitched i G 1 11 20	6 pros cHis rted to n his GS 0 6 20	pect by 138 str the GO one se CG 0 0	Basebarikeouts CL Nationason at SHO 0 0 0	ranked s nals foll the juni SV 0 0	ica and the second amoving the or college IP 2.0 38.1 110.0	e No. 17 long Nat 2017 Di level. S H 1 32 108	raftWa IGNED I R 1 15 62	oct in V Minor L as pror BY: Bu ER 1 11 49	ashing eaguers noted to ddy He HR 1 1	ton's sy sHis 4 o short- rnandez HB 0 0 0 5	.07 ERA season : BB 1 16 34	y MLB.co ranked Single-A SO 2 36 118	mWent 10th amo Auburn SO/9 9.0 8.5 9.7	4-9 wit ong qual on Aug. WP 0 2 8	h a 4.0 ified p 3. CO BK 0 0	7 ER/
m. 2 tweer Wash llecte AR 17	n Single-A Hagers hignton's Minor Le ed 105 strikeouts CLUB GCL Nationals Auburn Hagerstown	e seas stown eague over 8 W 0 2 3 1	on rat and Si syster 80.1 ir L 0 2 8 1	ed as the ingle-A m. 201 mnings properties 4.50 2.58 4.01 4.37	Potomaco 7: Repo pitched i G 1 11 20 4	6 pros cHis rted to n his GS 0 6 20 4	pect by 138 str the GO lone se CG 0 0 0	Basebook Bas	ranked s nals foll the juni SV 0 0 0	ica and the second amoving the or college IP 2.0 38.1 110.0 22.2	e No. 17 long Nat 2017 Di level. S H 1 32 108 21	rospe ionals M raftWa IGNED I R 1 15 62 12	ect in V Minor L as pror BY: Bu ER 1 11 49 11	ashing eaguers noted to ddy Her HR 1 1 10 2	ton's sy sHis 4 o short- rnandez HB 0 0 0	.07 ERA season : BB 1 16 34 7	y MLB.co ranked Single-A SO 2 36 118 20	so/9 9.0 8.5 9.7 7.9	4-9 wit ong qual on Aug. WP 0 2 8 0	h a 4.0 ified p 3. CO BK 0 1 0	BAA .143 .216 .255

THEOPHILE, RODNEY —	- RHP																			
OD AGE: 20 HT: 6-5		WT:	230 E	BATS:	R '	THROW	S : R	BOR	N: 9/16/1	999 Lag	guna de	Perlas,	NIC							
OBTAINED: Signed as a	non-c	Irafte	ed free ag	ent, Ju	ne 1, 2	018.														
CAREER NOTES: SIGNED	BY:	John	ny DiPugl	ia																
YEAR CLUB	W	L	ERA	G	GS	CG	SHO	SV	IP	Н	R	ER	HR	НВ	BB	SO	SO/9	WP	BK	BAA
2018 GCL Nationals	0	4	10.67	10	5	0	0	0	14.1	23	21	17	3	1	11	11	6.9	1	0	.359
2019								DI	D NOT PIT	CH / Inji	ured									
MINORS TOTALS	0	4	10.67	10	5	0	0	0	14 1	23	21	17	3	1	11	11	6.9	1	0	359

TOCCI, CARLOS — OF

OD AGE: 24 HT: 6-2 WT: 160 BATS: R THROWS: R BORN: 8/23/95 Maracay, VEN

OBTAINED: Signed as a Minor League free agent, Dec. 19, 2019.

CAREER NOTES: 2019: Spent the entire season with Triple-A Nashville. 2018: Made his Major Leage debut with the Texas Rangers on March 31 vs. Houston...His .282 batting average was highest of any Ranger with 90+ plate appearances after the All-Star break. 2017: Ranked among Eastern League leaders in average (2nd) and triples (T1st)... Selected a mid-season Eastern League All-Star. 2016: Named a Florida State League mid-season and post-season All-Star... Selected as Phillies Minor League Player of the Month for May and Phillies Minor League Player of the Week June 20-26. 2015: Was named a South Atlantic League mid-season All-Star and the Phillies Minor League Player of the Month for April and July... Also named Phillies Minor League Player of the Week April 9-19. 2014: Hit his first professional home run on July 16 at Hickory... Named Phillies Minor League Player of the Week April 14-10... Finished fourth in the South Atlantic League in triples... Following the season was named eighth-best prospect in the Phillies Minor League system by Baseball America. 2013: Entered the season ranked as the Phillies No. 15 prospect, per MLB.com... Was named the sixth-best prospect in the Phillies Minor League system by Baseball America following the season. 2012: Made his professional debut for the GCL Phillies... Was signed by Philadelphia as a non-drafted free agent. Aug. 23, 2011. SIGNED BY: Jesus Mendez and Sal Agostinelli (PHI)

YEAR	CLUB	AVG	G	AB	R	Н	TB	2B	3B	HR	RBI	SH	SF	HP	BB	SO	SB	CS	OBP	SLG	OPS	E
2012	GCL Phillies	.278	38	97	13	27	29	2	0	0	9	1	1	2	6	18	9	2	.330	.299	.629	1
2013	Lakewood	.209	118	421	40	88	105	17	0	0	26	3	4	9	22	77	6	7	.261	.249	.510	4
2014	Lakewood	.242	125	487	59	118	158	18	8	2	30	10	2	14	25	96	10	11	.297	.324	.622	6
2015	Lakewood	.321	59	234	35	75	99	14	2	2	25	0	1	6	20	31	14	2	.387	.423	.810	2
	Clearwater	.258	68	275	31	71	86	9	0	2	18	4	3	4	12	52	3	9	.296	.313	.609	1
2016	Clearwater	.284	127	500	66	142	181	26	2	3	50	9	8	5	34	76	13	6	.331	.362	.693	2
2017	Reading	.307	113	430	59	132	171	19	7	2	48	2	3	10	29	66	4	5	.362	.398	.760	2
	Lehigh Valley	.189	17	53	2	10	13	0	0	1	4	0	0	0	1	11	0	0	.204	.245	.449	1
2018	Texas	.225	66	120	11	27	34	3	2	0	5	6	1	1	7	39	0	3	.271	.283	.555	1
	Frisco	.318	7	22	4	7	9	0	1	0	1	0	1	0	4	5	3	1	.407	.409	.816	0
	Round Rock	.214	8	28	3	6	8	2	0	0	3	0	0	0	2	5	0	0	.267	.286	.552	0
2019	Nashville	.244	89	328	45	80	101	9	0	4	31	0	4	5	30	64	4	6	.313	.308	.621	0
MINO	RS TOTALS	.263	769	2875	357	756	960	116	20	16	245	29	27	55	185	501	66	49	.317	.334	.651	19
MLB T	OTALS	.225	66	120	11	27	34	3	2	0	5	6	1	1	7	39	0	3	.271	.283	.555	1

TOVAR, EDANGEL — OF

OD AGE: 19 HT: 5-10 WT: 150 BATS: R THROWS: R BORN: 7/26/00 Maracay, VEN

OBTAINED: Signed as a non-drafted free agent, July 3, 2017.

CAREER NOTES: 2019: Made his Gulf Coast League debut, appearing in 33 games for the GCL Nationals. 2018: Appeared in 51 games for DSL Nationals...His three home runs ranked tied for first on the club. SIGNED BY: Juan Indriago

ΙU	iis raiikeu tieu ioi iiis	ot our tile c	iuu. 31	UNED DI	: Juan	munagu																
Y	AR CLUB	AVG	G	AB	R	Н	TB	2B	3B	HR	RBI	SH	SF	HP	BB	SO	SB	CS	OBP	SLG	OPS	E
20)17							DII	NOT F	LAY / S	igned L	.ate										_
20	18 DSL Nationals	.268	51	168	30	45	64	8	1	3	18	0	1	3	11	30	7	10	.322	.381	.703	4
20	19 GCL Nationals	.200	33	115	13	23	30	4	0	1	10	0	0	1	7	38	4	0	.252	.261	.513	1
М	2 IATOT 29ONI	2//0	8/1	283	//3	68	9.1	12	1	Λ	28	Λ	1	1	10	68	11	10	20/	333	626	- 5

TROOP, ALEX — LHP

OD AGE: 23 HT: 6-5 WT: 210 BATS: L THROWS: L BORN: 7/19/96 Batavia, IL SCHOOL: Michigan State University

OBTAINED: Selected in the ninth round of the 2017 First-Year Player Draft.

CAREER NOTES: 2019: Started the year with short-season Single-A Auburn, tossing 11.0 scoreless innings with 15 strikeouts and no walks in three starts...Promoted to Single-A Hagerstown on July 4...Made 11 relief appearances for the Suns, posting a 2.18 ERA (8 ER/33.0 IP) with 34 strikeouts against just three walks. 2019: Struck out 16 batters in 17.0 IP (8.5 SO/9 IP). 2017: Posted a 2.79 ERA across three levels of Washington's system. COLLEGE: Was one of five finalists for the John Olerud Two-Way Player Award, given by the College Baseball Foundation, as he played first base and served as a designated hitter in games he was not pitching for the Spartans...Ind for the Rio Tan Lead in wins with eight and ranked fourth in the conference with a 2.4.7 ERA in 14 starts. Was named second team All-Rior 10 honors. SIGNETO RY. Justin Blovom

tile bi	g ieli leau ili wilis	WILLIE	ignt.	allu Lallin	cu ivui	ui iii u	IC CUIII	CICILCE V	vitii a 2.	t/ LIVA III	14 Stait	.svvas	manneu	Second	team r	m-big i	U HUHU	is. Siun	LD DI:	Justili	DIUXUIII
YEAR	CLUB	W	L	ERA	G	GS	CG	SHO	SV	IP	Н	R	ER	HR	НВ	BB	SO	SO/9	WP	BK	BAA
2017	GCL Nationals	0	0	0.00	1	1	0	0	0	2.0	0	0	0	0	0	0	2	9.0	0	0	.000
	Auburn	2	4	3.13	10	3	0	0	0	31.2	30	12	11	3	0	9	23	6.5	3	0	.246
	Hagerstown	0	0	1.80	2	0	0	0	0	5.0	2	1	1	1	0	0	4	7.2	0	0	.125
2018	Hagerstown	1	3	4.76	4	3	0	0	0	17.0	21	12	9	2	0	5	16	8.5	0	0	.284
2019	Auburn	0	0	0.00	3	3	0	0	0	11.0	4	0	0	0	0	0	15	12.3	0	0	.108
	Hagerstown	1	3	2.18	11	0	0	0	0	33.0	22	11	8	2	1	3	34	9.3	4	0	.193
MINO	RS TOTALS	4	10	2.62	31	10	0	0	0	99.2	79	36	29	8	1	17	94	8.5	7	0	.214

TURBI, FRAILIN — C

OD AGE: 19 **HT**: 6-0 **WT**: 165 **BATS**: R **THROWS**: R **BORN**: 10/19/00 Bani, DOM

OBTAINED: Signed as a non-drafted free agent, July 2, 2017.

CAREER NOTES: 2019: Made his professional debut, appearing in 20 games for the GCL Nationals. SIGNED BY: Pablo Arias

YEAR	CLUB	AVG	G	AB	R	Н	TB	2B	3B	HR	RBI	SH	SF	HP	BB	SO	SB	CS	OBP	SLG	OPS	E
2017								DII	NOT P	LAY / S	igned L	ate										_
2018									DID NOT	PLAY .	/ Injure	d										
2019	GCL Nationals	.254	20	67	7	17	19	2	0	0	12	1	0	6	4	12	1	0	.351	.284	.634	5
MINO	RS TOTALS	.254	20	67	7	17	19	2	0	0	12	1	0	6	4	12	1	0	.351	.284	.634	5

₩ **7**0]

TURNER, TRE	Y — RHP					
OD AGE: 23	HT: 6-1	WT : 195	BATS: R	THROWS: R	BORN: 6/15/96 Fort Scott, KS	SCHOOL: Missouri State University
ORTAINED: Se	alacted in the	10th round of	the 2017 Fire	t-Voor Player Draft		

CAREER NOTES: 2019: Began year with Single-A Hagerstown, making 16 relief appearances...Was assigned to short-season Single-A Auburn on July 19, pitching 18.0 innings across 11 games out of the bullpen. 2018: Went 1-1 with a 5.30 ERA in 16 games between short-season Single-A Auburn and GCL Nationals...Struck out 24 batters in 18.2 innings between the two stops (11.6 SO/9.0 IP). SIGNED BY: Ed Gustafson

YEAR	CLUB	W	L	ERA	G	GS	CG	SHO	SV	IP	Н	R	ER	HR	HB	BB	SO	SO/9	WP	BK	BAA
2017									DII	D NOT PITO	CH / Inju	ıred									
2018	Auburn	0	0	6.75	2	0	0	0	0	1.1	1	5	1	1	0	2	0	0.0	1	0	.143
	GCL Nationals	1	1	5.19	14	0	0	0	1	17.1	16	15	10	0	2	20	24	12.5	4	0	.239
2019	Hagerstown	1	3	3.80	16	0	0	0	0	21.1	17	10	9	1	2	14	35	14.8	5	0	.215
	Auburn	0	1	5.50	11	0	0	0	2	18.0	9	11	11	1	1	16	27	13.5	6	1	.150
MINO	RS TOTALS	2	5	4.81	43	0	0	0	3	58.0	43	41	31	3	5	52	86	13.3	16	1	.202

UPSHAW, ARMOND — OF

OD AGE: 23 HT: 6-0 WT: 190 BATS: S THROWS: L BORN: 6/20/96 Newnan, GA SCHOOL: Pensacola State (FL) Junior College

OBTAINED: Selected in the 11th round of the 2016 First-Year Player Draft.

CAREER NOTES: 2019: Played in 98 games between Single-A Hagerstown and Single-A Potomac...His 27 steals were second-most among Nationals farmhands. 2018: Entered the season rated as the No. 30 prospect in Washington's system by MLB.com...His 24 stolen bases ranked second among all Nationals Minor Leaguers. 2017: Ranked second in the New York-Penn League with 41 walks...Led the Doubledays with 11 stolen bases. 2016: Reported to the GCL Nationals following the 2016 Draft...Hit safely in eight of the 13 games he played in. COLLEGE: Started all but one game during his two-year career at Pensacola State College...In his sophomore campaign, hit .337 with five doubles, one triple, five home runs and 26 RBI...Led the club with 33 stolen bases...Signed a National Letter of Intent to play at the University of Missouri before eventually signing with the Nationals. SIGNED BY: Eric Robinson

YEAR	CLUB	AVG	G	AB	R	Н	TB	2B	3B	HR	RBI	SH	SF	HP	BB	SO	SB	CS	OBP	SLG	OPS	E
2016	GCL Nationals	.325	13	40	6	13	16	1	1	0	2	2	- 1	3	2	12	3	2	.391	.400	.791	0
2017	Auburn	.179	60	195	26	35	46	6	1	1	10	6	0	9	41	62	11	5	.347	.236	.583	1
2018	Hagerstown	.234	113	363	48	85	106	20	1	2	25	9	2	3	42	129	24	9	.317	.292	.609	5
2019	Potomac	.194	36	103	18	20	25	1	2	0	5	3	0	5	19	38	9	5	.346	.243	.589	2
	Hagerstown	.215	62	209	22	45	63	4	4	2	28	3	2	3	22	66	18	5	.297	.301	.598	2
MINO	RS TOTALS	.218	284	910	120	198	256	25	9	5	70	23	5	23	126	307	65	26	.326	.281	.607	10

VALLEJO, ALEJA	ANDRO — RH	ŀP			
OD AGE: 21	HT: 6-3	WT: 184	BATS: R	THROWS: R	BORN: 11/4/98 San Cristobal, DOM
OBTAINED: Sig	gned as a non	-drafted free	agent, March	16, 2017.	

CAREER NOTES: 2019: Made a career-high 19 appearances (one start) between the the DSL and GCL Nationals. 2018: Appeared in a career-high 13 games out of the bullpen for the DSL Nationals...Opponents hit just .167 (11-for-66) against him. SIGNED BY: Pablo Arias

YEAR	CLUB	W	L	ERA	G	GS	CG	SHO	SV	IP	Н	R	ER	HR	HB	BB	SO	SO/9	WP	BK	BAA
2017	DSL Nationals	0	6	8.90	11	9	0	0	0	31.1	32	42	31	1	11	29	40	11.5	20	0	.254
2018	DSL Nationals	0	0	4.08	13	0	0	0	0	17.2	11	20	8	0	3	31	16	8.2	9	0	.167
2019	DSL Nationals	1	2	3.57	17	1	0	0	1	22.2	18	11	9	0	4	23	31	12.3	13	0	.222
	GCL Nationals	0	0	10.80	2	0	0	0	0	1.2	0	2	2	0	0	5	2	10.8	2	0	.000
MINO	RS TOTALS	1	8	6.14	43	10	0	0	1	73.1	61	75	50	1	18	88	89	10.9	44	0	.220

VANN, GERISTIAN — LIPP

OD AGE: 23 HT. 6-2 WT: 195 BATS: L THROWS: L BORN: 6/25/96 Lilburn, GA SCHOOL: Mercer (GA) University

OBTAINED: Selected in the 25th round of the 2018 First-Year Player Draft.

CAREER NOTES: 2019: Went 4-2 with a 1.57 ERA (5 ER/28,2 IP) and two saves in 20 relief appearances for Single-A Hagerstown...Held right-handed hitters to a .107 (8-for-75) average. 2018: Went 1-1 with one save and a 5.40 ERA in 14 games for the GCL Nationals. COLLEGE: In his 2018 senior season at Mercer, he posted a 5-3 record with a 3.93 ERA (30 ER/68.2 IP) across 22 games (11 starts)...Struck out 83 batters in just 68.2 IP. SIGNED BY: Eric Robinson

YEAR	CLUB	W	L	ERA	G	GS	CG	SHO	SV	IP	Н	R	ER	HR	HB	BB	SO	SO/9	WP	BK	BAA
2018	GCL Nationals	1	1	5.40	14	0	0	0	1	16.2	18	13	10	3	0	7	18	9.7	1	0	.257
2019	Hagerstown	4	2	1.57	20	0	0	0	2	28.2	14	10	5	0	4	16	28	8.8	2	0	.147
MINO	RS TOTALS	5	3	2.98	34	0	0	0	3	45.1	32	23	15	3	4	23	46	9.1	3	0	.194

VEBA, UNIX — C

OD AGE: 21 HT: 5-10 WT: 200 BATS: R THROWS: R BORN: 9/7/98 Trujillo Alto, PR SCHOOL: Broward (FL) College

OBTAINED: Selected in the 20th round of the 2018 First-Year Player Draft.

CAREER NOTES: 2019: Hit safely in a season-high seven straight games from Aug. 19-28, going 10-for-23 (.435) with three doubles over that stretch. 2018: Spent his first properties of the control of the

To the component of the

YEAR	CLUB	AVG	G	AB	R	Н	TB	2B	3B	HR	RBI	SH	SF	HP	BB	SO	SB	CS	OBP	SLG	OPS	E
2018	GCL Nationals	.276	21	58	7	16	18	2	0	0	5	1	0	3	9	4	2	1	.400	.310	.710	1
2019	Auburn	.267	39	150	10	40	48	6	1	0	20	0	3	1	12	23	2	3	.319	.320	.639	5
MINO	RS TOTALS	.269	60	208	17	56	66	8	1	0	25	1	3	4	21	27	4	4	.343	.317	.661	6

VERA, EDUARI	00 — RHP				
OD AGE: 25	HT: 6-2	WT: 195	BATS: R	THROWS: R	BORN: 7/3/94 Merida, MEX

OBTAINED: Signed as a Minor League free agent, Aug. 18, 2019.

CAREER NOTES: 2019: Started the season making 22 starts for Triple-A Indianapolis...After joining Washington's system, made three appearances (one start) for Double-A Harrisburg. 2018: Went 11-5 with a 3.37 ERA (58 ER/155.0 IP) and 98 strikeouts in 26 starts between High-A Bradenton and Double-A Altoona...Ranked fifth among all Pirates minor leaguers in ERA, tied for fifth in wins and was second in innings pitched...Was named to the Florida State League mid-season All-Star team. 2017: Went 8-7

with a 3.33 ERA (49 ER/132.1 IP) with 109 strikeouts against 14 walks. 2016: Made seven relief appearances for the GCL Pirates.

YEAR	CLUB	W	L	ERA	G	GS	CG	SHO	SV	IP	Н	R	ER	HR	HB	BB	SO	SO/9	WP	BK	BAA
2012	DSL Pirates1	0	0	5.68	4	0	0	0	0	6.1	11	5	4	0	0	4	5	7.4	0	0	.367
	DSL Pirates2	2	0	3.06	12	4	0	0	0	32.1	25	13	11	2	3	12	26	7.3	1	0	.216
2013	DSL Pirates2	1	0	1.95	14	13	0	0	0	60.0	53	22	13	1	4	14	44	6.6	8	0	.233
2014	GCL Pirates	3	1	4.80	17	0	0	0	0	30.0	29	17	16	3	2	5	18	5.4	1	0	.257
2015										DID NO	T PITCH										
2016	GCL Pirates	0	1	4.15	7	0	0	0	1	8.2	6	4	4	0	0	2	4	4.4	0	0	.188
2017	West Virginia	8	7	3.33	27	19	3	1	3	132.1	133	54	49	13	10	14	109	7.4	4	1	.258
2018	Bradenton	3	2	2.95	9	9	0	0	0	58.0	48	19	19	6	4	10	30	4.7	1	0	.230
	Altoona	8	3	3.62	17	17	0	0	0	97.0	83	41	39	11	5	23	68	6.3	1	1	.231
2019	Indianapolis	5	9	6.75	23	22	0	0	0	118.2	145	92	89	17	12	33	83	6.3	4	1	.308
	Harrisburg	0	0	7.20	3	1	0	0	0	15.0	21	12	12	4	1	5	7	4.2	1	1	.339
MINO	RS TOTALS	30	23	4.13	133	85	3	1	4	558.1	554	279	256	57	41	122	394	6.4	21	4	.260

VICKERS, TREY — INF

 OD AGE:
 24
 HT:
 6-1
 WT:
 185
 BATS:
 R
 THROWS:
 R
 BORN:
 9/17/95 Lee's Summit,
 MO
 SCHOOL:
 W

SCHOOL: Wichita State (KS) University

OBTAINED: Selected in the 30th round of the 2018 First-Year Player Draft.

CAREER NOTES: 2019: In 83 games for Single-A Hagerstown, made starts at third base (56 G), first base (21 G) and shortstop (5 G). 2018: Spent his first professional season with the GCL Nationals. COLLEGE: He posted a .287 batting average (41-for-143) with eight doubles, two home runs and 16 RBI in his 2018 senior season. SIGNED BY: Brandon Larson

YEAR CLUB	AVG	G	AB	R	Н	TB	2B	3B	HR	RBI	SH	SF	HP	BB	SO	SB	CS	OBP	SLG	OPS	E
2018 GCL Nationals	.245	30	98	15	24	28	2	1	0	13	1	0	2	9	24	0	1	.321	.286	.607	5
2019 Hagerstown	.204	83	274	18	56	77	10	1	3	27	6	1	7	19	54	1	2	.272	.281	.553	6
MINORS TOTALS	.215	113	372	33	80	105	12	2	3	40	7	1	9	28	78	1	3	.285	.282	.568	11

WELLS, NICK — LHP

OD AGE: 24 HT: 6-5 WT: 200 BATS: L THROWS: L BORN: 2/21/96 Alexandria, VA

SCHOOL: Battlefield (VA) High School

OBTAINED: Acquired from Seattle in exchange for RHP Austin Adams, May 4, 2019.

CAREER NOTES: 2019: Began the season with Single-A Modesto, making five starts for the Seattle affiliate...Assigned to Single-A Hagerstown after being acquired from Seattle...Went 1-0 with a 2.19 ERA (3 ER/12.1 IP) in six relief appearances for the Suns. 2018: Split the season between Single-A Clinton and High-A Modesto. 2017: Made 25 starts with Single-A Clinton. 2016: Made 18 starts with Single-A Clinton. 2015: Began the season with Bluefield (TOR) in the Appelalchian League, but finished with short-season Single-A Everett after joining the Mariners organization in a trade...Named Northwest League Player of the Week, Aug. 3-9. 2014: Began professional season with the GCL Blue Jays. HIGH SCHOOL: Graduated Battlefield (VA) High School in 2014...Originally selected by Toronto in the third round of the 2014 First-Year Player Draft. SIGNED BY: Doug Witt (TOR)

YEAR	CLUB	W	L	ERA	G	GS	CG	SHO	SV	IP	Н	R	ER	HR	HB	BB	SO	SO/9	WP	BK	BAA
2014	GCL Blue Jays	1	3	5.71	11	4	0	0	0	34.2	44	27	22	1	0	11	18	4.7	5	0	.303
2015	Bluefield	1	2	4.78	7	7	0	0	0	32.0	30	17	17	4	0	11	31	8.7	1	0	.246
	Everett	1	0	1.00	4	3	0	0	0	18.0	6	2	2	0	1	4	16	8.0	0	0	.100
2016	Clinton	1	9	5.55	18	18	0	0	0	84.1	95	61	52	9	2	38	60	6.4	3	1	.283
	AZL Mariners	0	0	0.00	4	4	0	0	0	10.0	6	0	0	0	0	2	6	5.4	0	0	.171
2017	Clinton	6	10	6.15	25	25	0	0	0	123.0	154	90	84	17	9	43	95	7.0	10	1	.312
2018	Clinton	4	4	4.44	14	14	1	0	0	73.0	73	39	36	4	1	33	62	7.6	3	1	.264
	Modesto	5	4	5.45	14	14	0	0	0	66.0	78	47	40	4	5	29	61	8.3	8	1	.293
2019	Modesto	1	2	7.91	5	5	0	0	0	19.1	23	20	17	2	1	7	21	9.9	2	0	.303
	Hagerstown	1	0	2.19	6	0	0	0	1	12.1	13	4	3	0	0	7	11	8.2	2	0	.265
MINO	RS TOTALS	21	34	5.20	108	94	1	0	1	472.2	522	307	273	41	19	185	381	7.3	34	4	.281

WILLIAMSON, RYAN — LHP

OD AGE: 24 HT: 6-1 WT: 190 BATS: L THROWS: L BORN: 4/28/95 Cranford, NJ OBTAINED: Selected in the 15th round of the 2016 First-Year Player Draft.

SCHOOL: North Carolina State University

CAREER NOTES: 2019: In 23 games (two starts) for Single-A Hagerstown, went 4-1 with two saves and a 3.84 ERA (26 ER/61.0 IP). 2018: Appeared in seven games (five starts), going 1-1 with a 2.53 ERA, striking out 23 batters while walking just four. COLLEGE: Went 7-2 with a 2.69 ERA in his junior year at NC State...Struck out 77 batters...Started seven games without a loss, going 6-0 with 1.77 ERA with 48 strikeouts and just 24 walks...Was originally selected by Texas in the 28th round of the 2013 First-Year Player Draft. SIGNED BY: Paul Faulk

			-		_				411												
YEAR	CLUB	W	L	ERA	G	GS	CG	SHO	SV	IP	Н	R	ER	HR	HB	BB	SO	SO/9	WP	BK	BAA
2016									DII	D NOT PITO	CH / Inj	ured									
2017									DII	D NOT PITO	CH / Inji	ured									
2018	GCL Nationals	1	1	2.53	7	5	0	0	0	21.1	18	7	6	2	0	4	23	9.7	1	0	.222
2019	Hagerstown	4	1	3.84	23	2	0	0	2	61.0	57	32	26	5	2	22	61	9.0	7	0	.245
MINOR	RS TOTALS	5	2	3.50	30	7	0	0	2	82.1	75	39	32	7	2	26	84	9.2	8	0	.239

 WILLINGHAM, AMOS — RHP

 OD AGE: 21 HT: 6-4 WT: 225 BATS: R THROWS: R BORN: 8/21/98 Rome, GA SCHOOL: Georgia Tech

OBTAINED: Selected in the 17th round of the 2019 First-Year Player Draft.

CAREER NOTES: 2019: Reported to short-season Single-A Auburn following the 2019 First-Year Player Draft. COLLEGE: Had an 8-2 record with a 5.19 ERA (40 ER/69.1 IP) in his one season with the Jackets...Was a junior college transfer from Snead State Community College in Alabama...As a member of the 2016 class, was ranked as the No. 8 right-handed pitcher in the state of Georgia and the No. 177 righty nationally by Perfect Game. HIGH SCHOOL: A 2015 PG Underclassmen All-American High Honorable Mention at Chattooga High School. SIGNED 8Y: Eric Robinson

YEAR	CLUB	W	L	ERA	G	GS	CG	SHO	SV	IP	Н	R	ER	HR	HB	BB	SO	SO/9	WP	BK	BAA
2019	Auburn	1	4	3.67	12	2	0	0	1	27.0	28	11	11	1	2	4	18	6.0	4	0	.264
MINOR	RS TOTALS	1	4	3.67	12	2	0	0	1	27.0	28	11	11	1	2	4	18	6.0	4	0	.264

WILSON, CODY — OF

OD AGE: 23 HT: 6-2 WT: 200 BATS: R THROWS: R BORN: 7/4/96 West Palm Beach, FL SCHOOL: Florida Atlantic University

OBTAINED: Selected in the 13th round of the 2018 First-Year Player Draft.

CAREER NOTES: 2020: Enters the season rated as the "Best Defensive Outfielder" in Washington's system, per Baseball America. 2019: Ranked among Nationals Minor Leaguers in steals (3rd, 23) and triples (T3rd, 6). 2018: Spent his entire first professional season with short-season Single-A Auburn. COLLEGE: Hit. 285 with a team-high 14 home runs and 19 stolen bases in his lone season at FAU...Also recorded two triples, 41 RBI and 49 runs scored along the way...Played at Palm Beach (FL) State College before ioning Florida Atlantic. SIGNED BY: Alex Morales

YEAR	CLUB	AVG	G	AB	R	Н	TB	2B	3B	HR	RBI	SH	SF	HP	BB	SO	SB	CS	OBP	SLG	OPS	E
2018	Auburn	.278	48	180	24	50	70	10	5	0	18	1	1	5	17	39	3	5	.355	.389	.744	2
2019	Hagerstown	.215	77	297	49	64	96	9	4	5	23	7	2	5	37	96	22	5	.311	.323	.634	2
	GCL Nationals	.267	4	15	2	4	4	0	0	0	2	0	0	1	2	2	1	1	.389	.267	.656	0
	Auburn	.286	5	21	4	6	10	0	2	0	3	0	0	0	2	6	0	0	.348	.476	.824	0
MINO	RS TOTALS	.242	134	513	79	124	180	19	11	5	46	8	3	11	58	143	26	11	.330	.351	.681	4

WISEMAN RHETT — DE

OD AGE: 25 HT: 6-0 WT: 200 BATS: L THROWS: R BORN: 6/22/94 Boston, MA OBTAINED: Selected in the third round of the 2015 First-Year Player Draft.

260 452

/22/94 Boston, MA SCHOOL: Vanderbilt (TN) University

27 194 501 42

.318 .422 .740 14

CAREER NOTEs: 2020. Has the "Best Outfield Arm" in Washington's system, per Baseball America. 2019. Named a mid-season Eastern League All Star...Awarded EL Player for the Month in April, hitting. 321 (26-for-81) with seven doubles, nine home runs and 22 RB....Was selected EL Player of the Week for the period of April 4-14...His 18 home runs on the year were tied for the fourth-most among Nationals farmhands. 2018. Ranked first with 21 home runs and ranked fifth with 63 RBI among Nationals Mimor Leaguers... Was named a Carolina League post-season All-Star...Took home Carolina League Player of the Week honors (Aug. 26)... Was named an Organization All-Star by MLBPipeline. com. 2017: Ranked second on the club with 13 home runs...Entered the season rated as the No. 22 prospect in Washington's system per MLB.com. 2016: Tied for fourth mong Nationals Mimor Leaguers with 13 home runs and his 75 RBI were good for third in the organizani...Ranked among South Atlantic League hitters in RBI (5th, 75) and runs scored (18th, 71)...Played for Team Isreal in the 2016 World Baseball Classic qualifying round...Entered the season rated as the No. 21 prospect in the system, per Baseball America and the No. 23 prospect, per MLB.com. 2015: Led short-season Single-A Auburn in home runs (5), RBI (35) and ranked third on the club in hits (52)...Was named New York-Penn League Player of the Week on July 20 (9-for-25, 28, 2 HR, 7 RBI, 5 BB, 9 SO, 2 SB). COLLEGE: Hit 317 (92-for-290) with 19 doubles, four triples, 15 home runs, 49 RBI, 40 walks, 12 stolen bases and 70 runs scored in 71 games for Vanderbilt in 2015...His .317 batting average ranked second on the club and his 15 home

runs were tied for first...He was rated by Baseball America as the No. 88 prospect in the 2015 First-Year player Draft...During the regular season, ranked among SEC hitters in runs scored (2nd, 66), total bases (4th, 149), walks (T6th, 39), home runs (T6th, 14) slugging percentage (8th, .567), hits (9th, 83) and triples (10th, 4)...Was named to the

2014 College World Series All-Tournament team after hitting .308 and providing strong defense as Vanderbilt won the 2014 College World Series. SIGNED BY: Justin Bloxom. YEAR CLUB AVG AB TB 2B 3B HR SF SO SB CS OBP SLG OPS E G Auhurn U Hagerstown .255 .325 .410 .735 Potomac .229 .283 .391 .674 Potomac .253 Harrisburg .215 .298 .412 .710 Auburn .308 n 1.000 1.438 n

70 288

YANKOSKY, TYLER — RHP

MINORS TOTALS

OD AGE: 21 HT: 6-6 WT: 225 BATS: L THROWS: R BORN: 5/28/98 Wilkes-Barre, PA SCHOOL: Millersville University (PA)

OBTAINED: Selected in the 19th round of the 2019 First-Year Player Draft.

.241 536

CAREER NOTES: 2019: Made 15 appearances out of the bullpen for short-season Single-A Auburn following the 2019 First-Year Player Draft. COLLEGE: Recorded a 2.67 ERA (10 ER/33.2 IP) with 43 strikeouts while posting a .179 batting average against...Moved from the starting rotation to the bullpen in 2019, earning All-PSAC East Team recognition and was named All-Atlantic Region First Team D2CCA and ABCA...Landed on the NCBWA All-Region Second Team...First Marauder reliever since 2014 to be named All-Region and only the fourth all-time...Ranked second in the PSAC with five saves. SIGNED BY: Bobby Myrick

YEAR CLUB	W	L	ERA	G	GS	CG	SHO	SV	IP	Н	R	ER	HR	HB	BB	SO	SO/9	WP	BK	BAA
2019 Auburn	2	3	5.82	15	0	0	0	1	21.1	22	16	14	0	0	14	11	4.6	3	0	.262
MINORS TOTALS	2	3	5.82	15	0	0	0	1	21.1	22	16	14	0	0	14	11	4.6	3	0	.262

YDENS, JEREN	1Y — UF							
OD AGE: 22	HT: 6-2	WT: 200	BATS: R	THROWS: R	BORN:	7/3/97 Mountain View, CA	SCHOOL:	University of California-Los Angeles
ORTAINED, Co	lacted in the	aighth round	of the 2010 E	irct Voor Playor Drat	fŧ			

CAREER NOTEs: 2019: Appeared in 41 games for short-season Single-A Auburn following the 2019 First-Year Player Draft. COLLEGE: Hit. 250 (19-for-76) with six doubles, three homers, 11 RBI, seven walks, five stolen bases and 15 runs scored in 20 games for the Bruins in 2019...Was named an All-Pac 12 selection as a sophomore in 2018 after finishing the season in the top ten in the conference in slugging percentage (.558), on-base percentage (.421), hits (76) and doubles (.17). SIGKDED BY: Steve Leavitt YEAR CLUB AVG G AB R H TB 2B 3B HR RBI SH SF HP BB SO SB CS 0BP SLG 0PS E

after finishing the sea	ason in the t	op ten i	in the co	nferenc	e in slug	gging po	ercenta	age (.55	8), on-	base pe	ercent	age (.	421), I	hits (76	i) and i	double:	s (17).	SIGNE	DBY: St	eve Leav	ritt
YEAR CLUB	AVG	G	AB	R	Н	TB	2B	3B	HR	RBI	SH	SF	HP	BB	SO	SB	CS	OBP	SLG	OPS	E
2019 Auburn	.151	41	146	13	22	33	6	1	1	8	6	0	2	7	43	2	1	.217	.226	.443	1
MINORS TOTALS	.151	41	146	13	22	33	6	1	1	8	6	0	2	7	43	2	1	.217	.226	.443	1

YEAN,	EDDY -	— RHP

OD AGE: 18 HT: 6-1 WT: 180 BATS: R THROWS: R BORN: 6/25/01 Sabana Grande de Boya, DOM

OBTAINED: Signed as a non-drafted free agent, July 2, 2017.

CAREER NOTES: 2020: Enters the season rated as the No. 12 prospect in Washington's system by Baseball America. 2019: Posted a 3.50 ERA (18 ER/46.1 IP) in 10 starts between the GCL Nationals and short-season Single-A Auburn...Tossed his first career complete game on Aug. 28 at Wilmington. 2018: Appeared in 11 games (10 starts) going 1-2 with a 5.98 ERA, striking out 132 batters while walking just 23 batters. SIGNED BY: Modesto Ulloa

YEAR	CLUB	W	L	ERA	G	GS	CG	SHO	SV	IP	Н	R	ER	HR	HB	BB	SO	SO/9	WP	BK	BAA
2017									1 DID	NOT PITCH	/ Signe	ed Late									
2018	DSL Nationals	1	2	5.98	11	10	0	0	0	43.2	57	40	29	1	4	23	32	6.6	9	1	.322
2019	GCL Nationals	1	2	3.82	8	8	0	0	0	35.1	30	17	15	3	3	12	36	9.2	5	3	.233
	Auburn	1	1	2.45	2	2	1	0	0	11.0	7	4	3	0	0	5	7	5.7	0	1	.179
MINO	RS TOTALS	3	5	4.70	21	20	1	0	0	90.0	94	61	47	4	7	40	75	7.5	14	5	.272



WASHINGTON NATIONALS COMMUNICATIONS STAFF



JENNIFER GIGLIO
Senior Vice President I Communications
Office: 202.640.7701
Cell: 202.302.6405
Jennifer.Giglio@nationals.com



ELIZABETH ALEXANDER
Senior Executive Director I Communications
Office: 202.640.7710
Cell: 312.316.8218
Elizabeth Alexander@nationals.com



KYLE BROSTOWITZ
Director | Communications
Office: 202.640.7439
Cell: 202.281.5136
Kyle.Brostowitz@nationals.com



CHRISTOPHER BROWNE
Manager | Communications
Office: 202.640.7702
Cell: 413.636.1336
Christopher.Browne@nationals.com



MELISSA STROZZA
Manager I Communications
Office: 202.640.7417
Cell: 850.238.1489
Melissa.Strozza@nationals.com



DEVON BRIDGES
Coordinator | Communications
Office: 202.640.7717
Cell: 925.202.9339
Devon.Bridges@nationals.com

CONTACT INFORMATION

Media wishing to contact the Washington Nationals' Communications office can call 202.640.7000. During games, you can reach the Communications staff in the press box at 202.640.7150.

MEDIA CREDENTIALS

Washington Nationals media credentials will be issued only to reporters or photographers working for accredited media organizations. Nationals season credentials will only be issued to those media outlets that cover at least 50 percent of Nationals home games. All credential requests must be made online at https://credentials.mlb.com. Please allow 24-hour notice for all daily credential requests. Under no circumstances are media credentials to be transferred from person. Violation of this policy will result in notification to Major League Baseball office of the violation, dismissal of the media member from Nationals Park, and confiscation of the violator's media credential for the remainder of the season. Photographing and posting pictures of credentials on any social media outlet is strictly prohibited. Doing so may result in credentials being immediately revoked.

MEDIA WILL CALL / TV CREW CREDENTIALS =

Media Will Call is located at the Home Plate Box Office at the Home Plate Gate. Media is also permitted to enter Nationals Park through the security entrance at the corner of 1st Street and N Street, SE. Media can continue to enter the park through the Media and Suites entrance on South Capitol Street as they have in the past, if desired. Media Will Call will open 4.5 hours prior to first pitch and will remain open through the end of the second inning. Credentials for members of the home/visiting/national broadcast production crews can be picked up at the Security Entrance located at the corner of 1st and N Streets. Daily credentials must be picked up prior to every game.

MEDIA DADKING

The Nationals do not offer daily or season parking passes. For parking options, we recommend visiting www.ecolonial.com and using apps such as "Spot Hero" and "Parking Panda" to secure parking.

PRESS BOX

The Shirley Povich Media Center is located on the fourth level of Nationals Park and is accessible via the elevator bank in the Media and Suites Entrance. Seating assignment charts can be found posted throughout the press box. If you do not find your name or outlet, please utilize the "Visiting Media" seats, or contact the Nationals Communications staff. The broadcast booths are located on the fifth floor. A meal (\$10.00) and refreshments are available beginning approximately three hours prior to first pitch and through the end of the fifth inning. The visiting PR representative and visiting traveling secretary will have their meals comped at media dining.

NATIONALS CLUBHOUSE ACCESS =

Pre-Game. Washington's clubhoue will open 3.5 hours prior to first pitch for 7:05 p.m. and 4:05 p.m. games. Times for any other start times will be determined by the Nationals Communications staff the day prior and published on @NationalsPR, as well as on the information monitors in the press box.

Post-Game: Will open immediately following the manager's post-game availability in the Press Conference Room.

Only media with approved credentials have access to Nationals Park, the field, press box and clubhouses. Access is denoted on the credential. Cameras are allowed in the Nationals' home clubhouse, but may only be used to film stand-ups at lockers, with the camera shooting from the chest/shoulders up. **Absolutely no B-roll is to be taken in the clubhouse**. Media members are not permitted to: sit on the furniture (couches/locker chairs), store any bags or equipment in the clubhouse, go beyond any sign that reads "No Media Beyond This Point," or take photos of any kind with a cell phone or formal still camera.

Cell phone use is not permitted in the clubhouse. If you need to make a call, send a text/e-mail/tweet, etc., you must exit the clubhouse.

NATIONALS PARK ACCESS

No filming of any kind is allowed from inside Nationals Park while the game is being played. Any outlet found to be filming inside of Nationals Park during the game risks having their season credentials revoked and the violation will be reported to our local and national rights holders, as well as Major League Baseball. Media is never permitted in any clubs, including the PNC Diamond Club & Lounge or Delta Sky 360 Lounge without a Communications staff escort.

Prior to the game, members of the media are strictly prohibited from entering the seating bowl or concourse to film or photograph without permisson, as well as an escort, from a member of the Communications Department.

NATIONALS ON TELEVISION

MASN

The television home of the Washington Nationals, MASN is an independent regional sports network that televises every available Nationals game. Owned by the Nationals and the Baltimore Orioles, the network gives fans exclusive access to action on the field and inside the game. For the tenth consecutive year, Bob Carpenter and F.P. Santangelo will return to the broadcast booth to provide fans play-by-play and color analysis during MASN's Nationals telecasts. Entering her second season, Bob & F.P. will be joined by Alex Chappell on the sideline.

Before every game, MASN televises the Nationals' exclusive pregame show, NatsXtra. The show again features Dan Kolko, returning for his seventh season covering the Nationals, and Bo Porter, who returns for his second season providing analysis of the games. After each game, MASN televises the NatsXtra postgame show, featuring game highlights, player interviews and the manager's press conference.

All of MASN's cable, satellite and fiber optic distributors carry MASN and MASN2 on a consistent channel throughout the season and most providers also carry MASN HD and MASN2 HD. Visit www.masnsports.com for local listings.

MASN's television territory covers all or parts of six states and the District of Columbia, from Harrisburg, PA, to Charlotte, NC, including Maryland, Delaware, Virginia and West Virginia. The network is carried by most cable and satellite providers in the mid-Atlantic region. For more information, visit www.masnsports.com.



BOB CARPENTER

Bob Carpenter is in his 15th season with MASN and the Nationals, and his 37th in Major League Baseball. After earning a Radio-TV-Film degree with honors from the University of Missouri-Kansas City in 1975, Carpenter began his broadcasting career in 1976 on radio baseball play-by-play with the Tulsa Oilers. Carpenter came to Washington in 2006 after 10 years on TV and radio with the St. Louis Cardinals and 16 seasons of MLB on ESPN. During the spring of 2017, Carpenter retired from calling college basketball games after 40 years, the last 15 with the University of Oklahoma, and many with ESPN and USA Network. He was inducted into the Oklahoma Broadcasters Association Hall of Fame in March 2017. A St. Louis native, Carpenter's MLB debut came in 1984 with Cardinals baseball on Sportstime Cable Network, and he returned in 1995 on KPLR-TV and KMOX Radio. Carpenter was nominated for four St. Louis/Mid-America Emmys, winning twice (1996 and 1997), and a National Capital/Ches-

apeake Bay Emmy in 2008 for his Nationals play-by-play. Carpenter was also named co-D.C. Sportscaster of the Year in 2014 by the National Sportscasters and Sportswriters Association. Carpenter appeared on TV in the 1980s and 1990s, calling MLB games with the Rangers, Mets and Twins. He announced MLB, college basketball, and college football during 18 seasons of play-by-play with ESPN from 1988-2005, and, as a reporter, was in Denver and Phoenix for two MLB Expansion Drafts. Carpenter has broadcast baseball playoffs, five Triple-A All-Star Games, NCAA/NIT Basketball Tournaments and College Football bowl games. His studio work includes College Gameday and College Football Scoreboard shows. Carpenter announced the 2005 NCAA Basketball Final Four in his hometown of St. Louis for NCAA International TV, one of the seven NCAA tournaments he has called. Before joining ESPN, Carpenter handled a variety of sports for USA Network, including pro soccer, college basketball and football, PCA Golf (including The Masters) and professional tennis (including the U.S. Open). Carpenter announced numerous soccer matches at RFK Stadium, starting as the TV voice of Team America in 1983, and worked several matches in D.C. during the 1994 World Cup. Bob and his wife of 40 years, Debbie, have two daughters and a son-in-law: Katie, Ryan and Allison.



F.P. SANTANGELO

F.P. Santangelo returns for his 10th season broadcasting Nationals games on MASN, working alongside play-by-play veteran Bob Carpenter. Prior to joining MASN in 2011, Santangelo earned broadcast experience announcing San Francisco Giants games on CSN Bay Area and the Giants Radio Network, as well as hosting radio talk shows on San Francisco's KMBR-680 AM and Sacramento's KHTK-1140 AM. Santangelo played parts of seven seasons in the Major Leagues with the Giants, Montreal Expos, Los Angeles Dodgers, and Oakland A's during his 14-year professional career. In 665 MLB games, he batted. 245 with 87 doubles, 14 triples, 21 homers, 162 RBI and 37 stolen bases. He appeared in one Postseason with Oakland in 2001. Primarily an outfielder, Santangelo played six different positions during his career and played under former Nationals Managers Dusty Baker in 1999 (SF) and Davey Johnson in 2000 (LAD). He was selected by the Expos in the 20th round of the 1989 First-Year Player Draft, and finished

fourth in the 1996 NL Rookie of the Year voting. Santangelo played collegiately at Sacramento City College and the University of Miami after graduating from Oak Ridge High School in El Dorado Hills, Calif. He is a father of two: F.P. Jr., 24, and Summer Jo, 22.



ALEX CHAPPELL

Alex Chappell enters her second season with the Nationals and MASN team. In 2019, she covered the NLDS for TBS. Prior to joining MASN last year, Alex worked for ESPN and covered college football for three years. She brings more than 10 years of television experience. In 2017, she covered the Tampa Bay Rays for Fox Sports Sun and following the season, covered the Postseason for TBS. Prior to her time in Tampa Bay, she reported on the Red Sox, Celtics, Bruins, and Patriots for WHDH-7News in Boston. She started her career as a reporter for CBS in Birmingham, Ala., covering Auburn University and The University of Alabama, her alma mater. Alex grew up in Cabin John, Md. and attended Walt Whitman High School in Bethesda. She's proud to return to the DMV area and cover her hometown team. Alex is married to Scott Chappell, a patent attorney at Bookoff McAndrews. They live in McLean, Va. with their golden retriever, Harley, and their tabby cat, Rocky.

NATIONALS ON THE RADIO

106.7 THE FAN

For the ninth consecutive season, 106.7 The Fan will serve as the official flagship radio station for Washington Nationals baseball. Entercom Communications owns and operates 106.7 The Fan, which broadcasts select Nationals Spring Training games, as well as all regular season and potential Postseason games. Charlie Slowes and Dave Jageler are back in the booth once again, marking their 15th consecutive season together as the Nationals' radio broadcast team. Slowes has been with the Nationals since the club's inaugural campaign in 2005, while Jageler joined him behind the mic in 2006.

As part of their agreement, 106.7 The Fan will broadcast a variety of Nationals-related programs, including daily reports from Spring Training and pre- and post-game shows.

The station will also operate a studio set at Nationals Park for pre- and post-game coverage, as well as special live broadcasts of its local sports talk shows. 106.7 The Fan broadcasts an exciting lineup of local sports talk shows including The Sports Junkies, The Grant & Danny Show, and the Chad Dukes vs. The World show.



CHARLIE SLOWES

Charlie Slowes has been behind the microphone for every season of Nationals baseball, from the call of the first pitch in club history on April 4, 2005 through Daniel Hudson's historic strikeout of Michael Brantley to end Game 7 of the 2019 World Series. That moment sits atop Slowes' Nationals in highlights, a list that includes Jayson Werth's memorable walk-off home run in Game 4 of the 2012 National League Division series, Max Scherzer's 20-strikeout game, three no-hitters, Bryce Harper's three-homer game, Washington's four consecutive home runs in San Diego and Kurt Suzuki's walk-off, three-run homer that capped a seven-run bottom of the ninth inning to beat the Mets. Slowes' call "and if you walked out of this ball park when the Mets scored five runs in the top of the 9th inning, you BLEWTT!" with partner Dave Jageler, became a twiradio/internet/social media phenomenon shortly thereafter. Slowes became the original voice of the Nationals on February 24, 2005, in time for their inaugural Spring Training. His trademark taglines—"BANG, ZOOM go the fireworks!" and "A #CurtyW is in the books!"—after Nationals victories soon became part of the Beltway baseball lexicon. The 2020 season marks Slowes' 16th with the Nationals, his 23rd consecutive year calling Major League Baseball, and

28th overall. He will call his 2,500th Nationals broadcast in 2020, entering the campaign having called 3,626 Major League regular season and Postseason games, including 2,463 with the Nationals. Baseball's return to our nation's capital in 2003 also marked a return for Slowes, named the radio voice of the NBA's Washington Bullets in 1986 at just 25 years of age. Slowes called Bullets games through the 1996-97 season, covering 11 seasons, including two years of radio/TV simulcasts. Slowes made the switch to Major League Baseball full-time in 1998 as an original radio voice of the Tampa Bay Rays, calling their first seven seasons. Slowes had previously called games for the New York Mets (1988 & 1991) on WFAN-AM, the Baltimore Orioles (1989-90) on WBAL-AM, and on the network level for NBC-TV and CBS Radio. Slowes also called Triple-A baseball for the Tidewater Tides on radio and TV in 1986, 1988, 1991 and 1992. Slowes is among those (starting with legendary Ford Frick Award-winner and Hall of Famer Vin Scully) to have entered sports broadcasting after graduating from Fordham University in his native New York City, and having honed his skills on Fordham's 50,000-watt blowtorch, WFLUY 90.7 FM. Slowes' first career break came not long after graduation, in the spring of 1984 at KMOX Radio in St. Louis, where for three years he was exposed to the likes of Ford Frick Award-winners, the late Jack Buck, and Bob Costas. In three-years in St. Louis, Slowes was involved in broadcasts of Cardinals baseball, Cardinals totall, Blues hockey and play-by-play by-play for St. Louis University basketball. In three-plus leacades as a play-by-play broadcaster, Slowes has also called boxing for ESPN, MISL soccer for the New York Arrows (1983) and college basketball at the University of South Florida. During the Nationals' 2012 NL East Division Championship chase, Slowes joined MLB Network's afternoon show, "The Rundown," and will again report for the TV network in 2020. Slowes called play-by-play for his third Washington pro sports te



DAVE JAGELER

Dave Jageler enters his 15th season with the Nationals, teaming with Charlie Slowes since 2006 to form the longest-running radio play-by-play duo in the District. Jageler has been at the mic for the Nationals' four NL East championships, plus three no-hitters and Max Scherzer's MLB record-tying 20-strikeout performance. Jageler joined the Nationals after spending the 2005 campaign as the radio and try voice of the Pawtucket Red Sox of the Triple-A International League. Prior to joining Pawtucket, he worked in Boston co-hosting an afternoon talk show and serving in various capacities with the Boston Celtics radio network, including fill-in play-by-play. Jageler spent six, years in Charlotte as the voice of UNC-Charlotte basketball and co-hosting a morning drive talk show. While in Charlotte, he built his baseball resume with the Triple-A Charlotte Knights in the 1995, 1996 and 2001 seasons doing play-by-play. Jageler's voice was also heard in D.C., as he served as a host on the Virginia Tech Sports Network during the 1993-94 basketball season. He has also served as the studio host for Westwood One's NHL Game of the Week, the Florida State and Texas Longhorns football networks, and has done fill-in play-by-play for both the Seminoles and Longhorns. The Windsor, Conn. native is a graduate of

Syracuse University's S.I. Newhouse School of Public Communications, where he began his play-by-play career broadcasting Syracuse football and basketball games on WAER, and baseball for the Triple-A Syracuse Chiefs on Time Warner Cable and the Empire Sports Network. Dave and his wife, Jennifer, have two children: Jared (20) and Sarah (16).

In addition to their flagship station WJFK 106.7-FM/WJFK 1580-AM, the Nationals Radio Network will broadcast portions of Washington's 2020 Spring Training and regular-season schedule to five states and The District of Columbia on the following stations:

Washington D.C. WFED 1500-AM Washington D.C
Maryland Cumberland, MD WCMD 1230 AM / 102.1 FM Thurmont, MD WTHU 1450 AM

Virginia	
Charlottesville, VA	WCHV 107.5 FM
Front Royal, VA	WFTR 1450 AM
Harrisonburg, VA/Waynesboro, V	/AWKCY 1300 AM/
	WKCI 970 AM
Lynchburg, VAWBR	G 1050 AM / 105.1 FM
Martinsville, VA	WHEE 1370 AM
Richmond, VA	WRVA 1140 AM

WRNR 740 AM	/ 106.5 FI
WE0	CU 1570 AM
WC	BX 98.1 FI
WWNB 1490 AN	1/103.9 FI
	WRNR 740 AM

WASHINGTON-BALTIMORE CHAPTER OF BBWAA

PRESIDENT:

Roch Kubatko (1998, MASNSports.com)

VICE PRESIDENT =

Mark Zuckerman (2001, MASNSports.com)

David Ginsburg (1994), Howard Fendrich (2005), Steve Whyno (2016)

Ken Rosenthal (1987), Dan Connolly (2001), Brittany Ghiroli (2016)

Eddie Matz (2016)

BaltimoreBaseball.com =

Rich Dubroff (2013)

Baltimore Sun:

Peter Schmuck (1980), Jon Meoli (2016), Nathan Ruiz (2019)

Carroll County Times =

Pat Stoetzer (2013)

ESPN.com =

Tim Kurkjian (1981)

MASNSports.com =

Mel Antonen (1988), Roch Kubatko (1997), Mark Zuckerman (2001), Byron Kerr (2016), Steve Melewski (2016)

Bill Ladson (2016), Joe Trezza (2018), Jessica Camerato (2020)

NBCSportsWashington.com =

Todd Dybas (2013)

The Sporting News

David Steele (2005)

Dave Ammenheuser (2001), Gabe Lacques (2003), Peter Barzilai (2006), Steve Gardner (2011), Scott Boeck (2013), Jesse Yomtov (2020)

Washington Times

Thom Loverro (1993)

Washington Post =

Thomas Boswell (1978), John Feinstein (1993), Dave Sheinin (1998), Jerry Brewer (2007), Adam Kilgore (2010), Barry Svrluga (2013), Jesse Dougherty (2019), Sam Fortier (2019)

Honorary Members =

Paul Attner, Les Carpenter, Jerry Crasnick, John Eisenberg, William Gildea, Jim Henneman, David Hughes, Mark Hyman, Dave Kindred, Tony Kornheiser, Bob Maisel, Ken Nigro, George Solomon, Bill Tanton, Paul

> Department on Twitter, visit our MEDIA-ONLY account: @NationalsPR

To follow the Nationals Baseball Media Relations

LOCAL WASHINGTON TELEVISION OUTLETS

NBC SPORTS WASHINGTON =

Matt Doolin

ESPN =

Tim Kurkjian

WRC-4 (NBC) =

Heather McDonough, Lindsay Czarniak, Moises Linares

WTTG-5 (FOX)

Steve Chenevey

Keith Abernethy, Scott Abraham, Robert Burton, Chip Brierre

WUSA-9 (CBS) =

Thomas Hunsicker, Darren Haynes

LOCAL WASHINGTON RADIO STATIONS

106.7 The Fan =

Chris Kinard, The Sports Junkies (Eric Bickel, John Auville, JP Flaim, Jason Bishop), Grant Paulsen, Danny Rouhier, Byron Kerr, Matt Cahill, Brendan Darr, Craig Heist, Pete Medhurst, Thom Loverro, Andy Pollin.

The Team 980-AM =

Chris Johnson, Kevin Sheehan, Al Galdi, Rick "Doc" Walker, Brian Mitchell, Steve Czaban.

The Sports Capitol - ESPN 630 AM =

Carol Maloney, Tony Kornheiser, Jason Fitz, Bram Weinstein

George Wallace, Jonathan Warner, Dave Preston

MEDIA AWARD WINNERS

In 2016, the Washington D.C. media started the tradition of handing out three end-of-season awards to members of the Washington Nationals.

In 2019, Anthony Rendon (Player), Stephen Strasburg (Pitcher) and Sean Doolittle (Good Guy) were presented the awards at the end of the regular season by Mark Zuckerman of MASNSports.com.

Past Winners

2018 - Bryce Harper (Player of the Year), Max Scherzer (Pitcher of the Year), Sean Doolittle (Good Guy Award)

2017 - Anthony Rendon (Player of the Year), Max Scherzer (Pitcher of the Year), Ryan Zimmerman (Good Guy Award)

2016 - Daniel Murphy (Player of the Year), Max Scherzer (Pitcher of the Year), Ryan Zimmerman (Good Guy Award)

For access to up-to-the-minute notes, stats, news and the Nationals' 2020 Media Guide online, visit:

nationalspressbox.com

410



MAJOR LEAGUE BEER







WASHINGTON NATIONALS 2020 SCHEDULE

30	H/APRIL							JULY	MON		WED	THU	FRI	SAT
22	23	IUN	24 EXH 4:05 PM	25	²⁶ NY	27	²⁸ NYM	SUN	MUN	IUE	1 STL 8:15 PM	2 STL 7:15 PM	3 HOU 6:05 PM	4 HOU
		1IA	31 MIA 6:40 PM	1 MIA	1:10 PM 2 NYN	3	4:05 PM 4 NYM	5 HOU	6	⁷ STL	⁸ STL	⁹ STL	10 PHI	¹¹ PHI
5 N	YM 6 I	40 PM	⁷ MIA	1:10 PM 8 MIA	1:05 PN 9	10 LAI		1:35 PM 12 PHI	13	7:05 PM 14 ALL-STA	7:05 PM 15 2 RRFAK	4:05 PM 16	7:05 PM	7:15 PM 18 PIT
¹² L/	AD 13 S	OS PM EA	7:05 PM 14 SEA	4:05 PM	¹⁶ CHC	10:10 l	C ¹⁸ CHC	1:35 PM	²⁰ PHI	²¹ PHI	²² PHI	²³ PHI	7:05 PM 24 ATL	7:05 PM 25 ATL
19 CHC	1:35 PM 20	_	6:40 PM 21 LAD 7:05 PM	_	_	PM ²⁴ SF	²⁵ SF	1:35 PM 26 ATL	7:05 PM	7:05 PM 28 COL	7:05 PM 29 COL	1:05 PM 30	7:05 PM 31 ATL	7:05 PM
1	4:05 PM 27	10	28 MIL 7:40 PM	29 MIL 7:40 PM	30 MIL 1:40	PM 10:15 I	PM 9:05 PM	1:35 PM	7:05 PM	7:05 PM	12:05 PM	1135	7:20 PM	y.,
YAY SU	JN N	10N	TUE	WED	THU	FRI	SAT	AUGUST NUS	MON	TUE	WED	THU	FRI	SAT
						1 CIN 7:05 F								1 ATL 7:20 PM
3 CI 1:35	N 4 5 PM		5 ARI 7:05 PM	6 ARI 7:05 PM	7 ARI 1:05 PN	8 CH (2:20 F		2 ATL 1:20 PM	3	4 MIA 7:10 PM	5 MIA 7:10 PM	6 MIA 7:10 PM	7	8 BAL 7:05 PM
10 CH 2:20		. AA):07 PM	12 LAA 10:07 PM	13 LAA 10:07 PM	14 ARI 9:40 PI	15 AR 9:40 F	16 ARI PM 8:10 PM	9 BAL 1:05 PM	10 OAK 7:05 PM	11 OAK 7:05 PM	12 OAK 7:05 PM	13 SD 5:05 PM	14 SD 7:05 PM	15 SD 7:05 PM
17 AI 4:10	RI O PM		19 SEA 7:05 PM	20 SEA 7:05 PM	21	22 MIA 7:05 P	²³ MIA	16 SD 1:35 PM	17 COL 8:40 PM	18 COL 8:40 PM	19 COL 8:40 PM	20 COL 3:10 PM	21 SD 10:10 PM	22 SD 8:40 PM
24 MIA 31 PHI	1:35 PM 25	1[A 05 PM	26 TEX 8:05 PM	27 TEX 8:05 PM	28 TEX 4:05 PT	29 PH 1 7:05 P		23 SD 4:10 PM 30 PHI 1:35 PM	24 31	25 NYM 7:05 PM	26 NYM 7:05 PM	27 NYM 7:05 PM	28 PHI 7:05 PM	29 PHI 4:05 PN
UNE					1		5 X 3	SEPTEMBI	20,1		4 (1)			
SU		10N	TUE	WED	THU	FRI	SAT	SUN	MON	TUE	WED	THU	FRI	SAT
	7	1 1L :05 PM	7:05 PM	4:05 PM	4 NYN 7:05 PN	1 7:05 P	PM 7:15 PM			' ATL 7:05 PM	² ATL 7:05 PM	3 ATL 4:05 PM	4 NYM 7:10 PM	5 NYM 7:10 PM
1:35	YM ⁸		9 ATL 7:20 PM	10 ATL 7:20 PM	" ATL 7:20 PM	12 NY I 1 7:10 P	M 4:10 PM	* NYM	<u>'</u>	8 PHI 7:05 PM	9 PHI 7:05 PM	10 PHI 6:05 PM	" MIA 7:10 PM	12 MIA 6:10 PM
1:10			16 SF 7:05 PM	¹⁷ SF 7:05 PM	18 SF 4:05 Pt	19 ATL 1 7:05 P	PM 4:05 PM	13 MIA 1:10 PM	14	15 BAL 7:05 PM	16 BAL 7:05 PM	17	18 MIA 7:05 PM	19 MIA 4:05 PM
		05 PM	23 PIT 7:05 PM	24 PIT 7:05 PM	25 PIT 4:05 Pi	26 CIN 7:10 P		20 MIA 1:35 PM	21 ATL 7:20 PM	22 ATL 7:20 PM	23 ATL 7:20 PM	24 ATL 7:20 PM	25 PHI 7:05 PM	26 PHI 1:05 PM
²⁸ CI 1:10		TL :15 PM	30 STL 8:15 PM					27 PHI 3:05 PM	28	29	30			
НОН	ME A	WAY	СНАМ	PIONS W	EEK	EXHIBIT	ON				m	ne/Shi r	ne/sh	
						201	O DD	ОМОТ	ION					
							-0 :							
						JUNE				AUGUST				
Ch Pla		resenta		t Replica Tro	phy	6.2 Ni 6.3 Vi		olehead²⁵ — Delta A	ir Lines	AUGUS1 8.10 8.11	U.S. Coast (Grateful De		SOSi	
Ch Pla Ch Blo	ayer Ring P nampions D	resentai ay aseball			phy	6.2 Ni 6.3 Vi 6.4 La 6.5 Ju Th	ctor Robles Bobb dies Night† stice League™ Nig e Flash™ Bobblet	olehead ²⁵ — Delta A ght Featuring Trea ' head ¹⁰		AUGUS1 8.10	U.S. Coast (Grateful De Margaritav College Da	ad™ Night† ille® Night† y: Radford U	niversity†	
Ch Pla Ch Blo Ch Da Ch	ayer Ring P nampions D ossoms & B nampions B avey Martin nampions C	resentai ay aseball eads ¹⁰ ez World inch Bag	tion & Giant — SoftBank d Series Bol	Group bblehead ²⁰ –		6.2 Ni 6.3 Vi 6.4 La 6.5 Ju Th 6.6-7 MI 6.6 Co	ctor Robles Bobb dies Night† stice League™ Nig ge Flash™ Bobblet LB Play Ball Weel llege Day: Unive	olehead ²⁵ — Delta A ght Featuring Trea ' head ¹⁰ kend ersity of Virginia†	Turner as	8.10 8.11 8.14	U.S. Coast (Grateful De Margaritav College Da Daniel Hud Fireworks F College Da	ad™ Night† ille® Night† y: Radford U son Bobbleh Friday — Bud y: Virginia Co	niversity† lead ²⁵ — SAIC lweiser ommonwealt	
Ch Pla Ch Blo Ch Da Ch Jao	ayer Ring P nampions D ossoms & B nampions B avey Martin nampions C ickie Robins ollege Day:	resentai ay aseball eads ¹⁰ ez World inch Bag ion & Bl Howard	— SoftBank — SoftBank d Series Bol g ¹⁰ ack Heritag University ¹	: Group bblehead ²⁰ – e Day		6.2 Ni 6.3 Vi 6.4 La 6.5 Ju Th 6.6-7 MI 6.6 Co 6.7 Yo Ki	ctor Robles Bobb dies Night† stice League™ Nig le Flash™ Bobblet LB Play Ball Weel ollege Day: Unive outh Baseball & S ds Sunglasses¹º –	olehead ²⁵ — Delta A ght Featuring Trea head ¹⁰ kend rsity of Virginia [†] oftball Day [†] — Inov – Harris Teeter (Age	Turner as ⁄a	8.10 8.11 8.14 8.15 8.16	U.S. Coast of Grateful De Margaritav College Da Daniel Hud Fireworks F College Da College Da Kids Short	ad™ Night† ille® Night† y: Radford U son Bobbleh riday — Bud y: Virginia Co y: Virginia To Sleeve Hood	niversity† nead ²⁵ — SAIO lweiser ommonwealt ech†	h Universi
Ch Pla Ch Blc Ch Da Ch Jac Co De Fir	ayer Ring P lampions D lossoms & B lampions B lavey Martin lampions C lockie Robins ollege Day: leaf Awarence reworks Fri	resental ay aseball eads ¹⁰ ez World inch Bag son & Bl Howard ess Day [†] day — B	— SoftBank — SoftBank d Series Bol 3 ¹⁰ ack Heritag University ¹ udweiser	Group bblehead ²⁰ =	- GEICO	6.2 Ni 6.3 Vi 6.4 La 6.5 Ju Th 6.6-7 MI 6.6 Co 6.7 Yo Ki 6.16 U. 6.17 Wi	ctor Robles Bobb dies Night† stice League™ Nig le Flash™ Bobblet LB Play Ball Weel ollege Day: Unive uth Baseball & S ds Sunglasses ¹⁰ – S. Army Day — St ashington Cathol	plehead ²⁵ — Delta A ght Featuring Trea head ¹⁰ kend rsrity of Virginia* oftball Day* — Inov — Harris Teeter (Age OSi lic Athletic Confere	Turner as va es 12 & Under	8.10 8.11 8.14 8.15 8.16	U.S. Coast of Grateful De Margaritav College Dai Daniel Hud Fireworks F College Dai Kids Short (Ages 12 & College Dai College	ad™ Night† ille® Night† y: Radford U son Bobbleh Friday — Bud y: Virginia Co y: Virginia To Sleeve Hood Under) y: Catholic U	niversity† lead ²⁵ — SAIC lweiser ommonwealt ech† ie ¹⁰ — Harris niversity†	h Universi Teeter
Ch Pla Ch Da Ch Jac Co De Fir Co Scr	ayer Ring P nampions D ossoms & B nampions B avey Martin nampions C ckie Robins ollege Day: eaf Awareno reworks Fri ollege Day: reech's Birl	resental ay aseball eads ¹⁰ ez World inch Bag son & Bl Howard ess Day [†] day — B Norther	— SoftBank — SoftBank d Series Bol 3 ¹⁰ ack Heritag University ¹ udweiser	Group bblehead ²⁰ - e Day community Cong Day	- GEICO	6.2 Ni 6.3 Vi 6.4 La 6.5 Ju Th 6.6-7 MI 6.6 Co 6.7 Yo Ki 6.16 U.: 6.17 Wi 6.19 Fi 6.20 ST 6.21 Pu	ctor Robles Bobb dies Night' strice League [™] Nie le Flash [™] Bobblet LB Play Ball Weel ullege Day: Unive uth Baseball & S ds Sunglasses ¹⁰ S. Army Day — Sl ashington Cathol reacher AR WARS [™] Day: pps in the Park' –	ght Featuring Trea ' heading kend rsity of Virginia' oftball Day! — Inov Harris Teeter (Age OSi iic Athletic Confere - Budweiser "Juan Solo" Bobbl - Budweiser - Budweiser - Budweiser - Budweiser - Budweiser - Budweiser	Turner as va es 12 & Under	8.10 8.11 8.14 8.15 8.16	U.S. Coast of Grateful De Margaritav College Da Daniel Hud Deniel Hud College Da Kids Short (Ages 12 & I College Da MARVEL Su College Da MARVEL Su College Da MARVEL Su College Da	ad™ Night† ille® Night† y: Radford U sson Bobbleh riday — Bud y: Virginia Ce y: Virginia Te Sleeve Hood Jnder) y: Catholic U y: Georgetov per Hero™ N y: George Ma	niversity† lead ²⁵ — SAIC leeiser ommonwealt ech† ie¹0 — Harris niversity† wn University ight Bobblel ason Univers	h Universi Teeter r† nead10
Ch. Pla Ch. Da Ch. Jac Co. De Fir Co. Sci Kic (Ag Pu	ayer Ring P nampions D ossoms & B nampions B avey Martin nampions C cickie Robins ollege Day: eaf Awaren reworks Fri ollege Day: reech's Birl ds Screech ges 12 & Un ups in the P	resental ay aseball eads ¹⁰ ez Worle inch Bag ion & Bl Howard ess Day [†] day — B Norther thday / I Travel P der) ark [†] — B	— SoftBank d Series Bol y ¹⁰ ack Heritag University ¹ udweiser n Virginia C Kids Openir illow ¹⁰ — Ha	e Day community Cong Day arris Teeter	- GEICO	6.2 Ni 6.3 Vi 6.4 La 6.5 Ju Th 6.6-7 MI 6.6 Co 6.7 Yo Ki 6.16 U. 6.17 W: 6.19 Fii 6.20 ST 6.21 Pu Face Co	ctor Robles Bobb dies Night¹ stire League™ Nie le Flash™ Bobbleh LB Play Ball Weel lllege Day: Unive uth Baseball & S ds Sunglasses™ – S. Army Day – Si ashington Cathol reworks Friday – AR WARS™ Day; ups in the Park¹ – ther's Day Catch lllege Day: West	ght Featuring Trea ' head" kend rsity of Virginia' oftball Day' — Inove — Harris Teeter (Age OSI ilic Atletic Confere - Budweiser "Juan Solo" Bobbl – Budweiser Virginia University	Turner as /a as 12 & Under ence Day ehead †	8.10 8.10 8.11 8.14 8.15 8.16 8.25 8.26 8.28	U.S. Coast of Grateful De Margaritav College Dai Daniel Hud Fireworks F College Dai College Dai Kids Short (Ages 12 & College Dai College Dai MARVEL Su College Dai Pups in the Faith Day [†]	ad™ Night† ille® Night† y: Radford U y: Radford U son Bobbleh riday — Bud y: Virginia Co y: Virginia To Sleeve Hood Under) y: Catholic U y: Georgetov per Hero™ N y: George Ma Park† — Bud	niversity† lead ²⁵ — SAIG lweiser lommonwealt sch† le¹¹ — Harris niversity† light Bobblel sson Univers dweiser	h Universi Teeter r† nead10
Ch. Pla Ch. Blc Ch. Jac Co. De Fir Co. Sci Kic (Ag Pu Raa	ayer Ring P lampions D lampions B lampions B lawey Martin lampions C lckie Robin: llege Day: leef Awaren leeworks Fri llege Day: reech's Birl lds Screech lgs 12 & Un lps in the P ldio Lanyar	resental ay aseball eads ¹⁰ ez Work inch Bag son & Bl Howard ess Day [†] day — B Norther hdday / I Travel P der) ark [†] — B d ²⁰ — 10	— SoftBank d Series Bol yo ack Heritag University' udweiser n Virginia C Kids Openin illow'o — Ho sudweiser 6.7 The Fan	e Day community Cong Day arris Teeter	– GEICO	6.2 Ni 6.3 Vi 6.4 La 6.5 Ju Th 6.6-7 Mi 6.6 Co 6.6 7 Vo Ki 6.17 Wi 6.19 Fi 6.20 ST 6.21 Pu Fa 6.22 Co 6.23 Co 6.24 Na JULY	ctor Robles Bobb dies Night¹ stice League™ Nie e Flash™ Bobblet Be Play Ball Weel sllege Day: Unive uth Baseball & S ds Sunglasses¹ S. Army Day — S ds Sunglasses¹ AR WARS™ Day: ups in the Park¹ ther¹s Day Catch sllege Day: West stionals Cooler To	ght Featuring Trea I headio headio headio fotball Dayt — Inov Harris Teeter (Age OSI lic Athletic Confere Budweiser "Juan Solo" Bobbl Budweiser tVirginia University ote ²⁰ — Kaiser Perm	ra es 12 & Under ence Day ehead hannente	8.15 8.16 8.25 8.28 8.29 8.30	U.S. Coast of Grateful De Margaritav College Day Daniel Hud Fireworks F College Day Kids Short (Ages 12 & College Day MARVEL Su College Day Marvel Su College Day Hugs in the Faith Day't Jewish Con Kids Base S	ad™ Night† ille® Night† y: Radford U sson Bobbleh riday — Bud y: Virginia Ce y: Virginia Te Sleeve Hood Jnder) y: Catholic U y: Georgetov per Hero™ N y: George Ma	niversity† lead ²⁵ — SAIG lweiser commonwealt ech† le ¹⁰ — Harris niversity† wn University light Bobblel ason Univers dweiser t	h Universi Teeter '† nead ¹⁰ ity†
Ch. Place Ch. Blcc Ch. Jac. Ch. Jac. Co. De Fir Co. Scr. Kick (A.C. Pu., Ra. Pat	ayer Ring P lampions D ossoms & B lampions & B lampions & B lawy Martin lampions C lockie Robins lege Day: leaf Awaren reworks Fri lege Day: reech's Birl ds Screech ges 12 & Un lips in the P ldio Lanyar ttriotic Seri lacher Appr	resental ay aseball eads ¹⁰ ez World inch Bag ion & Bl Howard ess Day ¹ day — B Norther ihday / I Travel P der) ark ¹ — B d ²⁰ — 10 es: Milit	— SoftBank d Series Bol y ¹⁰ ack Heritag University ¹ udweiser n Virginia C Kids Openin illow ¹⁰ — Ha Budweiser 6.7 The Fan ary Appreci	Group bblehead ²⁰ - e Day community Cong Day arris Teeter	- GEICO college†	6.2 Ni 6.3 Vi 6.4 La 6.5 Ju Th 6.6-7 Mi 6.6 C 6.7 Yo Ki 6.16 U. 6.19 Fir 6.20 ST 6.21 Pu Fa 6.23 C 6.24 Na JULY 7.3 Co	ctor Robles Bobb dies Night¹ stice League "Nie e Flash" Bobblet B Play Ball Wee lilege Day: Unive uth Baseball & S S Army Day — S S Army Day — S A sahington Cath ether's Day Catch ullege Day: West ther's Day Catch ullege Day: West titonals Cooler T college Day: Old D reworks Friday —	ght Featuring Trea 1 headio kend rsity of Virginia¹ oftball Day¹ — Inov Harris Teeter (Age OSi lic Athletic Confere Budweiser "Juan Solo" Bobbl Dudweiser Virginia University ote²o — Kaiser Perm ominion University Budweiser	Turner as /a 2s 12 & Under ence Day ehead 10 thanente	8.15 8.16 8.16 8.15 8.16 8.25 8.26 8.28 8.29 8.30	U.S. Coast of Grateful De Margaritav College Da Daniel Hud Fireworks Fireworks College Da Da Da Da College Da Da Da Da College Da	ad" Night* ille* Night* y: Radford U son Bobbleh riday — Bud y: Virginia Co y: Virginia Co y: Virginia Co y: Virginia Co y: Catholic U y: Georgetov pper Hero [™] N y: George Ma Park* — Bud munity Day et® — Harris ce Day — SO	niversity† lead ²⁵ — SAIG lweiser ommonwealt lch† lei ¹⁰ — Harris niversity† vn University light Bobblel asson Univers lweiser † Teeter (Age:	h Universi Teeter '† nead ¹⁰ ity†
Ch. Place Ch. Blcch. Ch. Da Ch. Jac. Co. Co. Co. Sci. Kick. (A.G. Pul. Ra. Pat Fir. Pul. Pul. Pul. Pul. Pul. Pul. Pul. Pul	ayer Ring P lampions D ossoms & B lampions B lampions B lampions C	resental ay aseball eads ¹⁰ ezez World inch Bag con & Bl: Howard ess Day [†] day — B Norther ITravel P der) ark [†] — B d ²⁰ — 10 es: Milit eciation day — B ark [†] — B	- SoftBank d Series Bol g ¹⁰ ack Heritag University ¹ udweiser n Virginia C Kids Openir illow ¹⁰ — Ha 6.7 The Fan ary Appreci	community Community Community Community Community Community Comp Day arris Teeter	- GEICO college†	6.2 Ni 6.3 Vi 6.4 La 6.5 Ju Th 6.6-7 Yo 6.6 Co 6.7 Yo 6.19 Fi 6.20 ST 6.21 Pu 6.23 Co 6.24 Na July 7.3 Co Fir 7.4 Pa 7.7 Co	ctor Robles Bobb dies Night* stice League** Nie e Flash** Bobble* B Play Ball Weel illege Day: Unive wuth Baseball & S ds Sunglasses** S. Army Day – S; sarington Cathol reworks Friday — AR WARS** Day; ps in the Park* - ther's Day Cathol llege Day: West stionals Cooler To weel Cathol reworks Friday — ther's Cathol llege Day: Old D reworks Friday — triotic Series: Ini llege Day: Old D reworks Friday — triotic Series: Ini llege Day: Unive	ght Featuring Trea ' head's head's kend rsity of Virginia' oftball Day' – Inov – Harris Teeter (Ago Si lic Athetic Confere Budweiser "Juan Solo" Bobbl – Budweiser Virginia University ote ²⁰ – Kaiser Perm ominion University - Budweiser dependence Day – striy of Maryland's	Turner as /a 2s 12 & Under ence Day ehead 10 thanente	8.15 8.16 8.16 8.25 8.26 8.28 8.29 8.30 SEPTEM 9.1	U.S. Coast Grateful De Margaritav College Da Daniel Hud Fireworks I College Da Kids Short (Ages 12 & I College Da MARVEL Su College Da Pups in the Faith Day† Jewish Con Kids Base S BER U.S. Air For College Da'	ad" Night* ille* Night* y: Radford Uson Bobbleh riday — Buc y: Virginia C. y: Virginia C. y: Catholic U y: Catholic U y: Georgeto per Hero" N y: Georgeto Park* — Buc munity Day iet" — Harris ce Day — SO gemente Day y: George W y: George W	niversity† ead ²⁵ — SAIG weiser — SAIG weiser — SAIG weiser — SAIG weiser — SAIG niversity† vn University ight Bobblel ason Universit t t Teeter (Ages	h University Teeter rt nead® ity s 12 & Unde
Ch. Place Ch. Place Ch. Place Ch. Dau Ch. Jac Co. De Fir Co. Scr. Kick (A. Pu. Ra. Pal	ayer Ring P lampions D ossoms & B lampions B lampions B lampions B lampions B lampions C lockie Robins llege Day: leaf Awaren reworks Fri llege Day: reech's Birl ds Screech ges 12 & Un pps in the P ldio Lanyar ttriotic Seri acher Appr reworks Fri pus in the P lamps in the P l	resental ay aseball eads ¹⁰ ez Worli inch Bag son & Bl Howard ess Day day — B Norther thday / I Travel P der) ark† — B d²0 — 10 es: Milit eciation day — B ark† — B	- SoftBank d Series Bol jo ack Heritag University udweiser n Virginia C Kids Openii iillow - Ha sudweiser 6.7 The Fan ary Appreci 1 Day - Ka udweiser kudweiser thall Day - Ka	community Community Community Community Community Community Comp Day arris Teeter	- GEICO college†	6.2 Ni 6.6-7 Mi 6.6-7 Yo 6.6-7 Yo 6.6-7 Wi 6.16 U. 6.17 Wi 6.19 Fii 6.20 ST 6.21 Pu 6.23 Co 6.21 Pu 7.3 Co 7.7 Co 7.7 Co 7.11 Co	ctor Robles Bobb dies Night¹ stice League™ Nie e Flash™ Bobblef Be Play Ball Weel ellege Day: Unive ututh Baseball & S ds Sunglasses™ - S. Army Day - Si sashington Cathol reworks Friday - Hene's Day Catch llege Day: West attionals Cooler To ellege Day: Old D reworks Friday ritriotic Series: Ind ellege Day: Unive ephen Strasburg ellege Day: Unive ephen Strasburg ellege Day: Jame:	ght Featuring Trea i heading the leading t	Turner as /a /a s 12 & Under ence Day ehead ¹⁰ diamente r s SAIC ty	8.15 8.16 8.16 8.15 8.16 8.25 8.26 8.28 8.29 8.30 SEPTEM 9.1 9.2	U.S. Coast Grateful De Margaritav College Day Daniel Hud Fireworks F College Day Kids Short: (Ages 12 & I College Day College Day College Day College Day F College Day Hus Short College Day Hus Short F College Day Hus Short F College Day L Jewish Con Kids Base S BER U.S. Air For Roberto Cli College Day Patriotic Se	ad "Night* ille* Night* y: Radford U son Bobbleh riday — Bud y: Virginia C to y: Virginia To Stower Hood Inder) y: Catholic U y: George M per Hero "N y: George H Park* — Bud munity Day iet* — Harris cce Day — SQ emente Day	niversity† eadzs – SAIG weiser ommonwealt cht iel0 – Harris niversity† vn University† vn University dweiser † . Teeter (Age: Si asshington Un Day – SAIG	h University Teeter rt nead® ity s 12 & Unde
Ch. Place Ch. Place Ch. Place Ch. Jacc Ch. Jacc Ch. Jacc Ch. Sci. Kick (A.G. Pul) Place Ch. Plac	ayer Ring P lampions D ossoms & B lampions B lampions B lampions B lampions B lampions C lockie Robins lilege Day: leaf Awaren leaf Awaren leaf Screech ges 12 & Un lips in the P loth Lanyar striotic Seri acher Appr reworks Fri puth Baseba S. Navy Da pps in the P luth Baseba S. Navy Da pps in the P luth Baseba S. Navy Da pps in the P luth Baseba S. Navy Da pps in the P luth Baseba S. Navy Da pps in the P	resental ay aseball as	- SoftBank d Series Bol	bblehead ²⁰ - Le Day Community Cong Day arris Teeter Lation Day — Liser Permane	- GEICO college†	6.2 Ni 6.6-7 Mi 6.6-7 Mi 6.6-7 Mi 6.6-7 Mi 6.6-7 Mi 6.19 Fii 6.19 Fii 6.20 ST 6.21 Pu 7.3 Co 7.10 St 7.11 Co 7.11 Co 7.12 Yo 7.12 Yo 7.12 Yo	ctor Robles Bobb diles Night* stice League** Nie e Flash** Bobble* Be Play Ball Weel ellege Day: Unive ututh Baseball & S ds Sunglasses** S. Army Day — S'i sashington Cathol reworks Friday — RR WARS** Day: ups in the Park* — ther's Day Catch lelge Day: West titionals Cooler To ellege Day: Old D reworks Friday — triotic Series: In ellege Day: Unive ephen Strasburg ellege Day: Jame: uga in the Outfiel lege Day: Lame: uga in the Outfiel lege Day: Clems ellege Day: Clems	olehead ²⁵ — Delta A ght Featuring Trea ¹ head ¹⁰ kend rsity of Virginia ¹ oftball Day ¹ — Inov Harris Teeter (Age OSI lic Athletic Confere Budweiser "Juan Solo" Bobbl Budweiser t Virginia University tote ²⁰ — Kaiser Perm ominion University Budweiser dependence Day — rsity of Maryland ⁴ Bobblehead ²⁵ s Madison University d' — Kaiser Perma on University d' — Kaiser Perma	Turner as ya 28 12 & Under ence Day† ehead¹0 d hanente yt s SAIC ty† ente	8.15 8.16 8.25 8.26 8.28 8.29 8.30 SEPTEM 9.1 9.2 9.3 9.15-16 9.18	U.S. Coast Grateful De Margaritav College Day College Day College Day College Day Kids Short (Ages 12 & Koges 12 & College Day Kids Short College Day College Day College Day Louis Day Lo	ad" Night* ille* Night* y: Radford U son Bobbleh rirday — Buc y: Virginia C y: Virginia C y: Virginia C y: Catholic U y: Georgeto pper Hero" N y: George M Park* — Buc munity Day iet" — Harris cc Day — SO emente Day y: George W y: George W y: George W ero ec Day — SO emente Day y: George W y: George W ero ec Day — SO emente Day y: George W ero eries — Inova eritage Day preciation preciation preciation p	niversity† eadria – SAIC weiser pmmonwealt cht ielio – Harris niversity† vn University ight Bobble ason Univers tveiser † tTeeter (Age: Si ashington Ut Day – SAIC ay† – Kaiser	h University Teeter rt nead** nead** s 12 & Unde
Plad Ch. Blc Ch. Blc Ch. Jacc Ch. Jacc Ch. Jacc Ch. Sc. Ch. Sc. Kick (A.	ayer Ring P lampions D ossoms & B lampions B lampions B lampions B lampions B lege Day: lege Day: lege Cay: lege Cay	resental ay asaseball aeads ¹⁰ eez Worli inch Bag is Howard dess Day day — B Norther Travel P der) der) eeiation est Sill soft y — SOSS all ill soft y — SOSS	- SoftBank d Series Bol 3º ack Heritag University¹ udweiser n Virginia C Kids Openir iillow³o — Ha Budweiser 6.7 The Fan ary Appreci udweiser studweiser	bblehead ²⁰ - Le Day Community Cong Day arris Teeter Liation Day — Linova Linova (Ages 12 & U & U	- GEICO	6.2 Ni 6.4 La 6.5 Ju 7.6 6.6 C 6.6 C 6.7 Yo 6.6 C 6.19 Fi 6.20 ST 6.21 Pu Fa 6.22 Co 6.24 Na 7.3 Co 7.7 7.7 Co 7.10 St 7.7 7.11 Co 7.12 Yo 7.2 Co 7.2 Co	ctor Robles Bobt dies Night* stice League** Nie e Flash** Bobble* Be Play Ball Weel ellege Day: Unive ututh Baseball & S ds Sunglasses** Sashington Cathol reworks Friday — RR WARS** Day: pin the Park* — ther's Day Cathol ellege Day: Uld D reworks Friday — triotic Series: In ellege Day: Uld D reworks Friday — triotic Series: In ellege Day: Uld D reworks Friday — triotic Series: In ellege Day: Unive uldege Day: Unive uldege Day: Junive uldege Day: Junive uldege Day: Junive uldege Day: Clems amplons Beer St tern Night*	ght Featuring Trea lead® head® kend rsity of Virginia¹ oftball Day¹ — Inov Harris Teeter (Age Si lic Athletic Confere - Budweiser - 'Juan Solo'' Bobbl - Budweiser - 'Virginia University - Budweiser - Witginia University - Budweiser - Budweiser - Staiser Perm - Witginia University - Budweiser - Budweiser - Witginia University - Budweiser - B	ra es 12 & Under ence Day ehead 10 thannente rt s SAIC ty enente (Ages 21+)	8.15 8.16 8.16 8.25 8.26 8.28 8.29 8.30 SEPTEM 9.1 9.2 9.3 9.15-16	U.S. Coast to Margaritav College Day Daniel Hud Fireworks F College Day College Day College Day MARVEL Su College Day Dawish Con Kids Base S BER U.S. Air For Roberto Cli College Day Patriotic Se Beltway Se Hispanic Hispan	ad" Night* ille* Night* y: Radford U son Bobbleh 'riday — Buc y: Virginia Co y: Virginia Co y: Virginia Co y: Virginia Co y: Catholic U y: Georgetov per Hero" N y: Georgetov per Hero" N Park* — Buc nmunity Day set* ce Day — SO emente Day y: George W virginia Co y: George N et Son e	niversity† ead ²⁵ – SAIG weiser ommonwealt ch¹ le¹0 – Harris niversity¹ vn University ight Bobblel asson Univers dweiser † Teeter (Age: SI asshington Ur Day – SAIC ay¹ – Kaiser dweiser lehead ²⁵	h University Teeter It head to lity It 2 & Undersity Permanen

*Requires purchase of a special ticket

**Pirst 10,000 fans **Pirst 20,000 fans ** First 20,000 fans ** All home games will include the Nationals Philanthropies 50/50 Raffle. For more information, visit nationals.com/5050. Schedule subject to change.

All times EST. For the most current schedule and promotions, visit nationals.com/Schedule. All promotions and events are subject to change without notice. One promotional item per person, per ticket, based on availability. Visit nationals.com/Promotions for full details.