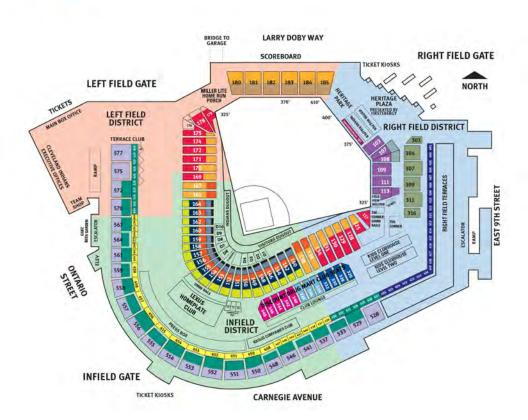




SEATING DIAGRAM



INFIELD DISTRICT	DIAMOND BOX	FIELD BOX BACK	LOWER RESERVED BULLPET
LEFT FIELD DISTRICT	FIELD BOX FRONT	LOWER BOX FRONT	LOWER RESERVED
RIGHT FIELD DISTRICT	FIELD BOX MIDDLE	LOWER BOX	LOWER RESERVED PATIO
night FIELD DISTRICT	HEED BOX MIDDLE	CONTENDON	EDWEN NEDENVED I AND
CLUB INFIELD	UPPER BLEACHERS	VIEW BOX	UPPER RESERVED

TABLE OF CONTENTS

2021 INDIANS
Francona, Terry
Birthdays91
Coaches51-60
Phonetic Pronunciations
Players
Roster Formation
AWARDS
BBWAA, Cleveland Awards268
Boudreau and Feller Award Recipients 187
Cleveland Indians Hall of Fame 15, 254-259
Cy Young
Manager of the Year 282
Most Valuable Player
National Baseball Hall of Fame
Rolaids Reliever of the Year282
Rookie of the Year
Silver Slugger
Sporting News Awards283
BROADCASTING
Broadcasters Bios
Radio Network
MISCELLANEOUS
BBWAA, Cleveland Chapter77
Media Game Day Information On-line (345)
Pre-Game Workout Schedule/Gate Info 75
ScheduleInside back cover
Spring Training Information On-Line (349-350)
OPPONENTS
Opponents On Line (336-344)
PERSONNEL
Antonetti, Chris
Athletic Training61-62
Baseball Operations27-36
Behind the Scenes
Club Directory41-45
Club Executives
Servicing the Media
Strength and Conditioning
PLAYER DEVELOPMENT/SCOUTING
Affiliates
Departmental Directories 170-171
Draft Selections 185
Goodyear Complex Staff
Managers/Coaches 187-192
Minor League Players193-238
Player Development Staff179-183
Prospect Rankings 186
Schedules, 2021

POSTSEASON/ALL-STAR	REVIEW
1920 Review	
1948 Review	On Line (320)
1954 Review 1995 Review	On Line (321)
1996 Review	On Line (322)
1997 Review	
1998 Review	On Line (324)
1999 Review	On Line (325)
2001 Poviow	On Line (320)
2001 Review	On Line (328)
2013 Review	On Line (328)
2016 Review	On Line (329)
2017 Review	On Line (330)
2017 Review 2018 Review	On Line (331
2020 Review	
Clinch Dates	On Line (324
PROGRESSIVE FIELD	
Dimensions	
Facts, Additional	
Firsts	
Funding	14
Genesis	
Ground Rules Heritage Park and Indians Hal	14
Home Runs, Top Distances	101 Faille 10
Odds and Ends	
Odds and Ends	
Seating Capacity	13
Seating Diagram	
RECORDS/HISTORY	
RECORDS/HISTORT	
All-Star Game Review, In Clev	veland 316
All-Star Game Review, In Clev Indians in All-Star Games	317
All-Star Game Review, In Clev Indians in All-Star Games All-Time Records vs. Opponer	
All-Star Game Review, In Clev Indians in All-Star Games All-Time Records vs. Opponer All-Time Roster	317 nts272 258-267
All-Star Game Review, In Clev Indians in All-Star Games All-Time Records vs. Opponer All-Time Roster Attendance, Year-by-Year	317 nts272 258-267
All-Star Game Review, In Clev Indians in All-Star Games All-Time Records vs. Opponer All-Time Roster Attendance, Year-by-Year Batting	317 hts272 258-269 268-269
All-Star Game Review, In Clev Indians in All-Star Games All-Time Records vs. Opponer All-Time Roster Attendance, Year-by-Year Batting 315 or Better (qualified)	
All-Star Game Review, In Clev Indians in All-Star Games	
All-Star Game Review, In Clev Indians in All-Star Games	
All-Star Game Review, In Clev Indians in All-Star Games. All-Time Records vs. Opponer All-Time Roster Attendance, Year-by-Year. Batting 315 or Better (qualified). Hits, 200+ In a Season. Hit Streaks. Leaders, Year-by-Year RBI, 100+ In a Season.	317 11ts 277 258-267 268-269 292 291 288-286 292
All-Star Game Review, In Clev Indians in All-Star Games All-Time Records vs. Opponer All-Time Roster Attendance, Year-by-Year Batting 315 or Better (qualified) Hits, 200+ In a Season Hit Streaks Leaders, Year-by-Year RBI, 100+ In a Season RBI, 8 or More in One Gam	317 1ts 277 258-267 268-269 292 291 291 288-289 288-289 292 292 292
All-Star Game Review, In Clev Indians in All-Star Games All-Time Records vs. Opponer All-Time Roster Attendance, Year-by-Year Batting 315 or Better (qualified) Hits, 200+ In a Season Hit Streaks Leaders, Year-by-Year RBI, 100+ In a Season RBI, 8 or More in One Gam	317 1ts 277 258-267 268-269 292 291 291 288-289 288-289 292 292 292
All-Star Game Review, In Clev Indians in All-Star Games All-Time Records vs. Opponer All-Time Roster Attendance, Year-by-Year Batting 315 or Better (qualified) Hits, 200+ In a Season Hit Streaks Leaders, Year-by-Year RBI, 100+ In a Season RBI, 8 or More in One Gam RBI, Leaders by Position Year-by-Year Team Batting	317 1ts 277 258-267 268-269 292 291 291 288-289 288-289 292 292 292
All-Star Game Review, In Clev Indians in All-Star Games	317 258-261 258-261 268-262 291 291 288-282 292 294 294 294
All-Star Game Review, In Clev Indians in All-Star Games All-Time Records vs. Opponer All-Time Roster Attendance, Year-by-Year Batting 315 or Better (qualified) Hits 200+ In a Season Hit Streaks Leaders , Year-by-Year RBI, 100+ In a Season RBI, 8 or More in One Gam RBI, 100+ Position Year-by-Year Team Batting Batting Records All-Time Career Leaders	317 277 258-267 268-268 268-268 299 291 291 288-288 292 291 288-288 292 292 292 293 294 298-288 292 292 292 292 293 294 292 292 292 292 292 292 292 292 292
All-Star Game Review, In Clev Indians in All-Star Games	317 sts
All-Star Game Review, In Clev Indians in All-Star Games	
All-Star Game Review, In Clev Indians in All-Star Games	317 115
All-Star Game Review, In Clev Indians in All-Star Games	317 115
All-Star Game Review, In Clev Indians in All-Star Games All-Time Records vs. Opponer All-Time Roster Attendance, Year-by-Year Batting 315 or Better (qualified) Hits 200+ In a Season Hit Streaks Leaders, Year-by-Year RBI, 100+ In a Season RBI, 8 or More in One Gam RBI, 100+ In a Season RBI, 8 or More in One Gam RBI, 100+ In a Season All-Time Career Leaders All-Time Career Leaders All-Time Single Season Le Club/Geamo, Inning, DH Club/Season Individual/Game, Inning Individual/Lifetime	317 115 277 115 277 115 277 115 277 115 277 115 277 115 277 115 277 115 277 115 277 115 277 115 277 115 277 115 277 115 277 115 277 115 277 115 277 115 277 115 277 115 277 115 277 115 277 115 277 115 277 115 277 115 277 115 277 115 277 115 277 115 277 115 277 115 277 115 277 115 277 115 277 115 277 115 277 115 277 115 277 115 277 115 277 115 277 115 277 115 277 115 277 115 277 115 277 115 277 115 277 115 277 115 277 115 277 115 277 115 277 115 277 115 277 115 277 115 277 115 277 115 277 115 277 115 277 115 277 115 277 115 277 115 277 115 277 115 277 115 277 115 277 115 277 115 277 115 277 115 277 115 277 115 277 115 277 115 277 115 277 115 277 115 277 115 277 115 277 115 277 115 277 115 277 115 277 115 277 115 277 115 277 115 277 115 277 115 277 115 277 115 277 115 277 115 277 115 277 115 277 115 277 115 277 115 277 115 277 115 277 115 277 115 277 115 277 115 277 115 277 115 277 115 277 115 277 115 277 115 277 115 277 115 277 115 277 115 277 115 277 115 277 115 277 115 277 115 277 115 277 115 277 115 277 115 277 115 277 115 277 115 277 115 277 115 277 115 277 115 277 115 277 115 277 115 277 115 277 115 277 115 277 115 277 115 277 115 277 115 277 115 277 115 277 115 277 115 277 115 277 115 277 115 277 115 277 115 277 115 277 115 277 115 277 115 277 115 277 115 277 115 277 115 277 115 277 115 277 115 277 115 277 115 277 115 277 115 277 115 277 115 277 115 277 115 277 115 277 115 277 115 277 115 277 115 277 115 277 115 277 115 277 115 277 115 277 115 277 115 277 115 277 115 277 115 277 115 277 115 277 115 277 115 277 115 277 115 277 115 277 115 277 115 277 115 277 115 277 115 277 115 277 115 277 115 277 115 277 115 277 115 277 115 277 115 277 115 277 115 277 115 277 115 277 115 277 115 277 115 277 115 277 115 277 115 277 115 277 115 277 115 277 115 277 115 277 115 277 115 277 115 277 115 277 115 277 115 277 115 277 115 277 115 277 115 277 115 277 115 277 115 277 115 277 115 277 115 277 115 277 115 277 115 277 115 277 115 277 115 277 115 277 115 277 115 277 115 277 115 277 115 277 115 277 115 277 115 277 115 277 11
All-Star Game Review, In Clev Indians in All-Star Games All-Time Records vs. Opponer All-Time Rester Attendance, Year-by-Year Batting 315 or Better (qualified) Hit, 200+ In a Season Hit Streaks Leaders, Year-by-Year RBI, 100+ In a Season RBI, 8 or More in One Gam RBI, Leaders by Position Year-by-Year Team Batting Batting Records All-Time Career Leaders All-Time Single Season Le Club/Game, Inning Individual/Lifetime Individual/Season	317
All-Star Game Review, In Clev Indians in All-Star Games All-Time Records vs. Opponer All-Time Roster Attendance, Year-by-Year Batting 315 or Better (qualified) Hits, 200+ In a Season Hit Streaks Leaders, Year-by-Year RBI, 100+ In a Season RBI, 8 or More in One Garr RBI, Leaders by Position Year-by-Year Team Batting Batting Records All-Time Career Leaders All-Time Single Season Le Club/Game, Inning Louis Career Individual/Game, Inning Individual/Lifetime Individual/Season League Leaders Rookie	317 sts
All-Star Game Review, In Clev Indians in All-Star Games. All-Time Records vs. Opponer All-Time Records vs. Opponer All-Time Roster Attendance, Year-by-Year	317 sts 277 sts 278 258-267 268-268 292 291 293 288-288 294 1 286-287 294 294 294 294 294 295 299 299 299 299 299 299
All-Star Game Review, In Clev Indians in All-Star Games. All-Time Records vs. Opponer All-Time Roster Attendance, Year-by-Year. Batting 315 or Better (qualified). Hits, 200+ In a Season. Hit Streaks. Leaders, Year-by-Year. RBI, 100+ In a Season. RBI, 8 or More in One Gam RBI, Leaders by Position. Year-by-Year Team Batting Batting Records All-Time Career Leaders. All-Time Single Season Le Club/Came, Inning, DH Club/Season Individual/Leftime Individual/Leftime Individual/Season League Leaders. Rookie Brothers with Cleveland Indian	317 115
All-Star Game Review, In Clev Indians in All-Star Games. All-Time Records vs. Opponer All-Time Records vs. Opponer All-Time Roster Attendance, Year-by-Year. Batting 315 or Better (qualified). Hits, 200+ In a Season. Hit Streaks. Leaders, Year-by-Year. RBI, 100+ In a Season. RBI, 8 or More in One Gam RBI, Leaders by Position. Year-by-Year Team Batting Batting Records All-Time Career Leaders. All-Time Career Leaders. All-Time Single Season Le Club/Game, Inning. DH. Club/Season. Individual/Lifetime. Individual/Lifetime. Individual/Season. League Leaders. Rookie. Brothers with Cleveland Indiar Cleveland Stadium.	317 sts
All-Star Game Review, In Clev Indians in All-Star Games All-Time Records vs. Opponer All-Time Roster Attendance, Year-by-Year Batting 315 or Better (qualified) Hits, 200+ In a Season Hit Streaks Leaders, Year-by-Year RBI, 80 or More in One Gam RBI, 8 or More in One Gam RBI, 80 or More in One Gam RBI, 100+ In a Season All-Time Career Leaders All-Time Career Leaders All-Time Career Leaders All-Time City/Season Individual/Lifetime Individual/Lifetime Individual/Season League Leaders Rookie Rrothers with Cleveland Indiar Cleveland Stadium Coaches, All-Time Coycle, Indians WhO Hit for It	317 sts
All-Star Game Review, In Clev Indians in All-Star Games All-Time Records vs. Opponer All-Time Records vs. Opponer All-Time Roster Attendance, Year-by-Year Batting 315 or Better (qualified) Hits, 200+ In a Season Hit Streaks Leaders, Year-by-Year RBI, 100+ In a Season RBI, 8 or More in One Gam RBI, Leaders by Position Year-by-Year Team Batting Records All-Time Career Leaders All-Time Single Season Le Club/Came, Inning Club/Game, Inning Individual/Season League Leaders Rookie Brothers with Cleveland Indiar Cleveland Stadium Coaches, All-Time Cycle, Indians Who Hit for It Fathers/Sons with Cleveland If It	317 sts
All-Star Game Review, In Clev Indians in All-Star Games. All-Time Records vs. Opponer All-Time Reserral Reserval Reserva	317 sts
All-Star Game Review, In Clev Indians in All-Star Games All-Time Records vs. Opponer All-Time Records vs. Opponer All-Time Roster Attendance, Year-by-Year Batting 315 or Better (qualified) Hits, 200+ In a Season Hit Streaks Leaders, Year-by-Year RBI, 100+ In a Season RBI, 8 or More in One Gam RBI, Leaders by Position Year-by-Year Team Batting Records All-Time Career Leaders All-Time Single Season Le Club/Came, Inning Club/Game, Inning Individual/Season League Leaders Rookie Brothers with Cleveland Indiar Cleveland Stadium Coaches, All-Time Cycle, Indians Who Hit for It Fathers/Sons with Cleveland If It	317 sts

RECORDS/HISTORY CONTINUED
Fielding Records
Club/Game312
Club/Season
Individual/Game313
Individual/Season314
Finishes
General Managers, Past20
Hall of Fame Members15, 236-241
Heritage Park315
Historical Dates2-7
Home/Road, Year-by-Year268-269
Home Runs
3 in a Game293
4 in a Game293
4 Straight in One Inning297
30 or More in a Season291
American League Leaders290
Club Records
First ML At-Bat296
Home Field301
Individual Records300
Leaders by Position
Last Time It Happened On-Line (344-346)
League Park10
Managers
Miscellaneous Records
Opening Day Line-Ups275-279
Ownership Information
Pitching
Leaders, Year-by-Year306-308
No-Hit Games Against Indians
No-Hit Games By Indians
Strikeouts
Twenty Game Winners, Indians311 Pitching Records
All-Time Career Leaders304
All-Time Single Season Leaders304
Club/Game
Club/Season 308
Individual/Game, Inning311
Individual/Lifetime
Individual/Season
League Leaders309
Rookie Records311
Retired Uniform Numbers270-271
Sockalexis, Louis8-9
Starts, Best and Worst272
Streaks, Winning and Losing
Team Names 8-9
Tenure with Indians271
SEASON IN REVIEW, 2020
SEASON IN REVIEW, 2020
Day-by-Day248-249
Indians Statistics
Dettine 047
Batting247
Pitching247
Pitching
Pitching 247 Runs by Inning 250 Standings 249
Pitching 247 Runs by Inning 250 Standings 249 Team Highlights 244-246
Pitching 247 Runs by Inning 250 Standings 249

The 2021 Cleveland Indians Information & Record Book was produced by the club's Baseball Information staff: Bart Swain, Court Berry-Tripp, Megan Ganser and Greg Korn. Special thanks to Jesse Feldman for his work on the 2020 regular season guide. Additionally, a big thank you to Jeremy Feador and Carrie Nagy for content and layout for updated historical and Progressive Field sections. Statistical and transaction information courtesy of MLB Baseball Information System, the Elias Sports Bureau, STATS LLC & Baseball-Reference.com. Special thanks to Aaron Charlton/Jeff Chernow of STATS LLC, Jerod Scheetz and John Krepop for research assistance. Unless otherwise specified, photos throughout book courtesy of Dan Mendlik, Gregory Drezdzon or from Cleveland Indians archives. Information included herein was current as of March 1, 2021. This is a copyrighted publication; all rights reserved. Any reproduction without written consent from the Cleveland Indians is prohibited.

© 2021 Cleveland Indians Baseball Club

A HISTORY OF THE CLEVELAND INDIANS

1865-1872

Cleveland Forest Citys become the first professional baseball team in Cleveland.

1879-1884

Cleveland Blues join the National League.

1889-1899

Cleveland Spiders join the National League.

MAY 1, 1891

The Cleveland Spiders defeat the Cincinnati Reds, 12-3, in the first game played at League Park, which remains Cleveland's home field until the end of the 1946 season.

1897

Cleveland Spiders sign Louis Sockalexis.



1901

Cleveland becomes a charter member of the American League, when Western League President Ban Johnson moves the Grand Rapids franchise to Cleveland in 1900.

1902

Cleveland experiences its first winning season — finishing 69-67

1903

The team undergoes another name change, becoming the Naps in honor of Napoleon "Nap" Lajoie. Lajoie signed with Cleveland in 1902 after a legal ruling prevented him from playing in Pennsylvania. He also served as player-manager from 1905 to 1909.

SEPTEMBER 18, 1908

Bob Rhoades tosses the franchise's first no-hitter against the Red Sox. $\label{eq:controller}$

OCTOBER 2, 1908

Addie Joss pitches baseball's fourth perfect game, besting Chicago White Sox hurler Ed Walsh. Joss secures the win while throwing just 74 pitches.

JULY 19, 1909

Playing shortstop for an injured Terry Turner, Neal Ball catches Amby McConnell's line drive, steps on second base and then tags Jake Stahl, executing the first unassisted triple play in MLB history.

APRIL 20, 1910

Addie Joss tosses his second no-hitter against the same team, blanking the White Sox, 1-0.

JULY 19, 1910

Cy Young earns 500th win when the Naps defeat Washington. When he retires in 1911, Young will have amassed 511 wins, still an MLB record.

SEPTEMBER 27. 1914

Nap Lajoie becomes the first player in a Cleveland uniform to reach 3,000 career hits when he smashes a double off of Yankees pitcher Marty McHale.



Cy Young

APRIL 1916

Tris Speaker becomes a Cleveland Indian. Nicknamed "The Grey Eagle" due to his premature grey hair, Speaker holds MLB and Cleveland's franchise record for most career doubles.

JUNE 26, 1916

The Indians become the first club to wear uniform numbers in Major League Baseball. The numbers were located on the players' left sleeve.

MAY 24, 1918

Stan Coveleski goes 19 innings, a franchise record, as the Tribe defeats the Yankees, 3-2.



Ray Caldwell no-hits the New York Yankees as Steve O'Neill catches his third no-no.



Tris Speaker

OCTOBER 1920

The Tribe wins its first world championship, besting the Brooklyn Robins (Dodgers) 5 games to 2 in the 9-game series. Elmer Smith hit the first grand slam in World Series history, while pitcher Jim Bagby becomes the first pitcher to homer in a World Series game. Bill Wambsganss records the only unassisted triple play ever turned in the postseason.

JULY 7. 1923

The Indians set a franchise record with 27 runs in a game against the Red Sox.

MAY 17, 1925

Player-manager Tris Speaker collects his 3,000th career hit. Speaker would go on to amass 3,516 hits in his career and is elected to the Baseball Hall of Fame in 1937.

1926

Tribe first baseman George Burns becomes the Indians first winner of the Most Valuable Player award.

SEPTEMBER 17. 1930

Earl Averill becomes the first member of the Tribe to hit three home runs in the same game.

APRIL 29, 1931

Wes Ferrell no-hits the St. Louis Browns and hits a home run in the game.

Jack Graney begins play-by-play broadcasting of Indians games, becoming the first former Major League Baseball player to go on to be a radio broadcaster.

Nap Lajoie

JULY 31, 1932

Nearly 80,000 fans attend the first game at Cleveland Municipal Stadium between the Cleveland Indians and Philadelphia Athletics. Mel Harder surrenders the only run and the Tribe drops the contest to Lefty Grove and the A's. Initially, Municipal Stadium splits time with League Park as home to the Indians, but takes over full duties in the 1947 season.

JULY 8, 1935

Cleveland hosts MLB's 3rd Mid-Summer Classic. Cleveland native and Tribe star Joe Vosmik gets the start in right field. The American League takes a guick 3-0 lead that it never relinquishes, taking the contest, 4-1.

JUNE 27. 1939

In the first home night game in Cleveland history, Bob Feller pitches a one-hitter and the Indians defeat the Tigers, 5-0.

APRIL 16, 1940

Bob Feller pitches the only Opening Day no-hitter in baseball history. Rollie Hemsley's fourth inning RBI triple is all the Tribe needs to defeat the Chicago White Sox at Comiskey Park, 1-0.

1940

Posting a season consisting of 27 wins, 2.61 ERA and 261 strikeouts, Bob Feller becomes the only pitcher in Indians history to win the Triple Crown.

DECEMBER 8, 1941

Upon hearing the news of Pearl Harbor, Indians ace Bob Feller enlists in the Navv. volunteering immediately for combat service. He becomes the first Major League Baseball player to do so. Feller achieves the rank of Chief Petty Officer and serves on the USS Alabama.

APRIL 30, 1946

Bob Feller throws his second no-hitter, defeating the Yankees.1-0.

1946

Bob Feller sets the Indians franchise record for most strikeouts in a season (348).

JULY 5. 1947

Only a few months after Jackie Robinson makes his MLB debut, Cleveland's Larry Doby becomes the first African-American to play in the American League when he pinch-hits against the Chicago White Sox.

JULY 10. 1947

Don Black no-hits the Philadelphia Athletics, 3-0.

JUNE 30, 1948

Bob Lemon no-hits the Detroit Tigers, 2-0.

OCTOBER 4. 1948

In the first-ever one-game playoff in American League history, the Indians defeat the Boston Red Sox, 8-3, behind rookie Gene Bearden's complete game performance. Playermanager Lou Boudreau smashes two home runs and Larry Doby contributes with two doubles.

OCTOBER 9. 1948

In the pivotal Game 4 of the 1948 World Series, Larry Doby's home run makes the difference in a 2-1 Tribe victory. Steve Gromek goes the distance, shutting the Braves offense down to a single run.

OCTOBER 11. 1948

The Cleveland Indians capture their second World Series crown behind the pitching of Bob Lemon and Gene Bearden, defeating the Boston Braves 4-3 to take the series, 4-2.



Bill Veeck and Larry Doby

Tribe Player-Manager Lou Boudreau is named the American League MVP.

JULY 1. 1951

Bob Feller pitches his third no-hitter, blanking the Detroit Tigers, 3-0.

Third baseman Al Rosen becomes the Indians third MVP winner. Rosen narrowly misses becoming a Triple Crown winner when he falls .001 short of Mickey Vernon's A.L.leading average.

JULY 13, 1954

Cleveland hosts the 21st MLB All-Star Game, Cleveland's second All-Star Game features Tribe infielder Al Rosen smashing two home runs and going 3-4 with five RBI in an 11-9 A.L. win.

OCTOBER 2. 1954

The 111-win Cleveland Indians ball club, led by 23 game winners Early Wynn and Bob Lemon, are swept by Willie Mays and the New York Giants in the 1954 World Series, 4-0.

1955

Left-handed pitcher Herb Score has a breakout rookie season, fanning 245 in 227.1 innings. Score is named to the All-Star team and is voted Rookie of the Year.

AUGUST 11, 1957

The Cleveland Indians retire Bob Feller's number 19 — the first retired number in franchise history.

JUNE 10, 1959

Rocky Colavito becomes the only member of the Cleveland Indians to hit four home runs in one game. The Rock's six RBI cap an 11-8 Indians victory over the Baltimore Orioles.



Bob Feller and Manager Steve O'Neill

JULY 3, 1963

The 34th All-Star Game was played at Cleveland Municipal Stadium. The National League defeats the American League, 5-3, and the Giants' Willie Mays was named MVP.

JULY 13, 1963

Early Wynn goes five innings in a 7-4 Cleveland victory over the Kansas City Athletics. Wynn becomes the only player to win his 300th game with the Tribe. Nine years later, Wynn was inducted into the Baseball Hall of Fame.

JUNE 10, 1966

Sonny Siebert no-hits the Washington Senators, 2-0.

JULY 9, 1970

Lou Boudreau's number 5 is retired by the Cleveland Indians. The Hall of Fame shortstop played in the Majors for 15 seasons, 13 with the Indians. The former player-manager is elected to the Baseball Hall of Fame in the same year with 77 percent of the vote.

1971

Chris Chambliss becomes the Indians' second Rookie of the Year.

1972

In his first season as a member of the Cleveland Indians, Gaylord Perry dominates, posting a 1.92 ERA, 29 complete games and pitching five shutouts. Perry becomes Cleveland's first-ever winner of the Cy Young Award.

JULY 19, 1974

Dick Bosman no-hits the eventual World Series Champions Oakland Athletics, 4-0. Bosman's own fielding error with two outs in the 4th allowed the only baserunner.

APRIL 8. 1975

On Opening Day, Frank Robinson debuts as player-manager becoming the first African-American manager in MLB history. In the bottom of the first, Robinson hammers a homer in his first at-bat.

JUNE 8, 1975

The Cleveland Indians retire Earl Averill's number 3. The former Tribe outfielder was voted into the Baseball Hall of Fame by the Veteran's Committee earlier in the year.

MAY 30, 1977

On May 30, Dennis Eckersley hurls the Indians' 10th nohitter, a 1-0 win over the California Angels. A first-inning walk is Eck's only blemish on the day, while a first-inning run is the only offense of the game by the Tribe.

1980

Indians rookie outfielder Joe Charboneau wins the American League Rookie of the Year Award, receiving 73 percent of the vote.

MAY 15, 1981

Lenny Barker retires 27 consecutive batters on May 15, 1981 to become the first Cleveland player to hurl a perfect game since Addie Joss in 1908.

AUGUST 9, 1981

Indians host their fourth All-Star Game, and boast the topthree All-Star Game crowds in Major League history.

MAY 2, 1984

Andre Thornton ties an American League record for walks in a game with six.

SEPTEMBER 16, 1987

Joe Carter becomes Cleveland's first 30/30 player when he swipes his 30th bag against the Seattle Mariners.

JULY 28, 1990

The Cleveland Indians retire longtime coach and former player Mel Harder's number 18.

1990

Acquired from the Padres in the Joe Carter trade, All-Star catcher Sandy Alomar Jr. wins Rookie of the Year and a Gold Glove.



Dick Jacobs

JUNE 25, 1992

Charles Nagy, Mel Harder and Sandy Alomar Jr. participate in a "First Pitch" at what becomes Jacobs Field.

APRIL 8, 1993

Carlos Baerga hits two home runs in the same inning - one as a righty and one as a lefty.

OCTOBER 3, 1993

The Tribe plays the final baseball game at Cleveland Municipal Stadium, a 4-0 loss to the White Sox.

APRIL 4, 1994

Jacobs Field opens in front of a sellout crowd of 41,459 fans. In a dramatic come-from-behind victory, the Indians top the Mariners 4-3 in 11 innings.

MAY 13-JUNE 19, 1994

Indians win a franchise record 18 straight home games.

JULY 3. 1994

Larry Doby's number 14 is retired by the Cleveland Indians.

DECEMBER 8. 1994

Indians awarded 68th All-Star Game in 1997.

MAY 7, 1995

Longest game by time (6:36) and innings (17.0) in franchise and ballpark history with a 10-9 win over the Minnesota Twins.

JUNE 12, 1995

Indians' Major League-record of 455 consecutive sellouts begins with a crowd of 41,845 vs. Baltimore.

JULY 16, 1995

Manny Ramirez hits a game-winning homer in the 12th inning off Oakland's Dennis Eckersley.

SEPTEMBER 8, 1995

The Cleveland Indians become the first team to clinch a Central Division title, beating the Baltimore Orioles, 3-2.

OCTOBER 1, 1995

Indians finish season with an MLB record 30.0 game division lead. Previous record was 27.5 games by the 1902 Pirates.

OCTOBER 3, 1995

Tony Pena's game-winning homer in the 13th inning in Game 1 of the Division Series against Boston gives the Tribe its first postseason win since October 11, 1948.

OCTOBER 24, 1995

Indians win first World Series game since 1948 over Atlanta, 7-6.

OCTOBER 26, 1995

Jim Thome's 436-foot bomb off Atlanta reliever Brad Clontz in Game 5 of the 1995 WS helps the Tribe defeat the Braves.

In a shortened season, the Indians post a record of 100-44. Albert Belle records 50 home runs and Eddie Murray hits his 3.000th career hit. Ending 40 years of frustration, the Indians top the Red Sox in the first ever ALDS and beat the Mariners for the A.L. Pennant. The magical season ends in the World Series against the Atlanta Braves.

APRIL 7, 1996


Kenny Lofton becomes the franchise's all-time leader in stolen bases vs. Toronto.

SEPTEMBER 17. 1996

Indians capture their second Central Division title, defeating the White Sox 9-4 in Chicago.

APRIL 30, 1997

Mark McGwire hits the second-longest homer in ballpark history, a 485 ft bomb off Orel Hershiser off the Budweiser sign on the left field scoreboard.



Kenny Lofton and Mike Hargrove

IULY 8, 1997

Sandy Alomar, Jr. becomes the first player to hit a home run in his hometown All-Star Game since Hank Aaron in 1972. His two-run home run in the bottom of the 7th put the A.L. up 3-1, and Alomar is named the game's MVP.

SEPTEMBER 9, 1997

The Indians set the Major League record for consecutive sellouts by selling out their 204th game. The Colorado Rockies sold out 203 straight before a non-sellout on September 6, 1997.

SEPTEMBER 23. 1997

The Indians win their third consecutive Central Division crown. The Tribe defeats the Yankees in the ALDS and then the Orioles in the ALCS to reach its second World Series in three years. The season ends in heartbreaking fashion - in Game 7 of the World Series against the Marlins.

OCTOBER 5, 1997

Sandy Alomar's 8th-inning home run off Yankees reliever Mariano Rivera in Game 4 of the Division Series saves the Tribe from elimination. The Indians go on to win the series in five games.

OCTOBER 11, 1997

In the 12th inning, Omar Vizquel misses a suicide squeeze bunt, but Marquis Grissom is called safe at home, scoring the winning run of ALCS Game 3.

APRIL 15, 1998

David Bell hits the first inside-the-park homer in the history of the ballpark off Seattle's Randy Johnson.

JUNE 20, 1998

Indians retire Bob Lemon's number 21.

SEPTEMBER 15-19, 1998

Manny Ramirez hits three homers in one game vs. Toronto on September 15th. He tied several Major League-records by hitting five home runs over two games (9/15-16), six over three games (9/15-17) and eight over five.

SEPTEMBER 16. 1998

Indians clinch the Central for the fourth straight season, defeating the Minnesota Twins, 8-6.

MAY 7. 1999

Indians overcome Tampa Bay leads of 9-1 and 10-2 with 18 runs over 6th, 7th, and 8th innings (sent 33 men to the plate over last 3.0 innings, crushing 5 HR and 21 hits) to defeat the Devil Rays 20-11. The 31 runs were the most combined runs scored in Progressive Field history.

JULY 3, 1999

Jim Thome hits longest homer in ballpark history, a 511 foot bomb off Don Wengert, in the 2nd inning to center field hitting the fence bordering Eagle Ave.

SEPTEMBER 8, 1999

The Indians win the Central Division for the fifth consecutive season

OCTOBER 1, 1999

Manny Ramirez records his 165th RBI to set the Tribe franchise record, surpassing the record of 162 held by Hal Trosky in 1936.

SEPTEMBER 25, 2000

Indians host first three-team doubleheader since the St. Louis Cardinals hosted the New York Giants and Boston Braves on September 13, 1951. Indians defeated Chicago 9-2 in the afternoon game and lost to Minnesota 4-3 in game two at night.

OCTOBER 1, 2000

Indians collect 90th win in last game of the season by defeating David Wells and Toronto, 11-4. Manny Ramirez hit a homer in his last at-bat as an Indian. Sandy Alomar, in his last game as an Indian, collects his 91st homer with Cleveland, passing Jim Hegan for the most homers by an Indians catcher in franchise history.

APRIL 4. 2001

Jacobs Field sell-out streak ends at 455 games.

JULY 21, 2001

Indians celebrate 100th Anniversary in a pregame ceremony with 40 members of the "Top-100 Greatest Indians Roster."

AUGUST 5. 2001

Down 14-2 against the Seattle Mariners, the Tribe scores 12 in the last three innings to tie the game and go on to win 15-14 on a Jolbert Cabrera broken bat single.

SEPTEMBER 30, 2001

After missing the playoffs in 2000, the Indians clinched the Central Division with a 9-1 victory over Minnesota.

2001

Omar Vizquel wins his ninth consecutive Gold Glove (8th with the Indians).

JULY 14, 2002

Tribe erase 7-4 New York Yankee lead on July 14, 2002 with six runs in the ninth inning off Mariano Rivera, the last four coming on Bill Selby's first career grand slam to end the game.

SEPTEMBER 28, 2002

Jim Thome hits his franchise record 52nd home run of the season.

JULY 8. 2003

Billy Traber becomes the first Indians rookie pitcher since Herb Score (7/30/55 at Baltimore) to toss a complete game, one-hit shutout vs. New York.

AUGUST 14, 2003

Travis Hafner hits for the cycle against the Minnesota Twins.

SEPTEMBER 20, 2003

Josh Bard's home run vs. Boston was the 1,000th by an Indian in Progressive Field history.



Sandy Alomar, Jr.

JULY 28. 2006

LHP Jeremy Sowers tosses second straight shutout vs.
Seattle, becoming first Indians rookie since Dick Tidrow in
1972 to throw consecutive shutouts.

AUGUST 13, 2006

DH Travis Hafner ties MLB single-season record by hitting his sixth grand slam of the season vs. Kansas City off Luke

SEPTEMBER 25, 2006

Casey Blake hits the club's 14th grand slam of the season to tie the MLB single-season record for grand slams, a mark now shared with the 2000 Oakland A's.

SEPTEMBER 23. 2007

Indians clinch their first A.L. Central Division title since 2001 with a 6-2 victory over Oakland with a stellar pitching performance from Jake Westbrook. Indians go on to play five home (11 total) postseason games versus the New York Yankees and Boston Red Sox.

OCTOBER 5, 2007

The Tribe defeat the Yankees in Game 2 of the ALDS. The club rallies in the 8th when midges swarm Joba Chamberlain, leading to a run-scoring wild pitch.

JANUARY 11, 2008

Progressive Insurance purchases the naming rights of the ballpark for 16 years (then knowns as Jacobs Field).

MAY 12, 2008

Indians second baseman Asdrubal Cabrera turns the 14th unassisted triple play in Major League history, accomplishing the feat in the second game of a double header against Toronto.

AUGUST 25, 2008

Grady Sizemore becomes just the 10th player in AL history to record 30 homers and 30 steals in the same season.

AUGUST 27, 2011

In his second game back with the Tribe, DH Jim Thome celebrates his 41st birthday by hitting a solo homer, his first HR as an Indian since 9/28/02, which was also vs. KC. It is his 602nd career HR, including his club-record 335th as an Indian.



CC Sabathia & Cliff Lee

SEPT. 24, 2013

After a pair of solo shots by the White Sox in the top half of the frame. PH Jason Giambi hit a two-out, two-run walk off HR in the ninth to give Cleveland a thrilling 5-4 win over Chicago.

OCTOBER 2, 2013

The Indians fall to Tampa Bay in the Wild Card Game.

Terry Francona wins A.L. Manager of the Year in his first year at the helm of the Tribe. Tito leads a turnaround of the club from 65 wins in 2012 to 90 wins in 2013.

JUNE 9, 2014

Lonnie Chisenhall records nine RBI, tying Chris James' franchise record for RBI in a nine-inning game.

2014

Corey Kluber wins his first Cy Young Award.

MAY 13, 2015

Corey Kluber ties Bob Feller's strikeout record in a 9-inning game when he records 18 K's against St. Louis.

JULY 2. 2016

Raiai Davis hits for the reverse cycle: HR. 3b. 2b. 1b.

JULY 30, 2016

Jason Kipnis hits 2,000th Progressive Field home run (Indians only) vs. the Oakland **Athletics**

AUGUST 19, 2016

Tyler Naguin's walkoff inside-the-park

home run on August 19, 2016 vs. Toronto gives the Indians a 3-2 win.

Francisco Lindor reacts to game-tying, 9th

inning during Game 22 of record winning streak

OCTOBER 6, 2016

The Tribe deliver three home runs in four batters off Rick Porcello to take the lead in Game 1 of the ALDS.

NOVEMBER 2, 2016

Rajai Davis' 2-run home run in Game 7 of the 2016 World Series against Chicago's Aroldis Chapman erases a 6-4 lead tying the game at 6.

The Cleveland Indians clinch their eighth Central Division title. The Tribe defeats the Red Sox and Blue Jays in the American League playoffs, but falls to the Chicago Cubs in the World Series. Terry Francona wins his second AL Manager of the Year Award.

SEPTEMBER 14, 2017

A Francisco Lindor walk-off double extends the Indians' American League-record 22-game win streak. The streak surpasses the 2002 Oakland A's 20-game win streak and is second only to the 1916 New York Giants 26-game streak.

SEPTEMBER 16. 2017:

The Indians capture their second consecutive Central Division title and ninth overall.

Corey Kluber becomes the Cleveland Indians' first two-time Cy Young Award winner. Kluber receives 28 of 30 first place votes to secure the award.

AUGUST 18, 2018

Cleveland Indians retire Jim Thome's number 25. Earlier in the summer, Jim was inducted into the Baseball Hall of Fame, becoming only the second Indians player to be selected on his first ballot (Bob Feller).

SEPTEMBER 9, 2018

Jose Ramirez becomes the third Indians player to reach the 30/30 plateau.

SEPTEMBER 15, 2018

The Indians clinch their ninth Central Division title. It is the Tribe's third straight division title and fourth playoff appearance under Terry Francona.

JULY 9, 2019

Cleveland hosts record sixth MLB All-Star Game, providing an estimated \$65-million in direct business impact over three magical days. The AL held on for a 4-3 win as Shane Bieber took home MVP honors.

SEPTEMBER 28, 2019

Cleveland breaks single-season club record for home runs in a season with its 222 home run (ended year at 223). Previous record was 221 homers in 2000.

SEPTEMBER 28. 2019

Cleveland breaks single-season club record for home runs in a season with its 222 home run (ended year at 223). Previous record was 221 homers in 2000.

MARCH 12-13, 2020

Season delayed for at least two weeks on March 12 and Spring Training camps were suspended by MLB the following day due to the COVID-19 pandemic.

JULY 24. 2020

Latest season-opening game in club history as eventual Cy Young Winner and MLB Triple Crown winner Shane Bieber fans club opening game record 14 batters (OD record).

DECEMBER 14. 2020

Club announces it's changing the current team name and determining a new, non-Native American based name for the franchise

History of Cleveland Names

1865 FOREST CITYS

Cleveland was known as the Forest Citys.

1889 SPIDERS

The 1889 Cleveland club was comprised of so many tall and skinny players, the management decided to accent their features, and changed the name of the club to Spiders.

1901 BLUES

Referring to the bright blue uniforms worn by the team.

1902 BRONCHOS

The 1902 Cleveland players didn't like the name Bluebirds. They voted and chose the more forceful nickname Bronchos.

1903 NAPS

The team discarded the blue uniforms and a local daily newspaper sponsored a naming contest. "Naps" was selected in honor of Napoleon Lajoie.

1915 INDIANS

Upon Lajoie leaving Cleveland for Philadelphia following the 1914 season, team officials determined a new name was in order for the 1915 season. According to The Plain Dealer of January 17, 1915, team owner Charles W. Somers invited the Cleveland baseball writers to help in the selection of a new club name. The writers solicited their readers for suggestions. Through this process the name "Cleveland Indians" was selected. "Indians" was one of the names used by the National League club of the 1890s.

LOUIS FRANCIS SOCKALEXIS

Louis Francis Sockalexis (1871-1913) was a Penobscot Indian from Old Town, Maine and the first American Indian to play Major League Baseball and be clearly recognized as an Indian. His very presence during Cleveland's spring training of 1897 caused a sensation wherever Sockalexis went and first inspired the use of the nickname "Indians" for the Cleveland club by newspaper writers.



Indeed, Sockalexis' first season in a Cleveland uniform was a season comparable only to that of Jackie Robinson and Larry Doby as a landmark campaign featuring an athlete attempting to hurdle prejudice to succeed

Sockalexis was considered one of the greatest collegiate baseball players of his day. He batted well over .400 in two seasons at Holy Cross College in

Worcester, Mass. In addition to his slugging prowess, "Sock" was known for his legendary long, accurate throws from the outfield to cut down runners and his base-stealing skill (he once stole six bases in one game against Brown University). So spectacular were his feats on the diamond at the school that, in 1956, when the Holy Cross Athletic Hall of Fame was created. Sockalexis was the first athlete inducted.

Baseball Hall of Fame player-manager Hughie Jennings wrote of him: "At no time has a player crowded so many remarkable accomplishments into such a short period of time as Sockalexis. He should have been the greatest player of all times - greater than Cobb, Wagner, Lajoie, Hornsby or any of the other men who made history for the game."


Sockalexis broke the Native American color barrier in 1897 and paved the way for manager John McGraw (who played against Sockalexis as a Baltimore third baseman in 1897) of the New York Giants to add catcher John Meyers and outfielder/Olympic champion Jim Thorpe to his roster, while legendary manager Connie Mack (who praised Sockalexis in his autobiography) added future Hall of Fame pitcher Charlie Bender to his powerhouse Philadelphia A's teams of the early 20th Century. McGraw once wrote: "If Sock had stayed up for five years he could well have been better than Cobb, Wagner or Ruth."

In spite of the presence of three future Hall of Fame stars on the 1897 Cleveland Spiders club - Cy Young, Bobby Wallace and Jesse Burkett - it was Sockalexis everyone turned out to see play. And they were not disappointed. Against Hall of Fame pitcher Amos Rusie, possessor of the fastest and nastiest breaking pitch of his day, Sockalexis powered a long home run in his very first at bat in New York City at the Polo Grounds.

Louis Sockalexis was inducted into the Maine Sports Hall of Fame in 1985. He was also inducted, along with his second cousin, marathon runner Andrew Sockalexis (Boston Marathon second place finisher 1912 and 1913, fourth place finisher in the 1912 Olympic Marathon at Stockholm), into the American Indian Athletic Hall of Fame in April, 2000 in Tulsa, OK.

PLAYING RECORD

	G	ВА	AB	R	Н	2B	3B	HR	RBI	ВВ	SB
1897 CLE	66	.338	278	43	94	9	8	3	42	18	16
1898 CLE	21	.224	67	11	15	2	0	0	10	1	0
1899 CLE	7	.273	22	0	6	1	0	0	3	1	0
TOTALS	94	.313	367	54	115	12	8	3	55	20	16



The old National League club began to be referred to as the "Indians" upon the arrival of Louis Francis Sockalexis, a Penobscot Indian from Old Town, Maine, who was a member of that club in 1897.

An additional factor that may have weighed in on the name decision was the stunning 1914 World Series Champion Boston Braves. Boston went from last place in July to World Series winners in October, and were the talk of the baseball world. Cleveland had finished in last place in 1914 and the writers hoped for brighter days for the club.

NAME CHANGE

The organization announced on December 14, 2020 their decision to begin the process of changing from team name "Indians" after conducting extensive research to learn how team name affected different constituencies and whether it aligned with our organizational values. a result of that process, we decided to move forward with changing the current team name and determining a new, non-Native American based name for the franchise.

The team's decision to change the current name is phase one of a multi-phase process. Future decisions, including new name identification and brand development, are complex and will take time. While we work to identify a new and enduring franchise name, we will continue using the Indians name.



OTHER HOMES OF THE INDIANS

LEAGUE PARK

DATE OPENED: May 1, 1891; Cleveland Spiders vs. Cincinnati Redlegs. Spiders won 12-3 in front of 9,000.

WP: Cy Young

LP: Jesse Duryea

DATE CLOSED: September 21, 1946; Cleveland Indians vs. Detroit Tigers. Tigers won 5-3 in front of 2.472.

WP: Paul Trout

LP: Jonas Berry

CAPACITY: 9,000 (1891-1910); 21,000 (1911-1938); 22.500 (1939-1946)

RECORD 1901-1946: 2,314-1,819 (.560)

HISTORICAL EVENTS: Four 1920 World Series games, including Bill Wambsganss' unassisted triple play and Elmer Smith's 1st grand slam in world series history, all in game 5...Addie Joss' perfect game on October 2, 1908... Babe Ruth's 500th homer on August 11, 1929...Joe DiMaggio hits in his 56th and final game in a row on July 16, 1941...4 no-hitters.

CLEVELAND STADIUM

DATE OPENED: July 31, 1932; Cleveland Indians vs. Philadelphia Athletics. The A's won 1-0 in front of 76,979.

WP: Lefty Grove

LP: Mel Harder

DATE CLOSED: October 3, 1993; Cleveland Indians vs. Chicago White Sox. The White Sox were 4-0 winners in front of 72.390.

WP: Jason Bere

LP: Charles Nagy

CAPACITY: 74,483

RECORD 1932-1993: 2,234-1,951 (.534)

HISTORICAL EVENTS: Hosted four (4) All-Star games and five (5) World Series contests...Len Barker's perfect game vs. Toronto on May 15, 1981... Bob Feller's 3rd no-hitter on July 1, 1951...First night game played on June 27, 1939 vs. the Tigers...Nolan Rvan's 324th and final win on August 15, 1993...Ted William's 500th home run on June 17, 1960...Joe DiMaggio's 56-game hitting streak is stopped on July 17, 1941...Frank Robinson's opening day homer on April 8, 1975, his first game as player/manager... nine (9) no-hitters.

Photo credit: Whitney Kuszmaul





Cleveland Indians Hall of Fame	15, 250-255
Dimensions of Progressive Field	14
Firsts	
Funding for Progressive Field	14
Genesis of Progressive Field	13
Ground Rules	14
Heritage Park	313
Odds & Ends at Progressive Field	15
Other Homes of the Indians	10
Overview	12
Seating Diagram	16
Seating Capacity Breakdown	13
Top Home Run Distances at Progressive Field	



Progressive Insurance purchased the naming rights to the ballpark on January 11, 2008.

Historians are certain to identify the year 1994 as a significant time in the history of the city of Cleveland. The Gateway Sports and Entertainment Complex, consisting of Progressive Field (formerly Jacobs Field), the current home of the Indians, and Rocket Mortgage FieldHouse, will be remembered as the crown jewel in the city's ever-changing urban landscape.

Gateway was made possible by its own 50/50 public/private partnership - through the support and cooperative efforts of the Cleveland business community, government, the Indians, our neighbors the Cavaliers, sports fans, and most importantly, the people of Cuyahoga County.

Progressive Field is an urban ballpark in the truest sense. both architecturally and aesthetically. Built within the physical boundaries of the three main streets in downtown Cleveland (Ontario to west, Carnegie to south, and East 9th Street to the east), Progressive Field offers a fan-friendly facility featuring an intimate environment. The exposed steel design, which matches that of the many bridges on the north coast, and the vertical light towers, which match the smoke stacks of Cleveland's industrial zone and the high-rise office buildings in Cleveland's downtown area, are just a couple of Progressive Field's architectural features that blend with Cleveland's cityscape.

Progressive Field initially opened its gates to fans on Saturday, April 2, 1994 for an exhibition game against the Pittsburgh Pirates, but the official opener occurred on Monday, April 4, 1994. The Indians came from behind in exciting fashion to defeat the Seattle Mariners 4-3 on an 11th-inning single by Wayne Kirby. The opener included all of the pageantry of Opening Day, highlighted by President Bill Clinton throwing out the first pitch.

Two Cleveland institutions - the Cleveland Indians and Progressive Insurance - joined forces on January 11, 2008 to help bring the excitement of championship baseball to fans everywhere. The ballpark that was tabbed as Jacobs Field in 1994 is now Progressive Field.

Progressive, a leading car, motorcycle and commercial auto insurer, partnered with the Indians on a 16-year deal for the naming rights to the ballpark and also became the Official Auto Insurer of the Cleveland Indians. Progressive's payments to the Indians over the 16-year term of the agreement were expected to average approximately \$3.6 million annually.

Now entering its 28th season with an array of privatelyfinanced structural and technological ballpark enhancements, Progressive Field has played host to the World Series on three occasions (1995, 1997 & 2016), Postseason play 12 times (1995-1999, 2001, 2007, 2013, 2016-18, 2020 - 49 home games, over two million fans), and the 1997 and 2019 All-Star Games. It led Major League Baseball in attendance in 2000, sold out prior to Opening Day five seasons (1996-2000), set a Major League record for consecutive sellouts with 455 and has entertained over 58 million fans during the regular season.

A three-year series of renovations from 2015-17 significantly enhanced the fan experience at Progressive Field, as the Indians have worked to substantially upgrade technology (MLB's largest scoreboard, new audio system, enhanced Wi-Fi, LED light towers), re-imagine communal spaces (The Corner Bar, Kids Clubhouse, drink rail areas) and build a diverse menu of dining alternatives by inviting local restaurants, such as Melt, Barrio & Great Lakes Brewing Co., into the ballpark.

GENESIS OF PROGRESSIVE FIELD

May 1984	Voters in Cuyahoga County defeat ballot issue to increase property tax for building a 100% publicly funded domed stadium in downtown Cleveland.
Dec. 1985	First property acquisition occurs.
June 1987	Demolition of site begins.
May 1990	Cuyahoga County voters pass the tax on alcohol and cigarettes to finance the sports complex.
Dec. 1990	Gateway sells out of tax-exempt bonds in one day.
June 1990	Gateway Economic Development Corporation is formed.
July 3, 1991	Gateway Board of Trustees approve a 20-year baseball park lease with the Cleveland Indians.
Jan. 12, 1992	Implosion of Cold Storage Building marks final, major building remaining on Gateway site.
Jan.13, 1992	Excavation begins.
April 16, 1992	First concrete is poured.
June 1992	Ceremonial First Pitch at Progressive Field with Mel Harder, Charles Nagy and Sandy Alomar.
Aug. 24, 1992	First structural steel beams erected for ballpark.
June 1993	Last piece of steel is raised on the ballpark. Seat installation begins.

April 4, 1994 First game vs. Seattle Mariners.

General seating installation completed in the ballpark.

Name changed from Jacobs Field to Progressive Field.

Sept. 1993 Sod laid in the ballpark.

Oct. 1993

Jan. 11, 2008



The 42nd U.S. President, Bill Clinton April 4, 1994

Progressive Field

Designed by: Hellmuth, Obata & Kassabaum, Inc.

SEATING CAPACITY

Diamond Box Front Row	194
Diamond Box	872
Field Box	4,465
Lower Box	5,140
View Box	1,581
Lower Reserved	1,889
Lower Rerserved Bullpen	89
Familly Deck	999
Upper Box	6,644
Bleachers	2,752
Upper Reserved	4,771
Premium Seating	1,052
Club Level	1,909
Premium Club	124
Upper Outfield Terrace	1,067
Bar/LF SRO	1,282

TOTAL SEATS 34,830 +Suite/Premium Club SRO & General SRO's consists of 2,658

Top Home Run Distances



- 1. **511 ft** Jim Thome, July 3, 1999 vs. Kansas City
- 2. **485 ft** Mark McGwire, April 30, 1997 w/Oakland
- 3. **481 ft** Manny Ramirez, July 26, 2007 w/Boston
- 4. **479 ft** Jim Thome, July 17, 2000 vs. Houston
- 5. **478 ft** Jim Thome, July 27, 1999 vs. Detroit
- 477 ft Jim Thome, October 11, 1999 vs. Boston
- 7. 477 ft Travis Hafner, June 25, 2005 vs. Cincinnati

Ground Rules

- Batted ball hitting foul pole or attached screen: FAIR RAII
- Thrown or fairly batted ball that goes behind or under field tarp or drum covers and remains: 2 BASES. Ball rebounding into playing field: IN PLAY
- ♦ Ball striking the roof or colored facing of dugout, camera pits, Dugout Suites, or the netting that is attached to the roof of these areas is out of play: 2 BASES.
- ◆ Thrown ball that enters camera pits, dugouts, or Dugout Suites: 2 BASES.
- Pitched ball that strikes the roof, facing, or netting attached to the roof, or enters camera pits, dugouts, or Dugout Suites: 1 BASE.
- ♦ Ball passing through or under outfield fence: 2 BASES
- ◆ Fair batted ball that travels over the vellow line on top of the outfield wall (on the fly): HOME RUN.
- ♦ Thrown or pitched ball that strikes fence rails and/ or wire mesh in front of dugouts or camera pits and returns to the field: IN PLAY.
- ♦ Thrown or fairly batted ball that goes over or between fence rails from the camera pits extending to foul pole: 2 BASES
- ◆ Fair batted ball bouncing over outfield wall: 2BASES

PROGRESSIVE FIELD FIRSTS

FIRST GAME: April 4, 1994, vs. Seattle Mariners.

ATTENDANCE: 41 259

FIRST PITCH: Cleveland starter DENNIS MARTINEZ to Seattle's 2B RICH AMARAL...called strike.

FIRST GAME TIME AND TEMPERATURE: 1:21 PM EDT, 48 degrees.

FIRST BATTER: Seattle 2B RICH AMARAL.

WINNING PITCHER: Cleveland's RHP ERIC PLUNK.

LOSING PITCHER: I HP KEVIN KING of the Mariners

FIRST HIT: Mariners RF ERIC ANTHONY's home run in the 3rd inning off DENNIS MARTINEZ.

FIRST INDIANS HIT: CA SANDY ALOMAR'S 8th inning single to RF.

FIRST INDIANS RUN: DH CANDY MALDONADO scored on RF MANNY RAMIREZ' 2-run 2B in the 8th inning.

FIRST HOME RUN: ERIC ANTHONY's solo HR in the 3rd inning.

FIRST INDIANS HR: EDDIE MURRAY's solo in 7th (4/7) off JOHN CUMMINGS.

FIRST GRAND SLAM: PAUL SORRENTO off Doug Linton on 5/9/95.

** All first are from April 4, 1994 vs. the Seattle Mariners unless noted.

Progressive Field Dimensions

Left Field: 325'

Left Center Field: 370'

Center Field: 405'

Right Center Field: 375'

Right Field Line: 325'

Left Field Wall (Ht): 19'

Height of Center Field and Right Field Fence: 9'

Right Field Corner (Ht): 13'

Additional Facts

ACREAGE:

Field—12 acres; Gateway Sports Entertainment Complex—28 acres:

HEIGHT:

Ballpark— Approximately 120 feet from the main concourse to top of sunscreen:

Light Towers—The 19 vertical lights stand 200 feet above street level. 218 feet above the playing field.

FOOD AND BEVERAGE SUPPLIER:

Delaware North

Funding for Progressive Field

The Gateway Sports and Entertainment Complex was funded through the sale of Gateway Bonds, the Cuyahoga County 15-year luxury tax on alcohol and cigarette sales, private investments and pre-paid leasing on luxury seating.

COST: \$169 MILLION

PROGRESSIVE FIELD ODDS & ENDS

2020 1994-2020 (All-Time) RECORD: 18-12 (.605) 1,181-909 (.565) COME-FROM-BEHIND-WINS: 596 296 WINS IN LAST AB: 5 WALK-OFF WINS: 213 HOME RUNS: 25 2,375 (2090 games) ATTENDANCE: n/a 58,015,164 (2044 dates) AVERAGE ATTENDANCE: n/a 28,383 608 SELLOUTS: n/a 43,399 (9/1/99 vs. ANA) LARGEST CROWD: n/a LARGEST PLAYOFF CROWD: 45,274 (10/4/97 vs. NYY, ALDS G3) n/a SMALLEST CROWD: n/a 8,726 (4/3/11 vs. CWS) LONGEST GAME (TIME): 3:32 (8/12 vs. CHI) 4:50 (9/30 vs. NYY/ALWC) 6:36 (5/7/95 vs. MIN, 17.0 inn) SHORTEST GAME (TIME): 2:37 (8/22 vs. DET) 1:56 (8/29/04 vs. CWS) 1:41 (7/18/05 vs. KC, 5.0 inn) LONGEST GAME (INNINGS): 10.0 inn. (two times) 17.0 innings (5/7/95 vs. MIN)

MOST POSTSEASON	
MLB, 1995-20 New York Yankees St. Louis Cardinals Atlanta Braves Los Angeles Dodgers Boston Red Sox Houston Astros Cleveland Indians	201 147 122 113 111 103 94
MOST POSTSEASON S MLB, 1995-20	
New York Yankees Atlanta Braves St. Louis Cardinals Los Angeles Dodgers Boston Red Sox Cleveland Indians	22 17 15 14 13 12
MOST AL CENTRAL 1995-2020	TITLES,
Cleveland Indians Minnesota Twins Detroit Tigers Chicago White Sox	10 8 4 3

CLEVELAND HALL	OF FAME MEMBERS (45)
Earl Averill Carlos Baerga Albert Belle Lou Boudreau Ray Chapman Stan Coveleski Bob Feller Elmer Flick Joe Gordon Mike Hargrove Joe Jackson Addie Joss Nap Lajoie Kenny Lofton Sam McDowell Steve O'Neill Gaylord Perry Al Rosen Louis Sockalexis Tris Speaker Andre Thornton Omar Vizquel Cy Young	Sandy Alomar, Jr. Jim Bagby, Sr. Bill Bradley Jesse Burkett Rocky Colavito Larry Doby Wes Ferrell Mike Garcia Mel Harder Jim Hegan Charlie Jamieson Ken Keltner Bob Lemon Al Lopez Charles Nagy Satchel Paige Frank Robinson Herb Score Joe Sewell Jim Thome Hal Trosky Early Wynn
	Madia Cuida 2021 15





OFFICIAL APP OF THE CLEVELAND INDIANS

Get access to everything Indians everywhere you go. MLB is the #1 app for live Indians baseball. Delivering live audio broadcasts with your favorite announcers, customizable favorite team features, breaking news, video highlights and much more.







© 2021 MLB Advanced Media L.P. Major League Baseball trademarks and copyrights are used with permission of Major League Baseball. Visit MLB.com. Any other marks used herein are trademarks of their respective owners. Photos: Getty Images.

OWNERSHIP OF THE CLEVELAND INDIANS



PAUL J. DOLAN OWNER/CHAIRMAN/CHIEF EXECUTIVE OFFICER

The Dolan family's ownership of the Cleveland Indians enters its 22nd season in 2021, while Paul Dolan begins his ninth campaign as the primary control person of the franchise after being formally approved by Major League Baseball on Jan. 10, 2013. Paul continues to serve as Chairman and Chief Executive Officer of the Indians, roles that he accepted prior to the 2011 season. He began as Vice President, General Counsel of the Indians upon joining the organization in 2000 and later served as the club's President from 2004-10.

Paul was born and raised in nearby Chardon, Ohio where he attended high school at Gilmour Academy in Gates Mills. He graduated with a B.A. degree from St. Lawrence University in 1980 and received his Juris Doctorate from the University of Notre Dame's

Law School in 1983. Prior to joining the Indians, Paul was a partner at Thrasher, Dinsmore & Dolan, a Chardon, Ohio based law firm.

Dolan is involved in various business interests throughout Northeast Ohio and is engaged with many philanthropic and civic boards throughout the Northeast Ohio community. He is currently Chairman of United Way of Greater Cleveland and serves as a board member for The Cleveland Clinic, Greater Cleveland Partnership, Playhouse Square Foundation, Unify Labs and Evergreen Cooperatives. Paul has been the co-chairman for VeloSano Bike to Cure in each of the event's first six years (2014-19) and also races as an Indians team member. The Greater Cleveland Sports Commission honored the Dolan family with the 2019 Lifetime Achievement Award, which is annually presented to an individual or group that has demonstrated extraordinary dedication to the advancement of sport in Cleveland.

Paul and his wife. Karen, reside in Geauga County and have two adult sons.

DOLAN OWNERSHIP CHRONOLOGY

May 13, 1999

Then Indians Owner Richard E. Jacobs announced that he and the Board of Directors have engaged The Goldman Sachs Group and McDonald Investments to identify potential buyers for the franchise.

November 4, 1999

Jacobs announced the company has signed a definitive agreement to sell the franchise to Lawrence J. Dolan and family trusts.

January 19, 2000

Major League Baseball Owners unanimously approve the sale of the club from Richard E. Jacobs to Lawrence J. Dolan and family trusts.

February 7, 2000

Shareholders of the Cleveland Indians Baseball Company, Inc. approve the transfer of the club from Richard E. Jacobs to Lawrence J. Dolan and family trusts. Meeting was held in the Terrace Club at Jacobs Field.

February 15, 2000

Lawrence J. Dolan and family trusts assume ownership of the Cleveland Indians franchise.

January 10, 2013

MLB Owners unanimously approve Paul J. Dolan as primary control person of the Cleveland Indians franchise.

OWNERSHIP OF THE CLEVELAND INDIANS

1900-1916Charles W. Somers	A-1956Myron H. (Mike) Wilson	1977 -1978 Ted Bonda (President)
1916-1922 Jim Dunn	(President)	1978-1983 F. J. "Steve" O'Neill
1922-1927 Estate of Jim Dunn	1956-1962William R. Daley	1983-1986 Estate of
1927-1946 Alva Bradley	1963-1966Gabe Paul	F. J. "Steve" O'Neill
1946-1949Bill Veeck	1967-1972Vernon Stouffer	1986-2000Richard E. Jacobs
1949-1952 Ellis Ryan (President)	1972-1976Nick Mileti (President)	2000-present Larry Dolan, Paul Dolan and family trusts

CLUB EXECUTIVES



CHRIS ANTONETTI PRESIDENT, BASEBALL OPERATIONS

Now entering his 23rd year as a member of the Cleveland Indians franchise, Chris Antonetti begins his sixth full season as President of Baseball Operations after being elevated to the position on October 6, 2015. The 2021 campaign will mark his 11th overseeing the club's Baseball Operations after spending five seasons as the club's Executive Vice President and General Manager from 2011-15.

Antonetti, 46, has worked with GM Mike Chernoff and their staff to build a foundation for sustained success by seeking to maximize all avenues of player acquisition and development, while also cultivating an organizational culture that supports continual learning and growth.

Chris guided a reshaping of Cleveland's Major League club prior to the 2013 campaign, which began with the hiring of Terry Francona, a two-time World Series champion with more than 30 years of professional baseball experience, as Indians manager on Oct. 8, 2012. In the eight years since, Cleveland has posted the American League's best record (.565, 673-519) by a six-win margin - second-best in the Majors overall - while entering the final week of each of those seven campaigns in Postseason contention, highlighted most notably by three consecutive A.L. Central titles from 2016-18 and appearances in the 2013 A.L. Wild Card Game, 2016 World Series, 2017 A.L. Division Series, 2018 A.L. Division Series and 2020 Wild Card Series. The Indians stand as one of just four teams in the Majors - two in the A.L. - to post eight consecutive winning seasons entering 2021. In recognition of recent organizational accomplishments, Antonetti was named 2016 Executive of the Year by Baseball America following the Tribe's World Series run and 2017 Executive of the Year by Sporting News after Cleveland achieved the third 100-win campaign (102-60) in the now 120-year history of the franchise.

Over a nine-year period from 2002-10, Chris assisted with significant rebuilding efforts as both Assistant GM (January 2002) and, later, Vice President of Baseball Operations (March 2007) that were rewarded when the Indians led Major League Baseball in wins and advanced to the 2007 A.L. Championship Series. He originally joined the Indians organization prior to the 1999 season as an assistant in the Baseball Operations Department and was promoted to Director of Major League Operations in August 2001.

Chris began his career in professional baseball in the summer of 1997 as an intern with the Montreal Expos in West Palm Beach, FL. He was later hired as Assistant Director of Player Development with the Expos in November 1997 and served in that position until joining the Indians staff.

Antonetti graduated magna cum laude from Georgetown University in 1996 with a degree in Business Administration and earned a master's degree from the University of Massachusetts in Sport Management the following year. At Georgetown he was a student manager for the men's basketball team for one and a half years under John Thompson, Jr. Chris currently serves on the MLB Club Executive Committee for The Players Alliance, which was formed in 2020.

Chris and his wife, Sarah, live in Rocky River, OH with their daughters, Mya and Ella.

CLUB EXECUTIVES



BRIAN BARRENPRESIDENT, BUSINESS OPERATIONS

Brian Barren enters his eighth season with the Cleveland Indians and fifth as President of Business Operations. He joined the organization in January 2014 and served as Executive Vice President of Sales & Marketing over his first three seasons. In his present capacity, Brian oversees all aspects of the club's business functions.

Barren joined the Indians following an accomplished, 24-year career with Procter & Gamble in Cincinnati, OH where he developed a wide variety of skill sets and expertise in Customer Business Development and general management of multi-functional business teams. As a senior leader at P&G, Brian had team leadership responsibility on the company's Wal-Mart and Kroger Teams, two of P&G's top customers in the world.

Brian is a 1989 graduate of Princeton University, where he earned a degree in History that included his senior year thesis researching the integration of Major League Baseball. He played football for four years at Princeton as a classmate and teammate of Toronto Blue Jays President & CEO Mark Shapiro. Brian was also an Army ROTC scholarship student as an undergrad at Princeton, fulfilling his commitment to the U.S. Army as a tank commander upon graduation.

Brian and his wife, Kris, reside in downtown Cleveland and have two sons, Billy and Brad. Brian was one of Dan and Catherine Barren's six children. His late father was a well-respected teacher and high school football coach for many years at Columbus Academy (where Brian graduated in 1985) and finished his coaching career as the inaugural Head Football Coach at Notre Dame Cathedral Latin (Hall of Fame Class of 2004). Brian serves as a board member for College Now Greater Cleveland, the Greater Cleveland Sports Commission, and the Rock & Roll Hall of Fame.



Paul Dolan hoists the 2016 American League Championship trophy on Oct. 19, 2016 at Rogers Centre in Toronto following Cleveland's ALCS Game 5 victory over the Blue Jays, which sent the Indians to the World Series

CLUB EXECUTIVES



MIKE CHERNOFF GENERAL MANAGER

Mike Chernoff enters his 18th season with the Cleveland Indians organization in 2021 and his sixth since being named as the 16th General Manager in team history on Oct. 6, 2015. He spent the previous five seasons as the club's Assistant General Manager after being elevated to the position in October 2010.

Chernoff was previously the Tribe's Director of Baseball Operations over four seasons from 2007-10 after spending the 2005-06 campaigns as the Assistant Director of Baseball Operations. His tenure with the organization started in June 2003 when he began an internship in Baseball Operations.

As General Manager, Mike works with President of Baseball Operations Chris Antonetti to lead all aspects of the club's baseball operations, including Major League operations, scouting and player acquisitions, player development and performance, research and development, and contract negotiations. Chernoff has helped lead a variety of strategic moves and organizational development initiatives that have impacted the Indians current Major League team and organizational culture, including the hiring of Terry Francona and numerous player acquisitions, multi-year contract negotiations, and scouting and development initiatives.

Mike played four years of varsity baseball as a middle infielder at Princeton University and served as captain of the team as a senior. He earned a degree in Economics with a certificate in finance from the Ivy League institution in June 2003.

Mike and his wife, Sarah, reside in Beachwood, Ohio with their sons, Brody and Owen, and daughter, Arielle. His father, Mark, is the Vice President of Programming at WFAN in New York City.

GENERAL M	ANAGERS OF THE C	LEVELAND INDIANS
1903-27 Ernest S. Barnard	1957-61 Fran	
1916-17Bob McRoy	1961-73Gab	pe Paul John Hart
1927-35Billy Evans	1973-85Phi	I Seghi Nov. 1, 2001 - Oct. 3, 2010
1935-41	Mar. 8, 1985 - Dec. 18, 1987	Oct. 4, 2010 - Oct. 5, 2015
1941-46 Roger Peckinpaugh		Chris Antonetti
1946-49Bill Veeck	Nov. 2, 1987 - Sept. 18, 1991Hank	Peters Oct. 6, 2015 - present
1950 -57Hank Greenberg	To the second se	Mike Chernoff

VICE PRESIDENTS, BUSINESS OPERATIONS



BOB DIBIASIO SENIOR VICE PRESIDENT, PUBLIC AFFAIRS

Bob DiBiasio is entering his 42nd season with the Indians and his 43rd in Major League Baseball in 2021. He started with Cleveland in 1979 as Assistant PR Director, was named Director of PR in 1980, and named Vice President of PR in 1988. The Lakewood, OH native was promoted to his current position in 2011. His lone season away from the Tribe was 1987 when he served as PR Director for the Atlanta Braves.

DiBiasio serves as President of Cleveland Indians Charities and is a member of the Board of Directors for the Cuyahoga County Public Library Foundation, the Bob Feller Act of Valor Foundation and Baseball Heritage Museum at League Park.

Bob is the host of the popular television show "Indians Alumni Roundtable," on *SportsTime Ohio*, as well as "Tribe Tales" – a where-are-they-now segment that airs pre-game every Sunday on the Indians Radio Network. He was the 1999 recipient of the prestigious Robert O. Fishel Award for Public Relations Excellence in Major League Baseball and was also inducted into the Lakewood High School Distinguished Alumni Hall of Fame in 1999. In 1986, DiBiasio was named Public Relations Director to *Sports Illustrated*'s Dream Team.

DiBiasio graduated from Lakewood High School in 1973. He earned degrees in journalism and education from Ohio Wesleyan University in 1977. While at Ohio Wesleyan, Bob was sports editor of the school paper "The Transcript"; the student Sports Information Director; and did color on OWU football and basketball broadcasts. DiBiasio also played one year of basketball and two years of baseball at OWU. In 1978 he earned his master's degree in Journalism from The Ohio State University and started a stint as Assistant Sports Editor of the Fremont (OH) News Messenger before joining the Indians.

Bob and his wife, Penny, reside in Solon, Ohio; they have two adult children, daughter, Julie (Matt), and son, Patrick (Liz).



ALEX KING SENIOR VICE PRESIDENT, MARKETING & STRATEGY

Alex King is entering his 11th season with the Cleveland Indians, while the 2021 campaign will mark his ninth leading marketing efforts for the organization.

In his current role, Alex oversees all aspects of Marketing, Service, and Strategy for the business side of the organization. Alex's focus areas are strategic communications, analytics and data-driven decision making, delivering a compelling fan experience, building long term brand equity, and fostering a culture of service excellence.

Prior to joining the Indians, Alex spent more than 10 years in marketing and branding, including each of the last five at Procter & Gamble. Alex received his undergraduate degree in Economics from the University of Dayton where he graduated cum laude and received his MBA from the University of Chicago with concentrations in Marketing and Finance.

Alex resides in Shaker Heights, Ohio with his wife, Kelly, and their daughters, Mallory and Lauren.



NEIL WEISS SENIOR VICE PRESIDENT, CHIEF INFORMATION OFFICER - INFORMATION SYSTEMS & BALLPARK **OPERATIONS**

Neil Weiss begins his ninth season with the Cleveland Indians after joining the organization in March of 2013.

In his current role, Weiss is responsible for all Baseball and Business technologies and is supported by an Information Systems Department consisting of Software/Application Development and Data Architecture, Infrastructure and Operations, Audio/Video Engineering

and End User support. In 2018 Weiss was given responsibility for Ballpark Operations, including Safety & Security, Facility Maintenance, Gameday Staff and relationships with City, County and Gateway District Leaders. He is a member of the Business Leadership team and also serves on advisory committees supporting Ticketing, Capital Projects, People Management and more.

Prior to joining the Indians organization, Neil served as Senior Vice President and Chief Information Officer at Jackson Family Wines in Sonoma, CA. His career for the fourteen years prior to JFW included retail-focused positions at Williams-Sonoma, Smith & Hawken and Gap Inc., as well as management consulting stints at KPMG and Andersen Consulting. Neil graduated in 1992 from the University of Colorado-Boulder with a BA in International Affairs.

Neil resides in Chagrin Falls, Ohio, with his wife, Laura, and two sons, Cole (Dennison, '23) and Hank (Washington University, '25). Neil also serves as a member of the Positive Coaching Alliance (PCA) Ohio Leadership Council and the OhioX Advisory Board.



TED BAUGH VICE PRESIDENT, CORPORATE PARTNERSHIPS & PREMIUM HOSPITALITY

Ted Baugh is entering his 13th season with the Cleveland Indians and second as Vice President, Corporate Partnerships & Premium Hospitality. Ted joined the organization prior to the 2009 season as Director of Corporate Partnerships, a role that has evolved over the course of his tenure to include oversight of the Premium Hospitality business (Suites & Premium Seating) in 2016 and the development of new revenue streams through innovation in 2019.

Baugh's team is responsible for generating revenue by cultivating and maintaining loyal relationships that enhance partners' connection to both the Cleveland Indians brand and

our community through innovative, measurable, and memorable platforms and services; those include naming rights, entitlements, ballpark digital and static signage, use of Indians logos and trademarks, suites, club spaces, contests and sweepstakes, and properties appearing on Indians.com, the club's social media platforms and the Cleveland Indians Radio Network.

Ted has over 25 years of radio, television and sports sponsorship sales and management experience in various markets across the Upper Midwest, Great Lakes and Northeast regions. Prior to joining the Indians, he served as National Account Manager for Learfield College Sports, facilitating sports marketing and sponsorship sales to prominent national brands and advertisers on behalf of more than 50 collegiate athletic partners.

Ted is a native Clevelander and proud graduate of both St. Edward High School and Miami University. He and his wife, Kristin, live in Avon Lake, Ohio with their children, Sam and Kate.



CURTIS DANBURG VICE PRESIDENT, COMMUNICATIONS & COMMUNITY OUTREACH

Curtis Danburg enters his 26th season with the Cleveland Indians.

In his current role as Vice President, Communications and Community Impact, Curtis oversees Corporate Communications, Baseball Information, Player Relations, Broadcasting, Digital Media, Photography, Historical Archives and Community Impact initiatives. He began his career with the organization, spending three years as an intern in the Indians Media Relations Department before becoming a full-time member of Media Relations in 1998. He transitioned in 2005 to lead Corporate Communications and Digital Media, areas still under

his direction. Danburg also spent seven seasons (2005-2011) overseeing Creative Services for the Indians before being promoted to a leadership role with the entire Communications division in 2011. He was elevated to his current role as a Senior Officer in January 2020.

A native of Mentor, OH, Curtis graduated from Bowling Green State University in 1996, majoring in Sport Management. He volunteered four years in the BGSU Sports Information Department and was co-chair of Sport Management Alliance for two years.

Curtis currently serves as a Board Member for Ohio Guidestone and Press Club of Cleveland, and is an Advisory Board Member for the Baseball Heritage Museum.

Curtis, his wife, Danielle, and their two children, Tyler and Hannah, reside in Fairview Park, OH.



RICH DORFFER VICE PRESIDENT, FINANCE & CHIEF FINANCIAL OFFICER

Rich Dorffer is entering his 22nd season with the Cleveland Indians and third as Vice President, Finance & Chief Financial Officer for the organization. Rich began his career with the Indians in May 1999 as the Manager of Corporate Reporting, Development & External Reporting and spent five years from 2013-17 as Senior Director, Planning, Analysis & Reporting before being promoted to Vice President, Finance.

As Vice President, Finance & CFO, Rich is responsible for overseeing and directing all financial-related matters of the Cleveland Indians in order to fulfill the Finance Department's mission statement, as well as the Company's Strategic Priorities, Organizational Purpose and Mission Statement. Additional responsibilities include fostering an environment where measurement and accountability are valued, providing business intelligence tools that allow staff to work smarter and more effectively in the pursuit of their respective departmental goals, as well as to improve overall franchise value. Rich is also the main liaison with Major League Baseball in regards to all financial reporting matters, administering the league-wide MLB Insurance program and overseeing workers' compensation for the organization.

Rich currently serves on the American Red Cross Board of the Northern Ohio Region. Rich initially joined the American Red Cross Blood Services Board and the Finance & Operations Committee in November 2010 and then the American Red Cross Blood Services Committee

Prior to joining the Indians, Rich was employed in the audit and assurance services group of PricewaterhouseCoopers, LLP from 1994-1999. A native of Northeast Ohio, Rich attended Dalton High School where his parents, Richard and Margaret, continue to live. The 1994 graduate of John Carroll University (BSBA in Accountancy) resides in Green, Ohio with his wife, Lana, her son, Jakob, and his three children, Alaina, Lacimarie and Luke.



JIM FOLK VICE PRESIDENT, BALLPARK IMPROVEMENTS

Jim Folk enters his 40th season in Major League Baseball and 30th with the Cleveland Indians. Folk joined the organization in June of 1992 as Director, Ballpark Operations and was elevated to Vice President, Ballpark Operations in November 2001; he will lead the next generation of ballpark improvements at Progressive Field after being named to his current position in December 2020.

As VP of Ballpark Improvements Jim is a program manager to assess, prioritize, and sequence short- and long-term facility enhancements that address major modernization activities at

Progressive Field. Jim was heavily involved in the design and construction activities of the ballpark, overseeing the 1993 final series at Cleveland Stadium and the 1994 opening at then Jacobs Field. He acted as a Project Manager for the Goodyear Spring Training/Player Development Complex and Ballpark, overseeing design and construction activities from 2007-2009.

With Cleveland, Jim has overseen Major League Baseball's All-Star game twice (1997 & 2019), three World Series (1995, 1997, and 2016), and a total of 49 Postseason home games at Progressive Field, along with the then Major League record of 455 consecutive sell-out games, with nearly sixty million fans walking through the gates. In addition, he has assisted Major League Baseball and/or the home club in the execution and supervision of All-Star Games in Chicago (1983 & 2003), Baltimore (1993), and Philadelphia (1996), and World Series in New York (2001 & 2009), Chicago (2005), and Detroit (2006).

The Naperville, IL native's career in baseball began in 1979 with the Chicago White Sox in 1979, spending five of his ten seasons as Assistant Director, Ballpark Operations (1984-88). From 1989-92, Jim was Director of Operations for the Florida Suncoast Dome (now Tropicana Field), where he was involved in the construction and opening of the dome in 1990.

Jim, who earned a degree from Loyola University of Chicago in 1984, is a member of the International Association of Venue Managers and Stadium Managers Association. He currently serves as Chairman of the USS Cleveland Legacy Foundation and on the Boards of Directors for the Bob Feller Act of Valor Foundation, Congregation of Saint Joseph Ministries, the Historic Gateway Neighborhood Corporation and the Downtown Cleveland Alliance.

Jim and his wife, Sue, reside in Westlake, Ohio and have two daughters, Kelly and Erin.



SARA LEHRKE VICE PRESIDENT, HUMAN RESOURCES & CHIEF DIVERSITY OFFICER

Sara Lehrke is currently in her 37th season with the Indians organization, her 11th as Vice President of Human Resources and Chief Diversity Officer.

Lehrke began her career with the Indians in 1985 as Administrative Assistant to the Vice President of Business. She has also worked in Ballpark Operations, Personnel and Benefits and was responsible for the creation of the Customer Service department for the Club.

As Vice President, Human Resources and Chief Diversity Officer, Lehrke is responsible for all aspects of employee recruitment, training, development and compensation for the organization. Her responsibilities include the coordination, delivery and compliance of all employee benefits, compensation and employee development. She also assists in the negotiations with various labor unions representing the employees of the Cleveland Indians. Sara's leadership role as Chief Diversity Officer led to the development and execution of an exemplary Diversity Plan that formed the foundation for more diverse business partnerships with the club, while celebrating the many different cultures of our team at Progressive Field.

Lehrke's determination and the company's investment in its employees have resulted in the club being honored as Northcoast 99 Award recipients in 10 of the last 12 years (2009, 2011-13, 2015-20). From 2009-14, the Indians organization was recognized as Best in Class for Workforce Diversity by the Commission on Economic Inclusion four times, as well as being named to the Commission 50 for advancing inclusion and achieving results. The Cleveland Museum of Natural History has recognized the club as part of their Wellness @ Work Awards, placing third in 2009 and first in 2010.

In May of 2018, Sara was recognized by Women In Sports and Entertainment as the WISE Women of Inspiration Recipient. In 2004, Sara was recognized by the YWCA as a "Woman of Excellence" Award winner. She is a 2007 Alumni of LeadDIVERSITY sponsored by The Diversity Center of Greater Cleveland and is a graduate of Leadership Cleveland's Class of 2012. Lehrke also serves on the Board of Directors for The Diversity Center of Northeast Ohio.

A native of Lakewood, Ohio, Lehrke currently resides in downtown Cleveland with her husband, Dale. Her daughter, Jessy, teaches first grade in the Cleveland area, while her son, Ben, works in Winston-Salem, NC.



TIM SALCER VICE PRESIDENT, SALES & SERVICE

Tim enters his seventh season with the Cleveland Indians after being named Vice President of Sales and Service in January 2017. In his present role, Tim is responsible for overseeing Season Tickets, Group Tickets, Corporate Partnerships, Premium Hospitality Suite Sales as well as Sales Service, Fan Services and Ticket Operations.

Salcer joined the Tribe in October 2014 as Senior Director of Ticket Sales & Service following a 14-year career with Chattem Inc. (National Consumer Product Goods Company) where he worked with top accounts including Walmart and Walgreens. Tim is a graduate of John

Carroll University and of Notre Dame Cathedral Latin High School (Chardon) as well St. Paschal Baylon Grade School (Highland Heights). He has coached high school and CYO Football, Basketball and Baseball at NDCL, Mentor Youth Football League and St. Paschal Baylon.

Tim grew up in Lyndhurst and currently resides in Highland Heights, Ohio. Tim's parents, Roland and Jane, lived in Lyndhurst for over 40 years. His late father, an East Cleveland native, was Captain of the Cleveland Heights Police Department, where he was the longest serving policeman in the history of the state of Ohio and second longest in the nation with 60 years on the job following his service in the tank corp during WWII.



KURT SCHLOSSVICE PRESIDENT, CONCESSIONS

Kurt Schloss is entering his 17th season with the Cleveland Indians and ninth as Vice President, Concessions. Schloss maintains oversight of all Merchandising, Corporate Purchasing, and Non-Gameday Events, as well as the organization's Food and Beverage business.

A retail and wholesale veteran of more than 17 years prior to joining the Indians, Kurt came to the club in August 2004 as the Director of Merchandising, overseeing all aspects of the Mall Store, Ballpark and Spring Training retail businesses. He held that position for two seasons before being elevated to Senior Director and taking on Corporate Purchasing for the team.

As Vice President, Concessions, Kurt is responsible for overseeing the development and implementation of the appropriate business plans while ensuring a focus on achieving organizational guiding commitments, strategic priorities and organizational financial objectives and strategies.

A native of the Akron area, Kurt attended Walsh Jesuit High School and is a graduate of Ohio State University with a BA in Organizational Communication. He resides in Bath, Ohio with his wife, Linda, and their three boys, Jack, Robert and Michael.



NICOLE SCHMIDT
VICE PRESIDENT,
BRAND. STRATEGY & ANALYTICS

Nicole Schmidt is in her eighth season with the Cleveland Indians organization.

In her current role, Nicole oversees the organization's efforts in brand marketing, strategic planning, innovation and business analytics. Her responsibilities include the annual brand campaign, media and promotion planning, market research and partnering to deliver data-driven analysis and project management to key business challenges across the organization.

Prior to joining the Indians, Nicole worked in strategy consulting at Monitor Group in

Chicago. She received her undergraduate degree in Marketing and Finance from the University of Iowa and an MBA from Northwestern University.



JOE ZNIDARSIC VICE PRESIDENT, GENERAL COUNSEL

Joe Znidarsic is in his 18th season as the club's Vice President, General Counsel. As the Indians senior legal counsel, Joe provides guidance and advice on all legal matters affecting the Indians, including contracts, regulatory matters, litigation and business planning.

Joe served as primary legal counsel for the Lawrence Dolan family in the acquisition of the Cleveland Indians franchise in 2000 and remained as the Indians' outside legal counsel until 2003 when he was promoted to his current position as chief legal counsel for the club. Joe played a significant role in the planning and creation of **SportsTime Ohio**, the Dolan

family-owned regional sports network, which commenced business in 2006 as the principal provider of Cleveland Indians baseball video programming. Joe also served as general counsel for SportsTime Ohio until December 2012 when the network was acquired by Fox Sports. More recently, he counseled Club ownership on its successful efforts to bring John Sherman into the Indians ownership group from 2016-19. Znidarsic remains a partner in the law firm of Thrasher, Dinsmore & Dolan, which he joined in 1977. Joe has developed significant experience counseling business clients in the areas of mergers, acquisition, governance, finance, income tax and estate planning and continues to provide services in those areas to the firm's clients today.

A native of the Cleveland area, Joe attended St. Joseph High School (now Villa Angela-St. Joseph), graduating from Bowling Green State University in 1973 and Case Western Reserve University Law School in 1976. Joe and his wife, Jill Ledin, live in Lake County. Joe serves as an active participant in many charities, local boards and business groups.

ASSISTANT GENERAL MANAGERS



CARTER HAWKINS ASST. GENERAL MANAGER

Carter Hawkins begins his 14th season with the Indians and fifth since being appointed Assistant General Manager in November of 2016. Carter began his tenure with the Indians in 2008 as the Advance Scouting Intern and progressed into a full-time role in Professional Scouting in 2009. In 2010, Carter became Assistant Director of Player Development, a role he filled for four seasons before moving into the role of Director of Player Development for the 2015 season.

Carter, along with fellow Assistant General Manager Matt Forman, assists Chris Antonetti and Mike Chernoff in all aspects of baseball operations, including player and staff procurement and development, negotiations, rules and administration, and player personnel decisions at

the Major and Minor League levels. Additionally in his role, Hawkins oversees the Indians Player Development Department, ensuring that the values and vision of the department align with those of the organization on the whole.

Carter graduated magna cum laude from Vanderbilt University in 2007 with a degree in Human and Organizational Development and was a four-year letter winner as a catcher for the Commodore baseball team. Carter and his wife, Lindsay, live in Rocky River, Ohio with their twins, Henry and Ivy.



MATT FORMAN ASST. GENERAL MANAGER

Matt Forman enters his ninth season with Cleveland and fifth since being named Assistant General Manager in 2016. Immediately prior to his promotion, Forman had served as the club's Director of Baseball Operations.

In his role as Assistant GM, Forman leads the organization's scouting departments (Amateur, Professional & International) and player acquisition processes. He also assists Chris Antonetti and Mike Chernoff in all facets of Baseball Operations, including contract negotiations and strategy, process implementation and innovation, and player personnel decisions at the Major and Minor League levels.

Forman's tenure with the Tribe began in January 2013. Prior to joining the Indians, Forman wrote for **Baseball America**. He graduated in 2011 from Northwestern University, where he earned degrees in Journalism and American History. Forman resides in Rocky River, Ohio with his wife, JoHanna, and their daughter, Olivia.



SKY ANDRECHECK ASST. GENERAL MANAGER

Sky Andrecheck enters his 12th season with the Indians organization and second after being named Assistant General Manager prior to the 2020 season. He was elevated to Vice President of Baseball Research and Development in 2019 after serving the previous three seasons (2016-18) as the club's Senior Director of Research and Development. Andrecheck's tenure with Cleveland began in May 2010 when he was hired as a Baseball Analyst to enhance the club's quantitative efforts in a wide variety of areas.

In his role, Sky assumes responsibility for the club's analytical systems across Baseball Operations, leading the club's analysts and data scientists, while bringing advanced quantitative and analytical research to the organization. He continues to serve as a resource

for personnel and strategy decisions throughout Baseball Operations, including both Pro and Amateur Scouting, Player Development and Major League Advance Scouting.

A Chicago-area native, Andrecheck holds both a bachelor's and a master's degree in Statistics from the University of Illinois. Before joining the Indians, he worked as a statistician at Mathematica Policy Research in Washington, DC. Sky also wrote for several online baseball outlets, including **Baseball Analysts** and **Sl.com**. He and his wife, Sarah, reside in Shaker Heights, Ohio with their daughter, Adeline.

VICE PRESIDENTS. BASEBALL OPERATIONS



ERIC BINDER VICE PRESIDENT, BASEBALL OPERATIONS

Eric Binder begins his ninth season with the Indians and third as Vice President of Baseball Operations. Binder began his tenure with Cleveland in 2013 as the Advance Scouting Intern, progressing into a full-time role in Player Development the following year. In 2017, Binder transitioned into Baseball Operations serving as the director of the department the next two seasons

As Vice President, Baseball Operations, Eric leads the Baseball Operations group in support of Cleveland's Major League staff, Player Development staff, and Scouting departments. His leadership in implementation of process and analysis focuses day-to-day with the Major League coaching staff and Performance areas, while additionally leading the development

and implementation of pitching philosophies and programs throughout the organization.

Eric joined the Indians after a two-year Minor League pitching career from 2012-13, most notably with the St. Louis Cardinals organization. He grew up in Burr Ridge, IL and attended Northwestern University, later graduating from Trinity University in 2010 with a degree in Economics. He resides in downtown Cleveland.



JOSH GIBSON VICE PRESIDENT, LEARNING & DEVELOPMENT

Josh Gibson enters his fourth season as a member of the Cleveland Indians organization in 2020 and first as Vice President of Learning & Development. In his role, Josh focuses on researching, developing, and implementing initiatives consistent with the strategy of baseball operations, while serving as a resource for staff members across the organization to support their development.

Prior to joining the Indians, Josh served as a team development consultant in both professional baseball and college football. Most recently, Josh worked for three seasons

with the Philadelphia Eagles, functioning as the Director of Team Development and Assistant Chief of Staff. Before moving to Philadelphia, Josh spent six years with the University of Oregon football program where he focused on recruiting, operations and player development.

A San Francisco Bay Area native. Josh earned his Business degree from the University of Oregon. Josh is currently finishing a master's degree in Organizational Dynamics from the University of Pennsylvania. Josh lives in Rocky River, Ohio with his wife. Holly, and son, Torrey.



PAUL GILLISPIE VICE PRESIDENT, INTERNATIONAL SCOUTING

Paul Gillispie begins his 15th season with the Indians organization and second since being elevated to Vice President of International Scouting. He spent the previous three seasons (2017-19) as Senior Director of International Scouting. In his present role, Gillispie oversees all aspects of International Scouting, including both Latin America and the Pacific Rim, while leading the evaluation, information-gathering and process implementation efforts for the acquisition of international, amateur and professional players.

Gillispie spent two years (2015-16) as the club's Director of Pro Scouting after serving for six years as Assistant Director of Scouting from 2009-14. Paul's tenure with the Indians started in November 2006 when he began an internship in Baseball Operations and he later

went on to become an Area Scout for Georgia, South Carolina and Northern Florida.

Paul graduated from the University of Virginia with a degree in American Politics. He played for the Cavaliers baseball team and was team captain for the 2003-04 season. He is a member of the Buck O'Neil Professional Scouts and Coaches Association. Originally from Danville, VA, Paul resides in downtown Cleveland.



BRAD GRANTVICE PRESIDENT, BASEBALL OPERATIONS STRATEGY & ADMINISTRATION

Brad Grant is the Vice President of Baseball Operations – Strategy & Administration for the Cleveland Indians. In his role, Brad assists the Baseball Operations department in all initiatives, including the coordination of capital projects and strategy in the areas of resource prioritization, allocation, and baseball facility operations.

A 31-year veteran with the Indians, Brad spent 2007-2017 as the Director of Amateur Scouting where he managed all elements of Cleveland's selection process during the MLB Drafts. He was part of a team responsible for the development and application of an evidence-based

player selection process that sought to reduce bias and emotion in a highly advocacy-based environment.

Brad continues to assist in the club's scouting and player acquisition areas and now serves as a bridge between baseball and business operations.

Brad resides in Rocky River, Ohio with his wife, Kate, who is a Vice President at WME|IMG. They have a daughter, Margaret, and a son, Will. His father, Ron Grant, recently retired from University School where he served as the Director of Physical Education and Athletic Director for over 40 years.



JAMES HARRIS VICE PRESIDENT, PLAYER DEVELOPMENT

James Harris begins his fifth season with the Indians and second as Vice President of Player Development after joining the organization as Director of Player Development in December of 2016.

In his current role, Harris oversees all aspects of the Indians farm system, including the organization's four minor league affiliates and three Summer League teams. Harris leads the continued improvement and implementation of Player Development philosophies, programs and systems, while directing staffing and personnel decisions for the department. It is the goal of the Indians Player Development System to fully develop the whole athlete, while providing each player and staff member with practical development tools and resources.

Prior to joining the Indians, James was a Special Assistant to Baseball Operations with the Pittsburgh Pirates and spent time as Chief of Staff for the Philadelphia Eagles and the University of Oregon. During his 22-year career in sports, he has also spent time with the University of Nebraska, Arizona State University, San Francisco 49ers and Athletes' Performance (EXOS).

James graduated from the University of Nebraska in 2000 with a degree in Human Resources and Family Sciences, has a master's degree in Nutrition and Exercise Science from Nebraska, is a Registered Dietitian (RD), and studied Leadership at the University of Oregon.

A Los Angeles area native, James and his wife, Kimberly, have two daughters, Kamryn and Keliah.



JAY HENNESSEY VICE PRESIDENT, BASEBALL LEARNING & DEVELOPMENT

Jay Hennessey is entering his fourth season with the Cleveland Indians as Vice President of Learning and Development for Baseball Operations, a role introduced to the organization in 2018. In this role, Jay serves as a resource for leaders at all levels to continuously improve through leadership development and learning management initiatives.

Prior to joining the Indians, Jay served 25 years in the United States Navy. He finished his career serving as the Commander of the Naval Special Warfare Center, overseeing the selection, training, and qualification for all Navy SEALS, before retiring as a Captain.

A Connecticut native, Jay earned a Bachelor of Arts degree from Villanova University, a Master's of Business and Administration from San Diego State University and a Master's of Arts degree in National Security and Strategic Studies from the U.S. Naval War College.

Jay and his wife, Jessica, reside in Westlake, Ohio with their four children.



VICTOR WANG VICE PRESIDENT, PLAYER ACQUISITIONS

Victor Wang enters his 13th season with the Indians and second since being named Vice President of Player Acquisitions. In his current role, Victor oversees all phases of the organization's professional scouting efforts, manages the Professional Scouting Staff, provides player evaluations, and fulfills a variety of other responsibilities within the Baseball Operations Department.

Victor previously served in Pro Scouting roles as Assistant Director from 2013-16 and as Director from 2017-19. He joined the Cleveland organization in a full-time capacity in June 2012 as a Baseball Operations Assistant after spending the previous three summers as a Baseball Operations & Analytics Intern. Prior to joining the Indians, Victor wrote for the Hardball Times.

Victor grew up in Bloomington, Minnesota and later graduated from Northwestern University in June 2012 with a BA in Economics. He currently resides in downtown Cleveland.



WENDY HOPPEL DIRECTOR, BASEBALL ADMINISTRATION

Wendy Hoppel begins her 38th season in the Indians Baseball Operations department and her 21st season as the club's Director of Baseball Administration.

As Director of Baseball Administration, Wendy oversees all facets of the organization's administrative support, concentrating in the areas of Minor League player contracts and financial administration. Specifically, she manages the budgets for the Major League club and the Tribe's Player Development System, as well as the contract tenders/payroll of the minor league domestic and foreign players. In addition, she coordinates all of the travel and living arrangements among minor league clubs and the organization's 200+ minor league players during spring training and the regular season; processes the working visas for the

club's foreign-born players; and coordinates and administers the Major League Baseball College Scholarship plan for former and current Cleveland Indians players.

Wendy's tenure with the club began in June of 1984 when she was hired as an assistant to the Farm & Scouting Director. Hoppel earned a degree in Applied Business from Bowling Green State University after graduating from Bowling Green Senior High School.

Wendy resides in Lakewood, Ohio with her daughter, Grace.



KEITH WOOLNER PRINCIPAL DATA SCIENTIST, BASEBALL ANALYTICS

Keith Woolner enters his 15th season in Baseball Analytics with Cleveland, having joined the Indians organization in 2007. In his role, he drives innovative research to improve the organization's in-game strategy, player forecasting and acquisition decisions through the use of technology, data management, machine learning and statistical analysis.

Prior to joining the Indians, Keith was Director of Research & Development at Baseball Prospectus for 10 years. He has co-authored 10 books, including several editions of the Baseball Prospectus annual and the award-winning Baseball Between The Numbers. Keith

is the inventor of VORP (Value Over Replacement Player), a well-known sabermetric statistic. He worked in the software industry for 15 years before joining the Indians, including stints at Oracle and SAS Institute.

He holds dual bachelor's degrees in Mathematics with Computer Science and Management Science from the Massachusetts Institute of Technology (M.I.T.), and a master's degree in Management Science & Engineering from Stanford University.



SCOTT BARNSBY DIRECTOR, AMATEUR SCOUTING

Scott Barnsby begins his 22nd season as a member of the Indians organization and fourth as Director of Amateur Scouting after spending each of the previous three years as Assistant Scouting Director under Brad Grant.

Barnsby came to Cleveland in 2000 and assisted with advance scouting operations for two years before serving as an Area Scout in Kentucky, Tennessee and Mississippi from 2002-06. From 2007-11, he operated as the club's Regional Crosschecker in the midwest and southeast territories before advancing to National Crosschecker from 2012-14.

A native of Torrington, Connecticut, Barnsby was selected by the Los Angeles Dodgers in the 1998 June draft out of the University of Massachusetts-Amherst. The right-hander tossed a no-hitter for the Minutemen in the 1998 Baseball Beanpot game played at Boston's Fenway Park, a 1-0 victory over Harvard.

Scott currently resides in Huntsville, Alabama with his wife, Kristen, and their sons, Andrew and Matthew.



ALEX MERBERG DIRECTOR, BASEBALL OPERATIONS

Alex Merberg begins his seventh season with the Indians and third as Director of Baseball Operations after spending the previous two campaigns as Assistant Director of Baseball Operations. Alex began his tenure with the Indians in 2015 as a Baseball Operations & Analytics intern and progressed into a full-time role in Baseball Operations in 2016.

In his current role, Merberg joins Eric Binder in leading the internal Baseball Operations group. Alex's specific focus is leading a cross-functional Development and Analysis team, geared towards supporting all departments with applied analysis, the development of evidence and research-based tools, resources, and processes, an facilitating analysis of baseball philosophies. Alex collaborates closely with the organization's Development & Scouting

groups, Research & Development, Baseball Systems Development, and Baseball Tech. In addition, he supports Major League Operations, in particular overseeing the Advance Scouting process.

Alex graduated in 2015 from Tufts University, from which he earned a degree in Economics. He is from Weston, Connecticut, and resides in downtown Cleveland.



ALEX ECKELMAN DIRECTOR, HITTING DEVELOPMENT

Alex Eckelman begins his 12th season with the Indians and his second as Director of Hitting Development after spending the previous four years in the role of Assistant Director of Player Development. Eckelman originally joined the Indians organization in 2010 as an Advance Scouting Intern, transitioning into the roles of Assistant Director, Pro Scouting in 2011 and Advance Scouting Coordinator after that, handling analysis and Major League advance reports on upcoming opponents.

In his current role, Alex assists with the leadership of the club's Hitting Development staff and the design and creation of programs, policies and curriculums implemented throughout Cleveland's system, while managing the information and resources to support. He also

oversees the hitting aspects of player plan origination for position players in collaboration with coaches, coordinators and other front office staff members.

Alex, 46, played professional baseball for nine years (1997-2005) in the Houston and St. Louis organizations, including parts of three seasons at Triple-A. Following his playing career, he coached in the Astros system in 2007. Alex graduated from The Ohio State University, where he played varsity baseball (1994-97) and was elected to the Varsity "O" Hall of Fame in 2006 in a class that included Eddie George. He concluded his minor league career with a .274 (706-2578) avg. in 804 games.

Alex resides in Broadview Heights, Ohio and has two children, Mason and Samantha.




ANDREW BAHNERT ASSISTANT DIRECTOR, PLAYER DEVELOPMENT

Andrew Bahnert begins his third season with the Indians as an Assistant Director of Player Development after joining the organization in April of 2019. He is responsible for guiding process implementation and protocols for high-performance domains across the Indians Player Development System, including sport science, nutrition, mental performance, strength and conditioning, and medical services.

Prior to coming to Cleveland, Bahnert spent a decade (2009-19) working for the Australian Football League in sport science, and strength and conditioning. He began with two seasons on staff for the Adelaide Crows FC as a Training Services Assistant and Physical Performance Analyst before moving on to the Greater Western Sydney Giants FC where he served as a

Performance and Conditioning Analyst, and a Senior Athletic Performance Specialist for parts of eight seasons.

Andrew was raised in Adelaide and attended the University of South Australia, graduating with a Bachelor of Applied Science (Human Movement & Health Studies) in 2008 and an Honours degree in Exercise Physiology in 2009. He currently resides in Cleveland.



CODY BUCKEL ASSISTANT DIRECTOR, PITCHING DEVELOPMENT

Cody Buckel [byu-KELL] begins his third season with the Indians and second as Assistant Director of Player Development after being named to the position in January of 2020. In his present role. Buckel helps drive the integration of pitching technology and data collection with individual goal creation processes and developmental action plans across the Indians Player Development System, while also supplying pitching educational content to staff and players.

Prior to joining the Indians, Cody spent the 2018 season with the Seattle Mariners as an Organizational Pitching Coach following retirement from his playing career.

Cody grew up in Simi Valley, California and was drafted by the Texas Rangers in the second round of the 2010 June draft out of Royal High School. The right-handed pitcher went on to go 24-31 with a 4.03 ERA (393.0 IP, 315 H, 199R/176ER, 425 SO) across 131 games/61 starts and eight minor league seasons for Texas (2010-16) and Los Angeles-AL (2017). Buckel also made 12 appearances for Melbourne in the Australian Baseball League during the 2014 campaign.

Cody currently resides in Scottsdale, Arizona.



ROB CERFOLIO ASSISTANT DIRECTOR, PLAYER DEVELOPMENT

Rob Cerfolio begins his seventh season with the Indians and second as an Assistant Director of Player Development. Cerfolio spent the previous four seasons as an Assistant in both Amateur Scouting (2016-18) and Player Development (2019), while his career with Cleveland began as an intern in Baseball Operations and Player Development during the 2015 campaign.

In his present capacity, Rob supports the continued improvement and implementation of Player Development philosophies, programs and systems, while also helping to drive day-to-day implementation of process and analysis for the Minor League coaching staff and Performance areas.

A native of Birmingham, Alabama, Rob graduated from Yale University in 2014 with a Bachelor of Arts in Medicine. He played three seasons on the Bulldogs varsity baseball team and was selected by the Los Angeles Dodgers in the 33rd round of the 2013 June draft. He currently resides in downtown Cleveland.



RICHARD CONWAY ASSISTANT DIRECTOR, INTERNATIONAL SCOUTING

Richard Conway enters his sixth season with the Cleveland Indians and third since being named as an Assistant Director of International Scouting. In his present role, Richard's responsibilities include coordinating the department's process implementation and information-gathering efforts. He originally joined the organization as an intern in December of 2015, later advancing to Assistant and Coordinator roles within International Operations in 2017 and 2018, respectively.

Conway's career has included work with the Dominican Prospect League in parts of both 2012 and 2015, as well as a video and player development internship at the New York Yankees Dominican academy in 2013.

The Toronto native graduated from the University of Calgary in May of 2012 with a B.S. in Biochemistry, spending the subsequent summer working in the lab at Boston's Beth Israel Deaconess Medical Center. He then went on to earn his MBA/MS in Sport Management from the University of Massachusetts-Amherst in May 2015. Conway currently resides in downtown Cleveland.



CHRIS GALEASSISTANT DIRECTOR, INTERNATIONAL SCOUTING

Chris Gale begins his eighth full season with the Cleveland Indians and third since being elevated to Assistant Director of International Scouting. Gale's responsibilities have an expanded emphasis on International Scouting processes, in addition to staff development and engagement initiatives. Additionally, Chris continues to contribute to the club's Professional and Amateur Scouting efforts with player assessments and advance work. He joined the Indians organization in November of 2013, spending his first three seasons as a Professional Scout. After adding International Scouting responsibilities during the 2016 campaign, Gale served as an International Crosschecker from 2017-18.

Gale spent five years with the Baltimore Orioles organization, beginning as a Baseball Operations intern in 2009 before serving as an area scout for four years from 2010-13.

A right-handed pitcher, Chris was originally drafted out of high school by the Pittsburgh Pirates in the 30th round of the 2000 June draft, but did not sign. The Durham, New Hampshire product went on to play four years at the University of Virginia, graduating in 2004 with a degree in Anthropology, before playing four more years of independent league baseball. His father, Rich, spent nine years in the Majors as a player and coach. Chris and his wife, Ally, reside in Cleveland.



NATE FREIMAN ASSISTANT DIRECTOR, PLAYER DEVELOPMENT

Nate Freiman begins his third season with the Indians and first as Assistant Director, Player Development: Hitting. He served as Assistant Director of Baseball Operations in 2020 after joining the organization as a Baseball Operations Assistant in January of 2019. In his new role, Nate will aid in managing and facilitating player plans, aggregating and analyzing of performance team information, and supporting programming of the Cleveland Indians Hitting Philosophy, Principles, and services for players and staff throughout the organization.

Prior to joining Cleveland's front office, Nate played in nine professional seasons from 2009-17 with the San Diego, Oakland, Boston and Washington organizations, in addition to time spent with the Atlantic and Mexican Leagues, after being selected by the Padres in the

eighth round of the 2009 June draft. The first baseman combined to appear in 116 Major League games for the Athletics during the 2013-14 campaigns.

Freiman, who grew up in the Boston area, was originally selected by the Texas Rangers in the 28th round of the 2008 June draft, but returned to Duke University to complete his degree in 2009. Nate and his wife, Amanda, reside in Phoenix, Arizona with sons, Will and Charlie, and daughter, Ella.



SAM GILLER ASSISTANT DIRECTOR, BASEBALL OPERATIONS

Sam Giller begins his fifth full season with the Cleveland Indians and third since being named Assistant Director of Baseball Operations. In his current capacity, Sam maintains leadership responsibilities of the club's internal Baseball Operations group, including the department's Fellowship program. He also provides support in the areas of arbitration and player analysis within Baseball Operations.

Giller originally came to Cleveland as a Baseball Operations intern in November of 2016, later becoming a Baseball Operations Assistant prior to the 2018 campaign. His career began with a Baseball Operations internship with the Los Angeles Angels in 2015, followed by a year with Major League Baseball's Labor Relations Department.

Sam graduated in 2010 with a degree in Economics from Kenyon College (Gambier, OH), where he also spent four years as a left-handed pitcher on the baseball team. The New York City native worked for the Charles River Associates consulting firm from 2011-15. He currently resides in downtown Cleveland.



WILL LANDESS ASSISTANT DIRECTOR, BASEBALL DEVELOPMENT

Will Landess begins his fourth season with the Indians in 2020 and second as Assistant Director of Baseball Development after previously working as a Baseball Operations intern during the 2016-17 campaigns. In his present capacity, Landess helps facilitate software development through collaboration with the club's Baseball Information Systems group, while also supporting the Baseball Operations group in areas such as salary arbitration and player analysis.

Previously, Will spent parts of five years with Bain & Company in various consulting capacities, in addition to completing an externship with Major League Baseball's Labor Relations Department in 2015.

Will grew up in Dallas, Texas and earned his Bachelor in Commerce from the University of Virginia in 2012; he went on to complete his MBA at Northwestern University in 2017. He currently resides in Bay Village, Ohio with his wife, Leigh.



CLINT LONGENECKER ASSISTANT DIRECTOR, AMATEUR SCOUTING

Clint Longenecker begins his seventh season with the Indians and fourth as Assistant Director of Amateur Scouting. Longenecker joined the club in November of 2014 as an Amateur Scouting Assistant before transitioning to a Coordinator role for 2016-17.

In his current capacity, Clint assists Amateur Scouting Director Scott Barnsby with all facets of draft preparation, leading day-to-day operations of the club's scouting personnel with respect to processes and people management. Prior to joining the Indians, Clint spent parts of two years as an Assistant Editor for Baseball America, leading that publication's amateur draft coverage.

The Toledo, Ohio native graduated from Palm Beach Atlantic University with a Bachelor of Science in Marketing in 2010 and went on to earn his MBA from Rollins College in 2013. He currently resides in downtown Cleveland.



KEVIN TENENBAUMASSISTANT DIRECTOR, BASEBALL RESEARCH & DEVELOPMENT

Kevin Tenenbaum enters his fourth season with the Indians organization as the Assistant Director of Baseball Research and Development. In his present role, Kevin supports and assists the Baseball Operations department in advancing knowledge of the game through quantitative data analysis. He also provides recommendations for a variety of Baseball Operations decisions in areas including both Pro and Amateur Scouting, Player Development and Major League Advance Scouting.

After growing up outside Washington D.C., Tenenbaum received a bachelor's degree in Mathematical Sciences from Middlebury (VT) College. He spent three seasons with the Baltimore Orioles before joining the Indians, and he has published his work in the Hardball Times Baseball Annual and presented research at the SABR Analytics Conference. Kevin resides in Cleveland.



AGUSTIN RIVERO MAJOR LEAGUE INTERPRETER

Agustin Rivero begins his third full season with the Cleveland Indians after joining the organization as Major League Interpreter in April 2019.

Rivero's responsibilities have an expanded emphasis on assisting the coaching staff and front office personnel with all Spanish-speaking players on the 40-man roster, as well as those in Major League camp during Spring Training. He splits time between on-field duties during the season and front office initiatives during the offseason. Agustin was also a member of the host staff for the 2019 MLB All Start Game for live translation support and logistics.

Rivero was an international free agent signee out of Venezuela in 2005 by the New York Yankees. After a shortened career in the Minor Leagues, Rivero lived in Europe before later returning to the US to complete his undergrad studies, majoring in Economics and a Masters Degree in Public Administration from Columbia University in New York City. Prior to joining the Cleveland organization, Rivero worked at the 2014 Brazil World Cup and for the U.S. Olympic Team at the Rio 2016 Olympics. The San Cristobal, Venezuela native resides in Cleveland, Ohio.

SPECIAL ASSISTANTS TO BASEBALL OPERATIONS



Steve Lubratich

Special Assistant to President of Baseball Operations/GM

- Lubratich enters his 20th season with the Indians and seventh as a Special Assistant after spending the previous two years as Director of Pro Scouting
- He joined the Indians after serving as the Assistant General Manager for the Detroit Tigers from 1996-2001
- Lubratich was a NCAA Division II All-American shortstop at the University of California-Riverside in 1977
- Joined the Padres organization in 1985 as a player/coach before managing from 1988-91 in the team's system
- He and his wife, Deborah, reside in Lee, NH: they have two adult children, Brandt and Natalie, and one grandson



Dave Malpass

Special Assistant to President of Baseball Operations/GM

- · Malpass is set to begin his 21st year with the Indians organization and his 29th season in professional baseball • Spent eight years serving in various roles and capacities for the Montreal Expos before joining Cleveland in 2000
- Played four years of collegiate baseball and graduated from Northwest Nazarene University in Nampa, ID before attending graduate school, and beginning his coaching career at Washington State University
- · Resides in Huntington Beach, CA with wife, Terri, and their two children, Brady and Blakely



Don Poplin

Special Assistant to President of Baseball Operations/GM

- Poplin begins his 29th year in professional baseball and his 20th season with the Indians organization
 - Prior to joining the Tribe, Poplin served as an Amateur Scout for Seattle (seven years) and Atlanta (two years)
- He and his wife. Teresa, have two sons. Chase and Alex
- · Currently resides in Norwood, NC



Tom Wiedenbauer

Special Assistant to President of Baseball Operations/GM

- · Wiedenbauer enters his 11th season with the Indians and fourth as a Special Assistant
- Served as organization's Field Coordinator in 2011 and again from 2013-17...joined Major League club in 2012 as first base and baserunning coach
- Prior to joining Cleveland, spent 35 years with Houston Astros organization
- Selected by Houston in 7th round of 1976 draft and had eight-year minor league career · Resides in Ormond Beach, FL with his wife, Ellen...couple has three children, Christie, Tom Jr. and John



Tim Belcher

Special Assistant to Baseball Operations

- Belcher enters his 20th season with the Indians and his 18th as a Special Assistant, a role he held from 2002-09 and resumed in 2012
- The Sparta, Ohio native served as the team's Major League Pitching Coach from 2010-11
- Compiled a Major League record of 146-140 with a 4.16 ERA over a 14-year career with seven MLB teams,
- winning the Sporting News N.L. Rookie Pitcher of the Year honors in 1988 with the World Champion LA Dodgers · All-American pitcher at Mount Vernon (OH) Nazarene University in 1983 prior to being drafted



Travis Hafner

Special Assistant to Baseball Operations

- · Hafner returns for his seventh season as a Special Assistant after a 12-year career in the Majors, 10 of which came with the Tribe
- · Originally drafted by Texas in the 31st round in 1996 and was traded to Cleveland at the end of the 2002 season
- Hafner hit .278 overall as a member of the Indians and sits at eighth all-time in franchise history with 200 HR
- All-time franchise leader in home runs and RBI at the DH position...His 110 RBI in 2006 stands as the singleseason record for Tribe DH's
- · He and his wife, Amy, have three sons



John Mirabelli

Special Assistant to Baseball Operations

- · Mirabelli enters his 22nd season with the Cleveland Indians organization, his 32nd in MLB
- Has held multiple leadership roles within the club's scouting operations, joining Cleveland in 2000 as Director of Scouting before serving as Asst. GM from 2002-10 & Senior Director, Scouting Operations from 2011-2020; Spent parts of 10 seasons in scouting roles with the Detroit Tigers, serving as an Area Scout from 1990-96, South East Supervisor in 1997 & National Crosschecker from 1998-99; Detroit's Scout of the Year in 96' & 97'
- Played college baseball at NC State; returned to the Wolf Pack as Pitching Coach/Recruiting Coord., 1985-90 John and his wife. Mirella, have two children. Tina & Tommy.



Dr. Charles Maher

Senior Advisor, Sport & Performance Psychology

- · Licensed psychologist enters his 26th season with Cleveland; provides guidance about the mental & emotional development and performance enhancement of all players at the Major & Minor League levels, while also conducting psychological assessments of player prospects for the draft and contributing to the GRIT assessment process Directs the club's Mental Performance & Employee Assistance Programs, also providing talent acquisition assessment and professional development of Indians staff in Baseball & Business Operations
- · Has worked with the Chicago White Sox, New York Yankees, Cleveland Cavaliers & Browns, among other teams
- Is a Professor Emeritus of Psychology at Rutgers; he is married with two adult children & three grandchildren

BEHIND THE SCENES



MIKE SEGHI, DIRECTOR OF TEAM TRAVEL

Mike Seghi begins his 48th season as the Tribe's Director of Team Travel. Mike's career with the ball club began in September of 1974 after he graduated from the University of Cincinnati in 1973 with a degree in Education.

Mike coordinates all of the Major League club's travel plans during spring training, the regular season and Postseason. His 48-year run as a club travel director is the longest such tenure in Major League Baseball today.

He served as Traveling Secretary for the Major League Baseball All-Star teams that toured Japan in 1990 & 1992 and was the winner of the Frank Gibbons/Steve Olin Good Guy Award in 1981.

Mike and his wife, Patty, reside in Rocky River, Ohio and have two daughters, Brittany and Michelle. Mike's father, Phil, was the Tribe's General Manager from 1973-85.



TONY AMATO, HOME CLUBHOUSE & EQUIPMENT MANAGER

Tony Amato begins his 19th season as the Tribe's Home Clubhouse and Equipment Manager.

Amato worked in the home clubhouse as an assistant to the clubhouse manager for 15 seasons from 1988-2002, starting under Cy Buynak in Cleveland Stadium. He got his start with the Tribe by winning the last WWWE/Sun Newspapers BatBoy Essay Contest in 1988 and spent that season as a ball and bat boy. Along with working home games in the Indians clubhouse, Tony taught physical education to developmentally handicapped students at Our Lady of Angels/St. Joseph's for three years from 1999-2002.

The Normandy High School graduate earned a Bachelor's degree in Marketing and a Master's degree in Sports Administration from Cleveland State University in 1997. Tony is long-time fan of the Cleveland Browns, manages a small stable of harness racehorses and resides in Broadview Heights, Ohio with his wife, Jackie.



WILLIE JENKS, VISITING CLUBHOUSE MANAGER

Willie Jenks begins his 15th season as the Progressive Field Visiting Clubhouse Manager. In 2008, he was honored as the MLB Visiting Clubhouse Manager of the Year.

Jenks also works in the Home Clubhouse during Spring Training, assisting Tony Amato in Goodyear, AZ prior to heading north to prepare the Visiting Clubhouse. Willie served as a head Equipment Manager in each of the first three World Baseball Classic tournaments for the Netherlands (2006), Team Venezuela (2009) and Team USA (2013).

Jenks, who began working in the Visiting Clubhouse during the 1996 season, is a native of Brecksville, OH and graduated from Holy Name High School and the University of Akron.

Willie resides in Brecksville, Ohio with his wife, Danielle, and their daughter, Hannah.



BRANDON BILLER, ASSISTANT HOME CLUBHOUSE & EQUIPMENT MANAGER

Brandon Biller begins his fourth season as Assistant Home Clubhouse and Equipment Manager and 12th overall with the Cleveland Indians organization.

Brandon's career with the Indians began in 2010 as an intern for Visiting Clubhouse Manager, Willie Jenks. After spending the 2011 International League campaign with the Columbus Clippers, Cleveland's Triple-A affiliate, Biller joined the Indians home clubhouse staff for the balance of that season and served as a clubhouse attendant under Tony Amato through 2017. Prior to his tenure in Cleveland, Brandon worked closely with the Men's Hockey and Baseball programs at

Bowling Green State University.

The Fremont, Ohio native and Fremont Ross High School graduate earned a Bachelor of Science degree in Sport Management with an emphasis on Sports Enterprise from BGSU in 2009. Brandon enjoys spending time outdoors alongside his wife, Kellie, son, Eric, and daughter, Elizabeth, with whom he resides in North Olmsted, Ohio.



BOB CHESTER, DIRECTOR, VIDEO OPERATIONS

Bob Chester begins his 26th season as Director of Video Operations with the Cleveland Indians organization as he enters his 36th year in professional sports.

Chester and his staff are responsible for providing all aspects of video related services pertaining to player development - specifically, self-scout, advanced scouting analysis, the draft, medical service videos and all minor league affiliate video.

Bob began his career in professional sports as a video director for the Cleveland Browns, producing the Emmy-nominated Browns Insider and Bill Belichick shows. Bob's previous experience includes teaching Electronic News Gathering and Post Production Editing classes at LCCC and managing local origination programming for TCI. Bob helped pioneer the formulation of the Professional

Baseball Video Coordinators Association and was elected by his peers as their President for two consecutive years.

He and his wife, Lynn, reside in Medina, Ohio. They have three children and four granddaughters.



FRANK VELOTTA, ASSISTANT DIRECTOR, VIDEO **OPERATIONS**

Frank Velotta begins his 27th season with the Cleveland Indians. As Assistant Director of Video Operations, Frank supports the organization with a variety of responsibilities in video, technology and data gathering. He works alongside players, coaches and front office personnel, providing assistance with Major League advance scouting and self-scout analysis. His role also includes providing video and data support to Strength & Conditioning, the Medical Services team, and across the club's Player Development System.

Velotta was an intern for the Baseball Video Operations Dept. in 1995 before becoming a fulltime associate in 1996. He graduated from Cleveland State University in 1996 where he earned his Bachelor's degree in Communications, specializing in audio/video production. He has had the privilege of working alongside Director, Bob Chester, for over two decades.

Frank resides in Middleburg Heights, Ohio with his wife, Angel, daughter, Josephine, and son, Frank.



BART SWAIN, DIRECTOR, BASEBALL INFORMATION & PLAYER RELATIONS

Bart Swain begins his 30th season with the Indians and his 27th campaign in his present capacity as the Director of Baseball Information. He serves as the club's primary contact for all baseball PR initiatives, overseeing aspects of media services and player relations, in addition to the production of game day information and baseball research.

The 51-year-old native of Elvria. Ohio first joined the Indians in 1992 and spent the Tribe's final two seasons at Cleveland Stadium as an intern in the Media Relations Department. He joined the Indians in a full-time capacity in 1994 and became the Director of Media Relations the following season. Bart received the 2016 Robert O. Fishel Award for Public Relations Excellence.

Swain graduated from Elvria High School in 1988 and from Ohio University in 1992 with a degree in business. He resides in Rocky River, Ohio with his wife. Carrie, and their three children, Joe, Luke and Livia. His dad, Mike, played basketball and baseball for the Ohio State University from 1966-68. Bart will serve as Indians team captain for VeloSano Bike to Cure for an eighth consecutive year in 2021, having raised more than \$1M during the first seven years of the event.



COURT BERRY-TRIPP, DIRECTOR, COMMUNICATIONS & PLAYER RELATIONS

Court Berry-Tripp begins his 15th season in MLB and 10th with the Indians after joining the Communications Dept. in January 2012. In his present role, Court supports the development and implementation of the club's integrated communications strategy across all areas, including both baseball and business communications, as well as broadcasting, social media and digital platforms. Additionally he assists with oversight of player/family relations and the staff's internship program.

Prior to coming to Cleveland, Court spent four seasons with the Texas Rangers Baseball Media Relations Dept. from 2008-11, assisting with the club's World Series appearances in 2010 and

2011. His career started in 2007 as an intern in the Minnesota Twins Baseball Communications Dept., which included a five-week stint at the team's Dominican academy in Boca Chica.

Court graduated from Miami University in 2005 with a business degree and also earned an MBA in Professional Sports Management from San Diego State University in 2007. He grew up in the Detroit suburb of Rochester, Michigan and currently resides in Rocky River, Ohio with his wife, Becca, and their daughters, James and Logan.



TOM HAMILTON INDIANS RADIO

Tom, the "Voice of the Indians," will enter his 32nd season of calling Cleveland Indians baseball games on the radio in 2021. In his 31 seasons since 1990, Hamilton has called all 94 postseason games the Indians have played over that span, including three World Series' (1995, 1997, 2016). His 31-year tenure, along with Rick Manning, is the second-longest in club history next to his former partner, Herb Score (34 years, 1964-97).

Hamilton is joined in the booth by Jim Rosenhaus, providing action and commentary for all 162 regular season games and 15 spring training contests on Newsradio WTAM 1100, 100.7FM WMMS and the Indians Radio Network.

Tom came to the Indians after spending three seasons as a broadcaster for the AAA Columbus Clippers (1987-89), then the top farm club of the New York Yankees. Previously, Tom worked in Milwaukee, Appleton, Watertown and Shell Lake, Wisconsin.

Some of his broadcasting credits include University of Wisconsin football games, University of Colorado basketball games, the Appleton Foxes Minor League baseball games and work for ABC radio. He is a seven-time recipient of the Ohio Sportscaster of the Year Award (1997, 2000, 2001, 2004, 2006, 2013, 2016). The Press Club of Cleveland inducted Tom into its Journalism Hall of Fame in November 2015. Tom also called Big Ten Conference basketball on television for 25 years. In honor of his 20th season with the Indians, Tom was given the Cleveland Association of Broadcasters Hall of Fame Award for 2009.

Hamilton is a native of Waterloo, Wisconsin. He resides in Avon Lake, Ohio with his wife, Wendy. The Hamilton's have four children: two boys, Nicholas and Bradley, and two girls, Kelsey and Katie. Both Nick and Brad played baseball for and graduated from Kent State University.



JIM ROSENHAUS INDIANS RADIO

2021 marks the 15th season for Jim as part of the Cleveland Indians radio broadcast team and his 10th teaming with Tom Hamilton on every game broadcast. During his time with the Tribe, Jim has also served as the host of Indians Warm Up and Tribe Talk on the Indians Radio Network. Jim also provides webcasts (Indians.com) for most spring training games not available on the Indians Radio Network. For the last nine seasons he has also served as the Indians team correspondent for MLB Network.

Rosenhaus joined the Indians prior to the 2007 season after spending 11 years as the play- by-play voice of then Indians AAA affiliate, the Buffalo Bisons. Jim started his

professional baseball broadcasting career with the Tribe's long-time Single A affiliate in Kinston, NC. In addition to his baseball broadcasting work, Rosenhaus spent 11 years as the voice of the University of Buffalo men's basketball team.

In the baseball offseason, Jim has worked various televised events for SportsTime Ohio, including college and high school basketball, OHSAA football state playoffs and college and high school volleyball.

On July 24, 2011, Jim was inducted into the Buffalo Baseball Hall of Fame, along with former Indians catcher, Tony Pena.

Jim resides in Bay Village, Ohio with his wife, Carole, and sons, Nathan and Cole.

2021 INDIANS RADIO NETWORK

Station	City AM Frequ	ency	Station	City AM Frequ	uency	Station	City FM Frequency	uency
WTAM – AM	Cleveland	1100	WMVO – AM	Mount Vernon	1300	WTOH-FM	Columbus	98.9
WAKR – AM	Akron	1590	WLEC - AM	Sandusky	1450	WJER – FM	Dover	100.9
WFUN – AM	Ashtabula	970	WSPD - AM	Toledo	1370	WFIN-FM	Findley	95.5
			WBTC - AM	Uhrichsville	1540	WFOB-FM	Fostoria	105.7
WBLL – AM	Bellefontaine	1390	WKBN – AM	Youngstown	570	WWSR - FM	Lima	93.1
WHBC – AM	Canton	1480	WRIE – AM	Erie. PA	1260	WMAN – FM	Mansfield	98.3
WJER - AM	Dover	1450		- '		WJAW - FM	McConnelsville	100.9
WEOL - AM	Elyria	930	Station	City FM Frequ		-WMVO – FM	Mount Vernon	100.9
WFIN – AM	Findley	1330	WMMS- FM	Cleveland	100.7	WLKR - FM	Norwalk	95.3
			WTAM-FM	Cleveland	106.9	WLEC-FM	Sandusky	93.5
WFOB – AM	Fostoria	1430	WBNV – FM	Barnesville	93.5	WSPD-FM	Toledo	92.9
WKSN – AM	Jamestown, NY	′ 1340	WBLL – FM	Bellefontaine	106.9	WBTC - FM	Uhrichsville	101.9
WMAN - AM	Mansfield	1400	WBNO – FM	Bryan	100.9	WQKT – FM	Wooster	104.5
WMRN – AM	Marion	1490	WQEL – FM	Bucyrus	92.7	WJSA-FM	Erie, PA	96.3

PERSONNEL

TRIBE BROADCASTERS



RICK MANNING BALLY SPORTS GREAT LAKES

The former Tribe center fielder returns for his 32nd season as color commentator for Indians baseball telecasts on Bally Sports Great Lakes and on WKYC-TV. Rick's tenure with the club began in 1990 and his 31-year tenure is the secondlongest in franchise history (alongside Tom Hamilton).

"Arch", 66, began his professional baseball career with the Cleveland Indians as the first-round selection (2nd overall) in the 1972 June draft out of LaSalle High School in Niagara Falls, NY. The first 8 1/2 years of his 13-year Major League career were spent in Cleveland (1975-1983),

where he won a Gold Glove in 1976 for his fielding prowess. Manning was also selected as the BBWAA "Good Guy" award winner for the 1980 season and caught the final out in Len Barker's 1981 perfect game. He later played with the Milwaukee Brewers from 1983-87 before ending his 13-year career with a career batting mark of .257 (1349-5248) in 1555 games.

Rick and his wife, Sue, reside in Scottsdale, Arizona. He has two children, Kyle and Jessica, and eight grandchildren.



MATT UNDERWOOD BALLY SPORTS GREAT LAKES

Matt begins his 22nd season as a broadcaster for the Cleveland Indians, while 2021 will mark his 15th year in the TV booth calling play-by-play with partner Rick Manning. He spent seven seasons (2000-06) as a member of the Tribe radio broadcast team and 13 years as host of Indians Warm Up, the pregame show heard on the Cleveland Indians Radio Network.

Matt began his career with local ABC affiliate WEWS-TV5, where he spent 17 years and served as the station's sports director from 1997-1999. Underwood has called play-by-play action for the OHSAA football playoffs as well as NCAA football on then SportsTime Ohio.

The Ashland, OH native graduated from Baldwin-Wallace College in 1990. He is a member of both the Ashland County Sports Hall of Fame and the Baldwin-Wallace Radio Hall of Fame. In 2013, Underwood received the Alumni Merit Award from B-W and the Distinguished Alumni Award from Ashland High School. Matt has helped raise money for numerous charitable organizations including Cleveland Indians Charities, Team Focus, Ashland County Cancer Association and The Sophia Underwood Memorial Scholarship.

He currently resides in Avon Lake, Ohio with his wife, Shelley. They have two children, Max and Devan.



ANDRE KNOTT **BALLY SPORTS GREAT LAKES**

Andre begins his seventh season as a reporter for all Cleveland Indians telecasts on Bally Sports Great Lakes.

Knott has contributed to Bally Sports Great Lakes's coverage over the past several years in various capacities, from covering high school football and the Cleveland Browns to hosting Drennan Live. Previously, he was the Browns Radio Network sideline reporter for six years,

2004-10, and has also been seen and heard covering Cleveland sports on WKNR and WEWS and still has a working partnership with Newsradio WTAM 1100. He also records a weekly podcast for Scene Magazine.

Andre and his wife. Jennifer, reside in Wadsworth. Ohio with their children, Isabella and AJ, He is a graduate of Akron St. Vincent-St. Mary High School and Kent State University. He was an All-Ohio running back and four-time letter winner in baseball at St Vincent-St. Mary, earning SVSM Hall of Fame induction honors in 2018.

Front Office Directory

EXECU	ITIVE	OFFICE
-------	-------	---------------

	
	Owner/Chairman/Chief Executive Officer
	President, Baseball Operations
Brian Barren	President, Business Operations
Mike Chernoff	
Carter Hawkins	Assistant General Manager
Matt Forman	Assistant General Manager
Sky Andrecheck	Assistant General Manager
Bob DiBiasio	Senior Vice President, Public Affairs
Alex King	
Neil Weiss	Senior Vice President, Technology & Chief Information Officer
	Vice President, Corporate Partnerships & Premium Hospitality
	Vice President, Baseball Operations
Curtis Danburg	Vice President, Communications & Community Impact
Rich Dorffer	Vice President, Finance & Chief Financial Officer
Josh Gibson	Vice President, Learning & Development
	Vice President, International Scouting
	Vice President, Baseball Operations, Strategy & Administration
James Harris	Vice President, Player Development
	Vice President, Baseball Learning & Development
Sara Lehrke	Vice President, Human Resources & Chief Diversity Officer
Tim Salcer	Vice President, Sales & Service
Kurt Schloss	Vice President, Concessions
	Vice President, Medical Services
Victor Wang	Vice President, Player Acquisitions
Joe Znidarsic	Vice President, General Counsel
Max Kosman	Deputy Counsel

RACERALL ODERATIONS

BASE	BALL OPERATIONS
Mike Seahi	
	Principal Data Scientist, Baseball Analytics
Alex Eckelman	
Patrick Cherveny	Sports Scientist
Jonathan Freeston	Sports Scientist
Andrew Bahnert	
	Assistant Director, Player Development
Rob Cerfolio	Assistant Director, Player Development
Nate Freiman	Assistant Director, Player Development
Stephen Osterer	Assistant Director, Player Development
	Assistant Director, International Scouting
	Assistant Director, International Scouting
	Assistant Director, Baseball Operations
	Assistant Director, Baseball Development
	Assistant Director, Amateur Scouting
Kevin Tenenbaum	Assistant Director, Baseball Research & Development
Alex DeMoyaA	Assistant Director, Latin American Scouting & Player Development
	Education & Language Coordinator
	Player Development Coordinator
	Assistant, Amateur Scouting
	Assistant Manager, International Operations
	Analyst, Baseball Research & Development
Cristina Almonte	Administrative Assistant, Dominican Republic

	Senior Advisor to the President & GM, Sport & Performance Psychology
	Performance Coach Performance Coach
Steve Luhratich	Special Assistant to President of Baseball Operations/GM
Dave Malpass	
Don Poplin	
Tom Wiedenbauer	Special Assistant to President of Baseball Operations/GM
Travis Hafner	Special Assistant to Baseball Operations
John Mirabelli	Special Assistant to Baseball Operations
Johnny Goryl	
Minnie Mendoza	Advisor, Latin American Operations
Travis Fryman	Special Assistant to Player Development, Infield
	BALLPARK OPERATIONS
Jerry Crabb	Senior Director, Ballpark Operations
Seth Cooper	Senior Director, Facility Operations
	Head Groundskeeper
David Panagai	Manager, Ballpark Operations Manager, Safety, Policy & Training
Tyler Cochran	Manager, Safety, Policy & Training Manager, Ballpark Operations
Andrew Finn	Manager, Banpark OperationsManager, Event Security Operations
	Assistant Groundskeeper
Rvan Emch.	
Mike Hoagland	
	Supervisor, Security
James Coyne	Supervisor, Security
Sue Lasecki	Supervisor, Security
	Supervisor, Security
Mark Moore	Supervisor, Security
Tom Simmons	Supervisor, Security
Iori Reynolds	
Jeraid Rostocii	BRAND MANAGEMENT
lacan Wiedemann	Director, Brand Management
	Senior Manager, Advertising & Promotions
Christopher Hart	
Nicola Studzanski	
Dan Ringen	Analyst, Diana & Imovation Analyst, Innovation
	BUSINESS OPERATIONS
Dru Kosik	Executive Assistant, Ownership & Business Operations
Kim Scott	Executive Assistant, Business Operations
	COMMUNICATIONS
	Director, Baseball Information & Player Relations
Court Berry-Tripp	Director, Communications & Player Relations
	Manager, Communications
Dan Mendlik	Team Photographer
Jeremy Feador	
Megan Ganser	Coordinator, Player Engagement & Family Relations
Olivia Lavelle	
Iom Hamilton	Play-by-Play Announcer
Jim Rosenhaus	
Danny Faratar	COMMUNITY IMPACT
Pohosos Kodysh	
Nete Janea	Executive Director, Cleveland Indians Charities
	Manager, Youth Baseball Development
42 Classian A. Ladiana	

	MERCHANDISING
Karen Foy	Director, Merchandising
	Director, Non-Gameday Events
	Senior Merchandise Buye
	Purchasing Coordinator
Michael Rohrhach	
	Assistant Manager, Progressive Field Team Shop
	Retail Buyer
Aaron Roone	
Scott Lilly	
Katie Larsen	Buyer, Merchandising
Meghan Miles	Assistant Manager, Ballpark Retai
COR	PORATE PARTNERSHIPS & PREMIUM HOSPITALITY
	Senior Director, Corporate Partnerships & Premium Hospitality
Kevin Murnhy	
	Senior Sales Manager, Corporate Partnerships & Premium Hospitality
Joe Sullivan	Manager Cornorate Partnershins & Premium Hospitality
Bridget Sullivan	
Julie Weaver	Senior Service Manager, Corporate Partnerships & Premium Hospitality
	Senior Service Representative, Corporate Partnerships & Premium Hospitality
	Senior Service Representative, Corporate Partnerships & Premium Hospitality
	Senior Service Representative, Corporate Partnerships & Premium Hospitality
Kimberly Gordon	Service Representative, Corporate Partnerships & Premium Hospitality
Matt Johnson	Senior Business Analyst, Corporate Partnerships & Premium Hospitality
	Account Executive, Corporate Partnerships & Premium Hospitality
	FINANCE
	Assistant Director, Planning, Analysis & Reporting
	Manager, Payroll Accounting & Services
	Senior Staff Accountant
	Senior Accountant, Payrol
Regina Simmons	
Donna Stasiowski	
	Analyst Finance
	Analyst, Finance
Eric Gebeke	GOODYEAR OPERATIONS
Eric Gebeke	GOODYEAR OPERATIONS
Fletcher Wilkes	
Fletcher Wilkes	GOODYEAR OPERATIONSManager, Home Clubhouse
Fletcher Wilkes	GOODYEAR OPERATIONS Manager, Home Clubhouse Assistant Manager, Home Clubhouse Goodyear Facility Managel HUMAN RESOURCES
Fletcher Wilkes	GOODYEAR OPERATIONS Manager, Home Clubhouse Assistant Manager, Home Clubhouse Goodyear Facility Manage
Filetcher Wilkes	GOODYEAR OPERATIONS Manager, Home Clubhouse Assistant Manager, Home Clubhouse Goodyear Facility Manager HUMAN RESOURCES Director, Human Resources Operations Director, Talent Acquisitior Manager, Organizational Developmen
Fletcher Wilkes	GOODYEAR OPERATIONS Manager, Home Clubhouse Goodyear Facility Manager HUMAN RESOURCES Director, Human Resources Operations Director, Talent Acquisition Manager, Organizational Developmen Manager, Talent Developmen
Fletcher Wilkes	GOODYEAR OPERATIONS Manager, Home Clubhouse Assistant Manager, Home Clubhouse Goodyear Facility Managel HUMAN RESOURCES Director, Human Resources Operations Director, Talent Acquisition Manager, Talent Developmen Manager, Talent Developmen Coordinator, Benefits
Fric Gebeke	GOODYEAR OPERATIONS Manager, Home Clubhouse Goodyear Facility Manage HUMAN RESOURCES Director, Human Resources Operations Director, Talent Acquisition Manager, Organizational Developmen Manager, Talent Developmen

INI	FORMATION SYSTEMS
Matt Tagliaferri	Senior Director, Software Development & Support
Whitney Kuszmaul	
Kevin Dean	Manager, End User Support
Al Fisher	Senior Network Support Analyst
	Network Support Analyst
Matt Peters	Manager, Baseball Back End Development

	Infrastructure & Security Architect
	Front End Developer, Baseball Systems
Corey Brunstetter	Full Stack Developer, Baseball Systems
	Full Stack Developer, Business Systems
Michael Halverson	Back End Developer, Baseball Systems
Don Crislip	Manager, Baseball Front End Development
Andrew Hickerson	Network Analyst
Michael Ramirez	AV Engineer
	End User Support Specialist
	End User Support Specialist
Kyle Weikart	Game Day Engineer
Katie Shea	
LIVE EX	(PERIENCE
	Director, Live Experience
Nick Gambone	Assistant Director, Creative Production
Tara Hewit	Assistant Director, Content & Entertainment Strategy
	Manager, Live Experience
	Manager, 3D Animation
Nikki Sim	Project Manager, Live Experience
Kaylaa Kollar	Manager, Live Experience
Dan Kilday	Marager, video i roduction
Achley Trucken	
Tracy Na	Coordinator Live Events & Experiences
Ctova Ashury	
Miko Zawistowski	Video Producer & 2D Animator Content Producer & Designer
SERVICE	
Anne Keegan Osborne	Director, Service Excellence
CTDATECY & RII	ISINESS ANALYTICS
Christy Corfias	Director, Strategy & Dusiness Analytics
Tye Brown	Strategy Manager
Tye Brown Patrick Fischetti	Strategy ManagerManager, Business Analytics
Tye BrownPatrick Fischetti	Strategy ManagerManager, Business AnalyticsStrategy Analyst
Tye Brown Patrick Fischetti Brady Brown Jack Eckman	Strategy Manager Manager, Business Analytics Strategy Analyst Strategy Analyst
Tye Brown Patrick Fischetti Brady Brown Jack Eckman Urs Fischer	Strategy Manager Manager, Business Analytics Strategy Analyst Strategy Analyst Analyst, Business Analytics
Tye Brown Patrick Fischetti Brady Brown Jack Eckman Urs Fischer	Strategy Manager Manager, Business Analytics Strategy Analyst Strategy Analyst
Tye Brown Patrick Fischetti Brady Brown Jack Eckman Urs Fischer Molly Giglia	Strategy Manager Manager, Business Analytics Strategy Analyst Strategy Analyst Analyst, Business Analytics Analyst, Business Analytics
Tye Brown Patrick Fischetti Brady Brown Jack Eckman Urs Fischer Molly Giglia	Strategy Manager Manager, Business Analytics Strategy Analyst Strategy Analyst Strategy Analyst Analyst, Business Analytics Analyst, Business Analytics ES & SERVICES
Tye Brown Patrick Fischetti Brady Brown Jack Eckman Urs Fischer Molly Giglia TICKET SALI	Strategy Manager Manager, Business Analytics Strategy Analyst Strategy Analyst Analyst, Business Analytics Analyst, Business Analytics Analyst, Business Analytics Services Senior Director, Ticket Sales & Service
Tye Brown Patrick Fischetti Brady Brown Jack Eckman. Urs Fischer Molly Giglia TICKET SALI Angel Jefferson. Jeff Wallace	Strategy Manager Manager, Business Analytics Strategy Analyst Strategy Analyst Analyst, Business Analytics Analyst, Business Analytics Senior Director, Ticket Sales & Service Director, Ticket Sales
Tye Brown Patrick Fischetti Brady Brown Jack Eckman Urs Fischer Molly Giglia TICKET SALI Angel Jefferson Jeff Wallace Jackie Plys	Strategy Manager Manager, Business Analytics Strategy Analyst Strategy Analyst Analyst, Business Analytics Analyst, Business Analytics Analyst, Business Analytics Senior Director, Ticket Sales & Service Director, Ticket Sales Assistant Director, Ticket Sales
Tye Brown Patrick Fischetti Brady Brown Jack Eckman Urs Fischer Molly Giglia TICKET SALI Angel Jefferson. Jeff Wallace Jackie Plys. Jeff Stocker.	Strategy Manager Manager, Business Analytics Strategy Analyst Strategy Analyst Analyst, Business Analytics Analyst, Business Analytics Analyst, Business Analytics Senior Director, Ticket Sales & Service Director, Ticket Sales Assistant Director, Ticket Sales Assistant Director, Ticket Sales Assistant Director, Ticket Sales
Tye Brown Patrick Fischetti Brady Brown Jack Eckman Urs Fischer Molly Giglia TICKET SALI Angel Jefferson Jeff Wallace Jackie Plys Jeff Stocker John Bowers	Strategy Manager Manager, Business Analytics Strategy Analyst Strategy Analyst Analyst, Business Analytics Analyst, Business Analytics Analyst, Business Analytics Service Director, Ticket Sales & Service Director, Ticket Sales Assistant Director, Ticket Sales Assistant Director, Ticket Sales Manager, Ticket Partnerships
Tye Brown Patrick Fischetti Brady Brown Jack Eckman. Urs Fischer Molly Giglia TICKET SALI Angel Jefferson. Jeff Wallace Jackie Plys. Jeff Stocker. John Bowers Estee Arend	Strategy Manager Manager, Business Analytics Strategy Analyst Strategy Analyst Analyst, Business Analytics Analyst, Business Analytics Analyst, Business Analytics Senior Director, Ticket Sales & Service Director, Ticket Sales Assistant Director, Ticket Sales Assistant Director, Ticket Sales Manager, Ticket Partnerships Manager, Fan Services
Tye Brown Patrick Fischetti Brady Brown Jack Eckman. Urs Fischer Molly Giglia TICKET SALI Angel Jefferson. Jeff Wallace Jackie Plys. Jeff Stocker. John Bowers Estee Arend Hank Winters	Strategy Manager Manager, Business Analytics Strategy Analyst Strategy Analyst Analyst, Business Analytics Analyst, Business Analytics Analyst, Business Analytics Senior Director, Ticket Sales & Service Director, Ticket Sales Assistant Director, Ticket Sales Assistant Director, Ticket Sales Manager, Ticket Partnerships Manager, Fan Services Manager, Ticket Services
Tye Brown Patrick Fischetti Brady Brown Jack Eckman Urs Fischer Molly Giglia TICKET SALI Angel Jefferson Jeff Wallace Jackie Plys Jeff Stocker John Bowers Estee Arend Hank Winters Ashley Madison.	Strategy Manager Manager, Business Analytics Strategy Analyst Strategy Analyst Analyst, Business Analytics Analyst, Business Analytics Analyst, Business Analytics ES & SERVICES Senior Director, Ticket Sales & Service Director, Ticket Sales Assistant Director, Ticket Sales Assistant Director, Ticket Sales Manager, Ticket Partnerships Manager, Ticket Partnerships Manager, Ticket Services Manager, Ticket Services Senior Account Executive
Tye Brown Patrick Fischetti Brady Brown Jack Eckman Urs Fischer Molly Giglia TICKET SALI Angel Jefferson Jeff Wallace Jackie Plys Jeff Stocker John Bowers Estee Arend Hank Winters Ashley Madison Kori Hammond	Strategy Manager Manager, Business Analytics Strategy Analyst Strategy Analyst Analyst, Business Analytics Analyst, Business Analytics Analyst, Business Analytics Ses Service Director, Ticket Sales & Service Director, Ticket Sales Assistant Director, Ticket Sales Assistant Director, Ticket Sales Manager, Ticket Partnerships Manager, Fan Services Manager, Ticket Services Senior Account Executive Account Executive
Tye Brown Patrick Fischetti Brady Brown Jack Eckman Urs Fischer Molly Giglia TICKET SALI Angel Jefferson Jeff Wallace Jackie Plys Jeff Stocker John Bowers Estee Arend Hank Winters Ashley Madison Kori Hammond Hurst Talbott	Strategy Manager Manager, Business Analytics Strategy Analyst Strategy Analyst Analyst, Business Analytics Analyst, Business Analytics Analyst, Business Analytics Senior Director, Ticket Sales & Service Director, Ticket Sales Assistant Director, Ticket Sales Assistant Director, Ticket Sales Assistant Director, Ticket Sales Manager, Ticket Partnerships Manager, Fan Services Manager, Ticket Services Senior Account Executive Account Executive Account Executive
Tye Brown Patrick Fischetti Brady Brown Jack Eckman. Urs Fischer Molly Giglia TICKET SALI Angel Jefferson. Jeff Wallace Jackie Plys. Jeff Stocker. John Bowers Estee Arend Hank Winters Ashley Madison. Kori Hammond Hurst Talbott Courtney Fallon	Strategy Manager Manager, Business Analytics Strategy Analyst Strategy Analyst Analyst, Business Analytics Analyst, Business Analytics Analyst, Business Analytics Analyst, Business Analytics Senior Director, Ticket Sales & Service Director, Ticket Sales Assistant Director, Ticket Sales Assistant Director, Ticket Sales Assistant Director, Ticket Sales Manager, Ticket Partnerships Manager, Ticket Services Manager, Ticket Services Senior Account Executive Account Executive Account Executive Manager, Events & Experiences
Tye Brown Patrick Fischetti Brady Brown Jack Eckman. Urs Fischer Molly Giglia TICKET SALI Angel Jefferson. Jeff Wallace Jackie Plys. Jeff Stocker. John Bowers Estee Arend Hank Winters Ashley Madison. Kori Hammond Hurst Talbott Courtney Fallon Kassi Schlund	Strategy Manager Manager, Business Analytics Strategy Analyst Strategy Analyst Analyst, Business Analytics Analyst, Business Analytics Analyst, Business Analytics Senior Director, Ticket Sales & Service Director, Ticket Sales Assistant Director, Ticket Sales Assistant Director, Ticket Sales Assistant Director, Ticket Sales Assistant Director, Ticket Sales Manager, Ticket Partnerships Manager, Ticket Services Senior Account Executive Account Executive Account Executive Account Executive Service Representative, Events & Experiences
Tye Brown Patrick Fischetti Brady Brown Jack Eckman Urs Fischer Molly Giglia TICKET SALI Angel Jefferson Jeff Wallace Jackie Plys Jeff Stocker John Bowers Estee Arend Hank Winters Ashley Madison Kori Hammond Hurst Talbott Courtney Fallon Kassi Schlund Bridgette Seip	Strategy Manager Manager, Business Analytics Strategy Analyst Strategy Analyst Analyst, Business Analytics Analyst, Business Analytics Analyst, Business Analytics Analyst, Business Analytics Senior Director, Ticket Sales & Service Director, Ticket Sales Assistant Director, Ticket Sales Assistant Director, Ticket Sales Manager, Ticket Partnerships Manager, Ticket Partnerships Manager, Ticket Services Manager, Ticket Services Senior Account Executive Account Executive Manager, Events & Experiences Service Representative, Events & Experiences Service Representative, Events & Experiences
Tye Brown Patrick Fischetti Brady Brown Jack Eckman Urs Fischer Molly Giglia TICKET SALI Angel Jefferson Jeff Wallace Jackie Plys Jeff Stocker John Bowers Estee Arend Hank Winters Ashley Madison Kori Hammond Hurst Talbott Courtney Fallon Kassi Schlund Bridgette Seip Diana Foster	Strategy Manager Manager, Business Analytics Strategy Analyst Strategy Analyst Analyst, Business Analytics Analyst, Business Analytics Analyst, Business Analytics Analyst, Business Analytics Senior Director, Ticket Sales & Service Director, Ticket Sales Assistant Director, Ticket Sales Assistant Director, Ticket Sales Manager, Ticket Partnerships Manager, Ticket Partnerships Manager, Ticket Services Senior Account Executive Account Executive Account Executive Manager, Events & Experiences Service Representative, Events & Experiences Service Representative, Events & Experiences Service Representative, Events & Experiences Senior Client Service Specialist
Tye Brown Patrick Fischetti Brady Brown Jack Eckman. Urs Fischer Molly Giglia TICKET SALI Angel Jefferson. Jeff Wallace Jackie Plys. Jeff Stocker. John Bowers Estee Arend Hank Winters. Ashley Madison. Kori Hammond Hurst Talbott Courtney Fallon Kassi Schlund Bridgette Seip Diana Foster Alex Gibbons.	Strategy Manager Manager, Business Analytics Strategy Analyst Strategy Analyst Strategy Analyst Analyst, Business Analytics Analyst, Business Analytics Analyst, Business Analytics Analyst, Business Analytics Senior Director, Ticket Sales & Service Director, Ticket Sales Assistant Director, Ticket Sales Assistant Director, Ticket Sales Assistant Director, Ticket Sales Assistant Director, Ticket Sales Manager, Ticket Partnerships Manager, Ticket Services Senior Account Executive Account Executive Account Executive Account Executive Service Representative, Events & Experiences
Tye Brown Patrick Fischetti Brady Brown Jack Eckman. Urs Fischer Molly Giglia TICKET SALI Angel Jefferson. Jeff Wallace Jackie Plys. Jeff Stocker. John Bowers Estee Arend Hank Winters Ashley Madison. Kori Hammond Hurst Talbott Courtney Fallon Kassi Schlund Bridgette Seip Diana Foster Alex Gibbons. Kady Gies	Strategy Manager Manager, Business Analytics Strategy Analyst Strategy Analyst Analyst, Business Analytics Senior Director, Ticket Sales & Service Director, Ticket Sales Assistant Director, Ticket Sales Assistant Director, Ticket Sales Assistant Director, Ticket Sales Manager, Ticket Partnerships Manager, Ticket Partnerships Manager, Ticket Services Senior Account Executive Account Executive Account Executive Account Executive Service Representative, Events & Experiences Service Representative, Events & Experiences Service Representative, Events & Experiences Service Representative, Fan Services Coordinator, Fan Services Coordinator, Fan Services
Tye Brown Patrick Fischetti Brady Brown Jack Eckman Urs Fischer Molly Giglia TICKET SALI Angel Jefferson Jeff Wallace Jackie Plys Jeff Stocker John Bowers Estee Arend Hank Winters Ashley Madison Kori Hammond Hurst Talbott Courtney Fallon Kassi Schlund Bridgette Seip Diana Foster Alex Gibbons Kady Gies Brent Cartwright	Strategy Manager Manager, Business Analytics Strategy Analyst Strategy Analyst Analyst, Business Analytics Senior Director, Ticket Sales & Service Director, Ticket Sales Assistant Director, Ticket Sales Assistant Director, Ticket Sales Manager, Ticket Partnerships Manager, Fan Services Manager, Ticket Services Senior Account Executive Account Executive Account Executive Manager, Events & Experiences Service Representative, Events & Experiences Coordinator, Fan Services Coordinator, Fan Services Coordinator, Fan Services
Tye Brown Patrick Fischetti Brady Brown Jack Eckman Urs Fischer Molly Giglia TICKET SALI Angel Jefferson Jeff Wallace Jackie Plys Jeff Stocker John Bowers Estee Arend Hank Winters Ashley Madison Kori Hammond Hurst Talbott Courtney Fallon Kassi Schlund Bridgette Seip Diana Foster Alex Gibbons Kady Gies Brent Cartwright Kevin Kiss	Strategy Manager Manager, Business Analytics Strategy Analyst Strategy Analyst Analyst, Business Analytics Senior Director, Ticket Sales & Service Director, Ticket Sales Assistant Director, Ticket Sales Assistant Director, Ticket Sales Manager, Ticket Partnerships Manager, Fan Services Manager, Ticket Services Senior Account Executive Account Executive Account Executive Account Executive Service Representative, Events & Experiences Service Representative, Events & Experiences Service Representative, Events & Experiences Senior Client Service Specialist Coordinator, Fan Services Coordinator, Fan Services Coordinator, Season Service Client Service Specialist
Tye Brown Patrick Fischetti Brady Brown Jack Eckman. Urs Fischer Molly Giglia TICKET SALI Angel Jefferson. Jeff Wallace Jackie Plys. Jeff Stocker. John Bowers Estee Arend Hank Winters Ashley Madison. Kori Hammond Hurst Talbott Courtney Fallon Kassi Schlund Bridgette Seip Diana Foster Alex Gibbons Kady Gies Brent Cartwright Kevin Kiss Graham Johnson.	Strategy Manager Manager, Business Analytics Strategy Analyst Strategy Analyst Analyst, Business Analytics Senior Director, Ticket Sales & Service Director, Ticket Sales Assistant Director, Ticket Sales Assistant Director, Ticket Sales Assistant Director, Ticket Sales Manager, Ticket Partnerships Manager, Ticket Partnerships Manager, Ticket Services Senior Account Executive Account Executive Account Executive Account Executive Service Representative, Events & Experiences Service Representative, Events & Experiences Service Representative, Events & Experiences Coordinator, Fan Services Coordinator, Fan Services Coordinator, Fan Services Coordinator, Fan Services Coordinator, Season Service Client Service Specialist Client Service Specialist
Tye Brown Patrick Fischetti Brady Brown Jack Eckman Urs Fischer Molly Giglia TICKET SALI Angel Jefferson Jeff Wallace Jackie Plys Jeff Stocker John Bowers Estee Arend Hank Winters Ashley Madison Kori Hammond Hurst Talbott Courtney Fallon Kassi Schlund Bridgette Seip Diana Foster Alex Gibbons Kady Gies Brent Cartwright Kevin Kiss Graham Johnson Matt St. John	Strategy Manager Manager, Business Analytics Strategy Analyst Strategy Analyst Analyst, Business Analytics Senior Director, Ticket Sales & Service Director, Ticket Sales Assistant Director, Ticket Sales Assistant Director, Ticket Sales Manager, Ticket Partnerships Manager, Fan Services Senior Account Executive Account Executive Account Executive Account Executive Account Executive Service Representative, Events & Experiences Service Representative, Events & Experiences Service Representative, Events & Experiences Coordinator, Fan Services Coordinator, Season Service Client Service Specialist Client Service Specialist Client Service Specialist
Tye Brown Patrick Fischetti Brady Brown Jack Eckman Urs Fischer Molly Giglia TICKET SALI Angel Jefferson Jeff Wallace Jackie Plys Jeff Stocker John Bowers Estee Arend Hank Winters Ashley Madison Kori Hammond Hurst Talbott Courtney Fallon Kassi Schlund Bridgette Seip Diana Foster Alex Gibbons Kady Gies Brent Cartwright Kevin Kiss Graham Johnson Matt St. John Jack Rinderle	Strategy Manager Manager, Business Analytics Strategy Analyst Strategy Analyst Analyst, Business Analytics Senior Director, Ticket Sales & Service Director, Ticket Sales Assistant Director, Ticket Sales Assistant Director, Ticket Sales Manager, Ticket Partnerships Manager, Fan Services Manager, Ticket Services Manager, Ticket Services Senior Account Executive Account Executive Manager, Events & Experiences Service Representative, Events & Experiences Service Representative, Events & Experiences Service Representative, Events & Experiences Coordinator, Fan Services Coordinator, Fan Services Coordinator, Fan Services Coordinator, Season Service Client Service Specialist
Tye Brown Patrick Fischetti Brady Brown Jack Eckman Urs Fischer Molly Giglia TICKET SALI Angel Jefferson Jeff Wallace Jackie Plys Jeff Stocker John Bowers Estee Arend Hank Winters Ashley Madison Kori Hammond Hurst Talbott Courtney Fallon Kassi Schlund Bridgette Seip Diana Foster Alex Gibbons Kady Gies Brent Cartwright Kevin Kiss Graham Johnson Matt St. John Jack Rinderle Larissa Czupik	Strategy Manager Manager, Business Analytics Strategy Analyst Strategy Analyst Analyst, Business Analytics Senior Director, Ticket Sales & Service Director, Ticket Sales Assistant Director, Ticket Sales Assistant Director, Ticket Sales Manager, Ticket Partnerships Manager, Ficket Partnerships Manager, Ticket Services Senior Account Executive Account Executive Account Executive Manager, Events & Experiences Service Representative, Events & Experiences Service Representative, Events & Experiences Senior Client Service Specialist Coordinator, Fan Services Coordinator, Fan Services
Tye Brown Patrick Fischetti Brady Brown Jack Eckman. Urs Fischer Molly Giglia TICKET SALI Angel Jefferson. Jeff Wallace Jackie Plys. Jeff Stocker. John Bowers Estee Arend Hank Winters Ashley Madison. Kori Hammond Hurst Talbott Courtney Fallon Kassi Schlund Bridgette Seip Diana Foster Alex Gibbons. Kady Gies Brent Cartwright Kevin Kiss Graham Johnson. Matt St. John. Jack Rinderle Larissa Czupik Kelsey Watroba.	Strategy Manager Manager, Business Analytics Strategy Analyst Strategy Analyst Strategy Analyst Analyst, Business Analytics Senior Director, Ticket Sales & Service Director, Ticket Sales Assistant Director, Ticket Sales Assistant Director, Ticket Sales Assistant Director, Ticket Sales Manager, Ticket Partnerships Manager, Fan Services Senior Account Executive Account Executive Account Executive Account Executive Service Representative, Events & Experiences Service Representative, Events & Experiences Service Representative, Events & Experiences Coordinator, Fan Services Coordinator, Season Service Client Service Specialist
Tye Brown Patrick Fischetti Brady Brown Jack Eckman Urs Fischer Molly Giglia TICKET SALI Angel Jefferson Jeff Wallace Jackie Plys Jeff Stocker John Bowers Estee Arend Hank Winters Ashley Madison Kori Hammond Hurst Talbott Courtney Fallon Kassi Schlund Bridgette Seip Diana Foster Alex Gibbons Kady Gies Brent Cartwright Kevin Kiss Graham Johnson Matt St. John Jack Rinderle Larissa Czupik Kelsey Watroba Nicholas Roth	Strategy Manager Manager, Business Analytics Strategy Analyst Strategy Analyst Analyst, Business Analytics Senior Director, Ticket Sales & Service Director, Ticket Sales Assistant Director, Ticket Sales Assistant Director, Ticket Sales Manager, Ticket Partnerships Manager, Fan Services Manager, Ticket Services Manager, Ticket Services Senior Account Executive Account Executive Manager, Events & Experiences Service Representative, Events & Experiences Service Representative, Events & Experiences Service Representative, Events & Experiences Coordinator, Fan Services Coordinator, Fan Services Coordinator, Fan Services Coordinator, Season Service Client Service Specialist Client Service Representative Account Specialist
Tye Brown Patrick Fischetti Brady Brown Jack Eckman Urs Fischer Molly Giglia TICKET SALI Angel Jefferson Jeff Wallace Jackie Plys Jeff Stocker John Bowers Estee Arend Hank Winters Ashley Madison Kori Hammond Hurst Talbott Courtney Fallon Kassi Schlund Bridgette Seip Diana Foster Alex Gibbons Kady Gies Brent Cartwright Kevin Kiss Graham Johnson Matt St. John Jack Rinderle Larissa Czupik Kelsey Watroba Nicholas Roth Ryan Hovanec	Strategy Manager Manager, Business Analytics Strategy Analyst Strategy Analyst Strategy Analyst Analyst, Business Analytics Senior Director, Ticket Sales & Service Director, Ticket Sales Assistant Director, Ticket Sales Assistant Director, Ticket Sales Assistant Director, Ticket Sales Manager, Ticket Partnerships Manager, Fan Services Senior Account Executive Account Executive Account Executive Account Executive Service Representative, Events & Experiences Service Representative, Events & Experiences Service Representative, Events & Experiences Coordinator, Fan Services Coordinator, Season Service Client Service Specialist

T	ICKET OPERATIONS
Matt Coppo	
	Ticket Office Manager
Seth Fuller	Ticket Operations Manager
Becky Emery	Manager, Ticket Services
Paige Selle	
Cathy Pesta	Ticket Öffice Processor
	NING, STRENGTH & CONDITIONING
James Quinlan	Head Athletic <u>T</u> rainer
Chad Wolfe	
Nolson Poroz	Assistant Strength & Conditioning Coach
lim Mehalik	
Todd Kubacki	Performance Coordinator
	CLUBHOUSE
Tony Amato	Home Clubhouse/Equipment Manager
Willie Jenks	Visiting Clubhouse Manager
Brandon Biller	Assistant Home Clubhouse/Equipment Manager
	Director, Video Operations
Frank Velotta	
Francisco Flores	Major League Video Assistant Minor League Video Coordinator
Jaramy Schroder	
Defetily Octilodes	
	MEDICAL STAFF
Mark Schickendantz, M.D.	Head Team Physician
Dr. Charles Maner, PhD	Director, Employee Assistance Program
Colvetoro Francismoro M.D.	d Team Internist & Assistant Director, Employee Assistance ProgramTeam Physician
Jacon Conin D.O.	Team Physician
K V Gonal M D	Team Physician
	Team Physician
	Team Physician
Thomas Waters. M.D.	Team Physician
Jim Williams, M.D.	Team Physician
MEDIC	AL STAFF CONSULTANTS
Beth Mignano, LMT, PA-C	Soft Tissue/Manual Therapist
	Dentist
	Dermatologist
	Performance Vision Team Physician (AAA Columbus)
	Team Physician (AAA Columbus)
Mike Jonesco D O	Team Physician (AAA Columbus)
Andrew Neviaser, M.D.	Team Physician (AAA Columbus)
Bryant Walrod, M.D	Team Physician (AAA Columbus)
Nilesh Shah, M.D.	Teám Physician (AA Akron)
Ian Smithson, M.D.	Team Physician (A Lynchburg)
Mark Rolfs. D.O	Team Physician (A Lynchburg)
Doug Mangan, M.D.	
Don Franklin D C	
Don 1 (drikilli, D.O	

Manager and Coaches



Athletic Training	61-62
Coaches (1920-2020)	265 of history section
Coaches' Bios	51-60
Larry Doby Youth Fund	50
Strength and Conditioning	63
Terry Francona bio	48-50



TERRY FRANCONA

Age: 61, born April 22, 1959 in Aberdeen, South Dakota

Resides: Tucson, AZ Position: Manager

Bats: Left Throws: Left Heiaht: 6-1

Contract Status: Signed thru 2022 (signed two-year extension on 4/3/2019)

MANAGERIAL/COACHING CAREER

SUMMARY: Francona has 20 years of Major League managerial experience, compiling an overall record of 1702-1434 (.543) for Philadelphia (1997-2000), Boston (2004-11) & Cleveland (2013-20)... Enters 2021 with the 3rd-most wins by any active Major League manager...Has received BBWAA Manager of the Year votes in 11 different seasons, including five times with Cleveland (2013-14, 2016-17, 2019); named A.L. Manager of the Year Awards in both 2013 & 2016...Also named Baseball America MLB

Manager of the year in 2007 & 2016, Sporting News A.L. Manager of the Year in 2017 and finished runner-up to Paul Molitor in 2017 BBWAA voting....Francona has guided a team to at least 90 wins 11 times in his career, most among active managers... Owns 16 consecutive winning seasons, the longest streak by any skipper since Sparky Anderson had a streak of 17 straight from 1972-1988...Saw a streak of 9 consecutive seasons with 86+ wins come to an end in 2014, 6thlongest by any manager in MLB history... Has guided his teams to the MLB Postseason on 10 different occasions (including 2013, 2016-18,

MOST CONSECUTIVE SEASONS w/ 86+ WINS, ALL-TIME					
Manager Se	Manager Seasons Years				
Joe McCarthy	16	1928-30 (ChC), 1931-43 (NYY)			
Joe Torre	12	1996-2007 (NÝY)			
Bobby Cox	11	1995-2005 (ATL)			
Fred Clarke	10	1901-10 (PIT)			
Casey Stengel	10	1949-58 (NYÝ)			
Terry Francona		2004-11 (BOS), 2013(CLE)			

2020 with Cleveland), compiling an all-time winning pct. of .563 (40-31) in the playoffs, which stands as the 5th-best mark in MLB history (min 40G) behind McCarthy, Anderson, Torre & Stengel... Won first 9 World Series games he managed, the most wins w/o a loss in the history of the Fall Classic at the time (11-4 record in WS overall)... Has won 9 of 15 playoff series overall (excluding 2013)...One of 17 managers in MLB history who have managed two or more teams in a World Series.

INDIANS: Since being named the 42nd manager in Cleveland Indians history on Oct. 8, 2012, has posted the A.L.'s best record from 2013-20, 2nd-best in Majors, at 673-519 (.565) with five Postseason berths over eight years...Francona's 673 wins are 3rdmost in franchise history behind Lou Boudreau (728-649) & Mike Hargrove (721-591), while his 1192 games managed also rank third behind Boudreau (1389) and Hargrove (1312)... 2020: Limited to 14 games on the bench due to health issues...Last game managed was Aug. 16 (7/24-8/1; 8/11-16)...Sandy Alomar and Francona guided the club to it's fifth Postseason berth during the Francona era, a Wild Card 2nd place finish in A.L. Central ... 2019: In his 15th consecutive winning season, steered Cleveland to a 93-69 (.564) record & 2nd place finish in A.L. Central - Tribe's 4th straight season with 90+ wins, 5th overall; just 2nd time in franchise history with 90+ in 4 straight (1950-55)...Indians were not eliminated from Postseason until Game 160...2018: Guided Cleveland to the club's 3rd straight and 10th overall A.L. Central title, going 91-71 (.562)...2017: Reached 100 wins (.630, 102-60) for first time in his managerial career, leading the Indians to the outright best record in A.L. for just 6th time in franchise history, first since 1996; also their 2nd straight & 9th overall A.L. Central title... 2016: Voted A.L. Manager of the Year (2nd time), steering

Tribe to first A.L. Central title since 2007 at 94-67 (.584), 2nd-best record in A.L., 4th in Majors on the way to club's 6th A.L. pennant...2015: Went 81-80 (.503); club was 74-66 (.529) beg. May 1...2014: Notched 10th consecutive season with 85+ wins, managing Tribe to a 85-77 (.525) record; finished 5th in A.L. Manager of Year voting...2013: Earned first career A.L. Manager of Year award in first season with Cleveland after guiding team to 92-70 (.568) record, 4th-best in A.L., T7th-best in Majors...92 wins were 24 more than Indians recorded in 2012 (68-94), matching largest win improvement in franchise history (1986: +24, 84-78) when removing the impact of strike-shortened seasons ('81, '94)...Among Divisional Era (since 1969) managers in their first ever season with a team, was tied for the 8th-largest

MOST CONSECUTIVE WINNING SEASONS. MLB HISTORY			
WINNING SEASONS, WI	LD HISTORT		
Manager (Years)	WINNING SEASONS		
Joe McCarthy (1926-50)	24		
Sparky Anderson (1972-8			
Terry Francona (2004-1			
Earl Weaver (1968-85)	16		
Bobby Cox (1991-2005)	15		
Al Lopez (1951-65)	15		

such win improvement, although Francona was just the 7th skipper on that list to win 90+ games in process of helping his team win at least 24 more games than previous season... 2012: Spent season as an analyst for ESPN, primarily providing studio work & color commentary on the Sunday Night Baseball telecast with Dan Shulman & Orel Hershiser... RED SOX YEARS (2004-11): Led Boston to five playoff appearances, six seasons of 90-or-more victories & two World Series titles (2004, 2007) over an eight-season span from 2004-11, as Red Sox (.574, 744-552) posted 2nd-highest win pct. in MLB over that span behind Yankees (.595, 771-525); 2004 title ended 86-year drought (1918)...His 744 wins with Red Sox rank 2nd in 112-year history of the franchise, while .574 win pct. was 2nd-best in Sox history behind Joe McCarthy (.606)...Only Francona & Joe Cronin (13, 1935-47) managed Red Sox more than 7 consec. full seasons... 2001-03: Special Asst. to Baseball Ops in Cleveland under Mark Shapiro & Chris Antonetti...Jerry Narron's Bench Coach in Texas (2002)...Ken Macha's Bench Coach in Oakland (2003)...MANAGERIAL **DEBUT:** Guided Philadelphia from 1997-2000, raising club's win total in first 3 of 4 seasons...At 37, became youngest MGR in MLB on Oct. 30, 1996...1992-96: Was AA Birmingham MGR in White Sox system from 1992-96, earning Southern League MGR of the Year honors & Baseball America MGR of Year honors in 1993...Managed Michael Jordan during '94 season...Buddy Bell's 3B Coach in Detroit (1996).

PLAYING CARFFR

Played professionally for 11 seasons (1980-90)...Drafted in 1st round by Montreal in 1980 (22nd overall)...Played parts of 10 seasons in Major Leagues as 1B/OF (1981-90); split 1988 season between Cleveland & AAA Colorado Springs...First MLB HR came Sept 16, 1981 off Bruce Sutter after making debut with Montreal on 8/19/81 at Houston...Appeared in the NLDS & NLCS for Montreal in 1981...First two MLB seasons were derailed by knee problems; limited to just 46 games in 1982 due to right knee surgery after hitting .321...Was hitting .346 in 1984 before season-ending left knee surgery...Career ended in 1990.

PERSONAL/MISCELLANEOUS

Full name TERRY JOHN FRANCONA...Four children: Nicholas (7/11/85). Alvssa (4/7/87). Leah (1/27/90) and Jamie (11/24/93). as well as two grandchildren...Terry's father, Tito, played 15 years in Majors, 1956-70, six of which came with the Indians (1959-64)...Tito, who passed away on Feb. 13, 2018, was an A.L. All-Star (1961), hit .363 in 1959 and led the A.L. in doubles in 1960 (36)...Terry was a White House dinner guest in 2008...Played three seasons at University of Arizona, 1978-80...Won Golden Spikes Award as a junior in 1980, given annually to the nation's top amateur player...Hit 401 that year and was also named college Player of the Year by the Sporting News ... Batted .458 in College World Series for 1980 CWS champs and was named series MVP...In May 2010 was selected to the CWS Legends Team (UA also appeared in 1979)...Picked by the Cubs in 2nd round of 1977 draft (did not sign)...Toured Italy with Team USA in 1978...Graduated from New Brighton (PA) HS in 1977...With both Red Sox and Indians, has purchased tickets for military members and veterans to every Sunday home game; in 2010 served as the Honorary Co-Chair for the Marine Corps Scholarship Foundation... Received the Brooks Robinson Community Service Award in Nov. 2018 from the MLBPAA at 19th annual Legends for Youth Dinner in NYC...Very active with local military, Cleveland Indians Charities and TribeFest during his tenure with Cleveland...Led initiative to create \$1M Larry Doby Fund in 2016, which provides assistance to underserved youth in Cleveland...Donated \$1 million to the Arizona baseball program in Jan. 2017....Donation targeted for the baseball capital projects fund, which included an indoor hitting facility.

MA	NACEDIA	I AWARDS

1993 Manager of the Year (MiLB, Baseball America) 2007 Manager of the Year (MLB, Baseball America) 2013 Manager of the Year (A.L., BBWAA) 2016 Manager of the Year (A.L., BBWAA) 2016 Manager of the Year (MLB, Baseball America) 2017 Manager of the Year (A.L., The Sporting News)

CAREER TOTALS

CAREER WIN LEADERS: **ACTIVE MLB MANAGERS**

MANAGER	WINS
Tony LaRussa	2728
Dusty Baker	1892
Terry Francona	1702
Joe Maddon	1270

MOST WINS AS MANAGER. INDIANS HISTORY

MANAGER	WINS
Lou Boudreau	728-649
Mike Hargrove	721-591
Terry Francona	673-519

		REER					
YEAR	CLUB	LEAGUE	CLASS	W-L	PCT	POS.	NOTES
1992	South Bend (CWS)	Midwest	Α	73-64	.533	3rd/2nd	
1993	Birmingham (CWS)	Southern	AA	78-64	.549	2nd/1st	League Champions
1994	Birmingham (CWS)	Southern	AA	65-74	.468	4th/5th	Managed Michael Jordan
1995	Birmingham (CWS)	Southern	AA	80-64	.556	4th/2nd	296-266 MiLB managerial record
1997	Philadelphia	National	MLB	68-94	.420	5th	6th place, NL MGR of the Year
1998	Philadelphia	National	MLB	75-87	.463	3rd	
1999	Philadelphia	National	MLB	77-85	.475	3rd	Improved each of 1st 3 seasons
2000	Philadelphia	National	MLB	65-97	.401	5th	285-363(.440) with PHI, 1997-00
2004	Boston	American	MLB	98-64	.605	2nd	World Series Champions
2005	Boston	American	MLB	95-67	.586	2nd	A.L. Wild Card
2006	Boston	American	MLB	86-76	.531	3rd	
2007	Boston	American	MLB	96-66	.593	1st	World Series Champions
2008	Boston	American	MLB	95-67	.586	2nd	A.L. Wild Card, Advanced to LCS
2009	Boston	American	MLB	95-67	.586	2nd	A.L. Wild Card
2010	Boston	American	MLB	89-73	.549	3rd	
2011	Boston	American	MLB	90-72	.556	3rd	744-552(.574) career w/BOS
2013	Cleveland	American	MLB	92-70	.568	2nd	A.L. Wild Card (One Seed)
2014	Cleveland	American	MLB	85-77	.525	3rd	Not eliminated until Game 160
2015	Cleveland	American	MLB	81-80	.503	3rd	Not eliminated until Game 159
2016	Cleveland	American	MLB	94-67	.584	1st	A.L. Champions
2017	Cleveland	American	MLB	102-60	.630	1st	Best record in A.L., 2nd in MLB
2018	Cleveland	American	MLB	91-71	.562	1st	3rd straight A.L. Central crown
2019	Cleveland	American	MLB	93-69	.574	2nd	Not eliminated until Game 160
2020	Cleveland	American	MLB	35-25	.583	2nd	A.L. Wild Card; health issues
CLEVE	LAND TOTALS			673-519	.565		Third in wins in Indians history
MAJO	R TOTALS			1702-1434	.543		40-31 career Postseason record

1990-1693 .540

FRANCONA'S POSTSEASON RECORD

YEAR	CLUB	AVG	G	AB	R	Н	2B	3B	HR	RBI	BB	SO	SB	
1981	MON (NLDS vPHI)	.333	5	12	0	4	0	0	0	0	2	2	1	
	MON (NLCS vLAD)	.000	2	1	0	0	0	0	0	0	0	1	0	

FRANCONA'S PLAYING RECORD

YEAR	CLUB	AVG	G	AB	R	Н	2B	3B	HR	RBI	BB	SO	SB
1980	Memphis	.333	60	210	20	63	13	2	1	23	10	20	1
1981	Memphis	.348	41	161	20	56	8	1	0	18	7	18	0
	Denver	.352	93	355	53	125	17	9	1	58	16	22	7
	Montreal	.274	34	95	11	26	0	1	1	8	5	6	1
1982	Montreal	.321	46	131	14	42	3	0	0	9	8	11	2
1983	Montreal	.257	120	230	21	59	11	1	3	22	6	20	0
1984	Montreal	.346	58	214	18	74	19	2	1	18	5	12	0
1985	Montreal	.267	107	281	19	75	15	1	2	31	12	12	5
1986	Iowa	.250	17	60	7	15	3	2	0	8	4	5	1
	Chicago (NL)	.250	86	124	13	31	3	0	2	8	6	8	0
1987	Cincinnati	.227	102	207	16	47	5	0	3	12	10	12	2
1988	CLEVELAND	.311	62	212	24	66	8	0	1	12	5	18	0
	Colorado Springs	.356	68	235	29	76	15	5	0	32	13	18	0
1989	Milwaukee	.232	90	233	26	54	10	1	3	23	8	20	2
1990	Milwaukee	.000	3	4	1	0	0	0	0	0	0	0	0
	Louisville (AAA)	.263	86	284	29	75	9	3	6	30	12	23	1
MAJOR	LGE. TOTALS	.274	708	1731	163	474	74	6	16	143	65	119	12

THE LARRY DOBY YOUTH FUND


The Indians were champions on and off the field in 2016 with the establishment of The Larry Doby Youth Fund, a season-long, behind-thescenes initiative led by TERRY FRANCONA that culminated in the creation of the fund and a donation of \$1,000,000 to provide assistance to the underserved youth of the City of Cleveland.

"As many are aware, Hall of Fame Cleveland Indian Larry Doby was the first African-American to play in the American League. He endured many unfair hardships and challenges, and handled everything with the professionalism and grace that defined him. It is in Mr. Doby's spirit we have created The Larry Doby Youth Fund," said Francona.

"We enjoyed a special 2016 season here in Cleveland because of the incredible group of individuals in our clubhouse. They committed to the city in which they live and work and have generously donated to The Larry Doby Youth Fund," said Francona. "We are very fortunate to be a part of Major League Baseball and we accept the social responsibility that comes with that—to use our resources to directly make an impact on the underserved youth of our community, to make our community better."

Every player on the Cleveland Indians roster, the coaching staff, all members of the support staff and many front offices staffers donated to the fund in addition to a large commitment from Indians Owner Paul Dolan and Minority Owner John Sherman that brought the total to one million dollars. The fund's creation was hatched, cultivated and initially funded by Francona in the early part of the 2016 season, and with the generous support and donations from veterans and core members of the team, the size and sustainability of the fund really took shape. Among those on the roster with the most sizeable donations included Jason Kipnis. Corey Kluber, and Carlos Santana and others who have since departed (Yan Gomes, Cody Allen, Michael Brantley, Andrew Miller, Josh Tomlin, Bryan Shaw, Coco Crisp, Mike Napoli, Rajai Davis).

The Larry Doby Youth Fund will be administered by the Cleveland Foundation, and work with youth-focused community organizations to provide educational assistance and resources to help curb youth violence that is all too prevalent.





SANDY ALOMAR 15

Age: 54, born June 18, 1966 in Salinas, PR

Resides: Dallas, TX Position: First Base/Catching Coach

Bats: R Throws: R Heiaht: 6-5

MANAGERIAL/COACHING CAREER

Entering his 12th season on the Indians coaching staff...Named First Base Coach on November 17, 2009, was 1B coach in 2010-11, Bench Coach in 2012-13 before moving back to first base in 2014...Also instructs and mentors Indians catchers and is credited with helping to elevate Roberto Pérez to a Rawlings Gold Glove Award-caliber catcher...Filled in for Terry Francona (health) for 36 of the 60 games in 2020, posting a 27-19 record and guiding the club to the Postseason...Served as Interim Manager for the final six games of the 2012 season (3-3), becoming the 41st skipper in Indians history after replacing Manny Acta on Sept 27, 2012...Spent two (2) seasons as the New York Mets Major League catching instructor in 2008-09 after concluding his 20th Major League season in 2007.

PLAYING CAREER

Sandy spent 11 seasons catching with the Cleveland Indians from 1990-2000 where he was a six-time All-Star selection and in the summer of 2009 he became the 33rd player to be inducted into the Cleveland Indians Hall of Fame...During his tenure with the Indians, Alomar hit .277 (944/3409) with 194 doubles, 92 home runs and 453

RBI in 985 games and was the Tribe's field leader behind the plate on clubs that won five American League Central Division titles and two American League Pennants from 1995-99...One of the most popular players in club history, Alomar's best season came during the Tribe's run to the 1997 World Series when he hit .324 (146/451) with 37 2B, 21 HR and 83 RBI in 125 games, earning All-Star Game MVP honors and finishing 14th in the A.L. MVP voting...His

ALL-TIME GAMES (CAUGHT, INDIA	NS HISTORY
Jim Hegan	(1941-57)	1491
Steve O'Neill	(1911-23)	1335
Sandy Alomar, Jr.	(1990-2000)	950

950 games caught are the third-highest total in the 109-year history of the Indians organization...Sandy concluded his 20-year Major League playing career with the New York Mets in 2007 and finished with a career average of .273 (1236/4530) with 249 2B, 112 HR & 588 RBI in 1377 games...He was the 1990 American League Rookie of the Year and the Rawlings Gold Glove Award recipient that same season...Originally signed by the Padres and was traded to the Indians after the 1989 season along with Carlos Baerga for OF Joe Carter...Appeared in 49 post-season games with the Indians...Drove in a then single-season record 19 runs in the 1997 playoffs.

PERSONAL/MISCELLANEOUS

Full name SANTOS VELAZQUEZ ALOMAR...Wife, Margred...Has four daughters: Marissa (10/25/92), Leanna (4/18/88), Brianna (12/2/00), Isabela (4/22/04) and one son, Marcus (2/14/90)...Father, Sandy Sr., played for six teams over a 15-year big league career from 1964-78...His brother, Roberto, played 17 seasons from 1988-2004 and was a 12-time All-Star...He was a two-time World Series champion with Toronto, hit .300 for his career with 210 homers, 1,134 RBI and 474 stolen bases and was elected into the National Baseball Hall of Fame in January 2011...The three Alomar's have a combined total of 5,128 hits... Attended Luis Munoz High School in Salinas, PR... Sandy was inducted into the Puerto Rico Sports Hall of Fame In October of 2015...Is an avid cyclist... He also has been very active with the Cleveland Clinic's VeloSano event, designing the Indians team jersey and participated in the 2016-17 rides for the cure...Received the "Lifetime Achievement Award" during 19th Greater Cleveland Sports Awards on Feb. 6, 2019.

YEAR	CLUB	AVG	G	AB	R	Н	2B	3B	HR	RBI	BB	SO	SB
1990	CLEVELAND	.667	1	3	1	2	0	0	0	0	0	0	0
1991	CLEVELAND	.000	1	2	0	0	0	0	0	0	0	0	0
1992	CLEVELAND	.333	1	3	0	1	0	0	0	0	0	0	0
1996	CLEVELAND	.000	1	2	0	0	0	0	0	0	0	0	0
1997	CLEVELAND	1.000	1	1	1	1	0	0	1	2	0	0	0
1998	CLEVELAND	1.000	1	1	0	1	0	0	0	1	0	0	0
TOTAL	S	.417	6	12	2	5	0	0	1	3	0	0	0

MAJOR LEAGUE PLAYING RECORD

YEAR	CLUB	AVG	G	AB	R	Н	2B	3B	HR	RBI	ВВ	SO	SB
1988	San Diego	.000	1	1	0	0	0	0	0	0	0	1	0
1989	San Diego	.211	7	19	1	4	1	0	1	6	3	3	0
1990	CLEVELAND	.290	132	445	60	129	26	2	9	66	25	46	4
1991	CLEVELAND	.217	51	184	10	40	9	0	0	7	8	24	0
1992	CLEVELAND	.251	89	299	22	75	16	0	2	26	13	32	3
1993	CLEVELAND	.270	64	215	24	58	7	1	6	32	11	28	3
1994	CLEVELAND	.288	80	292	44	84	15	1	14	43	25	31	8
1995	CLEVELAND	.300	66	203	32	61	6	0	10	35	7	26	3
1996	CLEVELAND	.263	127	418	53	110	23	0	11	50	19	42	1
1997	CLEVELAND	.324	125	451	63	146	37	0	21	83	19	48	0
1998	CLEVELAND	.235	117	409	45	96	26	2	6	44	18	45	0
1999	CLEVELAND	.307	37	137	19	42	13	0	6	25	4	23	0
2000	CLEVELAND	.289	97	356	44	103	16	2	7	42	16	41	2
2001	Chicago (AL)	.245	70	220	17	54	8	1	4	21	12	17	1
2002	Chicago (AL)	.287	51	167	21	48	10	1	7	25	5	14	0
	Colorado	.267	38	116	8	31	4	0	0	12	4	19	0
2003	Chicago (AL)	.268	75	194	22	52	12	0	5	26	4	17	0
2004	Chicago (AL)	.240	50	146	15	35	4	0	2	14	11	13	0
2005	Texas	.273	46	128	11	35	7	0	0	14	5	12	0
2006	Los Angeles (NL)	.323	27	62	3	20	5	0	0	9	0	7	0
	Chicago (AL)	.217	19	46	5	10	3	0	1	8	3	7	0
2007	New York (NL)	.136	8	22	1	3	1	0	0	0	0	3	0
AMERIC	CAN LEAGUE	.273	1296	4310	507	1178	238	10	111	561	205	466	25
NATION	IAL LEAGUE	.264	81	220	13	58	11	0	1	27	7	33	0
M.L. TO	TALS	.273	1377	4530	520	1236	249	10	112	588	212	499	25

POSTSEASON RECORD

YEAR	CLUB	AVG	G	AB	R	Н	2B	3B	HR	RBI	BB	SO	SB
1995	CLE (ALDS vBOS)	.182	3	11	1	2	1	0	0	1	0	1	0
	CLE (ALCS vSEA)	.267	5	15	0	4	1	1	0	1	1	1	0
	CLE (WS vATL)	.200	5	15	0	3	2	0	0	1	0	2	0
1996	CLE (ALDS vBAL)	.125	4	16	0	2	0	0	0	3	0	2	0
1997	CLE (ALDS vNYY)	.316	5	19	4	6	1	0	2	5	0	2	0
	CLE (ALCS vBAL)	.125	6	24	3	3	0	0	1	4	1	3	0
	CLE (WS vFLA)	.367	7	30	5	11	1	0	2	10	2	3	0
1998	CLE (ALDS vBOS)	.231	4	13	2	3	3	0	0	2	1	4	0
	CLE (ALCS vNYY)	.063	5	16	1	1	0	0	0	0	0	2	0
1999	CLE (ALDS vBOS)	.143	5	14	1	2	0	0	0	1	2	6	0
TOTALS	3	.214	49	173	17	37	9	1	5	28	7	26	0



DEMARLO HALE 33

Age: 59, born July 16, 1961 in Chicago, IL

Resides: Wesley Chapel, FL Position: Bench Coach

Bats: R Throws: R Height: 6-2

MANAGERIAL/COACHING CAREER

Enters his first season as the Cleveland Bench Coach, re-joining Terry Francona after serving on his Boston Red Sox staff, 2006-2011...Marks his 19th Major League season on a ML coaching staff...Spent the last two seasons (2019-2020) in the Atlanta organization, working in Player Development in 2019 and serving as interim First Base Coach in 2020...His last bench role came as John Gibbons' Bench Coach in Toronto over six seasons, 2013-18.... Also has experience on ML coaching staffs of Texas (2002-05), Boston and Baltimore (2012)...Was the 1B/OF Coach with the Rangers, a 3B Coach (2006-09) and Bench Coach (2010-11) with the Red Sox, and a 3B Coach with the Orioles...Originally worked with Francona on the 2002 Texas staff...Has nine years of minor league managerial experience, compiling a record of 635-614 (.508)...Managed in Boston's system for seven seasons (1993-99)... Named the Midwest League Manager of the Year in 1995 and chosen to manage the Double-A All-Star Game in 1997 and 1999...Was a coach on the U.S. Team at the 1999 MLB All-Star Futures Game...His 1999 Double-A Trenton team posted a 92-50 record and was selected by Baseball America as the Minor League Team of the Year...His other managerial experience came in Texas' organization with Triple-A Oklahoma (2000-01)...Began his coaching career in 1992 with the Red Sox, serving as a coach on Double-A New Britain's staff.... After his retirement from professional baseball, spent four years instructing at Bucky Dent's Baseball School.

PLAYING CAREER

The first base, third base and outfielder played five Minor League seasons between the Boston (1983-86) and Oakland (1988) organizations... Was selected by the Red Sox in the 17th round of the 1983 MLB Draft out of Southern University.

PERSONAL/MISCELLANEOUS

Full name DeMARLO HALE... Played collegiately for four seasons at Southern University in Baton Rouge, LA... Graduated from Chicago Vocational High School, playing baseball and basketball.

PLAYING RECORD													
YEAR	CLUB	AVG	G	AB	R	Н	2B	3B	HR	RBI	BB	SO	SB
1983	Elmira	.286	61	220	33	63	7	2	2	42	15	32	10
1984	Winston-Salem	.290	134	490	90	142	20	1	9	53	40	77	24
1985	New Britain	.260	133	430	65	112	19	5	6	57	41	49	17
1986	New Britain	.261	110	376	52	98	16	1	8	41	34	47	12
1988	Huntsville	.199	44	161	15	32	5	0	1	13	15	24	4
	Madison	.269	66	234	31	63	10	3	2	28	27	39	12
MINOR	LEAGUE TOT.	.267	548	1911	286	510	77	12	28	234	172	268	79



RUBEN NIEBLA 58

Age: 49, born December 19, 1971 in Calexico, CA

Resides: El Centro, CA Position: Asst. Pitching Coach

Bats: L Throws: L Height: 5-10

MANAGERIAL/COACHING CAREER

Ruben is in his second season as Assistant Major League Pitching Coach, having spent the previous seven seasons as the club's Minor League Pitching Coordinator, 2013-19...2021 marks his 21st year in the organization....The last two seasons have seen the successful promotions from the likes of Triston McKenzie, Aaron Civale, James Karinchak and Zach Plesac along with the rise to stardom of Shane Bieber, all pitchers developed during Niebla's tenure in Player Development...The El Centro, CA native was a Major League staff assistant in 2010 and Pitching Coach of the Triple-A Columbus Clippers, 2011-12..Served as the Pitching Coach for Team Mexico in the WSBC Premier12 event held in Mexico and Tokyo in November 2019, helping guide the Mexican team to a 2020 Olympic berth, for the first time in its history, in the qualifying event...Additionally, was the pitching coach for the Mexican National Team in 2015 and...Has spent several seasons instructing in the Mexican Winter League for Águilas de Mexicali.

PLAYING CAREER

Professional career began in 1995 following his collegiate career, pitching in the independent Atlantic Coast League, Western League and Texas-Louisiana League from 1995-97...Signed with the Montreal Expos as a free agent in 1998 and split 1998-2000 pitching in the Expos and Los Angeles Dodgers organizations, pitching at the Triple-A level in Ottawa and Albuquerque...Wrapped up his playing career in 2000 in the Western League...ERA was 4.49 in 122 games (1GS, 89ER/178.IP) at the affiliated Minor League levels.

PERSONAL/MISCELLANEOUS

Full name **RUBEN NIEBLA**...Wife, Stephanie...Daughter, Jaelyn, and son, Johrden...Graduated from Azusa Pacific University in 1997 with a degree in Kinesiology and Physical Education...Was a two-time All-American in 1994 and 1995 at Azusa Pacific.

PITCHING RECORD

YEAR	CLUB	W	L	ERA	G	GS	CG	SHO	SV	IP	Н	R	ER	BB	SO
1995	Gaston (ATLC)	3	0	4.79	3	3	0	0	0	20.2	26	11	11	1	12
	Laredo (TXLA)	1	0	3.00	2	1	0	0	0	9.0	11	3	3	1	1
	Corpus Christi (ATLC)	0	0	5.29	13	0	0	0	0	17.0	24	13	10	11	16
1996	Palm Springs (WL)	8	9	3.90	24	18	2	0	0	140.2	166	74	61	38	68
1997	Tri-City (WL)	8	6	3.05	20	15	1	0	0	112.0	108	45	38	36	76
1998	Ottawa	0	1	5.11	6	0	0	0	0	12.1	20	12	7	4	7
	Harrisburg	0	2	4.60	24	1	0	0	1	43.0	45	23	22	6	30
	Jupiter	0	1	1.19	13	0	0	0	0	22.2	15	8	3	5	22
1999	Harrisburg	2	0	5.58	29	0	0	0	1	30.2	31	22	19	22	23
	San Antonio	2	1	3.77	12	0	0	0	0	14.1	19	7	6	5	12
	San Bernardino	0	1	4.76	3	0	0	0	0	5.2	9	3	3	1	6
	Vero Beach	0	0	0.00	1	0	0	0	0	2.0	1	0	0	0	4
	Reno (WL)	0	1	6.75	3	3	0	0	0	18.2	21	19	14	5	15
2000	Albuquerque	0	2	6.89	24	0	0	0	1	32.2	42	25	25	15	25
	San Antonio	1	0	2.40	10	0	0	0	0	15.0	13	5	4	4	10
	Chico (WL)	4	3	4.22	8	7	1	0	0	42.2	39	25	20	22	37
MINOR	LGE. TOTALS	5	8	4.49	122	1	0	0	3	178.1	195	105	89	62	139
PROFES	SSIONAL TOTALS	29	27	4.11	195	48	3	0	3	539.0	590	295	246	176	373



VICTOR RODRÍGUEZ

Age: 59, born July 14, 1961 in New York, NY

Resides: Ft. Myers, FL Position: Assistant Hitting Coach

Throws: R Bats: R Height: 5-11

MANAGERIAL/COACHING CAREER

Is in his fourth season on Terry Francona's coaching staff after being name to the position on November 8, 2017... During his first season in current role, he helped guide Indians hitters to the third-highest run total in the league and second-highest batting average...2021 marks his 45th season in professional baseball as a player, instructor or coach...Spent five seasons in the same position with the Boston Red Sox from 2013-2017...Red Sox led the A.L. in combined runs over that span...The 2017 season was his 23rd and final season with the Red Sox organization... Served as Assistant Hitting Coach for the 2014 A.L. All-Stars and that season was named "Man of the Year" by the BoSox Club...The award is given annually to a deserving team member recognizing not only their contribution to the success of the team on the field, but also for their cooperation and efforts in community endeavors...From 2007-12, served as the Red Sox' Minor League Hitting Coordinator, a position he also held in 2002...For three seasons (2004-06) was the club's Latin Field Coordinator...Was a Minor League hitting instructor in 2003...Was a hitting coach in the Red Sox system for six years, 1996-2001.

PLAYING CAREER

Signed by Baltimore in 1977 at the age of 15...Played for parts of 19 pro seasons in the Orioles (1977-84), Padres (1985), Cardinals (1986-87), Twins (1988-91), Phillies (1992-93), Marlins (1994), and Red Sox (1995) organizations... An infielder, appeared in 17 Major League games over stints with Baltimore (1984) and Minnesota (1989) and hit .429 (12-for-28)...In 1.759 minor league games, batted .295 (1.905-for-6.468) with 102 HR and 774 RBI...Received the Clyde Kluttz Orioles Organization Player of the Year Award in 1981.

PERSONAL/MISCELLANEOUS

Full named VICTOR MANUEL RODRIGUEZ...Wife, Elba...The couple has two sons. Victor Jr., a scouting supervisor for the Tampa Bay Rays, and Miguel, who was selected by the Red Sox in the 36th round of the 2012 June Draft as a catcher...Has three grand children: Manny, Selena and Milena...Attended Naguabo High School in Puerto Rico.

PLAYING RECORD YEAR CLUB AVG G AB R H 2B 3B HR RBI BB SO SB														
YEAR	CLUB	AVG	G	AB	R	Н	2B	3B	HR	RBI	BB	so		
1977	Bluefield	.293	53	188	28	55	10	4	3	23	7	30	2	
1978	Bluefield	.321	59	209	26	67	4	2	2	28	8	23	0	
1979	Miami	.307	67	228	23	70	10	2	1	31	18	19	2	
1980	Three Teams (+)	.301	102	379	45	114	14	4	4	40	34	39	7	
1981	Charlotte	.306	138	553	68	169	22	1	9	65	37	51	5	
1982	Two teams (%)	.262	134	465	43	122	23	2	3	36	25	45	3	
1983	Charlotte	.298	140	571	80	170	26	1	14	77	26	44	2	
1984	Baltimore	.412	11	17	4	7	3	0	0	2	0	2	0	
	Rochester	.274	132	478	54	131	22	6	6	46	32	53	0	
1985	Las Vegas	.312	127	462	56	144	31	3	11	58	20	41	0	
1986	Louisville	.272	56	191	13	52	9	0	1	18	10	22	0	
1987	Louisville	.294	116	422	44	124	33	2	3	54	15	42	0	
1988	Portland	.288	139	562	67	162	27	8	9	69	34	48	2	
1989	Minnesota	.455	6	11	2	5	2	0	0	0	0	1	0	
	Portland	.314	120	465	63	146	34	3	10	50	35	45	2	
1990	Portland	.282	12	39	4	11	1	0	1	2	2	5	0	
1991	Portland	.304	83	270	36	82	17	0	6	32	20	22	0	
1992	Scranton/WB	.277	48	155	14	43	8	2	1	27	3	20	0	
1993	Scranton/WB	.305	118	442	59	135	24	3	12	64	17	40	2	
1994	Edmonton	.278	84	273	28	76	13	0	6	46	11	23	1	
1995	Pawtucket	.276	31	116	10	32	5	0	0	8	2	13	1_	
MINOR	TOTALS	.295	1759	6468	761	1905	333	43	102	774	356	625	29	
MLB TO	TALS	.429	17	28	6	12	5	0	0	2	0	3	0	
(.) A A C	harlatta A Miami A	Movandri	o /0/	\	shootor	AA Chai	rlatta							

(+) AA Charlotte, A Miami, A Alexandria (%) AAA Rochester, AA Charlotte



MIKE SARBALIGH 16

Age: 53, born April 25, 1967 in Lancaster, PA

Resides: Shillington, PA Position: Infield & Third Base Coach

Bats: R Throws: R Height: 6-0

MANAGERIAL/COACHING CAREER

Mike has been a member of the Indians organization since 1990 as a Minor League player, coach and manager and is beginning his ninth season on the Major League staff (eighth as Third Base Coach; 32nd season in Indians organization since 1990)...He is entering his 33rd season in professional baseball...Guided the Triple-A Columbus Clippers over three seasons from 2010-12, leading the Clippers to the International League and Triple-A championships in back-to-back seasons of 2010-11...During his nine seasons (2004-12) piloting Cleveland Minor League affiliates, Mike's teams compiled winning records in each campaign, captured five league titles and qualified for the postseason seven times on his way to a career Minor League managerial mark of 697-511 (.577)...Named the International League Manager of the Year in 2011, the Baseball America Manager of the Year in 2010 and was a coach for the 2010 SiriusXM All-Star Futures Game...In 2009, led the Aeros to an 89-53 (.627) record, the Southern Division title and the Eastern League Championship...Was named the Eastern League Manager of the Year in 2009...Managed Southern Division team in the Eastern League All-Star Game in both 2008 and 2009... Named the Carolina League Manager of the Year in 2007 after leading Kinston to both the first and second half Carolina League Southern Division titles, one year removed from the 2006 Carolina League title with Kinston... Led Mahoning Valley to the New York-Penn League Championship in 2004...Was a coach at Class-A Kinston in 1995, 1998-99 and was a coach at AA Akron from 2000-03.

PLAYING CAREER

Signed as a non-drafted free agent by the Milwaukee Brewers in 1989 out of Lamar University...Played six seasons of professional baseball, the last five as a member of the Indians organization...Posted a career average of .265 and did not allow a run in five innings as a pitcher at the Minor League level.

PERSONAL/MISCELLANEOUS

Full name JAMES MICHAEL SARBAUGH...Wife, Nicole...Has a daughter, Marin, and two sons - Michael and Matthew...Holds a degree in Kinesiology from Lamar University...Had an appearance in Major League 2.

SARBAUGH'S MANAGERIAL CAREER

	YEAR	CLUB	LEAGUE	CLASS	W-L	PCT	POS.	NOTES
	2004	Mahoning Vy.	NY-Penn	Short A	42-34	.553	2nd	NYPL Champs
	2005	Lake County	South Atlantic	Α	72-66	.522	3rd/4th	
	2006	Kinston	Carolina	Adv A	85-54	.612	1st/2nd	CL Champs
	2007	Kinston	Carolina	Adv A	87-52	.626	1st/1st	Lost in Semi-Finals;
								CL Manager of the Year
	2008	Akron	Eastern	AA	80-62	.563	2nd	Division Champs, Lost in Finals
	2009	Akron	Eastern	AA	89-53	.627	1st	Division Champs, EL Champs
	2010	Columbus	International	AAA	79-65	.549	2nd	IL Champs; AAA Champs
	2011	Columbus	International	AAA	88-56	.611	1st	IL Champs; AAA Champs
	2012	Columbus	International	AAA	75-69	.521	2nd	
i	MINIOE	Z LATOT C			607-511	577		

SARBAUGH'S PLAYING RECORD

YEAR	CLUB	AVG	G	AB	R	Н	2B	3B	HR	RBI	BB	SO	SB
1989	3 Teams (+)	.274	44	146	24	40	11	0	2	16	11	33	0
1990	2 Teams (%)	.292	123	462	80	135	22	7	7	70	48	77	14
1991	2 Teams (#)	.248	81	277	40	66	12	1	7	34	34	52	4
1992	Canton-Akron	.233	38	120	19	28	5	0	2	18	8	21	1
1993	Canton-Akron	.249	85	277	29	69	13	5	6	31	20	44	3
1994	2 Teams (*)	.270	84	270	35	73	9	2	7	38	24	45	0
MINOR TOTALS		.265	455	1552	227	411	72	15	31	207	145	272	22

(+) A Helena, Rookie AZL Brewers, Rookie Beloit (%) A Reno, A Kinston

(#) A Kinston, AA Canton-Akron (*) AA Canton AAA Charlotte

STAFF ASSISTANTS



ARMANDO CAMACARO, who turns 42 on April 6, begins his 12th season on the Indians coaching staff. His duties include catching starting and relief pitchers and throwing batting practice along with assisting Indians positional coaches with functions relative to their positional responsibility.

"Cama" spent his entire 11-year professional career in the Indians organization, hitting .224 (299/1333) in 418 career games from 1999-09. He was signed out of the Tribe's Venezuelan Academy and spent two seasons in the VSL (1999-2000).

The Caracas-native now resides in Avon Lake, Ohio with his wife, Heidi, and their sons, Gabriel and Samuel.



KYLE HUDSON, 34, is currently in his fifth season in the Indians organization and his second as Major League Coaching Assistant, instructing the club's outfielders as well as handling advance scouting duties.

The Mattoon, IL native joined the Indians in 2017, serving as Bench Coach in his three campaigns at Class-A Lynchburg ('17), A Lake County (2018) and AAA Columbus (2019) Prior to joining the Indians he served as an assistant coach for his alma mater, the University of Illinois, where he was a three-year letter winner in baseball and football.

After posting the second-highest career average for the Illini (.376), he was drafted in fourth round of the 2008 draft by Baltimore, making his Major League debut with the Orioles in Sept. 2011 (14 total games). Wrapped up an eight-year professional career in 2015.

Resides in Peoria, IL with his wife. Shaela, and daughter, Hadley.



RICKY PACIONE, who turns 32 on April 25, begins his eighth season on the Indians coaching staff. His duties include catching starting and relief pitchers and throwing batting practice along with assisting Indians positional coaches with functions relative to their positional responsibility.

Ricky played professionally for two seasons in the Los Angeles Angels system after being selected in the 48th round of the 2011 draft out of Marist College (Poughkeepsie, NY). Following the conclusion of his playing career in the spring of 2013, he coached the Newburgh American Legion team that summer.

Rick was born in Newburgh, NY and now makes his offseason home in Davenport, FL. He was a first-team all-MAAC selection at Marist in 2011 and helped the Red Footborn of Marist in 2011 and helped the Red Footborn of Marist in 2011 and helped the Red Footborn of Marist in 2011 and helped the Red Footborn of Marist in 2011 and helped the Red Footborn of Marist in 2011 and helped the Red Footborn of Marist in 2011 and helped the Red Footborn of Marist in 2011 and helped the Red Footborn of Marist in 2011 and helped the Red Footborn of Marist in 2011 and helped the Red Footborn of Marist in 2011 and helped the Red Footborn of Marist in 2011 and helped the Red Footborn of Marist in 2011 and helped the Red Footborn of Marist in 2011 and helped the Red Footborn of Marist in 2011 and helped the Red Footborn of Marist in 2011 and helped the Red Footborn of Marist in 2011 and helped the Red Footborn of Marist in 2011 and helped the Red Footborn of Marist in 2011 and helped the Red Footborn of Marist in 2011 and helped the Red Footborn of Marist in 2011 and helped the Red Footborn of Marist in 2011 and helped the Red Footborn of Marist in 2011 and helped the Red Footborn of Marist in 2011 and helped the Red Footborn of Marist in 2011 and helped the Red Footborn of Marist in 2011 and helped the Red Footborn of Marist in 2011 and helped the Red Footborn of Marist in 2011 and helped the Red Footborn of Marist in 2011 and helped the Red Footborn of Marist in 2011 and helped the Red Footborn of Marist in 2011 and helped the Red Footborn of Marist in 2011 and helped the Red Footborn of Marist in 2011 and helped the Red Footborn of Marist in 2011 and helped the Red Footborn of Marist in 2011 and helped the Red Footborn of Marist in 2011 and helped the Red Footborn of Marist in 2011 and helped the Red Footborn of Marist in 2011 and helped the Red Footborn of Marist in 2011 and helped the Red Footborn of Marist in 2011 and helped the Red Footborn of Marist in 2011 and helped the Red Footborn of Marist in 2011 and helped the Red Foo a 2009 NCAA regional. He was an Academic All-American in 2011, the first in Marist baseball history.



JUSTIN TOOLE, 34, begins his second season on the Major League staff as Hitting Analyst after serving as the Hitting Coach for AA Akron in 2019. He transitioned into a coaching role following Spring Training in 2016 as the HC in Mahoning Valley and moved up to Lake County and Lynchburg, respectively, in 2017 and 2018.

The native of Council Bluffs, Iowa originally signed with Cleveland as a non-drafted free agent in 2009, spending seven seasons in the organization, reaching Triple-A Columbus on five occasions. Toole batted .249 with 61 doubles and 146 RBI over seven minor league seasons and was a 2011 Carolina League All-Star at Class-A Kinston.

Toole played collegiately at the University of Iowa and wrote a book, "9 in 9," chronicling his August 25, 2012 game with the Carolina Mudcats in which he accomplished the rare feat of playing all nine positions in one game.

Justin, his wife, Lauren, and son, Julian, reside in Copley, Ohio...



BRIAN SWEENEY 85

Age: 46. born June 13, 1974 in Yonkers, NY

Resides: Clifton Park, NY Position: Bullpen Coach

Rats: R Throws: R Heiaht: 6-2

MANAGERIAL/COACHING CAREER

Beginning his fourth season on the Major League staff and his second as Bullpen Coach... The pitching staff has finished in the top-4 in AL ERA in each of the last three campaigns and led the AL in ERA in 2020 (3.29; 2nd-lowest in MLB)... In his previous role, Brian complied and decimated advance scouting reports and statistical data for the Major League staff and was a key contributor to the success and development of the club's current Major League pitchers...Joined the Indians organization in 2018 after three seasons in the Philadelphia Phillies Player Development system, spending the 2016 and 2017 seasons as the Pitching Coach for the Class-A Lakewood BlueClaws... Spent 2015 as a coach for the Gulf Coast League Phillies (Rookie), his first year as a coach at the professional level.

PLAYING CAREER

Was originally signed by the Seattle Mariners in 1996 out of the independent Heartland League and spent eight years in their minor league system before making his Major League debut in 2003...Pitched in 73 Major League games and went 4-2 with two saves and a 3.38 ERA between the Mariners (2003 & 2010) and San Diego Padres (2004 & 2006)...Spent three years in Japan pitching for the Nippon Ham Fighters, 2007-09...Overall pitched professionally for 18 seasons from 1996-2013... Played for Team Italy in the 2013 WBC (4 games, 2.70 ERA, 1ER, 3.1IP) and was the Pitching Coach for the Italian squad in the 2017 tournament.

PERSONAL/MISCELLANEOUS

Full name BRIAN EDWARD SWEENEY...Wife, Connie, owns a dance studio in Clifton Park...Daughter, Ava, attends New Paltz University and Mia is a competitive dancer...Has a BS in biology from Mercy College, where he attended from 1993-96, earning East Coast Conference Scholar Athlete of the Year as a junior...Graduated from Archbishop Stepinac High School in White Plains, NY in 1992...Is a volunteer firefighter in the offseason for the West Crescent Fire Department in Halfmoon, NY.

					PIT	CHIN	G RE	CORD							
YEAR	CLUB	W	L	ERA	G	GS	CG	SHO	SV	IP	Н	R	ER	ВВ	SO
1996	Lafayette (Ind)	6	0	2.20	9	5	3	0	0	49.0	32	13	12	13	52
1997	Lancaster	6	3	3.80	40	0	0	0	1	85.1	83	39	36	21	73
1998	Lancaster	6	0	3.63	17	4	0	0	0	52.0	41	26	21	21	48
1999	3 Teams (+)	4	8	5.07	33	19	0	0	1	136.2	165	89	77	36	107
2000	2 Teams (%)	4	4	3.69	21	8	0	0	1	53.2	58	24	22	20	28
2001	San Antonió	7	4	3.80	37	9	0	0	1	104.1	117	47	44	23	96
2002	Tacoma	9	5	3.80	30	23	1	1	2	142.0	157	67	60	28	113
2003	Seattle	0	0	1.93	5	0	0	0	0	9.1	7	2	2	1	7
	Tacoma	11	10	4.28	29	21	0	0	0	141.0	165	80	67	32	115
2004	San Diego	1	0	5.65	7	2	0	0	0	14.1	20	9	9	2	10
	Portland	11	4	3.83	24	23	0	0	0	138.2	130	65	59	42	110
2005	2 Teams (#)	7	9	4.01	30	26	0	0	0	161.2	191	81	72	36	111
2006	San Diego	2	0	3.20	37	0	0	0	2	56.1	53	22	20	16	23
	Portland	2	1	4.70	7	5_	0	0	0	30.2	33	17	16	7	22
2007	Nippon (Japan)	6	8	3.70	21	17	0	0	0	109.1	109	47	45	36	56
2008	Nippon (Japan)	12	5	3.48	28	25	1	1	0	163.0	139	65	63	72	90
2009	Nippon (Japan)	5	8	5.32	21	21	1	0	0	118.1	144	73	70	52	58
2010	Seattle	1	2	3.16	24	0	0	0	0	37.0	33	16	13	6	14
	Tacoma	2	1	2.51	15	0	0	0	1	28.2	20	11	8	8	32
2011	Buffalo	5	5	4.34	32	8	0	0	1	85.0	92	46	41	22	67
0040	Somerset (Ind)	1	0	2.57	1	1	0	0	0	7.0	4	2	2	0	8
2012	Tacoma	6	4	4.63	27	10	0	0	1	95.1	91	53	49	24	55
2013	Tacoma	8	3	3.96	36	10	0	0	0	97.2	104	46	43	21	77
	LGE. TOTALS	88	61	4.09	378	166	1	1	9	1352.2	1447	691	615	341	1054
JAPAN	TOTALS	23	21	4.10	70	63	2	1	0	390.2	392	185	178	160	204
MAJOR	LGE. TOTALS	4	2	3.38	73	2	0	0	2	117.0	113	49	44	25	54



TY VAN BURKLEO <u> 29</u>

Age: 58, born October 7, 1962 in Oakland, CA

Resides: Grass Valley, CA Position: Hitting Coach

Bats: L Throws: L Height: 6-5

MANAGERIAL/COACHING CAREER

Begins his ninth season as the Hitting Coach of the Cleveland Indians, his 40th season in professional baseball, his 14th coaching at the Major League level...In his first season as Indians Hitting Coach in 2013, Cleveland's offense ranked fourth in runs (745) and walks (562) in the American League...In 2016, the Indians finished second in the A.L. in runs, increasing their runs scored total from 669 to 777... Cleveland scored exactly 818 runs in 2017 & 2018, good for third-most in the circuit over that span...Was interim Major League Hitting Coach for the Houston Astros to conclude the 2012 season...Prior to his interim stint in August, he served as the Hitting Coordinator in the Houston Player Development System in 2011-12...Was Bench Coach for the Seattle Mariners and Don Wakamatsu in 2009-2010 and was the Hitting Coach of the Oakland A's in 2007-08...Began his coaching career at Class A Lake Elsinore as a player/coach in 1996 in the Angels system before coaching in Arizona's Player Development System for four seasons from 1997-2000...Was the Minor League Roving Hitting Instructor for the Anaheim Angels from 2001-2006 prior to joining the A's.

PLAYING CAREER

Signed as a non-drafted free agent by the Milwaukee Brewers in 1981...Enjoyed a 15-year professional playing career, appearing in 14 Major League games in 1993 (California) and 1994 (Colorado) before transitioning to coaching in 1996...Played in Japan for four seasons from 1988-1991, leading the 1988 Seibu club to the Japan League title and earning Player of the Year honors (.268, 38HR, 90RBI)...Made MLB debut on July 28, 1993...Lone Major League HR came on August 16, 1993 off Detroit's Bill Gullickson.

PERSONAL/MISCELLANEOUS

Full named TYLER LEE VAN BURKLEO...Wife. Christine...Has five children: Britney. Cameron. Sierra. Devin and Walker...Graduated from Chatsworth (CA) High School in 1980 and attended Los Angeles Valley College for one year in 1981 prior to signing with Milwaukee.

				PLA	YING R	ECOR	D						
YEAR	CLUB	AVG	G	AB	R	Н	2B	3B	HR	RBI	BB	SO	SB
1982	Beloit	.240	129	412	61	99	21	1	22	65	77	135	5
1983	Stockton	.205	111	347	42	71	23	3	7	37	40	117	8
1984	Stockton	.163	47	129	14	21	5	0	1	12	22	48	2
	Peoria	.315	26	73	13	23	7	1	1	10	15	27	4
1985	Redwood	.276	118	366	53	101	20	5	10	52	52	99	8
1986	Palm Springs	.268	135	485	94	130	28	3	22	108	97	128	11
1987	Midland	.328	48	183	38	60	12	4	12	33	23	58	3
	Seibu (Japan)	.279	34	122	19	34	-	-	6	20	-	-	-
1988	Seibu (Japan)	.268	118	366	67	98	10	2	38	93	-	-	-
1989	Seibu (Japan)	.210	36	119	14	25	-	-	6	11	-	-	-
1990	Seibu (Japan)	.196	41	112	22	22	-	-	9	22	-	-	-
1991	Hiroshima (Japan)	.203	29	59	2	12	-	-	2	5	-	-	-
1992	Edmonton	.273	135	458	83	125	28	7	19	88	75	100	20
1993	Vancouver	.274	105	361	47	99	19	2	6	56	51	89	7
	California	.152	12	33	2	5	3	0	1	1	6	9	1
1994	Colorado Springs	.271	128	428	90	116	28	3	21	86	82	111	4
	Colorado	.000	2	5	0	0	0	0	0	0	0	1	0
1995	Colorado Springs	.286	76	231	43	66	14	2	14	57	29	57	2
1996	Lake Elsinore	.312	61	202	44	63	14	3	14	50	58	42	4
MINOR	TOTALS	.265	1119	3675	622	974	219	34	149	654	621	1011	78
MLB TO	TALS	.132	14	38	2	5	3	0	1	1	6	10	1



CARL WILLIS

Age: 60, born December 28, 1960 in Danville, VA

Resides: Durham. NC Position: Pitching Coach

51

Bats: I Throws: R Heiaht: 6-4

MANAGERIAL/COACHING CAREER

In his fourth season on Terry Francona's staff after Oct. 26, 2017 hiring...Overall this is his 11th season as Indians Pitching Coach and 18th at the Major League level...The pitching staff has finished in the top-4 in American League ERA in each of the last three campaigns and led the AL in ERA in 2020 (3.29; 2nd-lowest in MLB)... Was Pitching Coach of the Boston Red Sox from May 2015-2017...The 2017 Sox staff finished second to Cleveland in 2017 in AL ERA (4th-lowest in MLB)... Began 2015 as pitching coach for the Indians' Triple-A Columbus Clippers and was a Special Assistant to Baseball Operations for Cleveland in 2014...Served four

AL CY YOUNG WIN UNDER WILLIS' TUT	
CC Sabathia (CLE)	2007
Cliff Lee (CLE)	2008

Félix Hernández (SEA) 2010 Rick Porcello (BOS) 2016 Shane Bieber (CLE) 2020

seasons (under Eric Wedge) as Pitching Coach of the Seattle Mariners from August 2010-2013...During his first tenure with the Indians (2003-09), he guided the club to the AL ERA title in 2005 (3.61) and tutored AL Cy Young Winners CC Sabathia (2007) and Cliff Lee (2008)...Began 2010 as Mariners Minor League Pitching Coordinator...Began coaching career with 13 seasons in the Indians organization from 1997-2009...Worked his way up from Short-A Watertown (1997) and Rookie-level Burlington (1998) to Single-A Columbus (1999), Double-A Akron (2000) and then Triple-A Buffalo (2001-02).

PLAYING CAREER

Right-hander enjoyed a nine-year MLB playing career...Pitched on two teams that went on to win the World Series (1984 Tigers and 1991 Twins)...Went 22-16 with 13 saves and a 4.25 ERA (184 ER/390.0 IP) in 267 Major League games (2 starts) between the Tigers (1984), Reds (1984-86), White Sox (1988), and Twins (1991-95)...From 1991-93, went 18-6 with a 2.78 ERA (70 ER/226.1 IP) in 152 appearances, all in relief...Posted career bests in wins (8-3) and ERA (2.63) over 40 games with the 1991 Twins...Helped MIN to that year's World Series title with a 2.92 ERA (4 ER/12.1 IP) over seven relief appearances in the postseason...Selected by Detroit in the 23rd round of the 1983 June Draft out of the University of North Carolina-Wilmington.

PERSONAL/MISCELLANEOUS

Full name CARL BLAKE WILLIS...Married, Rachel...Has a daughter, Ally, and two sons, Daniel and Bryson...Has three grandsons, Grady, Luke and Lawson...Is a 1979 graduate of Piedmont Academy in Providence, NC where he played baseball and basketball...Earned a bachelor's degree in Park and Recreation Management at the University of North Carolina-Wilmington...Played four years of baseball for the Seahawks and was inducted into the school's Athletic Hall of Fame in 1998.

YEAR	CLUB	W	L	ERA	G	GS	CG	SHO	SV	IP	Н	R	ER	BB	SO
1984	Detroit	0	2	7.31	10	2	0	0	0	16.0	25	13	13	5	4
	Cincinnati	0	1	3.72	7	0	0	0	1	9.2	8	4	4	2	3
1985	Cincinnati	1	0	9.22	11	0	0	0	1	13.2	21	8	14	5	6
1986	Cincinnati	1	3	4.47	29	0	0	0	0	52.1	54	29	26	32	24
1988	Chicago (AL)	0	0	8.25	6	0	0	0	0	12.0	17	12	11	7	6
1991	Minnesota	8	3	2.63	40	0	0	0	2	89.0	76	31	26	19	53
1992	Minnesota	7	3	2.72	59	0	0	0	1	79.1	73	25	24	11	45
1993	Minnesota	3	0	3.10	53	0	0	0	5	58.0	56	23	20	17	44
1994	Minnesota	2	4	5.92	49	0	0	0	3	59.1	89	48	39	12	37
1995	Minnesota	0	0	94.50	3	0	0	0	0	0.2	5	7	7	5	0
	LGE. TOTALS LGE. TOTALS	39 22	33 16	4.17 4.25	312 267	21 2	0	0	51 13	612.1 390.0	690 424	329 210	284 184	208 115	299 222
POST S	EASON TOTALS	0	0	2.92	7	0	0	0	0	12.1	8	4	4	2	5

BEHIND THE SCENES



MIKE BARNETT begins his sixth season with the Cleveland Indians as Major League Replay Coordinator and Staff Assistant. Mike serves as the main communication liaison between the dugout and clubhouse replay system during games, assisting Terry Francona and DeMarlo Hale on potential replay challenges and assists Indians hitting coaches and batters with advanced reports on opposing pitchers. He served as Bench Coach on the Major League staff in 2020 after Brad Mills departed for the season.

Barnett, 61, was the Minor League Hitting Coordinator of the Toronto Blue Jays from 2013-15 prior to joining Cleveland in January 2016. He was the Blue Jays' Major League Hitting Coach (2002-05) and was also Hitting Coach for the Kansas City Royals (2006-08) and Houston Astros (2011-12) with Mills. He served as hitting coach at all levels of the White Sox system from 1990-97, where he worked with Terry Francona, before moving to the Diamondbacks, where he was Hitting Coach at the AAA level from 1998-2001. During the 1994 season he was the Hitting Coach in AA Birmingham for Francona, working with Michael Jordan.

He resides in Knoxville, TN. A graduate of Ohio University with a degree in Sports Administration, Barnett also worked in the Yankees organization as bullpen coach/catcher for the Columbus Clippers (1979-81) and Assistant Administrator of Baseball Operations from 1982-87. He also coached at the University of Tennessee (1988-89). Born in Columbus, he played catcher at Ohio University before his playing career was cut short due to a shoulder injury.



BRIAN MILES begins his second season as the Mental Performance Coordinator for the Major League club. Originally from Newtown, CT, Brian spent the previous four seasons (2016-19) as the Mental Performance Coordinator of the organization's Player Development system, working with the team's minor league players and staff.

Prior to joining the Tribe, Miles spent three and a half years working with the United States Army's Comprehensive Soldier and Family Fitness programs in both Fort Bliss, TX, and Fort Drum, NY. During his time working with the military, Miles had the opportunity to work with the Fort Drum Best Ranger Teams that compete annually at Fort Benning, GA, and various other units at both installations. Prior to his work with the U.S. Army, Miles worked with various college and amateur athletics programs at Springfield College. He is a Certified Mental Performance Consultant (CMPC) through the Association for Applied Sport Psychology (AASP).

Brian is a 2009 graduate of Montclair State University (NJ) and earned a Master's of Education in Psychology from Springfield College (MA) in 2012. He resides in Westlake, OH with his wife, Megan and daughter, Marlow.





LONNIE SOLOFF is in his 18th season with the Cleveland Indians and his eighth leading Medical Services. He was elevated to Vice President, Medical Services prior to the 2019 campaign after taking an expanded role as Senior Director, Medical Services in 2014.

Lonnie's position focuses on research and development pertaining to physical development, performance enhancement, sports science and injury prevention while assisting club executives in short-term and long-term injury risk assessments relative to strategic amateur and professional player personnel decisions. Lonnie continues to supervise the organization's Athletic Trainers, Strength & Conditioning Coaches and Team Physicians; overseeing injury treatment, rehabilitation systems and physical development at both the Major League and Minor League levels.

Soloff, the club's Head Athletic Trainer for ten seasons from 2004-13, joined the club after spending five years as Assistant Athletic Trainer and physical therapist for the Cincinnati Reds. Lonnie and his staff are widely respected around the professional sports industry and following the 2016 and 2007 campaigns, the Indians Athletic Training and Medical staffs were recognized as MLB's best by a membership of their peers, PBATS and Baseball Prospectus, a leading baseball research and content organization. In addition to serving as American League athletic trainer for the 2012 MLB All-Star game, Soloff was honored to represent his country working as an athletic trainer with Team USA during their Gold Medal run in the 2017 World Baseball Classic

While attending St. Louis University, Soloff graduated summa cum laude with a bachelor's degree in Exercise Science, a master's degree in Physical Therapy and attained his certification in athletic training. In 2013, Lonnie completed post-graduate coursework towards a Doctorate in Physical Therapy from Northeastern University in Boston. Most recently, Soloff is a graduate of Leadership Cleveland's class of 2019. Lonnie has taken an active role in teaching orthopedics and baseball sports medicine, which has enabled him to lecture nationally and participate in research studies. The 46-year old is a member of the NATA and APTA and began his career in baseball with the St. Louis Cardinals in 1996 as part of the **PBATS** internship program.

Lonnie, a native of New Orleans, resides in Avon Lake, OH with his wife and three children.

ATHLETIC TRAINING, CONT.



JAMES QUINLAN begins his eighth season as the Head Athletic Trainer with the Cleveland Indians after spending 2012 and 2013 in the same position with the Tribe's Triple-A affiliate, the Columbus Clippers.

The Havertown, PA native joined the organization prior to the 2007 season as the Athletic Trainer of the Mahoning Valley Scrappers and beginning in 2008 began a four-year term as the club's Rehabilitation Coordinator based out of the Goodyear (AZ) Player Development Complex. James then transitioned to Athletic Trainer in Columbus starting in 2012. In 2019, he was selected as the AL Head Athletic Trainer for the MLB All Star Game at Progressive Field in Cleveland, OH.

James, 40, graduated from Temple University in 2003 and received his Doctorate in Physical Therapy from Widener University (PA) in 2007. Quinlan, who began his career in baseball as a bat boy and clubhouse attendant with the Philladelphia Phillies, also served as an Athletic Training intern with the Phillies in 2003. He is a member of the American Physical Therapy Association (APTA) & National Athletic Trainers Association (NATA).

He and his wife, Erin, reside in Avon Lake, OH with their two children.



JEFF DESJARDINS, 47, is entering his 12th season as an **Assistant Athletic Trainer** on the Major League staff and his 21st season in the Indians organization.

Desjardins spent nine seasons as a Minor League Athletic Trainer in the Cleveland Indians Player Development System from 2001-09. He spent three seasons (2007-2009) serving a dual role as the Indians Athletic Training Coordinator and Athletic Trainer at the club's Triple-A affiliates in Buffalo, NY and Columbus, OH. In 2005 and 2006, he was the Athletic Trainer for the Indians AA Akron affiliate. In 2006, he was named the Eastern League Athletic Trainer of the Year and was selected to represent the Indians in the Arizona Fall League. He held the same position in Kinston, NC in 2004 and in Lake County, OH in 2003. Desjardins originally joined the Indians organization in 2001 as the Athletic Trainer in Burlington, NC and served in that role for two seasons. In 2019, he was selected as the AL Assistant Athletic Trainer for the MLB All Star Game at Progressive Field in Cleveland, OH. In 2016, Jeff shared honors with the entire Cleveland Indians Medical staff as they were named the "Major League Athletic Training Staff of the Year" by the Professional Baseball Athletic Trainers Society. Jeff served on the Athletic Training Staff at the 2019 All-Star Game in Cleveland.

A graduate of Plymouth State College in Plymouth, NH, Desjardins is a certified Athletic Trainer and a certified Strength and Conditioning specialist. He is also an American Red Cross First Aid and CPR Instructor.

The Gorham, Maine native currently resides in Cleveland with his family.



CHAD WOLFE enters his third season as the club's Assistant Athletic Trainer and is entering his 18th overall season as an Athletic Trainer in the organization. After spending a single season at rookie-level Mahoning Valley in 2004, Chad incrementally increased his time at each level by one year, beginning with Lake County in 2005 (2005-06) and concluding with five campaigns in Triple-A Columbus (2014-18). He spent three seasons in A Kinston, 2007-09, and four in AA Akron, 2010-13. Additionally, he spent two seasons as the Head Athletic Trainer for Aguilas Cibaenas (2012-13) in the Dominican Winter League, was named Carolina League Athletic Trainer of the Year in 2008 and the following year represented the organization in the Arizona Fall League.

The Graham, NC native earned his graduate and undergraduate degrees from East Carolina University, earning a master's degree in Health Education in 2003. Chad graduated from Southern Alamance High School in Graham, NC in 1997. Chad and his wife, Sarah, reside in Macedonia with their two children.



JIM MEHALIK enters his 27th season with the Cleveland Indians, serving in 2021 as a **Physical Therapy Consultant**. Along with Lonnie Soloff, James Quinlan and the Athletic Training Staff, Jim coordinates the rehabilitation and physical therapy programs for the organization's injured players.

After graduating from Ohio State in 1988 with a degree in Allied Health Sciences, Jim was a Staff Therapist at Lorain Community Hospital and later was the Director of Rehabilitation at Lutheran Hospital from 1993-2010. In 2010, he assumed his current role as a Clinical Rehabilitation Manager at the Cleveland Clinic. Jim went on to earn his Doctorate of Physical Therapy degree from the University of Montana in 2012.

Mehalik, 55, resides in Brunswick Hills, OH with his wife, Lisa. They have three children, Halev. Jacob and Hannah.

ATHLETIC TRAINING, CONT.



BETH MIGNANO begins her sixth season as the club's Soft Tissue/Manual Therapist.

A licensed massage therapist and certified Physician Assistant with more than two decades of experience with elite athletes, Beth brings a unique lens and skill set to the Indians Sports Medicine staff. Also, a member of USA Track and Field and USA Swimming sports medicine, she has supported Team USA in 16 different countries, including the 2012 and 2016 Summer Olympic Games. Prior to joining the Indians, her experience in professional sports includes private and organizational work with WWE, NHL. NFL. MMA and ATP athletes.

She earned a Bachelor of Exercise Science degree from the University of South Florida and a Master of Clinical Medical Science and Physician Assistant degree from Barry University. Beth off-seasons in her hometown of Boca Raton, FL. She is an avid reader, swimmer and an Ironman finisher.

STRENGTH AND CONDITIONING



JOE KESSLER is entering his 12th season as the Major League Strength and Conditioning Coach after being named to the position on January 8, 2010. Joe was named MLB Strength Coach of the Year by his MLB peers at the 2018 Winter Meetings and served as the Strength Coach at the 2019 All-Star Game in Cleveland.

Kessler, 40, originally joined the Indians organization in March of 2009. He spent the 2009 season as an Assistant Strength and Conditioning Coach in Goodyear, Arizona, where he worked with players based out of the Goodyear Complex and assisted those who were rehabilitating from previous injuries. Kessler's previous experience includes two years as the Director of Athletic Development for OAK Athletic Development in Bourbonnais, IL and spent two seasons as a Strength and Conditioning Assistant with the Indianapolis Colts from 2005-07 after interning with the Chicago Bears in 2004.

Joe is a 2004 graduate of Illinois State University where he majored in Kinesiology with a concentration in Exercise Science. He is a big fan of University of Michigan football.



NELSON PEREZ begins his 15th season with the Indians organization and 12th as Assistant Major League Strength Coach.

Nelson is based out of Cleveland where he assists Joe Kessler in all phases of the club's Strength and Conditioning operation. In the offseason, he visits Latin American-based players regularly and also assists the 40-man Latin-born players with their off season workout plans. His tenure with the club began in 2007 as the Strength Coach at Class-A Lake County, working in Kinston and for the Arizona Rookie League club in subsequent seasons before assuming his current role in 2010.

Nelson is a native of Aquada. Puerto Rico and currently resides in North Ridgeville. Ohio with his wife, Nilmaris, and their three children, Nelson, Tian and Nelina. He is a 2004 graduate of the University of Puerto Rico-Ponce, where he majored in Athletic Training, Nelson interned with the Tribe's Athletic Training staff in the spring of 2006. He was the Strength Coach for the 2017 WBC runner-up Puerto Rican team and served on the Strength and Conditioning staff at the 2019 All-Star Game

HISTORY OF TRIBE ATHLETIC TRAINERS

From 1921-2003, the Indians employed just four Athletic Trainers starting with Fred Weisman (1921-49). Wally Bock (1950-70) followed Weisman, Jim Warfield (1971-96) followed Bock and Paul Spicuzza was head athletic trainer from 1996-2003.

2021 ROSTER FORMATION

Player	Bieber, Shane June 2016 4th UC Santa Barbara Carlos Muniz													
Bieber, Shane June 2016		Draft Year	Round Scho	ool	<u>Scout</u>									
Civale, Asron June 2016 3rd Northeastern June 2017 4th Univ. of Virginia Bob Mayer Les Pajar	Bieber, Shane	June 2016	4th UC S	Santa Barbara	Carlos Muniz									
Clement, Ernie Hentges, Sam June 2014 4th Mounds View Hs (MN) Les Pajari Mark Allen Mounds View Hs (MN) Les Pajari Mark Allen Mounds View Hs (MN) Mounds View Hs (MN) Mark Allen Mounds View Hs (MN) Mark Allen Mounds View Hs (MN) Mark Allen Mark Allen Mounds View Hs (MN) Mark Allen Mark Al	Bradley, Bobby													
Hentges, Sam June 2014														
Hill, Cam June 2016 2nd Holy Ghost Prep (PA) June 2016 2nd Holy Ghost Prep (PA) June 2017 Sth Holy Ghost Prep (PA) Mike Kanen Mike Kanen Mike Kanen June 2015 Stat (42nd) Royal Palm Beach (FL) HS June 2017 Sth Gonzaga Conor Glassey Carlos Muniz June 2017 Sth UC Santa Barbara Carlos Muniz June 2018 June 2017 Sth UC Santa Barbara Carlos Muniz June 2018 June 2018 State June 2018	Hentges Sam			nds View HS (MN)										
Jones, Nolan Karinchak, James June 2016 2nd Holy Ghost Prep (PA) Mike Kanen McKenzie, Triston June 2017 9th Bryant College Conor Glassey June 2017 8th Gonzage Carlos Muniz Conor Glassey Carlos Muniz Conor Glassey Carlos Muniz Carlos Mun				ands Community College (OK)										
McKenzie, Triston Morgan, Eli June 2015 1st (42nd) Royal Palm Beach (FL) HS June Alvarez Conor Glassey Conor Glassey Carlos Muniz Conor Glassey Carlos Muniz Conor Glassey Carlos Muniz Carl	Jones, Nolan	June 2016	2nd Holy	Ghost Prep (PA)										
Morgan, Eli June 2017				int College										
Nelson, Kyle														
Pérez, Roberto June 2008 33rd Lake City Community Collège Mike Soper June 2016 12th Ball State UCLA UCLA Carlos Muniz Don Lyle														
Plesac, Zach June 2016														
Plutko, Adam June 2013					Junie Melendez									
Player	Plutko, Adam	June 2013			Carlos Muniz									
Name	Zimmer, Bradley		1st (21st) Univ	ersity of San Francisco	Don Lyle									
Player				ED BY TRADE (16)										
Allen, Logan # San Diego	Player From Date With For													
New York-NL January 7, 2021 New Miler November 14, 2018 New Good Nation November 14, 2019 New Miler November 14, 2019 New York-NL January 7, 2021 New Miler November 14, 2019 New Miler November 14, 2019 New York-NL January 7, 2021 New Miler November 14, 2019 New Miler November 14, 2019 New Miler November 14, 2019 New York-NL January 7, 2021 New Miler November 14, 2019 New York-NL January 7, 2021 New York-NL January	Allen, Logan #	San Diego	July 31, 2019											
Arias, Gabriel San Diego					OF Taylor Trammell (CIN to SD)									
Arias, Gabriel San Diego August 31, 2020 Bauers, Jake # Tampa Bay December 13, 2018 Clase, Emmanuel Clase, Emm				OF Franmil Reves (from SD)										
Bauers, Jake # Tampa Bay December 13, 2018 cash (to Seattle) RHP Matt Waldron* Clase, Emmanuel Texas December 15, 2019 OF Delino DeShields RHP Cole Sulser Clase, Emmanuel Texas December 15, 2019 OF Delino DeShields RHP Corey Kluber The Corey Kluber The Corey Kluber RHP Corey Kluber The Corey Kluber	Arias, Gabriel	San Diego	August 31, 2020	RHP Cal Quantrill	RHP Mike Clevinger									
December 13, 2018 Cash (Naylor/C Austin Hedges RHP Cole Sulser RHP Corey Klüber RHP Carlos Carrasco RHP Josh Wolf RHP Carlos Carrasco RHP Josh Wolf RHP Carlos Carrasco RH														
Bauers, Jake # Tampa Bay December 13, 2018 cash (to Seattle) INF Yendy Diaz RHP Cole Sulser					RHP Matt Waldron*									
Clase, Emmanue Texas	Bauers, Jake #	Tampa Bay	December 13, 2018	cash (to Seattle)	INF Yandy Díaz									
Giménez, Andrés New York-NL Hedges, Austin San Diego August 31, 2020 INF Gabriel Arias LHP Josh Wolf OF Isaiah Greene INF Gabriel Arias LHP Josh Wolf OF Isaiah Greene RHP Mike Clevinger OF Greg Allen RHP Matt Waldron* RHP Matt Waldron* RHP Matt Waldron* RHP Jefry Rodriguez INF Andruw Monasterio* Luplow, Jordan Pittsburgh November 14, 2018 INF Max Moroff RHP Jefry Rodriguez RHP Dante Mendoza RHP Isanaj Thomas International bonus pool money Mercado, Oscar St. Louis July 31, 2019 International bonus pool money Mercado, Oscar St. Louis July 31, 2019 International bonus pool money Mercado, Oscar St. Cincinnati July 31, 2019 INF Jefry Group International bonus pool money Mercado, Oscar St. Concinnati July 31, 2019 INF Jefry Group International bonus pool money Mercado, Oscar St. Concinnati July 31, 2019 INF Jefry Group International bonus pool money OF Yasiel Puig (from CIN) OF Yasiel Puig (from CIN) OF Taylor Trammell (CIN to SD) OF Taylor Trammell (CIN to SD) OF Greg Allen RHP Matt Waldron* RHP Josh Wolf OF Greg Allen RHP Matt Waldron* RHP Matt Waldron* RHP Josh Wolf OF Saiah Greene RHP Carlos Carrasco RHP Dordan Milbrath AS FREE AGENT (3) Player Date Taylor, Beau* Dec. 6, 2019 Remandez, Cesar Jan. 29, 2021 Mejia, Jean Carlos Nov. 29, 2013 Stephan, Trevor* Dec. 10, 2020				,	RHP Cole Sulser									
RHP Josh Wolf OF Isaiah Greene	Clase, Emmanuel													
New York-Name New York-NL	Gimenez, Andres	New York-INL	January 7, 2021											
Hedges, Austin San Diego August 31, 2020 INF Gabriel Arias LHP Mike Clevinger OF Greg Allen RHP Matt Waldron* RHP Diego Cantillo INF Owen Miller/OF Josh Naylor RHP Matt Waldron* RHP Jordy Andrew Monasterio* INF Erik González RHP Janhaj Thormas RHP Janhaj Thormas International bonus pool money Maton, Phil San Diego July 12, 2019 International bonus pool money Mercado, Oscar St. Louis July 31, 2019 LHP Logan Allen (from SD) OF Conner Capel OF Josh Naylor, Josh San Diego August 31, 2020 INF Gabriel Arias LHP Joep Cantillo INF Owen Miller RHP Mitk Waldron* RHP Mitk Waldron* RHP Mitk Waldron* RHP Matt Waldron* RHP Matt Waldron* RHP Datte Mendoza RHP Tanhaj Thormas International bonus pool money OF Conner Capel OF Josh Naylor (from SD) OF Fasiel Puig (from SD) OF Saiel Puig (from SD) OF Saiel Puig (from SD) OF Taylor Trammell (CIN to SD) RHP Trevor Bauer (CLE to CIN) OF Taylor Trammell (CIN to SD) INF Gabriel Arias LHP Joep Cantillo INF Owen Miller RHP Mitk Waldron* RHP Matt Waldron* OF Greg Allen RHP Matt Waldron* RHP Matt Wald					IVIII Callos Callasco									
LHP Joey Cantillo OF Greg Allen RHP Matt Waldron* RHP Cal Quantrill CY Sush Naylor RHP Matt Waldron* CY an Gomes Nov. 30, 2018 RHP Jordan Monasterio* CY an Gomes RHP Dante Mendoza RHP Tahnaj Thomas RHP Matt Waldron* RHP Matt Waldron* RHP Calouantrill CIN to SD OF Conner Capel OF Jhon Torres OF Yasiel Puig (from CIN) OF Taylor Trammell (CIN to SD) OF Taylor Trammell (CIN to SD) OF Framili RHP Matt Waldron* RHP Matt	Hedges, Austin	San Diego	August 31, 2020		RHP Mike Clevinger									
RHP Cal Quantrill				LHP Joey Cantillo	OF Greg Allen									
Dohnson, Daniel Washington Nov. 30, 2018 RHP Jefry Rodriguez INF Andruw Monasterio* INF Erik González RHP Dante Mendoza RHP Tahnaj Thomas RHP Tahnaj Thomas RHP Tahnaj Thomas International bonus pool money OF Conner Capel OF John Torres OF John Torres OF Tannaj Thomas					RHP Matt Waldron*									
November 14, 2018 November 14, 2018 November 14, 2018 NF Fark González RHP Dante Mendoza RHP Tahnaj Thomas RHP Tahnaj Thomas November 14, 2019 Novem	Johnson, Daniel	Washington	Nov. 30, 2018		C Yan Gomes									
Maton, Phil San Diego July 12, 2019 International bonus pool money Mercado, Oscar St. Louis July 31 2018 OF Conner Capel OF John Torres Moss, Scott # Cincinnati July 31, 2019 LHP Logan Allen (from SD) OF Yasiel Puig (from CIN) OF Yasiel Puig (from CIN) OF Franmil Reyes (from SD) Naylor, Josh San Diego August 31, 2020 INF Gabriel Arias LHP Joey Cantillo INF Owen Miller RHP Matt Waldron* OF Greg Allen RHP Matt Waldron* OF Josh Naylor/C Austin Hedges Reyes, Franmil # San Diego July 31, 2019 OF Yasiel Puig (from CIN) LHP Scott Moss (from SD) LHP Logan Allen (from SD) HP Dosh Naylor/C Austin Hedges Reyes, Franmil # San Diego July 31, 2019 OF Yasiel Puig (from CIN) INF Victor Nova (from SD) LHP Logan Allen (from SD) HP Dosh Naylor/C Austin Hedges Reyes, Franmil # February 4, 2019 OF Yasiel Puig (from CIN) INF Victor Nova (from SD) LHP Logan Allen (from SD) HP Dosh Naylor/C Austin Hedges Reyes, Franmil # San Diego July 31, 2019 OF Yasiel Puig (from CIN) INF Victor Nova (from SD) LHP Scott Moss (from CIN) INF Arches Giménez RHP Dosh Wolf OF Isaiah Greene Wittgren, Nick Miami February 4, 2019 RHP Jordan Milbrath AS FREE AGENT (3) Player Date Taylor, Beau* Dec. 6, 2019 Chang, Yu June 3, 2013 Ramirez, Harold Feb. 25, 2021 Hermandez, Cesar Jan. 29, 2021 Mejía, Jean Carlos Nov. 29, 2013 Stephan, Trevor* Dec. 10, 2020				INF Andruw Monasterio*										
Maton, Phil San Diego July 12, 2019 International bonus pool money	Luplow, Jordan	Pittsburgh	November 14, 2018	INF Max Moroff										
Maton, Phil San Diego July 12, 2019 International bonus pool money														
Moss, Scott # Cincinnati July 31, 2019 LHP Logan Allen (from SD) OF Taylor Trammell (CIN to SD)	Maton, Phil	San Diego	July 12, 2019											
Moss, Scott # Cincinnati July 31, 2019 LHP Logan Allen (from SD) OF Yasiel Puig (from CIN) OF Taylor Trammell (CIN to SD) Naylor, Josh San Diego August 31, 2020 INF Gabriel Arias LHP Joey Cantillo INF Owen Miller RHP Matt Waldron* RHP Matt Waldron* RHP Matt Waldron* RHP Matt Waldron* RHP Matt Waldron* RHP Matt Waldron* RHP Matt Waldron* RHP Matt Waldron* RHP Matt Waldron* RHP Matt Waldron* RHP Matt Waldron* RHP Matt Waldron* RHP Matt Waldron* RHP Matt Waldron* RHP Matt Waldron* RHP Matt Waldron* RHP Matt Waldron* RHP Matt Waldron* RHP Matt Waldron* RHP Matt Waldron* RHP Matt Waldron* RHP Matt Waldron* RHP Matt Waldron* RHP Matt Waldron* RHP Matt Waldron* RHP Matt Waldron* RHP Matt Waldron* RHP Matt Waldron* RHP Matt Waldron* RHP Matt Waldron* RHP Matt Waldron* RHP Matt Waldron* RHP Matt Waldron* RHP Matt Waldron* RHP Matt Waldron* RHP Matt Waldron* RHP Matt Waldron* RHP Matt Waldron* RHP Matt Waldron* RHP Matt Waldron* RHP Matt Waldron* RHP Matt Waldron* RHP Matt Waldron* RHP Matt Waldron* RHP Matt Waldron* RHP Matt Waldron* RHP Matt Waldron* RHP Matt Waldron* RHP Matt Waldron* RHP Matt Waldron* RHP Matt Waldron* RHP Matt Waldron* RHP Matt Waldron* RHP Matt Waldron* RHP Matt Waldron* RHP Matt Waldron* RHP Matt Waldron* RHP Matt Waldron* RHP Matt Waldron* RHP Matt Waldron* RHP Matt Waldron* RHP Matt Waldron* RHP Matt Waldron* RHP Matt Waldron* RHP Matt Waldron* RHP Matt Waldron* RHP Matt Waldron* RHP Matt Waldron* RHP Matt Waldron* RHP Matt Waldron* RHP Matt Waldron* RHP Matt Waldron* RHP Matt Waldron* RHP Matt Waldron* RHP Matt Waldron* RHP Matt Waldron* RHP Matt Waldron* RHP Matt Waldron* RHP Matt Waldron* RHP Matt Waldron* RHP Matt Waldron* RHP Matt Waldron* RHP Matt Waldron* RHP Matt Waldron* RHP Matt Waldron* RHP Matt Waldron* RHP Matt Waldron* RHP Matt Waldron* RHP Matt Waldron* RHP Matt Waldron* RHP Matt Waldron* RHP			July 31 2018		OF Conner Capel									
# 3-way trade OF Yasiel Puig (from CIN) INF Victor Nova (from SD) OF Taylor Trammeli (CIN to SD) Naylor, Josh San Diego August 31, 2020 INF Gabriel Arias LHP Joey Cantillo INF Owen Miller RHP Matt Waldron* RHP Matt Waldron* RHP Mike Clevinger OF Greg Allen RHP Matt Waldron* RHP Matt Waldron* CAustin Hedges Reyes, Franmil # San Diego August 31, 2020 INF Gabriel Arias LHP Joey Cantillo INF Owen Miller RHP Matt Waldron* OF Greg Allen RHP Mike Clevinger OF Greg Allen RHP Matt Waldron* OF Greg Allen RHP Mike Clevinger OF Greg Allen RHP Matt Waldron* OF Greg Allen RHP Mike Clevinger OF Greg Allen RHP Matt Waldron* OF Greg Allen RHP Mike Clevinger OF Greg Allen RHP Matt Waldron* OF Greg Allen RHP Mike Clevinger OF Greg Allen RHP Mike Clevinger OF Greg Allen RHP Matt Waldron* OF Greg Allen RHP	N C##	Cinninnati	I.J. 24 2040	LUD Lanca Allea (fram CD)										
# 3-way trade Naylor, Josh San Diego August 31, 2020 INF Gabriel Arias LHP Joey Cantillo INF Owen Miller RHP Matt Waldron* RHP Scott Moss (from CIN) RHP Trevor Bauer (CLE to CIN) RHP Trevor Bauer (CLE to CIN) RHP Scott Moss (from CIN) RHP Trevor Bauer (CLE to CIN) RHP Scott Moss (from CIN) RHP Gardes Giménez RHP Josh Wolf RHP Carlos Carrasco RHP Josh Wolf RHP Carlos Carrasco RHP Josh Wolf RHP Carlos Carrasco RHP Carlos Carrasco RHP Josh Wolf RHP Carlos Carrasco RHP Josh Wolf RHP Jordan Milbrath	Woss, Scott #	Cincinnati	July 31, 2019	OF Yasiel Puig (from CIN)	OF Taylor Trammell (CIN to SD)									
Naylor, Josh San Diego August 31, 2020 INF Gabriel Arias LHP Joey Cantillo OF Greg Allen RHP Mike Clevinger OF Greg Allen RHP Matt Waldron*	# 3-wav trade			INF Victor Nova (from SD)	or laylor frammon (on to ob)									
LHP Joep Cantillo NF Own Miller RHP Matt Waldron*				OF Franmil Reyes (from SD)										
NEF Owen Miller RHP Matt Waldron*	Naylor, Josh	San Diego	August 31, 2020											
* As Player To Be Named Later Quantrill, Cal San Diego August 31, 2020 INF Gabriel Arias LHP Joep Cantillo INF Owen Miller OF Josh Naylor/C Austin Hedges Reyes, Franmil # San Diego July 31, 2019 OF Yasiel Pluj (from CIN) LHP Scott Moss (from CIN) LHP Scott Moss (from SD) LHP Logan Allen (from SD) September Septembe				INF Owen Miller										
C Austin Hedges	* As Player To Be Nam	ned Later			Titli Matt Waldron									
LHP Joep Cantillo INF Owen Miller OF Josh Naylor/C Austin Hedges	•			C Austin Hedges										
New York-NL San Diego July 31, 2019 OF Yasiel Puig (from CIN) LHP Scott Moss (from CIN) NINF Victor Nova (from SD) LHP Logan Allen (from SD) NINF Andrés Giménez RHP Garlos Carrasco RHP Josh Wolf OF Isaiah Greene RHP Jordan Milibrath	Quantrill, Cal	San Diego	August 31, 2020											
New York-NL January 7, 2021 New York-NL January 4, 2019 OF Jash Naylor/C Austin Hedges				INF Owen Miller										
Reyes, Franmil # San Diego														
INF Victor Nova (from SD) New York-NL January 7, 2021 INF Andrés Giménez INF Francisco Lindor RHP Cogna Allen (from SD)	Reyes, Franmil #	San Diego	July 31, 2019	OF Yasiel Puig (from CIN)										
Change C					OF Taylor Trammell (CIN to SD)									
Rosario, Amed New York-NL January 7, 2021 INF Andrés Giménez RHP Josh Wolf OF Isaiah Greene INF Francisco Lindor RHP Carlos Carrasco Wittgren, Nick Miami February 4, 2019 RHP Jordan Milbrath AS FREE AGENT (3) AS NON-DRAFTED FREE AGENT (4) ON WAIVER CLAIM (2) Player Date Player Date Taylor, Beau* Dec. 6, 2019 Chang, Yu June 3, 2013 Ramirez, Harold Feb. 25, 2021 Hernandez, Cesar Jan. 29, 2021 Mejía, Jean Carlos Nov. 29, 2013 Stephan, Trevor* Dec. 10, 2020														
RHP Carlos Carrasco OF Isaiah Greene RHP Carlos Carrasco OF Isaiah Greene RHP Jordan Milbrath	Rosario, Amed	New York-NL	January 7. 2021		INF Francisco Lindor									
Wittgren, Nick Miami February 4, 2019 RHP Jordan Milbrath AS FREE AGENT (3) AS NON-DRAFTED FREE AGENT (4) ON WAIVER CLAIM (2) Player Date Player Date Player Date Taylor, Beau* Dec. 6, 2019 Chang, Yu June 3, 2013 Ramirez, Harold Feb. 25, 2021 Hernandez, Cesar Jan. 29, 2021 Mejía, Jean Carlos Nov. 29, 2013 Stephan, Trevor* Dec. 10, 2020			, .,	RHP Josh Wolf										
AS FREE AGENT (3) AS NON-DRAFTED FREE AGENT (4) ON WAIVER CLAIM (2)	Wittaren Nick	Miami	February / 2010	OF Isaiah Greene	PHD Jordan Milhrath									
Player Date Player Date Player Date Taylor, Beau* Dec. 6, 2019 Chang, Yu June 3, 2013 Ramirez, Harold Feb. 25, 2021 Hernandez, Cesar Jan. 29, 2021 Mejía, Jean Carlos Nov. 29, 2013 Stephan, Trevor* Dec. 10, 2020			•											
Taylor, Beau* Dec. 6, 2019 Chang, Yu June 3, 2013 Ramirez, Harold Feb. 25, 2021 Hernandez, Cesar Jan. 29, 2021 Mejía, Jean Carlos Nov. 29, 2013 Stephan, Trevor* Dec. 10, 2020														
Hernandez, Cesar Jan. 29, 2021 Mejía, Jean Carlos Nov. 29, 2013 Stephan, Trevor* Dec. 10, 2020														
	•													
	Hernandez, Cesar	Jan. 29, 2021	Mejía, Jean Carlos		tephan, Trevor* Dec. 10, 2020									

*Major League Phase Rule V Draft

Nov. 26, 2009

Oct. 13, 2015

*Minor League FA

Rosario, Eddie


Feb. 5, 2021

Ramírez, José

Vargas, Carlos

2020 CLEVELAND INDIANS

40-MAN ROSTER & NON-ROSTER INVITEES



2020 American League Cy Young winner Shane Bieber

40-Man Roster and Spring Invitees	66-167
Cleveland Birthdays	91
Cleveland BBWAA	77
Formation of the 2020 Cleveland 40-man roster	64
Phonetic Pronunciations for 2020 Players	81
Pre-Game Timings	75
Servicing the Media in Progressive Field	67



LOGAN ALLEN

54

@logan_allen

logan allen

Age: 23, born May 23, 1997 in West Palm Beach, FL

Resides: Asheville, NC Position: Pitcher

Bats: R Throws: L Height: 6-3 Weight: 205

ML Service: 0 + 083



Acquired: July 31, 2019; Acquired from San Diego in a three-team trade with INF Victor Nova and OF Franmil Reyes. Cleveland sent RHP Trevor Bauer to the Cincinnati Reds, who sent OF Taylor Trammell to San Diego Padres. Cincinnati also sent LHP Scott Moss

and OF Yasiel Puig to Cleveland.

																			OP	PONE	NTS
YEAR	CLUB	W-L	ERA	G	GS	CG	SHO	S١	/ IP	Н	R	ER	HR	НВ	BB	SO	WP	BK	AVG	SLG	OBP
2015	GCL Red Sox	0-0	0.90	7	7	0	0	0	20.0	12	2	2	0	0	1	24	1	0	.171	.186	.183
	Lowell	0-0	2.08	1	1	0	0	0	4.1	6	1	1	0	0	0	2	0	0	.300	.400	.300
2016	Ft. Wayne	3-4	3.33	15	11	0	0	0	54.0	48	22	20	2	3	22	47	3	0	.242	.374	.324
	AZL Padres	0-0	3.00	3	3	0	0	0	6.0	5	2	2	0	0	1	8	0	0	.217	.304	.250
	Tri-City	0-1	7.71	1	1	0	0	0	2.1	4	2	2	0	0	1	4	0	0	.364	.545	.417
2017	Fort Wayne	5-4	2.11	13	13	0	0	0	68.1	49	16	16	1	6	26	85	3	0	.201	.283	.292
	Lake Elsinore	2-5	3.97	11	10	0	0	0	56.2	60	29	25	2	0	18	57	2	0	.271	.367	.325
2018	San Antonio	10-6	2.75	20	19	0	0	0	121.0	89	41	37	7	5	38	125	4	0	.205	.306	.276
	El Paso	4-0	1.63	5	5	0	0	0	27.2	21	7	5	4	0	13	26	1	0	.206	.324	.296
2019	El Paso	4-3	5.15	13	13	0	0	0	57.2	61	39	33	8	6	22	63	4	0	.269	.427	.349
	San Diego	2-3	6.75	8	4	0	0	0	25.1	33	20	19	4	2	13	14	0	0	.330	.560	.414
	Columbus	1-1	7.66	5	5	0	0	0	22.1	31	20	19	6	2	12	18	0	0	.341	.626	.425
	CLEVELAND	0-0	0.00	1	0	0	0	0	2.1	3	0	0	0	0	0	3	0	0	.333	.444	.333
2020	CLEVELAND	0-0	3.38	3	0	0	0	0	10.2	12	4	4	1	1	7	7	1	0	.293	.439	.408
Minor	Lge. Totals	29-24	3.31	94	88	0	0	0	440.1	386	181	162	30	22	154	459	18	0	.235	.352	.308
CLEV	ELAND TOTALS	0-0	2.77	4	0	0	0	0	13.0	15	4	4	1	1	7	10	1	0	.300	.440	.396
Ameri	can League	0-0	2.77	4	0	0	0	0	13.0	15	4	4	1	1	7	10	1	0	.300	.440	.396
Nation	nal League	2-3	6.75	8	4	0	0	0	25.1	33	20	19	4	2	13	14	0	0	.330	.560	.414
MLB T	OTALS	2-3	5.40	12	4	0	0	0	38.1	48	24	23	5	3	20	24	1	0	.320	.520	.408

CAREER TRANSACTIONS

- 2015 Selected by the Boston Red Sox in the 8th round (231st overall) of the June draft. Signed, 6/21.
- 2015 Traded by the Boston Red Sox with Carlos Asuaje, Javy Guerra and Manuel Margot to the San Diego Padres for Craig Kimbrel, 11/13.
- 2019 Traded as part of a three-team trade by San Diego with Victor Nova and Franmil Reyes to Cleveland. Cleveland sent Trevor Bauer to Cincinnati, who sent OF Taylor Trammell to SD. Cincinnati sent Scott Moss and Yasiel Puig to Cleveland, 7/31.

						FIEL	DING BY PC	SITION						
			2020							C	AREER			
PCT	G	PO	Α	Е	TC	DP		PCT	G	PO	Α	Е	TC	DP
1.000	3	-	1	-	1	-	Pitcher	1.000	12	1	8	-	9	1
						PI	TCHERS HIT	TING						
			2020							С	AREER			
AVG		AB	Н		HR	RBI		AVG	AB		Н	HR		RBI
								250	4		1			

2020 SEASON HIGHLIGHTS

◆ Split the season between Cleveland and the Alternate Training Site in Lake County... Spent two stints with the Major League club, August 11-24 and September 25-26...Made season debut on August 11 vs. Chicago-NL (3.0IP, 4H, 1R/ER) and recorded a careerhigh 4.2 innings of relief in his second outing of August 23 vs. Detroit (4.2IP, 5H, 3R/ER), the longest relief outing by a Cleveland pitcher in 2020...Final outing came during second stint on Sept. 26 vs. Pittsburgh, recording 4 strikeouts in 3.0 scoreless frames.

2021 PUBLICATION CLUB PROSPECT RANKINGS Baseball America 14th

◆ Lefties were just 1-for-9 off Logan while right-handed batters hit .344 (11-for-32, .993 OPS)...Batters hit .192 (5-for-26) off him with runners on base and just .118 (2-for-17) with RISP.

PRO CAREER

- ◆ 2019 Logan was acquired at the trade deadline from San Diego in a trade that included Yasiel Puig and Franmil Reyes...Made Cleveland debut on 8/14 vs. Boston, a 2.1 inning relief outing in his only appearance/stint...Opened the year at AAA El Paso, going 3-1 with a 3.14 ERA in six May starts (28.2IP, 23H, 10ER, 34SO) after struggling in April (8.15 ERA)...Made his ML debut on 6/18 vs. Milwaukee (7.0IP, 3H, 0R, 2BB, 5SO), picking up the win in the 4-1 Padres victory...He recorded a win in his second start on 6/25 at Baltimore (6.0IP. 8H. 2R) and was with the Padres for five weeks. June 18-July 26...Assigned to AAA Columbus after the trade, making five regular season starts for the Clippers... Posted a 2-0 record with a 2.38 ERA in two postseason starts for the Int'l league Champion Clippers (11.1IP, 9H, 3ER, 8SO).
- ◆ 2018 Split the year with El Paso (AAA) and San Antonio (AA) and earned MiLB. com Organization All-Star and Texas League Pitcher of the Year honors...His 151 strikeouts led the Padres system (MLB and MiLB)...14 wins between SA and ELP set a career high...Combined with reliever Jason Jester for the club's 13th no-hitter in franchise history as SA blanked Tulsa 6-0 on 5/31....At the time of his promotion to El Paso on 8/10, led the Texas League in ERA (2.75), SO (125), WHIP (1.05) and opponent average (.205)... Following his promotion to ELP, went 4-0 with a 1.63 ERA (5 ER/27.2 IP), 26 SO and .206 opponent average....Became the 11th San Antonio hurler to win the TL Pitcher of the Year accolade and the first since 2007...Notable pitchers from SA to earn the honor include Bob Turley (1951), Dennis Eckersley (1974), Sid Fernandez (1983), Eric Gagne (1999)...Entered 2019 rated as the No. 74 prospect by MLB Pipeline, No. 80 by ESPN. com and No. 92 by Baseball America.
- ◆ 2017 Earned Midwest League Mid-Season All-Star honors after posting a 4-4 record and a 2.02 ERA (14 ER/62.1 IP) with Fort Wayne (A)...Split the season with FW and Lake Elsinore (A), combining for a 2.95 ERA.
- ◆ 2016 Split the season between AZL Padres (R), Tri-City (A) and Fort Wayne (A), owning a 3-5 record with a 3.47 ERA (24 ER/62.1 IP).

ALLEN'S FAVORITES

CAREER SNAPSHOT

2018: San Diego (NL)

PITCHER OF THE YEAR

2018: San Antonio (TEX)

2018: San Antonio (TEX)

MID-SEASON ALL-STAR

2017: Fort Wayne (MID) 2018: San Antonio (TEX)

POST-SEASON ALL-STAR

MILB.COM ORGANIZATION ALL-STAR

BASEBALL AMERICA AA ALL-STAR

Favorite Movie: Joker

Favorite Group/Artist: Post Malone

Favorite Athlete Growing Up: Chipper Jones and

CC Sabathia

Favorite Thing Away From Baseball: Golf

Favorite TV Show: Game of Thrones

Favorite Road City: NYC

Favorite Road Stadium: Petco Park

Favorite School Subject: Social Studies

PERSONAL/MISCELLANEOUS

Full name LOGAN SHANE ALLEN...Single...Regards his disabled big brother, Philip, as his source of inspiration... Active with the Miracle League, which is a foundation throughout the U.S. and internationally that helps physically challenged children and adults play baseball...This offseason launched a T-shirt campaign to raise money for the organization with the message, "What Handicap?"...Roots for the Miami Dolphins and Georgia Bulldogs... Attended IMG Academy in Bradenton, FL...Committed to the University of South Carolina prior to signing with the Red Sox in June 2015.

ALLEN'S CAREER GAME HIGHS

K's (starter): 5, two times, June 25, 2019 at Baltimore; K's (relief): 4, Sept. 26, 2020 vs. Pittsburgh; BB's (starter): 3, July 16, 2019 at Miami; BB's (relief): 4, August 23, 2020 vs. Détroit; LÓNGEST START: 7.0 IP, June 18, 2019 vs. Milwaukee; LONGEST RELIEF: 4.2 IP, August 23, 2020 vs. Detroit; WINNING STREAK: 2 games, June 18-25, 2019; LOSING STREAK: 3 games, July 1-26, 2019 (current); HR: 1, five times; SHORTEST START: 2.1 IP, July 16, 2019 at Miami; CG: n/a; CG SHO: n/a; CAREER 10+ STRIKEOUT GAMES: n/a; LAST WIN: June 25, 2019 at Baltimore.

SERVICING THE MEDIA IN PROGRESSIVE FIELD

John Foreman	Media Gate Attendant
Nick Mays	Media Gate Attendant
Jack Efta	Spring Training Information Assistant Emeritus
Josh Ball, Sam Hindes, Frank Mancini, Scott Anderson	
Frederick Brown, Jack Kelly, Dan Ostroske,	
Alex Waters, Noah Pena, Max Underwood	Home Clubhouse Attendants



GABRIEL ARIAS

Age: 21, born February 27, 2000 in Aragua, Venezuela

Resides: Orlando, FL

Position: Infielder Height: 6-1 Weight: 217

@Ernieclem gabriel_27_arias

Bats: R Throws: R ML Service: 0 + 000

Contract Status (Options Remaining): Signed thru 2021 (3)

Acquired: August 31, 2020; Acquired from the San Diego Padres along with LHP Joey Cantillo, C Austin Hedges, INF Owen Miller, 1B/OF Josh Naylor and RHP Cal Quantrill in exchange for RHP Mike Clevinger, OF Greg Allen and RHP Matt Waldron.

YEAR	CLUB	AVG	G	AB	R	Н	2B	3B	HR	RBI	SH	SF	НВ	ВВ	so	SB	CS	SLG	OBP	OPS	E
2017	AZL Padres2	.275	37	153	18	42	6	3	0	13	1	1	3	10	51	4	6	.353	.329	.682	10
	Fort Wayne	.242	16	62	8	15	1	0	0	4	0	0	0	2	16	1	0	.258	.266	.524	1
2018	Fort Wayne	.240	124	455	54	109	27	3	6	55	4	3	1	41	149	3	3	.352	.302	.654	30
2019	Lake Elsinore	.302	120	477	62	144	21	4	17	75	1	4	4	25	128	8	4	.470	.339	.809	27
2020	119 Lake Elsinore .302 120 477 62 144 21 4 17 75 1 4 4 25 128 8 4 .470 .339 .809 27 120 Cleveland/San Diego -COVID-19 / ALTERNATE TRAINING SITE-																				
Minor	Lge. Totals	.270	297	1147	142	310	55	10	23	147	6	8	8	78	344	16	13	.396	.319	.715	68

CAREER TRANSACTIONS

2016 Signed by the San Diego Padres as an international amateur free agent, 7/2.

2020 Traded by the San Diego Padres with Austin Hedges, Joey Cantillo, Owen Miller, Josh Naylor and Cal Quantrill to Cleveland for Greg Allen, Mike Clevinger and player to be named (RHP Matt Waldron), 8/31.

2020 SEASON HIGHLIGHTS

◆ Enters 2021 ranks 87th-overall prospect in MLB according to Baseball Prospectus...Was a spring invitee to Major League camp with the Padres, batting .333 (5-for-15) with 1 RBI and 1 SB in 9 games (.444OB%)...Was assigned to the Padres Alternate Training Site at the Univ. of San Diego upon the outset of the season and was transferred to the Lake County site with Cleveland following the August 31 trade...Entering the 2020 season, ranked as the Padres No. 9 prospect per Baseball America.

CAREER SNAPSHOT

MID-SEASON ALL-STAR

PRO CAREER

◆ 2019 Spent the entire season with Lake Elsinore (A), batting .302 (144-for-477) with 21 2B, 4 3B, 17 HR, 75 RBI, 62 runs scored and a .809 OPS in 120 games... Career highs in a multitude of offensive categories (AVG, OBP, SLG and HR)... Among California League qualifiers, ranked 3rd in RBI and total bases (224), 4th in AVG, and hits, 6th in SLG (.470) and 7th in OPS...Hit .353 versus lefties and .288 versus righties.

2021 PUBLICATION CLUB PROSPECT RANKINGS Baseball America 7th MLB.com 6th Baseball Prospectus

- ◆ 2018 Spent the entire campaign with Fort Wayne (A) of the Midwest League, batting .240 (109-for-455) with 3 3B, 6 HR, 55 RBI and a career-high 27 2B and 41 BB...On 8/27, hit FW's 1st cycle since 1993, going 5-for-6 with 5 RBI and 2 runs scored in a 15-5 TinCaps win over the South Bend Cubs...Played winter ball in Venezuela during the offseason for the Tiburones de La Guaira where he slashed .254/.323/.288 in 24 games.
- ◆ 2017 Split his 1st season as a professional between AZL Padres 2 (R) and Fort Wayne (A), batting a collective .265 with 7 2B, 33B, 17 RBI, 12 BB and 26 runs scored...Made his professional debut with the AZL Padres 2, slashing .275/.329/.353... During the offseason, played for the Canberra Cavalry of the Australian Baseball League and hit .271 (29-for-107) with 6 2B. 1 3B. 5 HR and 23 RBI in 29 games.

PERSONAL/MISCELLANEOUS

Full name GABRIEL ALEJANDRO ARIAS GOMEZ (\ARE-ee-as\)...Married, Paola...Enjoys playing video games, ping pong and soccer in his spare time...Favorite athlete growing up: Derek Jeter....Favorite musical artist: Bad Bunny.



JAKE BAUERS

10

Age: 25, born October 6, 1995 in Newport Beach, CA
Resides: Huntington Beach, CA
Position: First Base/OF
Bats: L Throws: L Height: 6-1 Weight: 195

@JakeBauers11 jakebauers

ML Service: 1 + 100

Contract Status (Options Remaining): Signed thru 2021 (0)

Acquired: December 13, 2018; Acquired from the Tampa Bay Rays in exchange for INF Yandy Díaz and RHP Cole Sulser. The Rays sent cash to the Seattle Mariners to complete the transaction that sent Carlos Santana to Cleveland and Edwin Encarnacion to Seattle.

YEAR	CLUB	AVG	G	AB	R	Н	2B	3B	HR	RBI	SH	SF	НВ	ВВ	so	SB	CS	SLG	OBP	OPS	E
2013	AZL Padres	.282	47	163	22	46	8	2	1	25	3	5	3	14	31	2	0	.374	.341	.715	5
2014	Ft. Wayne	.296	112	406	59	120	18	3	8	64	1	5	4	51	80	5	6	.414	.376	.789	12
2015	Charlotte	.267	59	217	33	58	14	2	6	38	0	1	2	29	33	2	3	.433	.357	.791	4
	Montgomery	.276	69	257	36	71	18	0	5	36	2	4	1	21	41	6	3	.405	.329	.733	6
2016	Montgomery	.274	*135	493	79	135	28	1	14	78	2	7	6	73	89	10	6	.420	.370	.789	13
2017	Durham	.263	132	486	*79	128	31	1	13	63	1	5	5	78	112	20	3	.412	.368	.779	11
2018	Durham	.279	52	197	31	55	14	0	5	24	1	0	1	23	47	10	6	.426	.357	.784	7
	Tampa Bay	.201	96	323	48	65	22	2	11	48	2	6	3	54	104	6	6	.384	.316	.700	5
2019	CLEVELAND	.226	117	372	46	84	16	1	12	43	0	3	3	45	115	3	3	.371	.312	.683	3
	Columbus	.247	24	89	13	22	7	0	3	15	0	0	0	14	26	8	2	.427	.350	.776	0
2020	CLEVELAND				-(COVID	-19/	ALTE	RNA	TE TR	AINII	NG S	ITE-								
Minor	Lge. Totals	.275	630	2308	352	635	138	9	55	343	10	27	22	303	459	63	29	.414	.361	.775	58
CLEV	ELAND TOTALS	.226	117	372	46	84	16	1	12	43	0	3	3	45	115	3	3	.371	.312	.683	3
Ameri	can League	.214	213	695	94	149	38	3	23	91	2	9	6	99	219	9	9	.377	.314	.691	8
Nation	nal League																				
MLB T	OTALS	.214	213	695	94	149	38	3	23	91	2	9	6	99	219	9	9	.377	.314	.691	8

CAREER TRANSACTIONS

- 2013 Selected by the San Diego Padres in the 7th round (208th overall) of the 2013 June amateur draft. Signed on 6/18.
- 2014 Acquired by Tampa Bay along with C René Rivera and RH Burch Smith from San Diego as part of a 3-team trade. Washington Nationals sent LH Travis Ott and OF Steven Souza to Tampa Bay. TB sent LH José Castillo, C Ryan Hanigan, OF Wil Myers and RH Gerardo Reyes to SD. SD sent RH Joe Ross and a PTBN (INF Trea Turner) to Washington, 12/19.
- 2018 Acquired from the Tampa Bay Rays in exchange for INF Yandy Díaz and RH Cole Sulser, 12/13.

						FIE	LDING BY PO	SITION						
			2019	1						C	AREER			
PCT	G	PO	Α	Е	TC	DP		PCT	G	PO	Α	E	TC	DP
.990	31	184	8	2	194	13	First Base	.991	107	741	37	7	785	70
.988	53	79	3	1	83	0	Outfield	.991	73	106	4	1	111	0
.989	84	163	11	3	277	13	Totals	.991	180	847	41	8	896	70

2020 SEASON HIGHLIGHTS

◆ Spent the regular season at the Alternate Training Site in Lake County following his July 22nd option out of Summer Camp...
Hit .172 (5-for-29) with a 2B, HR, 3 RBI, 0BB and 11 SO in 10 games between Spring and Summer Camp.

PRO CAREER

◆ 2019 Spent the first four months of the season at the Major League level before being sent to AAA Columbus on 8/1 after the acquisition of Puig and Reyes...Spent five weeks with the Clippers, batting .247 (22-for-89) with 7 2B, 3 HR and 15 RBI in 24 games (.776 OPS)... Was recalled again on 8/31 and spent the final month of the season back with Cleveland...Collected the ninth cycle in club history on 6/14 at Detroit, going 4-for-5 with a season-high 4 RBI...Also had four hits on 7/2 at KC...From 6/14-7/7 he batted .358 (24-for-67) with 3 2B, 4 HR and 14 RBI over 19 games...In September he batted .138 (4-for-29) and ended the season 2-for-last-36.

CTRIBE TIDBITS

One offseason out of boredom, he got a job at Lowes in the Christmas tree lot and would help people pick out Christmas trees, cut them and net them.

Did not play varsity baseball in high school until he was a junior. He was a catcher until high school and then switched to first base and outfield.

Played scout ball on weekends during his sophomore year of high school and committed to Univ. of Hawaii before he played a game of varsity baseball in high school.

His Mom attended Game 1 of 1988 World Series (Kirk Gibson walkoff).

◆ 2018 Split the season between Tampa Bay and Triple-A Durham in his first taste of the Major League level at age 22...Recalled and made MLB debut on 6/7 vs. Seattle and was with the Rays the rest of the season...Appeared in 76 games at first base, 16 games in left field and four games in right field...Led A.L. rookies with 54 walks, the third-highest total in Rays history for a rookie...Ranked fourth among AL rookies with 22 2B and eighth in RBI and runs...Hit .167 (32-for-192) after the All-Star break, third-lowest in the AL among qualifiers...Was the youngest player to appear for the 2018 Rays, a team that featured 23 rookies...On 6/9 vs. Seattle, recorded his first career hit, a double off Félix Hernández...On 6/11 vs. Toronto. hit his first career home run. 2-run shot off Sam Gaviglio...Became the youngest first baseman to homer in club history, and youngest infielder since Evan Longoria (2008)...On 6/24 vs. New York-AL, led

CAREER SNAPSHOT

MILB.COM ORGANIZATION ALL-STAR

POST-SEASON ALL-STAR

2016: Montgomery (SOU)

MID-SEASON ALL-STAR

RISING STARS

2015: Mesa (AFL)

off the 12th inning with a walk-off homer off Chasen Shreve (fourth Ray to hit a walk-off homer before his 23rd birthday; last Longoria 2008)...In July, led MLB rookies with 14 XBH and 19 RBI.

- ◆ 2017 Spent his age-21 season with AAA Durham (second-youngest player in I.L. on Opening Day)...Ranked among International League leaders in runs (79, 1st), walks (78, 2nd) and on-base pct. (.368, 5th)...20 SB were twice as many as his previous career high (10, 2016)... Was one of two players in the International League with double-digit homers and at least 20 SB...Ranked by Baseball America as the No. 45 overall prospect in the minors following the season, up from No. 70 the year prior... Was the No. 4 prospect in the Rays system.
- ◆ 2016 Named Most Valuable Player for AA Montgomery by the Rays Baseball Operations department...Ranked second among Rays minor leaguers with 78 RBI...Ranked among Southern League leaders in games (135, 1st), runs (79, 3rd), RBI(78, 4th), doubles (28, 4th), walks (73, 2nd), on-base pct. (.370, 5th) and total bases (207, 4th)...No. 4 prospect in the Rays system and No. 5 prospect in the S.L. according to Baseball America (also tabbed as Best Hitter for Average in the organization).

PERSONAL/MISCELLANEOUS

Full name JAKOB CHRISTOPHER BAUERS... Engaged, Lauren Carr... Selected by the Padres in the seventh round of the 2013 June draft out of Marina High School in Huntington Beach, Calif. ... Originally signed a letter of intent to play baseball at the University of Hawaii...Marina H.S. has produced six Major Leaguers, including Daric Barton, Craig Wilson and Kevin Elster... Attended the MLB Rookie Career Development Program in Washington D.C. in 2018.

BAUERS' FAVORITES

Favorite Movie: South Paw Favorite Group/Artist: Drake

Favorite Athlete Growing Up: Troy Glaus Favorite Team Growing Up: Anaheim Angels Person Who Has Most Influenced You: My dad (Stu)

Favorite Thing Away From Baseball: Surf

Favorite TV Show: Dexter Favorite Road City: Minneapolis

Favorite Road Stadium: Minute Maid Park

Favorite School Subject: History

BAUERS' CAREER GAME HIGHS

HITS: 4. three times, last July 2, 2019 at KC: RUNS: 4. July 14, 2018 at Minnesota: DOUBLES: 2. Sept. 19, 2018 at Texas: HR: 1, many times; RBI: 4, three times, last June 14, 2019 at Detroit; BB: 3, August 5, 2018 vs. CWS; SB: 1, several HITTING STREAK: 6 games, April 24-30, 2019; HIT FOR THE CYCLE: June 14, 2019 at Detroit; GRAND SLAMS: n/a; LEAD-OFF HR: n/a; WALK-OFF HR: June 24, 2018 vs. NYY (Chasen Shreve); PINCH-HIT HR: Sept. 2, 2019 vs. CWS (Carson Fulmer).



SHANE BIEBER

57

@ShaneBieber19

Shane Bieber

Age: 25, born May 31, 1995 in Orange, CA
Resides: Phoenix. AZ
Position: Pitcher

Bats: R Throws: R Height: 6-3 Weight: 195

ML Service: 2 + 097

Contract Status (Options Remaining): Signed thru 2021 (2)

Acquired: Selected by Cleveland in the 4th round (122nd overall) in the 2016 First-Year

Player Draft.

	OPPONENTS																				
YEAR	CLUB	W-L	ERA	G	GS	CG	SHO	S١	/ IP	Н	R	ER	HR	HB	BB	SO	WP	BK	AVG	SLG	OBP
2016	Mahoning Valley	0-0	0.38	9	8	0	0	0	24.0	10	2	1	0	1	2	21	2	0	.122	.122	.153
2017	Lake County	2-3	3.10	5	5	0	0	0	29.0	34	14	10	1	0	1	31	1	0	.291	.376	.292
	Lynchburg	6-1	3.10	14	14	0	0	0	90.0	95	35	31	5	2	4	82	6	0	.275	.391	.283
	Akron	2-1	2.32	9	9	0	0	0	54.1	56	15	14	2	0	5	49	1	0	.264	.354	.280
2018	Akron	3-0	1.16	5	5	0	0	0	31.0	26	6	4	1	0	1	30	0	0	.215	.289	.221
	Columbus	3-1	1.66	8	8	1	1	0	48.2	30	10	9	3	0	6	47	1	0	.178	.266	.206
	CLEVELAND	11-5	4.55	20	19	0	0	0	114.2	130	60	58	13	2	23	118	5	0	.285	.467	.320
2019	CLEVELAND	15-8	3.28	34	33	#3	#2	0	214.1	186	86	78	31	6	40	259	6	1	.230	.393	.271
2020	CLEVELAND	*8-1	*1.63	12	12	0	0	0	77.1	46	15	14	7	1	21	*122	5	0	*.167	*.265	.229
Minor	Lge. Totals	16-6	2.24	50	49	1	1	0	277.0	251	82	69	12	3	19	260	11	0	.240	.329	.254
CLEVI	ELAND TOTALS	34-14	3.32	66	64	3	2	0	406.1	362	161	150	51	9	84	499	16	1	.235	.392	.278
Ameri	can League	34-14	3.32	66	64	3	2	0	406.1	362	161	150	51	9	84	499	16	1	.235	.392	.278
Nation	nal League																				
	OTALS American League	34-14	3.32	66	64	3	2	0	406.1	362	161	150	51	9	84	499	16	1	.235	.392	.278

CAREER TRANSACTIONS

2016 Selected by Cleveland in the 4th round (122nd overall) of the June draft.

ALL-STAR	GAME	PITCHING	RECORD
----------	------	-----------------	--------

YEAR	CLUB	W-L	ERA	G	GS	CG	SHO	SV	IP	Н	R	ER	HR	HB	BB	SO	WP	BK
2019	Cleveland (at CLE)	0-0	0.00	1	0	0	0	0	1.0	0	0	0	0	0	0	3	0	0

POSTSEASON PITCHING RECORD

YEAR	CLUB	W-L	ERA	G	GS	CG	SHO	SV	IP	Н	R	ER	HR	HB	BB	SO	WP	BK
2020	CLE (ALWCS vN	YY) 0-1	13.50	1	1	0	0	0	4.2	9	7	7	2	0	2	7	0	0

FIELDING BY POSITION

			2020								AREER			
PCT	G	PO	Α	Е	TC	DP		PCT	G	PO	Α	Е	TC	DP
.909	12	2	8	1	11	0	Pitcher	.979	66	20	27	1	48	1

PITCHERS HITTING

		2020					CAREER		
AVG	AB	Н	HR	RBI	AVG	AB	Н	HR	RBI
					111	٥	1	۸	0

2020 SEASON HIGHLIGHTS

Crafted one of the finest seasons in club history, becoming the first pitcher in franchise history to win MLB's pitching "Triple Crown", leading the entire league in wins (tied with Yu Darvish), strikeouts and ERA...Was the first pitcher since 2006 to earn the distinction (Johan Santana) and became the fifth pitcher in

club history to win the AL Cy Young Award...Joined Bob Feller (1940) as the only two AL "Triple Crown" winners...His fourth place finish in the AL MVP voting was the highest since Feller finished third in 1941...His 1.63 ERA was the lowest in the AL since the mound was lowered from 15 to 10-inches in 1969.

His 122 strikeouts were also a club record over a pitchers first 12 starts and the sixth-most in MLB history (since 1900) over a similar span, the most since Arizona's Curt Schilling in 2002 (123)...ln addition to leading the AL in wins, strikeouts and ERA, he led the Junior Circuit in batting average allowed (.167), slugging pct. allowed (.265), SO per 9.0 IP (14.2) and was second in innings pitched (77.1)...His 14.2 SO per 9.0 IP were also tops in club history among pitchers w/at least 75.0 IP.

AMERICAN LEAGUE 2020 CY YOUNG VOTING

| Pitcher (Team) | 1st 2nd 3rd PTS | 1.5hane Bieber (CLE) | 30 | - | 210 | 2.Kenta Maeda (MIN) | - | 18 | 4 | 9z | 3.Hyun-Jin Ryu (TOR) | - | 2 | 6 | 50 | 3.Hyun-Jin Cole (NYY) | - | 2 | 6 | 50 | 50 |

CAREER SNAPSHOT

CY YOUNG
2020: Cleveland (AL)
AL OUTSTANDING PITCHER (MLBPA)
2020: Cleveland (AL)
PITCHER OF THE MONTH
8/2020: Cleveland (AL)
ALL-STAR
2019: Cleveland (AL)

2019: Cleveland (AL)

ALL-STAR GAME MOST VALUABLE PLAYER

<u>N</u>	ILB PIT	CHING TR	RIPLE CROWN WINNERS	S, 1913-2020	
Shane Bieber	2020	CLE	Hal Newhouser*	1945	DET
Johan Santana	2006	MIN	Lefty Grove*	1931	PHI
Dwight Gooden	1985	NYM	Lefty Grove*	1930	PHI
Sandy Koufax*	1966	LA	Dazzy Vance*	1924	BRK
Sandy Koufax*	1965	LA	Walter Johnson*	1918	WAS
Sandy Koufax*	1963	LA	Grover Alexander*	1915	PHI
*Denotes Hall of	Famer		Walter Johnson *	1913	WAS

- ◆ Cleveland went 10-2 in his starts as he worked at least 6.0 innings in 11 of 12 starts, yielding 3 runs-or-fewer in all 12...Recorded double-digit strikeout games in eight starts, leading MLB. Max Scherzer, Jacob deGrom and Trevor Bauer were tied for 2nd with 5 such starts...Recorded 8-or-more strikeouts in all 12 starts, the longest streak to start a season in Cleveland history, surpassing Bob Feller's 1946 club record (9 starts). Marked the second longest streak in MLB history to start a season behind Randy Johnson (15 GS) in 2000... Reached the 100-strikeout mark in just 62.1 innings, the fastest by an MLB starting pitcher in the modern era, surpassing Washington's Max Scherzer's 2018 mark of 63.0 innings...
- ♠ Recorded a historic performance in his first career Opening Day start on July 24 vs. Kansas City, striking out a club record 14 batters in 6.0 IP. He eclipsed Gary Bell's previous record of 12 in 1960. Became just the fourth pitcher (fifth time) to record at least 14 strikeouts on Opening Day: Camilo Pascual (15, 1960), Randy Johnson (14, 1996/1993) and Don Drysdale (14, 1960)...Over his last 25 MLB starts dating back to 7/24/2019, he is 14-6 with a 2.21 ERA (167.1IP, 130H, 41ER, 33BB, 225SO)...His 1.25 ERA thru his first eight starts was the third-lowest mark in club history (1913 Cy Falkenberg, 1.14; 1968 Luis Tiant, 1.11)...His average B-R game score of 69.9 was the highest in MLB since Kershaw in 2014 (70.3), sixth-highest since the mound was lowered in 1969 and

PRO CAREER

◆ 2019 Enjoyed a stellar season, earning the MVP Award in his first All-Star Game in his home ballpark on the way to a 15-win season while recording 259 strikeouts, becoming just the 8th pitcher since 1969 to post at least 15 wins with at least 250 strikeouts at his age 24 season-or-younger...Just the fourth pitcher in club history to do so, and the first since 1965, before the age of 25 (Bob Feller, Herb Score, Sam McDowell)...Led the staff in virtually every category and posted the third-most strikeouts (259) in Major League Baseball and was tied for third with 24 Quality Starts...3rd player to win All-Star Game MVP in his home ballpark after fanning the side in the 5th inning (Cleveland's Sandy Alomar Jr., 1997 and Boston's Pedro Martinez in 1999)...Led the Majors in second half innings (102.0IP)...In collecting his 15th and final win on 9/20, marked his 15th start recording 7.0-or-more innings and allowing 2-or-fewer earned runs, 2nd-most in the Majors behind New York-NL's Jacob deGrom (17)...At 24 years and 107 days, Bieber became the youngest Tribe

third-most this century (Pedro Martinez, 2000, 73.3).

pitcher to throw 200.0+ innings in a season since CC Sabathia did so at 21 years old in 2001...The right-hander also became the youngest Cleveland member of the 200IP/200K club since Sam McDowell tossed 236.1 innings with 236 strikeouts in 1967 in his age 24 season...Youngest Tribe pitcher (24 years, 75 days) to reach the 200K mark in a single season since Dennis Eckersley at 21 years old in 1976 and became sixth pitcher in club history to reach 250+ strikeouts in a season, joining Sam McDowell (1965, 1968-70), Bob Feller (1940-41, 1946), Corey Kluber (2014, 2017), Luis Tiant (1968) and Herb Score (1956)...Reached 300 career strikeouts in his 44th appearance (8/4 vs. LAA), becoming the second-fastest pitcher in club history to reach the mark in terms of games pitched behind only Herb Score (40, 1956)...Fanned a career-high 15 batters while recording his first career SHO on May 19 vs. Baltimore, just the second triving of the light of the second triving o

2020 AMER RAI	RICAN NKING	
Category	Rank	#
ERA	1st	1.63
Opp AVG	1st	.167
Opp SLG	1st	.265
SO/9	1st	14.2
Wins	1st	8
so	1st	122
IP	2nd	77.1
Opp OBP	2nd	.229
Home ERA	2nd	1.23
Road ERA	2nd	1.79
AVG vs. LHB	2nd	.153
AVG vs. RHR	2nd	181

LOWEST QUALIFIED ERA DIVISIONAL ERA (1969-2020)* 1. Dwight Gooden (1985, NYM) 1.53 2. Greg Maddux (1994, ATL) 1.56 3. Shane Bieber (2020, CLE) 1.63+ 4. Greg Maddux (1995, ATL) 1.63 5. Zack Greinke (2015, LAD) 1.66 6. Nolan Ryan (1981, HOU) 1.69 **Mound lowered to 10" **Howest in AL

MOST STRIKEOUTS, FIRST 12 STARTS OF A SEASON (since 1900) Pedro Martinez (1999, BOS) 133 Randy Johnson (2000, ARI) 131 Pedro Martinez (2001, BOS) 131 Curt Schilling (2002, ARI) 123 Randy Johnson (2001, ARI) 123 Shane Bieber (2020, CLE) 122

2019 AME	RICAN	LEAGUE												
RANKINGS														
Category	Rank	#												
bWAR (Ps)	8th	5.0												
IBB/9	1st	1.7												
IP	2nd	214.1												
Opp OBP	3rd	.271												
SO	3rd	259												
ERA	4th	3.28												
Opp AVG	5th	.230												
SO/9	6th	10.9												

recorded a SHO with zero walks and at least 15 SO (Tiant, 7/3/68 vs. MIN)...His .667 (26-13) winning pct was the 2nd-best win percentage by a Cleveland pitcher since 1908 (min. 30 starts) in the first 2 years of his career behind only Vean Gregg from 1911-12 (.683, 43-20).

BIEBER'S CAREER GAME HIGHS

K's: 15, May 19, 2019 vs. Baltimore; BB's: 4, 3x, last August 31, 2020 at Kansas Citiy, LONGEST START: 9.0IP, 3x, last Aug. 4vs. Los Angeles-AL; WINNING STREAK: 7 games, July 24-Sept. 6, 2020; LOSING STREAK: 3 games, Aug. 14-30, 2019; LONGEST RELIEF: 4.2IP, September 21, 2018 vs. Boston; HR: 4, May 13, 2019 at Chief, 2007 REST START: 1.2IP, 2x, last June 9, 2019 vs. New York-AL; CG: 3x, last Aug. 4 vs. Los Angeles-AL; CG: SHO: 2x, last July 24, 2019 at Toronto; CAREER 10+ STRIKEOUT GAMES: 15, last Sept. 23, 2020 vs. Chicago-AL; LAST WIN: September 17, 2020 at Detroit.

◆ 2018 Split the season between AA Akron, AAA Columbus and Cleveland, making 19 starts in the Majors in just his third professional season...His 118 strikeouts were the most by a Cleveland rookie since Trevor Bauer in 2014 (143) and the third-highest single-season total by a Cleveland rookie pitcher over the last 40 years (1978-2018). behind CC Sabathia (171 in 2001) and Bauer (10th-most in club history by a rookie)....He was second among AL rookie hurlers in strikeouts and wins....114.2 innings were fourth-most among A.L. rookies...From 5/31-9/6, posted a streak of 16 starts with two-orfewer walks allowed, marking the longest streak by a Cleveland starting pitcher to begin his career in the Baseball Reference Play Index era (1908-) ... Went 7-0 with a 3.56 ERA in 11 road starts (26ER/65.2IP), the first Tribe hurler in the B-R Play Index era (since 1908) with seven wins and zero losses on the road...Fanned a then-career high nine Tigers hitters in the 6/22 outing, becoming the first Cleveland pitcher since Luis Tiant in 1964 with six-or-more strikeouts in each of his first three career appearances...Earned his first career win in his second career start on 6/17 vs. Minnesota (5.2IP, 11H, 1R/ER)...Made his Major League debut at Minnesota on 5/31 (ND, 5.2IP, 8H, 4R/ER, 2HR, 1BB, 6K)...Became the first pitcher in Cleveland franchise history to make his Major League debut on his birthday...Tossed a 7-inning, rain-shortened no-hitter on 5/25 at AAA Gwinnett (7.0IP, 0H, 0R, 0BB, 7SO).

TRIBE TIDBITS

Played football as a freshman in high school and was a wide receiver and outside linebacker. Played two years but then broke his wrist and surgery, ending his football career.

Favorite hobbies are going to the beach and playing video games. Listens to Led Zeppelin and Red Hot Chili Peppers due to his parents' influence as a child. First concert was the Rolling Stones.

Studied sociology at UC Santa Barbara and is still working on finishing his degree. Went back to school last offseason. Did not receive a scholarship until his junior year. He would have gone into law enforcement like his Dad if he was not playing baseball.

MLB debut was one of the best days of his life because it was also his 23rd birthday. Got the news in Gwinnett, GA when Steve Karsay called him in his office to go over video. Chris Tremie then walked in and was like "look at who is in the video". Then Shane realized the footage was from the Twins and told him he was going to be starting there on Thursday.

Talents include juggling and skateboarding

2017 Spent the season at three different affiliates, going a combined 10-5 with a 2.86 ERA in 28 starts (173.1IP, 185H, 55ER, 10BB, 162SO)...Led organization in innings pitched (173.1) and ranked second in ERA (2.86)...Averaged just 0.52 walks per 9.0IP for the year and had a strikeout-to-walk ratio of 16.2:1...Named pitcher with Best Control in Cleveland Organization entering 2018 by Baseball America....Entered 2018 as the fifth-best prospect in Cleveland system according to BA & Baseball Prospectus...Vaulted up to 99th overall prospect in the MLB overall top-100 according to MLB.com at the time of his Major League debut on 5/31/18.

PERSONAL/MISCELLANEOUS

Full name SHANE ROBERT BIEBER...2013 graduate of Laguna Hills High School... Had an 8-4 record with a 1.40 ERA as a senior...Played in the 2013 Orange County All-Star Game in4xhis senior year, was named Team MVP and made First Team All-League...Was a three-time scholar athlete...Pitched three seasons at UC Santa Barbara, going a combined 23-12 with a 2.73 ERA...ln 2015, he was 8-4 with a 2.24 ERA, earning Second Team All-Big West Conference honors...In 2016, he went 12-4 with a 2.74 ERA and was named first team all-league...The 12 wins equaled the second most in school history...38 walks in 300.0 innings in college...Ace of UCSB's rotation that made its first trip to the College World Series in 2016...Started his team's first game of the Nashville Regional, the Louisville Super Regional and the CWS...Spent October 2019 traveling Europe... Conducted very own "Shop with a Pro" event with local disadvantaged youth in the summer of 2019...2019-2020 Tribe Fest participant.

	2019 QUALITY START	
	Major League Pitcher	'S
1.	Gerrit Cole (HOU)	26
	Jusitn Verlander (HOU)	26
3.	Shane Bieber (CLE)	24
	Patrick Corbin (WSH)	24
	Zack Greinke (2tm)	24
6.	Jacob deGrom (NYM)	23

24-YEARS-OR-YOUNGER 15+ WINS / 250+ SO / CLE History

1. Bob Feller (21, 1940) 261/27 2. Bob Feller (22, 1941) 260/25 3. Herb Score (23, 1956) 263/20 4. Sam McDowell (22, 1965) 325/17

Shane Bieber (24, 2019)

UNANIMOUS CY YOUNG WINNERS, 2000-2020

2020 Shane Bieber 2011 Justin Verlander 2007 Jake Peavy 2004 Johan Santana 2000 Pedro Martinez

2014 Clayton Kershaw 2010 Roy Halladay 2006 Johan Santana 2002 Randy Johnson

259/15

BIEBER'S FAVORITES

Favorite Movie: Wedding Crashers Favorite Group/Artist: Rebelution

Favorite Athlete Growing Up: Ken Griffey, Jr. Favorite Team Growing Up: LA Angels

Person Who Has Most Influenced You: My dad (Chris)

Favorite Thing Away From Baseball: Golf

Favorite Road City: Chicago
Favorite Road Stadium: Fenway Park

inches in 1969

Favorite School Subject: N/A!!

Favorite TV Show: Entourage

24-YEARS-OR-YOUNGER 15+ WINS / 250+ SO / 1970-2019

1. Vida Blue (OAK, 24, 1971) 301/24

2. Bert Blyleven (MIN, 22, '73) 258/20

Frank Tanana (CAL, 21, '75) 269/16
 Frank Tanana (CAL, 22, '76) 261/19

Dwight Gooden (NY, 19, '84) 276/17
 Dwight Gooden (NY, 20, '85) 268/24

Dwight Gooden (NY, 20, '85) 268/24
 Roger Clemens (BOS, 20, '87) 256/20

8. Tim Lincecum (SF, 24, '08) 265/18 9. Jose Fernandez(MIA, 23, '16) 253/16 10. Shane Bieber (CLE, 24, '19) 259/15 +Mound lowered from 15 to 10



BOBBY BRADLEY

Age: 24, born May 29, 1996 in Chicago, IL

Resides: Gulfport, MS Position: First Base

Bats: L Throws: R Height: 6-2 Weight: 235

ML Service (Options Remaining): 0 + 023 (1)

Contract Status: Signed thru 2021

Acquired: Selected by Cleveland in the 3rd round (97th overall) in the 2014 First-Year

Plaver Draft.

YEAR	CLUB	AVG	G	AB	R	Н	2B	3B	HR	RBI	SH	SF	НВ	ВВ	SO	SB	CS	SLG	OBP	OPS	E
2014	CLE AZL	*.361	39	155	#39	56	13	4	*8	*50	0	2	3	16	36	3	0	*.652	*426 *	1.078	6
2015	Lake County	.269	108	401	62	108	15	4	*27	*92	0	4	4	56	148	3	0	.529	.361	.890	17
	Lynchburg	.000	2	8	0	0	0	0	0	0	0	0	0	1	2	0	0	.000	.111	.111	0
2016	Lynchburg	.235	131	485	82	114	23	1	*29	*102	0	4	8	75	170	3	0	.466	.344	.810	13
2017	Akron	.251	131	467	66	117	25	3	23	89	1	5	4	55	122	3	3	.465	.331	.796	8
2018	Akron	.214	97	369	49	79	19	3	24	64	0	3	4	45	105	1	0	.477	.304	.781	10
	Columbus	.254	32	114	11	29	7	2	3	19	1	1	1	11	43	0	0	.430	.323	.753	2
2019	Columbus	.264	107	402	65	106	23	0	*33	74	0	1	4	46	153	0	0	.567	.344	.911	9
	CLEVELAND	.178	15	45	4	8	5	0	1	4	0	0	0	4	20	0	0	.356	.245	.600	2
2020	CLEVELAND				-(COVIE)-19/	ALTE	RNA	ATE TR	AINII	NG S	ITE-								
Minor	Lge. Totals	.254	647	2401	374	609	125	17	147	490	2	20	28	305	779	13	3	.504	.342	.845	65
CLEV	ELAND TOTALS	.178	15	45	4	8	5	0	1	4	0	0	0	4	20	0	0	.356	.245	.600	2
Ameri	can League	.178	15	45	4	8	5	0	1	4	0	0	0	4	20	0	0	.356	.245	.600	2
Nation	nal League																				
MLBT	OTALS	.178	15	45	4	8	5	0	1	4	0	0	0	4	20	0	0	.356	.245	.600	2

CAREER TRANSACTIONS

2014 Selected by Cleveland in the 3rd round of the June draft. Signed, 6/17.

FIFI	DING	RYP	กรเ	LIUN

			2019	1						C	AREER			
PCT	G	PO	Α	Е	TC	DP		PCT	G	PO	Α	E	TC	DP
.951	5	39	0	2	41	3	First base	.951	5	39	0	2	41	3

2020 SEASON HIGHLIGHTS

Spent the season at the club's Alternate Training Site in Lake County...Hit .333 (9-for-27) with 1 2B, 3 HR and 7 RBI in 15 games in Spring Training (was not on the Cleveland Summer Camp roster or September "Taxi Squad").

2021 PUBLICATION CLUB PROSPECT RANKINGS Baseball America 22nd MLB.com 20th

@b bradlev 44

bbradlev 44

PRO CAREER

- ◆ 2019 Spent most of the season at AAA Columbus, putting up prolific numbers for the Clippers, leading the International League and Cleveland organization with 33 home runs...Was tied for the 11th-most homers in all of Minor League Baseball... Among International League batters he was third in slugging pct. (.567), sixth in OPS (.911), tied for sixth in extra-base hits (56) and seventh in total bases (228)...His 74 RBI were fifth among Cleveland farmhands...On the year he enjoyed seven two-homer games, including three such games between 6/14-20...At the time of his 6/23 recall, his 24 home runs were fourth-most in MiLB...Debuted at the Major League level in June, making his ML debut on 6/23 vs. Detroit and connected for an RBI double in his first at bat in the second inning off Daniel Norris...Overall he made 8 starts at designated hitter and 5 starts at first base over his 15 games stint from 6/23-7/15...Hit his first Major League home run on July 13 vs. Minnesota, a seventh inning solo shot off Tyler Duffey...Has more homers (112) and RBI (348) than any Cleveland minor leaguer over the last four seasons.
- 2018 Split season between AA Akron and AAA Columbus, batting .224 (108-for-483) with 26 doubles, 5 triples, 27 homers and 83 RBI in 129 games (.308/.466/.774)...Led Cleveland minor league players in homers, RBI and slugging pct. (.466)...His season began slow, batting .114 (9-for-79) in April and was hitting .176 on 6/2...Hit seven homers with at least 18 RBI over three consecutive months, May -July, before being promoted to AAA Columbus, 8/2...Added to the 40-man roster on 11/20.

- 2017 Finished tied for the system lead with 89 RBI...Strikeouts decreased from 170 in 2016 to 122 ...Finished second in the Eastern League in RBI and sixth in HR...3HR/7RBI on 6/27 vs. Erie...Ranked 91st overall prospect in MLB according entering 2018 according to ESPN's Keith Law and consensus third overall prospect in the system.
- ◆ 2016 Named Carolina League MVP after leading the league in RBI (102) and HR (29)...Led Cleveland system in RBI; also ranked second in home runs and fourth in runs scored (82)...Named Best Power Hitter according to Baseball America (2017 and 2018).
- ◆ 2015 Led Cleveland system and Midwest League with 27 homers, which were tied for ninth among all Minor Leaguers...Ranked third in the organization with 92 RBI...Ranked as the fourth-best 1B prospect in baseball by MLB.com, the fifth-best prospect and Best Power Hitter in system according to Baseball America...Named MiLB.com Player of the Month for August (.337, 11HR, 38RBI).
- 2014 Named Arizona League MVP and won the league's triple crown (.361 avg. 8 HR, 50 RBI).

PERSONAL/MISCELLANEOUS

Full name **BOBBY BRADLEY...**Single...Graduated from Harrison Central High School in Gulfport, MS in 2014...During his senior campaign he hit .340 (17-50) with 5 2B, 2 3B, 6 HR & 11 RBI in 22 games...Hit

CAREER SNAPSHOT

MILB.COM ORGANIZATION ALL-STAR

2015: Cleveland (AL

2017: Cleveland (AL)

2018: Cleveland (AL

2019: Cleveland (AL)

BASEBALL AMERICA HIGH CLASS A ALL-STAR 2016: Lynchburg (CAR)

MOST VALUABLE PLAYER

2014: CLE AZL (AZL)

2016: Lynchburg (CAR)

POST-SEASON ALL-STAR

2016: Lynchburg (CAR

2019: Columbus (INTL)

MID-SEASON ALL-STAR

2016: Lynchburg (CAR)

BASEBALL AMERICA LOW CLASS A ALL-STAR 2015: Lake County (MID)

BASEBALL AMERICA MINOR LEAGUE ALL-STAR 2015: Lynchburg (CAR)

BASEBALL AMERICA ROOKIE ALL-STAR 2014: CLF AZL (AZL)

.567 (34/60) as a junior...Signed a national letter of intent to attend LSU during his senior year...He attended the same high school as LHP Greg Hibbard and OF Matt Lawton....Grew up a fan of the Boston Red Sox and David Ortiz.

BRADLEY'S CAREER GAME HIGHS

HITS: 2, July 4, 2019 at Kansas City; RUNS: 1, several; DOUBLES: 1, several; HOME RUNS: 1, July 13, 2019 vs. Minnesota; RBI: 1, several; WALKS: 1, several; STOLEN BASES: n/a; HITTING STREAK: 3, July 4-7, 2019; GRAND SLAMS: n/a; INSIDE-THE-PARK HR: n/a; LEADOFF n/a; PINCH HR: n/a: WALK-OFF HR: n/a.

PRE-GAME WORKOUT/GATE SCHEDULE AT PROGRESSIVE FIELD

	12:10	1:10	4:10	6:10	7:10	8:10
Pitchers Stretch	9:00	10:00	1:00	3:00	4:00	5:00
Pos Player Stretch	9:15	10:10	1:15	3:15	4:15	5:15
Manager Avail	10:00	11:00	1:15	3:00	4:00	5:00
Starters Hit	9:30	10:30	1:30	3:30	4:30	5:30
Extra Men Hit	10:00	11:00	2:00	4:00	5:00	6:00
Visitors Stretch	10:10	11:10	2:10	4:10	5:10	6:10
Visitors Hit	10:30	11:30	2:30	4:30	5:30	6:30
ATE TIMES: Gates open 1	hour prior to e	each home ga	me			



YU CHANG

2

Age: 25, born August 18, 1995 in Taitung, Taiwan

Resides: Taitung, Taiwan

Position: Infielder

yuc_chang

@YutheSouljaBoy

Bats: R Throws: R Height: 6-1 Weight: 180

ML Service (Options Remaining): 1 + 022 (1)

Contract Status: Signed thru 2021

Acquired: June 3, 2013; Signed by Cleveland as a non-drafted free agent.

YEAR	CLUB	AVG	G	AB	R	Н	2B	3B	HR	RBI	SH	SF	НВ	BB	SO	SB	CS	SLG	OBP	OPS	E
2014	CLE AZL	.346	42	159	39	55	9	4	6	25	0	1	3	18	28	6	1	.566	.420	.986	9
2015	Lake County	.232	105	393	52	91	16	4	9	52	7	4	9	27	103	5	6	.361	.293	.655	25
2016	Lynchburg	.259	109	417	78	108	30	8	13	70	4	7	4	45	110	11	3	.463	.332	.795	17
2017	Akron	.220	126	440	72	97	24	5	24	66	2	5	9	52	134	11	4	.461	.312	.774	25
2018	Columbus	.256	127	457	56	117	28	2	13	62	3	5	9	44	144	4	3	.411	.330	.741	12
2019	Columbus	.253	68	253	45	64	15	1	9	39	0	3	1	26	67	4	1	.427	.322	.748	7
	CLEVELAND	.178	28	73	8	13	2	1	1	6	0	0	0	11	22	0	0	.274	.286	.560	0
2020	CLEVELAND	.182	10	11	1	2	0	0	0	1	0	0	0	2	4	0	0	.182	.308	.490	1
Minor	Lge. Totals	.251	577	2119	342	532	122	24	74	314	16	25	35	212	586	41	18	.436	.326	.762	95
CLEV	ELAND TOTALS	.179	38	84	9	15	2	1	1	7	0	0	0	13	26	0	0	.262	.289	.551	1
Ameri	can League	.179	38	84	9	15	2	1	1	7	0	0	0	13	26	0	0	.262	.289	.551	1
Nation	nal League																				
MLB 1	OTALS	.179	38	84	9	15	2	1	1	7	0	0	0	13	26	0	0	.262	.289	.551	1

CAREER TRANSACTIONS

2013 Signed as a Free Agent with Cleveland, 6/3.

	FIELDING BY POSITION														
			2020)					-	(AREER				
PCT	G	PO	Α	E	TC	DP		PCT	G	PO	Α	Е	TC	DP	
1.000	3	0	1	0	1	0	Third Base	1.000	28	10	33	0	43	1	
1.000	4	1	4	0	5	1	Shortstop	1.000	12	2	6	0	8	2	
.917	2	4	7	1	12	1	Second Base	.917	2	4	7	1	12	1	
9//	Q	5	12	1	18	2	Totals	08/	12	16	46	1	63		

2020 SEASON HIGHLIGHTS

Spent two stints at the Major League level (July 24-August 30; Sept. 15-24) during the shortened 60-game season, enjoying his first stint on the Opening Day roster...Around his two stints spent time at the Lake County Alternate Training Site...On the year he appeared in 4 games at shortstop, 3 games at third base (1 start) and made 2 starts at second base.

PRO CAREER

2019 Spent most of the season in AAA Columbus, making his Major League debut in June and spending the last five weeks on the ML roster after the season-ending injury to José Ramírez...Was recalled for the first time, 6/28 at Baltimore, making his debut that night in a start at third base...Optioned back to Columbus on 6/30, appearing in two games in Baltimore...Spent over two months in separate stints on the Minor League Injured List, 4/17-6/17, with a sprained knuckle on his left hand (fourth/"ring" finger) that dated back to Spring

CAREER SNAPSHOT

MILB ORGANIZATIONAL ALL-STAR

MID-SEASON ALL-STAR 2016: Lynchburg (CAR) 2017: Akron (EAS) 2018: Columbus (INT)

POST-SEASON ALL-STAR 2014: CLE AZL (AZL) 2016: Lynchburg (CAR)

PLAYER OF THE WEEK

BASEBALL AMERICA ROOKIE ALL-STAR

Training...At AAA he appeared in 23 games at second base, 22 games at shortstop and 17 games at third base...Recalled for a second time on 8/25 and spent the remainder of the season with Cleveland...Collected his first Major League hit that day vs. Kansas City (single off Eric Skoglund) and also tripled and scored twice in his third Major League game on 8/25... Appeared in 25 games (21 starts) at third base and 8 games at shortstop...Hit first ML home run on 9/9 at the LA Angels, a 3-run shot off Justin Anderson.

- ◆ 2018 Spent entire season in AAA Columbus, collecting career-bests in games (127) and hits (117) despite being 4.5 years younger than the International League average during his age-22 season...Was an IL Mid-Season All-Star...Was tied for seventh in the league in doubles (28), which were also tied for the fifth highest mark in Cleveland system...Appeared in 94 games at shortstop, 23 games at third base and nine games at second base...Batted .337 (29-for-86) for Glendale in Arizona Fall League after season (4 2B, 4 HR, 17 RBI, .919 OPS) and was named to Fall Stars Game in addition to All-Prospects team...Was tied for sixth in RBI and 10th in average...Also tied for third in total bases (45) and fourth in hits (29).
- 2017 Spent the entire season in AA Akron, tallied 24 homers and 66 RBI, both of which were second-most among Akron's offense...Chang led the team in runs scored (72), while ranking second in walks (52), third in doubles (24) and fourth in hits (97)...His 24 home runs marked a single-season career-high, 11 more than his previous high of 13 in 2016 and were the fourth-most among Cleveland minor leaguers...He also ranked among organizational leaders in runs scored (T2nd) and RBI (5th)...Ranked fifth in the Eastern League in homers and tied for fourth in runs and was a Mid-Season Eastern League All-Star...Led all Minor League shortstops in homers...Hit .204 (32/157) in the second half...Added to the 40-man roster on 11/20
- ◆ 2016 Finished 5th among all Cleveland minor leaguers in runs (78)...Named CL Midseason & Postseason All-Star...Named 11th-best prospect in the system entering 2017 by *MLB.com*.
- ◆ 2014 Ranked second in the Arizona League with a .986 OPS, third in average (.346) and fourth in OBP (.420)...Ranked 13th-best Cleveland' prospect and 12th-best player in the AZL (Baseball America)...Named to Baseball America Rookie All-Star team and AZL Postseason All-Star squad.

PERSONAL/MISCELLANEOUS

Full name **YU-CHENG CHANG**....Wife, Ling...Son, Winston...Signed by Jason Lynn and Allen Lin... Cleveland's second Major League player from Taiwan (RHP Chen-Chang Lee)...Attended Taichung Gao-Nong High School along with his two oldest brothers, Jin-de and Ching-Lung...Jin-de is currently a farmhand for the San Francisco Giants and younger brother, Wei-Sheng, is currently a switch hitting and ambidextrous OF for the Uni-President Lions in the Chinese Professional Baseball League...Is one of five brothers...Selected and represented the Chinese Taipei National Team during the 2011 IBAF U16 World Championships...Is of Taiwanese aboriginal descent... He is specifically a member of the Amis tribe which is one of sixteen officially recognized Taiwanese aboriginal groups.

CHANG'S CAREER GAME HIGHS

HITS: 2, 3x, last Sept. 4, 2019 vs. Chicago-AL; RUNS: 2, August 25, 2019 vs. KC; DOUBLES: 1, 2x, last Sept. 20, 2019 vs. Philadelphia; HOME RUNS: 1, Sept. 9, 2019 at Los Angeles-AL; RBI: 3, Sept. 9, 2019 at Los Angeles-AL; WALKS: 2, Sept. 2, 2019 vs. Chicago-AL; STOLEN BASES: n/a; HITTING STREAK: 3, Sept.9-11, 2019; GRAND SLAMS: n/a; INSIDE-THE-PARK HR: n/a; LEADOFF n/a; PINCH HR: n/a; WALK-OFF HR: n/a.

CLEVELAND CHAPTER BASEBALL WRITERS ASSOCIATION OF AMERICA, 2020


Jason Lloyd The Athletic Elyria Chronicle-Telegram Chris Assenheimer Dennis Manoloff The Plain Dealer MLB.com Mandy Bell Zack Meisel The Athletic Anthony Castrovince MLB.com Joe Noga Cleveland.com Brian Dulik Medina County Gazette Terry Pluto The Plain Dealer Paul Hoynes Cleveland.com Akron Beacon Journal Marla Ridenour Jim Ingraham Elyria Chronicle-Telegram Travis Sawchick 538 Rvan Lewis Akron Beacon Journal Tom Withers Associated Press

HONORARY BBWAA MEMBERS

Andy Call Canton Repository Bill Livingston The Plain Dealer Dan Coughlin The Plain Dealer Chuck Melvin The Associated Press Canton Repository Don Detore Chuck Murr Associated Press Bob Dolgan The Plain Dealer Sheldon Ocker Akron Beacon Journal Steve Goldman Ashtabula Star-Beacon Larry Pantages Akron Beacon Journal Burt Graeff The Plain Dealer Mike Peticca The Plain Dealer Tony Grossi The Plain Dealer Bud Shaw Cleveland.com Steve Herrick Elvria Chornicle-Telegram

CLEVELAND BBWAA OFFICERS

Zack Meisel, Chairman Steve Herrick, Secretary-Treasurer



AARON CIVALE

Throws: R

43

Age: 25, born June 12, 1995 in East Windsor, CT Resides: Boston, MA Position: Pitcher

Height: 6-2 Weight: 210



ML Service: 1 + 058

Contract Status (options remaining): Signed thru 2021 (2)

Acquired: Selected by Cleveland in the 3rd round (92nd overall) in the 2016 First-Year

Player Draft.

Bats: R

	OPPONENTS																				
YEAR	CLUB	W-L	ERA	G	GS	CG	SHO	S١	/ IP	Н	R	ER	HR	HB	BB	SO	WP	BK	AVG	SLG	OBP
2016	Mahoning Valley	0-2	1.67	13	13	0	0	0	37.2	23	11	7	0	2	8	28	1	1	.180	.242	.239
2017	Lake County	2-4	4.58	10	10	0	0	0	57.0	64	34	29	2	3	5	53	3	2	.284	.413	.308
2017	Lynchburg	11-2	2.59	17	17	0	0	0	107.2	96	38	31	11	2	9	88	4	0	.238	.354	.257
2018	Akron	5-7	3.89	21	21	0	0	0	106.1	115	56	46	12	2	21	78	3	3	.276	.403	.310
2019	Akron	4-0	2.67	5	5	0	0	0	30.1	26	9	9	3	1	6	24	1	0	.232	.393	.273
	Columbus	3-1	2.13	8	8	0	0	0	42.1	38	13	10	4	2	9	46	2	0	.233	.356	.280
	CLEVELAND	3-4	2.34	10	10	0	0	0	57.2	44	18	15	4	1	16	46	2	0	.216	.368	.270
2020	CLEVELAND	4-6	4.74	12	12	1	0	0	74.0	82	39	39	11	3	16	69	0	1	.282	.474	.324
Minor	Lge. Totals	25-16	3.12	74	74	0	0	0	381.1	362	161	132	32	12	58	317	14	6	.250	.371	.282
CLEV	ELAND TOTALS	7-10	3.69	22	22	1	0	0	131.2	126	57	54	15	4	32	115	2	1	.255	.430	.301
Amer	ican League	7-10	3.69	22	22	1	0	0	131.2	126	57	54	15	4	32	115	2	1	.255	.430	.301
Natio	National League																				
MLB 1	TOTALS	7-10	3.69	22	22	1	0	0	131.2	126	57	54	15	4	32	115	2	1	.255	.430	.301

CAREER TRANSACTIONS

2016 Selected by Cleveland in the 3rd round (92nd overall) of the June Draft. Signed, 6/17.

						FIEL	DING BY PO	SITION						
			2020							(CAREER			
PCT	G	PO	Α	Е	TC	DP		PCT	G	PO	Α	E	TC	DP
.929	12	5	8	1	14	2	Pitcher	.900	22	6	12	2	20	2
						PI	TCHERS HIT	TING						
			2020							(CAREER			
AVG		AB	Н		HR	RBI		AVG	AB		Н	HR		RBI
-		0	0		0	0		.000	2		0	0		0

2020 SEASON HIGHLIGHTS

Averaged over 6.0 innings per start and was a reliable member of the rotation in his first "full" Major League season...Made every turn in the rotation and finished third in the AL with 74.0 IP but also yielded the most hits (82) in the league... His 11 starts working at least 6.0 IP was tied for first in MLB with Cubs' Yu Darvish and Texas' Lance Lynn...His seven quality starts were tied for seventh in the league.

CAREER SNAPSHOT

MILB.COM CAR PLAYER OF THE MONTH 8/2017: Lynchburg (CAR)

- Tossed his first career complete game, the only by a Cleveland starter in 2020, on August 19 at Pittsburgh (9.0IP, 5H, 1R/ER, 0BB, 6SO)... Marked 2nd CLE pitcher to throw a CG in their first 15 career starts since 2010 and first since Cody Anderson worked 8.0 IP in his 3rd career start on July 4, 2015 (Tribe lost, 1-0)...the quickest MLB pitcher to record a complete game since PHI's Ben Lively threw 8.0IP in 12th GS on Sept. 10, 2017 against Washington.
- Civale has never lost in his career (6-0 across 8 GS) when he has received three-or-more runs of support in an outing...Has gone 1-10 in 14 GS of two-or-fewer runs of support in his career and was 0-6 in games of two-or-fewer runs of support in 2020 (club scored 5 runs in his 6 losses)...Started year with 3 consecutive QS's...Civale (fanned 9 in each GS) & Shane Bieber (14 K in 1st GS, 13 K in 2nd GS) became just 2nd starting pitcher duo in Cleveland history to each strike out at least 9 batters in each of their first two respective starts to begin a season, joining Sam McDowell (3 GS) & Luis Tiant (2 GS) in 1966...

2020 AIVIE	KICAN I	EAGUE
RA	NKINGS	3
Category	Rank	#
CG	T2nd	1
IP	3rd	74.0
BB/9	4th	1.9
GDP	T6th	8
SO	12th	69
Hits All'd	1st	82
Losses	T2nd	6
Runs All'd	T4th	39

◆ Allowed a career-high 10 hits, 8 R/ER and 3 homers in final start on Sept. 26 vs. PIT...Over his last 4 starts he was 1-2 w/a 7.36 ERA (22.0IP, 32H, 18R/ER)...Was on the AL Wild Card Series roster vs. New York-AL, but did not pitch...Had a 6.09 ERA at home; 3.60 ERA on the road...RHH batters hit .333 (48-for-144) w/8HR and a .941 OPS allowed...Batters hit .301 (37-for-123) with runners on and .333 (21-for-63) with RISP.

PRO CAREER

◆ 2019 Entered year ranked as the 19th-best prospect in the Cleveland system according to MLB.com, Aaron concluded the season as one of the most consistent starters on the staff, recording a 2.34 ERA over 10 mostly impressive starts after entering the spring injured and starting the campaign at AA Akron...Recorded the lowest ERA (1.82) for any pitcher that made his first 9 career starts with Cleveland (11ER/54.1IP) and was just the fifth MLB pitcher since 1908, and the first since 1910, to work at least 5.0 innings and allow 2-or-fewer earned runs in each of his first 9 appearances, joining Pittsburgh's Harley Young (1908), Detroit's Ed Summers (1908), Boston's Cliff Curtis (1909) and Chicago-NL's King Cole (1909-10)...The previous franchise low for ERA over their first nine starts was held by Mike Garcia (2.07 in 1949)...Spent most of the first four months of the season between AA Akron and AAA Columbus, going 7-1 with a

2.35 ERA (19ER/72.2IP) over 13 starts...Started the year on the IL recovering from an August 2018 right lat strain that set back his 2019 preparation...Was also on the IL at Columbus, 7/8-19, with right shoulder tightness...Promoted to Columbus on 6/6... Elevated to the Major League level for the first time to make his MLB debut on 6/22 vs. Detroit, working 6.0 scoreless innings (2H, 3BB, 6SO) in notching his first win, a 2-0 win over the Tigers... Start was necessitated by Mike Clevinger going back on the IL with an ankle injury precipitated by the absences of Kluber and Carrasco... Became the first CLE pitcher to earn the win in his Major League debut since Danny Salazar (July 2013) ...Optioned back to Columbus on 6/24...Made six starts with Columbus, 6/27-7/30, going 2-1 with a 1.71 ERA (6ER/31.2IP)...Recalled for the second and final time on 8/5 to make second start vs. Texas (6.0IP, 3H, 1R/ER)...In his third start at Minnesota on Aug. 11 (6.0IP, 4H, 1R/ER), became just the third Cleveland pitcher since 1908 to allow four-or-fewer hits in each of his first three starts (no relief appearances), joining Josh Tomlin (2010) and Clarence Garrett (1915)...Voted as having the "best control" in the organization (*Baseball America*)

- 2018 Limited to 21 starts due to three DL stints: 5/6-6/8 (right shoulder strain), 8/8-17 (blister) and 8/29-on (right back/lat strain)...Voted Best Slider in CLE Farm System entering 2018 by Baseball America.
- 2017 Led organization with 13 wins, divided between Lake County (2) and Lynchburg (11)...Ranked 2nd among all Cleveland minor leaguers with 164.2 innings pitched.

CTRIBE TIDBITS

During spring trip of 2015 as a sophomore at Northeastern, he started against the Boston Red Sox in February exhibition game in Fort Myers, going 2.0 scoreless/hitless innings and striking out David Ortiz, Hanley Ramirez, Mike Napoli and Xander Bogaerts, walking 2 batters.

The Red Sox outing led to a spot in the Cape Cod League that summer, where he was an All-Star.

Coached at Northeastern by Mlke Glavine, brother of Tom..

LOWEST ERA, FIRST NINE STARTS FOR CLEVELAND

Pitcher	ERA
Ed Klepfer (1915-1916)	1.50
Milt Wilcox (1972)	1.79
Aaron Civale (2019)	1.82
Gaylord Perry (1972)	1.89
Rip Hagerman (1914)	1.92
+Civale's ERA is the lowes	st to
begin an MLB career	

2 Hyun-Jin Ryu(LA) 2.32 29 3 Aaron Civale(CLE) 2.34 10 Jacob deGrom(NYM) 243 32 Rich Hill (LA) 2.45 13 Gerrit Cole (HOU) 2.50 33 Justin Verlander(HOU) 2.58 34

PERSONAL/MISCELLANEOUS

Full name AARON JAMES CIVALE...Attended Loomis Chaffee High School (Windsor, CT) and Northeastern University (Boston, MA)... After pitching in relief his first two years at Northeastern, he went 9-3 with a 1.73 ERA (114.1IP, 91H, 22ER, 22BB, 121SO) in 15 starts as a junior and ranked among the top 15 Division I pitchers in innings (2nd), strikeouts (7th) and ERA (13th)... After the season he was named a 2016 Louisville Slugger Third Team All-American and CAA Co-Pitcher of the Year...As a sophomore was 7-2 with a 3.24 ERA and was named All-CAA Third Team and CAA All-Academic Team....Attended Northeastern because it had the best combination of mechanical engineering and baseball for him. Enjoys cooking, video and board games...Resides just outside Boston in Braintree, MA, home of the United States Naval Shipbuilding Museum & The USS Salem

CIVALE'S FAVORITES

Favorite Movie: The Prestige
Favorite Group/Artist: Post Malone

Favorite Athlete Growing Up: Pedro Martinez
Favorite Team Growing Up: Boston Red Sox
Person Who Has Most Influenced You: My
brother (Nic)

Favorite Thing Away From Baseball: Cook/Golf Favorite TV Show: Outlander

Favorite Road City: Chicago
Favorite Road Stadium: Target Field
Favorite School Subject: Chemistry

CIVALE'S CAREER GAME HIGHS

K's: 9, 2x, last Aug. 2, 2020 at Minnesota; BB's: 3, 7x; LONGEST START: 9.0 IP, August 19, 2020 at Pittsburgh; WINNING STREAK: 2 games, 2x, last Aug. 14-19, 2020; LOSING STREAK: 3 games, 2x, Aug. 24-Sept. 10, 2020; HR: 3, Sept. 26, 2020 vs. Pittsburgh; SHORTEST START: 3.1 IP, Sept. 26, 2019 at Chicago-AL; CG: August 19, 2020 at Pittsburgh; CG SHO: n/a: CAREER 10+ STRIKEOUT GAMES: n/a: LAST WIN: September 21, 2020 vs. Chicago-AL.



EMMANUEL CLASE

48

emmanuelclase31

Age: 23, born March 18, 1998 in Rio San Juan, DR Resides: Cabarete. DR Position: Pitcher

Bats: R Throws: R Height: 6-2

Weight: 206

ML Service: 0 + 059 Pronunciation: \clahs-AY\

Contract Status: Signed thru 2021 (3 options remaining)

Acquired: December 15, 2019; Acquired from the Texas Rangers along with OF Delino

DeShields in exchange for RHP Corey Kluber.

																			OP	PONE	NTS
YEAR	CLUB	W-L	ERA	G	GS	CG	SHO	SV	IP	Н	R	ER	HR	ΗВ	BB	SO	WP	BK	AVG	SLG	OBP
2015	DSL Padres	2-1	1.99	13	10	0	0	0	54.1	53	31	12	1	2	21	49	11	2	.252	.329	.325
2016	AZL Padres	2-0	4.01	8	2	0	0	0	24.2	22	18	11	0	0	12	23	3	1	.227	.247	.309
2017	Tri-City	0-1	13.50	1	0	0		0	3.1	9	5	5	1	0	0	4	2	0	.474	.947	.474
	AZL Padres2	2-4	5.30	9	6	0	0	0	35.2	40	29	21	4	6	22	42	3	0	.276	.428	.393
2018	Spokane	1-1	0.64	22	0	0	0	12	28.1	16	4	2	0	0	6	27	0	0	.163	.235	.212
2019	Down East	2-0	0.00	6	0	0	0	1	7.0	4	0	0	0	0	1	11	0	0	.167	.167	.200
	Frisco	1-2	3.35	33	1	0	0	11	37.2	34	15	14	1	0	8	39	6	0	.236	.278	.276
	TEXAS	2-3	2.31	21	1	0	0	1	23.1	20	8	6	2	1	6	21	1	0	.230	.391	.287
2020	CLEVELAND							-8	USPE	NDED	-										
Minor	Lge. Totals	10-9	3.06	92	19	0	0	24	191.0	178	102	65	7	8	70	195	25	3	.242	.326	.313
CLEVI	ELAND TOTALS																				
Ameri	can League	2-3	2.31	21	1	0	0	1	23.1	20	8	6	2	1	6	21	1	0	.230	.391	.287
Nation	nal League																				
MLB T	OTALS	2-3	2.31	21	1	0	0	1	23.1	20	8	6	2	1	6	21	1	0	.230	.391	.287

CAREER TRANSACTIONS

- 2015 Signed by the San Diego Padres as an amateur free agent, 1/26.
- 2018 San Diego sent Clase to the Texas Rangers to complete April 6 deal that traded C Brett Nicholas from Texas to SD, 5/7.
- 2019 Traded by the Texas Rangers to Cleveland along with OF Delino DeShields in exchange for RHP Corey Kluber, 12/15.
- 2020 Restricted List Violation of Major League Baseball's Joint Drug Prevention and Treatment Program, 5/1-remainder of season.

						FIEL	DING BY PC	SITION						
			2019							C	AREER			
PCT	G	PO	Α	Е	TC	DP		PCT	G	PO	Α	E	TC	DP
.000	21	0	0	2	2	0	Pitcher	.000	21	0	0	2	2	0
						PI	TCHERS HIT	TING						
			2019							С	AREER			
AVG		AB	Н		HR	RBI		AVG	AB		Н	HR		RBI

2020 SEASON HIGHLIGHTS

◆ Acquired by Cleveland from Texas in December 2019 along with OF Delino DeShields in a deal that sent RHP Corey Kluber to the Rangers...Spent the season on the Restricted List after being suspended for the season (originally 80 games) after testing positive for the PED Boldenone in violation of MLB's Joint Drug Prevention and Treatment Program...Suspension was revised to cover the entirety of the 60-game 2020 season... Spent the campaign between Goodyear,

AZ and his home in the Dominican Republic...Did not pitch in Spring Training due to a strain of the teres major muscle in his right shoulder/upper back area...Appeared in 1 game for Estrellas (Nov. 16) in the Dominican Winter League (LIDOM).

CAREER SNAPSHOT

POST-SEASON ALL-STAR MID-SEASON ALL-STAR **NWL MID-SEASON ALL-STAR** 2018: Spokane (NWL)

> 2021 PUBLICATION CLUB PROSPECT RANKINGS Baseball America 15th

> MLB.com 17th

PRO CAREER

- ◆ 2019 Made his Major League debut in August at the age of 21, emerging as a reliable option out of the Texas bullpen over the final 2 months of the season, leading all Rangers pitchers with 21 appearances from 8/4 (ML debut) through the end of the season...Posted the third-lowest ERA (2.31) among AL rookie pitchers (min. 20 IP) behind MIN's Randy Dobnak (1.59) and TB's Nick Anderson (2.11)...Was the third Ranger to make 20-or-more relief appearances in an age-21 or younger season, joining Neftalí Felíz in 2009 (20 G) and Mitch Williams in 1986 (80 G)...Has never been on the Injured List in his professional career...Made ML debut on 8/4 vs. DET at 21 years, 139 days, the youngest Texas pitcher to debut since Martín Pérez (21.084) on 6/27/12 vs. DET...Earned First and only career save on 8/30 vs. Seattle at 21.165 YO, youngest to notch a save for Texas since Feliz (21.125) in 2009 and second-youngest to earn an MLB save in 2019 (SD's Andrés Muñoz, 20.225)...First ML win on 8/20 vs. LAA and made his first career start as 'opener', 8/28 at LAA (1.0 SHO IP)...Posted a 0.69 ERA (3 R-1 ER/13.0 IP) in final 12 games and recorded no walks in last 11 games (12.0 IP)...Began season with Down East and was promoted to Frisco on 4/23...Was rated by Baseball America as Texas' 23rd-best prospect in July update...Seven outings for Estrellas in the DWL after the season (1ER/7.0IP)
- ◆ 2018 Acquired from San Diego on 5/7 as played to be named later, completing the 4/6 trade that sent C Brett Nicholas to the Padres...Named to Northwest League mid-season All-Star team...Posted a 0.64 ERA (2 ER/28.1 IP) in 22 relief outings, lowest among NWL pitchers (min. 25.0 IP)...Finished T1st in the NWL in saves (12), converting 11 straight chances to close the season...Following that outing, closed regular season with 21.0-inning scoreless streak spanning 16 outings (.145 opp. avg. during span).
- 2017 Combined to go 2-5 with a 6.00 ERA (26 ER/39.0 IP) in 10 G/6 GS with Tri-City (Short-A) and AZL Padres2 (Rk.)... Posted career-high 10.6 SO/9 and 5.1 BB/9...Made season debut with Tri-City before being transferred to the AZL for remainder of campaign.
- ◆ 2016 Held opponents to .227/.309/.247/.557 (22-97) slash line in 1st stateside season, allowing just 2 XBH (2 2B)
- ◆ 2015 In pro debut, led DSL Padres staff in ERA (1.99), starts (10), innings (54.1) and strikeouts (49).

PERSONAL/MISCELLANEOUS

Full name **EMMANUEL CLASE** (De La Cruz)...Signed by San Diego as a non-drafted free agent on 1/26/15...Signed by Emengildo Diaz.

CLASE'S CAREER GAME HIGHS

BB's: 2, Aug. 28, 2019 at LA Angels; K's: 3, Sept. 10, 2019 vs. Tampa Bay; LONGEST OUTING: 2.0IP, two times, Sept. 28, 2019 vs. NY Yankees; HR: 1, two times; LAST WIN: Aug. 31, 2019 vs. Seattle; LAST SAVE: Aug. 30, 2019 vs. Seattle.

PHONETIC PRONUNCIATIONS FOR 2021 40-MAN ROSTER

Gabriel ARIAS (AH-ree-AHS)
Shane BIEBER (BEE-burr)
YU Chang (YOU)

Aaron CIVALE (SIV-all-a) Emmanuel CLASE (claus-A)

Andrés GIMENÉZ (he-MEN-ez)

Anthony GOSE (goes)

Sam HENTGES (HENT-chiss)
James KARINCHAK (karin-check)

Jordan LUPLOW (LOOP-low)

Phil MATON (MAY-tahn)

Franmil (fran-MEAL) REYES

Anthony GOSE (goes)

Cesar (SAY-zahr) HERNANDEZ

James KARINCHAK (karen-check)

Tyler KRIEGER (cree-ger)

Connor MARABELL (mare-ah-BELL)

PHIL MATON (MAY-ton)

Andrum MONASTERIO (mona-STEREO)

Adam PLUTKO (plett-koh)

Amed ROSARIO (row-SAH-ree-oh)

Eddie ROSARIO (row-SAH-ree-oh)



FRNIF CI FMFNT

Age: 25, March 22, 1996 in Rochester, NY

Resides: Wilmington, NY Position: Infielder Bats: R Throws: R Height: 6-0 Weight: 185

ML Service: 0 + 000

Contract Status (Options): Signed thru 2021 (3)

Acquired: Selected by Cleveland in the 4th round (132nd overall) in the 2017 First-Year

Player Draft.

YEAR	CLUB	AVG	G	AB	R	Н	2B	3B	HR	RBI	SH	SF	НВ	BB	so	SB	CS	SLG	OBP	OPS	E
2017	Mahoning Valley	.280	45	175	32	49	9	1	0	13	3	0	3	6	12	6	2	.343	.315	.658	6
2018	Lake County	.267	54	221	34	59	14	1	1	15	1	1	1	23	21	11	6	.353	.337	.690	14
	Lynchburg	.346	33	133	29	46	7	0	1	13	3	1	4	15	7	5	3	.421	.425	.846	2
	Akron	.246	15	65	9	16	5	1	0	5	0	0	0	3	7	2	1	.354	.279	.633	1
2019	Akron	.261	98	394	46	103	15	3	1	24	4	6	7	26	33	16	10	.322	.314	.636	22
	Columbus	.545	3	11	3	6	1	0	0	4	0	0	0	2	1	1	0	.636	.615	1.252	0
2020	Cleveland				-(COVID	-19/	ALTE	RNA	TE TR	AINI	NG S	ITE-								
Minor	Lge. Totals	.279	248	999	153	279	51	6	3	74	11	8	15	75	81	41	22	.351	.336	.688	45

CAREER TRANSACTIONS

2017 Selected by Cleveland in the 4th round of the June draft. Signed 6/22.

2020 SEASON HIGHLIGHTS

◆ Spent 2020 season at the club's Alternate Training Site in Lake County...Was a member of the 12-player Taxi Squad in September... Added to the 40-man roster on November 20... Batted .280 (7-for-25) in ML spring training camp as an invitee (15 games, 4 RBI, 0SO).

2021 PUBLICATION CLUB PROSPECT RANKINGS Baseball America 24th

@Ernieclem

Ernieclem

PRO CAREER

- ◆ 2019 Spent most of the season at AA Akron, appearing in 98 games...Finished the season in Columbus, appearing in three regular season games and all eight postseason games for the Int'l League champs (.281, 9-for-32, 3 runs, 2 RBI)... Was on the 7-day IL at Akron with a right adductor strain, 4/18-5/8...Appeared in 90 games at SS and 3 at second base for Akron...Combined on the year he hit .315 (35-for-111) against left-handed pitching...After the season, played all around the diamond in the Arizona Fall League, batting .261 (12-for-46) with 2B, 3 RBI and 4 runs in 13 games for Mesa.
- ◆ 2018 Spent first full professional season between Single-A Lake County, Lynchburg and AA Akron, hitting a combined .289 (121-for-419) with 26 doubles, 2 triples, 2 home runs and 33 RBI in 102 games (.358 on-base pct)... Struck out only 35 times in 471 plate appearances and drew 41 walks...Voted as having the Best Strike-Zone Discipline in Cleveland Farm System by Baseball America entering 2019... Appeared at short stop in all 97 games in the field... Was on the 7-day DL in May (left knee strain) and July (left groin strain).
- ◆ 2017 Appeared in 21 games at short and 17 games at second base after signing his first pro contract on 6/22.

PERSONAL/MISCELLANEOUS

Full name ERNIE JAMES CLEMENT...Clement hit .315 with 31 RBI and 12 stolen bases in 53 games while making the move from second base to shortstop during his junior season for the University of Virginia...Struck out just 7 times in 254 at bats... Was a third-team All-ACC selection in 2016 and 2017...Named 2016 Cape Cod League MVP for Harwich.... Finished second in the league in batting average (.353)...Part of the UVA Cavaliers run to the 2015 College World Series title, beating Vanderbilt, going 3-for-4 with an RBI in game two of the final series... Fanned just 31 times in 745 career at bats for the Cavs...2017 Preseason All-American (first team by D1Baseball, second team by Baseball America)...Hailing from upstate New York, Clement was an outstanding hockey player for four years of high school while also playing baseball.





GAVIN COLLINS

65

~

SPRING INVITEE



g_collins8 gusbus95

IF

Resides: Lake Forest, CA Position: Catcher/INF

Bats: R Throws: R Height: 5-11 Weight: 205

Age: 25, born July 17, 1995 in Newport Beach, CA

ML Service: 0 + 000

Contract Status: Signed thru 2021

Acquired: Selected by Cleveland in the 13th round (392nd overall) of the 2016 First-Year

Player Draft.

YEAR	CLUB	AVG	G	AB	R	Н	2B	3B	HR	RBI	SH	SF	HB	BB	SO	SB	CS	SLG	OBP	OPS	<u>E</u>
2016	Mahoning Valley	.260	48	173	19	45	8	1	0	19	0	1	2	22	28	0	0	.318	.348	.666	14
2017	Lake County	.270	40	141	23	38	5	1	8	19	0	2	2	14	30	0	0	.489	.340	.829	10
	Lynchburg	.275	40	142	18	39	16	0	4	35	0	4	3	13	45	1	1	.472	.340	.811	8
2018	Lynchburg	.232	62	228	28	53	20	1	5	36	3	1	6	14	46	1	2	.395	.293	.688	11
	CLE AZL2	.176	5	17	0	3	1	0	0	0	0	0	0	0	3	0	0	.235	.176	.412	0
2019	Lynchburg	.262	100	347	39	91	21	2	7	61	1	6	5	30	52	1	2	.395	.325	.720	8
Minor	Lge. Totals	.257	295	1048	127	269	71	5	24	170	4	14	18	93	204	3	5	.403	.324	.727	51

CAREER TRANSACTIONS

2016 Selected by Cleveland in the 13th round (392nd overall) of the June draft.

2019 & 2020 SEASON HIGHLIGHTS

- ◆ Appeared in 7 games as a non-roster player to Major League Spring Training camp in 2020 (1-for-11).
- Spent entire 2019 season at Single-A Lynchburg, appearing in 54 games at catcher, 29 games at first base and 1 game at third base...Tossed out 19 of 45 runners attempting to steal (42%) off him...Was on the Injured list, Apr. 26-May 9, with a cervical strain...Hit .316 (24-for-76) in 22 July games with 6 2B, 2 HR and 14 RBI...Appeared in 12 games at catcher for Mesa in the Arizona Fall League after the season.

PRO CAREER

- 2018 Limited to 67 games due to two DL stints: 5/1-13 (right back strain) and 5/29-7/12 (right triceps strain)...On the year appeared in 31 games at catcher and 29 at third base.
- ◆ 2017 Hit a combined .272 (77-for-283) in 80 games between Single-A Lake County and Lynchburg with 21 doubles, 12 home runs and 54 RBI (.340/.481/.820).

PERSONAL/MISCELLANEOUS

Full name **GAVIN PATRIK COLLINS...**Single...Played three seasons at Mississippi State, 2014-16...Named to All-SEC Freshman team in 2014 and was an SEC All-Tournament Team selection that year...Missed time his sophomore season with a broken left hamate bone... Finished collegiate career with a .283 (136-for-480) with 25 2B, 13 HR and 74 RBI in 143 games...Led team with 13 home runs his junior year for the SEC champs...Majored in Special Education...Graduated from El Toro High School (Lake Forest, CA) in 2013... Member of the 2013 *Rawlings* California All-Region First Team, batting .351 (27-for-77) his senior year.



KYLE DOWDY

86

Weight: 200

SPRING INVITEE

Age: 28, born February 3, 1993 in Escondido, CA Resides: Houston, TX Position: Pitcher

(O)

@kyle_dowdy116 kyle_dowdy116

Bats: R Throws: R

ML Service: 0 + 123

Height: 6-1

Acquired: July 28, 2019; Returned to Cleveland following December 2018 Rule 5 Draft

selection...Previously acquired 7/31/2018 from Detroit.

Contract Status: Signed thru 2021 (3 options remaining)

/																			OP	PONE	NTS
YEAR	CLUB	W-L	ERA	G	GS	CG	SHO	S١	/ IP	Н	R	ER	HR	НВ	BB	SO	WP	BK	AVG	SLG	OBP
2016	West Michigan	10-3	2.84	23	16	1	1	0	107.2	109	38	34	6	11	24	86	6	0	.270	.370	.326
2017	Lakeland	8-12	3.83	25	22	0	0	0	134.0	142	68	57	8	4	28	121	8	0	.276	.394	.315
2018	Erie	3-4	5.09	13	5	0	0	2	40.2	43	23	23	6	1	11	48	5	0	.276	.468	.322
	Toledo	5-4	4.47	11	9	0	0	0	54.1	61	27	27	2	3	21	44	4	0	.290	.400	.362
	Akron	1-4	6.52	6	6	0	0	0	29.0	30	21	21	4	0	18	28	0	0	.273	.409	.375
2019	Texas	2-1	7.25	13	1	0	0	0	22.1	26	20	18	4	1	18	17	3	0	.295	.477	.413
	AZL Rangers	0-0	0.00	1	1	0	0	0	1.0	1	0	0	0	0	0	0	0	0	.333	.333	.333
	Nashville	1-1	6.57	8	1	0	0	0	12.1	13	12	9	0	3	10	11	5	0	.277	.383	.433
	Frisco	0-0	0.00	1	0	0	0	0	1.0	1	0	0	0	1	0	1	0	0	.250	.250	.400
	Akron	1-1	2.48	7	3	0	0	0	29.0	25	10	8	2	1	11	27	4	0	.234	.355	.308
Minor	Lge. Totals	29-29	3.94	95	63	1	1	2	409.0	425	199	179	28	24	123	366	32	0	.273	.394	.333
CLEVI	ELAND TOTALS																				
Ameri	can League	2-1	7.25	13	1	0	0	0	22.1	26	20	18	4	1	18	17	3	0	.295	.477	.413
Nation	nal League																				
MLB T	OTALS	2-1	7.25	13	1	0	0	0	22.1	26	20	18	4	1	18	17	3	0	.295	.477	.413

CAREER TRANSACTIONS

- 2015 Selected by the Detroit Tigers in the 12th round (370th overall) of the June draft. Signed, 6/16.
- 2018 Traded by the Detroit Tigers with Leonys Martin to Cleveland for Willi Castro, 7/31.
- 2018 Drafted by the New York Mets from Cleveland in the Rule 5 draft, 12/13.
- 2019 Selected off waivers by the Texas Rangers from the New York Mets, 3/26.
- 2019 IL right elbow impingement, 6/1-7/24. rehab AZL Rangers, 6/27-28; rehab AAA Nashville, 6/29-7/7 & 7/11-24, rehab AA Frisco, 7/8-10.
- 2019 Returned by the Texas Rangers to Cleveland, 7/28.

						FIE	LDING BY PO	SITION						
			2019	1						C	AREER			
PCT	G	PO	Α	Е	TC	DP		PCT	G	PO	Α	Е	TC	DP
1 000	13	3	1	٥	1	٥	Pitcher	1 000	13	3	1	٥	1	0

2019 & 2020 SEASON HIGHLIGHTS

- ◆ Posted an 8.44 ERA in 6 relief outings in 2020 as a non-roster player in Major League camp (5.1IP, 6H, 7R/5ER, 5BB, 7SO).
- Went to 2019 spring training with the New York Mets, appearing in six games in relief before being claimed on waivers by Texas on March 26, earning a spot in Texas' Opening Day roster...Made Major League debut on March 28 vs. Chicago-NL (3ER/2.0IP) and posted a 3.86 ERA in 5 April games/1 start (5ER/11.2IP)...Made first MLB start on April 24 at Oakland (3ER/3.0IP) and notched first MLB win on April 15 vs. the LA Angels...Worked a career-high 3.2 IP on April 19 vs. Houston.
- Was on the Injured List, June 1-July 24, with right elbow impingement and was designated for assignment on July 25 and offered back to Cleveland organization on July 28...Made 2019 Akron debut on August 1 and made three starts, Aug. 17-27...Posted a 1.32 ERA in four relief appearances for Akron (2ER/13.2IP, 15SO)..

PRO CAREER

- ◆ 2018 Split his season between Cleveland's and Detroit's minor league system...Made 30 trips to the mound overall (20 starts)...Combined to go 9-12 with a 5.15 ERA (71 ER/124.0 IP) between Erie (AA-Detroit) of the Eastern League, Toledo (AAA-Detroit) of the Int'l League and Akron (AA-Cleveland) of the Eastern League.
- 2017 Spent the entire year with Lakeland (A) of the Florida State League...Made 25 appearances (22 starts)...Ranked
 among league leaders in walks per nine innings (1.85, third), strikeouts (121, fifth), WHIP (1.27, fifth) and ERA (3.83, eighth).
- 2016 Pitched in his first professional season with West Michigan (A) of the Midwest League...Logged a 2.84 ERA (34 ER/107.2 IP) in 23 games (16 starts).

PERSONAL/MISCELLANEOUS

Full name KYLE ALEXANDER DOWDY...Married. Kirsten, and son, River...Graduated from Francis Parker (CA) High School before attending the University of Houston...Was a four-year letter winner in high school...Was named to Francis Parker High School's Hall of Fame...As a redshirt junior at Houston, helped the Cougars to a No. 1 seed in the NCAA Tournament...Had a 2.45 ERA in 19 games, including 12 starts...Was named to The American Conference's All-Academic Team and was Second-Team All-Conference in 2015.

DOWDY'S CAREER GAME HIGHS

BB's: 3, two times; K's: 3, two times, last Apr. 19, 2019 vs. Houston; LONGEST OUTING: 3.2IP, Apr. 19, 2019 vs. Houston; HR: 1, several; LAST WIN: May 5, 2019 vs. Toronto; LAST SAVE: n/a.



MIKE FREEMAN

SPRING INVITEE

Age: 33, born August 4, 1987 in Orlando, FL Position: Infielder

@MikeBFree5 mikebfree5

Resides: Greenville, SC Bats: I Throws: R

Height: 6-0

Weight: 195

ML Service: 2 + 111

Contract Status (options remaining): Signed thru 2021 (1)

Acquired: February 4, 2021; Re-signed by Cleveland to a Minor League free agent contract.

2010 2011 2012	Yakima South Bend	.333	G 53	AB	R	Н	2B	3B	HR												
2011		.000		189	39	63	9	1	1	23	SH 0	3 3	HB	BB 24	SO 29	SB 20	<u>CS</u>	.407	.403	.810	_ <u>E</u>
		.261	70	257	35	67	15	2	0	27	5	5	2	27	39	16	2	.335	.330	.665	4
	Visalia		*135	537	91	*166	24	5	3	59	6	5	2	60	88	30	4	.389	.377	.767	23
2013	Mobile	.247	131	454	61	112	20	0	1	40	6	5	6	65	84	29	10	.297	.345	.643	11
2013	Mobile	.214	52	196	27	42	7	3	5	16	2	1	2	20	41	7	1	.357	.292	.649	3
1014	Reno	.307	71	218	37	67	11	7	1	25	0	2	0	21	25	6	0	.436	.365	.801	4
2015	Hillsboro	.200	3	10	1	2	1	0	0	0	0	0	0	1	2	0	0	.300	.273	.573	0
2010	Reno	.317	113	398	79	126	23	5	3	41	1	1	1	34	51	10	0	.422	.371	.793	10
2016	Reno	.317	88	341	56	108	17	6	1	24	2	1	2	38	75	11	1	.411	.387	.798	5
2010	Arizona	.000	8	9	0	0	0	0	0	0	0	0	0	2	5	0	0	.000	.182	.182	0
	Tacoma	.305	26	105	15	32	6	0	3	15	0	1	0	13	19	1	0	.448	.378	.826	4
	Seattle	.385	13	13	1	5	1	0	0	1	0	0	0	0	2	0	0	.462	.385	.846	0
2017	Tacoma	.350	16	60	12	21	3	1	1	9	0	0	0	7	10	2	0	.483	.418	.901	1
2017	Seattle	.067	16	30	3	2	0	0	4	1	0	0	0	4	9	0	0	.167	.176	.343	1
	Oklahoma City	.306	41	121	17	37	4	2	0	16	1	1	3	13	31	5	0	.372	.384	.756	3
		.000	41	5	0	0	0	0	0	0	0	0	0	0	2	0	0	.000	.000	.000	0
	Los Angeles-NL Iowa	.273	23	77	10	21	3	0	2	6	1	1	2	7	19	3	0	.390	.345	.734	0
			15	25	3	4	2	-	0	0	0	0	0	2	8	-	-	.240	.222	.462	2
2018	Chicago-NL	.160 .274	78	303	ა 51	83	15	0	6	38	0	1	1	25	66	0 6	0 6	.396	.330	.726	4
2010	lowa							_	•		1		1			-	•				
	AZL Cubs	.308	4	13	1	4	2	0	0	5	0	0	1	0	4	0	0	.462	.357	.819	3
2010	Chicago-NL		1	0	0	0	0	0	0	0	1	0	0	0	0 7	0	0		404		0
2019	Columbus	.208	9	24	6	5	0	0	3	3	0	0	0	9		1	0	.583		1.008	1
	CLEVELAND	.277	75	177	27	49	8	0	4	24	6	4	4	22	61		2	.390	.362	.752	6
2020	CLEVELAND	.237	24	38	5	9	3	0	0	3	0	1	1	3	11	0	0	.316	.302	.618	2
	Lge. Totals	.289	913	3303	538	956	160	34	30	347	25	27		364	590	147	27	.386	.361	.747	80
_	ELAND TOTALS	.270	99	215	32	58	11	0	4	27	6	5	5	25	72	1	2	.377	.352	.729	8
	can League	.252	128	258	36	65	12	0	5	29	6	5	5	29	83	1	2	.357	.334	.690	9
Nation	ial League	.103	28	39	3	4	2	0	0	0	1	0	0	4	15	0	0	.154	.182	.336	2
MLB T	OTALS	.232	156	297	39	69	14	0	5	29	7	5	5	33	98	1	2	.330	.314	.644	11

CAREER TRANSACTION

2006 Selected by the San Diego Padres in the 41st round of the June draft, but did not sign.

2009 Selected by the Arizona Diamondbacks in the 36th round of the June draft, but did not sign.

2010 Selected by the Arizona Diamondbacks in the 11th round (331st overall) of the June draft. Signed, 7/6.

2016 Selected off waivers by the Seattle Mariners from the Arizona Diamondbacks, 8/1.

2017 Selected off waivers by the Los Angeles Dodgers from the Seattle, 5/26. 2017 Granted Free Agency, 8/5. 2017 Signed as a Free Agent with the Chicago Cubs, 8/6. 2017 Granted Free Agency, 11/6. 2017 Signed as a Free Agent with the Chicago Cubs, 11/20. 2018 Granted Free Agency, 11/2. 2018 Signed as a Free Agent with the Cleveland Indians, 11/20. 2020 Granted Free Agency, 10/30.

2021 Re-signed as a Free Agent with the Cleveland Indians, 2/4.

FIELDING BY POSITION

			2020							(CAREER			
PCT	G	PO	Α	Е	TC	DP		PCT	G	PO	Α	Е	TC	DP
1.000	4	4	4	0	8	1	Second Base	.979	49	49	90	3	142	20
.900	6	3	6	1	10	0	Third Base	.918	27	12	33	4	49	1
1.000	3	0	2	0	2	0	Shortstop	.948	24	19	36	3	58	5
.875	4	7	-	1	8	-	Outfield	.947	12	18	0	1	19	0
1.000	1	1	-	-	1	1	First Base	1.000	4	19	4	0	23	5
-	-	-	-	-	-	-	Pitcher	1.000	2	-	1	-	1	-
.931	18	15	12	2	29	2	Totals	.962	118	117	164	11	292	31

2020 SEASON HIGHLIGHTS

◆ Spent season with Cleveland, his second in the organization... Appeared in games across five different positions...Despite making starts at four positions (2B, SS, 3B, LF) he was limited to 43 plate appearances over the brief 60-game season...Only made 4 starts after August 12.... Made 8 starts on the year.

CAREER SNAPSHOT

MID-SEASON ALL-STAR

MILB.COM ORGANIZATION ALL-STAR

PRO CAREER

- ◆ 2019 Spent virtually the entire season in Cleveland and flourished in a utility role, posting a season OPS of .752 with an on-base pct. of .362...Opened year on Columbus roster, posting a 1.008 OPS over 9 games (5-for-24, 3HR, 3 RBI, 9 BB)... Appeared in just 5 games his spring as a non-roster invitee (debut did not come until 3/9 due to right knee soreness from 2018 surgery)...Promoted from AAA Columbus on 4/16 and spent the remainder of the season on the Major League roster.. Entered the year with one Major League homer and finished the campaign with 5 career home runs...Posted an .801 OPS vs. left-handed pitching and a .729 OPS vs. RHP...Tossed 2.0 innings in relief on 6/29 at Baltimore (2.0IP, 2H, 2R/ER), his second career pitching appearance in a 13-0 loss...Enjoyed a career day in Yankee Stadium on 8/18, going 3-for-4 with 22B, a homer, 3 RBI and 3 runs scored...Represented single-game career-bests in doubles, runs, hits and RBI.
- ▶ 2018 Spent most of the year at Triple-A lowa in his second season in the Cubs organization...Sidelined nearly two months, 6/21-8/17 with a right knee meniscus injury that required surgery...Selected by the Cubs, 9/22, after spending the entire season in the minors... Appeared in one game for the Cubs on 9/26 vs. Pittsburgh.
- ◆ 2017 Mike appeared with six teams, playing for both the Triple-A and MLB clubs in the Seattle, Los Angeles (N.L.) and Cubs organizations...Signed with Chicago in August and appeared in 15 games with the Cubs in September...Hit his first-career homer 4/12 vs. Houston while with Seattle...Made his first-career pitching appearance with Seattle in a 16-1 setback, 5/20 vs. the White Sox...Was designated for assignment by the Cubs, 10/26, and re-signed with the club on a minor league contract, 11/20.
- ◆ 2016 Made MLB debut on 7/17 with Arizona, batting .227 (5-for-22) with one run, double and RBI in 21 games with Arizona (8 games) and Seattle (13 games)...Collected his first hit (single off Matt Shoemaker) and RBI in his Mariners debut, 8/7 vs. the Angels... After beginning the season in the Arizona organization, he was claimed off waivers by the Mariners, 8/1.
- ▶ 2015 Combined to hit .314 (128-for-408) with 80 runs. 24 doubles, three home runs, 41 RBI and 35 walks between Triple-A Reno and Single-A Hillsboro ... Missed time on the D.L. with a right knee sprain, 6/27-7/20.
- ◆ 2013 Spent the entire season with Double-A Mobile, batting .247 (112-for-454) with 20 doubles, one homer and 29 stolen bases...Ranked tied for sixth in the Southern League in stolen bases.
- 2012 Batted .309 (166-for-537) with 24 doubles, five triples, three homers, 59 RBI and 30 stolen bases with Single-A Visalia... Led the California League in hits and games played (135), while ranking

PERSONAL/MISCELLANEOUS

sixth in runs scored (91) and seven in steals.

Full name MICHAEL BARRETT FREEMAN...Wife, Caroline... Daughter, Savannah, son, Barrett...Attended the University of Georgia and Clemson University ...Graduated from Clemson University after being named 2010 All-ACC Second-Team....Played for Brewster in the Cape Cod League in 2008 and earned the league's citizenship award... Also garnered All-Academic ACC honors from 2008-10... 2006 graduate of Edgewater (Orlando, Fla.) High School...Hobbies include hunting, reading, watching football and playing golf....Grew up an Atlanta Braves fan, Jeff Blauser and Chipper Jones being his favorite players... Also enjoyed watching Brian Roberts and Omar Vizguel...2020 Tribe Fest participant...Made regular community visits to the Cleveland APL and greeted fans at the gates on multiple occasions.

FREEMAN'S FAVORITES

Favorite Movie: The Legend of Bagger Vance Favorite Group/Artist: Needtobreathe/Chris Stapleton

Favorite Athlete Growing Up: Tiger Woods Favorite Team Growing Up: Atlanta Braves Person Who Has Most Influenced You: My

Favorite TV Show: The Price is Right

Favorite Road City: Seattle

parents

Favorite Road Stadium: Wrigley Field Favorite School Subject: Calculus

FREEMAN'S CAREER GAME HIGHS

HITS: 3, 2x, last Sept. 1, 2019 at Tampa Bay; RUNS: 3, August 18, 2019 at NY Yankees; DOUBLES: 2, August 18, 2019 at NY Yankees; HR: 1, several; RBI: 3, August 18, 2019 at NY Yankees; SB: 1, June 22, 2019 vs. Detroit; BB: 3, May 12, 2019 at Oakland; HITTING STREAK: 4 games, 3x, last Sept. 15-19, 2019; GRAND SLAMS: N/A; LEAD-OFF HR: N/A: WALK-OFF HR: N/A: PINCH-HIT HR: N/A.



TYLER FREEMAN

Throws: R

Age: 21, May 21, 1999 in Rancho Cucamonga, CA Resides: Rancho Cucamonga, CA Position: Infielder

tyler tyler

tyler_freeman34 tyler_freeman34

ML Service: 0 + 000

Bats: R

Contract Status: Signed thru 2021

Acquired: Selected by Cleveland in Competitive Balance Round B (71st overall following

Weight: 190

Height: 6-0

2nd round) in the 2017 First-Year Player Draft.

YEAR	CLUB	AVG	G	AB	R	Н	2B	3B	HR	RBI	SH	SF	НВ	BB	SO	SB	CS	SLG	OBP	OPS	E
2017	CLE AZL	.297	36	128	19	38	9	0	2	14	1	1	7	7	12	5	1	.414	.364	.778	6
2018	Mahoning Valley	*.352	72	270	#49	*95	*29	4	2	38	0	4	19	8	22	14	3	.511	.405	.916	10
2019	2TM Total	.306	123	493	89	151	32	5	3	44	1	3	24	26	53	19	5	.410	.368	.778	19
	Lake County	.292	61	236	51	69	16	3	3	24	0	1	17	18	28	11	4	.424	.382	.806	13
	Lynchburg	.319	62	257	38	82	16	2	0	20	1	2	7	8	25	8	1	.397	.354	.751	6
2020	Cleveland					-,	ALTE	RNAT	ΓE TR	AININ	IG SI	TE-									
Minor	Lge. Totals	.319	231	891	157	284	70	9	7	96	2	8	50	41	87	38	9	.441	.379	.820	35

CAREER TRANSACTIONS

2017 Selected by the Cleveland Indians in the Competitive Balance Round B (71st overall) of the June draft. Signed, 6/28.

2020 & 2019 SEASON HIGHLIGHTS

Spent year at the Alternate Training Site in Lake County...Was 4-for-11 in 6 games during the 2020 Major League Spring Training and Summer Camp...Listed as the third-best prospect in the system by MLB Pipeline and fourth-best Baseball America, the 82ndoverall in MLB according to BA. 2021 PUBLICATION CLUB PROSPECT RANKINGS Baseball America(82) 4th MLB.com(98) 3rd Baseball Prospectus 8th (Overall top 100 in MLB)

◆ Split the 2019 season between Lake County and Lynchburg, batting a combined .306 (151-for-493) with 89 runs, 32 2B, 5 3B, 3 HR and 44 RBI in 123 games (19 SB)...Entered the season as the number 2 prospect in the system according to MLB Pipeline...Named *MiLB.com* Organizational All-Star...Led Cleveland Minor League system in hits and runs and was third in doubles... Batted .333 (46-for-138) with an .842 OPS vs. LHP and .367 (33-for-90) in July....Promoted at the All-Star Break to LYN (6/18)...Enjoyed a stretch of 8 multi-hit games over a 9-game span, June 29-July 7.

PRO CAREER

2018 Named No. 3 prospect and voted Best Hitter for Average in the CLE Farm System by Baseball America prior to 2019 season... Named New York-Penn League Midseason All-Star...Led New York-Penn League in batting average (.352), hits (95), doubles (29) and total bases (138), tied for 1st in runs (49).

PERSONAL/MISCELLANEOUS

Full name **TYLER ANDREW FREEMAN**....Single...Younger brother, Cody, was a fourth round pick of the Texas Rangers in 2019...Played with Cody for two seasons at Etiwanda High School in Rancho Cucamonga,

CAREER SNAPSHOT

MILB.COM ORGANIZATION ALL-STAR 2018: Cleveland (AL) 2019: Cleveland (AL)

MID-SEASON ALL-STAR
2018: Mahoning Valley (NYP)

BASEBALL AMERICA SHORT-SEASON ALL-STAR 2018: Mahoning Valley (NYP)

batting .526 (51-for-97) with 8 doubles, 4 triples, 4 home runs, 36 RBI and 35 runs scored in 30 games...He was named a 2017 Rawlings-Perfect Game 1st Team All-American after leading the state of California high school players in batting average... Named Baseline League MVP, leading his team to a 27-3 record and CIF (California Interscholastic Federation) Southern Section Division 2 title...Signed a National Letter of Intent with TCU prior to draft...Ranked 97th-ranked amateur prospect according to Baseball America entering the '17 MLB Draft...Favorite player growing up was Derek Jeter.





BEN GAMEL

Age: 28, May 17, 1992 in Neptune Beach, FL

Resides: Neptune Beach, FL Position: Outfielder bengamel24 \odot

28

Weight: 195 Bats: L Throws: L Height: 5-11

ML Service: 4 + 029

Contract Status (options remaining): Signed thru 2021 (1)

Acquired: February 11, 2021; Signed as a free agent by Cleveland to a Minor League contract.

YEAR	CLUB	AVG	G	AB	R	Н	2B	3B	HR	RBI	SH	SF	НВ	BB	SO	SB	CS	SLG	OBP	OPS	E
2010	GCL Yankees	.280	7	25	3	7	1	0	0	0	0	0	0	3	8	1	2	.320	.357	.677	1
2011	Staten Island	.289	55	190	20	55	19	1	2	30	0	3	3	24	50	7	2	.432	.373	.804	2
2012	Charleston SC	.306	110	444	56	136	23	5	2	61	0	5	4	23	71	19	10	.394	.342	.737	4
2013	Tampa	.272	96	364	50	99	28	4	3	49	3	7	1	48	77	21	5	.396	.352	.748	2
	Trenton	.239	16	67	5	16	4	0	1	5	1	0	0	4	18	1	0	.343	.282	.625	1
2014	Trenton	.261	131	544	58	142	31	3	2	51	1	3	2	36	88	13	5	.340	.308	.648	3
2015	Scranton/WB	.300	129	500	77	150	28	*14	10	64	1	3	1	46	108	13	5	.472	.358	.830	5
2016	Scranton/WB	.308	116	483	80	149	26	5	6	51	1	4	2	43	94	19	8	.420	.365	.785	2
	New York-AL	.125	6	8	1	1	0	0	0	0	1	0	0	1	1	0	0	.125	.222	.347	0
	Seattle	.200	27	40	8	8	2	0	1	5	2	0	0	5	15	0	0	.325	.289	.614	0
2017	Tacoma	.300	19	60	6	18	1	1	1	8	0	1	2	12	11	1	1	.400	.427	.827	0
	Seattle	.275	134	509	68	140	27	5	11	59	1	3	1	36	122	4	1	.413	.322	.735	5
2018	Modesto	.294	5	17	6	5	1	0	0	0	0	0	0	4	2	1	1	.353	.429	.782	0
	Tacoma	.349	21	83	19	29	8	3	1	16	0	1	0	10	12	4	0	.554	.415	.969	1
	Seattle	.272	101	257	37	70	14	4	1	19	0	1	4	31	61	7	3	.370	.358	.728	3
2019	Milwaukee	.248	134	311	47	77	18	0	7	33	0	2	3	40	104	2	2	.373	.337	.710	1
	San Antonio	.286	4	14	7	4	0	0	1	2	0	0	1	4	3	1	0	.500	.474	.974	0
2020	Milwaukee	.237	40	114	13	27	8	1	3	10	0	0	0	13	39	0	2	.404	.315	.718	0
Minor	Lge. Totals	.290	709	2791	387	810	170	36	29	337	7	27	16	101	257	101	39	.408	.350	.758	21
CLEV	ELAND TOTALS																				
Ameri	ican League	.269	268	814	114	219	43	9	13	83	4	4	5	73	199	11	4	.392	.331	.723	5
Natio	nal League	.245	174	425	60	104	26	1	10	43	0	2	3	53	143	2	4	.381	.331	.712	1
MLB 1	TOTALS	.261	442	1239	174	323	69	10	23	126	4	6	8	126	342	13	8	.388	.331	.720	6

CAREER TRANSACTIONS

- 2010 Selected by the New York Yankees in the 10th round (325th overall) of the MLB Draft. Signed, 8/15.
- 2016 Traded by the New York Yankees to the Seattle Mariners for Juan De Paula and Jio Orozco, 8/31.
- 2018 DL Right oblique strain, 3/28-4/17. Rehab A Modesto, 4/5-9, and AAA Tacoma, 4/10-17.
- 2018 Traded by the Seattle Mariners with Noah Zavolas to the Milwaukee Brewers for Domingo Santana, 12/21.
- 2020 IL Left quad strain, 9/19-remainder.
- 2020 Granted Free Agency, 12/2.
- 2021 Signed as a Free Agent with the Cleveland Indians, 2/11.

POS	TSEAS	on re	CORD
-----	-------	-------	------

YEAR	CLUB	AVG	G	AB	R	Н	2B	3B	HR	RBI	SH	SF	HBP	BB	SO	SB	CS	E
2019	MIL (NLWC vWSH)	.000	1	1	0	0	0	0	0	0	0	0	0	0	0	0	0	0
2020	MIL (NLWC vLA)	.000	1	1	0	0	0	0	0	0	0	0	0	0	0	0	0	0
	TOTALS	በበበ	2	2	Λ.	Λ.	n	Λ.	Λ.	Λ.	n	Λ.	Λ.	Λ.	Λ.	0		_

FIELDING BY POSITION

			2020	1						C	AKEEK			
PCT	G	PO	Α	Е	TC	DP		PCT	G	PO	Α	E	TC	DP
.988	37	50	1	1	51	0	Outfield	.986	394	598	14	9	621	5
-	-	-	-	-	-	-	First Base	1.000	2	2	1	0	3	0
.988	37	50	1	1	51	0	Totals	.986	396	600	15	9	624	5

2020 SEASON HIGHLIGHTS

◆ Spent second season with the Brewers, appearing in 40 games while making 31 starts (20GS RF, 10GS CF, 1GS LF)...Ended the season on the 10-day IL (left quad strain) before being activated from the IL to begin the NLWC series against the LA Dodgers...From Aug. 30-Sept. 1 he reached base in 10 of 11 plate appearances, including nine straight, going 5-for-6 with 5 walks...10 of his 12 extra-base hits came vs. RHP...Hit .292 (7-for-24) with RISP...2021 option was declined after the season and was non-tendered on Dec. 2.

PRO CAREER

◆ 2019 Spent first season in Milwaukee, making 65 starts (36g in LF, 15g in RF, 14g in CF)...Made his first career Opening Day roster... Had two stints with the team (Opening Day-8/23 and 8/31-end)...Recorded his first career multi-homer game on 5/26 vs. Philadelphia...Hit the 29th inside-the-park homer in franchise history on 6/26 vs. Seattle...Signed a 1-year contract with a club option for 2021 on 12/2, avoiding arbitration.

CAREER SNAPSHOT

MOST VALUABLE PLAYER

MID-SEASON ALL-STAR

2011: Staten Island (NYP

2014: Trenton (EAS) 2016: Scranton/WB (INT)

MILB.COM ORGANIZATION ALL-STAR

2013: NY Yankees (AL)

2015: NY Yankees (AL)

ROOKIE OF THE YEAR 2015: Scranton/WB (INT)

POST-SEASON ALL-STAR

2015: Scranton/WB (INT)

- ◆ 2018 Batted .272 with 1 HR and 19 RBI in 101 games with Seattle...Had two stints with the team (4/18-7/31 and 8/20-end)...

 Began the season on the 10-day disabled list with a right oblique strain....Batted .355 (43-for-121) over 42 games from 5/5-7/1.....Ranked fourth in the majors in batting average and sixth in on-base percentage (.426) during this stretch (min. 125 plate apps)...Was traded to Milwaukee, along with RHP Noah Zavolas, in exchange for OF Domingo Santana on 12/21.
- ◆ 2017 Began the season at Triple-A Tacoma, where he batted .300 with 1 HR and 8 RBI in 19 games.....Recalled on 4/26... Batted .275 with 11 HR and 59 RBI in 134 games with Seattle...Made 127 starts (82g in LF, 45g in RF)...Was among MLB rookie leaders in doubles (2nd, 27), batting average (4th, .275), hits (T5th, 140) and runs (6th, 68)...Batted .353 (72-for-204) over 53 games from the date of his recall (4/26) through 6/23, which tied the Nationals' Daniel Murphy for the Major League lead during this stretch...Had a career-high 16-game hitting streak from 7/14-7/30, batting .319 (22-for-69) with 2 HR and 7 RBI...Also produced hitting streaks of 10 games (5/28-6/7) and 15 games (6/9-6/23).
- 2016 Spent most of the year at Triple-A Scranton/Wilkes-Barre, where he batted .308 with 6 HR, 51 RBI and 19 stolen bases in 116 games to earn International League Most Valuable Player...Was among the International League leaders in hits (4th, 149) and batting average (6th, .308)...Had two stints with New York-AL (5/5-5/12 and 8/1-8/3)...Made his Major League debut on 5/6 vs. Boston as a defensive replacement in right field...Recorded his first Major League hit on 5/9 vs. Kansas City with a single off Dillon Gee....Was traded to Seattle in exchange for RHP Jio Orozco and RHP Juan De Paula on 8/31...Belted his first Major League homer on 9/12 at LAA a 2-run shot off Brett Oberholtzer.
- 2015 Was among the International League leaders in triples (1st, 14), slugging percentage (2nd, .472), total bases (2nd, 236), runs (T2nd, 77), hits (3rd, 150), extra-base hits (T3rd, 52) and batting average (4th, .300)...Was named IL Rookie of the Year and was selected to the league's postseason All-Star team.

PERSONAL/MISCELLANEOUS

Full name **BENJAMIN JOSEPH GAMEL**...Wife, Lauren...Graduated from Bishop Kenny (FL) High School...Committed to Florida State University prior to signing with the Yankees...Is the younger brother of former Brewers infielder Mat Gamel (2008-12)...His brother, Mat, at one point was included in the 2008 trade that sent CC Sabathia to the Brewers...Were the second brother duo to play for Milwaukee, joining Steve (1986-88) and Mark (1993-96) Kiefer...Enjoys fishing and surfing... Chipper Jones was his favorite player growing up.

GAMEL'S CAREER GAME HIGHS

HITS: 4, 3x, last: August 18, 2019 at Washington; RUNS: 3, several; DOUBLES: 2. many; HR: 2, May 26, 2019 vs. Philadelphia; RBI: 5, August 28, 2017 at Baltimore; SB: 1, many; WALKS: 3, Sept. 13, 2018 at LA Angels; HITTING STREAK: 16 games, 7/14-7/30/2017; GRAND SLAMS: N/A; LEAD-OFF HR: N/A; WALK-OFF HR: N/A; INSIDE-THE-PARK HR: N/A; PINCH-HIT HR: 1, July 27, 2019 vs. Chicago-NL.



ANDRÉS GIMÉNEZ

Age: 22, born September 4, 1998 in Barquisimeto, VZ

Resides: Miami, FL Position: Infielder

Bats: L Throws: R Height: 6-0 Weight: 190

ML Service: 1 + 000

Contract Status (options remaining): Signed thru 2021 (3)

Acquired: January 7, 2021; Acquired along with INF Amed Rosario, RHP Josh Wolf and OF Isaiah Greene from the New York Mets in exchange for SS Francisco Lindor and RHP

Carlos Carrasco.

YEAR	CLUB	AVG	G	AB	R	Н	2B	3B	HR	RBI	SH	SF	НВ	BB	SO	SB	CS	SLG	OBP	OPS	E
2016	DSL Mets2	.360	31	114	24	41	10	4	1	17	0	3	3	21	13	7	1	.544	.461	1.005	13
	DSL Mets1	.340	31	100	28	34	10	0	2	21	0	4	5	25	9	6	7	.500	.478	.978	13
2017	Columbia	.265	92	347	50	92	9	4	4	31	6	2	16	28	61	14	8	.349	.346	.695	12
2018	St. Lucie	.282	85	308	43	87	20	4	6	30	6	4	11	22	70	28	11	.432	.348	.780	11
	Binghamton	.277	37	137	19	38	9	1	0	16	2	0	5	9	22	10	3	.358	.344	.702	4
2019	Binghamton	.250	117	432	54	108	22	5	9	37	6	3	14	24	102	28	16	.387	.309	.695	11
2020	New York-NL	.263	49	118	22	31	3	2	3	12	0	1	6	7	28	8	1	.398	.333	.732	2
Minor	Lge. Totals	.278	393	1438	218	400	80	18	22	152	20	16	54	129	277	93	46	.405	.356	.761	64
CLEV	ELAND TOTALS		-																		
Ameri	can League		-																		
Nation	nal League	.263	49	118	22	31	3	2	3	12	0	1	6	7	28	8	1	.398	.333	.732	2
MLBT	OTALS	.263	49	118	22	31	3	2	3	12	0	1	6	7	28	8	1	.398	.333	.732	2

CAREER TRANSACTION

- 2015 Signed New York Mets as a non-drafted free agent, 7/2.
- 2020 IL undisclosed, 8/25-27.
- 2020 IL right oblique strain, 9/26-remainder.
- 2021 Acquired from the New York Mets along with Amed Rosario, Josh Wolf and Isaiah Greene in exchange for SS Francisco Lindor and RHP Carlos Carrasco, 1/7.

						FI	ELDING BY PO	SITION						
			2020)						(AREER			
PCT	G	PO	Α	E	TC	DP		PCT	G	PO	Α	E	TC	DP
.987	23	33	43	1	77	9	Shortstop	.987	23	33	43	1	77	9
1.000	19	11	17	0	28	2	Second Base	1.000	19	11	17	0	28	2
.923	10	3	9	1	13	1	Third Base	.923	10	3	9	1	13	1
983	52	47	69	2	118	12	Totals	983	52	47	69	2	118	12

2020 SEASON HIGHLIGHTS

• Received one third-place vote for NL Rookie of the Year, spending his entire rookie campaign with the Mets, compiling a bWAR of 1.1...Ranked tied for 10th in the NL with eight steals and two triples and was tied for eighth with six HBP...Ranked seventh among NL rookies with 31 hits, was tied for second with two triples and third with 22 runs scored...Tied for ninth among NL rookies with three home runs and was 10th with 12 RBI.

2021 PUBLICATION CLUB PROSPECT RANKINGS Baseball America(66) 3rd (Overall top 100 in MLB)

@A2go 04

andresgimenezo

• Made his Major League debut as a defensive replacement at second base on Opening Day...Took his first major league at-bat on July 25 vs. Atlanta...Went 2-for-4 in his first ML start on July 29 vs. Boston, including a go-ahead RBI triple... Collected his first major league hits and RBI in that game...Hit his first career home run on September 1 at Baltimore...All three of his home runs were game-tying blasts... Recorded a .987 fielding pct. with one defensive run saved in 22 starts at shortstop...He also made four starts at second base (19 games) and three starts at third base (10 games) for the Mets... Entered the 2020 campaign as the 84th-ranked prospect in Major League Baseball (MLB Pipeline).

PRO CAREER

2019 Slugged a career-high nine home runs for Binghamton (AA)...Was named a top-100 prospect by MLB Pipeline (No. 84) and Baseball Prospectus (No. 90)...Batted .320 (39-122) against left-handed pitchers...Led the Arizona Fall League with a .371 (26-70) average and .999 OPS in 18 games with Scottsdale...Was the shortstop on MLB Pipeline's 2019 All-AFL Team.

• 2018 Was the Sterling Award (team MVP) recipient for St. Lucie (A)... Was named a MiLB.com Organizational All-Star...MLB Pipeline named him the shortstop for 2019's All-Defense team...Represented the Mets for the World Team in the SiriusXM Futures Game in Washington...Was promoted to Binghamton (AA) on 7/23...At age 19, was one of just four teenagers to play in the Eastern League in 2018...Set a career-high with 38 steals...Had the third-most stolen bases (28) in the Florida State League despite being promoted in July...Was named to the FSL post-season All-Star team...Played for the Scottsdale Scorpions in the Arizona Fall League...Hit.125 (6-48) with three doubles, one triple, one homer, seven RBI and seven runs scored in 19 games...Was named to the Rising Stars Game.

CAREER SNAPSHOT

RISING STARS

2018: Scottsdale (AFL) 2019: Scottsdale (AFL)

MILB.COM ORGANIZATION ALL-STAR 2018: NY Mets (NL)

POST-SEASON ALL-STAR 2016: DSL Mets1 (DSL)

FUTURES GAME SELECTION 2018: St. Lucie (FSL)

- ◆ 2017 Spent the entire season with Columbia (A) of the South Atlantic League.
- 2016 Was named the Sterling Award winner for the Dominican Summer League Mets (R), emblematic of the team's MVP... Batted .350 (75-214) and reached base at a .469 clip in his first professional season...His .469 OBP led the league and his .350 average was the second-best in the DSL...Also ranked among league leaders in doubles (20, second), slugging percentage (.523, third) and runs scored (52, fourth).

PERSONAL/MISCELLANEOUS

29.....Nick Wittgren (1991) 31.....Shane Bieber (1995)

Full name ANDRÉS ALFONSO GIMÉNEZ...Married, Rogerlys Amaya... Learned English by taking classes as part of the Mets Academy...Is a big basketball fan...Particularly enjoys watching LeBron James...Is an avid video gamer...Was introduced to baseball by his mom and grandmother... His favorite music genres are salsa, merengue and reggaeton...Favorite players growing up were Omar Vizquel and Carlos Gonzalez.

GIMÉNEZ FAVORITES

Favorite Movie: Fast and Furious
Favorite Group/Artist: Daddy Yankee
Favorite Athlete Growing Up: Cristiano
Ronaldo and LeBron James

Favorite Thing Away From Baseball: Travel Favorite TV Show: El Chavo del Ocho

GIMÉNEZ' CAREER GAME HIGHS

HITS: 3, August 9, 2020 vs. Miami; RUNS: 3, August 9, 2020 vs. Miami; DOUBLES: 1, three times; HR: 1, three times, last Sept. 23, 2020 vs. TB; RBI: 2, three times, last Sept. 6, 2020 vs. Philadelphia; SB: 1, eight times, Sept. 24, 2020 at Washington; BB: 2, two times; HITTING STREAK: 7 games, Sept. 4-11, 2020; GRAND SLAMS: N/A; LEAD-OFF HR: N/A; WALK-OFF HR: N/A; PINCH-HIT HR: N/A.

BIRTHDAYS FOR 2021 40-MAN ROSTER

JANUARY 10Nick Sandlin (1997) 13Heath Hembree (1989) 21Zach Plesac (1995) FEBRUARY 3Kyle Dowdy (1993)	JUNE 11Jordan Humphreys (1996) 12Aaron Civale (1995) 18Sndy Alomar (1966) 22Josh Naylor (1997) JULY	OCTOBER 3
10Cal Quantrill (1995) 13Beau Taylor (1990) 27Gabriel Arias (2000) MARCH	7Franmil Reyes (1995) 8Kyle Nelson (1996) 11Daniel Johnson (1995) 18Sam Hentges (1996)	13Carlos Vargas (1999) NOVEMBER 3Bob Feller (1918) 8Bryan Shaw (1987)
18Emmanuel Clase (1998) 22Ernie Clement (1996) 25Phil Maton (1993) APRIL	AUGUST 2Triston McKenzie (1997) 10Anthony Gose (199)	14
22Terry Francona (1959) MAY	18	27Bradley Zimmer (1992) DECEMBER 16Oscar Mercado (1994)
7	SEPTEMBER 4Andrés Giménez (1998) 17José Ramírez (1992) 22James Karinchak (1995) 26Jordan Luplow (1993) 28Eddie Rosario (1991)	23 Roberto Pérez (1988)





ANTHONY GOSE

Age: 30, born August 10, 1990 in Bellflower, CA Resides: Florence. AL Position: Pitcher

Bats: L Throws: L Height: 6-0 Weight: 200

ML Service: 2 + 125

Contract Status: Signed thru 2021 Pronunciation: \goes\

Acquired: Nov. 17, 2020; Re-signed by Cleveland to a Minor League free agent contract.

29

																			OP	PONE	NTS
YEAR	CLUB	AVG	G	AB	R	Н	2B	3B	HR	RBI	НВ	SH	SF	ВВ	SO	SB	CS	OBP	SLG	OPS	E
2008	GCL Phillies	.256	11	39	4	10	2	1	0	3	1	0	0	1	12	3	1	.293	.359	.652	0
2009	Lakewood	.259	131	510	72	132	24	9	2	52	15	9	3	35	110	*76	20	.323	.353	.676	7
2010	Clearwater	.263	103	418	67	110	17	#11	4	21	6	5	0	32	103	*36	27	.325	.385	.710	5
	Dunedin	.255	27	94	21	24	3	2	3	6	3	2	1	13	29	*9	5	.360	.426	.786	1
2011	New Hampshire	.253	137	509	87	129	20	7	16	59	13	2	1	62	154	70	15	.349	.415	.763	3
2012	Las Vegas	.286	102	420	87	120	21	10	5	43	5	4	1	49	101	34	12	.366	.419	.785	6
	Toronto	.223	56	166	25	37	7	3	1	11	2	4	0	17	59	15	3	.303	.319	.622	1
2013	Buffalo	.239	106	393	64	94	17	6	3	27	7	3	2	38	121	22	13	.316	.336	.652	6
	Toronto	.259	52	147	15	38	6	5	2	12	0	1	0	5	37	4	3	.283	.408	.691	4
2014	Buffalo	.244	51	205	29	50	5	2	4	25	1	1	0	17	65	21	8	.305	.346	.651	1
	Toronto	.226	94	239	31	54	8	1	2	13	5	4	1	25	74	15	5	.311	.293	.604	1
2015	Detroit	.254	140	485	73	123	24	8	5	26	3	2	0	45	145	23	11	.321	.367	.688	4
2016	Detroit	.209	30	91	11	19	2	2	2	7	1	0	0	9	38	0	1	.287	.341	.628	0
	Toledo	.185	50	184	22	34	8	2	1	13	3	2	2	15	75	6	1	.255	.266	.521	2
	Erie	.224	40	156	16	35	4	0	6	27	0	0	0	17	54	11	4	.301	.365	.666	1
2018	Down East	.200	5	20	2	4	0	0	0	1	0	1	0	1	9	0	1	.238	.200	.438	0
	Frisco	.273	8	22	5	6	0	1	0	2	1	0	1	1	7	2	0	.320	.364	.684	0
Minor	Lge. Totals	.252	772	2970	476	748	121	51	44	279	55	29	11	281	840	290	107	.327	.371	.698	32
MLBT	OTALS	.240	372	1128	155	271	47	19	12	69	11	11	1	101	353	57	23	.309	.348	.656	10
YEAR	CLUB	W-	L E	RA	G G	s CG	SHO	o s	V	IP	Н	R	ER	HR	НВ	вв	so I	NP BK	AVG	SLG	ОВР
2017	Lakeland	0-2	2 7	.59	11 () 0	0	0	1	0.2	7	9	9	0	1	6	14	0 0	.189	.324	.318
2018	Down East	1-(.35	7 () 0	0	0		6.2	6	1	1	0	0	2	6	3 0	.250	.250	.308
	Frisco	1-() 6	.52	21 (0	0	1	1	9.1	17	15	14	5	2	23	18	3 2	.243	.514	.442
2019	Lynchburg	1-1			10 (0	3		1.0	3	2	1	0	1	9	13	0 0	.100	.133	.325
	Akron	0-3	3 3	.50	22 (0	0	1	18	8.0	13	15	7	0	5	20	22	5 0	.194	.284	.413
2020	CLEVELAND				_	COVIE)-19/	ALTE		TE TR	AINI	NG S	ITE-								
Minor	Lge. Totals	3-0	6 4	.39	71 () 0	0	5	6	5.2	46	42	32	5	9	60	73	11 2	.202	.338	.387

CAREER TRANSACTIONS

- 2008 Selected by the Philadelphia Phillies in the 2nd round (51st overall pick) of the June draft. Signed, 6/8.
- 2010 Traded by the Philadelphia Phillies with J.A. Happ and Jonathan Villar to the Houston Astros for Roy Oswalt, 7/29....Traded by the Houston Astros to the Toronto Blue Jays for Brett Wallace, 7/29.
- 2014 Traded by the Toronto Blue Jays to the Detroit Tigers for Devon Travis, 11/13.
- 2017 Granted Free Agency, 11/6.
- 2017 Signed as a Free Agent with the Texas Rangers, 12/4.
- 2017 Drafted by the Houston Astros from the Texas Rangers in the 2017 Rule 5 draft, 12/14.
- 2018 Returned by the Houston Astros to the Texas Rangers, 3/9. 2018 Granted Free Agency, 10/4.
- 2018 Signed as a Free Agent with Cleveland, 12/12.
- 2019 Re-signed as a Free Agent with Cleveland, 9/13. 2020 Granted Free Agency, 11/1.
- 2020 Re-signed as a Free Agent with Cleveland, 11/17.

						FIE	LDING BY PO	SITION						
			2020)						C	AREER			
PCT	G	PO	Α	E	TC	DP		PCT	G	PO	Α	E	TC	DP
_	-	_	_	-	-	-	Outfield	.988	358	785	13	10	808	3

2020 & 2019 SEASON HIGHLIGHTS

- Was a Spring and Summer Camp invitee, appearing in relief over 6 games in Arizona (6.35 ERA, 5.2IP, 4H, 4R/ER, 3BB, 9SO)...Was in Cleveland for Summer Camp before being assigned to the Alternate Training Site on July 15, spending the 2020 season in Lake County.
- Pitched for Este in the Dominican Winter League (LIDOM) after the season, posting a 0.90 ERA in 10 relief outings (10.0IP, 5H, 1R/ER, 3BB, 10SO)...Final outing of Dec. 23, worked 2.0 perfect innings (2K).
- ◆ Split the 2019 season between Single-A Lynchburg and AA Akron in his first season in Cleveland organization...Spent the first two months in Lynchburg before being promoted to Akron on June 1... Was on the Injured List in July (blister) and August (calf strain)... Combined on the year posted a 2.48 ERA in 32 games (29.0IP, 16H, 8ER, 29BB, 35SO, .165 avg)...Last 13 games at Akron allowed 1 ER

CAREER SNAPSHOT

MILB.COM ORGANIZATION ALL-STAR

2011: Toronto (AL) 2012: Toronto (AL)

FUTURES GAME SELECTION

2012: Las Vegas (PCL)

RISING STARS

POST-SEASON ALL-STAR

2009: Lakewood (SAL)

2010: Dunedin (FSL)

MID-SEASON ALL-STAR

2009: Lakewood (SAL

in 10.1 innings...Lefties were 3-for-32 (.094, 1 3B) off him combined for the year...Pitched for Manati in the Puerto Rican Winter League after the season, posting an ERA of 1.86 in 9 games (2ER/9.2IP/13 SO).

PRO CAREER

- ◆ 2018 Split campaign between Single-A Down East and AA Frisco in the Texas Rangers system...Was returned to the Rangers from Houston after a December 2018 ML Phase Rule 5 selection.
- ◆ 2017 Former OF converted to pitching full time...Posted an 11.82 strikeouts per 9.0 innings ratio (14SO/10.2IP) while issuing six walks...Had never appeared in a professional game on the mound prior to 2017.
- 2016 Split season between Detroit, AAA Toledo and AA Erie...Made the Tigers Opening Day roster for the second straight season...Hit the first Opening Day home run of his career and tied a career high with three runs scored on 4/5 at Miami.
- 2015 Finished his first season with the Tigers in 2015 and established career highs in almost every offensive season... Ranked ninth in the AL with 23 stolen bases, while he was tied for ninth with 8 triples...Reached base safely in 16 straight games from 9/1-20, establishing a new career-high.
- 2012 Made his Major League debut at 21 years old with Toronto...Tied for third in franchise history with 15 stolen bases his rookie season...Contract purchased from Las Vegas by Toronto on 7/17 -- made his major league debut and collected his first ML hit with a bunt single that same night...First ML home run with a three-run shot off Andrew Bailey and the Red Sox on 9 8 -- established a career high with five RBI that same game.
- ◆ 2011 Rated by Baseball America as the 'Best Defensive Outfielder' in four consecutive seasons while a member of the Philadelphia and Toronto systems (2008-11)...Also rated as the 'Fastest Baserunner' twice (2010-11) and the 'Best Outfield Arm' once (2010)...In Philadelphia's system, was rated No. 15 in 2008 and No. 6 in 2009...In Toronto's system, was rated No. 4 in 2010 and No. 2 in 2011...Also rated as the No. 39 prospect overall in the Baseball America Top 100 ranking in 2011.
- ◆ 2009 Named to the SAL midseason and postseason All-Star squads in 2009...Led all minor league players with 76 stolen bases.

PERSONAL/MISCELLANEOUS

Full name **ANTHONY ROBERT GOSE...**Single...Graduated from Bellflower High School (CA) in 2008...Hit .443 with 31 stolen bases as a senior in 2009...Also excelled as a pitcher as he owned a 0.63 ERA and struck out 124 batters...Earned *Rawlings* First Team All-American honors his senior season.

@billyhamilton



BILLY HAMILTON

Age: 30, born September 9, 1990 in Taylorsville, MS **Resides**: Taylorsville, MS **Position:** Outfielder

2018 Granted Free Agency, 11/30.

Bats: S Throws: R Height: 6-0 Weight: 160

ML Service: 7 + 009

Contract Status (options remaining): Signed thru 2021 (3)

Acquired: Acquired: February 15, 2021; Signed as a free agent by Cleveland to a

Minor League contract.

YEAR	CLUB	AVG	G	AB	R	Н	2B	3B	HR	RBI	SH	SF	НВ	ВВ	SO	SB	cs	SLG	ОВР	OPS	Е
2009	GCL Reds	.205	43	166	19	34	6	3	0	11	2	1	0	11	47	14	3	.277	.253	.530	9
2010	Billings	.318	69	283	61	90	13	10	2	24	0	2	3	28	56	*48	9	.456	.383	.839	10
2011	Dayton	.278	135	550	99	153	18	9	3	50	4	3	1	52	133	*103	20	.360	.340	.700	39
2012	Bakersfield	.323	82	337	79	109	18	9	1	30	2	1	2	50	70	*104	21	.439	.413	.852	25
	Pensacola	.286	50	175	33	50	4	5	1	15	1	1	0	36	43	*51	16	.383	.406	.789	6
2013	Louisville	.256	123	504	75	129	18	4	6	41	4	1	0	38	102	*75	15	.343	.308	.651	7
	Cincinnati	.368	13	19	9	7	2	0	0	1	1	0	0	2	4	13	1	.474	.429	.902	0
2014	Cincinnati	.250	152	563	72	141	25	8	6	48	9	4	1	34	117	56	*23	.355	.292	.648	2
2015	Cincinnati	.226	114	412	56	93	8	3	4	28	9	4	1	28	75	57	8	.289	.274	.563	0
	Pensacola	.273	3	11	4	3	0	0	0	0	0	0	0	3	2	1	0	.273	.429	.701	0
2016	Cincinnati	.260	119	411	69	107	19	3	3	17	11	1	1	36	93	58	8	.343	.321	.664	3
2017	Cincinnati	.247	139	582	85	144	17	11	4	38	5	2	0	44	133	59	13	.335	.299	.634	3
2018	Cincinnati	.236	153	504	74	119	16	9	4	29	1	4	1	46	132	34	10	.327	.299	.626	2
2019	Kansas City	.211	93	275	32	58	12	2	0	12	3	2	0	25	74	18	5	.269	.275	.544	0
	Atlanta	.268	26	41	9	11	2	0	0	3	0	0	0	7	13	4	1	.317	.375	.692	0
2020	New York-NL	.045	17	22	4	1	0	0	0	1	1	1	0	1	3	3	1	.045	.083	.129	0
	Chicago-NL	.300	14	10	6	3	0	0	1	1	0	0	0	1	4	3	1	.600	.364	.964	0
Minor	Lge. Totals	.280	505	2026	370	568	77	40	13	171	13	9	6	218	453	396	84	.377	.351	.728	96
CLEVE	LAND TOTALS																				
Americ	can League	.211	93	275	32	58	12	2	0	12	3	2	0	25	74	18	5	.269	.275	.544	0
Nation	al League	.244	747	2564	384	626	89	34	22	166	37	16	4	199	574	287	66	.331	.298	.629	10
MLBT	OTALS	.241	840	2839	416	684	101	36	22	178	40	18	4	224	648	305	71	.325	.295	.621	10

CAREER TRANSACTIONS

- 2009 Selected by the Cincinnati Reds in the 2nd round (57th overall) of the MLB Draft. Signed, 6/13.
- 2015 DL Sprained right shoulder, 8/19-9/7. Rehab AA Pensacola, 9/5-7.
- 2015 DL Sprained right shoulder.9/17-remainder.
- 2016 DL concussion, 6/9-16.
- 2016 DL Strained left oblique, 9/5-remainder.
- 2017 DL Fractured left thumb, 9/7-19.
- 2018 Signed as a Free Agent with the Kansas City Royals, 12/11.
- 2019 Selected off waivers by the Atlanta Braves from the Kansas City Royals, 8/19. 2019 Granted Free Agency, 11/4.
- 2020 Signed as a Free Agent with the San Francisco Giants, 2/9.
- 2020 Traded by the San Francisco Giants to the New York Mets for Jordan Humphreys, 8/2.
- 2020 Selected off waivers by the Chicago Cubs from the New York Mets, 9/7. 2020 Granted Free Agency, 10/28.
- 2021 Signed as a Free Agent with the Cleveland Indians, 2/15.

POS	TSEA	SONI	REC	ORD
-----	-------------	------	-----	-----

YEA	R CLUB	AVG	G	AB	R	Н	2B	3B	HR	RBI	SH	SF	HBP	BB	SO	SB	CS	E
2019	ATL (NLDS vSTL)		2	0	2	0	0	0	0	0	0	0	0	1	0	1	0	0
2020	CHC (NLWC vMIA	.)	1	0	0	0	0	0	0	0	0	0	0	0	0	0	0	0
	TOTALS		2	0	2	Λ.	Λ	Λ.	Λ	Λ	Λ	Λ	Λ.	- 1	Λ	-1	_	_

	10	DV	101	ГІ∩И

			2020)						С	AREER			
PCT	G	PO	Α	Е	TC	DP		PCT	G	PO	Α	Е	TC	DP
1.000	25	19	2	0	21	0	Outfield	.995	802	1792	57	10	1859	13

2020 SEASON HIGHLIGHTS

- ◆ Signed with the Giants in February, was invited back for Summer Camp and later traded to the New York Mets for fellow teammate Jordan Humphreys on August 2...Spent five weeks with the Mets before being claimed off waivers by the Cubs on September 7 ... Finished the season with the Cubs and was a member of their NLWC Series roster vs. Miami.
- ◆ Combined on year batted .125 (4-for-32) with 10 runs and six steals in 31 G...Went 2-for-4 with a solo homer, three runs scored and two stolen bases, Sept. 27 at CWS...Became the first Cub to steal home and hit a homer in the same game since 1967.

PRO CAREER

- ◆ 2019 Started the season with KC and appeared in 93 games, before being designated for assignment on 8/16...Was acquired off waivers by Atlanta on 8/19...Was a member of Atlanta's Postseason roster.
- ◆ 2018 Appeared in a career-high 153 games with Cincinnati, batting .236...Marked the fifth-straight season he finished second in the NL in thefts...Was a finalist for a Rawlings Gold Glove for a fifth straight season (2014-18)...Led the NL with 12 outfield assists, while his total tied for the Major League lead, matching Boston's Andrew Benintendi and Seattle's Mitch Haniger...On 5/26 at Coors Field, timed at 10.39 seconds from home plate to third base, the fastest triple in the Majors since Statcast started tracking this in 2015.
- ◆ 2017 Established career highs in runs (85), hits (144), triples (11), stolen bases (59) and matched a career high in multi-hit games (37)...Also set a career-high with 13 outfield assists, which ranked second in the Majors behind teammate Adam Duvall's 15 assists...Recorded his 200th career steal on 5/4 vs. Pittsburgh, in his 424th career game... Was the fourth-fastest to 200 thefts by any Major League player since 1900, behind Vince Coleman (280 games), Tim Raines (361) and Rickey Henderson (366)...Scored at least one run in 11 str. G in May...On 5/5, became the first Major League player in 22 years

to produce 3+ hits, 4+ runs, 2+ steals, 1+ triple, 2+ RBI in the same game, doing it vs. SF.

- ◆ 2015 Did not commit an error for the season, with his 1.000 fielding percentage tying for the Major League lead with seven other players (min. 150 chances)...2 stints on the DL in Aug. and Sept. w/a torn posterior labrum in his right shoulder...Suffered the injury diving for a ball vs. Kansas City on 8/18...Recorded five stolen bases on 6/14 at Wrigley Field.
- 2014 Finished second in the BBWAA's NL Rookie of the Year voting to Jacob deGrom, while also being a finalist for both the Players Choice Award as the NL's Outstanding Rookie and a Rawlings Gold Glove...Became the fifth rookie since 1900 to produce at least 141 hits, 25 doubles, eight triples, 72 runs and 56 steals in a season, joining Ichiro Suzuki (2001), Tony Womack (1997), Juan Samuel (1984) and Benny Kauff (1914)...Led NL rookies in RBI (48). multi-hit games (37), runs, hits, total bases (200), doubles, steals and extra-base hits (39).
- ◆ 2013 Made his Maior League debut on 9/3, and recorded a MLB-best 13 stolen bases (in Active 305 (2nd) 14 attempts) from that point to the end of the season... Was on the Reds' postseason roster for the WC Game vs. PIT, but did not play...Became the only player in modern MLB history to record an SB in each of first 4 games...Entered year ranked 11th-best prospect in MLB by MLB Pipeline.
- 2012 Established a professional baseball single-season record with 155 stolen bases between Bakersfield (A) and Pensacola (AA)... Was named the California League's Most Valuable Player, a Baseball America Minor League All-Star, a Southern League All-Star, a Topps Class A All-Star and Baseball Digest's Minor League Player of the Year.

PERSONAL/MISCELLANEOUS

Full name BILLY R. HAMILTON...While at Taylorsville High School, was recruited to play wide receiver for Mississippi State University, but opted to sign with the Reds instead.

HAMILTON'S CAREER GAME HIGHS

HITS: 4, 2x, last Aug. 29, 2018 vs. MIL; RUNS: 4, 2x, last May 5, 2017 vs. SF; DOUBLES: 2. many; HR: 1, many; RBI: 4, July 7, 2014 vs. Chicago-NL; SB: 5, June 14, 2015 at CHC; WALKS: 2, many; HITTING STREAK: 12 games, June 10-24, 2014; GRAND SLAMS: N/A; LEAD-OFF HR: 3, August 29, 2018 vs. MIL off Peralta; WALK-OFF HR: September 4, 2017 vs. MIL (HR off Hader); INSIDE-THE-PARK HR: N/A; PINCH-HIT HR: N/A.

CAREER SNAPSHOT

BASEBALL AMERICA MLB ALL-ROOKIE TEAM

ROOKIE OF THE MONTH

MILB.COM ORGANIZATION ALL-STAR

2012: Cincinnati (NL) 2013: Cincinnati (NL)

BASEBALL AMERICA HIGH CLASS A ALL-STAR

2013: Bakersfield (CAL)

POST-SEASON ALL-STAR

2010: Billings (PIO) 2011: Dayton (MID

FUTURES GAME SELECTION

2012: Bakersfield (CAL)

TOPPS CLASS A ALL-STAR

TOPPS CAL PLAYER OF THE YEAR

2012: Bakersfield (CAL)
BASEBALL AMERICA MINOR LEAGUE ALL-STAR

MOST VALUABLE PLAYER

2012: Bakersfield (CAL)

TOPPS SHORT-SEASON/ROOKIE ALL-STAR

CAREER LEAGUE LEADERS Defensive WAR


2016 NL 2.1 (3rd) 2017 NL 1.7 (6th)

Triples

2014 NL 8 (T7th) 2017 NL 11 (2nd) 2018 NL 9 (2nd)

Stolen Bases

2014 NL 56 (2nd) 2015 NL 57 (2nd) 2016 NL 58 (2nd) 2017 NL 59 (2nd) 2018 NL 34 (2nd)



San Diego

San Diego

Cleveland

CLEVELAND TOTALS

Minor Lge. Totals

American League

National League

MLB TOTALS

TOT 2tm

AUSTIN HEDGES

Age: 28, born August 18, 1992 in San Juan Capistrano, CA

Resides: San Diego, CA Position: Catcher

Bats: R Throws: R Height: 6-1 Weight: 220

ML Service: 4 + 166

Contract Status: Signed thru 2021 (2 options remaining)

Acquired: August 31, 2020; Acquired from the San Diego Padres along with LHP Joev Cantillo, INF Gabriel Arias, INF Owen Miller, 1B/OF Josh Naylor and RHP Cal Quantrill in

> .311

q

@Austinhedaes18

n

.290 .231 .521

.258

.083 .083 .167

.441 .326 .766

.356 .255 .612

Austinhedges18

exchange for RHP Mike Clevinger, OF Greg Allen and RHP Matt Waldron.

YEAR CLUB AVG AB 2B 3B HR RBI SH SF HB BB SO CS SLG OBP OPS R **AZL Padres** .313 .500 .500 1.000 n .200 Eugene Ft. Wayne .334 .270 .425 .343 .768 Lake Flsinore San Antonio .224 Λ n q .269 San Antonio .225 .321 .589 El Paso .324 .521 .392 .914 .248 .215 San Diego .168 .463.353 El Paso San Diego .125 Λ n .167 .154 .321 San Diego .000 AZL Padres .000.000 .0002018 San Diego .231 .429 .282 .711 Λ n n El Paso .407 .852 .452 1.303 n Lake Elsinore

CAREER TRANSACTIONS

2011 Selected by the San Diego Padres in the 2nd round (82nd overall) of the MLB Draft. Signed, 8/15.

q .359 .257 .616

2017 DL - Concussion, 7/18-29...rehab AZL Padres, 7/28-29.

406 1220

412 1232

.145

.158

.083

.273

.083 n n n .083 .083 .167

.083 .083 .083 .167

.199

.198

- 2018 DL Right elbow tendonitis, 5/1-6/23...rehab AAA El Paso, 5/21-27 & 6/17-23...rehab A Lake Elsimore, 6/12-16,
- 2020 Traded by the San Diego Padres with Gabriel Arias, Joey Cantillo, Owen Miller, Josh Naylor and Cal Quantrill to Cleveland for Greg Allen, Mike Clevinger and player to be named (RHP Matt Waldron on 11/9), 8/31.

						POS	TSEA	SON F	RECO	RD								
YEAR	CLUB	AVG	G	AB	R	Н	2B	3B	HR	RBI	SH	SF	HBP	BB	SO	SB	CS	E
2020	CLE (ALWC vNYY)	.000	1	1	0	0	0	0	0	0	0	0	0	0	1	0	0	0

								FIELDING BY POS	SHION							
				20	020							CAREE	R			
PCT	G	PO	Α	Ε	TC	DP	PB		PCT	G	PO	Α	E	TC	DP	PB
.996	34	220	15	1	236	0	4	Catcher	.989	381	3160	168	38	3366	17	15
	-	-	-	-	-	-	-	Third Base	-	2	-	-	-	-	-	-

2020 SEASON HIGHLIGHTS

 Was acquired by Cleveland across a nine-player deal on August 31 and spent the remainder of the season as the club's third catcher...Hit a combined .145 (10-for-69) with 1 double, 3 HR and 6 RBI in 35 games...Made Postseason debut and made the final out of the season in game 2 of the AL Wild Card Series vs. New York-AL (SO vs. Aroldis Chapman)... Longest hitting and on-base streak was 2 games for the entire season...Combined made 22 starts at catcher, appearing in 34 games between SD and CLE...Tossed out 7 of 14 runners attempting to steal.

◆ Is second to Roberto Pérez (55) in Defensive Runs saved (52) since the 2017 season....His 46 runs saved over that span using the Fangraphs framing metric (extra strikes converted into runs saved) are third in MLB over that span behind Tyler Flowers (47) and Yasmani Grandal (47).

PRO CAREER

◆ 2019 Appeared in 100+ games for the 2nd time in his career, making 95 appearances (93 starts) behind the plate...2019 Rawlings Gold Glove finalist...His 22 defensive runs saved ranked T-1st in the NL with WSH's Victor Robles and trailed only CLE's Roberto Perez (27) for the most in the majors...Converted a ML-leading 54.1% of non-swing pitches into called strikes...20 runs from extra strikes (converted strikes into runs saved) also led the majors... Average pop time to 2B (1.92 sec) ranked T-2nd among all ML catchers with Willson Contreras, behind J.T. Realmuto (1.88)...Recorded a career-high-tying 5 RBI and hit his first career grand slam on 5/25 at TOR off Edwin Jackson...Logged his first career walk-off hit with an RBI single off WSH's closer Sean Doolittle on 6/7.

CAREER SNAPSHOT

PADRES CHAIRMAN'S AWARD 2019: San Diego (NL)

MILB.COM ORGANIZATION ALL-STAR

2012: San Diego (NL) 2013: San Diego (NL)

POST-SEASON ALL-STAR

2016: El Paso (PCL)

MID-SEASON ALL-STAR

ALL-PROSPECT TEAM

FUTURES GAME SELECTION

- ◆ 2018 Made a club-leading 80 starts at catcher for SD, setting career highs in AVG (.231), OBP (.282) and SLG (.429)... Among NL catchers, ranked 4th in HR (14), 7th in XBH (30) and T-9th in RBI (37)...Hit .308 in July with a .366 OBP and a .538 SLG...Was his highest AVG, OBP and SLG in a calendar month.
- ◆ 2017 Made his 1st-career Opening Day roster and made 109 starts behind the plate, appearing in 120 games total...His 18 HR ranked T-8th among all ML catchers, T-4th in the NL and the 4th-most in a sea-son by a Padres catcher and the most by an SD backstop since Mike Piazza set the franchise record with 22 HR in 2006.
- ◆ 2016 Spent most of the season with El Paso (AAA), hitting .326 in 82 games for the Chihuahuas before being recalled on 9/21 and playing in 8 games for SD, making 7 starts behind the plate.
- ◆ 2015 Made his ML debut and played in 56 games for SD, including 41 starts behind the plate... Began the year with El Paso (AAA), playing in 21 games and having his contract selected on 5/4 for his 1st career call-up, after hitting .324 in 21 games for the Chihuahuas...Spent the remainder of the season with the big-league club...In his second career game on 5/6 at SF, made his 1st career start behind the plate with lan Kennedy pitching, collecting his 1st ML hit...Hit his 1st ML home run on 6/16 vs. OAK...Entering the season, ranked by Baseball America as the No. 4 prospect in the Padres organization and by MLB.com as the 4th-best catching prospect in all of baseball.
- ◆ 2013-2014 Spent the entire 2014 season with San Antonio (AA), playing in a minor league career-high 113 games...Split his 2013 season between Lake Elsinore (A) and SA, spending most of the year with the Storm...selected to the US Team roster in the SiriusXM All-Star Futures Game at Citi Field in New York, NY...Won the 2013 Captain's Catcher's Award, honoring the most outstanding catcher in the minors.

PERSONAL/MISCELLANEOUS

Full name AUSTIN CHARLES HEDGES...Married, Maggie... Signed a letter of intent to play at UCLA before signing with the Padres as a 2nd round selection in the MLB Draft...Graduated from Junipero Serra High School (CA) in 2011, rated the 2nd-best catching prospect and 12th-best position player prospect in the 2011 Draft Class by Baseball America...Favorite baseball player is Pudge Rodriguez...Maggie and Austin have a black lab (Bo Jackson) and a Great Dane (Bruce Wayne).

HEDGES' FAVORITES

Favorite Movie: Snatch Favorite Group/Artist: Kygo

Favorite Athletes Growing Up: Tom Brady and Kobe Bryant

Favorite Team Growing Up: LA Lakers/

Person Who Has Most Influenced You: Dad (Charlie)

Favorite Road City: Chicago

Favorite Road Stadium: Wrigley Field Favorite TV Show: Walking Dead

HEDGES' CAREER GAME HIGHS

HITS: 4, Aug. 18, 2019 at Philadelphia; RUNS: 2, many; DOUBLES: 2, June 23, 2019 at Pittsburgh; HR: 2, July 17, 2017 at Philadelphia; RBI: 5, May 25, 2019 at Toronto; SB: 1, several; BB: 2, several; HITTING STREAK: 8, Aug. 29-Sept. 9, 2018; GRAND SLAMS: 1, May 25, 2019 at Toronto (Edwin Jackson); LEAD-OFF HR: N/A; WALK-OFF HR: N/A; PINCH-HIT HR: N/A.



HEATH HEMBREE

Age: 32, born January 13, 1989 in Spartanburg, SC

Weight: 220

SPRING INVITEE

@HeathHembree

heathhembree

Throws: R ML Service: 5 + 106

Bats: R

Resides: Spartanburg, SC

Contract Status: Signed thru 2021

Acquired: February 5, 2021; Signed as free agent to a Minor League contract by Cleveland.

Position: Pitcher

Height: 6-4

																			OP	PONE	ENTS
YEAR	CLUB	W-L	ERA	G	GS	CG	SHC) S	V IP	Н	R	ER	HR	НВ	BB	SO	WP	BK	AVG	SLG	OBP
2010	AZL Giants	0-0	0.82	12	0	0	0	3	11.0	9	1	1	0	0	0	22	0	0	.220	.268	.220
2011	San Jose	0-0	0.73	26	0	0	0	21	24.2	16	2	2	1	1	12	44	2	0	.182	.227	.287
	Richmond	1-1	2.83	28	0	0	0	17	28.2	20	11	9	1	0	13	34	1	0	.194	.282	.280
2012	Fresno	1-1	4.74	39	0	0	0	15	38.0	29	24	20	2	4	20	36	2	0	.207	.364	.319
	San Jose	0-0	0.00	5	0	0	0	0	5.0	0	0	0	0	0	1	7	0	0	.000	.000	.059
2013	Fresno	1-4	4.07	54	0	0	0	*31	55.1	54	26	25	7	1	16	63	3	1	.248	.408	.301
	San Francisco	0-0	0.00	9	0	0	0	0	7.2	4	0	0	0	0	2	12	0	0	.148	.185	.207
2014	Fresno	1-3	3.89	41	0	0	0	18	39.1	40	18	17	5	2	13	46	2	0	.263	.414	.324
	Pawtucket	0-1	2.70	7	0	0	0	2	6.2	5	2	2	0	0	5	9	0	0	.192	.269	.323
	Boston	0-0	4.50	6	0	0	0	0	10.0	11	5	5	1	0	5	6	1	0	.289	.474	.372
2015	Pawtucket	0-5	2.27	29	0	0	0	8	31.2	23	10	8	1	2	10	32	4	0	.207	.270	.282
	Boston	2-0	3.55	22	0	0	0	0	25.1	25	10	10	5	0	9	15	1	0	.258	.474	.321
	GCL Red Sox	0-0	0.00	1	1	0	0	0	1.0	2	0	0	0	0	0	0	0	0	.400	.400	.400
2016	Pawtucket	0-0	0.68	13	0	0	0	8	13.1	6	1	1	0	0	3	22	0	0	.130	.130	.184
2016	Boston	4-1	2.65	38	0	0	0	0	51.0	51	23	15	6	0	17	47	0	0	.249	.390	.305
2017	Boston	2-3	3.63	62	0	0	0	0	62.0	72	29	25	10	1	18	70	2	0	.289	.466	.337
2018	Boston	4-1	4.20	67	0	0	0	0	60.0	53	30	28	10	1	27	76	4	1	.233	.423	.312
2019	Boston	1-0	3.86	45	0	0	0	2	39.2	34	20	17	7	3	18	46	2	0	.224	.454	.318
	Pawtucket	0-0	0.00	1	0	0	0	0	1.0	0	0	0	0	0	0	2	0	0	.000	.000	.000
2020	2TM	3-0	9.00	22	0	0	0	0	19.0	26	19	19	9	2	8	20	0	0	.329	.759	.400
	Boston	2-0	5.59	11	0	0	0	0	9.2	9	6	6	2	0	3	10	0	0	.243	.486	.300
	Philadelphia	1-0	12.54	11	0	0	0	0	9.1	17	13	13	7	2	5	10	0	0	.405	1.000	.480
Minor	Lge. Totals	4-15	2.99	256	1	0	0	123	255.2	204	95	85	17	10	93	317	14	1	.215	.324	.289
	ELAND TOTALS																				
	can League	15-5	3.70	251	0	0	0	2	257.2	255	123	106	41	5	97	270	10	1	.254	.441	.320
	nal League	1-0	6.88	20	0	0	0	0	17.0	21	13	13	7	2	7	22	0	0	.304	.681	.380
MLB T	OTALS	16-5	3.90	271	0	0	0	2	274.2	276	136	119	48	7	104	292	10	1	.257	.456	.324

CAREER TRANSACTIONS

- 2010 Selected by the San Francisco Giants in the 5th round (168th overall) of the June draft. Signed, 7/3.
- 2014 Traded by the San Francisco Giants with Edwin Escobar to the Boston Red Sox for Jake Peavy and cash, 7/26.
- 2015 DL right shoulder inflammation, 6/15-7/24. Rehab GCL Red Sox, 7/14-25 and AAA Pawtucket, 7/16-24.
- 2019 IL right elbow extensor strain, 6/11-7/3. Rehab AAA Pawtucket, 7/2-3.
- 2019 IL right lateral elbow inflammation, 8/2-9/22.
- 2020 Traded by the Boston Red Sox with Brandon Workman to the Philadelphia Phillies for Connor Seabold and Nick Pivetta, 8/21.
- 2020 IL right elbow strain, 9/21-remainder of season. 2020 Granted Free Agency, 10/30.
- 2021 Signed as a Free Agent with Cleveland, 2/5.

POSTSEAS	SON PITCHING	RECORD
----------	--------------	--------

YEAR	CLUB	W-L	ERA	G	GS	CG	SHO	SV	IP	Н	R	ER	HR	HB	BB	SO	WP	BK
2018	BOS (ALDS vNYY)	0-0	0.00	2	0	0	0	0	3.0	0	0	0	0	0	3	2	0	0
	BOS (ALCS vHOU	0-0	0.00	1	0	0	0	0	0.2	0	0	0	0	0	1	0	0	0
	BOS (WS vLAD)	0-0	0.00	1	0	0	0	0	1.0	0	0	0	0	0	1	1	0	0
	TOTALS	0-0	0.00	4	0	0	0	0	4.2	0	0	0	0	0	5	3	0	0

FIELDING BY POSITION

			2020)						C	AREER			
PCT	G	PO	Α	Е	TC	DP		PCT	G	PO	Α	Е	TC	DP
1.000	22	1	1	0	2	0	Pitcher	.941	271	10	22	2	34	0

CAREER & 2020 SEASON HIGHLIGHTS

- ◆ Logged the second most appearances for the Red Sox, 2014-20 (251, Matt Barnes 325) and did not allow a hit or a run in any of his 4 appearances (4.2 IP, 3 SO, 5 BB) during Boston's run to the 2018 World Series title...Made 60+ appearances and threw 60.0+ innings for the Red Sox in 2017 and 2018...Threw 1.2 perfect innings and struck out all 5 batters faced on 9/25/16 at TB...He and starter Eduardo Rodriguez set a ML record for strikeouts in consecutive plate appearances (11).
- ◆ Split the 2020 season between Boston and Philadelphia...Had a 1.86 ERA (2 ER, 9.2 IP) over his first 10 appearances of the season, July 24-August 17...Traded to the Phillies on August 21...Allowed runs in 8 of his 11 appearances with the Phillies, allowing 7 homers in his last 46 batters faced...Shutdown with a right elbow strain on Sept.

CAREER SNAPSHOT

WORLD SERIES CHAMPIONSHIP 2018: Boston (AL) MID-SEASON ALL-STAR 2011: San Jose (CAL) 2012: Fresno (PCL) 2014: Fresno (PCL) RISING STARS

2012: Scottsdale (AFL)
MILB.COM ORGANIZATION ALL-STAR

TOPPS CLASS A ALL-STAR

21, ending his season...Outrighted to the AAA Lehigh Valley roster on Oct. 30 and elected free agency...

PRO CAREER

- ◆ 2019 Made his 3rd career Opening Day roster...Was limited to 45 appearances for BOS due to 2 stints on the injured list...In a 24-game span from 4/25-7/14, allowed 2 ER over 20.2 IP (0.87 ERA) with a 0.87 WHIP (10 H, 30 SO, 8 BB)... Allowed 0 ER in 10 consecutive appearances from 4/25-5/20 (8.2 IP) and made 9 straight scoreless appearances from 5/24-6/10 (6.2 IP)...Earned the 1st save of his ML career in the Sox' 12-inning win on 5/8 at BAL, striking out all 3 batters faced (Ruiz, Smith, Wilkerson).
- ◆ 2014 Began year with the Giants before being acquired by BOS on 7/26...Made his Red Sox debut on 8/9 at LAA, throwing 4.0 scoreless innings of relief in the club's 5-4 loss in 19 innings...Began his ML career with an 11-game scoreless streak between the Giants and Red Sox (12.2 IP).
- ◆ 2013 Made ML debut with the Giants as a September call-up and did not allow a run in any of his 9 appearances...Following the season, was ranked the Giants' No. 7 overall prospect by Baseball America.
- ◆ 2011 Led minor leaguers with 38 saves in 2011...Converted 32 consecutive save opportunities from 4/16-8/3/11.

PERSONAL/MISCELLANEOUS

Full name is **RICHARD HEATH HEMBREE**...Wife, Maci...Two daughters, Novi and Ila...Attended the University of South Carolina (2008), Spartanburg Methodist College (2009) and the College of Charleston (2010)...Graduated from Broome (SC) High School...Participated in a USO Tour in December 2015, visiting service members and their families in Italy, Djibouti, Afghanistan, Bahrain, and Germany...Visited patients at Walter Reed Medical Center in Washington, DC, in May 2019... Was part of the Red Sox Holiday Caravan in 2014, 2016, and 2017, visiting area Boston hospitals...Favorite player growing up Chipper Jones.

HEMBREE'S CAREER GAME HIGHS

BB's: 3, May 24, 2019 at Houston; K's: 5, two times, last April 22, 2017 at Baltimore; LONGEST OUTING: 4.0 IP, Aug. 9, 2014 at LA Angels; HR: 1, many; LAST WIN: Sept. 12, 2020 at Miami; LAST SAVE: July 7, 2019 at Detroit; CONSECUTIVE SCORELESS IP: 12.2, 9/3/13-8/24/14; WINNING STREAK: 6, 9/13/15-6/24/16



SAM HENTGES

72

Weight: 245

Age: 24, born July 18, 1996 in Shoreview, MN

Resides: Phoenix, AZ Position: Pitcher Bats: L Throws: L Height: 6-6

ML Service: 0 + 000

Contract Status (Options Remaining): Signed thru 2021 (1)

Acquired: Selected by Cleveland in the 4th round (128th overall) in the 2014 First-Year

Player Draft.

\sim	PP	ON.	UT	C
U	rr	UN	чı	a

@SamHentges

samhentaes

YEAR	CLUB	W-L	ERA	G	GS	CG	SHO	SV	IP.	Н	R	ER	HR	HB	BB	SO	WP	BK	AVG	SLG	OBP
2014	CLE AZL	1-0	0.69	8	0	0	0	0	13.0	4	3	1	0	0	5	10	2	0	.095	.143	.191
2015	CLE AZL	3-3	3.10	11	9	0	0	0	49.1	49	28	17	4	1	19	59	7	1	.254	.389	.321
	Mahoning Valley	0-2	14.21	2	2	0	0	0	6.1	13	11	10	0	0	8	2	3	0	.433	.567	.525
2016	Lake County	2-4	6.12	14	14	0	0	0	60.1	71	49	41	8	6	29	73	10	0	.296	.467	.380
2017	CLE AZL	0-3	4.85	6	6	0	0	0	13.0	16	9	7	2	0	3	18	0	0	.296	.463	.328
	Mahoning Valley	0-1	2.04	5	5	0	0	0	17.2	5	7	4	1	0	12	23	0	0	.088	.175	.246
2018	Lynchburg	6-6	3.27	23	23	0	0	0	118.1	114	51	43	4	5	53	122	10	1	.260	.353	.344
2019	Akron	2-#13	5.11	26	#26	0	0	0	128.2	148	89	73	11	1	64	126	9	0	.288	.450	.365
2020	Cleveland				-C(-DIVC	19 / AL	TER	NATE	rain	ING S	SITE-									
Minor	Lge. Totals	14-32	4.34	95	85	0	0	0	406.2	420	247	196	30	13	193	433	41	2	.268	.402	.349

CAREER TRANSACTIONS

2014 Selected by Cleveland in the 4th round of the June Draft.

2020 SEASON HIGHLIGHTS

Spent 2020 season at the club's Alternate Training Site in Lake County...Was a member of the 12-player Taxi Squad in September...Made 3 appearances in Spring Training for Cleveland, posting a 13.50 ERA (2.2IP, 5H, 6R/4ER, 3BB, 2SO). 2021 PUBLICATION CLUB PROSPECT RANKINGS Baseball America 23rd MLB.com 28th

PRO CAREER

2019 Spent the entire season at Class-AA Akron, finishing fourth in the Eastern League and Cleveland farm system in strikeouts (126)... Also finished among Eastern League leaders in starts (T1st), innings pitched (12th) and losses (T1st)...Over his last six starts he posted a 4.20 ERA (30.0IP, 30H, 14ER, 35SO)...Posted a 2.38 ERA in six May starts (9ER/33.0IP)...Batters hit .355 (49-for-138) off him with RISP.

CAREER SNAPSHOT

MILB.COM ORGANIZATION ALL-STAR 2018: Cleveland (AL)

MID-SEASON ALL-STAR 2018: Lynchburg (CAR)

- 2018 Spent the entire season at Class-A Lynchburg, posting the second-lowest ERA (3.27) and third-most strikeouts (122) in the Carolina League...Was a Mid-Season Carolina League All-Star and MiLB.com organizational All-Star...Did not pitch after 8/15 due to a left shoulder strain...Over his final 12 starts of the season he posted an ERA of 2.69 (19ER/63.2IP)...Recorded four starts of at least 6.0 innings and zero runs allowed and fanned 10 on 4/17 vs. Frederick...Allowed only four homers in 118.1 innings...Added to the 40-man roster on 11/20
- 2017 Season did not begin until 7/8 due to elbow surgery the previous July...Made six starts on a rehab assignment in the
 Arizona League before being activated at Mahoning Valley on 8/9, finishing the season with five outstanding starts (2.04 ERA).
- 2016 Limited to 14 starts at Class-A Lake County due to a left elbow strain, did not pitch after 6/23 and underwent left elbow reconstruction in July.
- ◆ 2015 Led CLE AZL with 59 strikeouts, third-most in the league.

PERSONAL/MISCELLANEOUS

Full name **SAMUEL D. HENTGES...**Engaged, Caitlin Haugen...Graduated from Mounds View High School in Arden Hills, MN in 2014 and pitched the school to the Class 3A Minnesota state baseball title during his junior and senior years...Finished senior season with an 8-0 record and a 0.56 earned-run average (85 SO in 50 innings)... Named 2013-14 **Gatorade** Minnesota Baseball Player of the Year...Growing up, his favorite player to watch was Torii Hunter with the Minnesota Twins....Enjoys golfing away from the field.



CESAR HERNANDEZ 7

Age: 30, born May 23, 1990 in Valencia, Venezuela Resides: Miami, FL Position: Infielder

Throws: R

Height: 5-10 Weight: 195

@Cesarh232

ML Service: 6 + 154 Pronunciation: \SAY-zahr air-NAHN-dehz\

Contract Status: Signed thru 2021 with a club option for 2022

Acquired: January 29, 2021; Re-signed by Cleveland to a Major League free agent

contract.

Bats: S

YEAR	CLUB	AVG	G	AB	R	Н	2B	3B	HR	RBI	SH	SF	НВ	ВВ	so	SB	cs	SLG	OBP	OPS	E
2007	VSL Phillies	.276	54	181	32	50	7	8	2	21	7	2	4	11	30	6	4	.436	.328	.765	15
2008	VSL Phillies	.315	60	197	31	62	7	6	1	24	1	2	1	33	22	19	7	.426	.412	.838	8
2009	GCL Phillies	.267	41	150	21	40	5	1	0	18	1	3	4	17	20	13	5	.313	.351	.664	10
2010	Williamsport	.325	65	255	36	83	13	2	0	23	0	3	3	26	27	32	6	.392	.390	.782	7
2011	Clearwater	.268	119	421	47	113	7	4	4	37	5	2	1	23	80	23	10	.333	.306	.639	13
2012	Reading	.304	103	411	50	125	26	11	2	51	10	2	0	27	67	16	12	.436	.345	.781	15
	Lehigh Valley	.248	30	121	13	30	4	1	0	6	3	1	0	4	11	5	3	.298	.270	.567	5
2013	Lehigh Valley	.309	104	391	59	121	12	*9	2	34	5	2	1	41	81	32	8	.402	.375	.776	12
	Philadelphia	.289	34	121	17	35	5	0	0	10	0	0	1	9	26	0	3	.331	.344	.674	6
	Reading	.500	3	10	2	5	1	0	0	3	1	1	0	1	1	1	0	.600	.500	1.100	1
2014	Philadelphia	.237	66	114	13	27	2	0	1	4	1	1	0	9	33	1	1	.281	.290	.571	3
	Reading	.340	26	103	13	35	4	1	3	14	0	1	0	13	13	1	3	.485	.410	.896	9
	Lehigh Valley	.256	40	156	23	40	6	3	0	10	0	0	0	15	34	7	4	.333	.322	.655	7
2015	Philadelphia	.272	127	405	57	110	20	4	1	35	4	1	2	40	86	19	5	.348	.339	.687	9
2016	Philadelphia	.294	155	547	67	161	14	#11	6	39	5	2	2	66	116	17	13	.393	.371	.764	12
2017	Philadelphia	.294	128	511	85	150	26	6	9	34	0	1	4	61	104	15	5	.421	.373	.793	11
	Clearwater	.143	4	7	2	1	0	0	0	1	0	0	1	9	2	0	0	.143	.647	.790	0
2018	Philadelphia	.253	161	605	91	153	15	3	15	60	1	3	4	95	155	19	6	.362	.356	.718	12
2019	Philadelphia	.279	161	612	77	171	31	3	14	71	0	4	6	45	100	9	2	.408	.333	.741	12
2020	CLEVELAND	.283	58	233	35	66	*20	0	3	20	1	0	2	24	57	0	0	.355	.408	.763	4
Minor	Lge. Totals	.293	649	2403	329	705	92	46	14	242	33	19	15	220	388	155	62	.387	.354	.741	102
	ELAND TOTALS	.283	58	233	35	66	20	0	3	20	1	0	2	24	57	0	0	.355	.408	.763	4
Ameri	can League	.283	58	233	35	66	20	0	3	20	1	0	2	24	57	0	0	.355	.408	.763	4
	nal League	.277	832	2915	407	807	113	27	46	253	11	12	19	325	620	80	35	.381	.352	.733	69
MLBT	OTALS	.277	890	3148	442	873	133	27	49	273	12	12	21	349	677	80	35	.352	.383	.736	69

CAREER TRANSACTIONS

- 2017 Signed as an amateur free agent with the Philadelphia Phillies, 7/2.
- 2015 DL dislocated left thumb, 9/14-remainder of the season.
- 2017 DL left oblique strain, 6/10-7/16. Rehab assignment in Single-A Clearwater, 7/12-16.
- 2019 Granted Free Agency, 12/2.
- 2019 Signed as a Free Agent with Cleveland, 12/29.

2020 Granted Free Agency, 10/28

2021 Re-signed as a Free Agent with Cleveland, 1/29.

						FIE	ELDING BY POS	SITION						
			2020							(CAREER			
PCT	G	PO	Α	E	TC	DP		PCT	G	PO	Α	Е	TC	DP
.981	58	67	139	4	210	33	Second Base	.981	754	1212	1865	59	3136	456
-	-	-	-	-	-	-	Third Base	.912	24	13	39	5	57	2
-	-	-	-	-	-	-	Shortstop	.984	21	24	38	1	63	8
-	-	-	-	-	-	-	Outfield	.918	22	45	0	4	49	0
.981	58	67	139	4	210	33	Totals	.979	821	1294	1942	69	3305	466

POSTSEASON RECORD

YEAR	CLUB	AVG	G	AB	R	Н	2B	3B	HR	RBI	SH	SF	HBP	BB	SO	SB	CS	E
2020	CLE (ALWC vNYY)	.375	2	8	2	3	1	0	0	1	0	0	0	1	3	0	0	0

2020 SEASON HIGHLIGHTS

- ◆ Enjoyed an outstanding first season in Cleveland, leading the American League in doubles (20) and winning his first career Rawlings Gold Glove Award...His 1.8 bWAR was fourth on the club behind Shane Bieber, José Ramírez and Zach Plesac... Led American League 2B in hits, runs, doubles and walks and was 3rd in bWAR behind DJ LeMahieu and Brandon Lowe ... Finished third in MLB in doubles and became the fourth Cleveland batter to lead the league in doubles since 1996 (Sizemore. '06; Brantley, '15; Ramirez, '17) ... Became the first Cleveland 2B to earn Gold Glove since Roberto Alomar (2001).
- ◆ Finished second among American League 2B in Defensive Runs Saved (6) and led all second sackers in innings played (503.2)...Also finished 8th in Defensive bWAR (0.8) and compiled a season fielding pct. of .981 (210 total chances/4 errors)...He (4.7) led all Major League 2B in Fangraphs DEF rating (Defensive Runs Above Average), which measures a player's defensive value relative to the league average.
- ▶ Became the first player in the 120-year history of the franchise to hit leadoff home runs in consecutive games, Aug. 23 (vs. DET) and August 24

CAREER SNAPSHOT

RAWLINGS GOLD GLOVE AWARD

2020: Cleveland (AL)

MLBPAA PHILLIES HEART AND HUSTLE AWARD

MILB.COM ORGANIZATION ALL-STAR

2012: Philadelphia (NL)

POST-SEASON ALL-STAR

2012: Reading (EAS) 2013: Lehigh Valley (INT)

MID-SEASON ALL-STAR

2010: Williamsport (NYP) 2012: Reading (EAS)

2013: Lehigh Valley (INT)

(vs. MIN)... Batted .297 (51-for-172) off RHP (.373/.419/.792) while recording an average of .246 with a .680 OPS vs. LHP...Was the club's top hitter in the clutch, batting .356 (31-for-87) with runners on base and .386 (17-for-44) with RISP, the third-highest mark in the AL...Also batted .357 (10-for-28) with RISP-2outs.

PRO CAREER

- ◆ 2019 Spent his seventh and final season with the Phillies, was T1st in the NL in infield hits (25), 2nd in singles (123) and games (161) and 10th in multi-hit games (49), leading the Phillies with 171 hits...His 49 multi-hit games marked a new career best...Set career highs in at-bats (612), hits (171), doubles (31), XBH (48), RBI (71), total bases (250), GA RBI (14), GW RBI (10), SF (4) and HBP (6)...Ranked 2nd in MLB with 170 hits as a 2nd baseman, trailing only ATL's Ozzie Albies (188)...Third among NL second basemen in runs, doubles, RBI and fourth in bWAR (2.5)... Recorded multiple hits in a career-best six consecutive games, 6/21-26; becoming the first Phillie to do so since 2008 (Chase Utley)...Finished Phils career ranked fourth in franchise history with 11 career leadoff HR.
- 2018 Among all NL players, ranked T-1st in bunt hits (8), 3rd in infield hits (26), 4th in pitches/PA (4.25)...Among all MLB 2nd basemen, ranked 1st in walks (94) & times on base (249), 3rd in runs (89), OBP (.358) & SB (19) and 5th in hits (151)...Led MLB in total pitches faced (3,009); it was the most pitches faced in a season since 2016 and most by a Phillie since 2009...Reached base safely in 28 consecutive games (.367 OBP) from 4/22-5/25, the second-longest on-base streak of his career (most: 29 straight games, 8/24-9/24/16)...Played much of the second half with a broken bone in his foot
- ◆ 2017 Became the first Phillie to hit a leadoff HR on Opening Day since 1938 (Emmett Mueller).
- ◆ 2016 Finished 1st in the NL in infield hits (34) & bunt hits (15)...His 15 bunt hits were the most by a Phil-lie in one season since 1975, when Larry Bowa also had 15.
- ◆ 2015 Left the game, 9/13 vs CHI, after a collision at 1st base and was placed on the 60-day DL the next day (dislocated left thumb).
- ◆ 2014 Slugged his 1st career HR, 5/17 vs CIN (Sam LeCure).
- ◆ 2013 Began the season with Lehigh Valley...Was recalled on 5/29 and made MLB debut that day vs. Boston...Singled for his 1st ML hit, 5/30 vs Boston (Franklin Morales)...Batted .301 (28-93) in 25 September games for PHI.
- 2012 Batted a combined .291 (155-532). 30 2B. 12 3B. 2 HR. 57 RBI. 31 BB. 21 SB. 63 R in 133 games.

PERSONAL/MISCELLANEOUS

Full name CÉSAR AUGUSTO HERNÁNDEZ...Married, Gabriela Altuve...One daughter, Nathalia Gabriela, one son, Aziel...Attended Unidad Educativa Cabriales, where he played basketball, volleyball and baseball... Hobbies: Spending time with his family and reading the Bible...Signed by: Sal Agostinelli and Jesús Méndez.

HERNANDEZ' CAREER GAME HIGHS

HITS: 4, eight times, last Sept. 8, 2018 at NYM; RUNS: 3, many times; DOUBLES: 2, several; HR: 1, several; RBI: 3, many; SB: 2, seven times, last Sept. 8, 2019 at NYM; BB: 3, many; HITTING STREAK: 13 games - 7/26-8/9/17; GRAND SLAMS: N/A: LEAD-OFF HR: 13, last Aug. 24, 2020 vs. MIN(Maeda): WALK-OFF HR: N/A: PINCH-HIT HR: N/A.

CARFER LEAGUE LEADERS Defensive WAR 2020 AL 0.8 (8th)

Plate Appearances 2018 NL 708 (2nd) 2019 NL 667 (10th)

2020 AL 261 (5th)

2020 AL 66 (T5th) **Doubles** 2020 AL 20 (1st)

2016 NL 11 (T1st) 2017 NL 6 (9th)

Bases on Balls 2018 NL 95 (5th)

Singles

2016 NL 130 (4th) 2017 NL 109 (10th) 2018 NL 120 (7th) 2019 NL 123 (2nd) 2020 AL 43 (8th)

Times On Base 2018 NL 252 (9th) 2020 AL 92 (7th)



CAM HILL

27

Weight: 195

Age: 26, born May 24, 1994 in Oklahoma City, OK

Resides: El Reno, OK Position: Pitcher

Bats: R Throws: R Height: 6-1

ML Service: 0 + 168 (3 options remaining)
Contract Status: Signed thru 2021

Acquired: Selected by Cleveland in the 17th round (518th overall) in the 2014 First-Year

Player Draft.

OPPONENTS

@CamPrice

cameronhill

YEAR	CLUB	W-L	ERA	G	GS	CG	SHO	S۷	IP.	Н	R	ER	HR	НВ	ВВ	SO	WP	BK	AVG	SLG	OBP
2014	Mahoning Valley	1-2	1.76	14	12	0	0	0	56.1	39	11	11	1	3	20	33	3	0	.202	.275	.287
2015	Lake County	5-4	1.53	42	0	0	0	10	59.0	36	14	10	1	3	20	70	5	0	.173	.236	.253
2016	Lynchburg	6-1	2.41	31	0	0	0	3	56.0	51	17	15	3	0	14	57	1	1	.245	.361	.289
	Columbus	0-0	0.00	1	0	0	0	0	2.2	2	0	0	0	0	1	2	0	0	.222	.222	.300
	Akron	0-0	2.51	10	0	0	0	3	14.1	11	4	4	2	0	1	10	1	0	.204	.333	.218
2017	Akron	4-4	3.18	41	0	0	0	13	62.1	55	26	22	7	1	16	50	1	0	.235	.363	.285
	Columbus	0-0	0.00	2	0	0	0	0	2.0	2	0	0	0	0	1	0	0	0	.250	.250	.333
2018	Columbus	0-0	6.59	16	0	0	0	3	13.2	15	11	10	5	0	8	13	3	0	.278	.611	.371
2019	Lake County	0-0	0.00	5	0	0	0	0	6.0	3	0	0	0	0	1	8	0	0	.136	.136	.174
	Mahoning Valley	0-0	0.00	2	0	0	0	0	2.0	1	0	0	0	0	0	4	0	0	.143	.143	.143
	Columbus	4-2	4.74	21	0	0	0	1	24.2	23	13	13	5	1	12	36	3	0	.250	.446	.343
2020	CLEVELAND	2-0	4.91	18	0	0	0	1	18.1	11	11	10	4	2	5	16	0	0	.175	.397	.250
	Lge. Totals	20-13	2.56	185	12	0	0	33	299.0	238	96	85	24	8	94	283	17	1	.219	.332	.284
CLEV	ELAND TOTALS	2-0	4.91	18	0	0	0	_1_	18.1	11	11	10	4	2	5	16	0	0	.175	.397	.250
Ameri	can League	2-0	4.91	18	0	0	0	1	18.1	11	11	10	4	2	5	16	0	0	.175	.397	.250
	nal League																				
MLB T	OTALS	2-0	4.91	18	0	0	0	1	18.1	11	11	10	4	2	5	16	0	0	.175	.397	.250

CAREER TRANSACTIONS

2014 Selected by Cleveland in the 17th round of the June Draft.

FIELDING BY POSITION

			2020)						С	AREER			
PCT	G	PO	Α	E	TC	DP		PCT	G	PO	Α	E	TC	DP
1.000	18	5	1	0	6	0	Pitcher	1.000	18	5	1	0	6	0

PITCHERS HITTING

		2020					CAREER		
AVG	AB	Н	HR	RBI	AVG	AB	Н	HR	RBI
	0	0	0	0		0	0	0	0

POSTSEASON PITCHING RECORD

YEAR	CLUB	W-L	ERA	G	GS	CG	SHO	SV	IP	Н	R	ER	HR	HB	BB	SO	WP E	<u>3K</u>
2020	CLE (ALWC vNYY)	0-0	9.00	1	0	0	0	0	2.0	3	2	2	2	0	0	2	0	0

2020 SEASON HIGHLIGHTS

- Made his debut at the Major League level in 2020, opening the season on the 30-man roster, making his debut on July 26 vs. Kansas City (scoreless inning)...Recorded his first save in his second appearance, July 28 vs. Chicago-AL (game 2), becoming just the fourth Cleveland pitcher since the save's inception in 1969 to post a save in either his first of second career outing (first since Vinnie Pestano in 2010)...Spent two stints at the ML level, July 24-August 31 and again from Sept. 11 thru the end of season...Was on the club's Wild Card Series roster vs. New York-AL, appearing in game 1 (2ER/2.0IP/2HR).
- Recorded his first MLB win on August 29 at St. Louis in relief of Triston McKenzie... Overall ML hitters hit just .175 (11-for-63), right-handed hitters hit .172 (5-for-29) and lefties hit .176 (6-for-34)...13 of his 18 outings were scoreless...7 of his 11 earned runs allowed on the season came in just two outings (Aug. 11 vs. Cubs; Sept. 20 at DET)...Recorded 2 holds.
- Suffered a broken right wrist in offseason auto accident in Tulsa, OK (Nov. 30), that required surgery to repair a fractured lunate bone in the mid-carpel joint (Dr. Brian Chalkin)...Status for 2021 is unknown.

PRO CAREER

- ◆ 2019 Season began on 6/7 after missing the latter half of 2018 due to right elbow surgery...Appeared in seven games between Single-A Lake County and Mahoning Valley before being activated at AAA Columbus on 7/1...Appeared in 21 Triple-A games to finish out the season, posting a 2.42 ERA over his first 18 appearances (6 ER/22.1 IP) before allowing 7 runs/ER over his last three outings (2.1 IP)...Allowed three runs in 3.2 IP in the AAA postseason (3 G)
- 2018 Season was limited to 16 relief appearances after opening the campaign on the Disabled List after suffering a forearm strain in Spring Training...Season began on 5/15 and was shutdown on 6/28 with continued elbow soreness...Underwent reconstructive elbow surgery in July.
- ◆ 2017 Spent most of the year at AA Akron before making his final two appearances with the Columbus Clippers following 8/31 promotion...Over his last 13 appearances at Akron he posted an ERA of 1.42 (2ER/12.2IP)...Was named an Eastern League Midseason All-Star after posting a first half ERA of 2.66 in 25 outings (47.1IP, 39H, 14ER)...Finished tied for 7th in the EL in saves and tied for 10th in games pitched ...Limited left-handed batters to a .178 (16-90, 1HR) average against and EL batters hit .218 (12/55) off him with RISP.
- 2016 Began year with Lynchburg and combined on the year between three levels he posted an ERA of 2.34 in 42 relief
 outings (73.0IP, 64H, 19ER, 16BB, 69SO)...Pitched in 9 games for Mesa in the Arizona Fall League after the season.
- 2015 Transitioned to the bullpen after starting in 2014 and recorded a 1.53 ERA and 0.95 WHIP.

PERSONAL/MISCELLANEOUS

Full name **CAMERON PRICE HILL...**Single...Attended El Reno High School in Oklahoma, graduating in 2012...Pitched at Seminole State in 2013 and Redlands Community College (El Reno, OK) in 2014 at the collegiate level...Favorite players growing up were Derek Jeter, Mike Mussina and Pedro Martinez.

HILL'S FAVORITES

Favorite Athlete Growing Up: Derek Jeter

Favorite Team(s) Growing Up: Yankees

Favorite Off-Field Activity: Golf

Persons Who Has Most Influenced: Dad (Keith)

and grandpa (Glen Hill)

Favorite Road City: Chicago

Favorite Road Stadium: Busch Stadium

Favorite TV Show: Peaky Blinders
Favorite School Subject: Math

HILL's CAREER GAME HIGHS

BB (relief): 1, several; K's (relief): 3, August 21, 2020 vs. Detroit; LONGEST OUTING (relief): 2.0IP, August 21, 2020 vs. Detroit; HR: 1, 4x; LAST WIN: Sept. 24, 2020 vs. Chicago-AL; LAST SAVE: July 28, 2020 vs. Chicago-AL.



DJ JOHNSON

56

Weight: 230

Age: 31, born August 30, 1989 in Beaverton, OR

Resides: Charleston, SC Position: Pitcher johnson_dj30 (O.) Bats: L

Height: 6-4

ML Service: 0 + 109 (2 options remaining) Contract Status: Signed thru 2021

Throws: R

Acquired: February 3, 2021; Signed by Cleveland to a Minor League free agent contract.

																			OP	PONE	NTS
YEAR	CLUB	W-L	ERA	G	GS	CG	SHO	S١	/ IP	Н	R	ER	HR	НВ	BB	SO	WP	BK	AVG	SLG	OBP
2010	GCL Rays	0-0	2.05	14	0	0	0	2	22.0	24	7	5	0	1	3	16	3	1	.276	.333	.308
2011	Missoula	1-0	2.08	20	0	0	0	10	26.0	16	6	6	0	4	7	32	3	1	.176	.198	.262
	Traverse City (IND)	1-0	1.54	14	0	0	0	0	23.1	17	6	4	1	0	12	18	1	0	-	-	-
2012	South Bend	2-4	3.08	21	0	0	0	4	26.1	25	12	9	1	1	7	32	8	0	.243	.359	.297
	Visalia	2-3	6.55	21	0	0	0	3	22.0	26	16	16	6	1	12	28	1	1	.292	.539	.382
2013							INJU	JREI	D; DID N	IOT P	ITCH -										
2014	Traverse City (IND)	0-3	1.30	24	0	0	0	14	27.2	18	6	4	1	3	10	35	2	0	-	-	-
	Ft. Myers	2-0	2.84	12	0	0	0	0	12.2	14	6	4	0	1	4	12	1	0	.269	.385	.333
2015	Ft. Myers	1-0	0.00	7	0	0	0	3	10.0	4	0	0	0	0	2	12	1	0	.125	.125	.176
	Chattanooga	1-2	4.86	38	0	0	0	4	50.0	54	29	27	2	4	26	41	3	0	.283	.387	.378
2016	Arkansas	4-4	4.02	47	1	0	0	6	69.1	78	36	31	1	5	32	67	12	1	.291	.366	.375
2017	Hartford	1-1	2.80	43	0	0	0	4	64.1	53	24	20	4	7	24	51	5	0	.226	.294	.313
2018	Albuquerque	3-5	3.90	50	0	0	0	18	55.1	56	27	24	5	2	15	84	1	0	.262	.383	.313
	Colorado	1-0	4.26	7	0	0	0	0	6.1	6	3	3	0	0	2	9	0	0	.240	.240	.296
2019	Colorado	0-2	5.04	28	0	0	0	0	25.0	23	14	14	1	3	19	24	4	0	.247	.355	.388
	Albuquerque	4-1	5.63	40	0	0	0	3	48.0	62	31	30	8	1	16	67	3	0	.313	.485	.366
2020	Hiroshima (minor)	0-0	2.25	12	0	0	0	0	12.0	9	3	3	0	2	6	13	5	0	-	-	-
	Hiroshima (JPCL)	0-0	4.61	14	0	0	0	0	13.2	19	10	7	0	1	8	13	3	0	-	-	-
	Rakuten (JPPL)	1-0	3.07	16	0	0	0	0	14.2	13	6	5	2	0	6	16	3	0	-	-	-
	Lge. Totals	21-20	3.81	313	1	0	0	57	406.0	412	194	172	27	27	148	442	41	4	.264	.369	.336
	NML TOTALS	1-0	3.81	30	0	0	0	_1_	28.1	32	16	12	2	_1_	14	29	6	0	-	_	<u> </u>
	can League							-						-							
	nal League	1-2	4.88	35	0	0	0	0	31.1	29	17	17		3	21	33	4	0	.246	.331	.371
MLBT	OTALS	1-2	4.88	35	0	0	0	0	31.1	29	17	17	1	3	21	33	4	0	.246	.331	.371

CAREER TRANSACTIONS

- 2010 Signed by the Tampa Bay Rays as an amateur free agent, 6/24. 2011 Released by the Tampa Bay Rays, 4/20.
- 2011 Signed as a Free Agent with the Arizona Diamondbacks, 7/5. 2013 Released by Arizona, 10/18.
- 2014 Signed as a Free Agent with the Minnesota Twins, 7/28. 2015 Granted Free Agency, 11/6.
- 2015 Signed as a Free Agent with the Miami Marlins, 11/24.
- 2015 Drafted by the Los Angeles Angels from the Miami Marlins in the 2015 Rule 5 Triple-A Draft, 12/10.
- 2016 Granted Free Agency, 11/7. Signed as a Free Agent with the Colorado Rockies, 11/14.
- 2019 Released by the Colorado Rockies, 10/23.
- Signed a one-year contract with the Hiroshima Toyo Carp of Japanese Central League, 10/25.
- 2021 Signed as a Free Agent with Cleveland, 2/3.

						FIELD	ING BY P	OSITIO	V						
			2019						-	C	AREER				
PCT	G	PO	Α	E	TC	DP		PCT	G	PO	Α	E	TC	DP	
1.000	28	3	2	0	5	0	Pitcher	1.000	35	4	2	0	6	0	
	PITCHERS HITTING														
			2019							C	AREER				
AVG		AB	Н		HR	RBI		AVG	AB		Н	HR		RBI	
		0	0		0	0		-	0		0	0		0	

POSTSE	ASON PI	ГСНING	RECORD
--------	---------	--------	--------

YEAR	CLUB	W-L	ERA	G	GS	CG	SHO	SV	ΙP	Н	R	ER	HR	HB	BB	SO	WP	<u>BK</u>
2018	COL (NLDS vMIL)	0-0	0.00	1	0	0	0	0	0.2	1	0	0	0	0	0	1	0	0

2020 SEASON HIGHLIGHTS

 Spent the year in Japan between the Hiroshima Carp and Rakuten Golden Eagles, going a combined 1-0 with a 3.81 ERA in 30 relief outings (12ER/28.1IP)...Signed in late October with Hiroshima and was traded to Rakuten during the season.

PRO CAREER

◆ 2019 Split the year between Colorado and AAA Albuguergue... Over last 14 outings over his second stint with Colorado, 8/20-end of season, posted an ERA of 1.35 (13.1IP, 8H, 2ER, 14SO)... Season and career-high tying four strikeouts on 9/4 at Los Angeles-NL... Made the Opening Day roster for the first time and spent four stints at the ML level.

CAREER SNAPSHOT

MID-SEASON ALL-STAR 2016: Arkansas (TEX) 2018: Albuquerque (PCL)


- ◆ 2018 Contract purchased on 9/4 and made his Major League debut on 9/9 vs. LA Dodgers after nine Minor League seasons and two stints in the Frontier League...Mid-Season All-Star with the Albuquerque Isotopes and was the first recipient of the Jennifer Riordan Community Award with Albuquerque in 2018...Struck out Austin Barnes for his Major League strikeout...Recorded his first Major League win vs. Philadelphia on 9/25...Made first career postseason appearance on 10/4 in Game 1 of the NLDS at Milwaukee ... Was on both playoff rosters for the Rockies (Wild Card, DS).
- ◆ 2016 Named a Mid-Season All-Star after posting a 3.31 ERA (32.2 IP, 12 ER) with 28 strikeouts in the first half of the season...Made 47 relief appearances for Double-A Arkansas in the Angels organization, the most appearances in the Texas League.
- ◆ 2015 Spent a majority of the season with Double-A Chattanooga with the Minnesota Twins organization.
- ◆ 2014 Started out year with Independent Traverse City before signing with Twins in late July, making 12 relief appearances with High-A Fort Myers and went 2-0 with a 2.84 ERA (12.2 IP, 4 ER), four walks and 12 strikeouts.
- ◆ 2013 Did not pitch due to injury, a right elbow strain and later released by Arizona...Has not been on the Injured List since.
- ◆ 2012 Went a combined 4-7 with a 4.66 ERA (48.1 IP, 25 ER) between Low-A South Bend and High-A Visalia in the Diamondbacks organization...Missed the last month with a back strain.
- 2011 Released by Tampa Bay after spring training and latched on with Traverse City in Frontier League, 5/22-6/27..

PERSONAL/MISCELLANEOUS

Full name DANIEL STUART JOHNSON ... Married to Mel Johnson, used to live in Portsmouth, OH...In his free time, he enjoys reading his Bible, spending time with family and playing golf...Graduated from Sunset High School in Beaverton, Oregon... Attended Mt. Hood Community College in Gresham, OR and Western Oregon University in Monmouth, OR.

JOHNSON'S CAREER GAME HIGHS

BB (relief): 2, several; K's (relief): 4, three times; LONGEST OUTING (relief): 2.1 IP, Apr. 12, 2019 at SF; HR: 1, Sept. 25, 2019 at SF; LAST WIN: Sept. 25, 2018 vs. Philadelphia; LAST SAVE: n/a.



DANIEL JOHNSON

Age: 25, born July 11, 1995 in Vallejo, CA

Resides: Vallejo, CA Position: Outfielder

Bats: L Throws: L Height: 5-10 Weight: 200

ML Service: 0 + 036

Contract Status (options remaining): Signed thru 2021 (2)

Acquired: November 30, 2018; Acquired from the Washington Nationals with RHP Jefry Rodriguez and a player to be named (INF Andruw Monasterio) in exchange for C Yan Gomes.

YEAR	CLUB	AVG	G	AB	R	Н	2B	3B	HR	RBI	SH	SF	НВ	ВВ	so	SB	cs	SLG	OBP	OPS	Е
2016	Auburn	.265	62	245	25	65	9	4	1	14	0	1	10	7	42	13	3	.347	.312	.659	4
2017	Hagerstown	.300	88	327	61	98	16	4	17	52	1	3	11	22	70	12	9	.529	.361	.890	4
	Potomac	.294	42	170	22	50	13	0	5	20	0	1	1	13	30	10	2	.459	.346	.805	0
2018	Harrisburg	.267	89	356	48	95	19	7	6	31	2	3	7	23	90	21	4	.410	.321	.731	2
	GCL Nationals	.300	7	20	3	6	0	0	1	4	0	0	2	2	2	1	0	.450	.417	.867	1
2019	Akron	.253	39	146	25	37	7	2	10	33	1	1	3	16	39	6	3	.534	.337	.872	1
	Columbus	.306	84	337	51	103	27	5	9	44	0	5	4	34	79	6	7	.496	.371	.867	5
2020	CLEVELAND	.083	5	12	0	1	0	0	0	0	0	0	0	1	5	0	0	.083	.154	.237	0
Minor	Lge. Totals	.284	411	1601	235	454	91	22	49	198	4	14	38	117	352	69	28	.460	.344	.804	17
CLEV	ELAND TOTALS	.083	5	12	0	1	0	0	0	0	0	0	0	1	5	0	0	.083	.154	.237	0
Amer	ican League	.083	5	12	0	1	0	0	0	0	0	0	0	1	5	0	0	.083	.154	.237	0
Natio	nal League																				
MLB 1	OTALS	.083	5	12	0	1	0	0	0	0	0	0	0	1	5	0	0	.083	.154	.237	0

CAREER TRANSACTIONS

- 2016 Selected by the Washington Nationals in the 5th round (154th overall) of the June Draft. Signed, 6/16.
- 2018 Acquired by Cleveland from the Washington Nationals with Jefry Rodriguez and a player to be named in exchange for C Yan Gomes, 11/30. The acquisition of Andruw Monasterio completed the trade, 12/17.

						FIELD	DING BY P	OSITION	l					
			2020)						C	AREER			
PCT	G	PO	Α	E	TC	DP		PCT	G	PO	Α	Е	TC	DP
1.000	5	2	0	0	2	0	Outfield	1 000	5	2	0	0	2	0

2020 SEASON HIGHLIGHTS

Opened the season on the Major League roster after Tyler Naquin was forced to the Injured List with a Summer Camp broken toe...Made his Major League debut on July 25 in a start in RF vs. Kansas City and collected his only base hit on July 28 vs. 2021 PUBLICATION CLUB PROSPECT RANKINGS MLB.com 21st

@ietJohnson707

Jet Johnson7

Chicago-AL (Game 1)...Overall he made 3 starts in RF (4 games) and 1 start in LF...Was with the club from July 24-28 and was immediately recalled on July 29 when Roberto Pérez went on the IL...Optioned back on August 6 to the Lake County Alternate Training Site and spent the remainder of the season there.

PRO CAREER

◆ 2019 Split the season between AA Akron and AAA Columbus, batting a combined .290 (140-for-483) with 76 runs, 34 2B, 7 3B, 19 HR and 77 RBI in 123 games (.361/.507/.868)...Was named an organizational All-Star by *MLB.com* and finished T1st among Cleveland farmhands in XBH (60), T3rd in RBI, 4th in runs and 8th in average...Started the year in Akron and was promoted to Columbus on May 25, spending the remainder of the year with the Clippers...Reached base via hit or BB in 22 straight games, 6/26-7/27...Enjoyed a 5-RBI game, 8/22 vs. Louisville and had back-to-back 4-RBI games, 4/13-15...Hit .333 (35-for-105) in July...After the season appeared in 25 games for Escogido in the Dominican Winter League (.235, 11 RBI).

- ◆ 2018 Season was limited to 96 games due to a broken right hamate bone (hand) that required surgery...Hit .327 (37-for-113) with 8 2B, 3 3B, 5 RBI and 9 steals in 28 May games...Appeared in 18 games after the season in the Arizona Fall League (.145, 9-for-62)...Rated as the 15th-best prospect in Cleveland system by ESPN's Keith Law (entering 2019 season)
- ◆ 2017 Began the season with Single-A Hagerstown before a promotion to Single-A Potomac on 7/23...Hit a combined .298 with 29 doubles. 4 triples, 22 HR, 72 RBI, 35 walks, 22 SB and 83 runs in 130 games... Ranked among Washington farmhands in avg (3rd, .298), HR (3rd, 22), RBI (5th, 72) and SB (4th, 22)...Was one of just 10 players in all of Minor League Baseball (one of four at the Single-A level) to record at least 20 HR and 20 SB...His .505 slugging percentage was good for eighth among all Single-A players and his .861 OPS was 10th...17 HR in South Atlantic League play were ultimately tied for the second-most in league during the 2017 season...Entered the season rated as the No. 28 prospect in Washington's system per MLB.com.

PERSONAL/MISCELLANEOUS

Full name DANIEL JOHNSON....Single...Was the 2016 Western Athletic Conference Player of the Year...He led the WAC in batting average,

slugging pct, HR, hits, total bases, runs and steals during conference play...On the season, he hit .382 (94-for-246) with 11 doubles, 7 triples, 12 homers, 50 RBI, 18 walks, 29 stolen bases and 67 runs scored in 57 games...Graduated from Jesse Bethel High School in Vallejo (CA), where he played baseball and basketball.

CAREER SNAPSHOT

2018 WSH No. 8 prospect, per Baseball America2018 "Best Power Hitter", per Baseball America **2017** WSH 2017 Minor League Player of the Year MILB.COM ORGANIZATION ALL-STAR

2017: Washington (NL) POST-SEASON ALL-STAR 2017: Hagerstown (SAL) MID-SEASON ALL-STAR

CTRIBE TIDBITS

State roster in 2012 after they recruited him after he seldom did...Transferred to NE Oklahoma A&M for 2014 and then went back to NM State

JOHNSON'S CAREER GAME HIGHS

HITS: 1, July 28, 2020 vs. Chicago-AL (Game 1); RUNS: n/a; DOUBLES: n/a; HR: n/a; RBI: n/a; SB: n/a; BB: 1, July 25, 2020 vs. KC; HITTING STREAK: 1 game - 7/28/2020; GRAND SLAMS: N/A; LEAD-OFF HR: n/a; WALK-OFF HR: N/A; PINCH-HIT HR: N/A.





NOLAN IONES

95

Age: 22, May 7, 1998 in Langhorne, PA

Resides: Langhorne. PA Position: Infielder (O.) nolan_jones10

Bats: L Throws: R Height: 6-5 Weight: 215

ML Service: 0 + 000

Contract Status: Signed thru 2021 (3 options remaining)

Acquired: Selected by Cleveland in the 2nd round (55th overall) in the 2016 First-Year

Plaver Draft.

YEAR	CLUB	AVG	G	AB	R	Н	2B	3B	HR	RBI	SH	SF	НВ	ВВ	SO	SB	CS	SLG	OBP	OPS	E
2016	CLE AZL	.257	32	109	10	28	5	2	0	9	0	1	1	23	49	3	1	.339	.388	.728	12
2017	Mahoning Valley	.317	62	218	41	69	18	3	4	33	0	2	2	43	60	1	0	.482	.430	.912	22
2018	Lake County	.279	90	323	46	90	12	0	16	49	0	3	0	63	97	2	1	.464	.393	.858	18
	Lynchburg	.298	30	104	23	31	9	0	3	17	0	0	0	26	34	0	0	.471	.438	.910	9
2019	2TM	.272	126	430	81	117	22	3	15	63	0	3	6	96	148	7	3	.442	.409	.851	21
	Lynchburg	.286	77	252	48	72	12	1	7	41	0	3	4	65	85	5	3	.425	.435	.860	15
	Akron	.253	49	178	33	45	10	2	8	22	0	0	2	31	63	2	0	.466	.370	.836	6
2020	2020 Cleveland -COVID-19 / ALTERNATE TRAINING SITE-																				
Minor	Lge. Totals	.283	340	1184	201	335	66	8	38	171	0	9	9	251	388	13	5	.448	.409	.858	82

CAREER TRANSACTIONS

2016 Selected by Cleveland in the 2nd round of the June draft. Signed, 7/1.

2020 & 2019 SEASON HIGHLIGHTS

◆ Listed as Cleveland top prospect according to MLB.com and Baseball America entering the 2020 season...Spent the 2020 campaign at the Alternate Training Site in Lake County (appeared in 9 games in ST as an invitee)...Split the 2019 season between Class-A Lynchburg and AA Akron, hitting a combined .272 (117-for-430) with 22 2B, 15 HR and 63 RBI in 126 games (.409/.442/.851) and was named an org. all-star by MLB.com... Led the system in on-base pct, and all of the Minors in walks (96)...Played in the Futures Game in Cleveland on July 7 and was elevated to AA Akron on July 11 for the second

2021 PUBLICATION CLUB PROSPECT RANKINGS Baseball America (45) MLB.com (36) 1st Baseball Prospectus (52) 2nd (Overall top 100)

half... Hit .312 (101-for-324, .936 OPS) vs. RHP and .151 (16-for-106) with a .324 on-base pct. against LHP...Played in the Arizona Fall League after the season, connecting for 4 homers and 8 RBI in 15 games...Underwent right thumb surgery in October (Dr. Thomas Graham).

PRO CAREER

- ◆ 2018 Finished 3rd in Midwest League in OPS (.858), tied for 4th in on-base % (.393), 6th in slugging % (.464), T8th in home runs (16) and finished 10th in walks (63)... Named No. 2 prospect in Cleveland organization by Baseball America and MLB Pipeline entering 2019 ...Voted Best Infield Arm in Farm System by Baseball America.
- ▶ 2017 Led organization in batting average (.317) and led team in batting average, runs scored (41), hits (69), doubles (19), games played (62) and walks (43)...Also led New York-Penn League in on-base percentage (.430) and OPS (.912); tied for league lead with 25 extra-base hits and ranked 2nd in slugging pct(.482)...Named Baseball America Short-Season All-Star...Named Best Strike Zone Discipline & Best Infield Arm in Cleveland Farm System entering 2018 by Baseball America... Named Cleveland's No. 3 prospect and No. 80 in MLB overall entering 2018 by ESPN.

CAREER SNAPSHOT

MILB.COM ORGANIZATION ALL-STAR

2019: Cleveland (AL)

RISING STARS

2019: Mesa (AFL) BASEBALL AMERICA HIGH CLASS A ALL-STAR

POST-SEASON ALL-STAR

FUTURES GAME SELECTION

2019: Lynchburg (CAR)
MID-SEASON ALL-STAR

BASEBALL AMERICA SHORT-SEASON ALL-STAR

2017: Mahoning Valley (NYP

PERSONAL/MISCELLANEOUS

Full name NOLAN ALLEN JONES... Named a 2016 Rawlings Perfect Game 1st Team All-American... The 2016 graduate of Holy Ghost Prep (Bensalem, PA), where he posted a .636 average (28-for-44) in 19 games during his senior campaign...Led the Firebirds to back-to-back PIAA District 1 AAA postseason appearances, as Holy Ghost Prep won the title in 2015 & advanced to the semifinals in 2016...Rated as the 20th-best amateur entering the 2016 MLB Draft by MLB.com and 19th-overall according to Baseball America...Brother, Peyton, was a four-year starting goalie for Jack Efta's Penn State Nittany Lions Men's Hockey team, is the school's all-time leader in games and victories and was named the 2017 Big Ten Tournament most outstanding player (is now in Colorado Avalanche AHL system)... Nolan committed to play at Virginia before signing with Cleveland.



JAMES KARINCHAK

Throws: R

Age: 25, born September 22, 1995 in Newburg, NY Resides: Walden, NY Position: Pitcher

Weight: 215

99

ikarinchak21

ikarinchak

Height: 6-3 ML Service: 1 + 017 Pronunciation: \karin-chek\

Contract Status (options remaining): Signed thru 2021 (3)

Acquired: Selected by Cleveland in the 9th round (282nd overall) of the 2017 First-Year

Player Draft.

Bats: R

H R	ER	HR HE							
		UK UE	BB	SO	WP	BK	AVG	SLG	OBP
30 15	15	1 (9	31	1	0	.319	.468	.379
8 1	1	0 (7	20	2	0	.200	.275	.319
14 6	3	1 (17	45	2	1	.161	.241	.295
7 3	3	1 (12	16	1	0	.189	.324	.388
2 0	0	0 (2	24	3	0	.061	.061	.114
14 10	9	2 (13	42	2	0	.215	.308	.346
0 0	0	0 (2	8	0	0	.000	.000	.182
3 1	1	0 (1	8	2	0	.150	.200	.182
14 9	8	1 (16	53	5	0	.159	.227	.278
75 35	31	5 (62	186	11	1	.205	.301	.319
17 10	9	1 (17	61	7	0	.157	.222	.262
17 10	9	1 (17	61	7	0	.157	.222	.262
17 10	9	1 (17	61	7	0	.157	.222	.262
1 1 1 1 1 1 1 1 1 1 1 1	8 1 4 6 7 3 2 0 4 10 0 0 3 1 4 9 5 35 7 10 7 10	0 15 15 8 1 1 4 6 3 7 3 3 2 0 0 4 10 9 0 0 0 0 3 1 1 4 9 8 5 35 31 7 10 9	0 15 15 1 0 0 8 1 1 1 0 0 0 4 6 3 1 0 0 0 0 0 0 0 0 0 0 0 0 0 0 0 0 0 0	0 15 15 1 0 9 8 1 1 0 0 7 4 6 3 1 0 17 7 3 3 1 0 12 2 0 0 0 0 2 4 10 9 2 0 13 0 0 0 0 0 2 3 1 1 0 0 1 4 9 8 1 0 16 5 35 31 5 0 62 7 10 9 1 0 17	0 15 15 1 0 9 31 8 1 1 0 0 7 20 4 6 3 1 0 17 45 7 3 3 1 0 12 16 4 10 9 2 0 13 42 0 0 0 0 0 2 24 4 10 9 2 0 13 42 0 0 0 0 0 2 8 3 1 1 0 0 1 8 4 9 8 1 0 16 53 5 35 31 5 0 62 186 7 10 9 1 0 17 61	0 15 15 1 0 9 31 1 8 1 1 0 0 7 20 2 4 6 3 1 0 17 45 2 7 3 3 1 0 12 16 1 2 0 0 0 0 2 24 3 4 10 9 2 0 13 42 2 0 0 0 0 0 2 8 0 3 1 1 0 0 1 8 2 4 9 8 1 0 16 53 5 5 35 31 5 0 62 186 11 7 10 9 1 0 17 61 7 7 10 9 1 0 17 61 7	0 15 15 1 0 9 31 1 0 8 1 1 0 0 7 20 2 0 4 6 3 1 0 17 45 2 1 7 3 3 1 0 12 16 1 0 2 0 0 0 0 2 24 3 0 4 10 9 2 0 13 42 2 0 0 0 0 0 0 2 8 0 0 0 0 0 0 2 8 0 0 3 1 1 0 0 1 8 2 0 4 9 8 1 0 16 53 5 0 5 35 31 5 0 62 186 11 1 7 10 9 1 0 17 61 7 0 7 10 9 1 0 17 61 7 0	0 15 15 1 0 9 31 1 0 .319 8 1 1 1 0 0 7 20 2 0 .200 4 6 3 1 0 17 45 2 1 1.61 7 3 3 1 0 12 16 1 0 .81 4 10 9 2 0 13 42 2 0 .261 0 0 0 0 0 2 8 0 0 .000 3 1 1 0 0 1 8 2 0 .150 4 9 8 1 0 16 53 5 0 .159 7 10 9 1 0 17 61 7 0 .157 7 10 9 1 0 17 61 7 0 .157	0 15 15 1 0 9 31 1 0 .319 .468 8 1 1 1 0 0 7 20 2 0 .200 .275 4 6 3 1 0 17 45 2 1 .161 .241 7 3 3 1 0 12 16 1 0 .189 .324 2 0 0 0 0 2 24 3 0 .061 .061 4 10 9 2 0 13 42 2 0 .215 .308 0 0 0 0 0 2 8 0 0 .000 .000 3 1 1 0 0 1 8 2 0 .150 .200 4 9 8 1 0 16 53 5 0 .159 .227 5 35 31 5 0 62 186 11 1 .205 .301 7 10 9 1 0 17 61 7 0 .157 .222

CAREER TRANSACTIONS

2017 Selected by Cleveland in the 9th round (282nd overall) of the June Draft.

POSTSEASON PITCHING RECORD

	<u> EAR</u>	CLUB	W-L	ERA	G	GS	CG	SHO	SV	IP	H	R	ER	HR	HB	BB	SO	WP	<u>BK</u>
2	2020	CLE (ALWC vNYY)	0-0	inf	1	0	0	0	0	0.0	1	1	1	1	0	2	0	0	0

FIELDING BY POSITION

			2020							C	AKEEK			
PCT	G	PO	Α	Е	TC	DP		PCT	G	PO	Α	E	TC	DP
	27	0	0	0	0	0	Pitcher	.000	32	0	0	1	1	0

PITCHERS HITTING

		2020					CAREER		
AVG	AB	Н	HR	RBI	AVG	AB	Н	HR	RBI

2020 SEASON HIGHLIGHTS

◆ Finished tied for first among Major League relievers in strikeouts (53), which led the AL, while finishing tied for sixth in games (27), seventh in opponent batting average (.159), tied for eighth in holds (8) and ninth in relief IP (27.0)...Did not allow an earned run over his first 7 outings (7.1IP) thru Aug. 9 and over his first 15 outings thru Aug. 25 he posted a 0.54 ERA (1ER/16.2IP/31SO)...Endured a rough patch, Aug. 29-Sept. 4, allowing 5 runs (5 ER) in 2.1 innings and 2 blown saves over 3 appearances...Over his last 9 outings he allowed just 2 ER over his last 8.0 innings (16 SO).

MOST STRIKEOUTS per 9.0 IP, MAJOR LEAGUE HISTORY (min. 25.0 IP)

- 1. James Karinchak (CLE, 2020) 17.67 (53/27.0) Devin Williams (MIL, 2020) 17.67 (53/27.0)
- 3. Aroldis Chapman (CIN, 2014) 17.67 (106/54) 4. Edwin Diaz (NYM, 2020) 17.53 (50/25.2)
- 5. Darwinzon Hernandez (BOS, 2020) 16.91 (57/30.1)
- Allowed earned runs in 6 of his 27 outings...Recorded his first MLB save, July 30 at Minnesota, and first MLB win on Sept. 27 vs. Pittsburgh in the final game of the year... Batters hit just .159 (14-for-88) off him for the year while recording 17.7 strikeouts per 9.0 IP...ML hitters hit .186 (8-for-43) w/runners on base and 4-for-22 (.182) w/RISP.

- Fanned 53 of his 109 batters faced (48.6%), striking out 51% (30/59) of right-handed hitters and 46% of LH batters (23/50) men on (28K)... Overall, RH hitters were 7-for-49 (.143)...Has never allowed a HR to a LHH in his career...Struck out at least 1 batter in 22 straight games, Sept. 25, 2019-Sept. 11, 2020, the third-longest streak in club history... Struck out at least 2 batters in 8 straight games, Aug. 9-24, longest stretch by a Cleveland RP since Alan Embree in 1996 (club record 9 in 1913, Willie Mitchell).
- Relieved Carlos Carrasco in the fourth inning of game 2 of the AL Wild Card Series vs. New York-AL, yielding a grand slam to Gio Urshela that erased a 5-1 lead before walking the next two hitters... Did not record an out in his postseason debut (3 BF)...Marked the

CTRIBE TIDBITS

Changed curveball grip in early March 2019, was not satisfied with his spin metrics after a live BP session and changed to a spiked grip used by Mlke Mussina at the suggestion of current Asst. Director of PD, Cody Buckel.

CAREER SNAPSHOT

MILB.COM ORGANIZATION ALL-STAR 2019: Cleveland (AL) MLB Debut: Sept. 14, 2019 vs. MIN

sixth postseason grand slam allowed by a Tribe pitcher and the fourth time in MLB history a pitcher allowed a grand slam to the first batter faced in his postseason career.

PRO CAREER

◆ 2019 Recorded a terrific Minor League campaign and was promoted to the Major Leagues on 9/13 in just his third professional season...Compiled a Minor League record of 1-1 with 8 saves and a 2.67 ERA across 30 relief appearances for the CLE AZL (Blue), AA Akron and AAA Columbus (30.1IP, 16H, 9ER, 17BB, 74SO, .150 avg)... For the regular season, he averaged a Minor League-best 22.0 strikeouts per 9.0 IP and fanned 74 of the 125 batters he faced (59%)...He began the season in Akron, was promoted to Columbus on 5/3 and was on the 7-day Injured List, 5/11-7/23, with a right hamstring strain....Rehabbed with the Rookie Arizona League team, July 16-

MOST STRIKEOUTS, ML 2020 Relief Pitchers	В
1. James Karinchak (CLE)	53
Devin Williams (MIL)	53
Edwin Diaz (NYM)	50
Freddy Peralta (MIL)	44
5. Tyler Matzek (ATL)	43

- 21, before returning to Columbus...Struck out at least one batter in 29 of 30 outings, at least two batters in 26 of 30 and recorded three or more strikeouts in 18 of 30 appearances...Did not allow a run over his first 13 outings on the season between Akron and Columbus, allowing just 5 hits while fanning 32 batters over 13.0 innings... He recorded 3.1 scoreless innings over three postseason appearances for International League champion Columbus (2H, 4BB, 8SO)... Overall Minor League hitters batted .150 (16-for-107, 2HR)...After the season was named an organizational All-Star by MLB.com for the first time...Made his Major League debut on 9/14 in the second game of a split doubleheader vs. Minnesota, recording three strikeouts in 1.1 scoreless innings of relief...Made five MLB relief appearances in September, recording a 1.69 ERA (5.1IP, 3H, 1R/ER) with a walk and eight strikeouts.
- 2018 Split the season between Lake County, Lynchburg and AA Akron, going a combined 4-2 with a 1.29 ERA in 42 relief outings (48.2IP, 29H, 36BB, 81SO, .177 avg, .595 OPS)...Finished fifth in the Carolina League in saves (13).

PERSONAL/MISCELLANEOUS

Full name JAMES STEPHEN KARINCHAK....Single...Three-year letter winner at Valley Central HS in Walden, NY... Pitched three seasons at Bryant College in Smithfield, RI, going a combined 26-11 with a 2.83 ERA in 42 games/39 starts (229.0IP, 169H, 72ER, 272SO)...Second Team All-NEC as a junior despite battling shoulder issues... Named first preseason All-American in program history ... Went 6-3 with a 3.65 ERA in 13 starts as a junior and finished his Bryant career second all-time in SO and T3rd in wins...As a sophomore in 2016, went school record 12-3 (5th in NCAA) with a 2.00 ERA in 15 starts (21ER/94.2IP/112SO)...Struck out eight and allowed just one run on three hits over 6 1/3 innings against East Carolina in the 2016 NCAA Tournament...Big fan of the Yankees growing up, favorite players were Mariano Rivera and Derek Jeter

KARINCHAK'S CAREER GAME HIGHS

BB (relief): 2, 3x, Sept. 13, 2020 at Minnesota; K's (relief): 4, August 12, 2020 vs. Chicago-NL; LONGEST OUTING (relief): 2.0 IP, July 25, 2020 vs. Kansas City; HR: 1, Sept. 4, 2020 vs. Milwaukee; LAST WIN: Sept. 27, 2020 vs. Pittsburgh; LAST SAVE: July 30, 2020 at Minnesota.



@RyanLavarnway



RYAN LAVARNWAY

Age: 33, born August 7, 1987 in Woodland Hills, CA

Resides: Greenwood Village, CO Position: Catcher/First Base

50

Bats: R

Throws: R Height: 6-3 Weight: 225

ML Service: 3 + 075 Pronunciation: /luh-VARN-way/

Contract Status: Signed thru 2021

Acquired: February 19, 2021; Signed by Cleveland to a Minor League free agent contract.

	CLUB	AVG	G	AB	R	<u>H</u>	2B	3B	HR	RBI		SF		BB	SO	SB	CS	SLG	OBP		<u>E</u>
2008	Lowell	.211	22	71	10	15	5	0	2	9	0	0	3	8	18	0	0	.366	.317	.683	0
2009	Greenville	.285	106	404	60	115	36	2	21	87	0	6	6	50	113	1	2	.540	.367	.907	6
2010	Salem	.289	82	304	66	88	18	0	14	63	0	3	9	44	62	1	0	.487	.392	.879	3
	Portland	.285	44	158	25	45	9	0	8	39	0	2	4	26	42	0	0	.494	.395	.888	0
2011	Portland	.284	55	208	35	59	5	0	14	38	0	4	2	25	47	0	0	.510	.360	.869	1
	Pawtucket	.295	61	227	40	67	18	0	18	55	0	1	4	32	60	1	1	.612	.390	1.002	1
	Boston	.231	17	39	5	9	2	0	2	8	0	0	0	4	10	0	0	.436	.302	.738	0
2012	Pawtucket	.295	83	319	52	94	22	0	8	43	0	4	4	40	62	1	0	.439	.376	.815	6
	Boston	.157	46	153	11	24	8	0	2	12	0	2	0	11	41	0	0	.248	.211	.459	2
2013	Pawtucket	.250	50	180	23	45	9	0	3	24	0	5	4	25	25	0	0	.350	.346	.696	2
	Boston	.299	25	77	8	23	7	0	1	14	0	1	2	2	17	0	0	.429	.329	.758	1
2014	Pawtucket	.283	62	219	22	62	10	0	3	20	0	0	5	33	45	0	0	.370	.389	.759	4
	Boston	.000	9	10	0	0	0	0	0	0	0	0	0	0	3	0	0	.000	.000	.000	0
	GCL Red Sox	.400	2	5	1	2	1	0	0	2	0	0	0	1	1	0	0	.600	.500	1.100	0
	Portland	.273	3	11	2	3	0	0	1	2	0	0	0	1	1	0	0	.545	.333	.879	0
2015	Baltimore	.107	10	28	1	3	1	0	0	0	0	0	0	4	7	0	0	.143	.219	.362	1
	Gwinnett	.268	13	41	5	11	2	0	2	8	0	0	0	8	7	0	0	.463	.388	.851	1
	Atlanta	.227	27	66	5	15	5	0	2	6	0	0	0	8	21	0	0	.394	.311	.705	1
2016	Gwinnett	.276	25	98	7	27	8	0	0	10	0	0	1	8	18	0	1	.357	.336	.694	1
	New Hampshire	.262	66	233	33	61	13	0	6	38	0	3	2	34	47	1	0	.395	.357	.751	3
2017	Nashville .	.239	82	264	33	63	9	0	6	26	1	3	5	31	65	0	2	.341	.327	.668	6
	Oakland	.273	6	11	0	3	1	0	0	2	0	0	1	1	3	0	0	.364	.385	.748	1
2018	Indianapolis	.288	77	264	29	76	23	1	9	33	2	0	8	29	57	0	0	.485	.375	.860	4
	Pittsburgh	.667	6	6	1	4	1	0	0	1	0	0	0	0	1	0	0	.833	.667	1.500	
2019	Scranton/WB	.213	35	108	13	23	2	0	3	19	0	1	3	17	26	0	0	.315	.333	.648	3
	Cincinnati	.278	5	18	4	5	2	0	2	7	0	0	0	1	5	0	0	.722	.316	1.038	1
	Louisville	.225	13	40	6	9	2	0	3	7	0	1	0	6	9	0	0	.500	.319	.819	0
	Columbus	.364	4	11	2	4	1	0	0	2	0	1	0	2	1	0	0	.455	.429	.883	0
2020	Miami	.364	5	11	0	4	0	0	0	0	0	0	0	0	2	0	0	.364	.364	.727	0
Minor	Lge. Totals	.275	885	3165	464	869	193	3	121	525	3	34	60	420	706	5	6	.452	.367	.819	41
CLEVI	ELAND TOTALS																				
Ameri	can League	.195	113	318	25	62	19	0	5	36	0	3	3	22	81	0	0	.302	.251	.553	5
	nal League	.277	43	101	10	28	8	0	4	14	0	0	0	9	29	0	0	.475	.337	.812	2
MLB T	OTALS	.215	156	419	35	90	27	0	9	50	0	3	3	31	110	0	0	.344	.272	.616	7

CAREER TRANSACTIONS

- 2008 Selected by the Boston Red Sox in the 6th round (202nd) of the MLB Draft. Signed, 7/28.
- 2014 DL left hamate bone fracture, 5/30-8/13. Rehabs at GCL Red Sox, AA Portland and AAA Pawtucket.
- 2014 Selected off waivers by the LA Dodgers from Boston, 12/5. Selected off waivers by Chicago-NL from LA, 12/19.
- 2014 Selected off waivers by Baltimore from the Cubs, 12/23.
- 2015 Signed as a Free Agent with the Atlanta Braves, 5/30.
- 2016 Signed as a Free Agent with the Toronto Blue Jays, 5/27
- 2016 Signed as a Free Agent with the Oakland Athletics, 11/21.
- 2018 Signed as a Free Agent with the Pittsburgh Pirates, 1/22.
- 2018 Signed as a Free Agent with the New York Yankees, 11/7.
- 2019 Signed as a Free Agent with the Cincinnati Reds, 7/18.
- 2019 Signed as a Free Agent with the Cleveland Indians, 8/30.
- 2019 Signed as a Free Agent with the Miami Marlins, 12/18.
 2021 Signed as a Free Agent with Cleveland, 2/19.
- 2017 Granted Free Agency, 10/13. 2018 Granted Free Agency, 11/1.

2015 Granted Free Agency, 5/29.

2016 Granted Free Agency, 11/7.

- 2019 Released by the New York Yankees, 7/18.
- 2019 Released by the Cincinnati Reds, 8/29.

2016 Released by the Atlanta Braves, 5/13.

- 2019 Granted Free Agency, 11/4.
- 2020 Granted Free Agency, 10/15.

WORLD BASEBALL CLASSIC RECORD

YEAR	CLUB	AVG	G	AB	R	Н	2B	3B	HR	RBI	SH	SF	HBP	BB	SO	SB	CS	Е
2017	Team Israel	.444	6	18	2	8	2	0	1	6	0	0	1	4	1	0	0	0

FIELDING BY POSITION

				20	120							CAREE	ĸ			
PCT	G	PO	Α	E	TC	DP	PB		PCT	G	PO	Α	E	TC	DP	PB
1.000	5	35	1	0	36	0	0	Catcher	.990	103	637	35	7	679	6	8
	-	-	-	-	-	-	-	First Base	1.000	7	25	3	0	28	0	-

2020 SEASON HIGHLIGHTS

Spent year in Miami Marlins organization after entering camp as a non-roster invitee...Was on the Miami Major League roster, Aug. 4-20, making three starts in five appearances behind the plate, hitting safely in 4 of his 5 games...Spent remainder of the season off the 40-man roster at the Marlins' Alternate Training Site.

PRO CAREER

- 2019 Spentmost of 2019 at Triple-A for the Yankees, Reds, and Indians...
 In his Reds' debut on 7/19 vs. St. Louis, had second career multi-homer game and posted a career-high six RBI.
- ◆ 2017 Played for Israel in the World Baseball Classic and hit .444 with a homer and six RBI in six games...Spent majority of season with Nashville (Athletics' AAA), where he made 61 appearances (60 starts) behind the plate...Made three appearances on the mound (2.1ip/2er).

CAREER SNAPSHOT

MID-SEASON ALL-STAR 2010: Salem (CAR) 2012: Pawtucket (INT) 2018: Indianapolis (INT)

WORLD BASEBALL CLASSIC POOL A MVP 2017: Israel (WBC)

MILB.COM ORGANIZATION ALL-STAR 2010/2011/2012: Boston (AL)

POST-SEASON ALL-STAR

2010: Salem (CAR) 2012: Pawtucket (INT)

BASEBALL AMERICA MINOR LEAGUE ALL-STAR 2011: Pawtucket (INT)

RISING STARS

2010: Peo Javelinas (AFL)

- 2016 Began season in Braves organization before being released on 5/13... Signed a MiLB deal with Toronto on 5/27/16 and spent
 remainder of season with AA New Hampshire... Played for Israel in the WBC qualifier following the 2016 season.
- 2014 Missed over two months of the 2014 campaign after breaking the hamate bone in his left wrist on 5/29...Appeared exclusively at first base in his nine games with the Red Sox in 2014 his first Major League experience at that position...Was on the Pawtucket club that won the Governor's Cup title in 2014; was named the Governor's Cup MVP (.455, HR, 3 RBI)...Ended season on concussion DL.
- 2013 Tied modern day Major League record with four passed balls in one inning while catching knuckleballer Steven Wright at Houston on 8/6/13...Had a career-high nine-game hitting streak in 2013 between 7/29 and 9/22.
- 2012 Was the starting catcher in the IL All-Star Game in 2012; was also selected to the league's post-season All-Star squad... Caught pitcher Craig Breslow on 8/18/12 at Yankee Stadium to become the second-ever battery of Yale products in a Major League game; the first being Philadelphia A's pitcher Al Hubbard and catcher Jack Jones on September 15, 1883.
- 2011 Hit a minor league career-high 32 home runs in 2011 while splitting the season between Portland and Pawtucket...Tied for fourth among all MLplayers in home runs...Was named Boston's minor league co-Player-of- the-Year for the second straight year and was also named the Red Sox Mil.B Player-of-the-Year by Baseball America...Also selected as the publication's best power prospect in the Int'll League...Made ML debut with Red Sox on 8/18/11...Singled off lefty Jeff Francis at KC for his first big league hit on 8/19/11...Made first ML start at catcher on 9/27/11 at Baltimore and went 2-for-4 with 2 HR, 4 RBI; connected off Orioles starter Zach Britton for first big league homer...Became only the third player in ML history with a multi-homer game in his first game started behind the plate, joining Philadelphia's Bobby Pfeil on 7/27/71 and Toronto's J.P. Arencibia on 8/7/10.
- ◆ 2010 Was named Boston's minor league co-Player-of-the-Year in 2010 after hitting .288 with 22 home runs and 102 RBI in 126 games between High-A Salem and Double-A Portland.
- ◆ 2009 Led the South Atlantic League in extra-base hits (59) and ranked third in home runs (21) while playing with Greenville .

PERSONAL/MISCELLANEOUS

Full name RYAN COLE LAVARNWAY...Wife's name is Jamie...Is a 2005 graduate of El Camino (CA) Real High School...Was a semifinalist for the Johnny Bench Award and Golden Spikes Award as a junior at Yale in 2008 (was a Philosophy major)...Was named Second-Team All-Ivy and First-Team All-New England in 2008 after leading the Ivy League in home runs (13), RBI (42), walks (29), slugging (.824) and OBP (.541) while pacing the Bulldogs with a .398 batting average...Became the Ivy League's all-time leader with 33 home runs (record since surpassed)...Hit for an NCAA-best .467 and posted an .873 slugging percent-age during his sophomore season...Is the 24th and most-recent Major Leaguer to have attended Yale University, the 19th to do so since the school was renamed from Yale College in 1864...He majored in philosophy, was a Second-Team All-Ivy selection and a finalist for both the Johnny Bench and Golden Spikes awards as a junior, when he led the Ivy League with 13 HR, 42 RBI, 29 BB, and a .541 OBP. He left Yale as the Ivy League's all-time HR leader (33).

LAVARNWAY'S CAREER GAME HIGHS

HITS: 3, July 19, 2019 vs. St. Louis; RUNS: 3, July 19, 2019 vs. St. Louis; DOUBLES: 1, many; HR: 2, July 19, 2019 vs. St. Louis; RBI: 6, July 19, 2019 vs. St. Louis; BB: 2, three times; HITTING STREAK: 9 games, 7/29-9/22/2013; GRAND SLAMS: N/A; LEAD-OFF HR: N/A; WALK-OFF HR: N/A; PINCH-HIT HR: N/A.



JORDAN LUPLOW

Age: 27, born September 26, 1993 in Fresno, CA

Resides: San Diego, CA Position: Outfielder Bats: R Throws: R Height: 6-1 Weight: 195

ML Service: 2 + 112 Pronunciation: /LOOP-low/

Contract Status (Options): Signed thru 2021 (1)

Acquired: November 14, 2018; Acquired by Cleveland along with INF Max Moroff from the Pittsburgh Pirates in exchange for INF Erik González, RHP Tahnaj Thomas and RHP Dante Mendoza.

@J Luppp

YEAR	CLUB	AVG	G	AB	R	Н	2B	3B	HR	RBI	SH	SF	НВ	BB	SO	SB	CS	SLG	OBP	OPS	E
2014	Jamestown	.277	62	220	31	61	12	1	6	30	6	3	3	27	44	10	6	.423	.360	.782	1
2015	West Virginia	.264	106	390	74	103	36	3	12	67	6	4	6	59	67	11	2	.464	.366	.830	21
2016	Bradenton	.254	104	354	63	90	23	3	10	54	1	6	4	60	78	6	2	.421	.363	.784	2
2017	Altoona	.287	73	254	45	73	15	0	16	37	0	1	4	29	45	1	3	.535	.368	.903	0
	Indianapolis	.325	44	160	29	52	7	1	7	19	0	1	5	16	36	4	1	.513	.401	.914	3
	Pittsburgh	.205	27	78	6	16	3	1	3	11	0	1	2	6	22	0	1	.385	.276	.660	1
2018	Indianapolis	.287	88	314	41	90	25	3	8	49	0	2	2	39	64	7	2	.462	.367	.829	3
	Pittsburgh	.185	37	92	16	17	1	3	3	7	0	0	1	10	18	2	2	.359	.272	.631	1
2019	CLEVELAND	.276	85	225	42	62	15	1	15	38	0	1	2	33	61	3	2	.551	.372	.923	0
	Columbus	.311	13	45	12	14	3	0	2	7	0	0	2	10	14	2	1	.511	.456	.967	0
2020	CLEVELAND	.192	29	78	8	15	5	1	2	8	0	1	1	12	19	0	1	.359	.304	.663	0
Minor	Lge. Totals	.278	490	1737	295	483	121	11	61	263	13	17	26	240	348	41	17	.466	.371	.836	30
CLEV	ELAND TOTALS	.254	114	303	50	77	20	2	17	46	0	2	3	45	80	3	3	.502	.354	.856	0
Ameri	ican League	.254	114	303	50	77	20	2	17	46	0	2	3	45	80	3	3	.502	.354	.856	0
Nation	nal League	.194	64	170	22	33	4	4	6	18	0	1	3	16	40	2	3	.371	.274	.644	2
MLB T	TOTALS	.233	178	473	72	110	24	6	23	64	0	3	6	61	120	5	6	.455	.326	.781	2

CAREER TRANSACTIONS

2014 Selected by the Pittsburgh Pirates in the 3rd round (100th overall) of the June draft. Signed, 6/16.

2018 Acquired by Cleveland along with Max Moroff from the Pittsburgh Pirates in exchange for Erik González, Tahnaj Thomas and Dante Mendoza, 11/14.

2019 IL - right hamstring strain, 8/6-9/1....rehab AAA Columbus, 8/27-9/1.

POSTSEASON RECORD

YEAR	CLUB	AVG	G	AB	R	Н	2B	3B	HR	RBI	SH	SF	НВР	ВВ	so	SB	cs	E
2020	CLF (ALWCVNYY	500	1	2	0	1	1	0	0	2	0	0	0	٥	0	0	0	0

FIELDING BY POSITION

			2020	1							AREER			
PCT	G	PO	Α	Е	TC	DP		PCT	G	PO	Α	E	TC	DP
1 000	20	35	2	٥	37	۸	Outfield	002	157	2/13	12	2	257	1

2020 SEASON HIGHLIGHTS

- ◆ Got better as the season went along, batting .313 (10-for-32) in September with 4 2B, 1 3B, 1 HR and 5 RBI in 12 games (.389/.594/.983)...The club faced a LHP starting pitcher in just 22% of its games in 2020 (13 of 60) compared to 34% in 2019 (55/162)... Started the year 0-for-21 after being slowed in Summer Camp with lower back and hamstring soreness and was 2-for-31 over his first 11 games thru Aug. 22...From Aug. 23-end of season he posted an OPS of .864 (12 games).
- ◆ Batted .270 (10-for-37) vs. LHP with 3 2B, HR, 4 RBI (.781 OPS) and

.122 (5-for-41, .558 OPS) vs. RHP...Made 18 starts in LF (21 games) and 6 starts in RF (9 games)... Enjoyed his first career walk-off home

CAREER SNAPSHOT

ORGANIZATION PLAYER OF THE YEAR

MILB.COM ORGANIZATION ALL-STAR 2015: Pittsburgh (NL) 2017: Pittsburgh (NL)

MID-SEASON ALL-STAR

BASEBALL AMERICA LOW CLASS A ALL-STAR

run, Sept. 23 vs. Chicago-AL, a ninth inning solo shot off Gio Gonzalez that broke a 2-2 tie...His pinch-hit, 2-run double in the bottom of the 7th of G2 of the AL Wild Card Series vs. NYY marked the first pinch-hit, game-tying plate appearance in postseason club history (tied game at 8-8).

2020 CLEVELAND INDIANS

PRO CAREER

◆ 2019 Finished 4th in the American League with 14 homers against LHP and recorded the 4th-highest slugging pct. (.742) and on-base pct. against lefties (.439) among AL hitters...Season OPS vs. LHP was 1.181 and .573 vs. RHP as 25 of his 31 extra-base hits came against lefties...The OPS vs. lefties was fourth-highest in all of MLB (min. 100 PA) behind J.D. Martinez, Nelson Cruz and Alex Bregman...Was on the 10-day Injured List, 8/6-9/1, with a right hamstring strain suffered sliding into third base the night before vs. MIN...Opened the year on the Major League roster, going 3-for-15 (.200) in 7 games before being optioned to AAA Columbus on 4/13...Was recalled on 4/28 and spent the remainder of the year on the Major League roster or IL, batting .281 (59-for-210) with

15 2B, 15 HR and 38 RBI over his final 85 games (.377/.576/.953)... Enjoyed a trio of two-homer games in 2019, two against the White Sox (5/9, 5/14) and added a third 9/28 at Washington...Now owns four career two-homer games...Connected for four homers off Chicago lefty Manny Bañuelos... From 7/27-end of season he batted .346 (18-for-52) with 5 2B, 5 HR and 10 RBI over his final 22 ML games.

- ◆ 2018 Split the season between Indianapolis and Pittsburgh...Began season with Triple-A Indy...T2nd in the Int' League in 2B(22), ranked 4th in RBI (47) and 5th in extra-base hits (34) at the time of his recall to Pittsburgh on 7/6...Homered twice on 7/14 vs. Milwaukee (G2)...Four stints with Pittsburgh...Had an appendectomy on 9/27 at Northwestern Hospital in Chicago
- ▶ 2017 Hit .302 (125-for-414) with 22 2B. 23 HR and 56 RBI in 117 minor-league games and was named Pittsburgh's Minor League Player of the Year...His 23 home runs led the PIT minor league system and were the most by a Pirates minor-league player since JaCoby Jones hit 23 in 2014...Promoted to Indianapolis on 6/30... Was selected by Pittsburgh on 7/28 and made Major League debut that night in San Diego...Was recalled again on 8/28 and hit .246 in 20 games during the month of September... Singled off Cincinnati's Tyler Mahle for first big league hit on 9/2.. Connected off Cincinnati LHP Wandy Peralta for first Major League homer on 9/2.
- ◆ 2015 Made a position change from outfield to third base while playing entire season with West Virginia...Ranked 2nd in SAL in extra-base hits (51) and T2nd in runs scored...Also tied for fourth in doubles and slugging percentage... Missed a month with a biceps strain.

PERSONAL/MISCELLANEOUS

Full name JORDAN THOMAS LUPLOW...Is a 2012 graduate of Buchanan High School in Clovis, CA...Named first-team all-conference as a junior after hitting .420 with eight home runs, 11 doubles and 30 RBI...Participated in California North/South series and Rawlings NorCal World Series in 2011...Missed most of his senior high school season rehabbing from injury and appeared in just four games...Was also a first-team all-conference selection in football as a kicker and defensive back...Played baseball at Fresno State for three seasons (2012-2014); was a teammate of New York's Aaron Judge in 2012 and 2013... Was honored as the Mountain West Conference Player of the Year in 2014 after hitting .377 with 21 doubles, one triple, nine homers, 48 RBI and 40 runs scored

OPS vs. Left-Handed Pitchers 2019 MLB HITTERS

- 1. J.D. Martinez(BOS) 1.381
- 1.207 2. Nelson Cruz (MIN)
- 3. Alex Bregman (HOU) 1.186 4. Jordan Luplow(CLE) 1.181
- Mitch Garver (MIN) 1.170
- +Min. 125 plate appearances

CTRIBE TIDBITS

Moved to Westchester, Ohio and then Fresno, California

played football at Michigan State...Never met his great uncle. Al Luplow.

Memorable trip as a family was when he was 12, visiting Australia where his Uncle got married. His uncle was a professional skateboarder.

Made extra money in high school by being a soccer ref. back and kicker. Almost focused on football as a career Came close to going to UCLA for baseball & to be a kicker. Has a passion for animals and is a regular volunteer at

Favorite player growing up was David Wright and favorte team to watch was the San Francisco Giants. Notable teammates are Aaron Judge, Justin Wilson, Had surgery on each shoulder senior year of HS

LUPLOW'S FAVORITES

Favorite Movie: Shooter

Favorite Group/Artist: Wiz Khalifa

Favorite Athlete Growing Up: David Wright

Person Who Most Influenced: Uncle, Alan

Peterson

Favorite Team Growing Up: Detroit Lions Favorite Thing to do Away From Baseball: Hunting/fishing

Favorite road city: Chicago

Favorite road ballpark: AT & T Park Favorite TV Show: That 70's Show

in 57 games...Was also announced as a Golden Spikes Award semifinalist in 2014 and was named a finalist for the Gregg Olson Award, recognizing college baseball's breakout player of the year... Was named a second-team NCAA All-American and a Collegiate Baseball Newspaper Louisville Slugger third-team All-American in 2014...Batted .314 with 14 home runs and 103 RBI in 157 games during his three seasons at Fresno State...Hit .325 in 41 games with the Orleans Firebirds in the 2013 Cape Cod League... His great uncle, Al Luplow, spent seven seasons in the Majors (1961-1967) and played in 481 games for Cleveland from 1961-65.

LUPLOW'S CAREER GAME HIGHS

HITS: 3, two times, last June 5, 2019 vs. Minnesota; RUNS: 3, Sept. 28, 2019 at Washington; DOUBLES: 2, two times, Aug. 4, 2019 vs. LA Angels; HR: 2, four times, last Sept. 28, 2019 at Washington; RBI: 3, five times, last Sept. 10, 2019 at Los Angeles-AL; SB: 1, several; WALKS: 3, Sept. 24, 2019 at Chicago-AL; HITTING STREAK: 6 games, June 14-21, 2019; GRAND SLAMS: n/a; LEAD-OFF HR: n/a; "WALK-OFF" HR: Sept. 23, 2020 vs. CWS (Gonzalez); PINCH-HIT HR: n/a.



PHIL MATON

22

Age: 28, born March 25, 1993 in Paducah, KY

Position: Pitcher Height: 6-2

@PhilMaton7 pmaton7

ODDONENTO

Resides: Chatham. IL Bats: R Throws: R ML Service: 3 + 047

Weight: 206

ED UD

ЦΒ DD SO MD DK

Pronunciation: \MAY-tohn\

Contract Status: Signed thru 2021 (1 option remaining)

Acquired: July 12, 2019; Acquired by Cleveland from the San Diego Padres in exchange

for international bonus slot money.

CLUB Tri-City Ft. Wayne	W-L 4-2	1.38	G	GS	CG	SHO	S۱	ı ın		_						14/0	B1/	41/0	010	ODD.
Ft. Wayne		1.38				0110	٥١	IP	<u>H</u>	R	ER	HR	HB	BB	SO	WP	BK	AVG	SLG	OBP
•			23	0	0	0	6	32.2	23	6	5	0	0	5	58	1	0	.192	.225	.224
	1-1	1.42	8	0	0	0	1	12.2	14	3	2	0	0	1	19	1	0	.269	.346	.283
Lake Elsinore	3-2	1.91	25	0	0	0	9	33.0	17	9	7	2	0	8	47	3	0	.149	.281	.203
El Paso	1-0	1.50	5	0	0	0	1	6.0	1	1	1	1	0	2	12	0	0	.053	.211	.143
El Paso	1-1	2.84	23	0	0	0	13	25.1	22	10	8	1	0	8	31	1	0	.234	.319	.288
San Diego	3-2	4.19	46	0	0	0	1	43.0	41	23	20	10	1	14	46	0	0	.248	.467	.311
San Diego	0-2	4.37	45	0	0	0	0	47.1	50	25	23	3	2	23	55	4	0	.269	.403	.354
Lake Elsinore	0-0	0.00	1	0	0	0	0	1.0	2	0	0	0	0	1	2	0	0	.400	.600	.500
San Antonio	0-0	1.59	5	0	0	0	0	5.2	5	1	1	1	0	1	7	0	0	.227	.364	.261
El Paso	0-0	2.84	6	0	0	0	2	6.1	5	2	2	0	1	1	10	0	0	.200	.400	.259
San Diego	0-0	7.77	21	0	0	0	0	24.1	34	22	21	6	1	6	20	1	0	.321	.585	.363
El Paso	2-1	2.89	13	0	0	0	2	18.2	17	6	6	2	2	6	30	0	0	.250	.382	.325
Columbus	0-1	2.53	9	0	0	0	3	10.2	5	3	3	1	0	4	17	0	0	.143	.229	.231
CLEVELAND	0-0	2.92	9	0	0	0	0	12.1	4	5	4	1	1	6	13	2	0	.098	.220	.229
CLEVELAND	3-3	4.57	23	0	0	0	0	21.2	23	14	11	1	4	6	32	1	0	.267	.372	.344
_ge. Totals	12-8	2.07	118	0	0	0	37	152.0	111	41	35	8	3	37	233	6	0	.200	.300	.252
LAND TOTALS	3-3	3.97	32	0	0	0	0	34.0	27	19	15	2	5	12	45	3	0	.213	.323	.306
an League	3-3	3.97	32	0	0	0	0	34.0	27	19	15	2	5	12	45	3	0	.213	.323	.306
al League	3-4	5.02	112	0	0	0	1	114.2	125	70	64	19	4	43	121	5	0	.274	.468	.341
OTALS	6-7	4.78	144	0	0	0	1	148.2	152	89	79	21	9	55	166	8	0	.260	.437	.333
	El Paso El Paso San Diego San Diego Lake Elsinore San Antonio El Paso San Diego El Paso Columbus CLEVELAND CLEVELAND LEVELAND LAND TOTALS an League	El Paso 1-0 El Paso 1-1 San Diego 3-2 San Diego 0-2 Lake Elsinore 0-0 San Antonio 0-0 El Paso 0-0 San Diego 0-0 El Paso 2-1 Columbus 0-1 CLEVELAND 0-0 CLEVELAND 0-0 CLEVELAND 3-3 an League 3-3 al League 3-4	El Paso 1-0 1.50 El Paso 1-1 2.84 San Diego 0-2 4.19 San Diego 0-2 4.37 Lake Elsinore 0-0 0.00 San Antonio 0-0 1.59 El Paso 0-0 7.77 El Paso 2-1 2.89 Columbus 0-1 2.53 CLEVELAND 0-0 2.92 CLEVELAND 3-3 4.57 LAND TOTALS 3-3 3.97 an League 3-3 3.97 al League 3-4 5.02	El Paso 1-0 1.50 5 El Paso 1-1 2.84 23 San Diego 3-2 4.19 46 San Diego 0-2 4.37 45 Lake Elsinore 0-0 0.00 1 San Antonio 0-0 1.59 5 El Paso 0-0 2.84 6 San Diego 0-0 7.77 21 El Paso 2-1 2.89 13 Columbus 0-1 2.53 9 CLEVELAND 0-0 2.92 9 CLEVELAND 3-3 4.57 23 ger. Totals 12-8 2.07 118 LAND TOTALS 3-3 3.97 32 al League 3-3 3.97 32 al League 3-4 5.02 112	El Paso 1-0 1.50 5 0 El Paso 1-1 2.84 23 0 San Diego 3-2 4.19 46 0 San Diego 0-2 4.37 45 0 Lake Elsinore 0-0 0.00 1 0 San Antonio 0-0 1.59 5 0 El Paso 0-0 2.84 6 0 San Diego 0-0 7.77 21 0 El Paso 2-1 2.89 13 0 Columbus 0-1 2.53 9 0 CLEVELAND 0-0 2.92 9 0 CLEVELAND 3-3 4.57 23 0 LAND TOTALS 3-3 3.97 32 0 an League 3-4 5.02 112 0	El Paso 1-0 1.50 5 0 0 0 El Paso 1-1 2.84 23 0 0 0 San Diego 3-2 4.19 46 0 0 0 San Diego 0-2 4.37 45 0 0 0 Lake Elsinore 0-0 0.00 1 59 5 0 0 El Paso 0-0 2.84 6 0 0 0 San Diego 0-0 7.77 21 0 0 El Paso 2-1 2.89 13 0 0 0 Columbus 0-1 2.53 9 0 0 0 CLEVELAND 0-0 2.92 9 0 0 0 CLEVELAND 0-0 2.92 9 0 0 0 CLEVELAND 3-3 4.57 23 0 0 0 CLEVELAND 3-3 3.97 32 0 0 an League 3-3 3.97 32 0 0 0 an League 3-4 5.02 112 0 0	El Paso 1-0 1.50 5 0 0 0 0 El Paso 1-1 2.84 23 0 0 0 0 San Diego 3-2 4.19 46 0 0 0 0 Lake Elsinore 0-0 0.00 1.59 5 0 0 0 0 San Diego 0-2 4.37 45 0 0 0 0 San Diego 0-0 1.59 5 0 0 0 0 El Paso 0-0 2.84 6 0 0 0 0 San Diego 0-0 7.77 21 0 0 0 0 El Paso 2-1 2.89 13 0 0 0 0 CleveLAND 0-0 2.92 9 0 0 0 0 CLEVELAND 0-0 2.92 9 0 0 0 0 CLEVELAND 3-3 4.57 23 0 0 0 0 CLAND TOTALS 3-3 3.97 32 0 0 0 0 an League 3-3 3.97 32 0 0 0 0 an League 3-4 5.02 112 0 0 0	El Paso 1-0 1.50 5 0 0 0 1 El Paso 1-1 2.84 23 0 0 0 13 San Diego 3-2 4.19 46 0 0 0 1 San Diego 0-2 4.37 45 0 0 0 0 Lake Elsinore 0-0 0.00 1 0 0 0 0 El Paso 0-0 1.59 5 0 0 0 2 San Diego 0-0 7.77 21 0 0 0 0 El Paso 2-1 2.89 13 0 0 0 2 Columbus 0-1 2.53 9 0 0 0 0 CLEVELAND 0-0 2.92 9 0 0 0 0 CLEVELAND 3-3 4.57 23 0 0 0 0 <	El Paso 1-0 1.50 5 0 0 0 1 6.0 El Paso 1-1 2.84 23 0 0 0 13 25.1 San Diego 3-2 4.19 46 0 0 0 0 1 43.0 San Diego 0-2 4.37 45 0 0 0 0 0 47.1 Lake Elsinore 0-0 0.00 1 0 0 0 0 0 0 5.2 El Paso 0-0 2.84 6 0 0 0 0 0 5.2 El Paso 0-0 2.84 6 0 0 0 0 0 5.2 El Paso 0-0 7.77 21 0 0 0 0 24.1 El Paso 2-1 2.89 13 0 0 0 2 2 6.1 San Diego 0-0 7.77 21 0 0 0 0 24.1 El Paso 2-1 2.89 13 0 0 0 2 2 18.2 Columbus 0-1 2.53 9 0 0 0 0 3 10.2 CLEVELAND 0-0 2.92 9 0 0 0 0 12.1 CLEVELAND 3-3 4.57 23 0 0 0 0 12.1 CLEVELAND 3-3 4.57 23 0 0 0 0 37 152.0 LAND TOTALS 3-3 3.97 32 0 0 0 0 34.0 an League 3-3 3.97 32 0 0 0 0 34.0 an League 3-4 5.02 112 0 0 0 1 114.2	El Paso 1-0 1.50 5 0 0 0 1 6.0 1 El Paso 1-1 2.84 23 0 0 0 13 25.1 22 San Diego 3-2 4.19 46 0 0 0 1 43.0 41 San Diego 0-2 4.37 45 0 0 0 0 47.1 50 Lake Elsinore 0-0 0.00 1 0 0 0 0 0 1 2 San Antonio 0-0 1.59 5 0 0 0 0 5.2 5 El Paso 0-0 2.84 6 0 0 0 2 26.1 5 San Diego 0-0 7.77 21 0 0 0 2 21.2 13 4 17 2 0 0 0 2 18.2 17 17 2 0 <td>El Paso 1-0 1.50 5 0 0 0 1 6.0 1 1 El Paso 1-1 2.84 23 0 0 0 0 13 25.1 22 10 San Diego 3-2 4.19 46 0 0 0 0 1 43.0 41 23 San Diego 0-2 4.37 45 0 0 0 0 0 47.1 50 25 Lake Elsinore 0-0 0.00 1 0 0 0 0 1.0 2 0 San Antonio 0-0 1.59 5 0 0 0 0 5.2 5 1 El Paso 0-0 2.84 6 0 0 0 0 2 2 6.1 5 2 San Diego 0-0 7.77 21 0 0 0 0 2.41 34 22 El Paso 2-1 2.89 13 0 0 0 2 2 18.2 17 6 Columbus 0-1 2.53 9 0 0 0 0 2 18.2 17 6 Columbus 0-1 2.53 9 0 0 0 0 2 18.2 17 6 CLEVELAND 0-0 2.92 9 0 0 0 0 12.1 4 5 CLEVELAND 3-3 4.57 23 0 0 0 0 21.2 23 14 LAND TOTALS 3-3 3.97 32 0 0 0 0 34.0 27 19 an League 3-3 3.97 32 0 0 0 0 3.40 27 19 an League 3-4 5.02 112 0 0 0 1 114.2 125 70</td> <td>El Paso 1-0 1.50 5 0 0 0 1 6.0 1 1 1 8 1 El Paso 1-1 2.84 23 0 0 0 0 13 25.1 22 10 8 San Diego 3-2 4.19 46 0 0 0 0 1 43.0 41 23 20 San Diego 0-2 4.37 45 0 0 0 0 0 47.1 50 25 23 Lake Elsinore 0-0 0.00 1 0 0 0 0 1.0 2 0 0 0 0 5.2 5 1 1 1 El Paso 0-0 1.59 5 0 0 0 0 0 5.2 5 1 1 2 0 0 0 San Diego 0-0 2.84 6 0 0 0 0 2 6.1 5 2 2 San Diego 0-0 7.77 21 0 0 0 0 2 6.1 5 2 2 San Diego 0-0 7.77 21 0 0 0 0 2 4.1 34 22 21 El Paso 2-1 2.89 13 0 0 0 0 2 18.2 17 6 6 Columbus 0-1 2.53 9 0 0 0 0 2 18.2 17 6 6 Columbus 0-1 2.53 9 0 0 0 0 3 10.2 5 3 3 3 CLEVELAND 0-0 2.92 9 0 0 0 0 0 12.1 4 5 4 CLEVELAND 3-3 4.57 23 0 0 0 0 0 12.1 4 5 4 CLEVELAND 3-3 4.57 23 0 0 0 0 37 152.0 111 41 3 1 1 1 1 1 1 1 1 1 1 1 1 1 1 1</td> <td>El Paso 1-0 1.50 5 0 0 0 1 6.0 1 1 1 1 1 1 El Paso 1-1 2.84 23 0 0 0 0 13 25.1 22 10 8 1 San Diego 3-2 4.19 46 0 0 0 0 1 4.30 41 23 20 10 San Diego 0-2 4.37 45 0 0 0 0 0 1 4.10 50 25 23 3 Lake Elsinore 0-0 0.00 1 0 0 0 0 1.0 2 0 0 0 0 San Diego 0-2 8.84 6 0 0 0 0 0 0 5.2 5 1 1 1 1 El Paso 0-0 2.84 6 0 0 0 0 0 5.2 6.1 5 2 2 0 0 0 San Diego 0-0 7.77 21 0 0 0 0 2 6.1 5 2 2 2 0 6 San Diego 0-0 7.77 21 0 0 0 0 2 6.1 5 2 2 2 1 6 El Paso 0-0 2.89 13 0 0 0 0 2 4.1 34 22 21 6 El Paso 0-1 2.53 9 0 0 0 0 2 18.2 17 6 6 2 Columbus 0-1 2.53 9 0 0 0 0 3 10.2 5 3 3 3 1 CLEVELAND 0-0 2.92 9 0 0 0 0 0 12.1 4 5 4 5 4 1 CLEVELAND 0-0 2.92 9 0 0 0 0 0 12.1 4 5 4 5 4 1 CLEVELAND 3-3 4.57 23 0 0 0 0 0 37 152.0 111 41 35 8 LAND TOTALS 3-3 3.97 32 0 0 0 0 3 34.0 27 19 15 2 an League 3-3 3.97 32 0 0 0 0 1 114.2 125 70 64 19</td> <td>El Paso 1-0 1.50 5 0 0 0 1 6.0 1 1 1 1 1 0 0 El Paso 1-1 2.84 23 0 0 0 0 13 25.1 22 10 8 1 0 5 an Diego 3-2 4.19 46 0 0 0 0 1 43.0 41 23 20 10 1 5 an Diego 0-2 4.37 45 0 0 0 0 0 1.0 2 0 2 5 23 3 2 Lake Elsinore 0-0 0.00 1 0 0 0 0 0 1.0 2 0 0 0 0 0 0 0 0 0 0 0 0 0 0 0 0 0 0</td> <td>El Paso 1-0 1.50 5 0 0 0 1 6.0 1 1 1 1 1 0 2 2 El Paso 1-1 2.84 23 0 0 0 1 3 25.1 22 10 8 1 0 8 San Diego 3-2 4.19 46 0 0 0 0 1 43.0 41 23 20 10 1 14 San Diego 0-2 4.37 45 0 0 0 0 0 1.0 47.1 50 25 23 3 2 23 Lake Elsinore 0-0 0.00 1 0 0 0 0 1.0 2 0 0 0 0 0 1 1 14 San Diego 0-0 1.59 5 0 0 0 0 0 5.2 5 1 1 1 0 1 1 1 1 1 1 1 1 1 1 1 1 1 1 1</td> <td>El Paso 1-0 1.50 5 0 0 0 1 6.0 1 1 1 1 1 0 2 12 El Paso 1-1 2.84 23 0 0 0 1 3 25.1 22 10 8 1 0 8 31 San Diego 3-2 4.19 46 0 0 0 0 47.1 50 25 23 3 2 23 55 Lake Elsinore 0-0 0.00 1 0 0 0 0 1.0 2 0 0 0 0 1 0 1 1 1 1 1 0 1 1 1 4 46 San Diego 0-0 0.00 1 0 0 0 0 0 1.0 2 0 0 0 0 0 1 0 1 1 1 1 1 1 0 1 1 1 4 65 San Antonio 0-0 1.59 5 0 0 0 0 0 1.0 5.2 5 1 1 1 0 0 1 1 1 1 1 1 1 1 1 1 1 1 1 1</td> <td>El Paso 1-0 1.50 5 0 0 0 0 1 6.0 1 1 1 1 1 0 2 12 12 0 El Paso 1-1 2.84 23 0 0 0 0 13 25.1 22 10 8 1 0 8 31 1 1 San Diego 3-2 4.19 46 0 0 0 0 1 4.30 41 23 20 10 1 1 14 46 0 San Diego 0-2 4.37 45 0 0 0 0 0 47.1 50 25 23 3 2 2 3 55 4 Lake Elsinore 0-0 0.00 1 0 0 0 0 0 1.0 2 0 0 0 0 0 0 0 1 1 1 1 1 1 0 1 2 0 San Diego 0-2 8.48 6 0 0 0 0 0 5.2 5 1 1 1 1 0 1 1 7 0 1 2 0 San Diego 0-0 7.77 21 0 0 0 0 5.2 61 5 1 1 1 0 0 1 1 10 0 0 San Diego 0-0 7.77 21 0 0 0 0 2 61 5 2 2 0 0 0 1 1 1 0 0 0 San Diego 0-0 7.77 21 0 0 0 0 2 18.2 17 6 6 2 2 2 6 30 0 0 Columbus 0-1 2.53 9 0 0 0 0 3 10.2 5 3 3 3 1 0 4 17 0 CLEVELAND 0-0 2.92 9 0 0 0 0 0 12.1 4 5 4 1 1 6 13 2 CLEVELAND 0-0 2.92 9 0 0 0 0 0 12.1 4 5 4 1 1 6 13 2 CLEVELAND 3-3 4.57 23 0 0 0 0 3 40 27 19 15 2 5 12 45 3 an League 3-3 3.97 32 0 0 0 0 3 34.0 27 19 15 2 5 12 45 3 3 an League 3-3 3.97 32 0 0 0 0 3 40 27 19 15 2 5 12 45 3</td> <td>El Paso 1-0 1.50 5 0 0 0 1 6.0 1 1 1 1 1 0 2 12 0 0 El Paso 1-1 2.84 23 0 0 0 13 25.1 22 10 8 1 0 8 31 1 0 8 31 1 0 8 San Diego 3-2 4.19 46 0 0 0 0 1 43.0 41 23 20 10 1 1 14 46 0 0 0 San Diego 0-2 4.37 45 0 0 0 0 0 47.1 50 25 23 3 2 2 3 55 4 0 Lake Elsinore 0-0 0.00 1 0 0 0 0 1.0 2 0 0 0 0 0 0 1 1 1 1 1 1 0 1 2 0 0 0 El Paso 0-0 1.59 5 0 0 0 0 0 5.2 5 1 1 1 1 0 1 1 7 0 0 El Paso 0-0 2.84 6 0 0 0 0 2 6.1 5 2 2 0 0 1 1 1 1 0 0 0 0 El Paso 0-0 7.77 21 0 0 0 2 6.1 5 2 2 2 0 1 1 1 1 0 0 0 0 El Paso 0-1 2.89 13 0 0 0 0 2 41.1 34 22 21 6 1 6 2 0 1 1 0 0 0 San Diego 0-0 7.77 21 0 0 0 0 2 41.2 13 4 22 21 6 1 6 2 0 1 0 0 0 Clevelando 0-1 2.53 9 0 0 0 0 3 10.2 5 3 3 3 1 0 4 17 0 0 0 Clevelando 0-0 2.92 9 0 0 0 0 0 12.1 4 5 4 1 1 6 13 2 0 CLEVELAND 0-0 2.92 9 0 0 0 0 0 12.1 4 5 4 1 1 4 6 13 2 0 CLEVELAND 3-3 4.57 23 0 0 0 0 37 152.0 111 41 35 8 3 37 233 6 0 LAND TOTALS 3-3 3.97 32 0 0 0 0 34.0 27 19 15 2 5 12 45 3 0 al League 3-3 3.97 32 0 0 0 0 3 34.0 27 19 15 2 5 12 45 3 0 al League 3-4 5.02 112 0 0 0 1 1 14.2 125 70 64 19 4 43 121 5 0</td> <td>El Paso 1-0 1.50 5 0 0 0 0 1 6.0 1 1 1 1 1 1 0 2 12 12 0 0 0.053 El Paso 1-1 2.84 23 0 0 0 0 13 25.1 22 10 8 1 0 0 8 31 1 0 2.34 San Diego 3-2 4.19 46 0 0 0 0 1 43.0 41 23 20 10 1 1 14 46 0 0 2.48 San Diego 0-2 4.37 45 0 0 0 0 0 1.0 1 50 25 23 3 2 23 55 4 0 2.69 Lake Elsinore 0-0 0.00 1 0 0 0 0 1.0 2 0 0 0 0 0 1 2 0 0 0 0 1 2 0 0 0 0 1 2 0 0 0 0</td> <td>El Paso 1-0 1.50 5 0 0 0 1 6.0 1 1 1 1 1 0 0 2 12 0 0 0.053 .211 El Paso 1-1 2.84 23 0 0 0 0 13 25.1 22 10 8 1 1 0 8 31 1 0 .234 .319 San Diego 3-2 4.19 46 0 0 0 0 47.1 50 25 23 3 2 23 55 4 0 .269 .403 Lake Elsinore 0-0 0.00 1 0 0 0 0 1.0 2 0 0 0 0 1.0 2 0 0 0 1 1 2 0 0 0 0 .248 .467 San Diego 0-2 4.37 45 0 0 0 0 0 0 1.0 2 0 0 0 0 0 1 1 2 0 0 0 0 0 0 0 0 0 0</td>	El Paso 1-0 1.50 5 0 0 0 1 6.0 1 1 El Paso 1-1 2.84 23 0 0 0 0 13 25.1 22 10 San Diego 3-2 4.19 46 0 0 0 0 1 43.0 41 23 San Diego 0-2 4.37 45 0 0 0 0 0 47.1 50 25 Lake Elsinore 0-0 0.00 1 0 0 0 0 1.0 2 0 San Antonio 0-0 1.59 5 0 0 0 0 5.2 5 1 El Paso 0-0 2.84 6 0 0 0 0 2 2 6.1 5 2 San Diego 0-0 7.77 21 0 0 0 0 2.41 34 22 El Paso 2-1 2.89 13 0 0 0 2 2 18.2 17 6 Columbus 0-1 2.53 9 0 0 0 0 2 18.2 17 6 Columbus 0-1 2.53 9 0 0 0 0 2 18.2 17 6 CLEVELAND 0-0 2.92 9 0 0 0 0 12.1 4 5 CLEVELAND 3-3 4.57 23 0 0 0 0 21.2 23 14 LAND TOTALS 3-3 3.97 32 0 0 0 0 34.0 27 19 an League 3-3 3.97 32 0 0 0 0 3.40 27 19 an League 3-4 5.02 112 0 0 0 1 114.2 125 70	El Paso 1-0 1.50 5 0 0 0 1 6.0 1 1 1 8 1 El Paso 1-1 2.84 23 0 0 0 0 13 25.1 22 10 8 San Diego 3-2 4.19 46 0 0 0 0 1 43.0 41 23 20 San Diego 0-2 4.37 45 0 0 0 0 0 47.1 50 25 23 Lake Elsinore 0-0 0.00 1 0 0 0 0 1.0 2 0 0 0 0 5.2 5 1 1 1 El Paso 0-0 1.59 5 0 0 0 0 0 5.2 5 1 1 2 0 0 0 San Diego 0-0 2.84 6 0 0 0 0 2 6.1 5 2 2 San Diego 0-0 7.77 21 0 0 0 0 2 6.1 5 2 2 San Diego 0-0 7.77 21 0 0 0 0 2 4.1 34 22 21 El Paso 2-1 2.89 13 0 0 0 0 2 18.2 17 6 6 Columbus 0-1 2.53 9 0 0 0 0 2 18.2 17 6 6 Columbus 0-1 2.53 9 0 0 0 0 3 10.2 5 3 3 3 CLEVELAND 0-0 2.92 9 0 0 0 0 0 12.1 4 5 4 CLEVELAND 3-3 4.57 23 0 0 0 0 0 12.1 4 5 4 CLEVELAND 3-3 4.57 23 0 0 0 0 37 152.0 111 41 3 1 1 1 1 1 1 1 1 1 1 1 1 1 1 1	El Paso 1-0 1.50 5 0 0 0 1 6.0 1 1 1 1 1 1 El Paso 1-1 2.84 23 0 0 0 0 13 25.1 22 10 8 1 San Diego 3-2 4.19 46 0 0 0 0 1 4.30 41 23 20 10 San Diego 0-2 4.37 45 0 0 0 0 0 1 4.10 50 25 23 3 Lake Elsinore 0-0 0.00 1 0 0 0 0 1.0 2 0 0 0 0 San Diego 0-2 8.84 6 0 0 0 0 0 0 5.2 5 1 1 1 1 El Paso 0-0 2.84 6 0 0 0 0 0 5.2 6.1 5 2 2 0 0 0 San Diego 0-0 7.77 21 0 0 0 0 2 6.1 5 2 2 2 0 6 San Diego 0-0 7.77 21 0 0 0 0 2 6.1 5 2 2 2 1 6 El Paso 0-0 2.89 13 0 0 0 0 2 4.1 34 22 21 6 El Paso 0-1 2.53 9 0 0 0 0 2 18.2 17 6 6 2 Columbus 0-1 2.53 9 0 0 0 0 3 10.2 5 3 3 3 1 CLEVELAND 0-0 2.92 9 0 0 0 0 0 12.1 4 5 4 5 4 1 CLEVELAND 0-0 2.92 9 0 0 0 0 0 12.1 4 5 4 5 4 1 CLEVELAND 3-3 4.57 23 0 0 0 0 0 37 152.0 111 41 35 8 LAND TOTALS 3-3 3.97 32 0 0 0 0 3 34.0 27 19 15 2 an League 3-3 3.97 32 0 0 0 0 1 114.2 125 70 64 19	El Paso 1-0 1.50 5 0 0 0 1 6.0 1 1 1 1 1 0 0 El Paso 1-1 2.84 23 0 0 0 0 13 25.1 22 10 8 1 0 5 an Diego 3-2 4.19 46 0 0 0 0 1 43.0 41 23 20 10 1 5 an Diego 0-2 4.37 45 0 0 0 0 0 1.0 2 0 2 5 23 3 2 Lake Elsinore 0-0 0.00 1 0 0 0 0 0 1.0 2 0 0 0 0 0 0 0 0 0 0 0 0 0 0 0 0 0 0	El Paso 1-0 1.50 5 0 0 0 1 6.0 1 1 1 1 1 0 2 2 El Paso 1-1 2.84 23 0 0 0 1 3 25.1 22 10 8 1 0 8 San Diego 3-2 4.19 46 0 0 0 0 1 43.0 41 23 20 10 1 14 San Diego 0-2 4.37 45 0 0 0 0 0 1.0 47.1 50 25 23 3 2 23 Lake Elsinore 0-0 0.00 1 0 0 0 0 1.0 2 0 0 0 0 0 1 1 14 San Diego 0-0 1.59 5 0 0 0 0 0 5.2 5 1 1 1 0 1 1 1 1 1 1 1 1 1 1 1 1 1 1 1	El Paso 1-0 1.50 5 0 0 0 1 6.0 1 1 1 1 1 0 2 12 El Paso 1-1 2.84 23 0 0 0 1 3 25.1 22 10 8 1 0 8 31 San Diego 3-2 4.19 46 0 0 0 0 47.1 50 25 23 3 2 23 55 Lake Elsinore 0-0 0.00 1 0 0 0 0 1.0 2 0 0 0 0 1 0 1 1 1 1 1 0 1 1 1 4 46 San Diego 0-0 0.00 1 0 0 0 0 0 1.0 2 0 0 0 0 0 1 0 1 1 1 1 1 1 0 1 1 1 4 65 San Antonio 0-0 1.59 5 0 0 0 0 0 1.0 5.2 5 1 1 1 0 0 1 1 1 1 1 1 1 1 1 1 1 1 1 1	El Paso 1-0 1.50 5 0 0 0 0 1 6.0 1 1 1 1 1 0 2 12 12 0 El Paso 1-1 2.84 23 0 0 0 0 13 25.1 22 10 8 1 0 8 31 1 1 San Diego 3-2 4.19 46 0 0 0 0 1 4.30 41 23 20 10 1 1 14 46 0 San Diego 0-2 4.37 45 0 0 0 0 0 47.1 50 25 23 3 2 2 3 55 4 Lake Elsinore 0-0 0.00 1 0 0 0 0 0 1.0 2 0 0 0 0 0 0 0 1 1 1 1 1 1 0 1 2 0 San Diego 0-2 8.48 6 0 0 0 0 0 5.2 5 1 1 1 1 0 1 1 7 0 1 2 0 San Diego 0-0 7.77 21 0 0 0 0 5.2 61 5 1 1 1 0 0 1 1 10 0 0 San Diego 0-0 7.77 21 0 0 0 0 2 61 5 2 2 0 0 0 1 1 1 0 0 0 San Diego 0-0 7.77 21 0 0 0 0 2 18.2 17 6 6 2 2 2 6 30 0 0 Columbus 0-1 2.53 9 0 0 0 0 3 10.2 5 3 3 3 1 0 4 17 0 CLEVELAND 0-0 2.92 9 0 0 0 0 0 12.1 4 5 4 1 1 6 13 2 CLEVELAND 0-0 2.92 9 0 0 0 0 0 12.1 4 5 4 1 1 6 13 2 CLEVELAND 3-3 4.57 23 0 0 0 0 3 40 27 19 15 2 5 12 45 3 an League 3-3 3.97 32 0 0 0 0 3 34.0 27 19 15 2 5 12 45 3 3 an League 3-3 3.97 32 0 0 0 0 3 40 27 19 15 2 5 12 45 3	El Paso 1-0 1.50 5 0 0 0 1 6.0 1 1 1 1 1 0 2 12 0 0 El Paso 1-1 2.84 23 0 0 0 13 25.1 22 10 8 1 0 8 31 1 0 8 31 1 0 8 San Diego 3-2 4.19 46 0 0 0 0 1 43.0 41 23 20 10 1 1 14 46 0 0 0 San Diego 0-2 4.37 45 0 0 0 0 0 47.1 50 25 23 3 2 2 3 55 4 0 Lake Elsinore 0-0 0.00 1 0 0 0 0 1.0 2 0 0 0 0 0 0 1 1 1 1 1 1 0 1 2 0 0 0 El Paso 0-0 1.59 5 0 0 0 0 0 5.2 5 1 1 1 1 0 1 1 7 0 0 El Paso 0-0 2.84 6 0 0 0 0 2 6.1 5 2 2 0 0 1 1 1 1 0 0 0 0 El Paso 0-0 7.77 21 0 0 0 2 6.1 5 2 2 2 0 1 1 1 1 0 0 0 0 El Paso 0-1 2.89 13 0 0 0 0 2 41.1 34 22 21 6 1 6 2 0 1 1 0 0 0 San Diego 0-0 7.77 21 0 0 0 0 2 41.2 13 4 22 21 6 1 6 2 0 1 0 0 0 Clevelando 0-1 2.53 9 0 0 0 0 3 10.2 5 3 3 3 1 0 4 17 0 0 0 Clevelando 0-0 2.92 9 0 0 0 0 0 12.1 4 5 4 1 1 6 13 2 0 CLEVELAND 0-0 2.92 9 0 0 0 0 0 12.1 4 5 4 1 1 4 6 13 2 0 CLEVELAND 3-3 4.57 23 0 0 0 0 37 152.0 111 41 35 8 3 37 233 6 0 LAND TOTALS 3-3 3.97 32 0 0 0 0 34.0 27 19 15 2 5 12 45 3 0 al League 3-3 3.97 32 0 0 0 0 3 34.0 27 19 15 2 5 12 45 3 0 al League 3-4 5.02 112 0 0 0 1 1 14.2 125 70 64 19 4 43 121 5 0	El Paso 1-0 1.50 5 0 0 0 0 1 6.0 1 1 1 1 1 1 0 2 12 12 0 0 0.053 El Paso 1-1 2.84 23 0 0 0 0 13 25.1 22 10 8 1 0 0 8 31 1 0 2.34 San Diego 3-2 4.19 46 0 0 0 0 1 43.0 41 23 20 10 1 1 14 46 0 0 2.48 San Diego 0-2 4.37 45 0 0 0 0 0 1.0 1 50 25 23 3 2 23 55 4 0 2.69 Lake Elsinore 0-0 0.00 1 0 0 0 0 1.0 2 0 0 0 0 0 1 2 0 0 0 0 1 2 0 0 0 0 1 2 0 0 0 0	El Paso 1-0 1.50 5 0 0 0 1 6.0 1 1 1 1 1 0 0 2 12 0 0 0.053 .211 El Paso 1-1 2.84 23 0 0 0 0 13 25.1 22 10 8 1 1 0 8 31 1 0 .234 .319 San Diego 3-2 4.19 46 0 0 0 0 47.1 50 25 23 3 2 23 55 4 0 .269 .403 Lake Elsinore 0-0 0.00 1 0 0 0 0 1.0 2 0 0 0 0 1.0 2 0 0 0 1 1 2 0 0 0 0 .248 .467 San Diego 0-2 4.37 45 0 0 0 0 0 0 1.0 2 0 0 0 0 0 1 1 2 0 0 0 0 0 0 0 0 0 0

CAREER TRANSACTIONS

2015 Selected by the San Diego Padres in the 20th round (597th overall) of June draft. Signed, 6/13.

G C

- 2018 DL-right lat strain, 5/13-6/20...rehab A Lake Elsinore, 6/5, and AA San Antonio, 6/8-17.
- 2019 Traded by the San Diego Padres to Cleveland for international bonus slot money, 7/12.

POSTSEASON PITCHING RECORD

CC SHO SV

IEAR	CLUB		44-F	ENA	<u> </u>	<u> </u>	<u> </u>	SHU	٥v	<u>IF</u>	_п_		EN	пп	пр	DD	30	VVF	DI
2020	CLE (A	LWC vNYY) 0-0	2.70	2	0	0	0	0	3.1	1	1	1	0	0	1	1	0	1
						F	IFI DI	NG F	Y PC	SITIO	N								
			2020)						, 0, , , , 0	•			CA	REER				
PCT	G	PO	A	E	TC	DP				PC1	Г	G	Р	0	A	Е	TC		DP
1.000	23	1	2	0	3	0		Pitch	er	.958	3	144	1	2	11	1	24		0
							PITC	HER	S HIT	TING									
			2020)										CA	REER				
AVG		AB	Н		HR		RBI			AVG	3	Α	В		Н	HR	1	R	BI
-		-	-		-		-			.250		4	4		1				1

2020 SEASON HIGHLIGHTS

W/I

EDA

VEAD CITIE

◆ Spent his first full season at the Major League level, averaging 13.3 strikeouts per 9.0 IP for the year...Finished third on the staff with 4 holds, all recorded after August 30...Recorded his best work over his first 12 appearances, posting an ERA of 0.73 thru games of Sept. 2 (12.1IP, 9H, 1R/ER, 17SO)...Struggled over his last 11 outings, recording an ERA of 9.64 to finish out the campaign (9.1IP, 14H, 10ER, 15SO)....Led the staff with 12 appearances in September...Posted four outings of at least 1.1 IP...Allowed only 1 home run on the year and did not yield a homer to a right-handed hitter...Batters hit .455 (10-for-22) off him with RISP...Pitched in both games of the Wild Card Series vs. New York-AL, posted 1.1 scoreless IP in game 1 and allowed 1 run in 2.0 IP in the second game, allowing just 1 hit over the 2 games (3.1IP).

PRO CAREER

- ◆ 2019 Acquired by Cleveland from San Diego on 7/12 and spent the last six weeks of the Major League season in the Cleveland bullpen after his final recall of 8/15...Was on San Diego's Opening Day roster and overall spent five stints with the Padres...Around his stints with the Padres he posted a 2.89 ERA in 13 relief outings in AAA El Paso (18.2IP, 17H, 6ER, 6BB, 30SO)...Following the 7/12 trade, his option was transferred to AAA Columbus...Was recalled three times by Cleveland (8/2-4; 8/7; 8/15-remainder) and around his tenure with Cleveland posted a 2.53 ERA in nine relief outings with the Clippers (3ER/10.2IP, .143 avg)...Currently owns a career Minor League ERA of 2.07 (152.0IP, 111H, 35ER, 233SO, .200 avg, 13.8 SO per 9.0IP)...His 3.0-inning outing of July 2 with San Diego vs. SF equaled a career-longest outing.
- ◆ 2018 Spent most of the season with SD, making 45 relief appearances out of the SD bullpen...Began the season with EI Paso (AAA) but did not make an appearance before being recalled by SD on 4/4...Fanned a career-high five batters and worked a career-high 2.2 innings on 4/11 at COL....Placed on the 10-day DL on 5/13 with a right lat strain...Reinstated on 6/21...Made two appearances for SD before being optioned to AAA on 6/24...Recalled by SD on 7/9, remaining with the big-league club for the rest of the season...Prior to the All-Star break, owned a 2.49 ERA (6 ER, 21.2 IP) in 20 appearances with no HR...Following the All-Star break, had a 5.96 ERA (17 ER, 25.2 IP) in 25 games, allowing three HR...Nicknamed "Spin Rate" on the back of his jersey for Players' Weekend, led SD with an average spin rate of 2,634 revolutions per minute (min. 200 pitches thrown).
- 2017 Split the season between El Paso (AAA) and SD, making his ML debut on 6/11 vs. KC and becoming the first player selected by the Padres in the 2015 Draft to make the big leagues...At the time of his call-up to the big-league squad on 6/11, he ranked tied for the Pacific Coast League lead with 13 saves in 13 opportunities and pitched to a 2.84 ERA (8 ER, 25.1 IP) with 31 SO against nine BB...Tossed a perfect eighth inning against the heart of the Royals' order on 6/11 in the seven-pitch big league debut...Began his ML career with an 8.1-scoreless inning streak in his first 10 relief appearances from 6/11-30 with 11 SO against no walks and limiting opposing hitters to .167 overage...During the scoreless streak, earned his first ML save on 6/17 at MIL and his first ML win on 6/21 at CHC.
- ◆ 2016 Splitthe season between Fort Wayne (A), Lake Elsinore (A) and El Paso (AAA), pitching to a combined 5-3 record with a 1.74 ERA (10 ER, 52.2 IP) and 78 SO against 11 BB while limiting opponents to a .173 batting average in 38 relief appearances...Missed some time with FW while on the seven-day DL from 4/9-5/10 with a left oblique strain.
- 2015 Made his professional debut with Tri-City (A), pitching to a 4-2 record with a 1.38 ERA (5 ER, 32.2 IP) and 58 SO to five BB while limiting opponents to a .192 batting average in 23 relief appearances... Named to the Northwest League Short-Season All-Star Team by Baseball America.

MATON'S FAVORITES

Favorite Movie: Top Gun

Favorite School Subject: Any science

Favorite Team(s) Growing Up: St. Louis Cardinals

Persons Who Has Most Influenced: Parents

Favorite Road City: Seattle

Favorite Road Stadium: Yankee Stadium

Favorite TV Show: Rick and Morty

PERSONAL/MISCELLANEOUS

Full name **PHILLIP LOUIS MATON** III...Has three brothers, Marc, who ran track and field at Southeast Missouri State, Nick, who is in the Phillies minor league system (7th rd pick, 2017), and Jake, who redshirted in 2019 at Coastal Carolina University due to elbow surgery...Attended Louisiana Tech University where he led Conference USA and LA Tech with 90 strikeouts on the season in his senior year...Ranked second-all time in LA Tech baseball history in strikeouts (324) while ranking in the top 10 in career wins (21) and appearances as a pitcher (67)...Named to the Second Team All-Conference by Conference USA in 2015...Named First Team All-Western Athletic Conference in 2013 by *CollegeSportsMadness.com* and the league's 10 coaches...Also during the 2013 season, led the WAC in strikeouts while ranking second in ERA...Ranked among the top 50 Division I pitchers in the country that same year...Attended Glenwood High School (IL) where he led the Titans to a state title and was named 3A Championship Player of that game...His hobbies include golfing and fishing.

MATON'S CAREER GAME HIGHS

BB's: 3, four times, last Aug. 25, 2019 vs. KC; K's: 5, April 11, 2018 at Colorado; LONGEST OUTING: 3.01P, two times, July 2, 2019 vs. SF; HR: 2, three times; LAST WIN: September 22, 2020 vs. Chicago-AL; LAST SAVE: June 17, 2017 @MIL; CONSECUTIVE SCORELESS APPS: 9.11P, April 5-25, 2018 (w/SD)



TRISTON MCKENZIE

Age: 23, born August 2, 1997 in Brooklyn, NY Resides: Loxahatchee, FL Position: Pitcher

Bats: R Throws: R

ML Service: 0 + 103

Heiaht: 6-5

Contract Status (options remaining): Signed thru 2021 (2)

Acquired: Selected by Cleveland in the 1st round (42nd overall) in the 2015 First-Year

Weight: 165

@T_eazy24

triston.mckenzie

Plaver Draft.

																			OP	PONE	NTS
YEAR	CLUB	W-L	ERA	G	GS	CG	SHO	SV	IP.	Н	R	ER	HR	HB	BB	SO	WP	BK	AVG	SLG	OBP
2015	CLE AZL	1-1	0.75	4	3	0	0	0	12.0	4	1	1	0	0	3	17	1	0	.100	.125	.163
2016	Lake County	2-2	3.18	6	6	0	0	0	34.0	27	12	12	2	1	6	49	3	0	.214	.325	.256
	Mahoning Valley	4-3	0.55	9	9	1	0	0	49.1	31	7	3	2	2	16	55	3	0	.180	.262	.258
2017	Lynchburg	*12-6	3.46	25	25	0	0	0	143.0	105	62	55	14	1	45	*186	7	1	.203	.322	.267
2018	Akron	7-4	2.68	16	16	0	0	0	90.2	63	31	27	8	4	28	87	5	0	.191	.316	.262
2019							IN.	JUR	ED - DI	D NO	PITC	Н									
2020	CLEVELAND	2-1	3.24	8	6	0	0	0	33.1	21	12	12	6	1	9	42	0	0	.179	.368	.244
	Lge. Totals	26-16	2.68	60	59	1	0	0	329.0	230	113	98	26	8	98	394	19	1	.194	.305	.260
CLEVE	ELAND TOTALS	2-1	3.24	8	6	0_	0	0	33.1	21	12	12	6	1_	9	42	0	0	.179	.368	.244
Ameri	can League	2-1	3.24	8	6	0	0	0	33.1	21	12	12	6	1	9	42	0	0	.179	.368	.244
Nation	nal League																				-
M.L. T	OTALS	2-1	3.24	8	6	0	0	0	33.1	21	12	12	6	1	9	42	0	0	.179	.368	.244

CAREER TRANSACTIONS

2015 Selected by Cleveland in the 1st round (42nd overall) of the June Draft.

POSTSEASON PITCHING RECORD

YEAR	CLUB	W-L	ERA	G	GS	CG	SHO	SV	IP	Н	R	ER	HR	HB	BB	SO	WP	<u>BK</u>
2020	CLE (ALWC vNYY)	0-0	10.80	1	0	0	0	0	1.2	1	2	2	1	0	2	2	0	0

FIELDING BY POSITION

			2020							C	AREER			
PCT	G	PO	Α	Е	TC	DP		PCT	G	PO	Α	Е	TC	DP
1 000	8	0	1	Λ	1	Λ	Pitcher	1 000	8	Λ	1	Λ	1	Λ

PITCHERS HITTING

		2020					CAREER		
AVG	AB	Н	HR	RBI	AVG	AB	Н	HR	RBI

2020 SEASON HIGHLIGHTS

- ◆ Triston made six impressive starts and appeared in eight games in 2020, his first taste of Major League action in in his sixth professional season...Did not appear in his first Major League camp in Spring Training and was optioned on March 9 and opened the campaign at the Alternate Training Site in in Lake County before his August 22 recall and debut.
- ◆ Earned 6-1 win on August 22 vs. Detroit, becoming first Cleveland pitcher - 8th overall in MLB (since 1893) - to have 10+ strikeouts/ allow 2-or-fewer hits in his MLB debut (Elias) - first since MIL's Freddy Peralta (5/13/18) and just the fourth since 2000...His 10 K's marked second-most in club history in an MLB debut, most since Luis Tiant's club record 11 on July 19, 1964 (G2, 9.0 IP) at Yankee Stadium...Did not allow a hit until the 4th (3.1IP)...First career SO came in the 1st inning against Miguel Cabrera...Final line: 6.0IP, 2H, 1R/ER, 1BB, 10SO.

CAREER SNAPSHOT

MILB.COM ORGANIZATION ALL-STAR

BASEBALL AMERICA HIGH CLASS A ALL-STAR

PITCHER OF THE YEAR

POST-SEASON ALL-STAR

FUTURES GAME SELECTION

MID-SEASON ALL-STAR

BASEBALL AMERICA SHORT-SEASON ALL-STAR

2016: Mahoning Valley (NYP)

- In second start on Aug. 28 at St. Louis, did not factor into decision of 14-2 Tribe victory; logged more pitches (84), but fewer innings (4.0IP, 3H, 2R-ER, HR, 3BB, 3SO) than his MLB debut...On Sept. 2 at KC, tossed 6.0 scoreless IP in 5-0 win, retiring first 10 he faced in game...Recorded at least 4.0 IP in all six starts, tossing a season-high 6.0 IP two times, and did not record an outing over his 92-pitch start on Sept. 8 vs. KC... Posted two scoreless relief outings of 2.0 IP on Sept. 23 vs. Chicago-AL and Sept. 26 vs. Pittsburgh (relief: 4.0IP, 1H, 0R, 0BB, 6 SO).
- As a starter he was 2-1 w/a 3.68 ERA in 6 starts (29.1IP, 20H, 12ER, 9BB, 36SO, .192 avg)... Overall on the year, Major League hitters hit .179 (21-for-117, 6 HR), right-handed hitters hit .143 (9-for-63) and lefties batted .222 (12-for-54)... Batters were 1-for-10 off him with RISP...Allowed a two-run home run to Gary Sánchez in the 6th inning of game 2 of the Wild Card Series vs. NYY in his first career postseason appearance (1.2IP, 1H, 2R/ER, 2BB, 2SO).

MOST SO IN CLEVELAND CLEVELAND DEBUT

 1964
 Luis Tiant
 11SO

 2020
 Triston McKenzie
 10SO

 1955
 Herb Score
 9SO

 1962
 Floyd Weaver
 8SO

 1910
 Fred Blanding
 8SO

MLB Ps (since 1893); 10+ SO 2-or-fewer hits allowed, MLB Debut

2020 Triston McKenzie 2018 Freddy Peralta 2008 Johnny Cueto 2002 Kazuhisa Ishii 1997 Steve Woodard 1965 Rudy May 1960 Juan Marichal 1915 Elmer Mays

PRO CAREER

- 2019 Did not pitch due to injury in 2019, suffering a strain of the right rotator cuff (subcapularis) during spring training... Was shutdown for eight weeks and upon returning from the injury over the summer, he suffered a right pectoral strain that effectively ended his campaign....Added to the 40-man roster on 11/20.
 2021 PUBLICATION CLUB
- 2018 Started the year on the 7-day DL with forearm soreness, made season debut with Akron, 6/7...Led RubberDucks starters in ERA...Named top prospect in Cleveland system by Baseball America, MLB Pipeline and Baseball Prospectus...Named Best Curveball in Farm System by Baseball America...Ranked as the No. 11 prospect in the Eastern League by Baseball America following the 2018 season.
- PROSPECT RANKINGS
 Baseball America 7th
 MLB.com (51) 2nd
 Baseball Prospectus 3rd
- ◆ 2017 Named Carolina League Pitcher of the Year in his age-19 season, as he paced the league in strikeouts (186), wins (12) and opponent batting average...186 strikeouts ranked 2nd in all of Minor League Baseball and struck out 10 or more batters on six occasions...Represented Cleveland at the 2017 MLB SiriusXM Futures Game and was named to the Carolina League's Mid-Season and Postseason All-Star teams.
- 2016 Named Baseball America's 2016 Short-Season Pitcher of the Year after going 6-5 with a 1.62 ERA over 15 starts between Mahoning Valley and Lake County...Recognized as third-best prospect and Best Curveball in organization entering 2017 by Baseball America.

McKENZIE FAVORITES

Favorite Group/Artist: Polo G / Hotboii
Favorite Athlete Growing Up: Derek Jeter

Favorite Team Growing Up: LA Lakers

Person Who Has Most Influenced You: My father (Stan)

Favorite Thing Away From Baseball: Listen to music

Favorite Road City: Chicago Favorite Road Stadium: Busch Stadium

Favorite TV Show: Breaking Bad

Favorite School Subject: Math

PERSONAL/MISCELLANEOUS

Full name **TRISTON ANDREW McKENZIE**...Signed by Juan Alvarez...2015 graduate of Royal Palm Beach High School (FL), recording a senior ERA of 0.79 (157 SO, 91.0 IP)...Was committed to play at Vanderbilt prior to signing with Cleveland...Was a 2015 *Perfect Game USA* first-team Preseason All-American and led Royal Palm Beach to the Class 7A state tournament for the first time since 2000...His brother, Tyler, is currently a sophomore utility player at Vanderbilt...During 2020-21 offseason, served in Neighborhood

Leadership Institute's True2U Mentoring Program, working with Cleveland city school eighth graders...The program assists all 2,500 eighth graders in the Cleveland Metropolitan School District, the mentors share what they've learned throughout their careers to help students find their strengths, explore their interests and career pathways, reflect on and embrace their core values, and be true to themselves while guiding them through the transition from middle school to high school....McKenzie will mentor students at Valley View Boys Leadership Academy in Cleveland, meeting with students virtually on five different occasions throughout the spring semester.

McKENZIE'S CAREER GAME HIGHS

K's (starter): 10, August 22, 2020 vs. Detroit; K's (relief): 3, two times, last Sept. 26, 2020 vs. Pittsburgh; BB's (starter): 3, two times, last Sept. 19, 2020 vs. Detroit; BB's (relief): n/a; LONGEST START: 6.0IP, two times, last Sept. 2, 2020 at KC; LONGEST RELIEF: 2.0 IP, two times, last Sept. 26, 2020 vs. Pittsburgh; WINNING STREAK: 2 games, August 22 - September 2, 2020; LOSING STREAK: 1 game, Sept. 13, 2020 at Minnesota; HR: 3, Sept. 13, 2020 at Minnesota; SHORTEST START: 4.0 IP, two times, last September 19, 2020 at Detroit; CG: n/a; CG SHO: n/a; CAREER 10+ STRIKEOUT GAMES: 1, Aug. 22, 2020 vs. Detroit; LAST SAVE: n/a.



JEAN CARLOS MEJÍA

Age: 24, born August 26, 1996 in Gaspar Hernández, DR jean_mejia26

Resides: Gaspar Hernández. DR Position: Pitcher Bats: R Throws: R Height: 6-5 Weight: 240

ML Service: 0 + 000

Contract Status (options remaining): Signed thru 2021 (1)

Acquired: November 29, 2013; Signed by Cleveland as a Non-Drafted Free Agent.

																			OP	PONE	:NTS
YEAR	CLUB	W-L	ERA	G	GS	CG	SHO	SV	IP	Н	R	ER	HR	HB	BB	SO	WP	BK	AVG	SLG	OBP
2014	CLE DSL	3-0	2.70	16	0	0	0	1	33.1	22	14	10	0	3	15	29	6	1	.182	.256	.288
2015	CLE DSL	4-3	1.37	19	0	0	0	1	39.1	30	17	6	1	4	12	25	7	0	.217	.268	.295
2016	CLE DSL	2-4	3.48	17	1	0	0	5	33.2	33	21	13	0	3	5	22	3	0	.239	.319	.279
2017	CLE AZL	1-0	3.14	10	0	0	0	6	14.1	13	6	5	0	0	5	19	2	0	.228	.263	.290
	Mahoning Valley	1-0	0.00	11	0	0	0	3	22.2	6	0	0	0	2	5	31	5	0	.083	.097	.165
2018	Lake County	4-8	3.13	17	15	0	0	0	92.0	84	41	32	3	3	20	97	7	4	.241	.347	.288
	Lynchburg	0-1	6.00	1	1	0	0	0	6.0	5	4	4	0	0	1	3	0	0	.227	.273	.250
2019	Lynchburg	3-1	4.09	8	8	0	0	0	33.0	28	16	15	0	1	9	36	5	0	.226	.282	.284
2020	Cleveland				-C(OIVC	-19 / AL	TERI	NATE 1	RAIN	ING S	ITE-									
Minor	Lge. Totals	18-17	2.79	99	25	0	0	16	274.1	221	119	85	4	16	72	262	35	5	.216	.290	.278

CARFER TRANSACTIONS

2013 Signed by Cleveland as a non-drafted free agent, 11/29.

2020 & 2019 SEASON HIGHLIGHTS

- Spent entirety of the 2020 season at the Lake County Alternate Training Site...During the 2020 Spring Training in AZ he posted a 5.40 ERA in 4 outings/1 start (5.0IP, 4H, 3R/ER, 3BB, 7SO)...Posted a 1.64 ERA in 4 games/2 starts for Licev in the Dominican Winter League after the season (11.0IP, 10H, 2ER, 9SO).
- Was limited to just eight starts in 2019 due to a pelvic and core-muscle injuries, which eventually required season-ending surgery and ended his campaign on June 7... Was also on the Injured List, April 17-May 14, with a hip strain... Had surgery on June 24 in Cleveland to repair a sports hernia...Did not allow a run over his last two starts (7.0IP)...Went 2-0 with a 2.25 ERA in three April starts (16.0IP, 9H, 4ER, 21SO)...Right-handed batters hit .177 (14-for-79) with a .441 OPS allowed.

PRO CAREER

- ◆ 2018 Spent most of the season at Class-A Lake County, missing six weeks with right elbow inflammation, 4/19-6/6...Fanned 10 batters over consecutive starts, 7/25-30, and recorded back-to-back 7.0-inning, scoreless starts in those outings... Went 3-2 with a 2.19 ERA in six July starts (37.0IP, 24H, 9ER, 5BB, 45SO)...Promoted to Lynchburg, 9/1, for his final start of the season...Added to the 40-man roster on 11/20.
- ◆ 2017 Led the CLE AZL and finished third in Arizona League with six saves...Made 11 scoreless appearances for Mahoning Valley, striking out 31 batters in 22.2 innings of work (12.3 K-per-9.0IP)...Combined on the year he posted a 1.22 ERA in 21 games (5ER/37.0IP/50SO).
- ◆ 2014-16 Spent first three years of professional career in the Dominican Summer League.

PERSONAL/MISCELLANEOUS

Full name JEAN CARLOS MEJÍA...Married, Yalimar Rivera...Grew up a Cleveland fan, always chose to be Cleveland in local pickup games...First player from his pueblo (Gaspar Hernández) to make a 40-man roster.



OSCAR MERCADO 35

Age: 26, born December 16, 1994 in Cartagena, Colombia

Resides: Tampa, FL Position: Outfielder

Bats: R Throws: R Height: 6-2 Weight: 200

ML Service: 1 + 128

Contract Status (Options remaining): Signed thru 2021 (1)

Acquired: July 31, 2018; Acquired from the St. Louis Cardinals in exchange for OF

@Osc merc

osc merc

Conner Capel and OF Jhon Torres.

YEAR	CLUB	AVG	G	AB	R	Н	2B	3B	HR	RBI	SH	SF	НВ	ВВ	SO	SB	cs	SLG	OBP	OPS	E
2013	GCL Cardinals	.209	42	163	18	34	5	4	1	14	0	3	3	17	39	12	4	.307	.290	.597	15
2014	Johnson City	.224	60	245	41	55	9	1	3	25	0	1	8	20	37	*26	7	.306	.303	.609	33
2015	Peoria	.254	117	472	70	120	23	3	4	44	5	5	8	23	61	*50	*19	.341	.297	.638	41
2016	Palm Beach	.215	125	442	50	95	23	1	0	27	6	5	9	44	71	33	*20	.271	.296	.567	*32
2017	Springfield	.287	120	477	76	137	20	4	13	46	1	4	9	32	112	*38	*19	.428	.341	.769	6
2018	Memphis	.285	100	382	73	109	21	1	8	42	2	3	4	36	64	31	8	.408	.351	.759	5
	Columbus	.252	32	103	12	26	5	1	0	5	2	0	1	13	23	6	4	.320	.342	.662	2
2019	Columbus	.294	30	119	24	35	10	1	4	15	1	0	4	16	32	14	3	.496	.396	.891	1
	CLEVELAND	.269	115	438	70	118	25	3	15	54	7	4	5	28	84	15	4	.443	.318	.761	6
2020	CLEVELAND	.128	36	86	6	11	1	0	1	6	1	1	0	5	27	3	0	.174	.174	.348	0
Minor	Lge. Totals	.254	626	2403	364	611	116	16	33	218	17	21	46	201	439	210	84	.357	.321	.678	135
CLEV	ELAND TOTALS	.246	151	524	76	129	26	3	16	60	8	5	5	33	111	18	4	.399	.295	.693	6
Ameri	ican League	.246	151	524	76	129	26	3	16	60	8	5	5	33	111	18	4	.399	.295	.693	6
Nation	nal League																				
MLB 1	TOTALS	.246	151	524	76	129	26	3	16	60	8	5	5	33	111	18	4	.399	.295	.693	6

CAREER TRANSACTIONS

- 2013 Selected by the St. Louis Cardinals in the 2nd round (57th overall) of the MLB June Amateur Draft.
- 2018 Acquired by Cleveland from the St. Louis Cardinals in exchange for OF Conner Capel and OF Jhon Torres, 7/31.

WORLD BASEBALL CLASSIC RECORD

YEAR CLUB	AVG	G	AB	R	Н	2B	3B	HR	RBI	SH	SF	HBP	BB	SO	SB	CS	Ε
2017 Colombia	.000	2	1	1	0	0	0	0	0	0	0	0	0	0	0	0	0

POSTSEASON RECORD

YEAR	CLUB	AVG	G	AB	R	_H	2B	3B	HR	RBI	SH	SF	HBP	BB	SO	SB	CS	<u>_E</u>
2020	CLE (ALWCvNYY)	.000	1	1	0	0	0	0	0	0	0	0	0	0	1	0	0	0

FIELDING BY POSITION

			2020)						С	AREER			
PCT	G	PO	Α	E	TC	DP		PCT	G	PO	Α	Е	TC	DP
1.000	32	65	0	0	65	0	Outfield	.981	142	301	6	6	313	0

2020 SEASON HIGHLIGHTS

◆ Season never gained traction, posting a .128 batting average and .348 OPS over 36 games...Started on Opening Day in center field and recorded the go-ahead RBI single in the 5th inning of the 2-0 win...Was optioned to the Alternate Training Site in Lake County, August 17-30, and spent the last month of the season on the Major League roster.

CAREER SNAPSHOT

MID-SEASON ALL-STAR 2015: Peoria (MID) 2017: Springfield (TEX)

MILB.COM ORGANIZATION ALL-STAR 2014: St. Louis (NL)

◆ Was hitting .111 (5-for-45) at the time of his August 17th option...Hit .146 (6-for-41) upon his return...Did not record a multi-hit game on the year and hit .107 (3-for-28) vs. LHP and .138 (8-for-58) off RHP...Was 4-for-36 (.111) w/men on and batted .150 (3-for-20) w/RISP...Made 19 starts in CF (21 G) and 7 starts in LF (12 G).

PRO CAREER

- ◆ 2019 Made his Major League debut with Cleveland on 5/14 at Chicago-AL and played his way into the American League Rookie of the Year conversation...Led AL rookies in stolen bases (15) and runs scored (70) and finished third in hits (118) and T3rd in doubles (25)... His 15 homers were the most by a Tribe rookie since Ben Francisco (15 in 2008)...Only Jody Gerut (22, 2003), Russell Branvan (16, 2000) and Ben Broussard (16, 2003) have hit more since 2000...Garnered three third-place votes to finish eighth in the AL Rookie of the Year voting, two points shy of Vladimir Guerrero Jr. for 7th...Spent the first six weeks of the season in AAA Columbus, batting .294 (35-for-119) with 10 doubles, 1 triple, 4 home runs and 15 RBI in 30 games (.396/.496/.891), stealing 14 bases in 17 attempts while scoring 24 runs...At the time of his May 14 recall he was leading the IL in steals, 6th in doubles and 9th in extra-base hits (tied) and runs... Recorded his first career hit on 5/18 vs. Baltimore (John Means) and connected for his first career homer on 5/26 vs. Tampa Bay (Oliver Drake)... Enjoyed his first career two-homer game on 7/15 vs. Detroit and went 5-for-5 with 2 runs scored on 7/19 vs. Kansas City...Career-high 4
- ◆ 2018 Acquired at the 2018 trade deadline, hit a combined .278 (135for-485) with 26 2B, 2 3B, 8 HR, 47 RBI and 37 steals...Recorded professional career-bests in runs (85), doubles, RBI and on-base pct. (.349)...Spent the first four months of the 2018 season with AAA Memphis...Rated as the 5th-best prospect in Cleveland system by ESPN's Kieth Law (entering 2019 season)...At the time of the trade was leading the Pacific Coast League in stolen bases (31-for-39), was second in runs (73), tied for fourth in hits (109) and was leading the Cardinals system in steals and runs...Rated the 10th overall prospect in the Cardinals system according to MLB.com at the time...Over his last 17 games with AAA Columbus, he batted .344 (21-for-61)

RBI on 6/16 at Detroit and recorded a walk-off single on 6/11 vs. Cincinnati...Was the club's primary center fielder, making 77 starts

(82 games) in CF, 20 starts in LF (24 games) and 7 starts in RF (9 games)...7 sacrifice bunts ranked tied for T3rd among AL batters.

2019 AL ROOKIE LEADERS, SB

- 1. Oscar Mercado (CLE) 15
- 2. Cavan Biggio (TOR) 14 3. Dylan Moore (SEA) 11

2019 AL ROOKIE LEADERS, HITS

- 1. Vladimir Guerrero Jr. (TOR) 126 Eloy Jiménez (CWS) 125
- 3. Oscar Mercado (CLE) 118 4. Luis Arraez (MIN) 109

2019 AL ROOKIE LEADERS, RUNS

- 1. Oscar Mercado (CLE) 70
- Eloy Jiménez (CWS) 69
- 66 3. Cavan Biggio (TOR) 4. Yordan Álvarez (HOU) 58

CTRIBE TIDBITS

Tampa area around age seven.

Has twin sister, Natalia, who he is very close with. school at Temple University.

Describes himself as a "sports geek". Passionate about basketball, especially the NBA.

Biggest period of adversity was in 2016 in High-A. Had his worst year at the plate and in the field and was moved from SS to the outfield. According to Oscar, the position switch probably salvaged his

- ◆ 2017 Made the full conversion from shortstop to outfield...Named to the Texas League Mid-Season All-Star team...Led the Texas League in stolen bases (38) and caught stealing (19)... Ranked among the Texas League leaders in batting (.287, 10th), hits (137, 5th) and runs (76)...Recorded career-highs in hits (137), home runs (13)...Participated in the World Baseball Classic for Colombia and appeared in two games, scoring one run...Rated as the "Best Defensive Outfielder" in the Cardinals organization by Baseball America.
- 2016 Converted from SS to OF in late July...Tied for second in the Florida State League with 33 stolen bases.
- ◆ 2015 Named to the Midwest League Mid-Season All-Star team...Led the Midwest League in stolen bases (50) and caught stealing (19)... Led all STL minor leaguers in steals and ranked in the Top-10 in runs (70, 3rd), hits (120, T7th) and doubles (23, T8th).
- ◆ 2014 Led the Appalachian League with 26 stolen bases.

PERSONAL/MISCELLANEOUS

Full name OSCAR MAURICIO MERCADO...Single...Played high school baseball at Tampa Gaither High School, the same high school which produced Tampa Bay Rays manager Kevin Cash...Signed his letter of intent to play college baseball at Florida State University... Has a passion for animals and is a regular volunteer at the Cleveland APL...Was MVP of the 2020 Tribe Fest.

MERCADO'S FAVORITES

Favorite Movie: The Sandlot Favorite Group/Artist: Ozuna

Favorite Athlete Growing Up: LeBron James

Favorite Team Growing Up: NY Yankees

Person Who Has Most Influenced You: My parents (Oscar and Arevealo)

Favorite Thing Away From Baseball: Golf

Favorite TV Show: Two and a half men

Favorite Road City: Toronto

Favorite Road Stadium: Fenway Park

Favorite School Subject: Law Studies

MERCADO'S CAREER GAME HIGHS

HITS: 5, July 19, 2019 vs. KC; RUNS: 3, two times, last June 18, 2019 at Texas; DOUBLES: 2, three times, last Sept. 14, 2019 vs. Minnesota; HR: 2, July 15, 2019 vs. Detroit; RBI: 4, June 16, 2019 at Detroit; SB: 2, three times; WALKS: 2, 2x; HITTING STREAK: 8 games Sept. 8-17, 2019; GRAND SLAMS: n/a; LEAD-OFF HR: n/a; "WALK-OFF" HR: n/a; INSIDE-THE-PARK HR: n/a; PINCH-HIT HR: June 6, 2019 vs. Minnesota (Rogers); EJECTIONS: 0.



OWEN MILLER

@OwenMiller8 OwenMiller8

SPRING INVITEE

Age: 24, November 15, 1996 in Fredonia, WI Resides: Fredonia, WI Position: Infielder

Height: 5-11 Weight: 200

91

ML Service: 0 + 000

Bats: R

Contract Status: Signed thru 2021

Throws: R

Acquired: August 31, 2020; Acquired from the San Diego Padres along with LHP Joey Cantillo, C Austin Hedges, INF Gabriel Arias, 1B/OF Josh Naylor and RHP Cal Quantrill in exchange for RHP Mike Clevinger, OF Greg Allen and RHP Matt Waldron.

YEAR	CLUB	AVG	G	AB	R	Н	2B	3B	HR	RBI	SH	SF	HB	BB	SO	SB	CS	SLG	OBP	OPS	Ε
2018	Tri-City	.335	49	191	22	64	8	3	2	20	1	3	6	15	24	4	4	.440	.395	.835	6
	Fort Wayne	.336	26	107	18	36	11	0	2	13	0	1	2	4	17	0	0	.495	.368	.864	2
2019	Amarillo	.290	130	507	76	*147	28	2	13	68	0	1	6	46	86	5	5	.430	.355	.785	9
2020	Cleveland/San D	iego			_	COVID	-19 / /	ALTE	RNA	TE TR	AINI	NG S	ITES	-							
Minor	Lge, Totals	.307	205	805	116	247	47	5	17	101	1	5	14	65	127	9	9	.441	.366	.807	17

CAREER TRANSACTIONS

2018 Selected by the San Diego Padres in the 3rd round (84th overall) of the MLB Draft. Signed, 6.14.

2020 Traded by the San Diego Padres with Austin Hedges, Joey Cantillo, Owen Miller, Gabriel Arias and Cal Quantrill to Cleveland for Greg Allen, Mike Clevinger and RHP Matt Waldron, 8/31.

2020 & 2019 SEASON HIGHLIGHTS

◆ Spent entirety of the 2020 season at the Univ. of San Diego and Lake County Alternate Training Sites following his Aug. 31 acquisition from the Padres... Appeared in 8 exhibition games with the Padres between Spring and Summer Camp...Was rated the 11th-best prospect in the Padres system at the time of the trade (MLB Pipeline).

2021 PUBLICATION CLUB PROSPECT RANKINGS **Baseball America** 19th MLB.com 18th

- ◆ Spent the entire 2019 season with Amarillo (AA) where his 147 hits headlined the Texas League and his .290 AVG (147-for-507) ranked T-7th...In his 2nd professional season, posted a .355 OBP, .430 SLG and .785 OPS...Also set career highs in games played (130), hits (147), 2B (28), HR (13), RBI (68), BB (46) and SB (5)...218 total bases ranked 2nd in the TL.
- ◆ Named a TL Mid-Season All-Star after batting .309 (89-for-288) with 15 2B, 8 HR, 40 RBI and 36 runs scored in the 1st half of the season...Hit .347 against left-handed pitchers and .276 vs. righties...Following the season, was named a Baseball America Double-A All-Star and an MiLB.com Organizational All-Star for SD...Played for the Peoria Javelinas in the Arizona Fall League,

PRO CAREER

◆ 2018 Divided his 1st professional season between Fort Wayne (A) and Tri-City (A), batting .336 (100-for-298) with 19 2B, 3 3B, 4 HR, 33 RBI, 19 BB...Began the season with Tri-City, batting .335 (64-for-191) in 49 games... Named a Northwest League Mid-Season All-Star...Promoted to FW on 8/8, and in 26 games through the end of the season, slashed .336/.368/.495 with 11 2B, 2 HR and 13 RBI.

CAREER SNAPSHOT

MILB.COM ORGANIZATION ALL-STAR

BASEBALL AMERICA DOUBLE-A ALL-STAR

MID-SEASON ALL-STAR

NWL MID-SEASON ALL-STAR

PERSONAL/MISCELLANEOUS

Full name OWEN ROBERT MILLER....Single...Went to Ozaukee High School in Fredonia, Wisc., where he played baseball, football and basketball. He was a 1st-team all-conference selection in basketball his junior and senior years, and 2nd-team all-conference as a sophomore...Broke the school's scoring record with 1,115 career points (his brother recently broke his record)... Played only one year of HS baseball (FR season; played summer travel)... Attended Illinois State University, where he majored in business administration... In his junior year, he was named to the All-Missouri Valley Conference First Team, First Team All-Region and Third Team All-American by ABCA/Rawlings...Broke school record w/88 hits in junior year...As a freshman at ISU hit .328 and was named to the Louisville Slugger Freshman All-America Team by Collegiate Baseball .



FLI MORGAN

Age: 24, born May 13, 1996 in Torrance, CA

Throws: R

Resides: Rancho Palos Verdes. CA Position: Pitcher Height: 5-10 Weight: 190

78

ML Service: 0 + 000

Contract Status (options remaining): Signed thru 2021 (3)

Acquired: Selected by Cleveland in the 8th round (252nd overall) in the 2017 First-Year

Plaver Draft.

Bats: R

|--|

eli__morgan

YEAR	CLUB	W-L	ERA	G	GS	CG	SHO	S١	/ IP	Н	R	ER	HR	НВ	BB	SO	WP	BK	AVG	SLG	OBP
2017	Mahoning Valley	3-2	1.03	13	5	0	0	0	35.0	24	9	4	0	0	9	58	2	0	.188	.266	.241
2018	Lake County	2-0	1.83	8	8	0	0	0	44.1	31	10	9	2	2	8	56	6	0	.194	.275	.241
	Lynchburg	7-7	3.91	19	19	1	0	0	99.0	93	50	43	11	6	26	100	3	2	.247	.387	.303
2019	Lynchburg	3-1	1.87	6	6	0	0	0	33.2	19	7	7	3	1	5	40	0	0	.165	.278	.205
	Akron	6-4	3.79	19	18	1	0	0	102.0	100	47	43	12	4	33	104	4	0	.256	.418	.319
	Columbus	0-1	5.40	1	1	0	0	0	5.0	5	3	3	0	1	2	2	0	0	.278	.500	.364
2020	Cleveland				-C(-DIVC	-19 / AL	TER	RNATE	TRAIN	IING S	ITE-									
Minor	Lge. Totals	21-15	3.08	66	57	2	0	0	319.0	272	126	109	28	14	83	360	15	2	.229	.360	.286

CAREER TRANSACTIONS

2017 Selected by Cleveland in the 8th round (252nd overall) of the June Draft.

2020 & 2019 SEASON HIGHLIGHTS

- ◆ Spent entirety of the 2020 season at the Lake County Alternate Training Site....Added to the 40-man roster on November 20.
- ◆ Split the 2019 season across three levels, making 18 of 25 starts with Akron...For the year, he went a combined 9-6 with a 3.39 ERA in 26 games (140.2IP, 124H, 53ER, 40BB, 146SO)...He led the system in innings, was second in strikeouts and earned an

CAREER SNAPSHOT

MILB.COM ORGANIZATION ALL-STAR 2019: Cleveland (AL)

MID-SEASON ALL-STAR

organizational all-star nod from MLB.com...Prior to the season, Eli was named as having the best change-up in the system (Baseball America)...Started the year in Single-A Lynchburg, was promoted to Akron in May and made a spot start in AAA Columbus on July 16.

PRO CAREER

- ◆ 2018 Named MiLB.com Organizational All-Star...Earned Pitcher of the Week honors three times, once with Lake County and twice with Lynchburg...For second straight year, named Best Change-up in Cleveland Farm System by Baseball America.
- ◆ 2017 Allowed just four earned runs across 35.0 innings for Mahoning Valley, and finished 2nd on the team with 58 strikeouts (14.91 K-per-9.0IP)...His 1.03 ERA was good for the 3rd-lowest mark in the New York-Penn League (min. 35.0IP).

PERSONAL/MISCELLANEOUS

Full name ELIJAH ALLAN MORGAN...Pitched for three seasons at Gonzaga, 2015-17...Was First Team all -West Coast Conference as a sophomore and junior...During final year (2017), went 10-2 with a 2.86 ERA and 138 strikeouts, secondmost ever in GU history in a single-season...Finished Zags career third in SO and second in wins (21-5)...As a junior was First Team All-American from Perfect Game/Rawlings and Second Team All-American from Collegiate Baseball...Named to Golden Spikes Award Midseason Watch List and one of four pitchers in the nation with multiple 15-strikeout games in 2017... Pitched for four years at Palos Verdes Peninsula High School in Rolling Hills, CA...Tallied a 1.23 ERA as a senior in 2014, earning Bay League Co-Pitcher of the Year and All-CIF First Team that season...Played club ball with Garciaparra Baseball Group in Orange County.



SCOTT MOSS

scottmoss30

Age: 26, born October 6, 1994 in Boynton Beach, FL Resides: Palm Coast, FL

Position: Pitcher

Bats: L Throws: L Height: 6-6 Weight: 225

ML Service: 0 + 000

Contract Status (options remaining): Signed thru 2021 (2)

Acquired: July 31, 2019; Acquired from Cincinnati in a three-team trade with OF Yasiel Puig in exchange for RHP Trevor Bauer (sent to Cincinnati). OF Franmil Reyes, INF Victor Nova and LHP Logan Allen were sent from San Diego to Cleveland. OF Taylor Trammell went from Cincinnati to San Diego. **OPPONENTS**

									•										•		
YEAR	CLUB	W-L	ERA	G	GS	CG	SHO	SV	IP.	Н	R	ER	HR	ΗВ	BB	SO	WP	BK	AVG	SLG	OBP
2016	Billings	3-1	2.35	10	10	0	0	0	38.1	35	13	10	2	1	14	29	1	0	.241	.331	.313
2017	Dayton	13-6	3.45	26	26	0	0	0	135.2	114	62	52	11	8	48	*156	10	0	.224	.329	.299
2018	Daytona	*15-4	3.68	25	25	0	0	0	132.0	135	66	54	13	5	41	112	6	0	.262	.390	.321
2019	Chattanooga	6-5	3.44	20	20	2	0	0	102.0	84	45	39	7	3	57	123	1	0	.227	.341	.333
	Akron	2-0	0.00	2	2	0	0	0	10.0	3	1	0	0	0	5	13	1	0	.091	.152	.211
	Columbus	2-1	1.93	4	4	0	0	0	18.2	12	4	4	1	0	8	23	1	0	.179	.239	.263
2020	Cleveland				-C(-DIVC	-19 / AL	TER	NATE	TRAIN	ING S	SITE-									
Minor	Lge. Totals	41-17	3.28	87	87	2	0	0	436.2	383	191	159	34	17	173	456	20	0	.234	.344	.312

CAREER TRANSACTIONS

- 2013 Selected by the Colorado Rockies in the 38th round of the June Draft. Did not sign.
- 2016 Selected by the Cincinnati Reds in the 4th round (108th overall) of the June Draft.
- 2019 Traded as part of a 3-team trade by Cincinnati with Yasiel Puig to Cleveland, San Diego sent Victor Nova, Logan Allen and Franmil Reyes to Cleveland, who sent Trevor Bauer to Cincinnati. The Reds sent Taylor Trammell to the SD, 7/31.

2020 & 2019 SEASON HIGHLIGHTS

- ◆ Spent entirety of the 2020 season at the Lake County Alternate Training Site and was a member of the September "Taxi Squad"... During the 2020 Spring Training in AZ he posted a 3.18 ERA in 3 outings/1 start (5.2IP, 3H, 2R/ER, 5BB, 8SO).
- Acquired at the 2019 trading deadline after making 20 starts at AA Chattanooga, posting a mark of 6-5 with a 3.44 ERA and at the time of the trade was third in strikeouts and owns the 11th-lowest ERA in the Southern League... Was ranked as the 12th-best prospect in the Reds organization at the time of the trade (MLB.com)...Assigned to AA Akron and posted two scoreless starts (10.0IP, 3H, 5BB,

CAREER SNAPSHOT

MID-SEASON ALL-STAR

POST-SEASON ALL-STAR

2018: Daytona (FSL)

MILB.COM ORGANIZATION ALL-STAR

13SO) before being elevated to Columbus on August 15...Combined on the year he was 10-6 with a 2.96 ERA in 26 starts (130.2IP, 99H, 43ER, 159SO, .211 avg)...Added to the 40-man roster on Nov. 20.

PRO CAREER

◆ 2018 Ranked by MLB.com (16) and Baseball America (26) as one of the Reds' top prospects...Ranked among Florida State League leaders in wins (15, 1st), starts (25, T2nd), ERA (3.68, 6th) and innings pitched (132.0, 4th)...Led all Reds farmhands with 15 wins while ranking sixth in ERA.

2021 PUBLICATION CLUB PROSPECT RANKINGS Baseball America 20th MLB.com 27th

◆ 2017 Ranked by both Baseball America and MLB.com as the Reds' 29th-best prospect ...Ranked among Midwest League leaders in strikeouts (1st, 156), wins (2nd, 13), starts (T2nd, 26), opponents batting average (4th, .224), innings pitched (5th, 135.2) and ERA (6th, 3.45)...13 victories were tops among all Reds farmhands while his 156 strikeouts ranked second.

PERSONAL/MISCELLANEOUS

Full name SCOTT IAN MOSS...Single...Limited to a redshirt sophomore campaign at the University of Florida after undergoing reconstructive left elbow surgery entering his freshman campaign for the Gators...Did not pitch as a redshirt freshman and posted a 1.57 ERA in his sophomore year of 2016 (14G/5GS, 23.0IP, 15H, 4ER, 31SO)...Named to the 2016 SEC All-Tournament Team and was a 3-time member of the SEC Academic Honor Roll, 2014-16... Made one start during the SEC tournament, hurling six innings of shutout ball while only allowing three hits in a 1-0 Gator win over LSU... Graduated from DeLand (FL) High School in 2013...Earned all-state recognition in Class 8A.



BoNaylor

bonaylor12



BO NAYIOR

Age: 21, February 21, 2000 in Mississauga, ONT, Canada

Resides: Goodyear, AZ Position: Catcher

Bats: I Throws: R Height: 6-0 Weight: 195

ML Service: 0 + 000

Contract Status: Signed thru 2021

Acquired: Selected by Cleveland in the first round (29th overall) in the 2018 First-Year

Plaver Draft.

YEAR CLUB	AVG	G	AB	R	Н	2B	3B	HR	RBI	SH	SF	НВ	BB	SO	SB	CS	SLG	OBP	OPS	E
2018 CLE AZL2	.274	33	117	17	32	3	3	2	17	0	1	0	21	28	5	1	.402	.381	.783	3
2019 Lake Coun	ty .243	107	399	60	97	18	*10	11	65	3	7	1	43	104	7	5	.421	.313	.734	13
2020 Cleveland					-/	ALTE	RNA	TE TR	RAININ	IG SI	TE-									
Minor Lge. Totals	.250	140	516	77	129	21	13	13	82	3	8	1	64	132	12	6	.417	.329	.746	16

CAREER TRANSACTIONS

2018 Selected by the Cleveland Indians in the 1st round (29th overall) of the June draft. Signed, 7/3.

2020 & 2019 SEASON HIGHLIGHTS

◆ Spent year at the Alternate Training Site in Lake County...Listed as the fourth-best prospect in the system by MLB Pipeline and fifth by Baseball America, the 42nd-overall in MLB according to The Athletic's Keith Law...Played in July 18 Summer Camp game at Pittsburgh.

2021 PUBLICATION CLUB PROSPECT RANKINGS Baseball America MLB.com 4th


◆ Spent the 2019 season at Single-A Lake County, batting .243 with 18 2B, 10 3B, 11 HR and 65 RBI in 107 games...Led the Midwest League in triples and was fifth in RBI, tied for sixth in extra-base hits and eighth in slugging pct...Named the No.3 prospect in Cleveland system by Baseball America and the No. 5 prospect by MLB Pipeline entering the 2019 season...Got better as the season wore on, hitting .251 with 39 RBI and a .764 OPS in the second half (57 G)...Batted .294 (55-for-187) with runners on base.

PRO CAREER

◆ 2018 Named No. 4 prospect in Cleveland Farm System by Baseball America and MLB Pipeline...Ranked as the No. 5 prospect in the Arizona League by Baseball America following the 2018 season.

PERSONAL/MISCELLANEOUS

Full name NOAH JAMES WASHINGTON NAYLOR...Younger brother of Josh Naylor, who was a first round pick of the Miami Marlins in 2015 and is a current Cleveland outfielder...:Bo was a standout high school catcher at St. Joan of Arc Catholic High School in Mississauga, Ontario, Canada and appeared in 7 games with the Ontario Blue Jays this spring (8-for-26, .421, 22B, HR, 6RBI), the elite 18U travel team in Ontario, Canada....Also toured Florida as a member of the Canadian Junior National Team during spring training, including games and at-bats against the Major League staffs of the Boston Red Sox and Toronto Blue Jays...Participated in the 2017 High School Home Run Derby during the All-Star Game festivities at Marlins Park.... Entered the draft ranked 27th and 20th among amateur draft-eligible prospects according MLB.com and Baseball America, receptively...Also rated the second-best high school hitter entering the draft by BA.



JOSH NAYLOR

22

@JoshNavlor44

jaynaylor10

Age: 23, born June 22, 1997 in Mississauga, Ont., Canada

Resides: Mississauga, Canada Position: Outfielder/First Base
Bats: L Throws: L Height: 5-11 Weight: 225

ML Service: 1 + 127

Contract Status (options remaining): Signed thru 2021 (3)

Acquired: August 31, 2020; Acquired from the San Diego Padres along with LHP Joey Cantillo, C Austin Hedges, INF Owen Miller, INF Gabriel Arias and RHP Cal Quantrill in exchange for RHP Mike Clevinger, OF Greg Allen and RHP Matt Waldron.

CLUB	AVG	G	AB	R	Н	2B	3B	HR	RBI	SH	SF	НВ	BB	SO	SB	CS	SLG	OBP	OPS	E
GCL Marlins	.327	25	98	8	32	4	1	1	16	0	2	1	4	11	1	0	.418	.352	.771	1
Greensboro	.269	89	342	42	92	24	2	9	54	1	2	3	22	62	10	3	.430	.317	.747	11
Lake Elsinore	.252	33	139	17	35	5	0	3	21	0	2	0	3	22	1	1	.353	.264	.616	8
Lake Elsinore	.297	72	283	41	84	16	2	8	45	0	1	2	27	48	7	1	.452	.361	.813	6
San Antonio	.250	42	156	18	39	9	0	2	19	0	2	1	16	36	2	1	.346	.320	.666	6
San Antonio	.297	128	501	72	149	22	1	17	74	0	2	7	64	69	5	5	.447	.383	.830	14
El Paso	.314	54	223	51	70	20	1	10	42	0	1	0	28	30	1	0	.547	.389	.936	2
San Diego	.249	94	253	29	63	15	0	8	32	0	1	0	25	64	1	1	.403	.315	.719	6
TOTALS (2TM)	.247	40	97	13	24	3	1	1	6	0	0	1	5	12	1	0	.291	.330	.621	0
San Diego	.278	18	36	4	10	0	1	1	4	0	0	1	1	4	1	0	.417	.316	.732	0
CLEVELAND	.230	22	61	9	14	3	0	0	2	0	0	0	4	8	0	0	.279	.277	.556	0
Lge. Totals	.288	443	1742	249	501	100	7	50	271	1	12	14	164	278	27	11	.439	.351	.790	48
ELAND TOTALS	.230	22	61	9	14	3	0	0	2	0	0	0	4	8	0	0	.279	.277	.556	0
can League	.230	22	61	9	14	3	0	0	2	0	0	0	4	8	0	0	.279	.277	.556	0
nal League	.253	112	289	33	73	15	1	9	36	0	1	1	26	68	2	1	.405	.315	.720	6
OTALS	.249	134	350	42	87	18	1	9	38	0	1	1	30	76	2	1	.383	.309	.692	6
	GCL Marlins Greensboro Lake Elsinore Lake Elsinore Lake Elsinore San Antonio San Antonio El Paso San Diego TOTALS (2TM) San Diego CLEVELAND Lge. Totals ELAND TOTALS can League tal League	GCL Marlins .327 Greensboro .269 Lake Elsinore .252 Lake Elsinore .297 San Antonio .250 San Antonio .297 El Paso .314 San Diego .249 TOTALS (2TM) .247 San Diego .278 CLEVELAND .230 Lge. Totals .288 ELAND TOTALS .230 can League .253	GCL Marlins 327 25 Greensboro 269 89 Lake Elsinore 257 72 San Antonio 250 42 San Antonio 297 128 El Paso 314 54 San Diego 249 94 TOTALS (2TM) 247 40 San Diego 278 18 CLEVELAND 230 22 Lage. Totals 288 443 ELAND TOTALS 230 22 can League 253 112	GCL Marlins .327 25 98 Greensboro .269 89 342 Lake Elsinore .252 33 139 Lake Elsinore .297 72 283 San Antonio .297 128 501 El Paso .314 54 223 San Diego .249 94 253 TOTALS (2TM) .247 40 97 San Diego .278 18 36 CLEVELAND .230 22 61 Lge. Totals .288 443 1742 ELAND TOTALS .230 22 61 can League .230 12 61 al League .253 112 289	GCL Marlins .327 25 98 8 Greensboro .269 89 342 42 Lake Elsinore .252 33 139 17 Lake Elsinore .297 72 283 41 San Antonio .297 128 501 72 El Paso .314 54 223 51 San Diego .249 94 253 29 TOTALS (2TM) .247 40 97 13 San Diego .278 18 36 4 CLEVELAND .230 22 61 9 Leg. Totals .288 443 1742 249 ELAND TOTALS .230 22 61 9 can League .230 22 61 9 cal League .253 112 289 33	GCL Marlins .327 25 98 8 32 Greensboro .269 89 342 42 92 Lake Elsinore .252 33 139 17 35 Lake Elsinore .297 72 283 41 84 San Antonio .297 72 501 72 149 El Paso .314 54 223 51 70 San Diego .249 94 253 29 63 TOTALS (2TM) .247 40 97 13 24 San Diego .278 18 36 4 10 CLEVELAND .230 22 61 9 14 Lege. Totals .288 443 1742 249 501 ELAND TOTALS .230 22 61 9 14 can League .230 12 61 9 14	GCL Marlins .327 25 98 8 32 4 Greensboro .269 89 342 42 92 24 Lake Elsinore .252 33 139 17 35 5 Lake Elsinore .297 72 283 41 84 16 San Antonio .297 72 18 50 9 9 San Antonio .297 128 501 72 149 22 El Paso .314 54 223 51 70 20 San Diego .249 94 253 29 63 15 TOTALS (2TM) .247 40 97 13 24 3 San Diego .278 18 36 4 10 0 CLEVELAND .230 22 61 9 14 3 Lego. Totals .288 443 1742 249 501 100 <	GCL Marlins .327 25 98 8 32 4 1 Greensboro .269 89 .342 42 92 .24 2 Lake Elsinore .252 33 139 17 .35 .5 0 Lake Elsinore .297 72 283 41 84 16 2 San Antonio .297 128 501 72 149 22 1 El Paso .314 54 223 51 70 20 1 San Diego .249 94 253 29 63 15 0 TOTALS (2TM) .247 40 97 13 24 3 1 San Diego .278 18 36 4 10 0 1 CLEVELAND .230 22 61 9 14 3 0 Lige. Totals .288 443 1742 249 501 <t< td=""><td>GCL Marlins .327 25 98 8 32 4 1 1 Greensboro .269 89 342 42 92 24 2 9 Lake Elsinore .252 33 139 17 35 5 0 3 Lake Elsinore .297 72 283 41 84 16 2 8 San Antonio .297 72 28 501 72 149 22 1 17 El Paso .314 54 223 51 70 20 1 10 San Diego .249 94 253 29 63 15 0 8 TOTALS (2TM) .247 40 97 13 24 3 1 1 San Diego .278 18 36 4 10 0 1 CLEVELAND .230 22 61 9 14 3 0</td></t<> <td>GCL Marlins .327 25 98 8 32 4 1 1 16 Greensboro .269 89 342 42 92 24 2 9 54 Lake Elsinore .252 33 139 17 35 5 0 3 21 Lake Elsinore .297 72 283 41 84 16 2 8 45 San Antonio .250 42 156 18 39 9 0 2 19 San Antonio .297 128 501 72 149 22 1 17 74 El Paso .314 54 223 51 70 20 1 10 42 San Diego .249 94 253 29 63 15 0 8 32 TOTALS (2TM) .247 40 97 13 24 3 1 1 6</td> <td>GCL Marlins</td> <td>GCL Marlins .327 25 98 8 32 4 1 1 16 0 2 Greensboro .269 89 342 42 92 24 2 9 54 1 2 Lake Elsinore .252 33 139 17 35 5 0 3 21 0 2 Lake Elsinore .297 72 283 41 84 16 2 8 45 0 1 San Antonio .297 72 283 41 84 16 2 8 45 0 1 San Antonio .297 128 501 72 149 22 1 17 74 0 2 El Paso .314 54 223 51 70 20 1 10 42 0 1 San Diego .249 94 253 29 63 15 0<td>GCL Marlins</td><td>GCL Marlins</td><td>GCL Marlins</td><td>GCL Marlins</td><td>GCL Marlins Greensboro Greensboro</td><td>GCL Marlins</td><td>GCL Marlins</td><td>GCL Marlins</td></td>	GCL Marlins .327 25 98 8 32 4 1 1 Greensboro .269 89 342 42 92 24 2 9 Lake Elsinore .252 33 139 17 35 5 0 3 Lake Elsinore .297 72 283 41 84 16 2 8 San Antonio .297 72 28 501 72 149 22 1 17 El Paso .314 54 223 51 70 20 1 10 San Diego .249 94 253 29 63 15 0 8 TOTALS (2TM) .247 40 97 13 24 3 1 1 San Diego .278 18 36 4 10 0 1 CLEVELAND .230 22 61 9 14 3 0	GCL Marlins .327 25 98 8 32 4 1 1 16 Greensboro .269 89 342 42 92 24 2 9 54 Lake Elsinore .252 33 139 17 35 5 0 3 21 Lake Elsinore .297 72 283 41 84 16 2 8 45 San Antonio .250 42 156 18 39 9 0 2 19 San Antonio .297 128 501 72 149 22 1 17 74 El Paso .314 54 223 51 70 20 1 10 42 San Diego .249 94 253 29 63 15 0 8 32 TOTALS (2TM) .247 40 97 13 24 3 1 1 6	GCL Marlins	GCL Marlins .327 25 98 8 32 4 1 1 16 0 2 Greensboro .269 89 342 42 92 24 2 9 54 1 2 Lake Elsinore .252 33 139 17 35 5 0 3 21 0 2 Lake Elsinore .297 72 283 41 84 16 2 8 45 0 1 San Antonio .297 72 283 41 84 16 2 8 45 0 1 San Antonio .297 128 501 72 149 22 1 17 74 0 2 El Paso .314 54 223 51 70 20 1 10 42 0 1 San Diego .249 94 253 29 63 15 0 <td>GCL Marlins</td> <td>GCL Marlins</td> <td>GCL Marlins</td> <td>GCL Marlins</td> <td>GCL Marlins Greensboro Greensboro</td> <td>GCL Marlins</td> <td>GCL Marlins</td> <td>GCL Marlins</td>	GCL Marlins Greensboro	GCL Marlins	GCL Marlins	GCL Marlins				

CAREER TRANSACTIONS

- 2009 Selected by the Miami Marlins in the 1st round (12th overall) of the June MLB draft. Signed, 6/26.
- 2016 Traded by the Miami Marlins with Carter Capps, Luis Castillo and Jarred Cosart to the San Diego Padres for Andrew Cashner, Tayron Guerrero, Colin Rea and cash, 7/29.
- 2020 Traded by the San Diego Padres with Austin Hedges, Joey Cantillo, Owen Miller, Gabriel Arias and Cal Quantrill to Cleveland for Greg Allen. Mike Clevinger and RHP Matt Waldron. 8/31.

POSTSE	: ASON	RFC	าฅท

YEAR	CLUB	AVG	G	AB	R	Н	2B	3B	HR	RBI	SH	SF	HBP	BB	SO	SB	CS	E
2020	CLE (ALWCvNYY)	.714	2	7	3	5	3	0	1	3	0	0	0	0	0	0	0	0

FIELDING BY POSITION

			2020)						C	AREER			
PCT	G	PO	Α	Е	TC	DP		PCT	G	PO	Α	E	TC	DP
1.000	26	28	0	0	28	0	Outfield	.951	88	112	4	6	122	1
1.000	5	8	2	0	10	0	First Base	1.000	5	8	2	0	10	0
1.000	31	36	2	0	38	0	Totals	.955	93	120	6	6	132	1

2020 SEASON HIGHLIGHTS

- Acquired at the trade deadline, held his own over his first month with the club before shining in the postseason...Was acquired from San Diego on August 31 in a nine-player swap, saw considerable time over the final month of the season, making 16 starts in LF (19 games)...Also appeared in 2 games at first base...On the season as a whole appeared in 22 games in LF (18 GS), 5 games at 1B, 4 games in RF (2 GS) and 6 GS at DH.
- Spent entire season in the big leagues save a ten-day stretch, Aug. 6-15, at the SD Alternate Training Site...Hit. 321 (9-for-28) in 16 Aug. games for SD...Tenure with Cleveland started slowly, going 5-for-34 (.147) over his first 12 games (0 XBH, 2 RBI) before batting .333 (9-for-27) w/5 RS, 3 2B, 2 RBI over the final 10 games of the season (.824 OPS).
- Collected hits in each of his first five postseason plate appearances in the two-game AL Wild Card Series vs. New York-AL, Sept. 29-30...Became the first player in MLB history to record a hit in his first five career postseason plate appearances (Stats LLC) and just the second player in MLB history to have four extra-base hits (3 2B, HR) in his first five career postseason at-bats, joining Chris Burke with four in 2005 (Elias)...Second player in Tribe history to record one-or-more extra-base hits in each of his first two Postseason games, joining Johnny Peralta (2007)...Ended the series 5-for-7 w/3 2B, HR, 3 RBI.

PRO CAREER

- 2019 Split the season between El Paso (AAA) and SD, making his ML debut in his home country of Canada at Toronto on 5/24....Became the 7th Canadian-born player to make their ML debut for the Padres (also: Cal Quantrill in 2019, Rowan Wick in 2018, Chris Robinson in 2013, Jason Bay in 2003, Eric Cyr in 2002 and Kevin Nicholson in 2000)... Matched his career high with 3 hits in his 2nd big league game on 5/25 at Toronto in SD's 19-4 victory...Hit his 1st ML HR on 6/1 vs. Miami...Recalled again by SD on 8/1 and spent the rest of the season with the big league club, slashing .271/.349/.444 in 39 starts...His .444 SLG as a PH ranked 2nd among all ML rookies (min. 30 PA) behind Ildemaro Vargas (.472)...Made 63 total starts, including 30 in RF, 29 in LF and 4 as the DH.... Entered 2019 rated as the Padres No. 9 prospect by Baseball America, No. 11 by MLB Pipeline and No. 14 by ESPN.com.
- ◆ 2018 Spent the entire campaign with San Antonio (AA) and set career highs offensively across the board, earning Padres Minor League Player of the Year honors...Among all SD farmhands, he ranked
 - 3rd in AVG (.297), T-3rd in RBI (74) and T-4th in HR (17)... His 54 RBI led the Texas League in the 1st half and he was 1 selected to the TL All-Star Game... Entered 2018 rated as the No. 10 prospect in the Padres organization by MLB Pipeline.
- ◆ 2017 Split the season between Lake Elsinore (A) and San Antonio, playing in a combined 114 games while posting a .280 AVG (123-for-439) with 25 2B, 2 3B, 10 HR, 64 RBI, 59 runs scored and 43 BB...Earned California League Player of the Month honors for LE during the month of April, hitting .306 (30-for-98) over 23 games with 23 RBI and 21 runs scored...Missed time while on the 7-day disabled list from 4/30-5/11 after getting hit in the face by a pickoff throw... Named a Cal League Mid-Season All-Star, hitting .299 (69-for-231) in 59 games before the All-Star break...Selected to the World Team roster, representing Canada for the 2nd consecutive season in the SiriusXM All-Star Futures Game at Marlins Park during the All-Star break...Following the season, was named to the Arizona Fall League Top Prospects Team...Named a Rising Star while in the Arizona Fall League.
- ◆ 2015-2016 Began the 2016 season with Greensboro (A) and finished with Lake Elsinore (A) after being traded from MIA to SD on 6/29...Named a South Atlantic League Mid-Season All-Star for GBO...Selected to the World Team roster, representing Canada in the SiriusXM All-Star Futures Game at Petco Park...Made his professional debut in 2015 with the GCL Marlins (R), hitting .327 (32-for-98) over 25 games...Ranked by Baseball America as the No. 2 prospect in the Marlins organization following the season.

PERSONAL/MISCELLANEOUS

Full name JOSHUA-DOUGLAS JAMES NAYLOR...Single...His younger brother, Noah (Bo), was the club's first round (29th overall) pick in the 2018 MLB Draft out of the same high school...Attended St. Joan of Arc Catholic Secondary School (ON)...Made the Canadian Junior National Baseball Team at age 15 that won the silver medal at the 18U Baseball World Cup (2012). Was on the 18U Baseball World Cup team that won the bronze medal (2014) and competed in the 2015 18U Baseball World Cup...Ranked by Perfect Game among the Top 50 available prospects in the 2015 First-Year Player Draft and was named to the Baseball America High School All-American First Team...All-time favorite baseball player is David Ortiz... Enjoys listening to Ed Sheeran.

CAREER SNAPSHOT

MILB.COM ORGANIZATION ALL-STAR

POST-SEASON ALL-STAR

2018: San Antonio (TEX)

MID-SEASON ALL-STAR

2018: San Antonio (TEX)

ALL-PROSPECT TEAM

RISING STARS

FUTURES GAME SELECTION

2017: Lake Elsinore (CAL)

NAYLOR'S FAVORITES

Favorite Group/Artist: The Weeknd

Favorite Athlete Growing Up: Allen Iverson and Vince Carter

Favorite Team Growing Up: Boston Red Sox and Detroit Red Wings

Person Who Has Most Influenced You: Parents (Chris and Jenice)

Favorite Thing Away From Baseball: Spend time with family

Favorite TV Show: Shark Tank or Dexter

Favorite Road City: Pittsburgh Favorite Road Stadium: Progressive Field

Favorite School Subject: Language Arts

NAYLOR'S CAREER GAME HIGHS

HITS: 3, four times, Sept. 21, 2020 vs. Chicago-AL; RUNS: 2, several; DOUBLES: 2. Sept. 21, 2020 vs. Chicago-AL; HR: 1, several; RBI: 3, two times, last August 9, 2019 vs. Colorado; SB: 1, two times, last August 4, 2020 vs. LA Dodgers; WALKS: 3, June 22, 2019 at Pittsburgh; HITTING STREAK: 6 games, August 2-19, 2020; GRAND SLAMS: N/A; LEAD-OFF HR: N/A; WALK-OFF HR: N/A; INSIDE-THE-PARK HR: N/A; PINCH-HIT HR: 2, last Aug. 9, 2019 vs. Colorado (Oberg).



KYLE NELSON

63

Age: 24, born July 8, 1996 in San Francisco, CA

or

(O) k_nells

Resides: San Francisco, CA Position: Pitcher

Bats: L Throws: L Heigh

Height: 6-1 Weight: 180

ML Service: 0 + 033

Contract Status: Signed thru 2021 (3 options remaining)

Acquired: Selected by Cleveland in the 15th round (462nd overall pick) of the 2017 First-

Year Player Draft.

1.7	(-)																		OP	PONE	NTS
YEAR	CLUB	W-L	ERA	G	GS	CG	SHO	SV	IP.	Н	R	ER	HR	НВ	BB	SO	WP	BK	AVG	SLG	OBP
2017	Mahoning Valley	3-2	2.48	19	0	0	0	4	29.0	21	12	8	3	2	8	40	3	0	.193	.321	.258
2018	Lake County	3-1	0.76	25	0	0	0	6	35.1	28	6	3	0	0	2	51	3	1	.211	.233	.222
	Lynchburg	3-0	4.35	10	0	0	0	0	10.1	9	6	5	0	0	7	16	0	0	.243	.324	.364
2019	Lynchburg	1-0	0.00	8	0	0	0	3	9.1	3	0	0	0	1	0	17	0	0	.097	.097	.125
	Akron	1-4	3.12	23	0	0	0	3	26.0	17	12	9	3	3	9	36	3	0	.183	.333	.276
	Columbus	2-0	2.25	11	1	0	0	1	12.0	8	3	3	2	1	5	16	1	1	.190	.429	.292
2020	CLEVELAND	0-0	54.00	1	0	0	0	0	0.2	3	4	4	1	0	1	0	0	0	.600	1.200	.667
	Lge. Totals	13-7	2.07	96	1	0	0	17	122.0	86	39	28	8	7	31	176	10	2		.292	.256
CLEVE	ELAND TOTALS	0-0	54.00	1_	0	0	0	0	0.2	3	4	4	1_	0	1_	0	0	0	.600	1.200	.667
Ameri	can League	0-0	54.00	1	0	0	0	0	0.2	3	4	4	1	0	1	0	0	0	.600	1.200	.667
	al League	-	-	-		-			-			-	-				-		-		
M.L. T	OTALS	0-0	54.00	1	0	0	0	0	0.2	3	4	4	1	0	1	0	0	0	.600	1.200	.667

CAREER TRANSACTIONS

2017 Selected by Cleveland in the 15th round (462nd overall) of the June Draft.

						FIEL	DING BY PO	DSITION						
			2020	1						C	AREER			
PCT	G	PO	Α	Е	TC	DP		PCT	G	PO	Α	Е	TC	DP
-	1	0	0	0	0	0	Outfield		1	0	0	0	0	0

2020 SEASON HIGHLIGHTS

Spent most of the year at the Lake County Alternate Training Site and made his Major League debut on Sept. 10 vs. Kansas City (0.2IP, 3H, 4R/ER, 1BB, 3-run HR to Adalberto Mondesi)...Was with the ML club, Sept. 9-15, and was a member of the "Taxi Squad" in late September...Did make two relief appearances in Spring Training (2.0IP, 2H, 0R, 3SO) as a Minor League camp player.

CAREER SNAPSHOT

MID-SEASON ALL-STAR
2018: Lake County (MID)
2019: Akron (EAS)
MILB.COM ORGANIZATION ALL-STAR
2018: Claysland (AL)

PRO CAREER

- ◆ 2019 Posted a combined season ERA of 2.28 and seven saves in three stops along each level of the Tribe's Minor League system (47.1IP, 28H, 12ER, 69SO, .169 avg)...Began the year at Single-A Lynchburg and after 9.1 innings over 8 relief outings he was elevated to AA Akron on 5/2...Did not allow an earned run over his first 18 outings, covering 22.0 innings of work and allowed just one ER in his first 23 games (27.1IP)...Promoted to AAA Columbus on 7/31...Struck out five batters over 2.0IP outing on August 23 vs. Toledo...Combined on the year left-handed batters hit .186 (11-for-59) and righties hit .159 (17-for-107)...Was on the Injured List in Akron, July 16-29, with a blister issue on left hand
- ◆ 2018 Named MiLB.com Organizational All-Star...Named Midwest League Mid-Season All-Star...Named Best Slider in Cleveland Farm System by Baseball America...Combined 1.58 ERA and six saves between Lake County and Lynchburg in 35 relief outings (45.2IP, 37H, 12ER, 67SO, .218 avg)...Promoted to LYN on 7/23...Zero HR allowed in 45.2IP...Lefties hit .184 (9-for-39) on the year...Did not allow an ER over his first 11 games (19.1IP)...Endured a pair of DL stints (lower back/left shoulder).

PERSONAL/MISCELLANEOUS

Full name **KYLE BARTLETT NELSON**...Pitched three seasons for UC Santa Barbara from 2015-17...Was a reliever his first two years, pitching alongside Shane Bieber for the Gauchos...Posted a 0.75 ERA as a freshman (3ER/36.0IP) and a 2.18 ERA with 7 wins and 10 saves as a sophomore (18ER/74.1IP/87SO), earning All-Big West First Team honors with Bieber... Posted a 4.53 ERA in 15 starts during junior campaign...Graduated from Galileo High School in 2014, played baseball and quarterback on the football team.



BLAKE PARKER

53

Weight: 225

SPRING INVITEE



@blaekparker blakepark20

Age: 35, born June 19, 1985 in Fayetteville, AR Resides: Fayetteville, AR Position: Pitcher

Bats: R Throws: R ML Service: 5 + 169

Contract Status: Signed thru 2021

Acquired: February 16, 2021; Signed as free agent to a Minor League contract by Cleve-

Height: 6-3

DI	.00																		OP	PONE	NTS
YEAR	CLUB	W-L	ERA	G	GS	CG	SHO	S	/ IP	Н	R	ER	HR	ΗВ	BB	SO	WP	BK	AVG	SLG	OBP
2007	AZL Cubs	1-0	1.80	11	0	0	0	2	15.0	10	6	3	0	1	3	14	3	0	.185	.241	.237
	Boise	1-0	3.18	8	0	0	0	0	11.1	15	5	4	0	5	7	10	2	0	.319	.340	.458
2008	Peoria	3-0	1.33	23	0	0	0	3	47.1	32	8	7	2	1	18	51	3	1	.193	.295	.276
	lowa	0-0	6.00	2	0	0	0	0	3.0	1	2	2	1	0	2	3	0	0	.091	.364	.231
	Daytona	1-2	3.38	20	0	0	0	9	21.1	17	8	8	0	1	10	21	0	0	.221	.247	.318
2009	Tennessee	0-0	1.46	10	0	0	0	3	12.1	8	2	2	0	0	8	19	1	0	.195	.195	.327
	lowa	2-3	3.00	45	0	0	0	22	51.0	36	20	17	3	3	27	58	3	1	.196	.283	.308
2010	lowa	1-4	4.74	35	0	0	0	2	49.1	52	30	26	9	1	28	42	1	0	.280	.457	.373
	Tennessee	0-1	2.65	13	0	0	0	5	17.0	11	5	5	0	0	6	25	0	0	.183	.283	.258
2011	Tennessee	1-2	4.13	16	0	0	0	3	24.0	20	14	11	1	1	13	20	1	0	.227	.318	.327
	lowa	3-3	2.81	37	0	0	0	4	51.1	37	16	16	5	2	27	60	2	0	.201	.348	.310
2012	lowa	1-1	3.42	21	0	0	0	6	23.2	16	9	9	3	0	6	22	0	0	.190	.345	.239
	Chicago-NL	0-0	6.00	7	0	0	0	0	6.0	10	7	4	3	0	5	6	0	0	.370	.704	.469
2013	lowa	0-1	2.04	16	0	0	0	7	17.2	8	4	4	1	1	10	26	1	1	.133	.217	.264
	Chicago-NL	1-2	2.72	49	0	0	0	1	46.1	39	17	14	4	2	15	55	2	0	.220	.339	.287
2014	lowa	0-1	1.77	35	0	0	0	25	35.2	28	8	7	3	0	13	52	0	0	.214	.305	.283
	Chicago-NL	1-1	5.14	18	0	0	0	0	21.0	24	13	12	3	0	4	24	1	0	.279	.477	.308
2015	lowa	0-0	2.70	3	0	0	0	0	3.1	1	1	1	0	0	3	1	0	0	.100	.200	.286
2016	Tacoma	1-2	2.72	38	0	0	0	19	39.2	24	13	12	4	1	11	56	2	0	.175	.314	.240
	Seattle	0-0	0.00	1	0	0	0	0	1.0	1	0	0	0	0	1	0	0	0	.250	.250	.400
	New York-AL	1-0	4.96	16	0	0	0	1	16.1	16	9	9	1	2	8	15	0	0	.250	.359	.351
2017	Los Angeles-AL	3-3	2.54	71	0	0	0	8	67.1	40	20	19	7	1	16	86	4	0	.172	.302	.225
2018	Los Angeles-AL	2-1	3.26	67	0	0	0	14	66.1	63	24	24	12	3	19	70	8	0	.249	.443	.308
2019	Minnesota	1-2	4.21	37	0	0	0	10	36.1	34	18	17	7	2	16	34	4	0	.246	.442	.331
	Philadelphia	2-1	5.04	23	2	0	0	0	25.0	19	14	14	6	1	6	31	0	0	.216	.432	.271
2020	Philadelphia	3-0	2.81	14	1	0	0	0	16.0	12	7	5	2	0	9	25	0	0	.203	.373	.304
	Lge. Totals	15-20	2.85	333	0	0	0	110	423.0	316	151	134	32	17	192	480	19	3	.208	.317	.302
_	ELAND TOTALS																				
	can League	7-6	3.31	192	0	0	0	33	187.1	154	71	69	27	8	60	205	16	0	.223	.386	.290
	nal League	7-4	3.86	111	3	0	0	1	114.1	104	58	49	18	3	39	141	3	0	.238	.412	.302
MLBI	OTALS	14-10	3.52	303	3	0	0	34	301.2	258	129	118	45	11	99	346	19	0	.229	.396	.295

CAREER TRANSACTIONS

2006 Selected b	v the Chicago Cubs in the	16th round (479th overall) of the MLB Draft, Signed, 6/10.

2012 DL - Right elbow stress reaction, 6/2-8/27. Rehab AAA lowa, 8/6-27.

2012 DL - Right elbow bone contusion, 9/7-remainder of season. 2012 Granted Free Agency, 11/3.

2012 Signed as a Free Agent with the Chicago Cubs, 11/7. 2015 Released by the Chicago Cubs, 5/6.

2015 Signed as a Free Agent with the Chicago Cubs, 5/15. 2015 Granted Free Agency, 11/6.

2015 Signed as a Free Agent with the Seattle Mariners, 12/17.

2016 Selected off waivers by the New York Yankees from the Seattle Mariners, 8/9.

2016 Selected off waivers by the Los Angeles Angels from the New York Yankees 10/5.

2016 Selected off waivers by the Milwaukee Brewers from the Los Angeles Angels, 11/23.

2016 Selected off waivers by Los Angeles-AL from Milwaukee, 12/23 2018 Granted Free Agency, 11/30. 2019 Signed as a Free Agent with the Minnesota Twins, 1/14. 2019 Granted Free Agency, 7/29.

2019 Signed as a Free Agent with the Philadelphia Phillies, 7/30. 2019 Granted Free Agency, 11/4.

2020 Signed as a Free Agent with the Philadelphia Phillies, 2/5. 2020 Granted Free Agency, 10/30.

2021 Signed as a Free Agent with Cleveland, 2/16.

FIELDING BY POSITION

			2020	,						C	AKEEK			
PCT	G	PO	Α	Е	TC	DP		PCT	G	PO	Α	E	TC	DP
1 000	14	0	2	0	2	0	Pitcher	966	303	14	14	1	29	1

2020 SEASON HIGHLIGHTS

- Began season at the Philadelphia alternate training site in Lehigh Valley and had his contract selected on August 11...Did not allow an earned run in his first 9.2 innings of the season and in 11 of his 14 appearances overall...Averaged 14.06 SO/9.0 IP (25 SO, 16.0 IP) and struck out 36.2% of the batters he faced (69 BF).
- Recorded multiple strikeouts in five straight outings (14 SO, 6.2 IP), August 30-Sept. 14, a career-long streak...Tied a career-high four strikeouts on Sept. 14 at Miami...Made his third career start on Sept. 11 at Miami (G2), all of which have come with Phillies... RHH hitters were 4-for-28 (.143), with three walks and 13 strikeouts in 32 plate appearances.

CAREER SNAPSHOT

MID-SEASON ALL-STAR 2008: Peoria (MID) 2014: Iowa (PCL) 2016: Tacoma (PCL)

POST-SEASON ALL-STAR 2006: AZL Cubs (AZL) 2014: Iowa (PCL)

RISING STARS 2009: Mesa (AFL)

PRO CAREER

- ◆ 2019 Began season with MIN...Had a 3.25 ERA (13 ER, 36.0 IP) through his first 36 appearances of the season... Designated for assignment on 7/24...Signed by the Phillies as a free agent on 7/30...Posted a 3.21 ERA (5 ER, 14.0 IP) in his first 13 appearances after joining the club.
- ◆ 2018 Made his second career and second consecutive Opening Day roster... Led LAA in saves (14)...Held RHH to a .231 AVG (31-134).
- 2017 Was 8th among AL relievers in WHIP (0.83)...Made his first career Opening Day roster after at-tending LAA spring training as a non-roster invitee; finished spring training with 17 straight outs via strikeout...Was the only member of LAA's Opening Day bullpen to remain an active member of the bullpen for the whole season...Had a streak of 27 consecutive games (26.1 IP) at Angels Stadium with-out allowing an earned run, start of season-8/4, the second-longest in the ballpark's history trailing only Scott Downs' 28-game streak in 2010-11...34 of his 36 appearances at home were scoreless... Struck out 33.9% of the batters he faced (86 of 254), at the time the 4th-best rate for a reliever in LAA franchise history.
- 2016 Spent majority of season with Tacoma (AAA)...Was named a Pacific Coast League midseason All-Star...Had his
 contract selected by SEA on 8/4, appeared in 1 game and was designated for assignment, 8/6.
- 2015 Began season with lowa (AAA)...Was placed on the IL on 4/6 and had season-ending surgery on 6/16 to remove loose bodies from his right elbow.
- ◆ 2014 Shuttled between Iowa and CHI, appearing in 7 different stints with CHI...Was named a PCL midseason and postseason All-Star, leading the league with 25 saves...Did not allow an earned run in his final 6 ML appearances.
- 2013 Began season with lowa...Had his contract selected by CHI on 6/1...Earned his first career save, 6/29 at SEA, with
 a scoreless 11th inning...Earned his first ML win, 8/10 at STL.
- ◆ 2012 Began season with lowa and had his contract selected by CHI on 5/17...Made his ML debut on 5/17 vs PHI...Had two stints on the 60-day IL: 6/2-8/27 (right elbow stress reaction) and 9/7-end of season (right elbow bone contusion).

PERSONAL/MISCELLANEOUS

Full name RICHARD BLAKE PARKER... Married, wife's name is Jordan; has two sons, Tyce and Caz and a daughter, Jovie... Attended Fayetteville High School (AR) and the University of Arkansas... Converted to pitcher in 2007 after starting his professional career as a position player in CHI's organization... Hit .224 (33-for-147) with 13 2B, 1 3B, 2 HR, 18 RBI in 46 games between the AZL Cubs and Single-A Peoria in the Midwest League (1B/3B)...Hobbies: Spending time outdoors, trout fishing and duck hunting... Signed by: Brian Milner.

PARKER'S CAREER GAME HIGHS

BB's: 2, many times; K's: 4, several, Sept. 14, 2020 at Miami; LONGEST OUTING: 2.0 IP, many; WINNING STREAK: 3 games – 3x, last: 8/18/20-9/3/20 (current); LOSING STREAK: 2 games – 3x, last: 3/30-6/5/19; HR: 2, several, last Sept. 6, 2020 at NY Mets; LAST WIN: Sept. 3, 2020 vs. Washington; LAST SAVE: June 22, 2019 at KC; CONSECUTIVE SCORELESS IP: 19.1 IP, 5/6-6/17/17.



OLIVER PÉREZ

Age: 39, born August 15, 1981 in Culiacan, Mexico **Resides**: Paradise Valley, AZ **Position**: Pitcher

Bats: L Throws: L Height: 6-3 Weight: 225

ML Service: 16 + 093

Contract Status: Signed thru 2021

Acquired: February 18, 2021; Re-signed by Cleveland to a Minor League free agent

contract.

YEAR	CLUB	W-L	ERA	G	GS	CG	SHO	s	V IP	н	R	ER	HR	нв	ВВ	so	WP	вк	OP AVG	PONE	
1999	Peoria	1-2	5.08	15	2	0	0	3	28.1	28	20	16	1	1	16	37	0	2		.270	.341
2000	Idaho Falls	3-1	4.07	5	5	0	0	0	24.1	24	14	11	1	1	9	27	3	0	.270	.303	.340
2001	Ft. Wayne	8-5	3.46	19	19	0	0	0	101.1	84	46	39	9	1	43	98	1	2	.230	.303	.308
	Lake Elsinore	2-4	2.72	9	9	0	0	0	53.0		22	16	4	1	25	62	6	0	.225	.285	.311
2002	Lake Elsinore	3-3	1.85	9	8	0	0	0	48.2		13	10	0	2	24	66	0	0	.209	.209	.310
	Mobile	1-0	1.17	4	4	0	0	0	23.0		3	3	1	0	16	34	4	0	.147	.187	
	San Diego	4-5	3.50	16	15	0	0	0	90.0		37	35	13	5	48	94	3	0	.218	.377	.325
2003	Portland	3-3	3.02	8	8	0	0	0	47.2		20	16	6	4	12	48	1	1	.246	.346	.305
	San Diego	4-7	5.38	19	19	0	0	0	103.2		65	62	20	3	65	117	6	1	.258	.471	.365
	Pittsburgh	0-3	5.87	5	5	0	0	0	23.0		15	15	2	1	12	24	1	0		.435	.371
2004	Pittsburgh	12-10	2.98	30	30	2	1	0	196.0		71	65	22	9	81	239	2	1		.359	.295
2005	Pittsburgh	7-5	5.85	20	20	0	0	0	103.0		68	67	23	6	70	97	3	0	.264	.492	.382
	Indianapolis	0-1	9.90	3	3	0	0	0	10.0		11	11	3	1	12	4	1	0		.605	.474
2006	Pittsburgh	2-10	6.63	15	15	0	0	0	76.0		64	56	13	3	51	61	4	1	.296	.481	.396
	Indianapolis	1-3	5.63	6	6	0	0	0	32.0		21	20	6	2	11	34	1	0		.442	.306
	Norfolk	1-2	6.05	4	4	0	0	0	19.1	18	13	13	4	1	12	26	2	0	.250	.486	.360
	New York-NL	1-3	6.38	7	7	1	1	0	36.2		26	26	7	3	17	41	1	0	.287	.469	.370
2007	New York-NL	15-10	3.56	29	29	0	0	0	177.0		90	70	22	7	79	174	6	0	.229	.382	
0000	GCL Mets	0-0	0.00	1	1	0	0	0	4.0	_	0	0	0	_1	0	7	0	0	.143	.143	.200
2008	New York-NL	10-7	4.22		#34	0	0	0	194.0		100	91	24	11	105	180	9	1	.234	.387	.338
2009	New York-NL	3-4	6.82	14	14	0	0	0	66.0		51	50	12	4	58	62	2	0	.273	.486	.411
	Buffalo	0-2	3.86	2	2	0	0	0	9.1	8	4	4	1	0	9	9	0	0		.429	
	St. Lucie	0-1 1-0	6.00	1	1	0	0	0	3.0 5.0		6 0	2	1	0	1	3 6	0	0	.438	.750 .125	.444
2010	Brooklyn New York-NL	0-5	0.00	17	7	0	0	0	5.0 46.1	54	37	35	9	4	42	37	4	0	.125		.429
2010	St. Lucie	1-1	4.63	2	2	0	0	0	11.2		6	6	2	1	42	14	1	0	.167	.381	.255
	Buffalo	0-0	2.31	2	2	0	0	0	11.2		4	3	2	2	7	10	2	0	.233	.419	.255
2011	Harrisburg	3-5	3.09	16	15	0	0	0	75.2		34	26	10	4	27	58	4	0	.268	.433	.336
2012	Tacoma	2-2	4.65	22	0	0	0	1	31.0		16	16	4	0	19	42	3	0			
2012	Seattle	1-3	2.12	33	0	0	0	0	29.2		7	7	1	0	10	24	2	0	.243	.324	.303
2013	Seattle	3-3	3.74	61	0	0	0	2	53.0		23	22	6	1	26	74	1	0	.249	.393	.338
2014	Arizona	3-4	2.91	68	0	0	0	0	58.2		25	19	5	7	24	76	3	3	.226		
2015	Arizona	2-1	3.10	48	0	0	0	0	29.0		12	10	2	4	11	37	2	0	.223	.313	.315
2010	Houston	0-3	6.75	22	0	0	0	0	12.0		12	9	2	0	4	14	1	0	.275	.471	.327
2016	Washington	2-3	4.95	64	0	Ő	Ö	0	40.0		22	22	4	7	20	46	5	0	.248	.392	.359
2017	Washington	0-0	4.64	50	0	0	0	1	33.0		17	17	4	4	12	39	1	1	.254		
2018	Scranton/WB	1-0	2.57	16	0	0	0	0	14.0		5	4	1	1	3	15	0	0	.327	.462	.362
	CLEVELAND	1-1	1.39	51	0	0	0	0	32.1	17	6	5	1	2	7	43	1	0	.155	.200	.217
2019	CLEVELAND	2-4	3.98	67	0	0	0	1	40.2	38	20	18	5	3	12	48	1	0	.242	.427	.306
2020	CLEVELAND	1-1	2.00	21	0	0	0	1	18.0		5	4	0	3	6	14	0	0	.210	.258	.306
Minor	Lge. Totals	31-35	3.52	145	92	0	0	4	553.0	496	258	216	56	23	251	600	30	5	.241	.186	.327
	ELAND TOTALS	4-6	2.67	139	0	0	0	2	91.0	68	31	27	6	8	25	105	2	0	.207	.319	.277
	can League	8-15	3.15	255	0	0	0	4	185.2		73	65	15	9	65	217	6	0	.230	.353	.303
	ial League	65-77	4.53		195	3	2		1272.1		700	640	182	_		1324	52	8	.244	.415	
MLB T	OTALS	73-92	4.35	691	195	3	2	5	1458.0	1323	773	705	197	87	760	1541	58	8	.242	.407	.341

POSTSEASON PITCHING RECORD

YEAR	CLUB	W-L	ERA	G	GS	CG	SHO	SV	IP	Н	R	ER	HR	HB	BB	SO	WP	BK
2006	NYM (NLCS vSTL)	1-0	4.63	2	2	0	0	0	11.2	13	6	6	3	1	3	7	0	0
2015	HOU (ALDS vKC)	0-0	27.00	2	0	0	0	0	0.1	2	1	1	0	0	1	0	0	0
2016	WSH (NLDS vLA)	0-0	0.00	4	0	0	0	0	3.1	1	0	0	0	1	1	3	0	0
2017	WSH (NLDS vCHI)	1-0	0.00	2	0	0	0	0	1.0	1	0	0	0	0	0	0	0	0
2020	CLE (ALWC vNYY	0-0	0.00	1	0	0	0	0	0.1	1	0	0	0	0	0	0	0	0
	TOTALS	2-0	3 72	11	2	Λ.	Λ.	Λ.	16.2	10	7	7	2	2	5	10	n	_

WORLD BASEBALL CLASSIC PITCHING RECORD

YEARS CLUB	W-L	ERA	G	GS	CG	SHO	SV	IP	Н	R	ER	HR	HB	BB	SO	WP BK
'06/09/13 Team Mexico	0-1	5.73	5	3	0	0	0	11.0	14	8	7	5	0	7	11	1 0

CAREER TRANSACTIONS

- 1999 Signed by the San Diego Padres as an amateur free agent, 3/4.
- 2000 Loaned to Yucatan of the Mexican League, 6/2-22 & 7/18-9/6.
- 2002 DL left shoulder strain, 8/7-9/1
- 2003 Traded by San Diego to the Pittsburgh Pirates along with Jason Bay and Cory Stewart in exchange for Brian Giles, 8/26.
- 2005 DL broken left big toe, 7/22-9/2...rehab at AAA Indianapolis,8/22-9/1.
- 2006 Traded by Pittsburgh to the New York Mets with Roberto Hernandez in exchange for Xavier Nady, 7/31.
- 2007 DL lower back stiffness. 6/27-7/14...rehab GCL Mets. 7/10-14.
- 2009 Signed as a free agent by the New York Mets, 2/2.
- 2009 DL patellar tendinitis, right knee, 5/3-7/7...rehab AAA Buffalo, 5/26-28 & 7/2-7...rehab A St. Lucie, 6/22-27 & A Brooklyn, 6/28-7/1.
- 2009 DL patellar tendinitis, right knee, 8/24-remainder.
- 2010 DL patellar tendinitis, right knee, 6/1-7/20...rehab A St. Lucie, 6/30-7/7 & AAA Buffalo, 7/8-18.
- 2011 Released by the New York Mets. 3/21. Signed as a free agent by the Washington Nationals, 3/23.
- 2012 Signed as a free agent by the Seattle Mariners, 2/1.
- 2014 Signed as a free agent by Arizona, 3/13.
- 2015 Traded by Arizona to Houston for Junior Garcia, 8/8.
 - Released by Cincinnati. 3/22.
- 2018 Signed as a free agent by the Cincinnati Reds. 2/24.
- 2018 Signed as a free agent by the New York Yankees, 3/30.
- 2018 Signed as a free agent with Cleveland, 6/2.
- 2019 Re-signed as a free agent with Cleveland, 1/25.
- 2021 Re-signed as a free agent with Cleveland, 2/18.

Signed as a free agent by the Washington Nationals, 12/11.

Released by New York, 6/1.

2020 Granted free agency, 10/28

						FIE	LDING BY PC	SITION						
			2020)						(CAREER			
PCT	G	PO	Α	Е	TC	DP		PCT	G	PO	Α	Е	TC	DP
1.000	21	0	2	0	2	0	Pitcher	.944	691	37	150	11	198	11

2020 SEASON HIGHLIGHTS/CAREER HIGHLIGHTS

- ◆ Has appeared in 18 seasons, most ever for a Mexican-born player in MLB history...Posted 16 scoreless appearances in 2020 as lefties hit just .185 (5-for-27)...From August 16 to the end of the season he posted an ERA of 2.45 (11.0IP, 11H, 4R/3ER, 5BB, 8SO)...Appeared in 1 games in the AL Wild Card Series vs. New York (0.1IP, 1H, 0R).
- ◆ CAREER: Owns second-most appearances (691) & third-most strikeouts (1541) among Mexican-born pitchers in MLB history ... Led the N.L. in SO per 9.0 IP in 2004 (11.0) and finished in the top 10 in ERA in the N.L. in 2004 and 2007...34 starts in 2008 with the Mets were tied for most in the N.L...Oliver pitched for Team Mexico in the 2006, 2009 and 2013 World Baseball Classic tournaments... Started both the final home opener and final game at Shea Stadium for the NY Mets in 2008.

2018 & 2019 SEASON HIGHLIGHTS

- ◆ 2019 Spent his second season in the Cleveland bullpen as the primary left-handed option for Terry Francona, leading the team in holds (22), which were 12th-most among American League relievers...Recorded scoreless outings in 53 of his 67 appearances, posting a 1.96 ERA from June 15 through Sept. 11 (18.1IP, 15H, 4ER, 19SO)... Recorded the 1500th strikeout of his Major League career on May 29 at Boston.
- 2018 The June acquisition became a key member of the Indians bullpen from the moment he arrived, leading the team with 15 holds while recording scoreless appearances in 46 of his 51 outings and recording the highest WAR of any reliever on the staff(1.3)...His inherited runners scored pct. of 9.3 (4-of-43) was the lowest in the A.L....Was signed as a free agent on 6/2 after being granted his release from New York-AL...Spent the exhibition season with Cincinnati after signing on 2/25 and signed with the Yankees on March 30 following his release by the Reds... Yielded only 7.2 baserunners per 9.0 IP and an OPS of .417 for the season (.490 OPS to LHH; .322 OPS to RHH), allowing just three extra-base hits.

PERSONAL/MISCELLANEOUS

Full name OLIVER PÉREZ...Married, Luz...Four kids: Oliver Jr., Lucianna, Maximo and Olianna...Attended Cobales High School in Culiacan, Mexico....Signed his first professional contract at the age of 16 with the Leones De Yucatan of the Mexican Summer League in 1998...Was a member of the 2002 Caribbean World Series champion Tometeros de Culiacan.

PÉREZ'S CAREER GAME HIGHS

K's (relief): 4, five times; BB (relief): 3, two times; LONGEST OUTING (relief): 3.0 innings, June 1, 2015 vs. Atlanta (w/ ARI); HR: 2, two times, last April 15, 2019 at Seattle; LAST SAVE: August 9, 2020 at CWS; LAST WIN: Aug. 16, 2020 at Detroit; CONSECUTIVE SCORELESS APPS: 22 games, June 17-August 12, 2015 (w/ARI & HOU); CONSECUTIVE SCORELESS INNINGS: 16.1IP (21G), July 13-September 14, 2012 (w/SEA).



ROBERTO PÉREZ 55

Age: 32, born December 23, 1988 in Mayaguez, PR

Resides: Orlando, FL Position: Catcher or robperez2015

Bats: R Throws: R Height: 5-11 Weight: 207

ML Service: 6 + 083

Contract Status: Signed thru 2021 w/a 2022 club option.

Acquired: Selected by Cleveland in the 33rd round (1,011th overall) of the 2008 First-Year

Player Draft.

			_		_																_
	CLUB	AVG	G	AB	R	Н_	2B	3B	HR	RBI	SH		HB		SO	SB	CS	SLG	OBP	OPS	<u>E</u>
2009	Mahoning Valley	.214	4	14	3	3	1	0	0	1	0	0	0	1	4	0	0	.286	.267	.552	0
	CLE AZL	.351	34	131	24	46	12	0	3	31	1	1	5	16	28	4	1	.511	.438	.949	5
	Lake County	.240	17	50	10	12	1	0	0	5	0	1	4	8	19	0	1	.260	.381	.641	1
2010	Lake County	.217	118	378	54	82	22	3	6	38	2	1	5	80	88	1	2	.339	.360	.699	3
2011	Kinston	.225	94	284	30	64	16	1	2	30	3	1	1	62	79	1	0	.310	.365	.675	8
2012	Akron	.212	95	283	31	60	16	2	1	31	7	4	6	49	67	0	1	.293	.336	.630	8
2013	Akron	.247	32	93	10	23	6	0	2	10	0	0	3	32	25	1	1	.376	.453	.829	2
	Columbus	.176	67	187	16	33	12	0	0	24	6	4	3	22	59	0	1	.241	.269	.509	7
2014	Columbus	.305	53	174	29	53	11	1	8	43	4	1	1	29	51	1	0	.517	.405	.922	3
	CLEVELAND	.271	29	85	10	23	5	0	1	4	5	0	0	5	26	0	0	.365	.311	.676	3
2015	CLEVELAND	.228	70	184	30	42	9	1	7	21	5	2	2	33	64	0	0	.402	.348	.751	4
2016	CLEVELAND	.183	61	153	14	28	6	1	3	17	5	3	0	23	44	0	0	.294	.285	.579	2
	CLE AZL	.333	6	9	4	3	0	0	0	3	0	0	0	5	1	0	0	.333	.571	.905	0
	Lake County	.000	1	2	0	0	0	0	0	0	0	0	0	1	0	0	0	.000	.333	.333	0
	Columbus	.400	2	5	1	2	1	0	0	0	0	0	0	2	1	0	0	.600	.571	1.171	0
2017	CLEVELAND	.207	73	217	22	45	12	0	8	38	4	1	0	26	71	0	1	.373	.291	.664	2
2018	CLEVELAND	.168	62	179	16	30	9	1	2	19	7	2	1	21	70	1	0	.263	.256	.519	5
2019	CLEVELAND	.239	119	389	46	93	9	1	24	63	7	4	4	45	127	0	0	.452	.321	.774	3
2020	CLEVELAND	.165	32	97	6	16	2	0	1	5	0	0	2	11	38	0	0	.216	.264	.480	0
Minor	Lge. Totals	.237	523	1610	212	381	98	7	22	216	23	13	28	307	422	8	7	.347	.365	.713	37
CLEVE	ELAND TOTALS	.212	446	1304	144	277	52	4	46	167	33	12	9	164	440	1	1	.364	.302	.666	19
Ameri	can League	.212	446	1304	144	277	52	4	46	167	33	12	9	164	440	1	1	.364	.302	.666	19
Nation	al League																				
MLB T	OTALS	.212	446	1304	144	277	52	4	46	167	33	12	9	164	440	1	1	.364	.302	.666	19

CAREER TRANSACTIONS

- 2006 Selected by the Los Angeles Dodgers in the 29th round of the June draft, did not sign.
- 2008 Selected by Cleveland in the 33rd round (1011th) of the June draft. Signed, 8/11.
- 2016 DL right thumb fracture/surgery, 5/1-7/17...rehab Rookie CLE AZL, 7/3-11...rehab A Lake County, 7/13...rehab AAA Columbus, 7/14-17.
- 2020 IL right shoulder strain, 7/29-8/17.

								POS	STSEA	SON F	RECO	RD								
YEAR	CLUB		A۱	VG	G	AB	R	Н	2B	3B	HR	RBI	SH	SF	HBP	ВВ	SO	SB	CS	Е
2016	CLE (A	ALDS vB	OS) .2	22	3	9	3	2	0	0	1	1	0	0	0	2	2	0	0	0
	CLE (ALCS vT0	DR) .1	43	5	14	0	2	1	0	0	1	1	0	0	1	7	0	0	0
	CLE (\	WS vCHI	.2	00	7	20	2	4	0	0	2	5	1	0	0	4	6	0	0	1
2017	CLE (ALDS vN	YY).30	00	4	10	1	3	0	0	1	2	0	0	0	2	3	0	0	1
2020	CLE (A	ALWC vN	YY).33	33	2	6	0	2	0	0	0	1	0	0	1	0	2	0	0	0
	TOTA	LS	.2	20	21	59	6	13	1	0	4	10	2	0	1	9	20	0	0	2
							W	/ODI	D BAS	EDAI		, eeic								
							-													
YEAR	CLUB			VG	G	AB	R	Н	2B	3B	HR	RBI	SH	SF	HBP	BB	SO	SB	CS	E
2017	Puert	o Rico	.14	43	2	7	2	1	0	0	0	0	0	0	0	2	1	0	0	0
									D.I.I.O	D\/ D	00IT									
								FIEL	DING	BYP	08111	ON								
				20)20								CAR	EER						
	_			_																
PCT	G	PO	Α	Е	TC	DP	PB				P	CT	G	PO	A		E	TC	DP	PB

2020 SEASON HIGHLIGHTS

- ◆ Captured his second straight Rawlings Gold Glove Award, just the second catcher in franchise history (Ray Fosse, 1970-71) to garner multiple Gold Gloves...Led all Major League catchers in SB/caught stealing pct., throwing out 9-of-13 (69%) of would-be base stealers... Carries a career-best 126-game errorless streak into 2021 and has not been charged with a passed ball since Sept. 4, 2018 (158 games), the longest such streak by an MLB catcher since 2005 (Dan Wilson, 180 games).
- ◆ Was a repeat winner of a Fielding Bible Award (Baseball Info Solutions) in 2020, finishing third in the American League in Defensive Runs Saved (6) as the staff posted a 3.23 ERA over his 32 games behind the plate...Became the first repeat winner at catcher since Buster Posey in 2015 and 2016.
- Offensively, he was limited much of the season with a right shoulder strain, hitting .165 (16-for-97) during the shortened campaign...Was the sixth-lowest average in the league (min. 100 PA)...His longest hitting streak was 3 games and his longest on-base streak was 5 contests... Was on the 10-day Injured List w/a right shoulder strain, July 29-Aug. 17, that lingered the remainder of the year... Was 5-for-last-38 (.132) over his last 13 games (9/11-on)...1 XBH, 0RBI last 17 games.

PRO CAREER

◆ 2019 Became the first Cleveland catcher to earn a Rawlings Gold Glove since Sandy Alomar in 1990... Also earned a BIS Fielding Bible Award and was named Major League Defensive Player of the Year by Wilson... Had an outstanding year in his first season as the starting backstop, recording the 3rd-highest bWAR among all Major League

catchers (3.9), the highest single-season mark by a Tribe catcher since Yan Gomes in 2014 (4.0)...Collected career-highs in numerous offensive category and his 23 home runs as a catcher ranked tied for 5th among MLB catchers and were the 2nd-highest singleseason total in franchise history...His 30 Defensive Runs Saved outpaced all other Major League catchers by at least 17 runs and was tied for the highest total by a catcher since Baseball Info Solutions (BIS) began tracking the metric in 2003...Club went 68-46 (.596) in his 114 starts and posted a 3.58 ERA with him behind the plate (395ER/993.2IP)... Compiled a franchise record .997 fielding percentage (3 errors/1137 total chances) and did not record a passed ball in 118 games and 993.2 innings behind the plate, just the fourth catcher since at least 1930 with at least 118 games caught without a passed ball... Cleveland pitchers hurled the second-fewest wild pitches (42) in the American League and the third-fewest stolen bases (53) allowed in MLB, the fewest in the AL..Threw out 20 of 49 (40.8%) potential base stealers on the season, best mark in the AL...The Tribe yielded only 17 stolen bases in 28 attempts in 74 second half games...Batted .256 (52-for-203) with 16 homers and 36 RBI (.872 OPS) in the first half before falling back to a .220 (41-for-186) mark after the break (.666 OPS)...Ranked 8th in the AL in batting average in September (.344)...Raised his batting average .071 points in 2019 from 2018 and his OPS went from .519 to .774...Homered in a career-high four straight games, 6/4-8... Enjoyed his first career two-homer regular season game 7/31 vs. Houston (homered twice in G1 of the 2016 WS).

◆ 2018 Defensive stalwart made 55 starts (58 games overall) at catcher, as the club recorded a 35-20 (.636) record and a 3.76 ERA (199ER/476.2 IP) with Pérez calling the signals...Threw out 9 of 36 (25%) potential base stealers...Recorded four hits over his last three games (4-for-12, 2 2B, 5 RBI) to raise batting average from .156 to .168, still the lowest recorded average in the A.L. (min. 200 plate appearances)... Enjoyed career game on 9/8 at Toronto, recording HR, 2B and single-game careerhigh 4 RBI, becoming first CLE player to collect four RBI and six total bases in a single inning (top of 5th) since Matt Williams in Aug. 1997...Was tied for fourth in A.L. with team-high 7 sacrifice bunts....Recorded a .368 on-base pct. vs. LHP... After the season batted .333 (23-for-69) for Licey in 24 games in Dominican Winter League (4 2B, HR, 11 RBI, .853 OPS).

CAREER SNAPSHOT

RAWLINGS A.L. GOLD GLOVE

2020: Cleveland (A.L.) 2019: Cleveland (A.L.)

WILSON MLB DEFENSIVE PLAYER OF THE YEAR

BIS FIELDING BIBLE AWARD

2020: Cleveland (A.L.) 2019: Cleveland (A.L.)

CTRIBE TIDBITS

Did not learn English until he was in college at age 17

2006 draft but didn't want to be another Latin catcher who could not communicate with his pitchers. Felt Speaking English helped him take charge and be a leader as a catcher.

for \$10,000.

Biggest period of adversity was 2013 when he had Bells Palsy in Triple-A. The lingering affects of which

Single-Season bWAR, 2019 MLB Catchers

1. J.T. Realmuto (PHI) 4.4 2. Mitch Garver (MIN) 4.0

3.9 3. Roberto Pérez (CLE)

4. Robinson Chirinos (HOU) 3.8 James McCann (CWS) 3.8

6. Willson Contreras (CHI) 3.1 Gary Sánchez (NYY) 3 1

Single-Season CLE History HOME RUNS AS A C

1. John Romano 25 (1962) 2. Roberto Pérez 23 (2019) 3. Victor Martinez 22 (2007) 21 (2008) 4. Kelly Shoppach Sandy Alomar 21 (1997) John Romano 21 (1961) Victor Martinez 21 (2004)

Highest Caught Stealing %, **Active MLB Catchers**

GS SB CS CS% Roberto Pérez 404 129 80 38.3 1923 519 299 36.6 Yadier Molina Christian Vázquez 394 137 77 36.0 Martín Maldonado 642 229 109 32.2 René Rivera 412 225 107 32.2 +min. 300 starts (STATS LLC; +All hail from Puerto Rico

◆ 2017 Spent entire season on active roster, signing a long-term extension in spring training and was a force with men on base while guiding the staff to a 3.22 ERA behind the plate...During Cleveland' historic 22-game winning streak, Perez hit .378 (14/37) in 12 games (10 starts) with 4 doubles, 4 homers, and 13 RBI...Appeared in 19 games behind the plate in September/October, starting 17 of the club's final 30 contests (caught 146.0 of 270.0IP Sept/Oct innings)...The club was 44-22 (.667) in his starts at catcher...Member of Puerto Rico in WBC (appeared in 2 games backing up Yadier Molina)...Threw out 39.2% (11/28) of potential basestealers.

Lowest Catche	r ERA, 2	015-20
Player	GS	ERA
Roberto Pérez	404	3.55
Matt Wieters	341	3.77
Yasmani Grandal	485	3.81
Yan Gomes	386	3.83
Willson Contreras	386	3.89
Gary Sánchez	333	3.89

- ▶ 2016 Spent entire season between Cleveland and the DL after suffering a broken right thumb and ligament damage on a tag play at home plate on 4/30 at Philadelphia...Played in only four games (15 plate appearances) in April due to rain outs and off days before being injured and placed on D.L. on 5/1...Underwent right thumb surgery (Dr. Thomas Graham) on 5/6 to repair an avulsion fracture in thumb...Rehabbed in Goodyear, AZ until beginning rehab stints in AZL, Lake County and Columbus from 7/3-17...Got off to a slow start off the D.L., starting the year 0-for-16 (eight walks) before notching first hit on 7/24...Threw out KC's Terrance Gore on 9/21 in 9th inning to preserve a 4-3 win, the first time in 18 attempts Gore was caught stealing in the regular season (also threw Gore out on 10/2 at KC)...Started all 15 games in the Postseason, hitting .186 (8-43) with a 2B. 3 HR and 7 RBI...With his two HR and four RBI in Game 1 of the World Series, became first player from Puerto Rico and first nine-hole batter to homer twice in one World Series game (3rd CLE player all-time in PS game, Ramirez/Thome)...Fifth catcher to hit two HR in World Series game; first since Gary Carter in 1986 Mets at BOS (G4)... Tied franchise record for RBI in a World Series game with four (Sandy Alomar Jr. 1997 Game 5 and Elmer Smith 1920 Game 5).
- ◆ 2015 Led the Majors with a 39% caught stealing percentage. (min. 40 SB attempts; 16/41).
- ◆ 2014 Split the season between AAA Columbus and Cleveland in first taste of Major League action in his sixth pro season... Was with Cleveland from 7/8 on..At time of his selection, he was 11th in the International League in RBI (43, 6th-most in the organization) despite missing over two weeks, 5/13-28, with a strained left hamstring...Was an I.L. Mid-Season All-Star selection...Made his Major League debut on 7/10 vs. New York-AL, going 2-for-3 with 2 runs scored, a homer and 2RBI... Collected first hit off David Phelps in the 6th inning and hit his first MLB HR/RBI off Jim Miller the next inning...Named 15thbest prospect in Cleveland system entering 2015 (Baseball America).
- 2013 Hit a combined .200 (56/280) with 18 2B, 2 HR and 34 RBI in 99 games, drawing 54 walks for an on-base pct of .337... Named by Baseball America as the Best Defensive Catcher in the system entering 2014.
- ◆ 2011 Spent the entire season at Class-A Kinston of the Carolina League where he recorded an on-base percentage of .365...Had a pair of four-walk games in 2011 for Kinston...Was sixth in the Carolina League in walks (62) despite playing just 94 games and his .365 on-base percentage would have been second in the league with enough plate appearances...Played for Mayaguez in Puerto Rico and in Arizona Fall League after the season...In the AFL hit .226 (12/53) w/a 2B, 4HR, 11RBI, 13BB, .382OB, .854OPS.
- ◆ 2010 Spent season at A Lake County...Was seventh in the league in walks (80)... Had on-base pct of .360...Named to the Midwest League All-Starteam...Hit .228 offRHP and .171 offLHP...Threw out 40% (50-125) of runners attempting to steal.
- ◆ 2009 Ranked second in the Arizona League in on-base pct. (.438), fourth in avg (.351) and fourth in OPS (.949).

ROBERTO'S FAVORITES

Favorite Movie: Law Abiding Citizen Favorite Group/Artist: Daddy Yankee

Favorite Athlete Growing Up: Roberto Clemente

Favorite Team Growing Up: LA Lakers Person Who Has Most Influenced You: Mom (Lilliam)

Favorite Road City: Chicago

Favorite Road Stadium: Target Field Favorite TV Show: SportsCenter

Full name ROBERTO ANDRÉS PÉREZ...Wife, Dianis...Three sons, Liam, Sebastian and Roberto Andres...Attended Lake City Community College in Lake City, FL (now called Florida Gateway College)...Hit .382 in 2008 with 18 2B and 53 RBI...Was originally drafted by the Los Angeles Dodgers in the 29th round of the 2006 Draft...Regular Tribe Fest participant.

PÉREZ'S CAREER GAME HIGHS

HITS: 4, two times, last July 6, 2019 at Cincinnati; RUNS: 3, three times, last June 14, 2019 at Detroit; DOUBLES: 2, four times, last June 18, 2018 vs. CWS; HR: 2, July 31, 2019 vs. Houston (also 2 HR in Game 1 of 2016 World Series); RBI: 4, three times, Sept. 3, 2019 vs. CWS (also 4 in Game 1 of 2016 World Series); SB: 1, Aug. 11, 2018 at CWS; BB: 3, three times, last April 24, 2016 at Detroit; HITTING STREAK: 9 games, Aug. 19 - Sept. 4, 2017; GRAND SLAMS: N/A; LEAD-OFF HR: N/A; WALK-OFF HR:.N/A; PINCH-HIT HR: N/A.

PERSONAL/MISCELLANEOUS



7ACH PLESAC

Throws: R

Weight: 215

Age: 26, born January 21, 1995 in Crown Point, IN @zplesac Resides: Crown Point, IN Position: Pitcher zachplesac Height: 6-3

ML Service: 1 + 086

Contract Status (options remaining): Signed thru 2021 (2)

Acquired: Selected by Cleveland in the 12th round (362nd overall) of the 2016 First-Year

Player Draft.

Bats: R

																			OP	PONE	NTS
YEAR	CLUB	W-L	ERA	G	GS	CG	SHO	S١	/ IP	Н	R	ER	HR	ΗВ	BB	SO	WP	BK	AVG	SLG	OBP
2017	Mahoning Valley	0-1	1.38	8	7	0		0	26.0	14	4	4	0	3	8	31	2	3	.161	.218	.255
	Lake County	1-1	3.60	6	6	0	0	0	25.0	19	11	10	2	3	6	19	2	1	.211	.322	.277
2018	Lynchburg	8-5	4.04	22	22	1	1	0	122.2	124	63	55	8	3	33	111	8	3	.264	.397	.316
	Akron	3-1	2.45	4	4	0	0	0	22.0	19	6	6	1	1	4	21	2	0	.235	.296	.279
2019	Akron	1-1	0.96	6	6	0	0	0	37.1	23	4	4	0	0	6	34	0	1	.176	.221	.212
	Columbus	3-1	2.73	4	4	0	0	0	26.1	19	8	8	2	2	3	31	1	0	.198	.302	.238
	CLEVELAND	8-6	3.81	21	21	1	1	0	115.2	102	52	49	19	3	40	88	1	0	.237	.437	.307
2020	CLEVELAND	4-2	2.28	8	8	0	0	0	55.1	38	14	14	8	1	6	57	0	0	.191	.347	.218
Minor	Lge. Totals	16-10	3.02	50	49	1	1	0	259.1	218	96	87	13	12	60	247	15	8	.229	.331	.282
CLEVI	ELAND TOTALS	12-8	3.32	29	29	1	1	0	171.0	140	66	63	27	4	46	145	1	0	.223	.409	.280
Ameri	can League	12-8	3.32	29	29	1	1	0	171.0	140	66	63	27	4	46	145	1	0	.223	.409	.280
Nation	nal League																				
MLB T	OTALS	12-8	3.32	29	29	1	1	0	171.0	140	66	63	27	4	46	145	1	0	.223	.409	.280

CAREER TRANSACTIONS

2016 Selected by Cleveland in the 12th round (362nd overall) of the June Draft. Signed 6/22.

						FIEL	DING BY P	OSITION						
			2020							(CAREER			
PCT	G	PO	Α	Е	TC	DP		PCT	G	PO	Α	E	TC	DP
1.000	8	5	8	0	13	0	Pitcher	.949	29	16	21	2	39	2
						PI	CHERS HI	TTING						
			2020								CAREER			
AVG		AB	Н		HR	RBI		AVG	AB	<u> </u>	H	HR		RBI

2020 SEASON HIGHLIGHTS

- ◆ Had an outstanding season, posting the best strikeout-to-walk ratio in MLB (9.5:1), the third-lowest ERA in the American League (2.28) among pitchers with at least 50 IP and finishing fifth-lowest average against (.191) using the same standard...Was tied for ninth in the AL in quality starts (6) despite spending 21 days on the Restricted List and at the Alternate Training Site, August 11-31 due to a team-related infraction.
- ◆ Worked at least 6.0 IP in all 8 starts, allowed 1 run-or-less in 5 of his 8 starts and recorded his first two career double-digit strikeout starts (11, two times, last on Sept. 18 at DET)... Turned in the third known immaculate inning in CLE history in that start at DET (2nd inning)...Allowed 6 home runs and 11 runs overall on the season (8 overall runs via HR).
- ◆ Began the campaign as the fifth starter, making season debut on July 29 vs. Chicago-AL, working a season-high 8.0 IP...Set a then career-high 11 SO and retired 24 of 27 batters faced...Became 7th starter in franchise history to work 8.0+ innings with 11+ K's, 3-or-fewer hits & zero BB's allowed; first since Bieber on 6/30/19 at BAL..Was among the three finalists for a Rawlings Gold Glove (AL Pitcher) and did not record an error in his 13 TC (T5th-most among AL Ps)...Was slated to start the third game of the club's AL Wild Card Series vs. New York-AL.
- ◆ Right-handed batters hit just .180 (20-for-111, 4 HR) off him...Batters hit .161 (9-for-56) with runners on base and .111 (2-for-18) with RISP...Picked off 2 runners (8 career), yielded only 1 steal (1 CS).

2020 MAJOR LEAGUE SO: BB RATIO (min. 50 IP)

 Zach Plesac (CLE) 9.14 Marco Gonzales(SEA) Kyle Hendricks (CHI) 8.00 Kenta Maeda (MIN) 8.00

Clayton Kershaw(LA)

2020 AMERICAN LEAGUE ERA LEADERS (min. 50 IP) 1.63

1. Shane Bieber (CLE) 2. Dallas Keuchel(CWS) 1.99 3. Zach Plesac (CLE) 2.28 4. Chris Bassitt (OAK) 2.29 Brad Keller (KC) 2.47 6. Hyun Jin Ryu (TOR) 2.69

AVG. AGAINST (min. 50 IP) 1. Shane Bieber (CLE) .167

2. Kenta Maeda (MIN) .168 .184 3. Lucas Giolito (CWS) 4. Cristian Javier (HOU) .188 5. Zach Plesac (CLE) .191 6. Gerrit Cole (NYY) .197 .200 7. Tyler Glasnow (TB)

7.75

PRO CAREER

◆ 2019 Enjoyed a solid rookie campaign in his first taste of Major League action in just his third professional season...Recorded the second-lowest ERA among American League rookies (3.81, min. 15 GS) and finished third in rookie wins (8) and 6th in IP (115.2) while recording the 3rd-lowest rookie average against (.237)...Recorded his first career CG and shutout 9/10 at Los Angeles-AL, becoming the first Cleveland rookie pitcher to record a shutout since Jeremy Sowers threw two shutouts in 2006 and was the third rookie pitcher to accomplish the feat in 2019 (Miami's Sandy Alcantara, 2, and Seattle's Yusei Kikuchi)...Plesac picked off six runners, all at first base, the most in the Majors...The right-hander allowed just one stolen base and two stolen base attempts in his 21 starts...His 6 pickoffs are the most by a Cleveland rookie pitcher since 1974 and the most in the Majors by a rookie since Atlanta's Julio Teheran

2019 AL ROOKIE LEADERS ERA (min. 15 GS)

1. John Means (BAL) 3.60 2. Zach Plesac (CLE) 3.81 Griffin Canning (LAA) 4.58

AVG, AGAINST (min. 15 GS) 1. John Means (BAL) .234

.235 Griffin Canning (LAA) 3. Zach Plesac (CLE) .237

nabbed 8 in 2013... Just one of 16 right-handed pitchers in the Majors with 6+ pickoffs in their rookie season since 1974... Zach became the first pitcher to pick off at least one baserunner in each of his first two career Major League starts since Chicago-NL's Geremi Gonzalez in 1997 and is one of nine pitchers in the Majors to accomplish the feat since 1908...Zach threw 7.0+ innings and allowed 2-or-fewer earned runs in 4 of his first 6 career starts, becoming the first member of the Tribe to do so since John Farrell in 1987... Worked at least 7.0 innings in 5 of his first 7 starts, the most by a Major League pitcher in his first 7 career starts since Philadelphia's Jerad Eickhoff (5) in 2015...Worked at least 5.0-innings in 16 of his 21 starts... Zach joined Uncle Dan in collecting their first Major League wins vs. the Yankees and their first losses against Chicago-AL...The two did so in reverse order, as Dan won on 4/18/86 at New York-AL and lost on 4/23/86 vs. Chicago-AL, while Zach lost on 6/2 at Chicago-AL and won on 6/7 vs. New York-AL...Made his Major League debut on 5/28 at Boston, a 7-5 CLE win (ND, 5.1IP, 4H, 1R/ER, 1BB, 2SO)...He entered the 2019 season not among the top 30 prospects in Cleveland system by MLB.com nor Baseball America...Began 2019 with Akron, posting a 1-1 record with a 0.96 ERA (4ER/37.1IP) with six walks and 34 strikeouts in 6 starts for the RubberDucks before being promoted to Columbus on 5/11.

- ◆ 2018 Led the organization in wins (11)...Finished the season 4th in WHIP (1.28) and 9th in ERA (4.04) in the Carolina League among qualified starters.
- ◆ 2017 Allowed just four runs over 26.0 innings (7 starts) for Mahoning Valley before earning a call up to Lake County... Across both levels, opposing batters hit just .186.

PERSONAL/MISCELLANEOUS

Full name ZACH ROBERT PLESAC..Single...Three-year varsity letter winner at Crown Point (IN) High School where he also played basketball and football...Two-time all-conference and all-area in FB. scoring 12 touchdowns and set a school record for most receptions in a single season...Played three seasons at Ball State, earning 2014 MAC Freshman of the Year honors. Collegiate Baseball National Freshman Pitcher of the Year honors and was named all MAC Conference first team, going 12-2 with a 2.11 ERA in 25 games (6GS, 85.1IP, 75H, 20ER)...Also named Louisville Slugger All-America Third Team...As a sophomore, posted a 3.27 ERA in 16 starts, earning 2015 All-MAC Second Team accolades...At one point in sophomore year threw four straight complete games...Junior year was cut short due to reconstructive right elbow surgery in early May...Also made 27 starts as a position player for the Cardinals, hitting .276 (29-for-105, 2 HR, 23 RBI)....2020 Tribe Fest participant.

PLESAC'S FAVORITES

Favorite Movie: Tusk

Favorite Group/Artist: Future

Favorite School Subject: Gvm

Favorite Athlete Growing Up: Derek Jeter

Favorite Off-Field Activity: Traveling / Golf

Favorite Team(s) Growing Up: Uncle Dan's team

Persons Who Has Most Influenced: My Brothers

Favorite Road City: Chicago

Favorite Road Stadium: Fenway Park

Favorite TV Show: Shooter

PLESAC'S CAREER GAME HIGHS

K's: 11, two times, last Sept. 18, 2020 at Detroit; BB's: 5, June 18, 2019 at Texas; LONGEST START: 9.0IP, Sept. 10, 2019 at LAA; WINNING STREAK: 3 games, two times, last Aug. 8-Sept. 7, 2020; LOSING STREAK: 2 games, Aug. 31-Sept. 5, 2019; HR: 3, three times, last Sept. 12, 2019 at Minnesota; LAST WIN: Sept. 18, 2020 at Detroit; LAST SAVE: N/A; SHORTEST START: 2.2 IP, July 4, 2019 at Kansas City; CG: 1, Sept. 10, 2019 at LAA; CG SHO: 1, Sept. 10, 2019 at LAA.



ADAM PLUTKO

Resides: Dallas, TX

45

Age: 29, born October 3, 1991 in Upland, CA

Position: Pitcher

Weight: 215

@papaplut09 papaplut09

Throws: R Bats: R Height: 6-3

ML Service: 2 + 063 Pronunciation: \plett-koh\

Contract Status (options remaining): Signed thru 2021 (0)

Acquired: Selected by Cleveland in the 11th round (321st overall) of the 2013 First-Year

Player Draft.

																			OP	PONE	NTS
YEAR	CLUB	W-L	ERA	G	GS	CG	SHO	S١	/ IP	Н	R	ER	HR	НВ	BB	SO	WP	BK	AVG	SLG	OBP
2014	Lake County	3-1	3.93	10	10	0	0	0	52.2	49	26	23	1	1	12	66	1	0	.241	.325	.286
	Carolina	4-9	4.08	18	18	0	0	0	97.0	99	47	44	11	2	18	78	5	0	.265	.440	.302
2015	Lynchburg	4-2	1.27	8	8	1	0	0	49.2	30	7	7	3	1	5	47	1	0	.173	.254	.199
	Akron	9-5	2.86	19	19	1	0	0	116.1	96	39	37	9	2	23	90	4	0	.222	.356	.262
2016	Akron	3-3	3.27	13	13	0	0	0	71.2	64	27	26	5	0	12	63	1	0	.238	.372	.269
	Columbus	6-5	4.10	15	15	0	0	0	90.0	87	42	41	8	0	34	67	1	1	.256	.406	.322
	CLEVELAND	0-0	7.36	2	0	0	0	0	3.2	5	3	3	1	0	2	3	1	0	.313	.563	.389
2017	Columbus	7-12	5.90	24	22	0	0	0	135.2	153	92	89	24	0	53	103	8	0	.295	.503	.354
2018	Columbus	7-3	1.70	14	14	1	1	0	84.2	47	16	16	5	1	16	81	0	0	.158	.246	.204
	CLEVELAND	4-5	5.28	17	12	0	0	1	76.2	78	45	45	21	1	23	60	3	1	.261	.555	.314
2019	Columbus	1-3	7.47	4	4	0	0	0	15.2	21	13	13	1	1	4	16	1	0	.318	.470	.366
	CLEVELAND	7-5	4.86	21	20	0	0	0	109.1	115	61	59	22	4	26	78	0	0	.267	.488	.314
2020	CLEVELAND	2-2	4.88	10	4	0	0	1	27.2	30	15	15	5	1	7	15	0	0	.280	.495	.330
Minor	Lge. Totals	44-43	3.73	125	123	3	1	0	713.1	646	309	296	67	8	177	611	22	1	.242	.386	.289
CLEVE	ELAND TOTALS	13-12	5.05	50	36	0	0	2	217.1	228	124	122	49	6	58	156	4	1	.268	.514	.317
Ameri	can League	13-12	5.05	50	36	0	0	2	217.1	228	124	122	49	6	58	156	4	1	.268	.514	.317
Nation	al League																				
MLB T	OTALS	13-12	5.05	50	36	0	0	2	217.1	228	124	122	49	6	58	156	4	1	.268	.514	.317

CAREER TRANSACTIONS

2010 Selected by the Houston Astros in the 6th round of the June Draft. Did not sign.

2013 Selected by Cleveland in the 11th round (321st overall) of the June Draft. Signed 7/11.

						FIEL	DING BY PO	SITION						
			2020							C	AREER			
PCT	G	PO	Α	Е	TC	DP		PCT	G	PO	Α	Е	TC	DP
1.000	10	1	4	0	5	1	Pitcher	.933	50	14	14	2	30	1
						PI	TCHERS HIT	TING						
			2020							(AREER			
AVG		AB	Н		HR	RBI		AVG	AB		Н	HR		RBI
_		-	-		_			-	2			-		-

2020 SEASON HIGHLIGHTS

◆ Split the shortened season between the rotation and the bullpen, opening the year in the 'pen entering Spring Training and Summer in a battle for a rotation spot...Season ERA in relief was 1.54 in 6 outings (2ER/11.2IP)...Recorded first career relief win on Sept. 25 vs. Pittsburgh and notched his second career save in a 4.0-inning outing on Aug. 29 at St. Louis.

CAREER SNAPSHOT

MILB.COM ORGANIZATION ALL-STAR

NO-HITTER

 Picked up first win of the year in spot start of July 28 (game 2) vs. Chicago-AL (2R/6.0IP) and was in the rotation, Aug. 11-21...As a starter his ERA was 7.31 in 4 starts (16.0IP, 20H, 13ER, 4HR)...Over his last 3 outings of the season he allowed just 1 run (ER) in 5.1 innings...Was not on the Postseason roster...On the year he limited LH batters to a .239 (11-for-46, .626 OPS, 0 HR) mark while RH batters hit .311 (19-for-61, .977, 5 HR).

PRO CAREER

- ◆ 2019 Had a very productive season, filling in after injuries to Kluber and Clevinger and Carrasco's illness...Cleveland went 14-6 (.700) in his starts, as he allowed three earned runs-or-fewer in 15 of 20 starts, posting 8 quality starts...Issued just 26 free passes (two intentional) in 109.1 innings (462 batters faced) at the Major League level in 2019...The 26 walks were 3rd-fewest in the Majors by a pitcher with at least 20 starts, while his walks-per-nine innings rate of 2.14 was 8th-best among AL hurlers (min. 20 starts)...Began the season on the 7-day MiLB IL with a strained right forearm...Activated by Columbus on 5/7.
- ◆ 2018 Split the season between AAA Columbus and Cleveland, spending six different stints with the Major League club... Received his first recall of the 2018 season on 5/3 to serve as the 26th man in DH vs. Toronto, earning first ML win in Game 2 (3R/7.1IP)...Longest outing by a Tribe pitcher making his first career start since Cody Anderson worked 7.2IP on 6/21/2015...Plutko earned his second win in a 5/23 start at Chicago-NL...Carried a no-hit bid into the 7th inning, holding the Cubs scoreless over 6.0+ innings in the Tribe's 1-0 victory...Won third straight start on 5/28 vs. CWS, becoming the first Cleveland pitcher to win each of his first three career starts since Scott Lewis... Earned his first career save on 7/11 vs. Cincinnati by working the final 4.0 innings of the Tribe's 19-4 victory (marked the largest margin of victory in a save by a Tribe pitcher since the save became an official statistic in 1969)...Threw a no-hitter at Syracuse on 6/2 (9.0IP).

CTRIBE TIDBITS

The 2011 UCLA rotation during his freshman season consisted of Gerrit Cole (Friday), Trevor Bauer (Saturday) and Adam (Sunday). Oddly, it was the

leadership of Coach John Savage.

Played football as a freshman (was QB on Fr. team). was 43 yards...Gave up kicking to focus on his Major

Wife, Allison, was a gymnast for four seasons at UCLA and trained at the same gym as gold medalist Carly Patterson and current UCLA standout gymnast Katelyn Ohashi.

Played Little League with current Tampa INF Daniel Jake Marisnick, whose father helped show him the change-up grip he still uses to this day.

- 2017 Spent most of the season with the Clippers...Ranked ninth in the IL and seventh in Cleveland organization in innings (135.2)... He was with Cleveland, 6/16-22, 8/2-4, and 9/1-3 and did not appear in a game...Adam underwent surgical intervention on 10/9 in Dallas, TX to repair a tear in the labrum of his right hip...Surgery was performed by Dr. Bill Robertson.
- ◆ 2016 Combined 9-8 with a 3.73 ERA in 28 starts between Akron and Columbus (67ER/161.2IP)...He finished second among organizational pitchers in innings (161.2) and strikeouts (130) and finished tied for first in starts (28)...Was promoted to Cleveland and added to the 40-man roster on 9/20... He made his MLB debut on 9/24 vs. CWS (1.2IP, 2H, 0R, 1BB, 2SO) and threw 2.0 innings in relief at Detroit on 9/27...Rated by BA as having the best change-up in the organization entering 2017.
- ◆ 2015 Split the season between Advanced-A Lynchburg and AA Akron, combining to go 13-7 with a 2.39 ERA (44ER/166.0IP) across 27 starts...Named an Organizational All-Star by MiLB.com...Ranked among organizational leaders in wins (T2nd, 13), ERA (1st), innings pitched (2nd, 166.0) and strikeouts (3rd, 137).

PERSONAL/MISCELLANEOUS

Full name ADAM GREGORY PLUTKO \plett-koh\...Married, Allison...One son, Tucker...Majored in history and played college baseball at UCLA, finishing his three-year stint there with second-most wins (29), starts (52) and IP (351.1) in school history...Career ERA of 2.25 and 272 career strikeouts both rank 7th on UCLA's all-time lists...Finished his career with most Postseason wins (7), starts (8), IP (57.2) and lowest ERA (0.94) in school history...One of just four players in UCLA history to earn All-Pac-12 honors three years in a row...10-3 w/a 2.25 ERA in 19 starts as a junior (honorable mention All-America) for the CWS National Champs and was named College World Series Most Outstanding Player...Logged a 2.63 ERA with

PLUTKO'S FAVORITES

Favorite Movie: Scarface Favorite Group/Artist: Tupac Favorite Athlete Growing Up: Roger Clemens

Favorite Team Growing Up: UCLA Person Who Has Most Influenced You: Dad (Greg)

Favorite Road City: Chicago

Favorite Road Stadium: Fenway Park

Favorite TV Show: Game of Thrones

12 strikeouts and a 1.02 WHIP for the USA Collegiate National Team in the summer of 2012... As a sophomore in 2012 (12-3,2.48 ERA) captured Third-Team All-America honors from Baseball America and Second-Team All-America honors from Perfect Game USA...Played four years of baseball and graduated from Glendora (CA) High School in 2010...Earned CIF Southern Section Division Il Player of the Year honors as a senior and helped lead Glendora to the 2010 CIF Southern Section Division II title, earning **Under** Armour Pre-Season All-America honors...Listed among the top 75 draft prospects for 2010 by Perfect Game...Sister, Sara, played soccer at Oregon... Has a passion for animals and is a regular volunteer at the Cleveland APL

PLUTKO'S CAREER GAME HIGHS

K's (starter): 9, Aug. 27, 2019 at Detroit; K's (relief): 4, July 11, 2018 vs. Cincinnati; BB's (starter): 5, Aug. 23, 2018 at Boston; BB's (relief): 3, Aug. 28, 2020 at St. Louis; LONGEST START: 7.1 IP, May 3, 2018 vs. Toronto (Game 2); LONGESTRELIEF: 4.2 IP, June 28, 2019 at Baltimore; WINNING STREAK: 3 games, May 3-28, 2018; LOSING STREAK: 4 games, June 30 - Sept. 3, 2018; HR: 4, May 23, 2019 vs. Tampa Bay; LAST WIN: Sept. 25, 2020 vs. Pittsburgh; LAST **SAVE:** Aug. 28, 2020 at St. Louis.



CAL OUANTRILL

@cal quantrill47

cal_quantrill47

Age: 26, born February 10, 1995 in Port Hope, Canada

Resides: Phoenix. FL Bats: R Throws: R Position: Pitcher

Weight: 195 Heiaht: 6-3

ML Service: 1 + 132

Contract Status (Options): Signed thru 2021 (2)

Acquired: August 31, 2020: Acquired from the San Diego Padres along with LHP Joev Cantillo, C Austin Hedges, INF Owen Miller, 1B/OF Josh Naylor and INF Gabriel Arias in exchange for RHP Mike Clevinger, OF Greg Allen and RHP Matt Waldron.

																			OP	PONE	NTS
YEAR	CLUB	W-L	ERA	G	GS	CG	SHO	S١	/ IP	Н	R	ER	HR	НВ	BB	SO	WP	BK	AVG	SLG	OBP
2016	AZL Padres	0-2	5.27	5	5	0	0	0	13.2	12	8	8	0	1	2	16	0	0	.231	.327	.273
	Tri-City	0-2	1.93	5	5	0	0	0	18.2	15	7	4	0	1	2	28	1	1	.205	.274	.237
	Ft. Wayne	0-1	17.36	2	2	0	0	0	4.2	12	9	9	1	0	4	2	0	0	.522	.696	.571
2017	Lake Elsinore	6-5	3.67	14	14	0	0	0	73.2	78	35	30	5	4	24	76	5	1	.273	.402	.335
	San Antonio	1-5	4.04	8	8	0	0	0	42.1	52	24	19	5	0	16	34	1	0	.295	.426	.354
2018	San Antonio	6-5	5.15	22	22	0	0	0	117.0	135	78	67	12	5	38	101	5	1	.288	.450	.343
	El Paso	3-1	3.48	6	6	0	0	0	31.0	39	17	12	4	1	5	22	1	0	.300	.454	.331
2019	El Paso	4-2	4.54	7	7	0	0	0	35.2	38	21	18	3	2	12	33	1	1	.270	.426	.329
	San Diego	6-8	5.16	23	18	0	0	0	103.0	106	61	59	15	3	28	89	3	0	.260	.430	.311
2020	TOTALS (2tm)	2-0	2.25	18	3	0	0	1	32.0	31	12	8	4	3	8	31	0	0	.254	.385	.316
	San Diego	2-0	2.60	10	1	0	0	1	17.1	17	6	5	2	2	6	18	0	0	.262	.385	.342
	CLEVELAND	0-0	1.84	8	2	0	0	0	14.2	14	6	3	2	1	2	13	0	0	.246	.386	.283
Minor	Lge. Totals	20-23	4.46	69	69	0	0	0	336.2	381	199	167	30	14	103	312	14	4	.282	.424	.336
CLEV	ELAND TOTALS	0-0	1.84	8	2	0	0	0	14.2	14	6	3	2	1	2	13	0	0	.246	.386	.283
Ameri	can League	0-0	1.84	8	2	0	0	0	14.2	14	6	3	2	1	2	13	0	0	.246	.386	.283
Nation	nal League	8-8	4.79	33	19	0	0	1	120.1	123	67	64	17	5	34	107	3	0	.261	.424	.315
MLB TOTALS		8-8	4.47	41	21	0	0	1	135.0	137	73	67	19	6	36	120	3	0	.259	.420	.312

CAREER TRANSACTIONS

- 2013 Selected by the New York Yankees in the 26th round of the MLB Draft, but did not sign.
- 2016 Selected by the San Diego Padres in the 1st round (8th overall) of the MLB Draft. Signed, 6/13.
- 2020 Traded by the San Diego Padres with Austin Hedges, Joey Cantillo, Owen Miller, Gabriel Arias and Josh Naylor to Cleveland for Greg Allen, Mike Clevinger and RHP Matt Waldron, 8/31.

POSTSFASON	DITCUING	DECUDI

YEAR	CLUB	W-L	ERA	G	GS	CG	SHO	SV	IP	Н	R	ER	HR	HB	BB	SO	WP	BK
2020	CLE (ALWC vNYY)	0-0	0.00	1	0	0	0	0	0.1	0	0	0	0	0	1	1	0	0

FIELDING BY POSITION

PCT	G	PO	Α	E	TC	DP		PCT	G	PO	Α	E	TC	DP
.667	18	0	4	2	6	0	Pitcher	.870	41	8	12	3	23	0
			2020	TTING		_	ADEED							

AVG RR RBI AVG .080 25 2 0

2020 SEASON HIGHLIGHTS

◆ Trade deadline acquisition spent his first full season in the Majors between San Diego and Cleveland, posting a combined season ERA of 2.25 in 18 games/3 starts (32.0 IP, 31H, 8ER, 8BB, 31SO)... Made a spot start for SD on Aug. 15 at ARI (1ER/3.2 IP) and his final two outings for Cleveland came in spot starts on Sept. 22 vs. CWS and Sept. 27 vs. PIT (1ER/7.0 IP)...Season total in 3 starts: 1.69 ERA (2ER/10.2IP)...2020 relief total: 2.53 ERA in 15 games (6 ER/21.1 IP)...Careerrelieftotal: 1.93 ERA (20 games, 7ER/32.2 IP).

2020

CAREER SNAPSHOT

CAREER

MID-SEASON ALL-STAR 2017: Lake Elsinore (CAL) 2018: San Antonio (TEX)

FUTURES GAME SELECTION

 Recorded his first Major League save on August 18 at Texas and recorded 2 holds in 2020...Over his last 11 games combined with SD and CLE he posted an ERA of 1.50 (2GS, 18.0IP, 17H, 3ER, 3BB, 16SO)...Over his last 4 games, including the two spot starts, he posted a 0.90 ERA (1ER/10.0 IP)...On the year, left-handed batters hit .204 (11-for-54, 0 HR) as batters hit .143 (4-for-28) overall w/RISP and .204 (11-for-54) with runners on base.

PRO CAREER

◆ 2019 Split season between El Paso (AAA) and SD, making 7 appearances (all starts) for the Chihuahuas and 23 appearances (18 starts) for the Padres...Made his ML debut on 5/1 at Atlanta

CTRIBE TIDBITS

LIKE FATHER, LIKE

Spent most spring trainings between Florida or

had a communications mix-up and left him alone at the Yankees' Tampa Complex. He had to ask Randy

- and was tagged with the loss despite throwing 5.2 IP of 2-run ball, allowing 6 hits while striking out 3...Picked up first ML win on 5/25 at Toronto in his home country of Canada...Tossed 6.0 innings and allowed 3 runs on 2 hits with a careerhightying 9 SO...Cal had pitched on the Rogers Centre mound a couple times for Baseball Canada...Worked out of both the bullpen and rotation from June 23 to July 21, going 2-0 with a 1.66 ERA across his 7 appearances (2 starts)...Posted an 18.0-scoreless inning streak from 7/3-27, which was the longest by a Padre pitcher in 2019...Longest by a SD hurler since Brad Hand's 24.0 consecutive scoreless innings in 2017... As a reliever, he went 2-0 with a 0.79 ERA in 5 outings... Worked exclusively as a starter from 7/27 until his last start of the season on 9/21...Went 3-2 with a 2.51 ERA across his 5 starts from 7/27-8/20 before going 0-4 with a 12.05 ERA across his final 5 starts of the season...Surrendered a career-high 8 runs in 3 consecutive outings from 8/27-9/9, becoming 1 of just 5 ML pitchers since 1908 and the 1st since Sean Bergman in 2000 to surrender 8+ earned runs in 3 straight outings.
- ◆ 2018 Split the season between San Antonio (AA) and El Paso (AAA), recording career highs in wins (9), SO (123), starts (28) and IP (148.0)...His 16 starts and 87.2 IP in the 1st half of the season led the Texas League while his 81 SO ranked 2nd and 6 wins ranked T-2nd... Promoted to ELP on 8/5 and went 3-1 with a 3.48 ERA with 22 SO against five BB... Entered the season rated as the No. 40 prospect by MLB Pipeline and No. 52 by Baseball America.
- ◆ 2017 Split the 2017 season between Lake Elsinore (A) and San Antonio, pitching to a combined 7-10 record with a 3.80 ERA with 110 SO against 40 BB in 22 games (all starts)...Began the season with LE and was named a California League Mid-Season All-Star...Selected to the World roster representing Canada in the SiriusXM All-Star Futures Game at Marlins Park during the All-Star Break...Promoted to SA on 7/11 and made 8 starts...Tabbed as having the best changeup in the Padres system by Baseball America following the season.

PERSONAL/MISCELLANEOUS

Full name CAL PAUL QUANTRILL ... Engaged, Eastin Son of Alyson and Paul Quantrill, a former Padre and 14-year MLB veteran pitcher and 2001 American League All-Star...Paul tied or led the AL in appearances over four straight seasons, 2001-04, and is sixth in Toronto club history in appearances (386)...Cal was a 4-time varsity letterman in baseball at Trinity College in Ontario, Canada...Lettered twice in hockey and 3 times in volleyball...Played for Team Canada 18-U for 3 years, competing in 2 World Championships and a World Qualifier (Seoul, Taichung and Cartagena)...Team Canada won the 18-U World Championship in Seoul...In 2014, became the 1st freshman pitcher to start Opening Day for Stanford University since Mike Mussina in 1998...Led Cardinal in IP (110.2) and SO (98) and was named the Pac-12 Freshman of the Year and to the All-Pac-12 Team...As a sophomore in 2015, was on the Golden Spikes Award preseason watch list and began the season 2-0 with a 1.93 ERA (3 GS) before undergoing Tommy John surgery on March 20, 2015...Missed his junior season while recovering from surgery... Has never been on the IL in his professional career.

QUANTRILL'S FAVORITES

Favorite Movie: Longest Yard (Adam Sandler)

Favorite School Subject: Math

Favorite Athlete Growing Up: Roy Halladay

Favorite Team(s) Growing Up: The Blue Jays

Favorite Off-Field Activity: Outdoor stuff

Persons Who Has Most Influenced: Parents

Favorite Road City: Toronto

Favorite Road Stadium: Wrigley Field

Favorite TV Show: Friends

QUANTRILL'S CAREER GAME HIGHS

K's (starter): 9, two times, last August 20, 2019 at Cincinnati; K's (relief): 6, July 21, 2019 at Chicago-NL; BB's (starter): 4, July 27, 2019 vs. SF; BB's (relief): 3, June 26, 2019 at Baltimore; LONGEST START: 7.0 IP, August 19, 2019 vs. Colorado; LONGEST RELIEF: 5.2 IP, July 21, 2019 at Chicago-NL; SHORTEST START: 3.0 IP, two times, Sept. 27, 2020 vs. Pittsburgh; WINNING STREAK: 4 games, May 25-July 27, 2019; LOSING STREAK: 5 games, August 20 - Sept. 15, 2019; HR: 2, several; LAST WIN: August 10, 2020 at LA Dodgers; LAST SAVE: Aug. 18, 2020 at Texas.



HAROLD RAMIREZ 40

Age: 26, born September 6, 1994 in Cartagena, Colombia

Resides: Cartagena, Colombia Position: Outfielder

Bats: R Throws: R Height: 5-10 ML Service: 1 + 142

Contract Status (options remaining): Signed thru 2021 (1)

Acquired: Feb. 24, 2021; Claimed by Cleveland off waivers from the Miami Marlins.

Weight: 230

YEAR	CLUB	AVG	G	AB	R	Н	2B	3B	HR	RBI	SH	SF	ΗВ	BB	SO	SB	CS	SLG	OBP	OPS	E
2012	GCL Pirates	.259	39	135	18	35	5	1	1	12	1	0	4	6	20	9	5	.333	.310	.644	0
2013	Jamestown	.285	71	274	42	78	11	4	5	40	2	3	8	23	52	23	11	.409	.354	.763	6
2014	West Virginia	.309	49	204	30	63	14	1	1	24	1	2	8	11	35	12	3	.402	.364	.766	2
2015	Bradenton	.337	80	306	45	103	13	6	4	47	1	3	9	25	48	22	15	.458	.399	.857	4
2016	Altoona	.306	98	379	58	116	16	7	2	49	2	3	9	21	66	7	10	.401	.354	.755	4
	New Hampshire	.750	1	4	2	3	1	0	0	1	0	0	0	1	0	0	0	1.000	.800	1.800	0
2017	New Hampshire	.266	121	444	46	118	19	2	6	53	2	5	6	32	65	5	3	.358	.320	.678	2
2018	New Hampshire	*.320	120	463	60	148	37	0	11	70	1	5	9	27	88	16	2	.471	.365	.836	3
2019	New Orleans	.355	31	110	19	39	12	1	4	14	0	0	4	6	19	1	1	.591	.408	.999	0
	Miami	.276	119	421	54	116	20	3	11	50	0	1	5	18	91	2	1	.416	.312	.728	1
2020	Miami	.200	3	10	2	2	0	0	0	1	0	0	0	1	2	0	1	.200	.273	.473	0
Minor	Lge. Totals	.303	610	2319	320	703	128	22	34	310	10	21	57	152	393	95	50	.421	.357	.779	21
CLEVI	ELAND TOTALS																				
Ameri	can League																				
Nation	nal League	.274	122	431	56	118	20	3	11	51	0	1	5	19	93	2	2	.411	.411 .311 .72		1
MLB TOTALS		.274	122	431	56	118	20	3	11	51	0	1	5	19	93	2	2	.411	.311	.722	1

CAREER TRANSACTIONS

- 2011 Signed by the Pittsburgh Pirates as an amateur free agent.
- 2016 Traded by the Pittsburgh Pirates with Francisco Liriano and Reese McGuire to Toronto for Drew Hutchison, 8/1.
- 2018 Granted Free Agency, 11/2.
- 2018 Signed as a Free Agent with the Miami Marlins, 11/25.
- 2020 IL medical, 7/27-9/4. Rehab at Alternate Training Site, 8/18-9/4. 2020 IL Strained left hamstring, 9/6-remainder.
- 2021 Claimed by Cleveland off waivers from Miami Marlins, 2/24.

						FIEL	DING BY PO	SITION						
			2020)						С	AREER			
PCT	G	PO	Α	Е	TC	DP		PCT	G	PO	Α	E	TC	DP
1.000	3	4	0	0	4	0	Outfield	.996	113	256	0	1	257	1

2019 & 2020 SEASON HIGHLIGHTS

- Was the clean-up hitter for the Marlins in right field on Opening Day (7/24) 2020 before being sidelined three days later with a medical issue...Was on the 60-day IL until Sept. 4, rehabbing the Alternate Site before being activated, appearing in one game (Sept. 5) and was placed on the IL the next day with a left hamstring strain, missing the rest of the season...Was DFA'd by Miami on Feb. 17.
- ◆ Started 2019 in AAA New Orleans, hitting .355 (6th in the PCL at the time) before being promoted on May 11, spending the rest of the year with the Marlins...Ranked among the 2019 NL rookie leaders
 - in: hits (116, 6th), average (.276, 7th), triples (3, 7th), multi-hit games (28, T-8th), RBI (50, 8th), doubles (20, T-8th), total bases (175, 9th)...First career walk-off homer on August 1 vs. Minnesota in the 12th....Accomplished the feat again in the 12th on August 29 vs. Cincinnati...He became the first player with two walk-off homers in 12th or later in a season since Andre Either (3) in 2009...There were only two other walk-off home runs in 12th or later in Marlins history entering 2019.
- Reached base safely in 17 of 18 games upon making his Major League debut on May 11, hitting safely in 15 of the contests (.373, 25-for-67). He set multiple Club records for the most hits through a player's first 30 games (38 hits)....Made at least 19 starts at all three OF positions.

CAREER SNAPSHOT

@elpitbull47

haroldramirez16

PLAYOFFS MOST VALUABLE PLAYER
2018: New Hampshire (EAS)
POST-SEASON ALL-STAR
2018: New Hampshire (EAS)
MIID-SEASON ALL-STAR
2013: Jamestown (NYP)
2016: Altoona (EAS)

CAREER HIGHLIGHTS

- ◆ 2018 Won Eastern League batting title after hitting .320 (148-for-463) in 120 games for Double-A New Hampshire in Toronto's system....Also, ranked fourth in OPS (.836), fifth in total bases (218), sixth in slugging (.471), and seventh in RBI (70)...Named an Eastern League Postseason All-Star after batting .344 (67-for-195) with 20 doubles, five home runs, and 35 RBI in 48 second-half games... Named East-ern League Playoffs MVP after batting .400 (8-for-20) with five RBI to lead NH to the Eastern League Championship....Followed up season by batting .381 (61x160) in 44 games for Caracas in Venezuelan Winter League, with 28 runs scored, 12 doubles, two triples, four homers, 31 RBI, a .459 on-base percentage, a .556 slugging percentage, five steals, and 19 walks against 20 strikeouts...Won league batting title by wide margin over Franklin Barreto (.352)...Also led league in on-base percentage and ranked second in slugging.
- ◆ 2016 Missed the last month of 2016 with a left knee injury.
- 2015 Spent all of 2015 with High-A Bradenton and hit .337 (103-for-406) with 13 doubles, six triples, four homers, 47 RBI, and 22 stolen bases...Named FSL Player of the Week for July 20-26 after batting .450 (9-for-20) with a double, two home runs, eight RBI, seven runs scored, and three stolen bases.
- 2014 Limited to 49 games in 2014 for Single-A West Virginia, but still managed a career-long 23-game hitting streak from 6/5-71, batting .347 (35-for-101) during the streak...It marked longest streak in South Atlantic League that season... Missed time in 2014 with hamstring and shin injuries.

PERSONAL/MISCELLANEOUS

Full name **HAROLD ANDRES RAMIREZ**... Married to Adriana Tapias....They have a son, Elian...Ramirez's favorite food is anything that is cooked by his mother...He also enjoys playing sports on the beach when he is away from the baseball diamond.

RAMIREZ' CAREER GAME HIGHS

HITS: 3, 10 times; RUNS: 3, two times, last Aug. 30, 2019 at Washington; DOUBLES: 2, July 16, 2019 vs. SD; HR: 1, several; RBI: 3, two times, last June 17, 2019 vs. Pittsburgh; SB: 1, two times; WALKS: 1, many; HITTING STREAK: 8 games, July 2-9, 2019; GRAND SLAMS: n/a; LEAD-OFF HR: n/a; WALK-OFF HR: two times, Aug. 29, 2019 vs. Cincinnati; PINCH-HIT HR: n/a.



JOSÉ RAMÍREZ

Age: 28, born September 17, 1992 in Baní, DR

Resides: Baní, DR Position: Infielder
Bats: S Throws: R Height: 5-9 Weight: 190

ML Service: 6 + 074

Contract Status: Signed thru 2021 w/club options in 2022 and 2023.

Acquired: November 26, 2009; Signed by Cleveland as an amateur free agent.

YEAR	CLUB	AVG	G	AB	R	Н	2B	3B	HR	RBI	SH	SF	HB	BB	SO	SB	CS	SLG	OBP	OPS	Е
2011	CLE AZL	.325	48	194	30	63	13	4	1	20	3	2	2	7	17	12	6	.448	.351	.800	10
2012	Mahoning Valley	.364	3	11	2	4	2	0	0	0	1	0	0	1	0	2	1	.545	.417	.962	0
	Lake County	.354	67	277	54	98	13	4	3	27	8	3	1	24	26	15	6	.462	.403	.865	2
2013	Akron	.272	113	482	78	131	16	6	3	38	7	4	1	39	41	*38	16	.349	.325	.674	21
	CLEVELAND	.333	15	12	5	4	0	1	0	0	0	0	0	2	2	0	1	.500	.429	.929	1
2014	Columbus	.302	60	245	37	74	15	2	5	29	2	5	0	25	30	19	11	.441	.360	.801	4
	CLEVELAND	.262	68	237	27	62	10	2	2	17	#13	2	1	13	35	10	1	.346	.300	.646	4
2015	CLEVELAND	.219	97	315	50	69	14	3	6	27	5	2	1	32	39	10	4	.340	.291	.631	11
	Columbus	.293	44	174	29	51	13	2	1	12	3	1	0	17	9	15	4	.408	.354	.762	5
2016	CLEVELAND	.312	152	565	84	176	46	3	11	76	1	4	4	44	62	22	7	.462	.363	.825	7
2017	CLEVELAND	.318	152	585	107	186	*56	6	29	83	0	5	3	52	69	17	5	.583	.374	.957	12
2018	CLEVELAND	.270	157	578	110	156	38	4	39	105	0	6	8	106	80	34	6	.552	.387	.939	14
2019	CLEVELAND	.255	129	482	68	123	33	3	23	83	0	6	2	52	74	24	4	.479	.327	.806	14
2020	CLEVELAND	.292	58	219	#45	64	16	1	17	46	0	1	3	31	43	10	3	.607	.386	.993	6
Minor	Lge. Totals	.304	335	1383	230	421	72	18	13	126	24	15	4	113	123	101	44	.411	.355	.766	42
CLEVI	ELAND TOTALS	.281	828	2993	496	840	213	23	127	437	19	26	22	332	404	127	31	.494	.354	.848	69
Ameri	can League	.281	828	2993	496	840	213	23	127	437	19	26	22	332	404	127	31	.494	.354	.848	69
Nation	nal League																				
MLB T	OTALS	.281	828	2993	496	840	213	23	127	437	19	26	22	332	404	127	31	.494	.354	.848	69

#Tied for American League lead *Led American League

CAREER TRANSACTIONS

2009 Signed as a non-drafted free agent by Cleveland, 11/26.

2019 IL - fractured hamate, right hand, 8/25-9/23.

POS ₁	ISEA	SON	REC	ORD
------------------	-------------	-----	-----	-----

YEAR	CLUB	AVG	G	AB	R	н	2B	3B	HR	RBI	SH	SF	HBP	ВВ	SO	SB	CS	Ε
2016	CLE (ALDS vBOS)	.500	3	10	4	5	1	0	0	0	0	0	0	2	1	0	1	0
	CLE (ALCS vTOR)	.059	5	17	0	1	0	0	0	1	0	0	0	0	2	0	0	0
	CLE (WS vCHI)	.310	7	29	2	9	1	0	1	2	0	0	0	1	5	0	0	0
2017	CLE (ALDS vNYY)	.100	5	20	2	2	0	0	0	0	0	0	0	2	7	0	0	1
2018	CLE (ALDS vHOU) .	.000	3	11	0	0	0	0	0	1	0	0	0	1	3	0	0	0
2020	CLE (ALWC vNYY)	.429	2	7	1	3	3	0	0	4	0	0	0	2	1	0	0	1
	TOTALS	.213	25	94	9	20	5	0	1	8	0	0	0	8	19	0	1	_2

ALL-STAR GAME RECORD

YEAR	CLUB	AVG	G	AB	R	_н	2B	3B	HR	RBI	SH	SF	HBP	BB	SO	SB	CS	<u>E</u>
2017	Cleveland(at MIA	1.000	1	2	0	2	0	0	0	0	0	0	0	0	0	0	0	0
2018	Cleveland (at WS	H).000	1	2	0	0	0	0	0	0	0	0	0	0	1	0	0	0
	TOTALS	500	2	1	0	2	0	0	0	0	0	0	0	0	1	0	0	

FIELDING BY POSITION

2020								CAREER								
PCT	G	PO	Α	E	TC	DP		PCT	G	PO	Α	E	TC	DP		
.945	57	39	65	6	110	13	Third Base	.965	540	364	838	44	1246	97		
-	-	-	-	-	-	-	Second Base	.978	145	197	338	12	547	84		
-	-	-	-	-	-	-	Shortstop	.970	109	127	260	12	399	56		
-	-	-	-	-	-	-	Outfield	.987	50	75	1	1	77	0		
.945	57	39	65	6	110	13	Totals	.970	844	763	1437	69	2269	237		

@MrLapara

@ramirez_jose11

2020 SEASON HIGHLIGHTS

- Enjoyed an outstanding season, finishing second in the American League Most Valuable Player voting and led MLB in fWAR (3.4)... Marked the highest finish by a Cleveland player since 1995 (Albert Belle) and just the fourth runner-up MVP finish in Cleveland history. Now has three MVP top-3 finishes since 2017, the most in Major League Baseball over the four-year span.
- ◆ For the season, Ramírez batted .292 (64-for-219) with 45 runs, 16 doubles, 1 triple, 17 home runs and 46 RBI in 58 games (.386/.607/.993)....His fWAR (*) of 3.4 finished tied for first in MLB (ATL Freddie Freeman) as he finished tied for first in the American League in runs, extra-base hits (34) and multi-hit games (21).... Was at his best when it counted the most, winning AL Player of the Month honors in September (second time career) after batting .366 (30-for-82) with 10 HR and 24 RBI over the final 23 games of the campaign...Including the two Postseason games, his final 14 hits of the season went for extra bases.
- His four two-homer games led all of Major League Baseball as he recorded 41 RBI over his final 47 games of the season...Led MLB in extra-base hits (15), HR (8) and OPS (1.407) vs. left-handed pitching....His 4.51 pitches seen per plate appearance led the AL...Over the final 12 games of the regular season, José hit .442 (19-for-43) with 8 2B, 6 homers and 18 RBI as the club went 9-3 over that span to conclude the season.

CAREER HIGHLIGHTS

◆ 2019 It was a tale of two seasons for the two-time All-Star, working thru an extended slump the first three months of the season that dated back to the last six weeks of the 2018 campaign...Resumed dynamic hitter status in July and August before an untimely right hand injury cost him the most crucial month of the season as one of the league's hottest hitters...Batted .191 (18-for-94) in 25 April games with six extra-base hits and 9 RBI (.591) and was hitting .214 (63-for-295) with 14 2B, 2 3B, 5 HR and 30 RBI as late as 6/30 (80 games, .309/.325/.634)...From 7/1-8/24, he batted .320 (57-for-178) with 19 3B, 15 HR and 45 RBI in 46 games prior to breaking his right hamate bone swinging at a first-inning pitch vs. Kansas City on 8/24...At the time of the injury, he was second in MLB in second-half extra-base hits (32), third in RBI (40) and tied for sixth in homers (13)...Batted .320 (32-for-100) in July with 9 2B, 9 HR and 25 RBI, as his 1.020 OPS was seventh in the AL...He followed that up with a .321 (25-for-78) August with 10 2B, 1 3B, 6 HR and 20 RBI in 22 games and was ninth in the AL in OPS (1.077) at the time of his injury...Had surgery to remove the hook of the hamate in his right hand on 8/26 with an expected rehab time of five-to-seven weeks...Was activated from the Injured List on 9/24 at Chicago-AL, just 30 days following surgery... Homered in his first two plate appearances, connecting for a grand slam (second career) and a three-run homer, giving him a single-game career-high 7 RBI (most RBI in first 3.0 IP in MLB since Machado on 8/7/16 and first CLE batter since Vic Wertz 9/14/1957 at Boston)...Over his three September games he was 3-for-9 (.333) with 3 HR and 8 RBI...Recorded an extra-base hit in eight straight games, 8/2-9, the longest stretch of his career and tied for fourth longest streak in club history dating back to at least 1908.

CAREER SNAPSHOT

SILVER SLUGGER 2017 2018 2020

2nd Place A.L. MVP

MLB ALL-STAR

3rd Place A.L. MVP

PLAYER OF THE MONTH
July 2018: Cleveland (A.L.)
Sept. 2020: Cleveland (A.L.)

PLAYER OF THE WEEK 6/18/2017: Cleveland (A.L.) 9/3/2017: Cleveland (A.L.) 7/15/2018: Cleveland (A.L.)

MILB.COM ORGANIZATION ALL-STAR 2012: Cleveland (AL) 2014: Cleveland (AL)

CLEVELAND SECOND PLACE MVP AWARD FINISHES

 Bob Feller
 1940

 Larry Doby
 1954

 Albert Belle
 1995

 José Ramírez
 2020

MLB EXTRA-BASE HITS, 2017-2020

José Ramírez 265
 Nicholas Castellanos 261
 Francisco Lindor 258
 Mookie Betts 256
 Nolan Arenado 256

2020 AMERICAN LEAGUE OVERALL RANKINGS

Category	Rank	#
Runs	T1st	45
XBH	T1st	34
Multi-Hit G	T1st	2
OPS	2nd	.993
TB	2nd	133
SLG	3rd	.607
HR	T3rd	17
RBI	T3rd	46
2B	T3rd	16
SB	5th	10
OBP	6th	.386
Hits	T7th	64

MOST TOP-3 MVP FINISHES, 2017-2020

1. José Ramírez 3 2. Mike Trout 2 Mookie Betts 2 Christian Yelich 2

fWAR LEADERS, 2017-20 Mike Trout (LAA) 27.8 Mookie Betts, (2tm) 25.4 Anthony Rendon (2tm) 22.6 José Ramírez, CLE 21.3 Christian Yelich (2tm) 20.7 (*) Fangraphs Wins Above

fWAR LEADERS, 2020 José Ramírez, CLE 3.4Freddie Freeman, ATL **3.4**Mookie Betts, LAD **3.0**Fernando Tatis, Jr, SD **2.9**Anthony Rendon, LAA **2.7** *(*) Fangraphs Wins Above*

MLB EXTRA-BASE HITS, 2020 SEASON

 Freeman, F, ATL
 37

 José Ramírez, CLE
 34

 José Abreu
 34

 Marcell Ozuna, ATL
 32

 Dominic Smith, NYM
 32

CLEVELAND CLUB HISTORY Single-Season HR, Switch-Hitter

 1. José Ramírez (2018)
 39

 2. Francisco Lindor (2018)
 38

 3. Carlos Santana (2016)
 34

 4. Francisco Lindor (2017)
 33

 5. Jose Ramírez (2017)
 29

◆ 2018 Joined Grady Sizemore (2008) and Joe Carter (1987) as the only three Cleveland-AL players in franchise history with at least 30 steals and 30 home runs in a season...As late as July, he was vying to become the first American League player since Ty Cobb (1909) to lead the league in steals and home runs...Became the fourth player whose primary position was third base to enjoy a 30HR/30SB season, joining David Wright (2007), Howard Johnson (1987, '89, '91) and Tommy Harper (1970)...Became the 25th player in MLB history and first Indian with at least 30 homers & steals and at least 100 runs & RBI...Became the first third baseman in club history to notch multiple Silver Slugger Awards, was a top-three finalist for the Rawlings Gold Glove Award (3B) and again placed third in the A.L. MVP voting... Sporting News Postseason A.L. All-Star... Became the franchise's all-time single-season leader for home runs by a switch-hitter (39)...Ramirez and Francisco Lindor became the first pair of switch-hitting teammates to each hit 30 homers in a season and also the first switch-hitting pair to record 20 steals and 20 homers within the same season...He and Lindor were the first duo in club history with at least 50 extra-base hits in first half and the first MLB teammates to each get 80 extra-base hits in consecutive seasons since Joe DiMaggio and Lou Gehrig did so for the Yankees in 1936-37... For the second consecutive year, Ramírez was elected the AL starting third baseman...Entered the break leading the A.L. in extra-base hits, tied-first in HR. second in RBI and third in steals...The last CLE third baseman to start consecutive All-Star contests was Al Rosen (1953-54)... Enjoyed a careerhigh 32-game on-base streak (via hit or walk) from 5/22-6/26... Set a club

record with 29 first-half homers, tied for the most in MLB history by a switch-hitter (Lance Berkman; Mickey Mantle)...Became the fourth player in MLB history w/30+HR, 20+SB over a team's first 100 games of season (Alex Rodriguez 1998; Jeff Bagwell 1999; Alfonso Soriano 2006).... Named A.L Player of the Month for July.

◆ 2017 Joined Grady Sizemore (2006) as the only CLE batters with at least 100 runs scored, 50 doubles, 25 home runs and 15 stolen bases within the same campaign, earning his first AL All-Star selection while finishing in the top 10 in MLB in B-R WAR (6.9, 7th among posplayers), XBH, 2B and TB... His XBH (91) and doubles (56) totals each ranked in the top-five in a single-season in the 117-year history of the franchise...91 extra-base hits were second-most by a switch-hitter in MLB history (Lance Berkman 94 in 2001)...Became the 19th player in MLB history with at least 56 doubles in a season, the first since Brian Roberts (BAL) had 56 in 2009...Was a top-three finalist for the Rawlings Gold Glove Award at third base & won first career Silver Slugger Award ...Earned third place finish in the 2017 A.L. MVP voting... Became the first Cleveland hitter since Grady Sizemore (92) in 2006 to lead the A.L. in extra-base hits, the first Cleveland infielder sine A.L. Rosen in 1953 (75) to lead the circuit in XBH and the most by a Cleveland infielder since 1B Hal Trosky's 96 in 1936... The last Cleveland infielder to lead the league in doubles was Lou Boudreau in 1947 (45)...

Season was encapsulated into a single day as he tied the Major League record for extra-base hits in a game at Detroit on 9/3, going 5-for-5 with three doubles and two homers, the 13th player in 132-year history of MLB (third CLE player) to record five extra-base hits in a contest...Became the first player in modern MLB history with as many as 14 extra-base hits over a seven-game span, 6/14-19 (*Elias*)...Was the first of two seven-game extra-base hit streaks (also 6/29-7/6), the first CLE hitter to have two such streaks within the same season(*Stats LLC*)...Recorded at least two hits in nine straight games, 6/14-21, the longest streak by a Cleveland batter since 1936 (Roy Hughes)...Joe Jackson had an 11-game multiple hit streak in 1911 and a 10-gamer in 1910...Doubled in a club record seven straight games, 6/14-19, just one shy of the MLB record (Yadier Molina 2016, Derrek Lee 2007)...His .957 OPS was the highest in MLB history among players who appeared in at least 60 games at both second and third base within the same season.

2020 AMERICAN LEAGUE MOST VALUABLE PLAYER VOTING

Player (Team)	1st	2nd	3rd	4th	5th	PTS
1. José Abreu (CWS)	21	8	1	-	-	374
2. José Ramírez ((CLE)	8	17	3	2	-	303
3. DJ LeMahieu (NYY)	1	5	15	3	2	230
4. Shane Bieber (CLE)	-	-	4	10	9	173
5. Mike Trout (LAA)	-	-	4	10	2	172

2018 AMERICAN LEAGUE MOST VALUABLE PLAYER VOTING

				•		
Player (Team)	1st	2nd	3rd	4th	5th	PTS
1. Mookie Betts (BOS)	28	2	-	-	-	410
2. Mike Trout (LAA)	1	24	2	1	2	265
3. José Ramírez ((CLE)	-	1	10	11	3	208
4. J.D. Martinez(BOS)	1	2	8	5	5	198
6. Francisco Lindor(CLE)	-	-	4	3	7	169

2017 AMERICAN LEAGUE MOST VALUABLE PLAYER VOTING

Player (Team)	1st	2nd	3rd	4th	5th	PTS	
1. Jose Altuve (HOU)	27	3	-	-	-	405	
2. Aaron Judge (NYY)	2	27	1	-	-	279	
3. José Ramírez (CLE)	1	-	22	6	1	237	
4. Mike Trout (LAA)	-	-	6	18	3	197	
5. Francisco Lindor (CLE)	-	-	-	4	12	143	

CLEVELAND HISTORY SINGLE-SEASON LEADERS

DOUBLES	
1. George Burns (1926)	64
2. Tris Speaker (1923)	59
3. José Ramírez (2017)	56
4. Grady Sizemore (2006)	53
5. Albert Belle (1995)	52
Tris Speaker (1921)	52

1113 Opeaker (1320)	02
EXTRA BASE HITS	
1. Albert Belle (1995)	103
2. Hal Trosky (1936)	96
3. Grady Sizemore (2006)	92
4. José Ramírez (2017)	91
5. Albert Belle (1996)	89
Hal Trosky (1934)	89

Tric Speaker (1926)

RAMIREZ' FAVORITES

Favorite Movie: Lupin

Favorite Group/Artist: Anuel AA

Favorite Athlete Growing Up: Rafael Furcal Favorite Team Growing Up: Cleveland

Person Who Has Most Influenced You: Mom and Dad

Favorite Road City/Stadium: KC

Favorite TV Show: Bienvenido Rojas' TV Show

2017 MAJOR LEAGUE EXTRA BASE HIT LEADERS

José Ramírez Giancarlo Stanton (MIA) 91 Nolan Arenado (COL) 87

4. Charlie Blackmon (COL) 86
5. Jose Abreu (CWS) 82

2017 A.L. POS PLAYER WAR

1. Jose Altuve (HOU) 8.4 2. Aaron Judge (NYY) 8.1 3. Andrelton Simmons (LAA) 7.1 4. José Ramírez (CLE) 6.8 5. Mike Trout (LAA) 6.7

MLB HISTORY OPS, 60+ GAMES AT 2B & 3B

 1. José Ramírez (2017, CLE)
 .957

 2. John Valentin (1997, BOS)
 .871

 3. Frankie Frisch (1921, NYG)
 .870

 4. Tony Lazzeri (1930, NYY)
 .835

 5. Jorge Cantu (2005, TB)
 .808

A.L., b-r WAR, 2018

Mookie Betts (BOS) 10.9
 Mike Trout (LAA) 10.2
 Matt Chapman (OAK) 8.2
 Francisco Lindor (CLE) 7.9
 José Ramírez (CLE) 7.9

- ◆ 2016 Appeared at four different positions and started at all nine spots in the batting order as his production eased the loss of Michael Brantley for most of the season....Ranked third in MLB in doubles (46)...Made 47 starts (48 games) in left field, 91 starts (117 games) at third base, three starts (nine games) at second base and three starts (five games) at shortstop... Was the primary third baseman over the last two months of the season following the release of Juan Uribe (only appeared at 3B after 7/30)...Was lethal in the clutch, hitting .346 (80/231) with runners on base (fourth-highest in the American League) and .355 (50/141) with runners in scoring position (t-fifth-highest in the A.L.)... Enjoyed a career-high 18-G hitting streak from 7/26-8/14, the longest by an Indian in 2016...Became the fourth Cleveland player (fifth time) to homer and steal three bases in the same game on 8/12 vs. the LA Angels...Became the third Cleveland player (fourth time) to steal at least three bases and score four or more runs in the same game, the first since Kenny Lofton in September 2000 (Lofton 2x, Ray Chapman 1918)... Batted .268 (15/56) in 15 Postseason games, starting each one at third base, with 6 runs. 2 2B. 1 HR. 3 RBI...Lone home run came in Game 5 of World Series at Chicago off Jon. Lester...Reached safely in 7 of 12 plate appearances in the ALDS vs. Boston.
- ◆ 2015 Started the year as the every day shortstop and ended the year in a valuable utility role around a two-month stint in AAA Columbus... Started the season making 43 starts at shortstop (46 games) and was hitting .180 (27/150) with 19 runs, 6 doubles, 1 home run and 8 RBI over the first 46 games of the season before being optioned to AAA Columbus on 6/7... Was recalled for one game on 7/12 when Mike Aviles went on the Family Medical Emergency List and was optioned back to Columbus the next day...Recalled for his third stint on 8/3 and spent the remainder of the season on the Major League roster... Spent off-season working out and boning up on his English at the IMG Academy.
- ◆ 2014 Split the season between AAA Columbus and Cleveland, taking over full-time shortstop duties following the 7/31 Asdrubal Cabrera trade....Was limited in big league camp in March due to off-season thumb surgery suffered in winter ball...Finished tied for the A.L. lead w/with 13 sacrifice bunts (Coco Crisp 2005 last Indian to lead/share league lead)...Hit his first ML home run on 8/9 at New York-AL off Brandon McCarthy...Was sixth among league rookies in batting average...Was the ninth-youngest player to appear in an AL game in 2014.
- ◆ 2013 Made the jump from Class-A Lake County in 2012 to AA Akron and eventually the Major Leagues in 2013... He led the EL in stolen bases (38), finished fifth in runs (78)...Finished tiedfirst in Cleveland PD system with Tyler Naquin in runs (78)...He entered the 2013 season as the ninth-best prospect in Cleveland system according to MLB.com... Had only 41 strikeouts in 482 at-bats (534 total plate appearances)...Promoted to Cleveland on 9/1 when rosters expanded and made MLB debut that day...First career start at third base on 9/9 vs. KC and collected his first hit (Ervin Santana)...Injured his left thumb sliding during a winter ball game on 11/22 while playing for Toros del Este in the Dominican Winter League that required surgery on 12/11.

PERSONAL/MISCELLANEOUS

Full name JOSÉ ENRIQUE RAMÍREZ...Daughter, Isabela...In the off-season he enjoys going to the beach and spending time with his family... 2015 & 2017-2019 Tribe Fest participant.. Spent 2015-17 off-season training at the IMG Academy in Bradenton, FL...Club recipient of the MLBPAA Heart and Hustle Award in 2017 and 2018...Teamed up with the Cleveland Coffee company in 2017 for a signature -Jose! Jose! -blend of coffee to raise money for the Boys and Girls Clubs of Cleveland...Has visited and spoken to the graduating class of Cleveland's Thomas Jefferson International Newcomers Academy each of the last two years.

CAREER LEAGUE LEADERS **bWAR Position Players**

2017 AL 7.0 (4th)

2018 AL 7.6 (5th) 2020 AL 2.2 (4th)

Batting Average 2016 AL .312 (7th) 2017 AL .318 (4th)

On-Base%

2016 AL .363 (10th) 2018 AL .387 (6th) 2020 AL .386 (6th)

Slugging % 2017 AL .583 (3rd) 2018 AL .552 (4th) 2020 AL .607 (3rd)

On-Base Plus Slugging

2017 AL .957 (4th) 2018 AL .939 (4th) 2020 AL .993 (2nd)

Runs Scored 2017 AL 107 (4th) 2018 AL 110 (4th) 2020 AL 45 (T1st)

Hits

2017 AL 186 (5th) 2020 AL 64 (T7th)

Total Bases 2017 AL 341 (2nd)

2018 AL 319 (4th) 2020 AL 133 (2nd)

Doubles 2016 AL 46 (2nd)

2017 AL 56 (1st) 2020 AL 16 (T3rd)

Triples 2017 AL 6 (T3rd)

Home Runs 2018 AL 39 (T4th) 2020 AL 17 (T3rd)

Runs Batted In 2018 AL 105 (4th) 2020 AL 46 (T3rd)

Bases on Balls 2018 AL 106 (2nd) 2020 AL 31 (10th)

Stolen Bases 2016 AL 22 (9th) 2018 AL 34 (3rd) 2019 AL 24 (T6th) 2020 AL 10 (5th)

Runs Created 2017 AL 126 (3rd) 2018 AL 137 (4th) 2020 AL 54 (1st)

Extra Base Hits 2017 AL 91 (1st) 2018 AL 81 (5th) 2020 AL 34 (T1st)

RAMÍREZ'S CAREER GAME HIGHS

HITS: 5, Sept. 3, 2017 at Detroit (all XBH, tied MLB record); RUNS: 4, five times, last August 6, 2020 vs. Cincinnati; DOUBLES: 3, two times, last Sept. 3, 2017 at Detroit; HR: 2, 16 times, last Sept. 20, 2020 at Detroit; RBI: 7, Sept. 24, 2019 at CWS; SB: 3, Aug. 12, 2016 vs. LAA; WALKS: 4, June 22, 2018 vs. Detroit; HITTING STREAK: 18 games, July 26-August 14, 2016; GRAND SLAMS: 2, last Sept. 24, 2019 at CWS (Fulmer); LEAD-OFF HR: N/A; WALK-OFF HR: two times, Sept. 22, 2020 vs. CWS (Ruiz); PINCH-HIT HR: 1, Sept. 8, 2015 at CWS (Duke).



FRANMIL REYES

Age: 25, born July 7, 1995 in Baní, DR

Resides: Palengue. DR Position: Outfielder

Bats: R Throws: R Height: 6-5 Weight: 265

ML Service (Options): 2 + 115 (2) Pronunciation: \fran-MEAL\

Contract Status: Signed thru 2021

Acquired: July 31, 2019; Acquired from San Diego in a three-team trade with INF Victor Nova and LHP Logan Allen. Cleveland sent RHP Trevor Bauer to the Cincinnati Reds, who sent OF Taylor Trammell to San Diego Padres. Cincinnati also sent LHP Scott Moss and OF Yasiel Puig to Cleveland.

YEAR	CLUB	AVG	G	AB	R	Н	2B	3B	HR	RBI	SH	SF	НВ	ВВ	so	SB	CS	SLG	OBP	OPS	E
2012	DSL Padres	.267	67	243	32	65	16	4	4	37	0	0	5	30	56	12	4	.416	.360	.775	8
2013	Eugene	.205	12	44	4	9	1	0	1	4	0	0	0	1	10	0	0	.295	.222	.518	2
	AZL Padres	.315	45	165	24	52	12	2	3	30	0	1	0	20	39	5	5	.467	.387	.854	6
2014	Ft. Wayne	.248	128	508	67	126	24	2	11	59	1	3	2	38	118	1	5	.368	.301	.669	14
2015	Ft. Wayne	.255	123	455	52	116	25	7	8	62	0	7	1	46	91	10	5	.393	.320	.714	2
2016	Lake Elsinore	.278	130	493	63	137	32	3	16	83	0	5	2	47	108	2	3	.452	.340	.792	6
2017	San Antonio	.258	#135	507	79	131	27	1	25	102	0	8	3	48	134	4	4	.464	.322	.785	4
2018	El Paso	.324	58	210	50	68	11	1	16	52	0	1	2	37	59	0	0	.614	.428	1.042	4
	San Diego	.280	87	261	36	73	9	0	16	31	0	0	0	24	80	0	0	.498	.340	.838	2
2019	TOTALS (2tm)	.249	150	494	69	123	19	0	37	81	0	7	0	47	156	0	0	.512	.310	.822	5
	San Diego	.255	99	321	43	82	9	0	27	46	0	4	0	29	93	0	0	.536	.314	.849	5
	CLEVELAND	.237	51	173	26	41	10	0	10	35	0	3	0	18	63	0	0	.468	.304	.772	0
2020	CLEVELAND	.275	59	211	27	58	10	0	9	34	0	5	1	24	69	0	0	.450	.344	.795	0
Minor	Lge. Totals	.268	698	2625	371	704	148	20	84	429	1	25	15	267	615	34	26	.436	.336	.772	46
CLEV	ELAND TOTALS	.258	110	384	53	99	20	0	19	69	0	8	1	42	132	0	0	.458	.326	.784	0
Ameri	can League	.258	110	384	53	99	20	0	19	69	0	8	1	42	132	0	0	.458	.326	.784	0
Nation	nal League	.266	186	582	79	155	18	0	43	77	0	4	0	53	173	0	0	.519	.326	.844	7
MLBT	OTALS	.263	296	966	132	254	38	0	62	146	0	12	1	95	305	0	0	.495	.326	.821	7

CAREER TRANSACTIONS

2011 Signed as a amateur Free Agent with San Diego, 11/1.

2019 Traded as part of a three-team trade by San Diego with Victor Nova and Logan Allen to Cleveland. Cleveland sent Trevor Bauer to Cincinnati, who sent OF Taylor Trammell to SD. Cincinnati sent Scott Moss and Yasiel Puig to Cleveland, 7/31.

POSTSEASON RECORD

YEAR	CLUB	AVG	G	AB	R	Н	2B	3B	HR	RBI	SH	SF	HBP	BB	SO	SB	CS	E
2020	CLE (ALWC vNYY	.000	2	7	2	0	0	0	0	0	0	0	0	2	5	0	0	0

FIELDING BY POSITION

			2020)						C	AREER			
PCT	G	PO	Α	Е	TC	DP		PCT	G	PO	Α	Е	TC	DP
_	1	0	Λ	Λ	Λ	Λ	Outfield	975	162	271	5	7	283	1

2020 SEASON HIGHLIGHTS

- ◆ Finished second on the club with 34 RBI...Season got off to a hot start, batting .336 (45-for-134) with 8 2B, 8 HR and 25 RBI over his first 36 games (.388/.575/.962)...Thru games of Sept. 2 he was leading the American League in batting average and was 8th in the AL in OPS...Over his last 23 games, Sept. 4-27, he batted .169 (13-for-77) with 2 2B, 1 HR, 9 RBI (.277/.234/.510).
- ◆ On the year he made 57 starts at designated hitter and 1 start in LF (July 26 vs. KC)... He did possess the ninth-highest average in the AL from August 6-end of season, batting .304 (51-for-168) with 9 2B, 8 HR, 30 RBI over his last 47 games...Enjoyed a season-game career-high 5 RBI

on August 29 at St. Louis and career-high 5 hits on Sept. 1 at KC...His 8 straight hits, Aug. 31-Sept. 2 was the longest stretch by a CLE hitter since Julio Franco in June 1988...Finished T2nd in the AL in sac flies (5) and T10th in strikeouts (69)...Hit .312 (29-for-93) w/men on base and .130 (3-for-23) with RISP-2outs...Recorded just 2 doubles and 2 RBI vs. LHP on the year (.656 OPS).

AL B	ATTING A	AVG. LEA	DERS
	(thru gai	mes of 9/2)	

@La Mole 13

franmilreves34

 1. Franmil Reyes (CLE)
 .336

 2. Tim Anderson (CWS)
 .333

 3. Kyle Lewis (SEA)
 .328

 4. Nelson Cruz (MIN)
 .326

 5. Willy Adames (TB)
 .322

PRO CAREER

◆ 2019 Split his first full season in the Majors between San Diego and Cleveland after his acquisition from the Padres at the trade deadline... Overall on the campaign his 37 home runs ranked tied for 15th in the Major Leagues, and his 35 RBI following the trade led the club and tied for 17th in the American League (8/1-end of season)...At time of trade, he ranked tied for 6th in the NL in HR (27) and 13th in slugging % (.536)...Overall with Cleveland he made 45 starts at designated hitter in 3 starts in RF...From 8/23 to the end of the season he batted

CAREER SNAPSHOT

BASEBALL AMERICA TRIPLE-A ALL-STAR 2018: El Paso (PCL)

MILB.COM CAL PLAYER OF THE MONTH 6/2016: Lake Elsinore (CAL)

.287 (31-for-108) with 8 2B, 8 HR and 28 RBI over his final 31 games...Enjoyed six two-homer games, giving him seven for his career...Trailed only New York's Gleyber Torres (8) and Minnesota's Nelson Cruz (7) in MLB multi-homer games in 2019....Reves hit 15 opposite field home runs (T3rd in MLB; hit 10 HR to CF) and 11 HR on the first pitch (4th most).

- 2018 Split the season between El Paso (AAA) and SD, making 71 starts for the Padres in RF and becoming the franchise's first 23-and-under player to log an OPS over .800 (min. 250 plate appearances) since Gary Sheffield in 1992...Began the season with EI Paso and his 14 HR led all of baseball (majors and minors) at the time of his first big league call-up on 5/14... Earned Pacific Coast League Player of the Week honors for 4/30-5/6, slashing .607/.645/1.571 with 3 2B, 8 HR, 14 RBI and 13 runs over the 7 games...Made his ML debut on 5/14 vs. COL and recorded his first ML hit the next day on 5/15 vs. COL, a single off Chris Rusin...Hit his first ML HR on 5/21 at WSH, a two-run HR off Gio Gonzalez...After two more stints in AAA, he was recalled by SD for the remainder of the season on 8/4...Recorded his first-career multi-HR game on 9/3 at ARI...Hit safely in a team-high 12 consecutive games from 9/7-21, slashing .405/.479/.500 over the stretch...Among all NL rookies with at least 250 plate appearances, he ranked third in SLG (.498) and OPS (.838) and fourth in BA (.280) and HR (16)...Nominated by the Padres for the Hank Aaron Award, given annually to the top offensive performer in each league.
- ◆ 2017 Led the Padres minor league system with 25 home runs and 102 RBI, spending the entire season with San Antonio (AA)...Produced a .258/.322/.464 slash line in 135 games played with the Missions...Led the club in runs, doubles (27). home runs, RBI and slugging percentage and tied with teammate Luis Urias for

most hits on the club (131)...His 235 total bases led the Texas League and his 135 games played tied for the most in the league...Participated in the Arizona Fall League, where he sustained a broken hamate bone in his left wrist and underwent surgery.

PERSONAL/MISCELLANEOUS

Full name FRANMIL FEDERICO REYES...Married, Marian...Kids, Franmil, Jr., Jesiah, Avaya and A'mei ... Believes he could be a model if he was not playing professional baseball and claims to be faster than Roberto Pérez... Enjoys playing dominoes...In postgame interview on field on 5/31/2019, Franmil serenaded Petco Park with his Whitney Houston cover of "I Will Always Love You".

REYES' FAVORITES

Favorite Movie: Taken

Favorite Group/Artist: Bad Bunny Favorite Athlete Growing Up: Vlad Guerrero Favorite Team Growing Up: LA Angels

Person Who Has Most Influenced You: Mom

Favorite Road City: NYC Favorite Road Stadium: Truist Park

Favorite TV Show: Flash

REYES' CAREER GAME HIGHS

HITS: 5, Sept. 1, 2020 at Kansas City: RUNS: 3, four times, last August 28, 2020 at St. Louis: DOUBLES: 2, two times. Sept. 1, 2020 at Kansas City; HOME RUNS: 2, eight times, last August 16, 2020 at Detroit; RBI: 5, August 28, 2020 at St. Louis; WALKS: 3, Sept. 20, 2020 at Detroit; STOLEN BASES: NIA; HITTING STREAK: 12 games, Sept. 7-21, 2018; GRAND SLAMS: N/A; INSIDE-THE-PARK HR: N/A; LEADOFF HR: N/A; PINCH HR: 2, last July 16, 2019 at Miami (Conley); WALK-OFF HR: Aug. 30, 2018 vs. Colorado (B. Shaw).



AMED ROSARIO

Age: 25, Nov. 20, 1995 in Santo Domingo Centro, DR **Resides:** Santo Domingo Este, DR **Position:** Infielder

0

@Amed_Rosario amedrosario1

Bats: R Throws: R Height: 6-2 Weight: 195

ML Service: 3 + 062 Pronunciation: \row-SAH-ree-oh\

Contract Status (options remaining): Signed thru 2021 (2)

Acquired: January 7, 2021; Acquired along with INF Andrés Giménez, RHP Josh Wolf and OF Isaiah Greene from the New York Mets in exchange for SS Francisco Lindor and RHP Carlos Carrasco.

YEAR	CLUB	AVG	G	AB	R	Н	2B	3B	HR	RBI	SH	SF	НВ	ВВ	so	SB	cs	SLG	OBP	OPS	E
2013	Kingsport	.241	58	212	22	51	8	4	3	23	0	2	1	11	43	2	6	.358	.279	.637	14
2014	Savannah	.133	7	30	2	4	0	1	1	4	0	0	0	1	11	0	0	.300	.161	.461	1
	Brooklyn	.289	68	266	39	77	11	5	1	23	2	2	3	17	47	7	3	.380	.337	.717	20
2015	St. Lucie	.257	103	385	41	99	20	5	0	25	3	1	5	23	73	12	4	.335	.307	.642	17
	Binghamton	.100	2	10	1	1	0	0	0	1	0	0	0	0	5	1	0	.100	.100	.200	0
2016	St. Lucie	.309	66	265	27	82	10	8	3	40	0	3	1	21	36	13	6	.442	.359	.800	11
	Binghamton	.341	54	214	38	73	14	5	2	31	0	3	1	19	51	6	2	.481	.392	.874	12
2017	Las Vegas	.328	94	393	66	129	19	7	7	58	0	5	4	23	67	19	6	.466	.367	.833	19
	New York-NL	.248	46	165	16	41	4	4	4	10	0	0	2	3	49	7	3	.394	.271	.665	6
2018	New York-NL	.256	154	554	76	142	26	8	9	51	3	3	3	29	119	24	11	.381	.295	.676	16
2019	New York-NL	.287	157	616	75	177	30	7	15	72	2	3	3	31	124	19	10	.432	.323	.755	17
2020	New York-NL	.252	46	143	20	36	3	1	4	15	0	0	0	4	34	0	1	.371	.272	.643	2
Minor	Lge. Totals	.291	452	1775	236	516	82	35	17	205	5	16	15	115	333	60	27	.405	.336	.741	94
CLEV	ELAND TOTALS		-																		
Amer	ican League		-																		
Natio	nal League	.268	403	1478	187	396	63	20	32	148	5	6	8	67	326	50	25	.403	.302	.705	41
MLB 1	TOTALS	.268	403	1478	187	396	63	20	32	148	5	6	8	67	326	50	25	.403	.302	.705	41

CAREER TRANSACTION

2012 Signed New York Mets as a non-drafted free agent, 7/2.

2021 Acquired from the New York Mets along with Andrés Giménez, Josh Wolf and Isaiah Greene in exchange for SS Francisco Lindor and RHP Carlos Carrasco. 1/7.

						FIEL	DING BY PO	SITION						
			2020)						(CAREER			
PCT	G	PO	Α	Е	TC	DP		PCT	G	PO	Α	E	TC	DP
.981	44	33	72	2	107	11	Shortstop	.969	387	413	881	41	1335	163
-	-	-	-	-	-	-	Outfield	1.000	1	1	0	0	0	0
.981	44	33	72	2	107	11	Totals	.969	388	414	881	41	1336	163

2020 SEASON HIGHLIGHTS

- ◆ Spent his fourth season with the Mets, making 37 starts at shortstop (44 total games)...Batted .316 (18-for-57) against LHP with a .771 OPS and for his career owns a .300 (115-for-383) average vs. lefties w/a slash line of .339/.473/.812... Batted .296 (24-81, .782 OPS) on the road compared to a .194 average at Citi Field...Will be glad to leave Queens, hitting .319 (128-403) on the road and .239 (85-356) at home since 2019...Hit .366 (15-41) in September...Drew a walk in his 101st plate appearance of the season, his first of the year, on August 31 vs. Miami...He had not walked in his last 153 PA...The last Mets position player with a longer walkless streak was José Reyes (155 PA, June 27-August 8, 2004).
- Hit his first career walk-off homer, a pinch-hit, two-run shot off Aroldis Chapman at Yankee Stadium in game two of a doubleheader on August 28..Collected a season-high three hits and three RBI on September 3 vs. the Yankees.

PRO CAREER

- ◆ 2019 Posted career-highs in batting average (.287), on-base pct. (.323), slugging pct. (.432), OPS (.755), home runs (15), RBI (72), hits (177), doubles (30), walks (31), TB (266) and games...Hit .322 (113-351) in his final 89 games with a .353 on-base percentage and a .453 slugging percentage... Had four games of at least four hits after having just one entering 2019...Recorded a career-high five hits on 8/15 against the Braves at SunTrust Park...Drove in four runs three times after not having done so entering the season...Hit .311 (46-148) against LHP, which was the 15th best in the National League (min. 125 plate appearances)...From 6/17-8/20, hit .359 (74-206), the sixth-best batting average in the majors in that span (min. 150 at bats)...His 19 stolen bases was the 10th-most in the NL...Finished fourth in the NL for the second-consecutive year with seven triples.
- ◆ 2018 Made his first Opening Day roster...Finished with 18 steals in the second half, second-most in the NL...Was T9th in the NL with 43 runs in the second half...His 24 stolen bases was tied for seventh in the NL...Had a career-high eight triples, tied for seventh-most in the majors...Hit his first career leadoff homer on 8/13 at Yankee Stadium... Recorded his first career multi-homer game with his two-homer performance from the ninth spot in the order on 5/20 vs. Arizona...

CAREER SNAPSHOT

MILB.COM ORGANIZATION ALL-STAR

2017: NY Mets (NL)

BASEBALL AMERICA TRIPLE-A ALL-STAR

2017: Las Vegas (PCL)

ROOKIE OF THE YEAR

2017: Las Vegas (PCL)

POST-SEASON ALL-STAR 2017: Las Vegas (PCL)

MID-SEASON ALL-STAR

2014: Brooklyn (NYP)

2017: Las Vegas (PCL)

FUTURES GAME SELECTION

2017: Las Vegas (PCL)

Was the fourth time in team history the ninth hitter in the order recorded a multi-homer game.

- 2017 Was recalled from Las Vegas (AAA) of the Pacific Coast League on 8/1...At age 21, Rosario was the sixth-youngest player in the majors at the time of his debut...Recorded his first ML hit in Major League debut on 8/1 at Colorado...Tied for fourth among NL rookies with four triples...Hit a go-ahead home run in the ninth inning on 8/11 at Philadelphia for his first ML homer...Was named a PCL mid-season and postseason All-Star, the PCL Rookie of the Year and participated in his second consecutive SiriusXM Futures Game.
- ◆ 2016 Named the Sterling Organizational Co-Player of the Year along with outfielder Brandon Nimmo...Selected to the World Team for the SiriusXM Futures Game.

PERSONAL/MISCELLANEOUS

Full name **GERMÁN AMED ROSARIO**...Graduated from Centro Educativo Rosario in Santo Domingo, DR...Donates cleats, equipment and clothing to area children in his hometown... Enjoys watching movies, going out to eat and shopping in his free time...Helped underprivileged families by taking them a holiday shopping spree during the winter over last several offseasons...Part of a group of MLB players to help clean up beaches near his hometown of Santo Domingo during the last several offseasons and is on the board of Players for the Planet...Owns five dogs...His brother-in-law is former Cleveland Minor Leaguer and current Detroit Tiger Willi Castro.

ROSARIO'S FAVORITES

Favorite Athlete Growing Up: José Reyes Favorite Team Growing Up: Boston Red Sox

Favorite Road City: NYC

Favorite Road Stadium: Petco Park

ROSARIO'S CAREER GAME HIGHS

HITS: 5, August 15, 2019 at Atlanta; RUNS: 4, four times, August 15, 2019 at Atlanta; DOUBLES: 2, several; HR: 2, May 20. 2018 vs. Arizona; RBI: 4, three times, last Sept. 23, 2019 vs. Miami; SB: 2, two times, last Sept. 29, 2018 vs. Miami; BB: 3, June 29, 2018 at Miami; HITTING STREAK: 9 games, April 13-24, 2019; GRAND SLAMS: 2, last Sept. 23, 2019 vs. Miami (C. Smith); LEAD-OFF HR: 3, last June 6, 2019 vs. SF (S. Anderson); WALK-OFF HR: 1, Aug. 28, 2020 vs. NYY; PINCH-HIT HR: N/A.



EDDIE ROSARIO

9

@EddieRosario09

e rosario20

Age: 29, September 28, 1991 in Guayama, Puerto Rico

Resides: Kissimmee , FL Position: Outfielder

 Bats: L
 Throws: R
 Height: 6-1
 Weight: 180

 ML Service: 5 + 120
 Pronunciation: \row-SAH-ree-oh\

Contract Status: Signed thru 2021

Acquired: February 4, 2021; Signed by Cleveland as a Major League free agent.

LUB	AVG	G	AB	R	Н	2B	3B	HR	RBI	SH	SF	НВ	ВВ	SO	SB	CS	SLG	OBP	OPS	E
GCL Twins	.294	51	194	34	57	9	2	5	26	0	3	0	16	28	22	5	.438	.343	.781	3
Elizabethton	.337	67	270	71	91	9	9	21	60	1	0	0	27	60	17	6	.670	.397	1.068	2
Beloit	.296	95	392	60	116	32	4	12	70	0	5	1	31	69	11	11	.490	.345	.835	17
GCL Twins	.368	5	19	2	7	3	0	1	4	0	0	0	1	2	0	0	.684	.400	1.084	0
t. Myers	.329	52	207	40	68	13	5	6	35	0	5	2	17	29	3	6	.527	.377	.903	4
lew Britain	.284	70	289	40	82	19	3	4	38	1	2	0	21	67	7	4	.412	.330	.742	10
lew Britain	.237	79	316	40	75	20	3	8	36	0	2	1	17	68	8	4	.396	.277	.672	2
t. Myers	.300	8	30	5	9	0	0	0	4	0	0	0	4	5	1	1	.300	.382	.682	0
Rochester	.242	23	95	11	23	2	1	3	12	0	0	0	5	17	1	1	.379	.280	.659	2
Minnesota	.267	122	453	60	121	18	*15	13	50	3	3	0	15	118	11	6	.459	.289	.748	7
Minnesota	.269	92	335	52	90	17	2	10	32	2	3	2	12	91	5	2	.421	.295	.716	4
Rochester	.319	41	160	26	51	14	0	7	25	0	2	0	7	25	5	3	.538	.343	.881	1
Minnesota	.290	151	542	79	157	33	2	27	78	4	8	0	35	106	9	8	.507	.328	.836	4
Minnesota	.288	138	559	87	161	31	2	24	77	1	2	0	30	104	8	2	.479	.323	.803	9
Minnesota	.276	137	562	91	155	28	1	32	109	0	6	0	22	86	3	1	.500	.300	.800	5
Minnesota	.257	57	210	31	54	7	0	13	42	0	2	0	19	34	3	1	.476	.316	.792	2
ge. Totals	.294	491	1972	329	579	121	27	67	310	2	19	4	146	370	75	41	.484	.341	.825	41
AND TOTALS																				
ın League	.277	697	2661	400	738	134	22	119	388	10	24	2	133	539	39	20	.478	.309	.788	31
League								-												
TALS	.277	697	2661	400	738	134	22	119	388	10	24	2	133	539	39	20	.478	.309	.788	31

CAREER TRANSACTIONS

- 2010 Selected by the Minnesota Twins in the 4th round (135th overall) of the June draft. Signed, 6/13.
- 2016 DL Left thumb sprain, 9/18-remainder of season.
- 2019 IL Left ankle sprain, 6/27-7/15.
- 2020 Granted Free Agency, 12/2.
- 2021 Signed by Cleveland as a Free Agent, 2/4.

POSTSEASO	N RECOR	₹D
-----------	---------	----

YEAR	CLUB	AVG	G	AB	R	Н	2B	3B	HR	RBI	SH	SF	HBP	BB	SO	SB	CS	_ <u>E</u>
2017	MIN (ALWC vNY	Y).333	1	3	1	1	0	0	1	2	0	0	0	1	1	0	0	1
2019	MIN (ALDS vNY	Y).308	3	13	1	4	1	0	1	1	0	0	0	0	4	0	0	0
2020	MIN (ALWC vHC	U).000	2	7	0	0	0	0	0	0	0	0	0	0	1	0	0	0
	TOTALS	.217	6	23	2	5	1	0	2	3	0	0	0	1	6	0	0	1

WORLD BASEBALL CLASSIC

YEAR	CLUB	AVG	G	AB	R	_H	2B	3B	HR	RBI	SH	SF	HBP	BB	SO	SB	CS	<u>E</u>
2013	Puerto Rico	.214	6	14	0	3	1	0	0	0	0	0	0	0	4	0	0	1
2017	Puerto Rico	.316	6	19	3	6	2	1	0	5	0	2	0	3	3	2	0	0
	TOTAL S	.273	12	33	3	9	3	1	0	5	0	2	0	3	7	2	0	1

FIELDING BY POSITION

			2020)						C	AKEEK			
PCT	G	PO	Α	E	TC	DP		PCT	G	PO	Α	Е	TC	DP
.978	51	84	5	2	91	1	Outfield	.976	667	1187	53	31	1271	7
-	-	-	-	-	-	-	Third Base	1.000	1	0	2	0	2	0
.978	51	84	5	2	91	1	Totals	.976	668	1187	55	31	1273	7

CAREER & 2020 SEASON HIGHLIGHTS

- ◆ Named Calvin R. Griffith Award for Most Valuable Twin in 2018 and was one of five finalists for the 2018 AL All-Star Final Vote (winner Jean Segura)...Hit three home runs twice in career: June 3, 2018 vs. Cleveland and June 13, 2017 vs. Seattle...Is a career .353 (60-for-170) with 12 2B, 11 HR and 25 RBI in 45 Progressive Field games (.379/.653/1.031)...Named 2015 Jim Kaat Award winner for Twins Defensive Player of the Year.
- ◆ Led all rookies in outfield assists (16) in 2015; tied Kirby Puckett's 1984 total for most outfield assists in Twins history for rookies and tied for fifth-most among any Twin in club history...Led MLB in triples (15) in 2015 and was the most for a rookie since 1991, when St. Louis' Ray Lankford had 15...In 2017 AL Wild Card game vs. New York he joined Gary Gaetti as the only two players in baseball history to homer in both their first ML regular season at-bat and first Postseason at-bat...Two-time member of Team Puerto Rico in the World Baseball Classic (2013, 2017).
- ◆ Led the Twins in RBI (42) in 2020, tied for sixth most in the AL and T9th in MLB...Connected for his fourth career grand slam August 10 at Milwaukee...Recorded 10th career multi-homer game August 11 at Milwaukee, one solo and one two-run shot...Had five outfield assists in 2020, which accounted for half of the team's total... Finished tied for fourth in the American League and tied for fifth in the majors...19 walks ranked third on team and projected over a full season would have exceeded his career-high walk total (51 to 35)... Led the team with seven game-winning RBI and tied for team lead

with 10 go-ahead RBI...Batted .353 (18-for-51) with RISP, ninth-highest total in the AL.

CAREER HIGHLIGHTS

- ◆ 2019 Became seventh player in club history (15th instance) with 30-plus homers and 100-plus RBI...he and Nelson Cruz (41 HR, 108 RBI) became the first Twins duo to each reach those marks in the same season; second duo in Twins/Senators history to do so, after Harmon Killebrew (42 HR, 105 RBI) and Jim Lemon (33 HR, 100 RBI) in 1959... Finished 18th in AL MVP voting, accumulating six voting points with two eighth place votes...First Twin to have 10 homers before 5/1 (prev. Torii Hunter, nine in 2001)...Hit 11 home runs in April, the most in baseball for the month and most for a Twin in ArBI during May (25)...Hit 20th home run 6/23 at Kansas Clty, becoming first Twin to reach that mark before July since Justin Morneau in 2007...Hit Twins 226th home run of season 8/9 vs. Cleveland off Shane Bieber, setting club single-season record... 100th career home run 8/14 at Milwaukee off Gio Gonzalez.
- ◆ 2018 Recorded an extra-base hit and scored a run in seven straight from 5/1-7, the longest streak of such instance in Twins/Senators history (since 1901)... Hit .368 (43-for-117) with 11 doubles, six home runs and 21 RBI in 28 May games... Hit .330 (34-for-103) with eight doubles, nine home runs and 19 RBI in 26 June games; nine home runs were tied for seventh most in baseball... Hit .311 (117-for-376) with 24 doubles, two triples, 19 home runs, 60 RBI, 64 runs scored and a .890 OPS prior to the All-Star break... Made first career infield appearance, playing 2.0 innings at third base July 27 at Boston (2 chances, 2 assists)... Led Twins in at-bats (559), runs (87), hits (161), home runs (24), RBI (77), multi-hit games (48), and second in doubles (37)... One of 16 players in baseball and one of seven American Leaguers with at least a .285 batting average, at least 150 hits, at least 30 doubles, at least 20 home runs and at least 75 RBI.

CAREER SNAPSHOT

TWINS CALVIN R. GRIFFITH MVP AWARD

2018: Minnesota (AL

PLAYER OF THE WEEK

8/13/2017: Minnesota (Al

ALL-PROSPECT TEAM 2014: Salt River (AFL)

MILB.COM ORGANIZATION ALL-STAR

2011: Minnesota (AL

2012: Minnesota (AL

POST-SEASON ALL-STAR

2011: Elizabethton (APP)

2013: Mayaguez (PWL)
MID-SEASON ALL-STAR

2012: Beloit (MID)

TOPPS SHORT-SEASON/ROOKIE ALL-STAR 2011: Elizabethton (APP)

MILB.COM SHORT-SEASON BEST HITTER

MILB ROUND TRIPPER AWARD, SHORT-SEASON

BASEBALL AMERICA ROOKIE ALL-STAR 2011: Elizabethton (APP)

CAREER LEAGUE LEADERS

Triples 2015 AL 15 (1st)

Runs Batted In 2019 AL 109 (6th) 2020 AL 42 (T6th)

Sacrifice Flies 2017 AL 8 (T4th) 2019 AL 6 (T10th)

Intentional Bases on Balls 2018 AL 5 (T10th) 2020 AL 2 (T7th)

MLB RBI LEADERS, 2019-2020 SEASONS

- José Abreu 183
 Freddie Freeman 174
- Rafael Devers 158
 Anthony Rendon 157
- 5. Pete Alonso 155
- **6. Eddie Rosario 151** 7. Mike Trout 150
- 8. Bryce Harper 147 Juan Soto 147

AL RBI LEADERS, 2020

- 1. José Abreu (CWS) 60 2.. Luke Voit (NYY) 52
- 2.. Luke Voit (NYY) 52
 3. José Ramírez (CLE) 46
- Mike Trout (LAA) 46
- 5. Rafael Devers (BOS) 436. Matt Olson (OAK) 42
 - Eddie Rosario (MIN) 42 Kyle Tucker (HOU) 42

- ◆ 2017 Hit safely in career-high 15 straight 4/17-5/5, hitting .404 (23-for-57) during the streak... Hit three home runs 6/13 vs. Seattle, becoming the seventh player in club history with a three-homer game; also set a career high with five RBI...recorded a career high with five hits 7/1 at Kansas City, all singles...Hit second career grand slam 8/20 vs. Arizona; according to Elias, only one other first-, second-, or third-place batter in franchise history had ever hit a grand slam in the first inning; on June 28, 1933, Hall of Famer Heinie Manush, batting second in the Washington Senators lineup...Hit first career walk-off home run 9/13 vs. San Diego...Hit .279 (48-for-172) against left-handed pitching and .295 (109-for-370) against right-handed pitching.
- 2016 Hit. 200 (23-for-115) with seven extra-base hits in 32 games and was optioned to Triple-A Rochester 5/19...Played 41 games for the Red Wings and hit .319 (51-for-160), including a stretch of 25 games stretch in June where he hit over .400...Recalled from Rochester 7/1... Fractured left thumb sliding into first base 9/17 at New York-NL, ending season.
- ◆ 2015 Recalled from Triple-A Rochester 5/4 when Twins placed outfielder Oswaldo Arcia on 15-day DL...Made Major League debut 5/6 vs. Oakland and homered on first pitch he saw, off Scott Kazmir, becoming the 10th Twin to ever homer in his first career game and sixth to ever homer in his first at-bat as Twin...According to Baseball Almanac, he became the 29th player in baseball history to homer on first pitch...15 triples were most by a Twins rookie in club history...Homered and tripled 8/25 at TB, becoming the first Twins rookie to homer and triple in same game since Gary Gaetti, who did it twice in 1982...10th home run 9/16 vs. Detroit, becoming the ninth different Twin (11th time) to record double-digit triple and homer totals in a single season and first since Cristian Guzman (2001); became

MLB EXTRA-BASE HITS, PRIMARY OUTFIELDERS, 2017-2020

 1. Mookie Betts
 256

 2. Charlie Blackmon
 253

 3. Mike Trout
 230

 4. Christian Yelich
 229

 5. Bryce Harper
 221

 6. Eddie Rosario
 200

 7. George Springer
 195

 Marcell Ozuna
 195

MLB RISP LEADERS, 2019-2020

- Freddie Freeman .376
 Michael Browther .347
- 2. Michael Brantley .347
- Eddie Rosario .343
 Anthony Rendon .341
 Charlie Blackmon .337

min. 200 PA

- first rookie in baseball to do so since Hanley Ramirez did it for Florida in 2006...Tied for second in baseball in out-field assists (16) and led all rookies; it marked the most for a rookie since 2007, when Delmon Young had 16 for Tampa Bay.
- 2014 Missed time serving 50-game suspension and reinstated 5/29; began season with Single-A Ft. Myers...Combined to hit .243 (84-for-346) with 20 doubles, three triples, eight home runs, 40 RBI and 45 runs scored in 87 games between both levels...Played 72 games in the outfield (50 in centerfield) and 18 at second base at both levels combined...Participated in the Arizona Fall League, for the Salt River Rafters, hitting .330 (33-for-100) with 18 RBI and 10 stolen bases in 24 games; lost batting title to Cincinnati prospect Jesse Winkler (.338) on final day of season.
- 2013 Converted to full-time second baseman from outfielder, playing 115 games at second between two levels combined... Combined to hit .302 (150-for-496) with 32 doubles, eight triples, 10 home runs, 73 RBI and 80 runs scored in 122 games between both levels...Received 50-game suspension 1/4/14 for violating the Minor League Drug Prevention and Treatment Program.
- 2012 Started season with Single-A Beloit...Placed on 7-day Injured List 6/12 with a broken cheek bone after getting hit in the face during batting practice...Named to Midwest League All-Star team...Ranked seventh best prospect in Twins organization by Baseball America entering the 2013 season.

PERSONAL/MISCELLANEOUS

Full name **EDDIE MANUEL ROSARIO**...Wife, Milany...Son, Lucas...Attended Rafael Lopez Landron (PR) High School; one of five players from that school to be drafted...Held a youth baseball clinic in his hometown of Guayama, PR during the Twins trip to Puerto Rico for a two-game series vs. Cleveland in 2018.

ROSARIO'S CAREER GAME HIGHS

HITS: 5, July 1, 2017 at KC; RUNS: 4, two times, June 16, 2018 at Cleveland; DOUBLES: 3, three times; HR: 3, two times, last June 3, 2018 vs. Cleveland; MULTI-HR GAMES: 10, last Aug. 11, 2020 at Milwaukee; RBI: 5, two times, last May 5, 2018 at Chicago-AL; SB: 2, Sept. 3, 2017 vs. KC; BB: 2, many; HITTING STREAK: 15 games, 15, April 17-May 5, 2017; GRAND SLAMS: 4, last Aug. 10, 2020 at Milwaukee (A. Houser); LEAD-OFF HR: n/a; WALK-OFF HR: 2, June 3, 2018 vs. Cleveland (Cody Allen); PINCH-HIT HR: 3, last July 18, 2019 vs. Oakland (Petit).



NICK SANDLIN

Age: 24, born January 10, 1997 in Evans, GA Resides: Evans. GA Position: Pitcher

Bats: R Throws: R Height: 5-11 Weight: 175

ML Service: 0 + 000

Contract Status: Signed thru 2021

Acquired: Selected by Cleveland in the 2nd round (67th overall) in the 2018 First-Year

SPRING INVITEE

@nick_sandlin

nicksandlin

Plaver Draft.

																			OP	PONE	NTS
YEAR	CLUB	W-L	ERA	G	GS	CG	SHO	SV	IP	Н	R	ER	HR	HB	BB	SO	WP	BK	AVG	SLG	OBP
2018	4TM Total	2-0	3.00	25	0	0	0	5	24.0	21	8	8	0	2	3	36	4	0	.233	.311	.271
	CLE AZL	0-0	0.00	3	0	0	0	0	3.0	2	0	0	0	0	0	4	1	0	.200	.200	.200
	Lake County	0-0	1.74	10	0	0	0	1	10.1	9	2	2	0	0	0	15	0	0	.237	.342	.237
	Lynchburg	1-0	1.42	7	0	0	0	4	6.1	2	1	1	0	1	2	10	1	0	.091	.091	.200
	Akron	1-0	10.38	5	0	0	0	0	4.1	8	5	5	0	1	1	7	2	0	.400	.550	.435
2019	2TM Total	1-0	2.39	24	0	0	0	2	26.1	18	8	7	4	3	15	38	1	0	.194	.333	.321
	Akron	0-0	1.56	15	0	0	0	2	17.1	13	4	3	2	3	8	27	0	0	.203	.313	.320
	Columbus	1-0	4.00	9	0	0	0	0	9.0	5	4	4	2	0	7	11	1	0	.172	.379	.324
2020	Cleveland					-	ALTER	NATI	ETRAI	NING	SITE-										
Minor	Lge. Totals	3-0	2.68	49	0	0	0	7	50.1	39	16	15	4	5	18	74	5	0	.213	.322	.298

CAREER TRANSACTIONS

2018 Selected by Cleveland in the 2nd round (67th overall) of the June Draft. Signed, 6/13.

2020 & 2019 SEASON HIGHLIGHTS

- ◆ Spent 2020 campaign at the Alternate Training Site in Lake County.
- ◆ Limited to 24 appearances in 2019 due to a right elbow/forearm injury that required season-ending surgery on Aug. 21...Last appearance came on June 29 (as also on the IL at Akron, Apr. 4-18) and underwent right forearm ulnar stress fracture repair on Aug. 21 (Dr. Thomas Graham)...Started the year in AA Akron and was promoted to Columbus on June 4...Combined on the year right-handed batters hit .157 (8-for-51) and hitters batted .179 (7-for-51) with runners on base... Did not allow an earned run from Apr. 29-May 28 (12.2IP).

PRO CAREER

◆ 2018 Spent first pro season between four stops along Cleveland's Player Development system, beginning in the AZ Rookie League...Combined on year posted a 3.00 ERA (8ER/24.0 IP) and did not allow a homer in 24.0 IP (only 3 walks against 36 SO)...Also made 3 appearances in the Eastern League playoffs barely three months removed from being drafted.

PERSONAL/MISCELLANEOUS

Full name NICK HOWARD SANDLIN...Single...Attended Greenbrier High School in Evans, Georgia, graduating in 2015... Pitched three years at the University of Southern Mississippi...Spent summer of 2017 in the Cape Cod League (1.99 ERA, 7 ER/31.2 IP)...Following his junior year he won the C Spire Ferriss Trophy, given to the best collegiate baseball player in Mississippi and was named Conference USA's Baseball Pitcher of the Year and the National Pitcher of the Year Award from Perfect Game/Rawlings...As a junior, he was 10-0 with a 1.06 ERA in 15 starts (102.1IP, 55H, 12ER, 18BB, 144SO)...Led nation in WHIP (.71) and was second in ERA...Older brother, Jake, also played baseball for Greenbrier and Southern Miss... Junior year of 2017 was named first-team All-America by by Perfect Game/Rawlings, going 10-2 with a 2.38 ERA in 29 relief outings...Collegiate record of 23-5 w/a 1.70 ERA in 70 outings (15GS, 200.2IP, 128H, 38ER).



BRYAN SHAW

36

SPRING INVITEE @bryanshaw37

Age: 33, born Nov. 8, 1987 in Livermore, CA

Resides: Scottsdale. AZ Position: Pitcher Bats: S Throws: R Height: 6-1 Weight: 225

ML Service: 8 + 152

Contract Status: Signed thru 2021

Acquired: February 3, 2021; Signed as free agent to a Minor League contract by Cleveland.

	4																		OP	PONE	:NTS
YEAR	CLUB	W-L	ERA	G	GS	CG	SHO	S١	/ IP	Н	R	ER	HR	HB	BB	SO	WP	BK	AVG	SLG	OBP
2008	Missoula	0-1	6.75	10	0	0	0	2	17.1	24	19	13	2	4	7	17	4	0	.316	.553	.402
	South Bend	0-1	4.03	11	0	0	0	0	22.1	18	12	10	0	1	6	16	1	0	.217	.241	.278
2009	Visalia	3-7	4.70	30	19	0	0	0	107.1	96	65	56	7	11	40	95	11	0	.236	.328	.320
2010	Mobile	4-9	4.26	33	13	0	0	2	101.1	102	57	48	4	10	43	75	11	0	.266	.349	.352
2011	Mobile	3-1	0.87	15	0	0	0	7	20.2	15	5	2	1	0	8	15	0	0	.200	.293	.277
	Reno	1-0	4.58	16	0	0	0	9	17.2	14	9	9	4	2	4	15	2	0	.222	.460	.290
	Arizona	1-0	2.54	33	0	0	0	0	28.1	30	9	8	2	4	8	24	1	0	.273	.355	.344
2012	Arizona	1-6	3.49	64	0	0	0	2	59.1	60	29	23	4	2	24	41	4	1	.273	.400	.347
	Reno	0-0	2.25	8	0	0	0	2	8.0	6	2	2	0	0	2	10	1	0	.207	.345	.258
2013	CLEVELAND	7-3	3.24	70	0	0	0	1	75.0	60	31	27	4	4	28	73	5	0	.216	.291	.295
2014	CLEVELAND	5-5	2.59	*80	0	0	0	2	76.1	61	26	22	6	2	22	64	4	1	.216	.326	.276
2015	CLEVELAND	3-3	2.95	74	0	0	0	2	64.0	59	24	21	8	1	19	54	3	0	.242	.393	.299
2016	CLEVELAND	2-5	3.24	*75	0	0	0	1	66.2	56	26	24	8	1	28	69	2	0	.230	.374	.311
2017	CLEVELAND	4-6	3.52	#79	0	0	0	3	76.2	71	36	30	5	0	22	73	3	0	.247	.354	.299
2018	Colorado	4-6	5.93	61	0	0	0	0	54.2	70	43	36	9	1	28	54	8	0	.313	.509	.387
	Albuquerque	0-0	9.00	2	0	0	0	0	2.0	3	2	2	1	0	2	1	1	0	.333	.778	.455
2019	Colorado	3-2	5.38	70	0	0	0	1	72.0	69	44	43	12	5	29	58	1	0	.251	.465	.332
2020	Seattle	1-0	18.00	6	0	0	0	0	6.0	13	12	12	1	1	6	4	0	0	.433	.767	.526
Minor	Lge. Totals	11-19	4.31	125	32	0	0	22	296.2	278	171	142	19	28	112	244	31	0	.247	.353	.329
CLEVE	ELAND TOTALS	21-22	3.11	378	0	0	0	9	358.2	307	143	124	31	8	119	333	17	1	.230	.346	.296
Ameri	can League	22-22	3.36	384	0	0	0	9	364.2	320	155	136	32	9	125	337	17	1	.234	.355	.301
	nal League	9-14	4.62	228	0	0	0	3	214.1	229	125	110	27	12	89	177	14	1	.276	.445	.353
MLB T	OTALS	31-36	3.82	612	0	0	0	12	579.0	549	280	246	59	21	214	514	31	2	.250	.389	.321

CAREER TRANSACTIONS

- 2008 Selected by the Arizona Diamondbacks in the 2nd round (73rd overall) of the June draft, signed 6/11.
- 2012 Acquired by Cleveland from Arizona along with Trevor Bauer and Matt Albers in exchange for Lars Anderson, Tony Sipp (from Indians) and Didi Gregorius (from Reds)...The 3-team trade also sent Shin-Soo Choo, Jason Donald and cash from Cleveland to Cincinnati and Drew Stubbs from Cincinnati to Cleveland, 12/11.
- 2017 Granted Free Agency, 11/2
- 2017 Signed as a Free Agent with the Colorado Rockies, 12/15.
- 2018 IL right calf strain, 6/24-7/10. Rehab AAA Albuquerque, 7/6-10.
- 2020 Released by the Colorado Rockies, 7/17.
- 2020 Signed as a Free Agent with the Seattle Mariners, 7/23.

2020

2021 Signed as a Free Agent with Cleveland, 2/3.

2020 Granted Free Agency, 10/14.

04BEEB

YEAR	CLUB	W-L	ERA	G	GS	CG	SHO	SV	IP	Н	R	ER	HR	HB	BB	SO	WP	BK
2011	ARI (NLDS vMIL)	0-0	0.00	4	0	0	0	0	4.0	0	0	0	0	0	1	3	0	0
2013	CLE (ALWC vTB)	0-0	0.00	1	0	0	0	0	1.2	1	0	0	0	0	0	2	0	0
2016	CLE (ALDS vBOS)	0-0	7.71	3	0	0	0	0	2.1	2	2	2	1	0	0	1	0	0
	CLE (ALCS vTOR)	2-0	2.70	4	0	0	0	0	3.1	6	2	1	0	0	1	4	0	0
	CLE (WS vCHI)	0-1	3.86	4	0	0	0	0	4.2	6	3	2	0	0	4	7	1	0
2017	CLE (ALDS vNYY)	0-0	1.50	3	0	0	0	0	6.0	4	1	1	1	0	0	5	0	0
	TOTALS	2-1	2.45	19	0	0	0	0	22.0	19	8	6	2	0	6	22	1	0

FIELDING	BY DO	NOITIZ

			2020	,							AKEEK				
PCT	G	PO	Α	Е	TC	DP		PCT	G	PO	Α	E	TC	DP	
1.000	1	0	1	0	1	0	Pitcher	.922	612	41	65	9	115	3	
											Med	lia Gui	ide 2021	157	

2020 SEASON HIGHLIGHTS

◆ Was released by Colorado at the end of Summer Camp and latched on with Seattle the day before the season opener...Allowed multiple runs in 4 of his 6 outings and was optioned to the Tacoma Alternate Training Site for remainder of the season (Aug. 15)...Is currently ninth among active pitchers in career appearances (612) and sixth with 154 holds.

PRO CAREER

- 2019 Appeared in 70 games in his second season with the Rockies, his eighth consecutive season with at least 60 appearances and his sixth career season of at least 70 appearances... Allowed 16 of 27 inherited runners to score, tied for the second most in the NL...Struck all 6 batters faced on 7/30 at LAD, the first COL reliever to do it over 2.0 IP.
- 2018 Career highs in runs (43), earned runs (36) and home runs (nine)...On IL in June (right calf strain) for the first time.
- ◆ 2017 Tossed 6.0 IP in the ALDS vs. NYY (1ER, 1.50 ERA) and finished CLE career with a postseason ERA of 3.00 in 15 outings (6ER/18.0 IP)...Enjoyed another outstanding season, surpassing the 70-game plateau for the fifth straight season and finished the season second in club history in all-time relief appearances...He is the only Indians pitcher to crack the 70-game mark in five seasons in franchise history and the only MLB pitcher accomplish in each season since 2013 (Joe Smith did it with two teams, 2011-15)...Led all MLB pitchers in appearances from 2013-17 season with 378...Finished tied for 1st among MLB relievers in games (79), 7th in relief innings (76.2) and 4th in holds (26).
- ◆ 2016 His 9.3 strikeouts per 9.0 IP represented a career-best as he finished T7th in the AL with a team-high 25 holds...His 75 appearances led A.L. relievers (2nd time)...Allowed runs in only 14 of 75 games and allowed 13 of his 24 earned runs on the season in just three outings (4/9, 4/16, 7/18; 13ER/2.0IP)...Went on to post a career-high and Indians relief season-high 18-game scoreless stretch from 7/19-8/31 (17.0IP, 10H, 0R, 6BB, 15SO), the longest consecutive scoreless streak of his career and the longest by an Indians pitcher in 2016.
- 2015 Led CLE in appearances and holds for 2nd straight season...7th in AL in holds (23) and tied for 2nd in games pitched (74).
- 2014 Had an outstanding season in a set-up role, becoming the first Indians reliever to lead the AL in appearances (careerhigh 80) since 1955 (Ray Narleski) and the club's first outright ML leader in games pitched since Jim Bagby in 1920... His 80 appearances set the new club record for single-season relief games, breaking the 2005 mark of 79 set by Bobby Howry...Also finished among A.L. League relief leaders in holds (T-5th, 24), relief IP (T-4th, 76.1).
- 2013 Was 5-0 w/a save and a 0.00 ERA in 13 Sept. outings (15.1IP, 8H, 0R, 2BB, 15K, .154avg)...Only MLB pitcher w/5 Sept wins...From 7/6 thru the end of the season he recorded an ERA of 1.73 (36.1IP, 23H, 7ER, .176avg) in 35 games (31 scoreless)...His 15.1IP consecutive scoreless innings from 9/2-26 was the longest by a CLE RP reliever...Only one other Indians reliever since 1920 has won 5 games in a month (Frank Funk, 6 wins, May 1961).
- 2011 Contract was selected from Reno on 6/10 and made his Major League debut that night with 1.0 scoreless inning
 at Florida...Recorded his first career win on 8/16 at PHI...Appeared in all 4 NLDS games vs. Brewers and did not allow
 a hit or run (4.0 IP).

PERSONAL/MISCELLANEOUS

Full name **BRYAN ANTHONY SHAW**...Married, Kristen...Son, August Allen Shaw...Attended Cal Long Beach State from 2006-08 where he majored in economics...2005 graduate of Livermore (CA) High School, the same high school that produced LHP Randy Johnson... Three-sport letterman in HS, earning two varsity letters in baseball and football and one in basketball... Named All-East Bay Athletic League in 2005 in baseball and 2004 at WR in football...His 3-year ERA at LBSU (2.20) ranks second all-time, compiling 23 saves and a 9-5 record over 80 relief appearances in his 3-year career...2014-17 TribeFest participant...Bryan and Kristen are very active in the community, donating their time and money to the Providence House... In April 2016, made a sizable monetary donation with Cody Allen that paid for a miniature baseball field with artificial turf for the kids of the house... Was instrumental in the support and funding of the 2016 Larry Doby Fund.

CAREER LEAGUE LEADERS

Games Pitched 2014 AL 80 (1st) 2015 AL 74 (T2nd) 2016 AL 75 (1st) 2017 AL 79 (T1st) Active 612 (9th)

RELIEF APPEARANCES, CLEVELAND HISTORY

 Cody Allen
 456

 Bryan Shaw
 378

 Eric Plunk
 373

 Rafael Betancourt
 371

 Paul Shuey
 361

 Rafael Perez
 338

 Paul Assenmacher
 309

MOST HOLDS, CLEVELAND HISTORY

 Bryan Shaw
 110

 Joe Smith
 97

 Paul Shuey
 92

 Rafael Betancourt
 84

 Paul Assenmacher
 74

 Eric Plunk
 73

SHAW'S FAVORITES

Favorite Movie: Rounders & Boondock Saints
Favorite Group/Artist: Likes Everything
Favorite Athlete Growing Up: Mark McGwire
Favorite Team Growing Up: Oakland A's
Person Who Has Most Influenced You:
Parents (Michelle & Richard)
Favorite Road City: Anaheim

Favorite Road City: Anaheim
Favorite Road Stadium: Yankee Stadium
Favorite Subject in School: Science
Favorite Thing to do Away From Baseball:
Video Games/Golf

Favorite TV Show: Psych USA

SHAW'S CAREER GAME HIGHS

BB's: 2, many times; K's: 6, July 30, 2013 vs. LA Dodgers; LONGEST OUTING: 2.1IP, three times, last August 26, 2014 @ CWS; WINNING STREAK: 6 games, September 4, 2013-April 23, 2014; LOSING STREAK: 6 games, May 29, 2012-July 4, 2013; HR: 2, four times, last Sept. 3, 2019 at LAD; LAST WIN: July 29, 2020 at LAA; LAST SAVE: September 24, 2019 @ SFG; CONSECUTIVE SCORELESS APPS: 18 games, July 19-August 31, 2016 (17.0IP).



TREVOR STEPHAN

Age: 25, born November 25, 1995 in Austin, TX

Resides: Magnolia, TX Position: Pitcher Bats: R Throws: R Height: 6-5

ML Service: 0 + 000

Contract Status (options): Signed thru 2021 (3)

Acquired: December 10, 2020; Selected by Cleveland from the New York Yankees in the

Weight: 225

Major League Phase of the Rule 5 Draft.

OPPO	NENTS
------	-------

@tstep23

tstep23

YEAR	CLUB	W-L	ERA	G	GS	CG	SHO	SV	IP	Н	R	ER	HR	HB	BB	SO	WP	BK	AVG	SLG	OBP
2017	GCL Yankees	0-0	0.00	1	1	0	0	0	2.0	0	0	0	0	0	0	1	0	0	.000	.000	.000
	Staten Island	1-1	1.39	10	9	0	0	0	32.1	20	7	5	0	4	6	43	1	0	.177	.212	.244
2018	Tampa	3-1	1.98	7	7	1	0	0	41.0	23	9	9	5	7	9	49	1	0	.160	.271	.244
	Trenton	3-8	4.54	17	17	0	0	0	83.1	80	43	42	5	14	29	91	8	1	.253	.367	.341
2019	Trenton	2-4	5.24	12	12	0	0	0	46.1	51	29	27	3	4	24	57	2	0	.274	.430	.369
	Tampa	2-3	4.01	8	7	1	1	0	33.2	35	17	15	2	3	5	34	5	0	.271	.395	.309
Minor	Lge. Totals	11-17	3.70	55	53	2	1	0	238.2	209	105	98	15	32	73	275	17	1	.234	.347	.313

CAREER TRANSACTIONS

- 2016 Selected by the Boston Red Sox in the 18th round of the MLB Draft, did not sign.
- 2017 Selected by the New York Yankees in the 3rd round (92nd overall) of the MLB Draft. Signed, 6/15
- 2020 Selected by Cleveland from the New York Yankees in the Major League Phase of the Rule 5 Draft, 12/10.

2019 & 2020 SEASON HIGHLIGHTS

- Did not pitch in 2020...Was a non-roster invitee to MLB camp for the Yankees in 2019...Started 2019 in AA Trenton, was sent back to high-A with Tampa in the Florida State League...Combined on the year posted a 4.73 ERA in 20 games/19 starts (80.0IP, 86H, 42ER, 91SO).
- ◆ Spent a pair of three-week stints on the Injured List in May and late August with lower back injuries...Was with Tampa, June 25-Aug. 8, before ending season at AA Trenton and eventually the IL...Over his last 5 starts between the two stops after July 25, he went 3-0 with a 0.67 ERA (26.2IP, 23H, 2ER, 4BB, 33SO)...Combined on the year RHH batted .227 (35-for-154)...Was named Florida State League "Pitcher of the Week" for 7/22-28 with Single-A Tampa.

CAREER SNAPSHOT

MID-SEASON ALL-STAR 2018: Tampa (FSL)

PRO CAREER

2018 His 140K ranked third among all Yankees farmhands... Was named a Florida State League Mid-Season All-Star, posting a 1.98 ERA in 7 starts to begin the year before being elevated to AA Trenton, becoming just the second pitcher from the 2017 draft to reach the Double-A level behind the Angels' Griffin Canning.

PERSONAL/MISCELLANEOUS

Full name **TREVOR RICHARD STEPHAN (STEFF-in)...**Single... Pitched one season at Arkansas (2017), going 6-3 with a 2.87 ERA (91.0IP, 73H, 35R/29ER, 20BB, 120K) in 16 starts... Recorded the third-highest single-season strikeout total in Razorbacks history, his 11.9 K/9 led the SEC and were 2nd-highest in Arkansas history... Pitched two seasons at Hill College (Tex.), earning NTJCAC All-Conference First Team honors as a sophomore in 2016... Graduated from Magnolia West H.S. (Tex.) in 2014.



BEAU TAYLOR

Weight: 205

Age: 31, born February 13, 1990 in Rockledge, FL Resides: Rockledge, FL Position: Catcher

@beauknows 13

beau taylor13

Bats: L Throws: R ML Service: 0 + 168

Contract Status (options): Signed thru 2021 (1)

Acquired: December 6, 2019; Signed by Cleveland to a Minor League free agent contract.

Height: 5-11

YEAR	CLUB	AVG	G	AB	R	Н	2B	3B	HR	RBI	SH	SF	НВ	ВВ	so	SB	CS	SLG	OBP	OPS	Е
2011	Vermont	.111	5	18	1	2	0	0	0	1	0	0	0	0	4	0	0	.111	.111	.222	1
	Burlington	.293	43	147	16	43	7	2	0	17	1	1	0	18	34	1	3	.367	.367	.735	4
2012	Stockton	.328	52	195	25	64	10	2	3	34	0	2	1	28	29	0	2	.446	.412	.858	8
	Midland	.233	36	120	13	28	5	0	0	10	1	0	1	11	36	0	0	.275	.303	.578	0
2013	Midland	.191	76	267	21	51	11	0	3	32	1	3	2	33	71	1	0	.266	.282	.548	5
2014	Midland	.239	63	209	22	50	15	0	3	26	2	1	1	23	61	1	1	.354	.316	.670	3
	Stockton	.333	32	114	21	38	10	0	5	27	0	2	0	22	33	0	0	.553	.435	.987	1
2015	Stockton	.214	68	238	27	51	11	1	4	28	0	1	3	34	63	2	1	.319	.319	.638	2
	Midland	.259	16	58	11	15	2	0	2	11	0	1	0	7	11	0	0	.397	.333	.730	0
2016	Midland	.280	95	339	50	95	25	0	5	53	1	3	4	54	86	1	1	.398	*.383	.781	7
2017	Midland	.309	21	68	10	21	4	1	2	7	0	1	0	9	17	0	0	.485	.385	.870	0
	Nashville	.289	41	142	26	41	6	0	3	17	0	1	0	20	32	0	1	.394	.374	.769	1
2018	Nashville	.248	90	302	39	75	15	3	3	39	0	1	3	50	89	2	0	.348	.360	.707	5
	Oakland	.200	7	5	0	1	1	0	0	0	0	0	0	1	2	0	0	.400	.333	.733	0
2019	Las Vegas	.257	62	191	38	49	13	1	8	32	0	0	2	47	70	0	0	.461	.408	.869	5
	Oakland	.174	10	23	3	4	0	0	2	2	0	0	1	4	6	0	0	.435	.321	.756	0
	Buffalo	.188	10	32	5	6	2	0	0	4	0	2	0	5	8	0	0	.250	.282	.532	0
	Toronto	.000	1	2	0	0	0	0	0	0	0	0	0	0	1	0	0	.000	.000	.000	0
2020	CLEVELAND	.048	7	21	1	1	0	0	0	2	1	0	0	2	9	0	0	.048	.130	.178	1
Minor	Lge. Totals	.258	710	2440	325	629	136	10	41	338	6	19	17	361	644	8	9	.372	.355	.727	42
CLEVE	ELAND TOTALS	.048	7	21	1	1	0	0	0	2	1	0	0	2	9	0	0	.048	.130	.178	_1
	can League	.118	25	51	4	6	1	0	2	4	1	0	1	7	18	0	0	.255	.237	.490	1
	al League																				
MLBT	OTALS	.118	25	51	4	6	1	0	2	4	1	0	1	7	18	0	0	.255	.237	.492	1

CAREER TRANSACTIONS

- 2011 Selected by the Oakland Athletics in the 5th round (166th overall) of the June draft. Signed, 6/10.
- 2018 Granted Free Agency, 11/2.
- 2019 Signed as a Free Agent with the Oakland Athletics, 1/24.
- 2019 Selected off waivers by the Toronto Blue Jays from the Oakland Athletics, 8/16.
- 2019 Selected off waivers by the Oakland Athletics from the Toronto Blue Javs. 9/10. Granted Free Agency, 10/8.
- 2019 Signed as a Free Agent with Cleveland, 12/6.

								FIELDING BY PO	SITION							
				20	20							CAREE	R			
PCT	G	PO	Α	Е	TC	DP	PB		PCT	G	PO	Α	E	TC	DP	PB
.988	7	73	6	1	80	0	0	Catcher	.994	23	151	10	1	162	0	1

2020 SEASON HIGHLIGHTS

 Spent first year in Cleveland organization...Made seven starts behind the dish and threw out 2 of 4 runners attempting to steal...Was with the club from July 28 (Pérez IL) thru Aug. 25...Started the year 0-for-16 and walked, singled and drove in a run in Aug. 20 win at Pittsburgh....Spent remaining portion of season at the Lake County Alternate Training Site... Batted .235 (5-for-17) in 12 games during spring/summer camp.

PRO CAREER

◆ 2019 Began the year in AAA Las Vegas after a non-roster spring invitation to Major League camp with Oakland, his ninth season in the A's system...Appeared in nine games over two stints with Oakland, 6/8-7/1 and 7/31-8/2, before he was designated for assignment on 8/14 and claimed off waivers by Toronto two days later...Played in one game for the Blue Jays and 10 with Triple-A Buffalo before he was designated for assignment on 9/7 and claimed back by Oakland on 9/10...Appeared in one game, 9/10, and was DFA'd and outrighted off the roster on 9/25...Hit his first home run and collected his first RBI on June 18 vs. Baltimore, a third inning shot off Gabriel Ynoa

CAREER SNAPSHOT

MILB.COM ORGANIZATION ALL-STAR 2017: Oakland (AL)

POST-SEASON ALL-STAR 2016: Midland (TEX)

MID-SEASON ALL-STAR 2016: Midland (TEX)

- 2018 Spent the season at Triple-A Nashville, making his Major League debut as a September call-up...Appeared in six games at catcher and tossed out 1-of-2 (50.0%) attempted base stealers...Made his debut 9/1 against Seattle...Was 0-for-3 in six games before doubling off Odrisamer Despaigne in the top of the fifth inning in the A's final game of the regular season, 9/30 at Los Angeles (AL)...Walked 50 times with the AAA Sounds for a .360 on-base percentage.
- ◆ 2017 Batted .309 with two home runs and seven RBI in 21 games with Double-A Midland before making his Triple-A debut in late June...Combined for a career-high .298 batting average in 62 games...Batted .325 against right-handed pitching compared to .191 against left-handers...Began the season on the suspended list as he served a 50-game suspension for a violation of the MiLB drug testing program (amphetamine)...Was reinstated 5/31...Was on the disabled list from 8/6-12 with a concussion.
- 2016 Spent the entire season at Double-A Midland...Added 54 walks for a .383 on-base percentage...Led league in on-base percentage, ranking sixth in walks and seventh in batting...Led the A's farm system in on-base percentage and ranked seventh in batting...Led TL catchers in games played.
- ◆ 2015 Began the season at Single-A Stockton and was on the DL from 7/28-8/6 with a strained right groin.
- ◆ 2014 Began the season at Double-A Midland and hit .239 with three home runs and 26 RBI in 63 games before he was sent to Single-A Stockton 7/23...Reached base safely in 22 consecutive games from 7/26-8/19.

PERSONAL/MISCELLANEOUS

Full name **BEAU RITCHIE TAYLOR**...Graduated from Rockledge (FL) High School...Attended the University of Central Florida...Batted .337 with 16 home runs and 105 RBI in his college career...Was a *Louisville Slugger/Collegiate Baseball* Freshman All-America selection.

TAYLOR'S CAREER GAME HIGHS

HITS: 1, six times; RUNS: 2, June 18, 2019 vs. Baltimore; DOUBLES: Sept. 30, 2018 at LA Angels; HR: 1, two times, last June 26, 2019 at St. Louis; RBI: 1, four times; SB: n/a; BB: 2, June 22, 2019 vs. Tampa Bay; HITTING STREAK: 3 games, June 12-18, 2019; GRAND SLAMS: N/A; LEAD-OFF HR: N/A; WALK-OFF HR: N/A; PINCH-HIT HR: N/A.



CARLOS VARGAS

Throws: R

70

Age: 21, born October 13, 1999 in Moca, Dominican Republic

Resides: Moca. DR Position: Pitcher

Height: 6-3 Weight: 180

carlos vargas05

ML Service: 0 + 000

Bats: R

Contract Status (options remaining): Signed thru 2021 (3)

Acquired: October 13, 2015; Signed by Cleveland as an amateur free agent.

OPPONENTS

YEAR	CLUB	W-L	ERA	G	GS	CG	SHO	SV	IP	Н	R	ER	HR	ΗВ	BB	SO	WP	BK	AVG	SLG	OBP
2018	AZL Cleveland Red	1-2	3.93	10	9	0	0	0	34.1	33	18	15	2	0	24	41	7	0	.256	.388	.373
2019	Mahoning Valley	7-6	4.34	25	24	1	0	0	112.0	106	57	54	6	5	48	112	14	1	.252	.378	.334
Minor	Lge. Totals	41-17	3.28	87	87	2	0	0	436.2	383	191	159	34	17	173	456	20	0	.234	.344	.312

CAREER TRANSACTIONS

2015 Signed by Cleveland as an amateur free agent, 10/13.

2020 & 2019 SEASON HIGHLIGHTS

- ◆ Added to the 40-man roster on November 20, 2020...Did not pitch this summer due to the COVID-19 pandemic...Threw 4.1 innings in the fall development program in Goodyear, AZ following the season (8SO).
- ◆ Spent entirety of the 2019 season short-season Mahoning Valley, going 7-6 with a 4.34 ERA in 25 games/24 starts (112.0IP, 106H, 54ER, 112SO)...Ranked among the New York-Penn League leaders in starts (T1st, 15), complete games (T1st, 1), innings pitched (3rd, 77.2), wins (3rd, 6) and strikeouts (T8th, 71).

2021 PUBLICATION CLUB PROSPECT RANKINGS


Baseball America 18th MLB.com 19th

PRO CAREER

◆ 2018 Ranked as the No. 11 prospect in the Arizona League by Baseball America. ... Spent first summer in professional ball in the Arizona Rookie League.

PERSONAL/MISCELLANEOUS

Full name CARLOS MIGUEL VARGAS (Henriquez)... Started playing baseball at 8 years old... Enjoys spending time with family, cooking and fishing... Favorite Movie: Rocky...Favorite Singer: Papa Secreto.



CLEVELAND TOTALS

American League

National League

MLB TOTALS

NICK WITTGREN

62

@N Witt

nwittaren64

OPPONENTS

.215 .407 .277

0 .215 .407 .277

0 .254 .398 .306

0 .239 .401 .295

Age: 29, born May 29, 1991 in Torrance, CA

Resides: Jupiter. FL Position: Pitcher

Bats: R Throws: R Height: 6-2 Weight: 216

ML Service: 4 + 071

Contract Status (Options): Signed thru 2021 (1)

Acquired: February 4, 2019; Acquired from the Miami Marlins in exchange for RHP Jordan

Milbrath

YEAR	CLUB	W-L	ERA	G	GS	CG	SHO	SV	IP.	Н	R	ER	HR	HB	BB	SO	WP	BK	AVG	SLG	OBP
2012	Jamestown	0-2	1.46	17	0	0	0	11	24.2	24	4	4	0	1	4	34	0	0	.250	.344	.284
	Greensboro	0-0	0.00	6	0	0	0	2	6.0	1	0	0	0	0	1	13	1	0	.053	.053	.100
2013	Jupiter	2-1	0.83	48	0	0	0	25	54.1	42	7	5	1	2	10	59	0	0	.211	.251	.256
	Jacksonville	0-0	0.00	4	0	0	0	1	4.0	0	0	0	0	0	0	4	0	0	.000	.000	.000
2014	Jacksonville	5-5	3.55	52	0	0	0	20	66.0	73	31	26	6	2	14	56	2	1	.281	.419	.320
2015	Jacksonville	0-0	0.00	2	0	0	0	1	1.2	0	0	0	0	0	0	3	0	0	.000	.000	.000
	New Orleans	1-6	3.03	51	0	0	0	19	62.1	58	22	21	6	1	8	64	1	0	.245	.363	.272
2016	New Orleans	1-0	1.42	10	0	0	0	2	12.2	6	2	2	1	0	4	11	1	0	.143	.238	.217
	Miami	4-3	3.14	48	0	0	0	0	51.2	50	18	18	6	1	10	42	1	0	.254	.381	.290
2017	Miami	3-1	4.68	38	0	0	0	0	42.1	46	22	22	5	0	13	43	2	0	.277	.476	.324
	New Orleans	0-0	0.00	5	0	0	0	0	5.0	3	0	0	0	0	0	6	0	0	.158	.158	.158
2018	New Orleans	0-5	5.22	25	0	0	0	2	29.1	34	21	17	4	1	8	34	3	0	.283	.433	.328
	Miami	2-1	2.94	32	0	0	0	0	33.2	29	13	11	1	1	15	31	2	0	.223	.323	.306
	Jacksonville	0-1	13.50	2	0	0	0	0	1.1	4	2	2	2	1	0	1	0	0	.571	1.429	.625
2019	Columbus	0-0	3.86	2	0	0	0	0	2.1	3	2	1	0	0	2	4	0	0	.273	.364	.385
	CLEVELAND	5-1	2.81	55	0	0	0	4	57.2	47	22	18	10	0	15	60	0	0	.218	.407	.268
2020	CLEVELAND	2-0	3.42	25	0	0	0	0	23.2	18	9	9	4	5	6	28	0	0	.209	.407	.299
Minor	Lge. Totals	9-20	2.60	224	0	0	0	83	269.2	248	91	78	20	8	51	289	8	1	.241	.348	.281

209.0 CAREER TRANSACTIONS

81.1 65 31 27 14 5 21 88

> 53 51 12 2 38 116 5

> > 78

204

CADEED

190

- 2012 Selected by the Miami Marlins in the 9th round (287th overall) of the June draft. Signed, 6/8.
- 2017 DL right elbow strain; July 27-remainder of season.

7-1

9-5 3.60 118 0 0 0 0 127.2 125

16-6 3.36 198

2.99 80 0 0 0

- 2018 DL right middle finger contusion, 6/2-21. Rehab AA Jacksonville, 6/14-18. Rehab AAA New Orleans, 6/19-21.
- 2019 Acquired by Cleveland from the Miami Marlins in exchange for Jordan Milbrath, 2/4.

POSTSEASON PITCHING RECORD

YEAR	CLUB	W-L	ERA	G	GS	CG	SHO	SV	IP	Н	R	ER	HR	HB	BB	SO	WP E	3K
2020	CLE (ALWC vNY)	′) 0-0	0.00	1	0	0	0	0	1.1	0	0	0	0	0	2	3	0	0

FIELDING BY POSITION

			2020							·	AKEEK			
PCT	G	PO	Α	E	TC	DP		PCT	G	PO	Α	E	TC	DP
1.000	25	0	1	0	1	0	Pitcher	1.000	198	12	19	0	31	3
						Pľ	TCHERS HI	TTING						

		2020					CAREER		
AVG	AB	Н	HR	RBI	AVG	AB	Н	HR	RBI
					.000	4	0	0	0

2020 SEASON HIGHLIGHTS

 Enjoyed another solid campaign, recording 19 scoreless outings...Among AL relievers he was tied for third in holds(teamhigh 10) and T-16th in games (25)... Recorded career-bests in hits/9IP (6.8), SO/9IP (10.6) and strikeout:walk ratio (4.67)... Batters hit just .167 (3-for-18) with RISP...Left-handed hitters were just 8-for-45 (.178) w/13 K...Stranded 8 of his 9 inherited runners and has retired 20 of 25 first batters faced (first batters were 3-for-23, 130)...Sept: 5.79 ERA (10G, 6ER/9.1IP)... Recorded a 1.93 ERA over his first 19 outings thru Sept. 9 (4ER/18.2IP/11H)...Tossed 1.1 IP of relief in his postseason debut (game 2, Sept. 30) of the AL Wild Card Series vs. New York-AL.

PRO CAREER

- ◆ 2019 Key component of bullpen, recording a career-high 12 holds, 55 appearances and 57.2 reliefinnings... His 2.81 ERA was 19th-lowest among AL relievers and his 12 holds were third on the club... Was acquired late in the offseason (2/4) and made eight appearances in Spring Training and was optioned to AAA Columbus, making two appearances for Columbus in early April...Was recalled from Columbus on 4/9 (Clevinger IL) and spent the remainder of the season at the Major League level...Recorded 39 scoreless outings and recorded 18 appearances of at least 1.1 innings... Allowed only 2 of 27 inherited runners (7.4%) to score, the best mark on the club.... Recorded his first Major League save, 4/17 at Seattle, working the final 2.0 innings of a 1-0 win...His four saves were second on the club (was 4-for-6 in save conversions).
- ▶ 2018 Went 2-1 with 2.94 ERA (11 ER/33.2 IP) in 32 games with Miami, holding opponents to a career-best .223 average... Opened season with New Orleans...Placed on 10-day DL with right middle finger contusion on 6/1); returned from rehab and reinstated from 10-day DL on 6/22...Recalled from Triple-A New Orleans on 9/1.

CAREER SNAPSHOT

MID-SEASON ALL-STAR

2015: New Orleans (PCL)

ALL-PROSPECT TEAM 2013: Glendale (AFL)

MILB.COM ORGANIZATION ALL-STAR

MILB.COM STAFF CHOICE FOR BEST RELIEF **PITCHER**

POST-SEASON ALL-STAR

- ◆ 2017 Opened with Miami...Season cut short after landing on 10-day disabled list with right elbow strain on 7/27...Had surgery to remove a bone chip in right elbow on 9/26 by Dr. James Andrews...Over 13-game stretch from 5/19-6/18, allowed just one run over 11.1 innings (0.79 ERA)... Earned first win on 6/4 vs. Arizona.
- ◆ 2016 Had three separate stints with Marlins (48 games) during rookie season: 4/19-26; 5/10-14; 5/26-end of season...His 3.14 ERA ranked fifth among qualified National League rookie relievers... Also ranked 10th among rookie relievers in games, tied for 10th in innings pitched, and tied for 13th in strikeouts... Made Major League debut on 4/19 vs. Washington... Earned first career win on 6/2 vs. Pittsburgh...Had season-long scoreless innings streak of 12.2 frames (11 games) from 6/29-7/27
- ◆ 2014 Spent season with AA Jacksonville, recording career-high 66.0 innings pitched...Among gualified Southern League relievers, ranked second in games finished (42) and third in saves (20)... In second half, went 12-for-13 in save opportunities with a 2.62 ERA (34.1/10).
- ◆ 2013 Was named Marlins' Minor League Pitcher of the Month for August...In 11 appearances, went 1-0 with five saves and four hits allowed over 11.0-scoreless innings...Highest monthly ERA of season was 1.74 (10.1/2) in July...Was promoted to Double-A Jacksonville on 8/29 and made four appearances before end of season, tossing 1.0 perfect inning in each game.
- ◆ 2012 Made professional debut in with Short-Season A Jamestown and converted all 11 save opportunities in 17 appearances....Promoted to Single-A Greensboro on 8/15.

PERSONAL/MISCELLANEOUS

Full name NICHOLAS JAMES WITTGREN... Wife, Ashley...Son, Jackson...Attended McCutcheon High School in Lafayette, IN, where he also played basketball and tennis... Was on the same team as Kevin Plawecki in 2011 and 2012, capturing Purdue's first Big Ten conference regular season championship in 2012, the first for the school since 1909...The Big Ten tournament title (est. 1981) was the first for the Boilermakers...Lived in Cypress and Long Beach, CA up until the sixth grade before moving to Indiana...Favorite team growing up was the LA Angels and his favorite player was Vlad Guerrero... Attended Parkland College (JC) in Champaign, IL for one year prior to stint at Purdue....Led Parkland to fifth-place finish in 2010 NJCAA Division II World Series...Earned Second Team All-Big Ten honors in first year at Purdue...Holds Purdue career records for saves (22) and strikeouts-per-9.0 innings (9.196, min. 75.0 IP)...Played for Hyannis Harbor Hawks in Cape Cod League in 2011... Has a passion for animals and is a regular volunteer at the Cleveland APL.

WITTGREN'S FAVORITES

Favorite Movie: Elf

Favorite School Subject: Math

Favorite Athlete Growing Up: Michael Jordan

Favorite Team(s) Growing Up: LA Angels

Favorite Off-Field Activity: Family time

Persons Who Has Most Influenced: Mom (Lisa)

Favorite Road City: San Francisco

Favorite Road Stadium: Angels Stadium

Favorite TV Show: Friends

WITTGREN'S CAREER GAME HIGHS

BB's(relief): 2, several; K's (relief): 4, three times, last April 10, 2019 at Detroit; LONGEST OUTING (relief): 3.0 IP, two times, last April 13, 2017 vs. NY Mets; HR: 2, Sept. 12, 2020 at Minnesota; LAST WIN: August 29, 2020 at St. Louis; LAST SAVE: Sept. 4 vs. Chicago-AL; SCORELESS IP: 12.2; 6/29/16 to 7/27/16.



BRADLEY ZIMMER

Age: 28, born November 27, 1992 in San Francisco, CA
Resides: La Jolla. CA
Position: Outfielder

Bats: L Throws: R Height: 6-5 Weight: 220

ML Service (options remaining): 2 + 119 (1)

Contract Status: Signed thru 2021

Acquired: Selected by Cleveland in the 1st round (21st overall pick) of the 2014 First-

@Bzimmer5

b zimmer5

Year Player Draft.

$\overline{}$																					
YEAR	CLUB	AVG	G	AB	R	Н	2B	3B	HR	RBI	SH	SF	НВ	BB	SO	SB	CS	SLG	OBP	OPS	E
2014	Mahoning Valley	.304	45	168	32	51	11	2	4	30	0	1	9	19	30	11	4	.464	.401	.865	3
	Lake County	.273	3	11	4	3	1	0	2	2	0	0	0	2	3	1	0	.909	.385	1.294	0
2015	Lynchburg	.308	78	286	60	88	17	3	10	39	0	2	10	37	77	32	5	.493	.403	.896	3
	Akron	.219	49	187	24	41	9	1	6	24	0	1	8	18	54	12	2	.374	.313	.687	1
2016	Akron	.253	93	340	58	86	20	6	14	53	3	0	8	56	115	33	13	.471	.371	.842	3
	Columbus	.242	37	128	18	31	5	0	1	9	1	0	0	21	56	5	1	.305	.349	.654	0
2017	Columbus	.294	33	126	22	37	11	2	5	14	1	1	2	14	43	9	3	.532	.371	.902	0
	CLEVELAND	.241	101	299	41	72	15	2	8	39	0	3	4	26	99	18	1	.385	.307	.692	0
2018	CLEVELAND	.226	34	106	14	24	5	0	2	9	0	0	1	7	44	4	1	.330	.281	.611	0
	Akron	.333	2	3	2	1	0	0	0	0	0	0	2	2	0	2	0	.333	.714	1.048	0
	Columbus	.148	6	27	1	4	0	0	1	1	0	0	0	1	11	1	0	.259	.179	.438	0
2019	CLE AZL(Blue)	.500	3	4	0	2	0	0	0	0	0	0	1	2	1	1	0	.500	.714	1.214	0
	CLE AZL(Red)	.500	2	4	1	2	0	0	1	2	0	0	0	0	1	0	0	1.250	.500	1.750	0
	Akron	.308	4	13	2	4	2	0	1	3	0	0	0	0	4	0	0	.692	.308	1.000	0
	Columbus	.364	6	22	5	8	1	1	1	2	1	0	0	3	6	2	0	.636	.440	1.076	0
	CLEVELAND	.000	9	13	1	0	0	0	0	0	0	0	0	1	7	0	0	.000	.071	.071	0
2020	CLEVELAND	.162	20	37	3	6	0	0	1	3	0	1	5	7	14	2	1	.243	.360	.603	2
Minor	Lge. Totals	.271	361	1319	229	358	77	15	46	179	6	5	40	175	401	109	28	.457	.372	.829	10
CLEVI	CLEVELAND TOTALS		164	455	59	102	20	2	11	51	0	4	10	41	164	24	3	.349	.300	.649	2
Ameri	can League	.224	164	455	59	102	20	2	11	51	0	4	10	41	164	24	3	.349	.300	.649	2
Nation	nal League																				
MLB TOTALS		.224	164	455	59	102	20	2	11	51	0	4	10	41	164	24	3	.349	.300	.649	2

CAREER TRANSACTION

- 2011 Selected by the Chicago Cubs in the 23rd round of the June draft. Did not sign.
- 2014 Selected by Cleveland in the 1st round (21st overall) of the June draft. Signed 6/17.
- 2018 DL left rib contusion, 5/12-31...rehab AA Akron, 5/27-28...rehab AAA Columbus, 5/30-31.
- 2019 IL right shoulder surgery, rehab, 3/25-8/29...rehab CLE AZL, 8/11-18...rehab AA Akron, 8/20-25...rehab AAA Columbus, 8/26-9/2.

FIELDING BY POSITION

			2020	1						С	AREER			
PCT	G	PO	Α	Е	TC	DP		PCT	G	PO	Α	Е	TC	DP
917	20	22	0	2	24	0	Outfield	993	156	277	12	2	291	2

2020 SEASON HIGHLIGHTS

◆ Split the season between Cleveland and the Lake County Alternate Training Site...After a hot Summer Camp, made Opening Day roster and remained with the club thru Aug. 21...Was on option from Aug. 22-end of season but was a member of the club's 28-man AL Wild Card roster vs. NYY (did not appear)...On the year he made 4 starts in LF (8 G), 6 starts in CF (7 G) and 3 starts in RF (7 G)...Reached safely via hit or walk in 12 of his 13 starts...Was 2-for-15 with runners on for the year and posted a .386 on-base% vs. RHP (7 BB, 5HP)...Was 1-for-20 in last 12 games prior to option.

PRO CAREER

2019 Spent the first five and a half months of the season on the IL rehabbing from July 2018 right shoulder surgery and a Spring Training right oblique strain. Was recalled to Cleveland on 9/13, spending the last two weeks of the campaign in a bench role...He began a rehab assignment in the Arizona League on 8/11 and was activated from the 60-day IL and optioned to AAA Columbus on 8/30...Batted .372 (16-for-43) over his 15 total Minor League games...Also played in all seven Columbus postseason contests and blasted a three-run home run in the IL title-clinching game...With Cleveland he made five appearances and two starts in the outfield (4 games RF, 2 games CF) and was utilized as a pinch-runner and pinch-hitter, making 9 total appearances with Cleveland in September.

- ◆ 2018 Second season was disrupted by injuries which eventually required season-ending shoulder surgery in July...Made his first career Opening Day roster/start in CF on 3/29 at Seattle...Suffered a rib and chest contusion colliding with the wall in New York-AL on 5/5 and eventually landed on the 10-day DL(first time), 5/12-31... After rehabbing in AA Akron and AAA Columbus he was activated from the DL on 6/1, appearing in 2 games before being optioned to AAA Columbus on 6/5...Season came to a halt after suffering a R shoulder injury during pre-game batting drills in Columbus on 6/11...Originally diagnosed as a shoulder strain, was shutdown for a month before undergoing season-ending arthroscopic surgery on 7/20 to repair of torn labrum in his right shoulder in Dallas. TX (Dr. Keith Meister).
- ◆ 2017 Spent the last 4 1/2 months at the Major League level after being promoted from AAA Columbus on 5/16...Entered the year rated the top prospect in the organization (22nd in all of MLB) according to **MLB.com**... Finished T11th among AL OF in assists (8), recorded a defensive runs saved metric of four and did not a make an error in 176 total chances...

CAREER SNAPSHOT

ALL-PROSPECT TEAM 2016: Mesa (AFL)

MILB.COM ORGANIZATION ALL-STAR

2016: Cleveland (AL)

MID-SEASON ALL-STAR

BASEBALL AMERICA HIGH CLASS A ALL-STAR

FUTURES GAME SELECTION

BASEBALL AMERICA SHORT-SEASON ALL-STAR 2014: Mahoning Valley (NYP)

Made his Major League debut on 5/16 vs. TB and collected his first MLB hit & RBI the following day off Tampa's Alex Cobb... Homered later in the game off Alex Colomé, his first of eight homers on the year...Drove in a season/career-high 4 runs 3 different times and hit his first career grand slam on 7/26 off LA Angels RHP Jesse Chavez...Stole 18 bases in 19 attempts (94.7%), the 2nd-highest theft pct. in the AL; fourth-best in club history...Regular season ended on 9/10, fracturing the 4th metacarpal on his left hand sliding into first base in the 7th inning vs. Baltimore, undergoing surgery on 9/12 in New York City (Dr. Thomas Graham) to fixate the bone...Endured an 0-for-37, 8/1-17, the longest hitless stretch by a Cleveland batter in 2017.

- ◆ 2016 Hit a combined .250 (117/468) between AA Akron and AAA Columbus with 25 2B, 6 3B, 15 HR, 62 RBI, 76 runs and 38 stolen bases...Had a strong fall campaign for Mesa in the Arizona Fall League, batting .257 (19/74) with 7 2B, 4 HR & 16 RBI in 22 games (.421/.514/.935)...Led AFL in runs (25) and was fifth in on-base pct, RBI and OPS and was named to the Rising Stars Game and All-Prospect team...Rated by Baseball America as having the best outfield arm in the organization entering 2017.
- ◆ 2015 Missed 2nd half of the season with a hairline fracture in his right foot (.368/.446/.814)... Was tied-fifth in the organization in home runs and second in steals...Named an organizational All-Star by MLB.com. named to Baseball America Class-A All-Star team and was a Carolina League Midseason All-Star in addition to participating in the SiriusXM Futures Game...Entered the season consensus #1 org. prospect by each publication (MLB.com, BA, ESPN, BP)...Ranked 26th overall in all of MLB according to MLB.com (#31 BA; #23 BP).
- ◆ 2014 Named to Baseball America Short-Season A All-Star team at Mahoning Valley...Named the 84th-best prospect in Keith Law's top 100 entering the 2015 season (ESPN).

ZIMMER'S FAVORITES

Favorite Movie: Remember the Titans

Favorite Group/Artist: Kygo

Favorite Athlete Growing Up: Ken Griffey, Jr

Favorite Team(s) Growing Up: San Diego Padres

Persons Who Has Most Influenced: Parents

Favorite Road City: Chicago

Favorite Road Stadium: Yankee Stadium

Favorite TV Show: Friday Night Lights

PERSONAL/MISCELLANEOUS

Full name BRADLEY CLARKE ZIMMER...Attended La Jolla High School and played three years of collegiate baseball at the University of San Francisco...Hit .368 with 10 2B, 7 3B, 7 HR and 31 RBI for the Dons as a junior during the 2014 season (.461 onbase pct., 21 SB)...Two-time All-West Coast Conference member...Named a 2014 preseason All-American selection by Louisville Slugger, Baseball America and Perfect Game USA and was one of 30 finalists for the Golden Spikes Award...Entering the draft he was rated the 14th-best prospect and best athlete in the country according to Baseball America...Ranked the 10th-best prospect in the 2014 MLB Draft by MLB.com and 12th according to Keith Law (ESPN)...His brother, Kyle, was the Kansas City Royals' first round pick in the 2012 June Draft and made his MLB debut in 2019, recording a 1.57 ERA in 2020...2018-20 Tribe Fest participant.

ZIMMER'S CAREER GAME HIGHS

HITS: 3, four times, last April 24, 2018 vs. Chicago-NL; RUNS: 2, many times; DOUBLES: 2, April 17, 2018 at Minnesota; HR: 1, several; Multi-HR Games: N/A; RBI: 4, three times, last July 25, 2017 vs. LAA; SB: 2, July 25, 2017 vs. LAA; BB: 3, May 3, 2018 vs. Toronto (game2); HITTING STREAK: 8 games, July 23-31, 2017; GRAND SLAMS: 1, July 25, 2017 vs. LAA (Chavez); LEAD-OFF HR: 1, July 26, 2017 vs. LAA (Nolasco); "WALK-OFF" HR: N/A; PINCH-HIT HR: N/A.

PLAYER DEVELOPMENT



Zach Plesac (pictured, left) was the club's 12th round pick and 362nd overall pick in the 2016 MLB Draft out of Ball State.

Triston McKenzie (right) advanced through the Player Development system after being selected out of high school in the '15 draft (42nd overall).

Affiliate Information	
Akron RubberDucks	186
Arizona League	
Baseball Operations/Player Development Directory	
Columbus Clippers	
Dominican Summer League	
Draft Selections	
Goodyear/Dominican Complex Staff	182
Lake County Captains	
Lou Boudreau and Bob Feller Award Recipients, 1990-2015	183
Lynchburg Hillcats	188
Minor League Players	
Minor League Schedule, 2021	235-240
Minor League Top Prospects List	213
Player Development Staff	
Scouting	172-176

Note: Footnotes refer to player stats that follow. (*) League leader, (#) Tied for league lead

CLEVELAND PLAYER DEVELOPMENT AFFILIATES

Columbus Clippers (AAA)



International League Huntington Park 330 Huntington Park Lane Columbus, OH 43215 (614) 462-5250 www.clippersbaseball.com Ken Schnacke, President & GM Andy Tracy, Manager Rigo Beltrán, Pitching Coach Jason Esposito, Hitting Coach JT Maguire, Bench Coach Jeremy Heller, Athletic Trainer Travis Roberson, S&C Coach

Akron RubberDucks (AA)



Eastern League
Canal Park
300 S. Main St.
Akron, OH 44308
(330) 253-5151
www.akronrubberducks.com

Jim Pfander, GM/COO
Rouglas Odor, Manager
Owen Dew, Pitching Coach
Junior Betances, Hitting Coach
Mike Mergenthaler, Bench Coach
Jake Legan, Athletic Trainer
Scott Nealon, S&C Coach

Lake County Captains (High-A)



Midwest League
Classic Park
35300 Vine St.
Eastlake, OH 44095
(440) 975-8085
www.captainsbaseball.com

Jen Yorko, GM
Greg DiCenzo, Manager
Kevin Erminio, Pitching Coach
Grant Fink, Hitting Coach
Jordan Smith, Bench Coach
Matt Beauregard, Athletic Trainer
Trent Kaltenbach, S&C Coach

Lynchburg Hillcats (Low-A)



Carolina League
Calvin Falwell Field
3180 Fort Avenue
Lynchburg, VA 24501
(434) 528-1144
www.lynchburg-hillcats.com

Chris Jones, President & GM
Dennis Malave, Manager
Tony Arnold, Pitching Coach
Chris Smith, Hitting Coach
Juan De La Cruz, Bench Coach
Patrick Reynolds, Athletic Trainer

CLEVELAND PLAYER DEVELOPMENT AFFILIATES

Arizona League Indians (Rookie)



Arizona League Indians Development Complex 2601 South Wood Blvd. Goodyear, AZ 85338 (623) 302-5678 Jerry Owens, Manager
Mike Steele, Pitching Coach
Jordan Becker, Hitting Coach
Craig Massoni, Hitting Coach
Kyle Lindquist, Bench Coach
César Yepez, S&C Coach
Luis Estala, Athletic Trainer
Josh Tubbs, Hitting Analyst
Ben Johnson, Pitching Analyst

Dominican Summer League Indians 1 (Rookie)



Dominican Summer League
Las Americas Baseball Academy
Boca Chica, Dominican Republic

Jesús Tavérez, Manager
Jesus Sanchez, Pitching Coach
Ordomar Valdez, Hitting Coach
Carlos Fermín, Infield/Bench Coach
Luis Jimenez, S&C Coach
Derrick Diaz, Athletic Trainer
Reyfel Moreno, Coaching Assistant

Dominican Summer League Indians 2 (Rookie)



Dominican Summer League
Las Americas Baseball Academy
Boca Chica, Dominican Republic

Omir Santos, Manager
Anderson Polanco, Pitching Coach
Carlos Jan, Pitching Programs Coach
lan Forster, Hitting Coach
JB Eary, Bench Coach
Fernando Cabral, S&C Coach
Frank Sammons, Athletic Trainer

BASEBALL OPERATIONS DIRECTORY

Mike Chernoff. Carter Hawkins. Matt Forman. Sky Andrecheck. Eric Binder. Josh Gibson. Paul Gillispie Brad Grant. Jay Hennessey. Lonnie Soloff. Victor Wang. Scott Barnsby. Wendy Hoppel. Alex Merberg. Mike Seghi. Keith Woolner. Richard Conway. Chris Gale. Sam Giller. Will Landess. Clint Longenecker Kevin Tenenbaum. Max Marchi. Dan Budreika. Agustin Rivero. Matt Czechanski. Cole Futterman. Zach Morton. Dan Otero. Dan Cohen. Patrick Cherveny. Jonathan Freeston. Steve Lubratich.	
Jonathan Freeston	Sports Scientist
Steve Lubratich	Special Assistant to President of Baseball Operations/GM
Day Postin	Special Assistant to President of Baseball Operations/GM
Tom Windonbauer	Special Assistant to President of Baseball Operations/GM
Tim Relcher	Special Assistant to President of Baseball Operations/GMSpecial Assistant to President of Baseball Operations/GM
Marlene I ehky	Fyecutive Δdministrative Δecictant
Dr Charles Maher 9	Executive Administrative Assistant enior Advisor to the President & GM, Sport & Performance Psychology
Kyle Burris	Analyst, Baseball Research & Development

Orgai	nization Minor I	_eague Champs
<u>Year</u>	<u>Team</u>	<u>League</u>
2005	Akron Aeros	Eastern League (AA)
2006	Kinston Indians	Carolina League (Adv. A)
2009	Akron Aeros	Eastern League (AA)
2010	Columbus Clippers	International League (AAA)
	Lake County Captains	Midwest League (A)
2011	Columbus Clippers	International League (AAA)
2012	Akron Aeros	Eastern League (AA)
2014	AZL Indians	Arizona League (Rookie)
2015	Columbus Clippers	International League (AAA)
2016	Akron RubberDucks	Eastern League (AA)
2017	Lynchburg Hillcats	Carolina League (Adv. A)
2019	Columbus Clippers	International League (AAA)

PLAYER DEVELOPMENT STAFF

James Harris	Vice President, Player Development
Alex Eckelman	
Cody Buckel	Assistant Director, Pitching Development
Nate Freiman	Assistant Director, Hitting Development
Rob Cerfolio	Assistant Director, Hitting DevelopmentAssistant Director, Player Development
Andrew Bahnert	Assistant Director, Performance
Nilda Taffanelli	Administrative Assistant, Player Development
John McDonald	Field Coordinator
Anthony Medrano	Assistant Field Coordinator
Joe Torres	Pitching Coordinator
Joel Mangrum	Pitching Coordinator
Stephen Österer	Pitching Resource Coordinator
llana Mishkin	Coordinator, Player Development
Luke Carlin	Catching Coordinator Arizona Player Programs Coordinator Dominican Republic Academy Coordinator
Larry Day	Arizona Player Programs Coordinator
Jose Meija	
Teddy Blackwell	Wedical Administrator
Anna Bolton	Education & Language Coordinator
Travis Hafner	Special Assistant
Travis Fryman	Special Assistant
Johnny Goryl	Advisor. Player Development
Minnie Mendoza	Advisor, Player Development
Todd Kubacki	Advisor, Player DevelopmentPerformance Analyst
Josh Morrison	Performance Analyst
Josh Tubbs	Hitting Analyst
Ben Johnson	Pitching AnalystPerformance Coordinator, Arizona Complex
Ryan Faer	Performance Coordinator, Arizona Complex
Chris Giacchino	Performance Coordinator, Affiliates
Hasani TorresPer	Performance Coordinator, Affiliates formance Coordinator, Dominican Republic Complex
Bobby Ruiz	ATC Medical Coordinator
Jen Wolf	Life Skills Coordinator
Jeremy Harris	Rehab Coordinator Rehab Strength & Conditioning Coach
Moises Cuevas	Rehab Strength & Conditioning Coach
Dan Himmerick	Physical Therapist Mental Performance Coach
Martin Rasumoff	Mental Performance Coach
Grant Harris	Nutrition Coordinator
Miguel Solis	Assistant Nutrition Coordinator
Sean Murnane	Executive Chef (AZ)
Jared Jones	Director, Arizona Operations
Fletcher Wilkes	Clubhouse Manager (AZ)
Justin Rhoads	Assistant Clubhouse Manager (AZ)
Alex De MoyaAssis	stant Director, L.A. Scouting and Player Development
Ismael Jansen	Manager International Operations
Ricardo García	Assistant Manager, International Operations
Junie Melendez	Coordinator, International Scouting

CLEVELAND SCOUTING STAFF

PROFESSIONAL SCOUTS



Doug Carpenter

Special Assignment Scout

- Carpenter enters his 39th year in professional baseball, his 17th with the Tribe and has been scouting professionally for over 30 years, working for the Expos, Cardinals and Dodgers, including seven years internationally
- Coached professionally for the Detroit Tigers organization (1990-91) and as a player/coach for the Reno Silver Sox of the California State League (1989)
- Originally drafted by the New York Yankees and played seven years of professional baseball with the Yankees, Orioles and Twins organizations and played winter ball in Puerto Rico for the San Juan Metros in 1985
- · Resides in North Palm Beach, FL with his wife, Beth, and son, Cameron



Special Assignment Scout

- · Miller is set to begin his 9th year as a professional scout, 29th year with the Indians and his 36th season working in professional baseball
- · Served as Pitching Coordinator for the Tribe for 10 years, was a pitching coach in the organization for seven years and spent one season as Major League bullpen coach. Was also an amateur scout for the Indians for two years. covering NC, SC and VA...beginning his eighth year as a pro scout.
- Drafted in the first round of the 1986 draft by Baltimore after playing collegiately at Camden County College in New Jersey where he was an All American right-handed pitcher
- · Resides in Wilmington, NC with his wife, Theresa, and three kids, Austin, Madisyn and Sheridan



Chris Calciano

Senior Player Acquisitions Scout

- · Calciano enters his fourth season in the Indians organization after being hired in December 2017
- Served as an amateur scout with the Red Sox from 2007-17, covering the Mid-Atlantic region
- Coached college baseball for 12 years, including head coaching stints at Pennsylvania's West Chester University (2000-04) and Georgia College and State University (2004-07)
- Played baseball and basketball at Eastern University (PA) and was inducted into the school's Hall of Fame in 2012
- Originally from Philadelphia, he resides in Milton, DE and has one daughter, Ava



Dan Budreika

Assistant Director, Professional Scouting

- Budreika is set to begin his fifth season in the Indians organization and his second as Assistant Director of Professional Scouting, promoted to current position in October 2019. Spent 2018 as the Coordinator of Professional Scouting...was hired in December 2016 as a professional scout and served two seasons in that role.
- Spent the 2016 season as Major League video coordinator for the Miami Marlins and served as Baseball Operations video assistant and Minor League video coordinator for the Marlins organization from 2013-2015
- · Previous experience includes baseball operations internships with the Nationals, Brewers and Phillies • Graduated from Duquesne University in 2012 with a degree in Business Administration
- Originally from Gainesville, VA, Dan currently resides in the Cleveland area.



Jim Rickon

Professional Scout

- Rickon enters his fourth season as a professional scout with the Tribe and his 23rd overall in the organization
- Spent 2015-2017 as Hitting Coordinator and has coached or managed in the system since 2002
- Signed by the Indians as a non-drafted free agent in 1999 after graduating from Cleveland State University
- Played three professional seasons from 1999-2001, advancing as high as Double-A
- Resides in Hudson, OH with his wife, Cassandra, and three children, Mason, Avery and Campbell



William (Bo) Hughes

Special Assignment Scout

- Hughes is set to begin his 28th season working in professional baseball, his third as a Special Assignment Scout...spent six years (2013-18) as a National Crosschecker for the Indians and previous three years as the Senior Advisor of Amateur Scouting...received a Lifetime Achievement Award from the Indians Scouting Department in 2018...previously worked for the Colorado Rockies, Los Angeles Angels and the MLB Scouting Bureau
- Was an Assistant on the staff at Cal State Fullerton that won a National Championship in 1984
- Drafted by the Minnesota Twins out of Notre Dame High School in Sherman Oaks, CA and attended the University of La Verne where he played for long-time Major League hitting coach Ben Hines...holds a degree in Behavioral Psychology
- Has worked as a consultant on several movie projects and has trained the likes of Madonna. Tom Hanks and many others
- Resides in Sherman Oaks, CA with his wife, Tracey, son, Will, and daughter, Mary-Megan.



Scott Meaney

Special Assignment Scout

- Meaney begins his 23rd season in professional baseball, all with the Indians organization
- This season will be Meaney's first as a Special Assignment Scout, after spending 2019 as a Senior Coordinator and the previous three seasons as a National Crosschecker
- Joined the Indians as an assistant in scouting operations in 1999 and spent six years as an area scout
- · Played collegiately for the University of Massachusetts
- Resides in Holly Springs, NC with his wife, Tamara, and four children, Colin, Grace, Abigail and Emma



Kevin Cullen

- Senior Player Acquisitions Scout
- Cullen is set to enter his 15th season with the Indians after joining the Amateur Scouting Department as an area scout in 2007
- · Before joining the Indians, Cullen coached at the University of Missouri and the University of Central Missouri
- · Resides in Frisco, TX with his wife, Anne, and their daughter, Lauryn

AMATEUR SCOUTING

9

Clint Longenecker

Assistant Director, Amateur Scouting

- · Longenecker enters his seventh season with the Indians organization and fourth as Assistant Director
- · He previously served as an Assistant Editor for Baseball America
- Graduated from Palm Beach Atlantic University in 2010 with a degree in Marketing and from Rollins College with an MBA.



David Compton

Coordinator, Amateur Scouting

- Compton is set to begin his sixth season with the Indians, his second as a Coordinator after being hired in 2016 as an Area Supervisor
- In 2018, Compton's territory moved from the Carolinas to his home of Southern California
- · Served as a fourth coach for the Springfield Cardinals (AA) in 2015
- Played collegiately at Cal State Los Angeles and signed with the Dodgers as a non-drafted free agent in 2013
- Returned to Cal State Los Angeles in 2014 to complete his degree in Business Administration while working as an associate scout for the Minnesota Twins in Southern California



Ethan Purser

Coordinator, Amateur Scouting

- Purser will begin his fifth season with the Tribe, his second as a Coordinator after serving as an area scout in 2019 and professional scout from 2017-2018
- Prior to joining the Tribe, he spent 2015-2016 in the amateur scouting department with the Tampa Bay Rays
- Graduated from Berry College in May 2014 with a B.A. in Economics
- · Resides in Dallas, GA with his wife, Aimee, and son, Charleston



Jon Heuerman

Coordinator, Amateur Scouting

- Heuerman begins his 12th season in professional baseball and ninth with the Indians organization
- Coached collegiately at UC Davis from 2006-08
- · Resides in Chandler, AZ with his wife, Amy, daughter Macie, and step-daughter, Madeleine Little



Brad Tyler

Senior Player Acquisitions, Scouting

- Tyler is set to begin his 25th year in professional baseball and his 13th year as a scout for the Indians
- Played at the University of Evansville and was selected in the sixth round of the 1990 draft by Baltimore
- Played 13 years of minor league baseball for eight different organizations, reaching the Triple-A level
- Resides in Athens, GA with his wife, Kimberly, and their two children, Morgan and Trace



Matt Czechanski

Assistant, Amateur Scouting

- · Czechanski begins his fifth season with the Indians and his second as an Amateur Scouting Assistant
- Joined the Indians as an Underclass Scout in Georgia in 2017
- Served as a National Scouting Coordinator for Perfect Game in 2015 and 2016
- Graduated from Virginia Tech with a degree in accounting in 2015

AREA SCOUTS



Kyle Bamberger

Territory: SoCal, HI

•Bamberger is set to begin his third season as an area scout for the Tribe after working with the Baltimore Orioles as a player development intern in 2015 and 2016 and as an associate scout in 2017 and 2018

•Graduated from Towson University in 2016 and earned an MBA from the University of Massachusetts
•Resides in San Diego. CA



CT Bradford

Territory: S. LA, N. LA, NW. FL, AL, MS, AR

- · Bradford is set to begin his seventh season as an area scout for the Tribe
- Graduated in 2014 from Mississippi State University, leading the Bulldogs to the 2013 College World Series
- · Was drafted by the Indians out of high school in 2010
- Resides in Pensacola. FL



Mike Bradford

Territory: W. TN, N. GA, S. KY, MO

- Bradford begins his eighth year with the Indians after returning to the organization in 2020
- Was hired by the Tribe prior to the 2013 campaign and spent 2019 as an Associate with the Bledsoe Agency
- Served as an Assistant Coach and Recruiting Coordinator at Chipola Junior College (FL) from 2011-12
- · Graduated from the University of West Florida in 2010
- · Resides in Pensacola, FL



Garrick Chaffee

Territory: N. TX, OK, KS

•Chaffee is set to begin his third season as an area scout for the Tribe after working for the Miami Marlins as their Advance Scouting Analyst in 2017 and Advance Scouting Coordinator in 2018, aiding the Major League coaching staff

•Worked in stadium operations with the Angels in 2013 and as a minor league video with the Brewers in 2014
•A native of California, Chaffee obtained his undergraduate degree from Minnesota State University, Mankato and Masters in Kinesiology from Long Beach State University
•Resides in Frisco, TX



Aaron Etchison

Territory: MN, WI, MI, W. OH, IN, IL, ND, SD, IA, NE, N. KY

- Etchison is set to begin his fourth season as an area scout for the Tribe
- Originally from Indiana, he spent five years coaching at the University of Michigan
- Played college baseball at Ball State University, Chipola Junior College (FL) and the University of Maryland
- Served as captain of 2012 Maryland team that won 32 games.



Conor Glassey

Territory: WA, OR, ID, MT, WY, AK, W. Canada

- Glassey was hired by the Indians in 2014 and will begin his seventh full season as an area scout
- Covered the MLB draft from 2008-2013 while writing for Baseball America
- Graduated from Central Washington University
- · Resides in Bothell, WA with his wife, Cheryl



Mike Kanen

Territory: Northeast, E. Canada, DE, MD

- · Kanen is set to begin sixth season as an area scout with the Tribe
- Hired by the Indians after serving as the club's baseball operations intern in 2014 and spent 2015 as an Amateur Scouting assistant
- Played collegiately for four years at Johns Hopkins University, earning his degree in 2013
- Previously interned with Washington Nationals, New York Mets and Baseball America
- Resides in Brooklyn, NY



Andrew Krause

Territory: Cen. & N. FL, S. GA

- · Krause is set to begin his fifth season as an area scout
- Previously served as a part-time scout for the Indians...prior to joining the Tribe, served as Double-A video intern for the Tampa Bay Rays and was the team's baseball operations intern in 2014
- Graduated from Randolph-Macon College in 2010 and received master's degree in Sports Management from Florida State University

AREA SCOUTS



Jhonathan Leyba

Territory: S. FL, Puerto Rico

Leyba is set to begin his third season as an area scout for the Tribe after spending his first two seasons in the
organization as a Latin America supervisor based out of the Dominican Republic

Spent 16 years in international operations with the Colorado Rockies, Cincinnati Reds and Arizona Diamondbacks
 Graduated from Instituto Tecnológico de Santo Domingo

•Resides in Weston, FL, with his wife, Zelided, and three children, Dylan, Joshua and Ethan



Pete Loizzo

Territory: NC, SC, S. VA, E. TN

- Loizzo is set to begin his fifth season in the Indians organization
- Hired for 2016 after serving as operations manager and sales associate for *Inside Edge* Scouting Services
- Served as a Triple-A video intern for the Los Angeles Dodgers organization in 2013
- Played collegiately at St. Olaf College and graduated with a B.A. in Political Science and English in 2011
- Served as Director of Baseball Operations at St. Olaf College in 2012 and pitching coach from 2014-2015.



Don Lyle

Territory: NorCal, N. NV

- Lyle enters his 30th year of scouting and his 19th year with the Indians organization
- Received a Lifetime Achievement Award from the Indians' Scouting Department in 2018 in recognition of over 25 years of scouting service
- Began his scouting career with the San Diego Padres in 1992
- Played for seven years in the Cincinnati Reds organization, reaching the Triple-A level
- · Resides in Sacramento, CA



Carlos Muñiz

Territory: Central CA

- Muñiz is set to begin his ninth season with the Tribe and his 19th season overall in professional baseball
 - Drafted by the New York Mets in the 13th round of the 2003 draft as a pitcher and played parts of two seasons in the Major Leagues with the Mets
 - Played collegiately for the University of California State Long Beach
 - · Resides in Harbor City, CA with his wife, Bertha, and two children, Matthew and Travis



Ryan Perry

Territory: AZ, CO, NM, UT, Las Vegas

- Perry is set to begin his seventh season as an area scout after serving as a part-time scout in Northern California for the 2014 draft
- Played collegiately at Sierra College (Calif.), Sacramento City College and the University of Miami (Fla.)
- Drafted by the Detroit Tigers out of high school in 2005
- Resides in Gilbert, AZ with his wife, Lyndsey and two children, Paisley and Luke.



Kyle Van Hook

Territory: S. TX, W. LA

- Van Hook enters his 23rd season in professional baseball and his tenth year with the Indians organization
- Prior to scouting, he was the head coach at Blinn College in Brenham, TX
- Donated a kidney to his grandson, Briscoe, in August 2017
- Elected to the Texas Scouts Association Hall of Fame in November, 2019
- Resides in Brenham, TX with his wife, Loyce...they have three children, Clay, Vanessa and Olivia, and four grandchildren, Avery, Briscoe, Marlee, and Tripp

AMATEUR SCOUTING FELLOWS

Michael Cuva

Matt Linder

INTERNATIONAL SCOUTS

Amiro Santana Dominican Scout

Anthony Roa Dominican Area Scout

Gustavo Benzan Dominican Area Scout

Joanniel Montero Dominican Area Scout

Luis Camacho Venezuela Area Scout

Jose Stela Venezuela Area Scout Andrew Kelly Dominican Republic Scouting Assistant

Jean Figueroa Dominican Area Scout

Osmel Figueroa

Venezuela Scouting Assistant

Jesús Morillo Venezuela Area Scout

Jose Mereio Panama Area Scout Clinton Matsuzawa Japan Area Scout

Sebastian Urdaneta

Venezuela Scouting Assistant

Countries represented across organizational player roster

Canada **United States** Mexico Colombia Panama Venezuela

Cuba Puerto Rico Dominican Republic Taiwan

LATIN AMERICAN & INTERNATIONAL SCOUTING

Assistant Director, L.A. Scouting and Player Development

De Moya enters his fifth season in the Cleveland Indians organization. In his current role, he is part of the talent evaluation and player acquisition process in Latin America while helping build development plans for players as they enter the Indians' minor league system. In addition, he oversees operations of the current Dominican Academy.

De Moya began his career in 2013 with the Office of the Commissioner of Major League Baseball as an intern for the Baseball Operations Department in Santo Domingo. He later served as the office's Coordinator for Baseball Operations before joining the Indians in his previous role of Manager of

Latin American Baseball Operations.

Alex resides in his native Santo Domingo, Dominican Republic. He graduated from Palm Beach Atlantic University with a dual degree in Management and Marketing and also completed a master's degree in Business Leadership Skills.



Junie Melendez Coordinator, International Scouting

Melendez is set to begin his 13th season with the Tribe and third as a Coordinator of International Scouting after spending his first ten seasons in Amateur Scouting as both an Area Scout and Regional Supervisor...2021 marks his 15th season in professional baseball. He joined the Indians as an Area Scout in 2008 after previously working for the MLB Scouting Bureau.

Melendez played baseball collegiately for the University of Toledo where he was named an All-MAC First Team pitcher in 1999.

He resides in Avon, OH with his wife, Melissa, and their two sons, Mariano and Maverick.

PLAYER DEVELOPMENT STAFF



JOHN MCDONALD Field Coordinator

Born: Sept. 24, 1974 in New London, CT Resides: Scituate, MA

Managerial/Coaching Highlights: Begins his second season at the Indians Field Coordinator...spent 2016-2019 as the club's Defensive

Coordinator after re-joining the Tribe as a Special Assistant in 2015.

Managerial/Coaching Career (all CLE): 2015-Special Assistant to Baseball Operations; 2016-2019 Defensive Coordinator: 2020 Field Coordinator.

Playing Career: Drafted by the Indians in the 12th round of the 1996 draft, McDonald made his Major League debut with the Tribe in 1999...played for Cleveland from 1999-2004 and again briefly in 2008...batted .229 with 4 HR and 33 RBI in 293 games with Cleveland...recorded over half of his Major League plate appearances as a member of the Toronto Blue Jays (2005-2011)...played for the Indians, Tigers, Blue Jays, Diamondbacks, Pirates, Phillies, Red Sox and Angels...batted .233 with 210 RBI over his 16-year Major League career.

Personal/Miscellaneous: Married, wife's name is Maura... has two children. Jackie and Anthony.



ANTHONY MEDRANO Asst. Field Coordinator

Born: Dec. 8, 1974 in Bellflower, CA Resides: Surprise, AZ

Managerial/Coaching Highlights: Enters his fourth season as Assistant Field Coordinator and 13th season overall in the Indians organization...

previously managed the AZL Indians for eight seasons...was a member of the coaching staff at the Lake County Alternate Training Site in 2020...guided the team to a 31-25 record in 2016, securing a third postseason appearance in four years... led the AZL Tribe to a 37-16 record in 2014 and the club's first AZL Championship...made his managerial debut in 2011 for the AZL Indians after spending two seasons (2009-10) as a coach on the club's staff.

Managerial/Coaching Career (all CLE): 2008-Coach, GCL Indians; 2009-2010-Coach, AZL Indians; 2011-2017-Manager, AZL Indians, 2018-2020-Asst. Field Coordinator.

Playing Career: Originally selected in 2nd round of the 1993 draft by Toronto and played professionally for 14 seasons, all at the Minor League level with the Blue Jays, KC Cleveland, Montreal, Chicago-NL, Philadelphia and Washington organizations... advanced as high as the Triple-A level...owns a career minor league average of .270 with 65 HR and 575 RBI in 1,449 games.

Personal/Miscellaneous: Married, wife's name is Julie...has three children, AJ, Alex and Abby.



JOE TORRES Pitching Coordinator

Born: Sept. 3, 1982 in Bronx, NY Resides: Atlanta. GA

Managerial/Coaching Highlights: Torres begins his fifth season in the Indians organization and second as

the pitching coordinator... was a member of the coaching staff at the Lake County Alternate Training Site in 2020...served as pitching coach for Lynchburg last season and Lake County in 2018 after making his professional coaching debut in 2017 as the Arizona League Indians pitching coach...led the AZL Tribe staff to 552 strikeouts in just 56 games, tying for second in the AZL and featuring the league's top two strikeout hurlers (Juan Mota & Luis Oviedo)...previously coached for King's Ridge Christian Academy.

Managerial/Coaching Career: 2015-2016-Pitching Coach, King's Ridge Christian Academy (GA); 2017-Pitching Coach, AZL (Indians); 2018-Pitching Coach, Lake County (Indians); 2019-Pitching Coach, Lynchburg (Indians); 2020-Pitching Coordinator

Playing Career: Torres was drafted with the 10th overall pick by the Angels in the 2000 draft...spent 13 years in the minor leagues with five organizations, reaching as high as Triple-A Colorado Springs with the Rockies in 2012...represented Team USA and Team Puerto Rico in the Baseball World Cup and the Pan-American Games.

Personal/Miscellaneous: Married, wife's name is Kristen.



JOEL MANGRUM **Pitching Coordinator**

Born: March 22, 1983 in Brandon, MS Resides: Brandon, MS

Managerial/Coaching Highlights: Mangrum begins his second season as the Indians Pitching Coordinator,

after serving two seasons as the pitching coach for the AZL Indians 1, where his staff led the Indians organization in ERA in 2018 at 3.40...was a member of the coaching staff at the Lake County Alternate Training Site in 2020...joined the Cleveland organization from the University of Louisiana-Monroe, where he was hired in July 2017 to serve as an assistant coach...previously was the pitching coach at New Mexico State from 2015-2017.

Managerial/Coaching Career: 2006-Coach, Hinds Community College: 2007-2009-Pitching Coach/Recruiting Coordinator. Milligan College; 2010-2014-Pitching Coach/Recruiting Coordinator, Austin Peay State University; 2015-2017-Pitching Coach, New Mexico State University; 2017-Pitching Coach/ Recruiting Coordinator, University of Louisiana-Monroe; 2018-2019-Pitching Coach, AZL Indians 1; 2020-Pitching Coordinator (Alternate Training Site).

Playing Career: Graduated from Northwest Rankin High School (MS) in 2001...was a pitcher and infielder at Hinds Community College (MS) where he earned All-Region honors...played two seasons for Mississippi College, earning All-Conference honorable mention in 2005, the same year he graduated.

Personal/Miscellaneous: Married, wife's name is Andrea... has one daughter, Harlee (5).



STEPHEN OSTERER Pitching Resource Coordinator

Born: February 17, 1987 in Nepean, ON. Canada

Resides: Cleveland, OH

Managerial/Coaching Highlights: Osterer begins his second season

as the Indians Pitching Resource Coordinator

Playing Career: Attended Sir Robert Borden High School in Nepean, Ontario....graduated from Cornell University in 2009, where he pitched for four seasons...also graduated from the Canadian Memorial Chiropractic College in 2014.

Personal/Miscellaneous: Lives in Cleveland with his wife Codi and son Sam.



LUKE CARLIN Catching Coordinator

Born: Dec. 20, 1980 in Silver Spring, MD Resides: Prattville, AL

Managerial/Coaching Highlights: Carlin is in his first season as organizational Catching

Coordinator....managed Lake County in 2018-19 and Mahoning Valley the previous season...Led Lake County (2019) and MV (2017) to the postseason...posted a three-year record of 178-172 (.509). Served on the staff of the 2016 Akron RubberDucks, which won the Eastern League championship.

Managerial/Coaching Career: 2016-Coach, Akron RubberDucks (Indians): 2017-Manager, Mahoning Valley Scrappers (Indians): 2018, 2019-Manager, Lake County Captains (Indians).

Playing Career: Drafted by the Detroit Tigers in the 10th round of the 2002 draft...enjoyed a 14-year professional career as a catcher, including parts of four seasons at the Major League level...made his Major League debut on May 10, 2008 with the San Diego Padres and appeared in 36 games that season...spent the 2009 season with the Arizona Diamondbacks, appearing in 10 games...joined the Cleveland Indians organization in 2010, playing in a total of 10 games at the Major League level between 2010 and 2012...briefly returned to the Cleveland organization in 2014, appearing in 61 games for Triple-A Columbus.

Personal/Miscellaneous: Married, wife's name is Kimberly... two daughters. Olivia and Evelyn Kate.



LARRY DAY **Player Programs Coordinator**

Born: March 22, 1985 in Amesbury, MA Resides: Buckeye, AZ

Managerial/Coaching Highlights: Day is set to begin his seventh season in the Indians organization and second

as the Player Programs Coordinator after serving two seasons as the Manager of the AZL Indians...led the AZL Indians Blue as first half Champions in 2019 (35-21 overal)... league-best 38-16 (.667) record in 2018...made his managerial debut in 2017 with Class-A Lake County...served as hitting coach for High Class-A Lynchburg in 2016, guiding the Hillcats to the top of the Carolina League in home runs (129) and runs scored (763) ...made his professional coaching debut as the hitting coach for Lake County in 2015...served as the recruiting coordinator at Ohio University in 2014 and coached pitchers, catchers and hitters...spent 2008-2013 as the first base coach at Vanderbilt University while also working with catchers and hitters...while at Vanderbilt, Day coached in five NCAA Regionals, three NCAA Super Regionals and one NCAA College World Series...helped lead the Commodores to SEC Championships in 2011 and 2013.

Playing Career: Drafted by the New York Yankees in the 50th round of the 2007 draft...played for the Gulf Coast Yankees in 2007 and the Charleston Riverdogs of the South Atlantic League in 2008.

Personal/Miscellaneous: Graduated from the University of Connecticut in 2007...two-time captain of the baseball team and was selected as an All-Big East Catcher in 2006...Resides with fiancé. Kellie, and son LJ.,



JOSÉ MEJÍA DR Academy Coordinator

Born: March 19, 1976 in Santo Domingo. DR

Resides: Santo Domingo, DR

Managerial/Coaching Highlights: Begins his tenth season in the Indians organization with the club's

Dominican Summer League team, his third as DR Academy Field Coordinator after spending the past six seasons as the DSL manager and academy coordinator...marks his 22nd season as a manager, coach or coordinator in the professional ranks...spent 2007-2012 as manager of the Royals' Dominican Summer League squad.

Managerial/Coaching Career: 2000-2006-Coach, DSL Dodgers (Dodgers); 2007-2012-Manager, DSL Royals (Royals); 2013-2018-Manager/Coordinator, DSL Indians (Indians); 2019-2020 DR Academy Field Coordinator (Indians)

Playing Career: Originally signed with the Los Angeles Dodgers in 1993...played professionally for four seasons in the Dodgers and Braves systems.

Personal/Miscellaneous: Married, wife's name is Marianela... has five children, Alejandro, Cristopher, José, Saymon and James Alejandro.



JOHNNY GORYL Advisor, Player Development

- Goryl begins his 71st consecutive season working in professional baseball, his 40th straight with the Indians and 17th straight as an Advisor of Player Development
- · Honored with Mike Coolbaugh

Award in 2012, honoring outstanding baseball work ethic, knowledge of the game and skill mentoring young players
• Worked in the Minnesota Twins Player Development System from 1966-1981...served as manager of the Twins from 1980-1981

- Played 16 years in various organizations, including six years at the big league level with the Chicago Cubs and Minnesota Twins...career average of .225 with 16 HR and 48 RBI in 276 games
- Has three children, six grandchildren and seven greatgrandchildren



MINNIE MENDOZA Advisor, Latin American Operations

- Mendoza begins his 11th season in his current role and his 32nd season in the organization, most spent as Latin American Field Coordinator... he served as manager of Single-A Burlington in 1992
- Spent 10 seasons in the Baltimore Orioles Player Development System...served as first base coach for the Orioles in 1988
- Played professionally for 20 seasons, including 15 with the Senators/Twins organization and was a seven-time All-Star in the minor leagues
- Married, wife's name is Julia...has four daughters, Amalia, Milagros. Carmen and Julia



TRAVIS FRYMAN Special Assistant, Player Development

- Fryman begins his sixth season as an Advisor of Player Development for the Indians and his 14th season in the organization
- · Managed Single-A Mahoning Valley

from 2008-2010 and 2015...was special assistant to Player Development in 2013-2014 and was the Infield Coordinator from 2011-2012

- Played 16 professional seasons and parts of 13 years in the Major Leagues with Detroit and Cleveland...earned A.L. Silver Slugger at shortstop in 1992 and earned a *Rawlings* Gold Glove in 2000...five-time A.L. All-Star, including one appearance with the Tribe in 2000
- Married, wife's name is Kathleen...has three sons, Mason, Branden and Cole

SUPPORT COORDINATORS



Anna Bolton

Education & Language Coordinator

- · Bolton is entering her third year as Education and Language Coordinator, where she works with all affiliates' English Language Learners and supports players pursuing additional educational opportunities
- Spent 2016-2017 as Major League Spanish Translator and Player Engagement Coordinator
- Former teacher for eight years in North Carolina, Florida and Virginia teaching English to international students
- Graduated from Virginia Tech in 2007 with a degree in Spanish and earned her master's degree in Second Language Education in 2008



Teddy Blackwell

Medical Administrator

- · Blackwell is entering his 33rd year with the Indians in the Player Development system...transitioned from athletic trainer to Minor League Medical Administrator in 2018
- Started with Indians in 1988 with Rookie level Burlington and has since spent time in Watertown, Columbus, Kinston and the GCI
- Graduated from Elon University Lives in McLeansville, NC with his wife, Deborah and son, Raymond.



Moises Cuevas

Rehab Strength Coach

- Cuevas enters his sixth season with the Indians and second as the Rehab Strength & Conditioning Coach
- Served as the Strength & Conditioning Coach for the Dominican League from 2016-17 and Short-A Mahoning
- Valley in 2018 and was the Rehabilitation and Strength Coach for the Arizona League Indians in 2019 • Prior to joining the Indians, was a Program Director for the Parisi Speed School in Kingston, NY
- The Wappingers Falls, NY native earned a BS and MS in Exercise Science from East Stroudsburg University



Ryan Faer

Performance Coordinator: Goodyear

- · Faer is starting his fourth year in this role with the Indians, where he oversees strength and conditioning for the organization's rehabbing athletes while he also serves as the Performance Coordinator at the Goodyear Academy
- · Served as minor league strength and conditioning coach in the LA Dodgers and New York Mets' systems
- Graduated from the University of Florida with a degree in Applied Physiology and Kinesiology
- · A native of DeLand, FL, served as Director of Strength and Conditioning at DeLand High School, his alma mater



Chris Giacchino

Performance Coordinator: Affiliates

- Giacchino begins his third year with the Indians and his second as Affiliates Strength and Conditioning Coordinator...spent 2018 with the AZL club as the strength coach
- Formerly the Assistant Director of Football Strength and Conditioning at Purdue University from 2014-2017
- · Spent time at the University of Connecticut and at Quinnipiac University in strength and conditioning roles
- · Graduated with degree in Athletic Training and Exercise Science from Sacred Heart University...master's degree in Exercise Science from the University of Connecticut



Grant Harris

Nutrition Coordinator

- · Harris enters his 3rd season with the Cleveland Indians as their Minor League Nutrition Coordinator
- · Served as Dietitian for the Short-Season Mahoning through AAA affiliates in 2019 and then the Major League team for the 2020 Season - helping to implement COVID protocols
- Prior to joining Cleveland, worked with the Dallas Cowboys, Minnesota Twins and Univ. of Michigan respectively
- The Naples, FL native earned a BS in Biological Sciences and MS in Exercise Physiology with a focus in Sports Nutrition from Florida State University and an AS in Culinary Arts from Johnson & Wales University.



Jeremy Harris

Minor League Rehab Coordinator

- · Jeremy enters his fourth season with the Indians and first as Minor League Rehabilitation Coordinator.
- Served as Minor League Therapist for thre seasons, where he treated long-term rehab cases from the Arizona
- · Graduate of the Upper Extremity Athlete Fellowship at the Ohio State University Wexner Medical Center, where he also served as the Physical Therapist for AAA Columbus during the 2017 season.
- Earned his Bachelors Degree in Athletic Trainig from Baldwin Wallace University and a Doctor of Physical Therapy from the Unversity of Pittsburgh.



Dan Himmerick

Physical Therapist

- · Himmerick is entering his second year as Minor League Physical Therapist with Cleveland
- Prior to joining the Indians Medical Staff, he completed a Sports Physical Therapy Residency through Fairview Health Services/University of Minnesota in Minneapolis, MN followed by an Upper Extremity Fellowship completed through The Ohio State University in partnership with the Cleveland Indians in Columbus, OH
- Originally from Minot, ND, Dan completed his BA in biology through Saint John's University (MN) and his Doctor of Physical Therapy through the University of North Dakota

SUPPORT COORDINATORS



Ben Johnson

Analyst: Pitching (Goodyear)

- Ben enters his second season with the organization in his role of Pitching Performance Coach.
- In his role, he serves to work towards blending elements of sport performance and pitching domains to enhance the development of players.
- Prior to joining the Indians in 2020, Ben served as the Lead Biomechanist for Peak Performance Project (P3) in Atlanta, GA, a private sports science facility.
 Raised in Chandler, AZ and attended Westmont College in Santa Barbara where he received a Bachelor's of Science in Kinesiology.



Todd Kubacki

Performance Analyst

- · Kubacki enters his 14th season with the Indians organization and fourth as an Analyst
- Joined the Indians in 2008 as a strength intern at Lake County, spent 2009 at Akron and 2010-12 with Columbus before spending four years as Minor League Strength and Conditioning Coordinator
- A native of Austintown, Ohio, he graduated Magna Cum Laude from Youngstown State w/a degree in Political Science w/a Mathematics minor and holds a master's degree in Performance Psychology from National University



Josh Morrison

Performance Analyst

- Morrison enters his third season with the Indians and second as a Performance Analyst, previously spending 2019 as a Sport Science Assistant.
- Before joining the Indians, he was a Minor League Strength Coach for the Oakland Athletics and an Assistant Strength Coach/Sports Scientist for the Australian Rugby Union U20 National Team.
- The Fallon, NV native holds a B.S. in Human Performance & Exercise Physiology and a B.A. in Spanish from the University of Tampa and an MSc in Sports Science from Bond University.



Martin Rasumoff

Mental Performance Coach

- · Rasumoff enters his fourth season with the Indians and third as the Mental Performance Coach
- Prior to joining the Tribe, worked stints with Velez Sarsfield in Argentina and completed internships with St. Mary's College and Academy of Art University
- · Graduated from the University of Buenos Aires & received his Master's from John F. Kennedy University in CA.



Bobby Ruiz

Athletic Trainers Coordinator

- Ruiz enters his eleventh season with the club and his first as the Athletic Trainers Coordinator
- Served as a Minor League Athletic Trainer for the last 10 seasons (Low-A Lake County 2011-2013, High-A Carolina in 2014, High-A in Lynchburg 2015-2018, and Double-A Akron 2019-2020)
- Prior to joining the club he was a Graduate Assistant Athletic Trainer while obtaining his MA in Exercise Science at the University of Connecticut (Storrs, CT)
- •The Corona, CA native earned his BS in Athletic Training from the University of La Verne (La Verne, CA)
 Currently resides in Buckeye, AZ with his wife, Alexandra and their two sons.



Miguel Solis

Asst. Nutrition Coordinator

- · Solis enters his seventh season with the Indians and second as Assistant Nutrition Coordinator
- He previously worked for the team as a Culinary Nutrition Specialist, preparing meals and helping players achieve their body weight goals while assisting with Minor League players.
- The Guatemala native earned his BS in Culinary Nutrition from Johnson and Wales University and MS in Nutrition from Indiana University in Pennsylvania.



Hasani Torres

Performance Coordinator: Dominican Academy

- Torres enters his third season as a Performance Coordinator based out of the Dominican Republic
- Came to the Tribe as an intern at the D.R. Academy and worked as a strength coach there from 2013-15 before spending 2016 as a strength coach with Mahoning Valley and 2017 as a strength coach with Lynchburg Holds a B.S. in Athletic Training from the University of Puerto Rico and a master's degree in Exercise Science
- Holds a B.S. in Athletic Training from the University of Puerto Rico and a master's degree in Exercise Scientifrom California University of Pennsylvania
- Graduate Certificate in Performance Analysis from the Australian Catholic University in 2020.



Josh Tubbs

Analyst: Hitting (Goodyear)

- Tubbs is entering his fourth season with the Indians after previously serving as a bench coach in the AZL
- Prior to joining Cleveland, he spent time as an intern and volunteer within the Sports Performance realm at various places; including Vanderbilt University, Belmont University and Cressey Sports Performance (FL)
- He is from Camden, TN, pitched at Jackson State CC before transferring to Belmont Univ. to finish up his playing career and complete an undergraduate degree in Exercise Science w/a minor in Strength and Conditioning.



Jennifer Wolf

Life Skills Coordinator

- · Wolf enters her third season as the Life Skills Coordinator for the Indians
- Prior to joining the Tribe, she spent seven years with the New York Mets and also worked at the MLB Commissioner's office, as well as internships with the Boston Red Sox, Washington Nationals, ESPN and Georgetown University
- · A native of Wayland MA, graduated from Georgetown University in 2009, and now resides in Phoenix, AZ

GOODYEAR COMPLEX STAFF

Jared Jones

Director, Arizona Operations

Jones joined the organization in June of 2019 as the Arizona Operations Director in Goodyear, AZ.

In his new role, Jared oversees the daily baseball activity and functions at the Goodyear Player Development Complex. He assists in the planning and execution of all Goodyear-based baseball programming, including: Spring Training, Extended Spring Training, the two Arizona League teams and offseason programming.

Jared previously worked as an event operations assistant for the Tennessee Titans and spent the 2017 collegiate baseball season as a Baseball Operations Assistant for the Vanderbilt Commodores, assisting with the squad's travel, meal planning and ticket needs. During his tenures with the Titans and Vanderbilt, he completed a Master of Sport Administration as Belmont University in Nashville after doing his undergraduate studies at Blackburn College in Illinois.

The native of Mitchell, IN resides in Goodyear with his wife, Haley.



Fletcher Wilkes Clubhouse Manager

Fletcher enters his 12th season as the clubhouse manager of the Indians Player Development Complex in Goodyear, AZ and his 27th year as a member of the Cleveland Indians organization. Wilkes is responsible for the day-to-day operations of the clubhouse in Arizona year round and also oversees the minor league clubhouse during spring training.

Fletcher began his career in the Indians organization as the clubhouse manager for the Columbus RedStixx in 1994 before moving on to Double-A Canton-Akron in 1996 and eventually taking over the duties in Akron in 1997. In 2007, Wilkes served as the assistant visiting clubhouse manager

in Cleveland before moving out to Arizona. He has been responsible for running the minor league clubhouse in spring training since 1996.

A native of Phenix City, AL, Fletcher resides in Goodyear, AZ, with his wife, Allison, and two sons, Mason and Jackson. He graduated from Columbus (GA) College with a degree in Parks and Administration in 1994 and is an avid Alabama Crimson Tide fan.



Justin Rhoads

Assistant Clubhouse Manager

Rhoads is set to begin his fifth season as the assistant clubhouse manager for the Indians Player Development Complex in Goodyear, AZ. It will mark his 12th season with the Indians, having joined the team in 2009 in the ballpark operations department. From 2014-2016, Rhoads served as assistant manager of the Merchandise Distribution Center Cleveland, as well as the manager of the Goodyear Ballpark team shop.

In his role as assistant clubhouse manager, Rhoads is responsible for all aspects of the clubhouse pertaining to players and coaches needs and game and training preparations in association with

Fletcher Wilkes.

A Jefferson, Ohio native, Justin graduated from Jefferson Area High School in 2008 before attending Cleveland State University. Earning a degree in Health Science, Rhoads was a leading hand in creating CSU's mixed martial arts cage fighting team where he fought and coached with in his time with the Vikings. Justin met his wife, Izzy, at Cleveland State, and they recently welcomed in their newborn son, Beckett.



Goodyear Player Development Complex

CLEVELAND NUMBER 1 DRAFT SELECTIONS

	REGULAR PHASE	JUN	ΙE
1965	Ray Fosse	CA*	1965
1966	John CurtisL	.HP	1966
1967	Jack Heidemann	SS *	1967
1968	Robert Weaver		1968
1969	Alvin McGrew	OF *	1969
1970	Steve DunningR	.HP *	1970
1971	Dave SloanR	.HP *	1971
1972	Rick Manning	OF *	1972
1973	Glenn Tufts		1973
1974	Tom Brennan R		1974
1975	Rick Cerone		1975
1976	Tim Glass		1976
1977	Bruce Compton		1977 1978
1978	Phil Lansford		1976
1979	John BohnetL		1980
1980 1981	Kelly Gruber	55 " OF *	1981
1982	George AlpertR	UF *	1982
1983	David Clark	UL *	1983
1984	Cory Snyder		1984
1985	Mike PoehlR	HD *	1985
1986	Greg SwindellL	HD *	1300
1987	- None -	111	
1988	Mark Lewis	SS *	
1988	Charles NagyR	HP *	
1989	Calvin Murray		
1990	Tim Costo		19
1991	Manny Ramirez		19
1992	Paul ShueyR	HP *	
1993	Daron KirkreitR	HP *	19
1994	Jaret WrightR	HP *	19
1995	David Miller1B/	OF *	19
1996	Danny Peoples1B/	OF *	19
1997	Tim DrewR	HP *	19
1998	C.C. SabathiaL	HP *	
1999	- None -		19
2000	Corey Smith		19
2001	Daniel DenhamF		19
0000	Alan Horne		20
2002	Jeremy GuthrieR		
2003	Michael Aubrey		20
2004	Brad Snyder	.UF LID *	20
2004	Trevor Crowe	UE *	
2005	- None -	Oi	
2007	Beau MillsI	NF *	
2008	Lonnie Chisenhall		1990
2009	Alex White		1991
2010	Drew PomeranzL		1992
2011	Francisco Lindor		
2012	Tyler Naquin	OF *	1993
2013	Clint Frazier	OF *	1994
2014	Bradley Zimmer		1995
	Justus SheffieldL		1996
2015	Brady AikenL		
2016	Will Benson	.0F*	1997
2017	- None -		1998
2018	Bo Naylor		1999
	Ethan HankinsR		2000
2019	Daniel EspinoF		
2020	Carson Tucker	.SS*	2001
			2002

BOB FELLER AWARD WINNERS
TOP ORGANIZATIONAL PITCHER

SECONDARY PHASE

John Olaques.....RHP

Ron Henson.....LHP

Rick AustinLHP

Rich Hand.....RHP

Mike Swenton.....OF

James Cox......SS

Rich Dauer......2B

Alex Pastore OF

Ron Montgomery......OF

John Brown.....OF

Ray Gault.....RHP

Wes Mitchell SS

Dave Gallagher OF

Adrian Perkins.....OF

Brian Howard.....INF

Richard Belli OF

Mark Higgins1B

John WoodwardOF

Jim Bruske.....OF

2003 - Fausto Carmona
2004 - Adam Miller
2005 - Jeremy Sowers
2006 - Adam Miller
2007 - Aaron Laffey
2008 - David Huff
2009 - Hector Rondon
2010 - Alex White
2011 - Chen-Chang Lee
2012 - Cody Allen
2013 - Cody Anderson
2014 - Ryan Merritt
2015 - Mike Clevinger

LOU BOUDREAU AWARD WINNERS TOP ORGANIZATIONAL POSITION PLAYER

1990 - Jim Thome	2003 - Grady Sizemore
1991 - Manny Ramire	ez 2004 - Ryan Garko
1992 - Ken Ramos	2005 - Ryan Mulhern
1993 - Jim Thome	2006 - Kevin Kouzmanoff
1994 - David Bell	2007 - Asdrubal Cabrera
1995 - Richie Sexson	2008 - Beau Mills
1996 - Russell Branya	an 2009 - Carlos Santana
1997 - Sean Casey	2010 - Jason Kipnis
1998 - Alex Ramirez	2011 - Jason Kipnis
1999 - Scott Morgan	2012 - Tim Fedroff
2000 - Billy Munoz	2013 - Joe Wendle
2001 - Victor Martinez	z 2014 - Giovanny Urshela
2002 - Victor Martinez	2 2015 - Bradley Zimmer

2020 MLB DRAFT SELECTIONS

ROUND	NAME	POS.	SCHOOL	STATE	НТ	WT	B/T	BIRTHDATE	SCOUT
1	Tucker, Carson	INF	Mountain Pointe HS (PHX)	ΑZ	6-2	180	R/R	1/24/2002	Perry
CBA(#36)	Burns, Tanner	RHP	Auburn	AL	6-0	215	R?R	12/28/1998	CT Bradford
2	Allen, Logan T.	LHP	Florida International	FL	6-0	180	R/L	9/5/1998	Leyba
3	Halpin, Petey	OF	Mira Costa HS	CA	6-0	180	L/R	5/26/2002	Muniz
4	Tolentino, Milan	SS	Santa Margarita HS	CA	6-1	180	L/R	11/17/2001	Bamberger
5	Hickman, Mason	RHP	Vanderbilt	TN	6-6	230	R/R	12/23/1998	M Bradford
NDFA	Arias, Jaime	LHP	Fresno State	CA	6-0	200	L/L	1/22/1999	Lyle
NDFA	Donovan, Joe	С	Univ. of Michigan	MI	5-11	180	R/R	1/20/1999	Etchison
NDFA	Richardson, Alonso	INF	Helix High School	CA	5-11	160	R/R	10/7/2002	Bamberger
NDFA			Univ. of Hawaii	HI	6-5	230	R/R	5/9/1999	Bamberger
Bold	denotes signed play	ers							

TOP PROSPECTS

MLB.com 2021 Rankings

Top 20 Tribe Prospects Entering 2021

- Nolan Jones, 3B
- 2. Triston McKenzie, RHP
- 3. Tyler Freeman, SS
- 4. Bo Naylor, C
- George Valera, OF
- 6. Gabriel Arias, SS
- 7. Daniel Espino, RHP 8. Brayan Rocchio, SS
- 9. Aaron Bracho, 2B
- Ethan Hankins, RHP

- 11. Josh Wolf, RHP
- Lenny Torres, RHP
- 13. Carson Tucker, SS
- 14. Angel Martinez, INF
- 15. Gabriel Rodriguez, INF
- 16. Tanner Burns, RHP
- 17. Emmanuel Clasé, RHP
- 18. Owen Miller, INF
- 19. Carlos Vargas, RHP
- 20. Bobby Bradley, 1B

Baseball America Best Tools

Best Hitter for Average **Best Power Hitter** Best Strike-Zone Discipline Fastest Baserunner **Best Athlete**

Best Fastball Best Curveball Best Slider

Best Changeup **Best Control Best Defensive Catcher**

Best Defensive Infielder Best Infield Arm

Best Outfield Arm

Best Defensive Outfielder

Tyler Freeman **Bobby Bradley** Ernie Clement Quentin Holmes Will Benson Daniel Espino Triston McKenzie Kyle Nelson

Logan T. Allen Eli Morgan Bo Navlor

Bravan Rocchio Gabriel Arias Steven Kwan

Johnathan Rodríguez

Baseball America by League

International League: Oscar Mercado (#5), Bobby Bradley (#13)

Eastern League: Nolan Jones (#6)

Nolan Jones (#2), Tyler Freeman (#10) Carolina League: Tyler Freeman (#7), Will Benson (#20) Midwest League: New York-Penn League: Brayan Rocchio (#5), George Valera (#6),

Ethan Hankins (#9)

Arizona League: Aaron Bracho (#8), Jose Tena (#15)

Baseball America

- Triston McKenzie, RHP (#26 overall) 1.
- 2. Nolan Jones, 3B (#45 overall)
- 3. Andres Gimenez, SS
- Tyler Freeman, SS (#82 overall) 4.
- 5. Bo Naylor, C
- 6. George Valera, OF
- 7. Gabriel Arias, SS
- 8. Brayan Rocchio, SS
- 9. Daniel Espino, RHP
- 10. Ethan Hankins, RHP

Baseball Prospectus

- 1. George Valera, OF
- 2. Nolan Jones, 3B
- 3. Triston McKenzie. RHP
- 4. Gabriel Arias, SS
- 5. Daniel Espino, RHP
- 6. Bravan Rocchio, SS
- 7. Ethan Hankins, RHP
- 8. Tyler Freeman, SS/2B
- 9. Aaron Bracho, 2B
- 10. Carson Tucker, SS

MLB.com

- 1. Nolan Jones, 3B (#36)
- 2. Triston McKenzie, RHP(#51)
- 3. Tyler Freeman, SS (#98)
- 4. Bo Naylor, C
- 5. George Valera, OF
- 6. Gabriel Arias, SS
- 7. Daniel Espino, RHP
- 8.
- Brayan Rocchio, SS
- 9 Aaron Bracho, 2B
- Ethan Hankins, RHP

(Overall Top 100 MLB Rank)

TRIPLE-A COLUMBUS



ANDY TRACY Manager

Born: Dec. 11, 1973 in Bowling

Green, OF

Resides: Lewis Center, OH

Managerial/Coaching Highlights: Begins third season with the Tribe and first as Columbus' manager...served

as Columbus' hitting coach in 2019 and was at the Lake County Alternate Training Site in 2020 (was slated to manage Columbus in '20)...spent previous seven years as a coach in the Phillies organization...was the minor league hitting coordinator over six seasons (2013-18) and also held assistant field coordinator duties in 2014...joined the Phillies coaching staff in 2012 as manager of Class-A Williamsport.

Managerial/Coaching Career: 2012-Manager, Williamsport Crosscutters (Phillies); 2013-2018-Minor League Hitting Coordinator (Phillies); 2019-Hitting Coach, Columbus (CLE);

Playing Career: Played 16 professional seasons and in parts of five big league seasons with Montreal, Colorado and Philadelphia...career. 231 hitter with 13 home runs and 43 RBI in 149 games...played in 83 games as a rookie in 2000 with Montreal, hitting. 260 with 11 home runs and 32 RBI...career. 268 hitter in the minors and earned Eastern League MVP honors in 1999 with Harrisburg.

Personal/Miscellaneous: Married, wife's name is Tiffany...has two children, son Cooper and daughter Nola...graduated from Bowling Green State University.

MANAGERIAL CAREER

YEAR CLUB League(Level) W-L (.pct) POS

2012 Williamsport NY-Penn (Rookie) 30-46 (.395) 6



JASON ESPOSITO Hitting Coach

Born: July 19, 1990 in Bethany, CT Resides: Bethany, CT

Managerial/Coaching Highlights: Esposito begins his third season in the Cleveland Indians organization, his first with Columbus...served as

the hitting coach for the Lake County Captains in 2019...was a member of the coaching staff at the Lake County Alternate Training Site in 2020...made his professional coaching debut in 2018 as the hitting coach with Mahoning Valley...after completing a four-season minor league career in the Baltimore Orioles organization, Esposito served as Director of Operations for The Grind Baseball and Softball Training Facility.

Managerial/Coaching Career: 2018-Hitting Coach, Mahoning Valley Scrappers (Indians); 2019-Hitting Coach, Lake County Captains (Indians).

Playing Career: Drafted out of Amity Regional High School (CT) by Kansas City in the 7th round of the 2008 draft but opted to attend Vanderbilt University...drafted by Baltimore in the 2nd round of the 2011 draft and spent four seasons in the Orioles organization, reaching as high as Double-A Bowie in 2015... finished his playing career with a .230 average, 21 homers and 158 RBI in 397 games in the minor leagues.

Personal/Miscellaneous: Originally from Bethany, Connecticut... enjoys golf, fitness, travel and all things coffee and pizza.



RIGO BELTRÁN Pitching Coach

Born: Nov. 13, 1969 in Tijuana, Mex. **Resides**: Delray Beach, FL

Managerial/Coaching Highlights: Beltrán begins his third season as pitching coach for Columbus (spent 2020 at Alt. Training SIte) after one

season with Akron in the same role...was the pitching coach for Lynchburg from 2015-2017...served as pitching coach for Mexico in the 2017 World Baseball Classic...joined Cleveland organization after spending seven seasons as a coach in the Cincinnati farm system.

Managerial/Coaching Career: 2007-2008-Pitching Coach, GCL Reds (Reds); 2009-Pitching Coach, Carolina Mudcats (Reds); 2010-2013-Pitching Coach, Bakersfield Blaze (Reds); 2014-Pitching Coach, Lake County Captains (CLE); 2015-Pitching Coach, AZL CLE; 2015-2017-Pitching Coach, Lynchburg Hillcats (CLE); 2018-Pitching Coach, Rkron RubberDucks (CLE); 2019-Pitching Coach, Columbus Clippers (CLE).

Playing Career: Beltrán appeared in parts of five seasons with St. Louis (1997), New York-NL (1998-99), Colorado (1999-2000) and Montreal (2004), going 2-3 with a 4.40 ERA in 78 Major League games...began his 16-year professional career with the St. Louis organization after he was selected by the Cardinals in the 1991 draft.

Personal/Miscellaneous: Earned associate's degree from Mesa Junior College in San Diego, CA in 1989...attended the University of Wyoming from 1990-1991...Married, wife's name is Lauri...has four sons.



JT MAGUIRE Bench Coach

Born: March 1, 1986 in Baltimore, MD Resides: Phoenix. AZ

Managerial/Coaching Highlights: Entering his third season as a professional coach, coming to the Cleveland Indians organization after

two seasons as an assistant coach and recruiting coordinator at Lander University (S.C.)...was a member of the coaching staff at the Lake County Alternate Training Site in 2020...served as an assistant coach at Wofford College (S.C.) from 2015-2016 and at Hartford Community College (Md.) from 2013-2014.

Managerial/Coaching Career: 2013-2014-Assistant Coach, Hartford Community College (Md.); 2015-2016-Assistant Coach, Wofford College (S.C.); 2017-2018-Assistant Coach/Recruiting Coordinator, Lander University (S.C.); 2019-Bench Coach, AZL Indians 1 (Indians)

Playing Career: Began his collegiate playing career at Delaware Tech Community College before playing his final two seasons at St. Andrews Presbyterian College (N.C.).

Personal/Miscellaneous: Originally from Jarrettsville, Maryland...played baseball collegiately at Delaware Tech Community College and St. Andrews College...enjoys camping, hunting and hiking.

DOUBLE-A AKRON



ROUGLAS ODOR Manager

Born: Jan. 26, 1968 in Maracaibo, VZ Resides: Winter Haven, FL

Managerial/Coaching Highlights: 34th season overall in the Indians organization as a player, manager or coordinator...enters his third season as

manager of the RubberDucks after spending 2018 as manager of Class-A Lynchburg...led the Hillcats to the Carolina League playoffs with a 71-66 record in 2018...marks his fifth managerial post and first since leading the GCL Indians (Rookie) in 2007 and 2008...spent 10 seasons as a manager in the Indians Player Development System from 1999-2008.

Managerial/Coaching Career (all CLE): 1998-2001-Venezuelan Field Coordinator; 1999-2000-Manager, VSL; 2001-2004-Manager, Burlington; 2005-2006-Manager, Mahoning Valley; 2007-2008-Manager, GCL; 2009-2010-Hitting Coach, Kinston; 2011-2012-Hitting Coach, Akron; 2013-Hitting Coach, Carolina; 2014-Hitting Coach, Akron; 2015-2017-Hitting Coach, Columbus; 2018-Manager, Lynchburg; 2019-Manager, Akron.

Playing Career: Played six seasons in the Indians minor league system, making it to the Double-A level with the Canton-Akron Indians before his playing days concluded...named to the Carolina League All-Star team in 1990...was a 32nd round selection by the Indians in the 1988 draft out of the University of New Orleans.

Personal/Miscellaneous: Married, wife's name is Milagros...has three sons, Rouglas O.A., Rouglas O.Z. and Roberto O... Uncle of Texas INF Rougned Odor.

MANAGERIAL CAREER

YEAR	CLUB	League(Level)	W-L (.pct)	POS
2018	Lynchburg	Carolina (Adv.A)	71-66 (.518)	5th/1st
2019	Akron	Eastern (AA)	61-79 (.436)	3rd/6th
TOT	1999-2019		422-442 (.488))



MIKE MERGENTHALER Bench Coach

Born: Jan. 6, 1989 in Thiells, NY Resides: Redding, CT

Managerial/Coaching Highlights: Mergenthaler enters his fitth year with the Indians and first as hitting

coach with Akron...spent 2019 season as bench coach with Lynchburg and previous two seasons as hitting coach with DSL Indians/Brewers.

Managerial/Coaching Career: 2017-2018-Hitting Coach, DSL Indians/Brewers; 2019-Bench Coach, Lynchburg (Indians)

Playing Career: Selected by the San Francisco Giants in the 32nd round of the 2011 draft...the outfielder played two seasons in the minors, hitting .252 in 102 career games...played four years at University of Richmond.

Personal/Miscellaneous: Played baseball at the University of Richmond...enjoys playing golf..



OWEN DEW Pitching Coach

Born: Sept. 26, 1988 in Tallahassee, FL Resides: Tallahassee. FL

Managerial/Coaching Highlights: Returns for his fifth season in the Indians organization, joining Lynchburg after spending 2019 as the pitching coach in

Lake County and 2018 in the same role with the AZL club...served as pitching coach for Mahoning Valley in 2017.

Managerial/Coaching Career: 2017-Pitching Coach, Mahoning Valley Scrappers (Indians); 2018-Pitching Coach, AZL Indians 2 (Indians); 2019-Pitching Coach, Lake County (Indians).

Playing Career: The right-handed pitcher was initially drafted by Los Angeles-AL in the 33rd round of the 2009 draft out of Seminole Community College but opted to play another collegiate season for the University of Central Florida...was drafted in the 21st round by Cleveland in the 2010 draft...spent 2010-2013 in the Indians organization, logging 58 appearances and 152.1 innings in parts of three professional seasons...was named a New York-Penn League All-Star with Mahoning Valley in 2010 but his professional career was cut short by a right elbow injury in 2012.

Personal/Miscellaneous: Attended Lincoln High School in Tallahassee, Fla. before completing a Communications degree at the University of Central Florida...coached at Seminole State College (FL) for three seasons before rejoining the Indians on the Player Development side.



JUNIOR BETANÇES **Hitting Coach**

Born: May 26, 1973 in La Vega, DR Resides: Perth Amboy, NJ

Managerial/Coaching Highlights: Betances enters his first season as Hitting Coach for AA Akron, his 24th in the Indians organization as a player,

coach or executive... spent 2018 and 2019 as the AZL Indians 2 hitting coach...coached for Lake County in 2016 and 2017... spent 2011-2015 as the hitting coach of the AZL Indians...spent two seasons as the Director of the Indians' Dominican Academy from 2009-10...began his post-playing career as a coach with the Indians DSL team in 2000.

Managerial/Coaching Career (all CLE): 2000-2001-Coach, DSL Indians; 2002-2005-Manager, DSL Indians; 2006-Administrator, Dominican Republic; 2007-2008-Director, Dominican Operations; 2009-2010-Director, Dominican Academy; 2011-2015-Hitting Coach, AZL Indians; 2016-Hitting Coach, Lake County; 2017-Bench Coach, Lake County; 2018, 2019-Hitting Coach, AZL Indians 2.

Playing Career: Originally signed as a non-drafted free agent in 1991 by Milwaukee...spent six seasons in the Brewers organization before being obtained by Cleveland in the 1996 Rule 5 draft...advanced as high as the Double-A level...owned a career average of .290 over nine minor league seasons.

Personal/Miscellaneous: Married, wife's name is Dilcia...has three sons (Mike, Angel and Christopher) and one daughter (Paula).

ADVANCED-A LAKE COUNTY



GREG DICENZO Manager

Born: Oct. 25, 1975 in Duxbury, MA Resides: Hopkinton. MA

Managerial/Coaching Highlights: DiCenzo joined the system to manage Class-A Lake County in 2020, having spent the last 12 years as the Head

Baseball Coach of Holy Cross. The Crusaders went 137-109 in Patriot League regular season play during DiCenzo's tenure, posted 20-win seasons in 10 of his 12 years and captured the first Patriot League Championship in program history in 2017.

Managerial/Coaching Career: 2002-2005-Assistant Coach, Falmouth Commodores (Cape Cod League); 2003-2007-Pitching Coach, Northeastern University; 2008-2019-Head Coach, Holy Cross University

Playing Career: Played four years of baseball, one year of soccer, and four years as the kicker and punter for St. Lawrence University. DiCenzo earned All-Conference honors four times as a member of the football team.

Personal/Miscellaneous: Married, Klio...has a daughter, Nikoletta



KEVIN ERMINIO Pitching Coach

Born: December 1, 1967 in Bronx, NY Resides: Atlanta. GA

Managerial/Coaching Highlights: Erminio enters his second season with the Indians organization after spending the 13 seasons as a coach

with Kennesaw State University (2007-2019)...Under his guidance, the Owls had 21 pitchers selected in the MLB draft. His career was highlighted in 2014, leading the pitching staff to a combined 3.50 ERA and saw KSU take its first ever A-Sun Championship as well as the NCAA Division I Tallahassee Regional.

Managerial/Coaching Career: 1992-1995-Assistant Coach, Tusculum College (TN): 1999-2000-Pitching Coach, Berry College (GA); 2001-2005-Pitching Coach, Middle Tennessee State University (TN); 2006-Pitching Coach, Miami University (OH); 2007-2019-Pitching Coach, Kennesaw State University

Playing Career: Erminio was an all-conference shortstop at Tusculum College and graduted in 1991.

Personal/Miscellaneous: He has two sons, Ryan, a freshman at Clemson University, and Jack, who lives in St. Charles, IL.



JORDAN SMITH Bench Coach

Born: July 5, 1990 in Willmar, MN Resides: Willmar, MN

Managerial/Coaching Highlights: Smith is set to begin his third season as a coach in the Cleveland Indians

system...served as the bench coach for Low-A Lake County in 2019 following a seven-year professional career, including six with the Indians organization.

Managerial/Coaching Career: 2019- Bench Coach, Lake County Captains (Indians).

Playing Career: Drafted by Cleveland in the 9th round of the 2011 draft out of St. Cloud State University, where he was named an All-American in each of his two seasons with the Huskies (2010, 2011) and was selected as the NSIC Player of the Year in 2011...spent 2011-17 in the Indians organization, reaching Triple-A in 2016 and 2017...played the 2018 season with St. Paul and Sioux Falls of the independent American Association.

Personal/Miscellaneous: Played collegiately at St. Cloud State University from 2010-2011...named NSIC Player of the Year in 2011...Married, wife's name is Ashley...children, Talonand Laney... enjoys family time, fishing and distance running..



GRANT FINK Hitting Coach

Born: Dec. 14, 1990 in St. Joseph, MO Resides: Spokane, WA

Managerial/Coaching Highlights: Finkentershis first season as a hitting coach in the Indians organization (fifth overall)...served as a bench

coach for three seasons, with Mahoning Valley in 2017 and 2019 and Lynchburg in 2018.

Managerial/Coaching Career: 2017-Bench Coach, Mahoning Valley Scrappers (Indians); 2018-Bench Coach, Lynchburg Hillcats (Indians); 2019-Bench Coach, Mahoning Valley Scrappers (Indians).

Playing Career: Selected by the Indians in the 23rd round of the 2013 draft... spent three seasons in the Indians farm system...hit 13 home runs and drove in 60 runs with Lake County in 2014... played for Washington in the independent Frontier League before transitioning to coaching.

Personal/Miscellaneous: Played baseball at Missouri Western State University where he was a finalist for the 2013 Tino Martinez Award, which recognizes the most outstanding player in Division II.

LOW-A LYNCHBURG



DENNIS MALAVE Manager

Born: January 6, 1980 in Caracas, VZ Resides: Goodyear, AZ

Managerial/Coaching Highlights: Malavé enters his 17th season in the Cleveland Indians organization and second as a manager, after spending

2019 in the same role for Short-A Mahoning Valley...began his coaching career with rookie level Burlington in 2005 and rookie level GCL Indians in 2006 before serving as Major League bullpen catcher with the Indians from 2007-08.

Managerial/Coaching Career (all CLE): 2005-Coach. Burlington; 2006-Coach, GCL Indians; 2007-2008-Bullpen Catcher, Cleveland; 2009-Coach, AZL Indians; 2010-Coach, Mahoning Valley; 2011-2017-Hitting Coach, AZL Indians; 2018-Bench Coach, Akron; 2019-Manager, Mahoning Valley.

Playing Career: Originally signed by the Indians into the club's Venezuelan Academy in May 1997...spent parts of eight seasons in the Indians organization from 1997-2004, reaching as high as Double-A Akron in 2001...career was curtailed by a nagging wrist injury...concluded his minor league career with an average of .255 with 22 HR and 164 RBI in 472 games.

Personal/Miscellaneous: Married, wife's name is Carolina...has a daughter, Josuannis, and two sons, Josue and Joseph.

MANAGERIAL CAREER

YEAR CLUB League(Level) W-L (.pct) POS 2019 Mahoning Valley NY-Penn (Rookie) 37-39 (.487)



JUAN DE LA CRUZ Bench Coach

Born: August 5, 1993 in La Guaira, VZ Resides: Goodyear, AZ

Managerial/Coaching Highlights: Begins his fourth season in the Indians organization after spending

2019 as the bench coach for Double-A Akron and 2018 as the hitting coach for the AZL Indians 1 team.

Managerial/Coaching Career: 2018-Hitting Coach, AZL Indians 1 (Indians); 2019-Hitting Coach, AZL Indians 1 (Indians).

Playing Career: Originally signed by the Indians in 2009, played in the Indians minor league system for eight seasons... spent his first three seasons with DSL Indians and made it as far up as Double-A Akron in 2017...in eight seasons, hit .216 in 281 games with 90 RBI and 73 runs scored.

Personal/Miscellaneous: Attended Lincoln High School in Tallahassee, Fla. before completing a Communications degree.



TONY ARNOLD Pitching Coach

Born: May 3, 1959 in El Paso, TX Resides: Aledo, TX

Managerial/Coaching Highlights: 2021 marks Arnold's 29th consecutive season as a pitching coach in the CLE

organization since first assuming

the role in 1993...helped guide staffs to league titles on three occasions, most recently with Akron in 2012 and 2016... originally began coaching career with the Los Angeles Dodgers organization in 1990.

Managerial/CoachingCareer: 1990-1992-PitchingCoach, Yakima Bears (Dodgers); 1993-1994-Watertown (CLE); 1995-Kinston (CLE); 1996-1999-Akron (CLE); 2000-2002-Burlington (CLE); 2003-2004-Lake County (CLE); 2005-Mahoning Valley Scrappers (CLE); 2006-Burlington (CLE); 2007-Kinston (CLE); 2008-Akron (CLE); 2009-Lake County (CLE); 2010-Kinston (CLE); 2011-2012-Akron (CLE); 2013-2014-Columbus (CLE); 2015-Lynchburg (CLE); 2016-2017-Akron (CLE); 2018-Lynchburg (CLE); 2019-Akron (CLE).

Playing Career: Played professionally for 10 seasons in the Baltimore Orioles and Los Angeles Dodgers organizations... made his major league debut with the Orioles in 1986, appearing in 11 games...also made 27 appearances for Baltimore in 1987, his only other year in the majors.

Personal/Miscellaneous: Married, wife's name is Sara...has three children, Devin, Caroline and Avery...graduated from the University of Texas with a degree in Physical Education in 1981... was an NCAA All-American in 1981.



CHRIS SMITH Hitting Coach

Born: April 29, 1991 in Decatur, GA Resides: Tampa, FL

Managerial/Coaching Highlights: Begins his third season as a professional coach...Smith came to the Tribe from Hillsborough Community College (FL)...

served as an assistant coach at St. Petersburg College (FL) from 2016-18 before joining the Pittsburgh Pirates as an minor league operations intern...began his coaching career as an assistant coach at the College of Central Florida from 2015-2016.

Managerial/Coaching Career: 2015-16-Assistant Coach, College of Central Florida: Manager, North Jersey Eagles (Atlantic Collegiate Baseball League): 2017 - Assistant Coach, Wisconsin Woodchucks (Northwoods League); 2016-18 - Assistant Coach, St. Petersburg College (FL): 2018- Minor League Operations Intern. Pittsburgh Pirates: Assistant Coach, Hillsborough Community College (FL).

Playing Career: Began his collegiate career at Ellsworth Community College (IA) before spending three seasons at Wagner College (NY). earning All-Northeast Conference honors as a junior and senior.

Personal/Miscellaneous: Has a girlfriend, Courtney...enjoys golfing and reading in his spare time.

ARIZONA SUMMER LEAGUE/GOODYEAR



JERRY OWENS Manager

Born: Feb. 16, 1981 in Hollywood, CA **Resides**: Phoenix, AZ

Managerial/Coaching Highlights: Owens begins his fourth season as manager of the AZL Indians...made his professional coaching debut in

2017 with Triple-A Columbus (Indians).

Managerial/Coaching Career: 2017-Coach, Columbus Clippers (Indians); 2018, 2019-Manager, AZL Indians 2 (Indians).

Playing Career: Drafted by the Montreal Expos in the 2nd round of the 2003 draft...spent seven seasons as an outfielder in the Montreal, Seattle and Chicago-AL organizations...appeared in parts of four seasons at the Major League level for the White Sox (2006-2009)...batted .262 (103-for-393) with 1 HR, 18 RBI and 36 steals in 129 Major League games...returned to baseball in 2013 after a four-year absence due to shoulder surgery, playing in the independent Atlantic League...retired from baseball after the 2016 campaign following four seasons in the Mexican League.

Personal/Miscellaneous: Married...has two daughters, Maya and Olivia...originally attended UCLA to play football before switching to baseball.

MANAGERIAL CAREER

YEAR	CLUB	League(Level)	W-L (.pct)	POS
2018	AZL 2	Arizona (Rookie)	32-24 (.571)	2nd
2019	AZL Red	Arizona (Rookie)	27-29 (.482)	5th



MIKE STEELE Pitching Coach

Born: Aug. 22, 1978 in Mt. Pleasant, MI Resides: Phoenix. AZ

Managerial/Coaching Highlights: Steele enters his first season as the pitching coach for AZL Indians after spending at stint at Wichita State

University...spent seven seasons in the Pittsburgh Pirates organization, including six as a pitching coach in the minor leagues...began his coaching career as the pitching coach at Michigan State University from 2006-2007.

Managerial/Coaching Career: 2006-2007-Pitching Coach, Michigan State; 2008-Pitching Coach, Lynchburg (Pirates); 2009-2010-Pitching Coach, State College (Pirates); 2011-2012-Pitching Coach, Bradenton (Pirates); 2013-Pitching Coach, Jamestown (Pirates); 2014-Area Scout (Pirates); 2015-2016-Pitching Coach, Long Beach State; 2017-18-Pitching Coach, Wichita State; 2019-Pitching Coach, AZL Red (CLE).

Playing Career: Played collegiately at St. Clair County Community College (MI), Grand Rapids Community College (MI) and Central Michigan University...drafted in the 29th round of the 2000 draft by the Detroit Tigers...retired following the 2005 season after pitching five seasons in the Tigers and Mariners organizations.

Personal/Miscellaneous: Married, wife's name is Lydia... has four children, Maggie Grace (13), Caleb (11), Merritt (8) and Cullen (1).



JORDAN BECKER Hitting Coach

Born: Oct. 31, 1990 in Prescott, AZ **Resides:** Glendale, AZ

Managerial/Coaching Highlights: Will begin his third season in professional baseball as the hitting

coach for the AZL rookie club...joined the Cleveland Indians organization after two seasons (2017-18) as the first base coach at New Mexico State University, helping the Aggies to an NCAA Regional appearance in 2018...spent 2016 as an assistant coach at Riverside Community College (Calif.) and was an assistant varsity coach at Cajon High School in San Bernardino, CA from 2011-2015...served as co-head coach of the Corona Adrenaline College Summer Baseball team in 2016.

Managerial/Coaching Career: 2011-2015-Assistant Coach, Cajon (Calif.) High School; 2016-Assistant Coach, Riverside Community College (Calif.); 2017-2018-First Base Coach, New Mexico State University; 2019-Hitting Coach, AZL Indians Red (Indians).

Personal/Miscellaneous: Married, wife's name is Jaqueline... brother, Branden Becker, plays in the Baltimore Orioles organization.



CRAIG MASSONI Hitting Coach

Born: Oct. 29, 1991 in Danville, CA Resides: Danville, CA

Managerial/Coaching Highlights: Massoni enters his second season coaching in professional baseball...

spent 2019 as a Volunteer Assistant Coach at Missouri State and 2017 in the same role at Austin Peay State.

Managerial/Coaching Career: 2017-Volunteer Assistant, Arkansas State University (AR), 2017-Infield and Hitting Coach, Arkansas State University (AR), 2018-Hitting Coach, Arkansas State University (AR), 2019-Hitting Coach, Missouri State University (MO).

Playing Career: Selected by the San Francisco Giants in the 33rd round of the 2013 draft...played two seasons in the minors, hitting .258 in 102 career games...spent three seasons playing for Lake Erie, Gateway and Southern Illinois in the Independent Frontier League, hitting .239 in 231 games...played two seasons at Chabot College in Hayward, CA and one season at Austin Peay State...was named Ohio Valley Conference Player of the Year after hitting .385 with 16 home runs and 68 RBI in 2013.

Personal/Miscellaneous: Enjoys golf in his free time.

ARIZONA SUMMER LEAGUE



KYLE LINDQUIST Bench Coach

Born: April 18, 1990 in Columbus, OH Resides: Goodyear, AZ

Managerial/Coaching Highlights: Lindquist enters his second season as a coach in the Indians organization... joined the Indians from Davidson

College where he was a Volunteer Assistant Coach in 2019... prior to Davidson, spent five seasons (2014-18) as an Assistant Coach at Denison University.

Playing Career: The right-handed pitcher played four seasons at Marietta College (Ohio) and was a three-time All-OAC selection and a 2012 All-American...led Marietta to back-to-back National Championships in 2011 and 2012...went 2-3 with a 3.36 ERA over 43 appearances in two professional seasons.

Personal/Miscellaneous: Attended Worthington Kilbourne High School in Columbus, Ohio

DOMINICAN SUMMER LEAGUE



JESUS TAVÉREZ Manager DSL 1

Born: Mar 25, 1971 in Santo Domingo, DR Resides: Santo Domingo, DR

Managerial/Coaching Highlights: Begins his 8th season in the Indians

organization with the club's Dominican Summer League team, his third as manager after spending the past six seasons as an outfield coach...began his coaching career in 2007 with the San Francisco Giants organization, serving as a manager of the DSL Giants from 2007-2012... Led the DSL Giants to a 274-145 record, including two league championships, three championship series appearances and four division titles...Owns a career DSL managerial record of 300-186 (.617) over seven seasons.

Managerial/Coaching Career: 2007-2012-Manager, DSL Giants (Giants); 2014-2018-Outfield Coach, DSL Indians (Indians): 2019-Manager, DSL Indians (Indians)

Playing Career: Signed as a non-drafted free agent by the Seattle Mariners in 1989 and was drafted by the Florida Marlins with the 26th pick in the 1992 expansion draft...played parts of five seasons in the Major Leagues with the Florida Marlins, Boston Red Sox and Baltimore Orioles, hitting .239 with three home runs and 33 RBI over 228 games...concluded his career in the Korean Baseball Association in 2000 and 2001.

Personal/Miscellaneous: Married, wife's name is Maribel... has two children, Jesus Jr. and Altagracia Maribel.



OMIR SANTOS Manager DSL 2

Born: April 29, 1981 in Bayamon, PR Resides: Kissimmee, FL

Managerial/Coaching Highlights: Begins his first official season as manager for the DSL Indians (was slated to guide the 2020 club)...

made his professional coaching debut with Triple-A Columbus (Indians) in 2016 before serving as bench coach for Double-A Akron (Indians) in 2017.

Managerial/Coaching Career: 2016-Coach, Columbus Clippers (Indians); 2017-Bench Coach, Akron RubberDucks (Indians); 2018-2019-Bench Coach, Mahoning Valley Scrappers (Indians).

Playing Career: Drafted by the New York Yankees in the 21st round of the 2001 draft...Enjoyed a 12-year professional career as a catcher, including 122 games at the Major League level over five seasons...played for the Baltimore Orioles (2008), New York Mets (2009), Detroit Tigers (2011-12) and Cleveland Indians (2013)...batted .248 (80-for-322) with 7 HR and 41 RBI in 122 Major League games...appeared in one game for the Tribe and 62 games for Triple-A Columbus in 2013 ... retired after spending the 2014 season with Triple-A Indianapolis (Pittsburgh).

Personal/Miscellaneous: Married, wife's name is Delitza...has a son, Omir...attended East Central Junior College in Missouri.

AGUILAR, Daniel OF HEIGHT: 5-8 BATS: I BORN: September 16, 2000 in Turbaco, Colombia WEIGHT: 188 THROWS: L RESIDES: Turbaco, Colombia OBTAINED: Non-Drafted Free Agent (10/9/17) YEAR CLUB RBI SH SF HRP SO SB ORP AVG G R н 3B HR RR CS SLG OPS Ε AB 36 36 42 127 27 6 0 3 8 378 411 789 5 2018 DSL Cleveland 283 3 2 28 7 2019 DSL Cleveland 305 20 59 11 18 5 1 5 n 1 9 11 5 n 475 400 .875 3 Minor Lge. Totals 290 62 186 38 54 11 4 1 17 3 3 2 37 47 13 7 409 408 .816 8 AIKEN, Brady LHP BATS: L HEIGHT: 6-4 BORN: August 16, 1996 in Cardiff by the Sea, CA RESIDES: Cardiff by the Sea, CA WEIGHT: 224 THROWS: L SIGNED BY: Mike Soper OBTAINED: 1st Round Selection (17th overall) by Cleveland in 2015 MLB Draft SCHOOL: IMG Academy (FL)/ Cathedral Catholic HS (SD, CA) CAREER HIGHLIGHTS: Enrolled at the IMG Academy in 2015 and made one appearance before undergoing "Tommy John" surgery on March 26... selected by the Houston Astros with the 1st overall pick in the 2014 Draft but did not sign...was the fifth LHP to be selected No. 1 overall and the first since David Price (Tampa Bay) in 2007. YEAR CLUB W-I ERA G GS CG SHO SV IΡ R ER HR HB BB SO WP BK AVG SLG OBP 2016 221 Mahoning Valley 2-1 4.43 5 5 0 0 20 11 3 8 22 2 0 233 419 299 AZL Cleveland 0-4 7.13 9 8 0 0 0 24.0 32 35 0 .308 .423 .385 26 19 1 0 13 1 2017 *27 0 0 132.0 134 70 *101 .277 .409 .404 5-#13 4 77 27 n 83 12 6 89 13 1 Lake County 2018 DID NOT PLAY 2019 Lake County 40.50 2 0 0 0 0.2 3 3 0 0 6 1 2 0 .333 .667 .778 Minor Lge. Totals 7-18 5.18 43 40 0 0 0 179.0 187 124 103 7 128 147 18 1 .276 .414 .393 16 RHP ALDEANO, Austin HEIGHT: 6-1 BATS: R BORN: June 6, 2004 in Panama City, Panama WEIGHT: 180 THROWS: R RESIDES: Panama City, Panama OBTAINED: Non-Drafted Free Agent (1/15/21) ALDUEY, Fran INF BORN: January 7, 2004 in San Pedro de Macoris, DR HEIGHT: 5-7 BATS: S WEIGHT: 140 THROWS: R RESIDES: San Pedro de Macoris, DR OBTAINED: Non-Drafted Free Agent (1/15/21) ALFONSECA, Pedro OF HEIGHT: 6-0 BATS: R BORN: September 4, 1997 in Santo Domingo, DR WEIGHT: 186 THROWS: R RESIDES: Overland Park, KS SIGNED BY: Pete Loizzo OBTAINED: 17th Round Selection by Cleveland in 2017 MLB Draft SCHOOL: Black Hawk CC (IL) YEAR CLUB AVG G R 2B 3B HR RBI SH SF HBP BB SO SB CS SLG OBP OPS Ε 2 .250 750 2017 AZL Cleveland 250 2 8 1 Λ 0 0 3 1 .500 0 AZL Cleveland Blue .216 28 24 3 3 2 0 0 6 7 7 .351 .298 .650 2 2018 111 14 35 31 1 AZL Cleveland Blue 20 24 27 7 0 5 17 0 4 29 9 .357 .908 4 303 89 1 4 1 551 .143 22 70 10 0 0 2 9 0 6 23 4 .229 .241 469 2

9 ALLEN, Logan T. LHP

40 1 1 13 17 90 21 3 .388 .301 .689

1

3

HEIGHT: 6-0 BATS: R BORN: Sept. 5, 1998 in Altamonte Springs, FL

WFIGHT: 200 THROWS: I RESIDES: Deltona, FL

Mahoning Valley

Minor Lge. Totals

.227

75 278 61 63 10 4

SIGNED BY: Jhonathan Leyba OBTAINED: 2nd Round Selection (56th overall) by Cleveland in 2020 MLB Draft SCHOOL: Florida International

CAREER HIGHLIGHTS: Enters 2021 as the No. 25 prospect in Cleveland's Farm System (MLB.com)...Named 2020 Conference-USA Preseason Pitcher of the Year and was named Preseason All-American by multiple outlets....Member of the 2019 collegiate national Team USA.

8

ALMANZAR, Po	edro																			F	RHP
HEIGHT: 5-10 WEIGHT: 165		ATS: R IROWS	S: R		R	ESIDI	ES: F	ember antino	o, Doi	ninic	an I	Repul	blic			publi	ic				
					0	BTAII	NED:	Non-	Draft	ed Fi	ree /	Agent	(10/	30/19)						
ALMONTE, Lui	s																			F	RHP
HEIGHT: 5-11 WEIGHT: 185		ATS: L IROWS	S: L		R	ESIDI	ES: V	19, 19 'illa Al Non-	tagra	cia, I	Dom	ninica	n Re	publi		Repu	ıblic				
YEAR CLUB	W-L	ERA	A G	GS	CG	SHO	sv	IF	•	Н	R	ER	HR	нв	ВВ	sc	w	Р ВК	AVG	SLG	ОВР
2019 DSL Cleveland	0-1	3.60	14	0	0	-	1	25.	.0	21	14	10	1	3	15	25	6	1	.233	.311	.358
ALVAREZ, Man	uel																			F	RHP
HEIGHT: 6-3 WEIGHT: 226		ATS: R HROWS	S: R		R	ESIDI	ES: B	tembe lonao, Non-l	DR						DR						
YEAR CLUB	W-L	ERA	A G	GS		SHO		IF		Н	R	ER	`	нв	ВВ	sc	w	Р ВК	AVG	SLG	ОВР
2018 Lake County	1-2	10.97		0	0	0	0	10.		14	15	13	1	1	7	10		2		.548	
Mahoning Valley	1-0	2.28		0	0	0	5	27.		14	10	7	1	3	18	26	5	0		.194	
2019 Lake County	4-1	2.90		0	0	0	9	40.		30	22	13	3	1	28	47		0		.299	
Lynchburg Minor Lge. Totals	1-0 7-3	6.00 4.13		0 0	0 0	0 0	0 14	15. 93 .		15 73	10 57	10 43	5	5	12 65	20 103	6 31	<u>0</u>		.386 .316	.345
AMDITIS, Mike																					
HEIGHT: 5-10	R	ATS: R			B	OBN.	Διια	ust 14	100	7 in P	lora	Pato	n Fl								·
WEIGHT: 190 SIGNED BY: Jhona SCHOOL: Universi	Th than Ley	IROWS			R	ESIDI	ES: N	liami, 21st F	FL						d in 2	019 N	ИLВ	Draft			
YEAR CLUB	AVG	. ,	AB	R	Н	2B	3B	HR	RBI	SH	SF	НВР	RR	so	S	R	cs	SLG	OBP	OPS	Е
2019 AZL Cleveland Blu		36	115	21	29	10	1	1	15	0	1	1	20	25		0	1	.383	.365	.748	
ANDRADE, Ler	nvin																				INF
HEIGHT: 5-7		ATS: S			В	ODN.	Man	- L- 24	2004	: D.		V	7								1111
WEIGHT: 140		HROWS	S: R		R	ESIDI	ES: B	ch 21, lobure Non-l	es, VZ					/21)							
ANTUNEZ, Wui	lfredo																				OF
HEIGHT: 6-0	В	ATS: L			В	ORN:	May	16, 20	02 in	Rio '	Tuca	ani, V	Z								
WEIGHT: 157	TH	IROWS	S: R					an Jo Signe						tract	(4/25	/19)					
YEAR CLUB	AVG	G	AB	R	Н	2B	3B	HR	RBI	SH	SF	HBP	ВВ	SO	S	В	CS	SLG	OBP	OPS	Е
2019 DSL Cleveland	.261	15	46	3	12	4	2	0	8	0	0	2	5	10		2	0	.435	.358	.793	1
ARANGUREN,	Nelson	1																			C
HEIGHT: 6-0		ATS: R						ust 26			Arau	re, VZ	Z								
WEIGHT: 211	TH	ROWS	S: R					carig Signe			nor l	eagu	e con	tract	(9/3/	19)					
ÁRIAS, Skylar																				I	ΗР
HEIGHT: 6-2	В	ATS: L			В	ORN:	June	e 30, 1	997 iı	ı Jac	kso	nville	. FL								
WEIGHT: 168 SIGNED BY: David SCHOOL: Tallahas	TH Compton	HROWS	S: L		R	ESIDI	ES: 0	range	Park	, FL				velan	d in 2	2016	MLB	Draft			
YEAR CLUB	W-L	ERA	G	GS	CG	SHO	sv	IF	•	Н	R	ER	HR	НВ	ВВ	SC	w	Р ВК		SLG	
2016 AZL Cleveland	1-1	3.72		0	0	0	0	19.		18	11	8	0	1	3	20	3	1		.390	
2017 AZL Cleveland 2018 Lake County	0-0 0-1	1.23 4.63		0	0	0	0 1	7. 23.	.1 .1	2 24	2 14	1 12	1	0	4 15	14 33		0		.208 .367	
Mahoning Valley	0-0	1.64		0	0	0	0	11.		10	2	2	0	1	2	18		0		.357	
2019 Lake County	4-1	1.79		1	0	0	3	60.		35	12	12	1	17	30	71		1		.223	
Lynchburg Minor Lge. Totals	0-0 5-3	1.42 2.54		0 1	0 0	0 0	0 4	6. 127.		3 92	42	36	<u>0</u>	<u>0</u>	2 56	10	0 11	<u>0</u>		.143	
willor Lye. rotals	J-3	2.54	- 11	Т	U	U	4	12/.		32	42	30	3	22	90	100	11	2	.202	.201	.510

ÁRIAS-BAUTISTA, Jaime LHP

HEIGHT: 5-11 BATS: R BORN: January 21, 1999 in Woodland, CA

WEIGHT: 190 THROWS: L RESIDES: Woodland, CA

SCHOOL: Fresno State OBTAINED: Signed to a minor league contract (6/17/20)

ARTILES, Reny RHP

HEIGHT: 6-0 BATS: R BORN: January 17, 2002 in Montecristi, DR WEIGHT: 184 THROWS: R RESIDES: Montecristi, DR

WEIGHT: 184 THROWS: R RESIDES: Montecristi, DR
OBTAINED: Non-Drafted Free Agent (11/1/18)

YEAR CLUB W-L **ERA** G GS CG SHO SV HR HB BB SO WP BK AVG SLG OBP 2019 4 82 91 DSL Cleveland 0-0 6 0 0 0 12 5 5 1 0 6 3 4 0 .353 .500 .439 DSL Co-Op 0-0 6.98 10 0 0 0 19.1 25 19 15 12 20 0 .309 .469 .392 Minor Lge. Totals 0-0 6.28 16 0 0 0 1 28.2 37 24 20 3 1 18 23 5 0 .322 .478 .406

BÁEZ, Jose INF

HEIGHT: 6-0 BATS: S BORN: August 30, 2002 in Bani, DR

WEIGHT: 158 THROWS: R RESIDES: Bani, DR

OBTAINED: Non-Drafted Free Agent (8/31/18)

CAREER HIGHLIGHTS: Younger brother of Cleveland infielder José Ramírez.

OBP RBI SH SF HBP BB Ε YEAR CLUB AVG G AΒ R 2B 3B HR SO SB CS SLG OPS DSL Cleveland .267 5 3 4 0 0 3 0 5 4 .267 .429 .695 DSL Co-Op .227 37 5 1 0 9 0 3 2 .270 .339 .608 10 50 163 18 4 24 42 .230 55 178 21 41 5 0 2 29 46 3 2 .270 .348 .618 20 Minor Lge. Totals 1 12 0 4

BARTLETT, Will 1B/OF

HEIGHT: 6-2 BATS: R BORN: February 2, 2001 in Palo Alto, CA WEIGHT: 221 THROWS: R RESIDES: Bradenton, FL

SIGNED BY: Steffan Sequi OBTAINED: 9th Round Selection by Cleveland in 2019 MLB Draft

SCHOOL: IMG Academy (FL)

CAREER HIGHLIGHTS: 2019- Led AZL Cleveland Red in batting average (.268), on-base percentage (.386), slugging percentage (.379), doubles (12), walks (29), and extra-base hits (14).

YEAR CLUB G ΑB R Н 2B 3B HR RBI SH SF HBP BB OBP OPS SO SB CS SLG Ε 21 2019 AZL Cleveland Red .268 44 153 41 12 1 1 18 0 1 1 29 48 2 0 .379 .386 .765 3

BATISTA, Dahan RHP

HEIGHT: 6-1 BATS: R BORN: March 15, 2000 in Cartagena, Colombia
WEIGHT: 182 THROWS: R RESIDES: Cartagena, Colombia
OBTAINED: Non-Drafted Free Agent (2/20/19)

YEAR CLUB W-I **ERA** GS CG SHO SV ΙP R FR HR HR SO WP BK AVG SLG OBP G н BB DSL Cleveland 5.87 4 7.2 8 6 5 4 5 .258 .355 .368 5.32 23.2 .383 DSL Co-Op 1-4 14 n 29 18 14 5 16 9 0 .309 .457 Minor Lge. Totals 1-4 5.46 18 n 0 1 31.1 37 24 19 1 11 23 14 0 .296 .432 .379

BENJAMIN, Juan INF

HEIGHT: 5-10 BATS: S BORN: April 25, 2003 in Santiago, DR

WEIGHT: 163 THROWS: R RESIDES: Santiago, DR

OBTAINED: Non-Drafted Free Agent (7/2/19)

BENSON, Will OF

HEIGHT: 6-5 BATS: L BORN: June 16, 1998 in Atlanta, GA

THROWS: L WEIGHT: 225 RESIDES: Atlanta, GA

SIGNED BY: CT Bradford SCHOOL: Westminster Schools (GA) OBTAINED: 1st Round Selection (14th overall) by Cleveland in 2016 MLB Draft

CAREER HIGHLIGHTS: 2020- Spent season on co-op in Constellation Energy League... 2019- Led Lake County in home runs (18), 2nd on the team in runs batted in (55), and 3rd in extra-base hits (33)... Named Mit.B.com Organizational All-Star... 2018- Voted Best Athlete in CLE Farm System by Baseball America entering 2019 season... named Midwest League Mid-Season All-Star... led the Midwest League in home runs (22), finished 3rd in walks (82) and lied for 9th in games played (123)...led Lake County in home runs (22), RBI (58), walks (82), games played (123) and runs (54)... 2017- Tied for New York-Penn League lead with 10 home runs...also led league in HR/AB ratio (1/20.20) and ranked 3rd in RBI (36)... named 2016 RAIMetel in CLE organization entering 2018 by Baseball America... 2016 - Named 2016 Ratings Perfect Game All-American 1st Team... selected to USA 18U National Team, including a trip to the WBSC 18U Baseball World Cup in Nishinomiya, Japan.

YEAR	CLUB	AVG	G	AB	R	Н	2B	3B	HR	RBI	SH	SF	HBP	ВВ	SO	SB	CS	SLG	OBP	OPS	Е
2016	AZL Cleveland	.209	44	158	31	33	10	3	6	27	0	0	4	22	60	10	2	.424	.321	.745	1
2017	Mahoning Valley	.238	56	202	29	48	8	5	#10	36	0	0	3	31	80	7	1	.475	.347	.823	2
2018	Lake County	.180	123	416	54	75	11	1	*22	58	0	1	7	82	152	12	6	.370	.324	.694	8
2019	Lake County	.272	62	217	44	59	12	3	18	55	0	5	0	37	78	18	2	.604	.371	.974	3
	Lynchburg	.189	61	217	29	41	9	2	4	23	0	5	2	31	73	9	2	.304	.290	.594	0
2020	Texas (CEL)	.143	24	56	11	8	0	1	2	4	0	0	2	13	27	5	0	.286	.324	.610	0
Minor L	_ge. Totals	.212	346	1210	187	256	50	14	60	199	0	11	16	203	443	56	13	.425	.330	.755	14

BENTON, Trey RHP

RATS: R HEIGHT: 6.5 WFIGHT: 229 THROWS: R BORN: June 18, 1998 in Wilmington, NC RESIDES: Cerro Gordo, NC

SIGNED BY: Pete Loizzo OBTAINED: 15th Round Selection by Cleveland in 2019 MLB Draft

SCHOOL: East Carolina University

CAREER HIGHLIGHTS: 2019- Reconstructive surgery on right elbow during junior season at ECU.

BERARDI, Jesse INF HEIGHT: 5-10 BATS: L BORN: January 13, 1996 in Mineola, NY WEIGHT: 189 THROWS: R RESIDES: Commack, NY SIGNED BY: Pat Shortt OBTAINED: 10th Round Selection by Cleveland in 2017 MLB Draft SCHOOL: St. John's

YEAR	CLUB	AVG	G	AB	R	Н	2B	3B	HR	RBI	SH	SF	HBP	ВВ	SO	SB	CS	SLG	OBP	OPS	Ε
2017	Mahoning Valley	.284	38	155	16	44	7	0	1	15	0	1	1	6	31	2	3	.348	.313	.661	8
2018	Lake County	.234	69	261	30	61	13	2	3	21	0	3	3	19	54	11	2	.333	.290	.624	4
2019	Lake County	.271	66	236	22	64	13	1	3	27	1	2	1	19	39	3	5	.373	.326	.698	12
	AZL Cleveland Red	.250	6	20	4	5	1	0	0	3	0	0	0	1	3	0	0	.300	.286	.586	2
Minor	Lge. Totals	.259	179	672	72	174	34	3	7	66	1	6	5	45	127	16	10	.350	.308	.658	26

BRACHO, Aaron INF

HEIGHT: 5-9 BATS: S BORN: April 24, 2001 in El Tigrito, VZ WEIGHT: 183 THROWS: R RESIDES: El Tigre, VZ

OBTAINED: Non-Drafted Free Agent (7/2/17) CAREER HIGHLIGHTS: Listed as the Cleveland No. 9 overall prospect according to MLB.com

YEAR CLUB AB 3B RBI SH SF HBP BB SO SB CS SLG OBP OPS Е AZL Cleveland Blue .296 30 108 25 32 10 2 29 0 2 23 21 .593 .416 1.009 6 2019 4 4 Mahoning Valley .222 8 27 5 6 1 0 2 4 0 0 0 5 8 0 0 .481 .344 .825 2 2020 ALTERNATE TRAINING SITE .281 38 135 30 33 29 4 .402 .973 8 Minor Lge. Totals 11 2 8 0 2 28 .570

BRENNAN, Will OF

HEIGHT: 5-11 BATS: L BORN: February 2, 1998 in Colorado Springs, CO WEIGHT: 198 THROWS: I RESIDES: Stillwell, KS

SIGNED BY: Kyle Bamberger OBTAINED: 8th Round Selection by Cleveland in 2019 MLB Draft

SCHOOL: Kansas State

HR RBI SH SF HBP BB SO CS OBP OPS YEAR CLUB AVG G AB R Н 2B 3B SB SLG Е AZL Cleveland Blue .306 31 121 26 0 .438 .386 .824 Mahoning Valley .215 26 93 12 20 n 10 n 3 10 11 2 .280 311 .591 0 11 4 33 2 5 25 17 9 .369 .354 .723 1 Minor Lge. Totals .266 57 214 38 57 1 1 6

1

1

2

BRETON, Albert RHP HEIGHT: 6-3 BATS: R BORN: October 7, 2000 in Moca, DR WEIGHT: 162 THROWS: R RESIDES: Moca. DR OBTAINED: Non-Drafted Free Agent (1/2/19) YEAR CLUB SO WP BK **ERA** G GS CG SHO SV IP ER BB AVG SLG OBP 42.1 DSL Co-Op 0 - 34.46 11 11 0 0 35 25 21 0 12 21 24 18 Λ .240 .308 .374 1 54 3 n 2 n n 3 5 .267 .333 .313 DSI Cleveland 0-0 3 n 11.2 12 3 1 1 23 .246 .314 .361 Minor Lge. Totals በ_3 3.83 1/ 1/ Λ Λ 5/1 0 17 28 0 12 24 29 10 1 BRITO, Serafino RHP HEIGHT: 6-0 RATS: R BORN: April 28, 1997 in Brooklyn, NY WFIGHT: 203 THROWS: R RESIDES: Oakland, NJ SIGNED BY: Mike Kanen OBTAINED: 28th Round Selection by Cleveland in 2019 MLB Draft SCHOOL: Rutgers YEAR CLUB W-I FRA G GS CG SHO SV IΡ н FR HR HB RR SO WP BK AVG SLG OBP AZL Cleveland Red 1.86 6 0 9.2 12 3 2 1 9 3 .300 .425 .317 Mahoning Valley 3-2 1 25 9 n n n n 21 2 9 5 3 n 1 17 6 n 127 .183 .213 3-2 1.44 0 0 31.1 21 8 0 2 0 .189 270 248 Minor Lge. Totals 15 0 5 26 9 BRITO, Abel RHP HEIGHT: 6-1 BATS: R BORN: March 4, 2001 in San Francisco de Macoris, DR WEIGHT: 175 THROWS: R RESIDES: San Francisco de Macoris, DR OBTAINED: Non-Drafted Free Agent (10/30/19) **BROOKS.** Trenton OF HEIGHT: 6-0 RATS: I BORN: July 3, 1995 in Alpine, CA WEIGHT: 186 THROWS: L RESIDES: Alpine, CA SIGNED BY: Don Lyle OBTAINED: 17th Round Selection by Cleveland in 2016 MLB Draft SCHOOL: Nevada CAREER HIGHLIGHTS: 2018 - Finished tied for 3rd in the Carolina League in doubles (28), 7th in batting average (.281) and tied for 7th in on-base percentage (.362)...led Lynchburg in batting average (.281) and on-base percentage (.362) and tied for team lead in RBI (52). YEAR CLUB AVG G AR R н 2R 3R HR RRI SH SF HRP RR SO SB SLG ORP OPS Ε 2016 AZL Cleveland 35 126 12 28 9 3 3 8 18 2 294 .268 562 Λ 0 2017 Lynchburg .000 3 7 Λ Λ Λ Λ Λ Λ Λ Λ 1 Λ .000 .000 .000 214 29 11 24 5 0 8 0 0 2 12 26 0 .286 .302 .587 Lake County 112 1 1 2018 Lynchburg .281 107 388 47 109 28 3 5 52 1 5 7 45 66 2 1 .407 .362 .769 3 2019 Akron .274 65 241 28 66 22 3 9 36 0 1 2 20 38 1 0 .502 .333 .835 3 Lynchburg .213 49 174 19 37 11 0 3 18 3 2 2 22 26 0 2 .328 .305 .633 Minor Lge. Totals 252 288 1048 117 264 75 6 18 124 7 14 107 6 6 386 326 713 BROOM, Robert RHP HEIGHT: 6-1 BATS: R BORN: September 17, 1996 in East Ridge, TN RESIDES: Rising Fawn, GA WFIGHT: 182 THROWS: R SIGNED BY: CT Bradford OBTAINED: 10th Round Selection by Cleveland in 2018 MLB Draft SCHOOL: Mercer YEAR CLUB W-I **ERA** G GS CG SHO SV ΙP н R FR HR HB RR SO WP RK AVG SLG OBP 2018 Lake County 2-1 1.17 0 0 23.0 11 3 3 0 30 1 0 141 .154 .250 2 2 q .250 AZL Cleveland Red 1.69 5 0 0 5.1 5 0 0 0 1 0 350 .250 2 2019 Akron 1-2 0.96 25 0 n n 1 371 19 5 4 3 14 35 0 n 148 234 248 Lynchburg 1-1 0.36 17 0 0 0 2 24.2 13 4 0 2 9 35 3 0 .149 .149 .245 Minor Lge. Totals 4-4 0.90 64 0 0 0 7 90.1 48 9 33 5 0 .153 .198 .248 BROWN, Jordan INF HEIGHT: 6-2 BATS: R BORN: September 9, 2001 in Inglewood, CA WEIGHT: 193 THROWS: R RESIDES: Inglewood, CA SIGNED BY: Carlos Muñiz OBTAINED: 6th Round Selection by Cleveland in 2019 MLB Draft

YEAR	CLUB	AVG	G	AB	R	Н	2B	3B	HR	RBI	SH	SF	HBP	BB	SO	SB	CS	SLG	OBP	OPS	Ε
2019	AZL Cleveland Red	.123	26	65	9	8	2	0	0	5	0	0	4	15	32	2	2	.154	.321	.475	8

SCHOOL: Junipero Serra HS (CA).

BURGOS, Jorge OF

HEIGHT: 5-11 BATS: L BORN: December 26, 2001 in Barquisimeto, VZ WEIGHT: 182 THROWS: L RESIDES: Sanare, VZ

OBTAINED: Non-Drafted Free Agent (1/9/19)

SLG OBP OPS 2B 3B HR RBI SH SF HBP BB SO YEAR CLUB AVG G AR R н SB CS F DSL Cleveland .276 54 196 26 54 16 0 14 0 3 27 47 10 .408 .372 .780 5

BURGOS, Raymond LHP

HEIGHT: 6-5 BATS: I BORN: November 29, 1998 in Rio Grande, PR

WEIGHT: 203 THROWS: I RESIDES: Rio Grande, PR

SIGNED BY: Juan Alvarez OBTAINED: 18th Round Selection by Cleveland in 2016 MLB Draft

SCHOOL: Pedro Falu Orellano HS (Rio Grande, Puerto Rico)

YEAR CLUB W-I FRA G GS CG SHO SV ΙP н R FR HR HB BB SO WP BK AVG SLG OBP 2018 AZL Cleveland Blue 3-2 3.78 12 8 0 0 52.1 55 26 22 2 58 2 2 .275 .385 .333 Mahoning Valley 0.00 1 1 0 0 0 5.2 5 0 0 0 0 0 9 0 0 .227 .227 .227 Lake County 2-1 3.44 8 8 0 0 0 36.2 40 14 14 3 0 12 40 2 2 278 .403 .331 2019 Minor Lge. Totals 5-3 3.42 21 17 0 0 0 94.2 100 40 36 5 1 29 107 4 .273 .383 .326

BURNS, Tanner RHP

HEIGHT: 6-1 BATS: R BORN: December 28, 1998 in Decatur, AL

WEIGHT: 210 THROWS: R RESIDES: Decatur, AL

SIGNED BY: CT Bradford OBTAINED: Competitive Balance Rd A (#36) Pick by Cleveland in 2020 MLB Draft SCHOOL: Auburn

CAREER HIGHLIGHTS: Listed as the Cleveland No. 16 overall prospect entering 2021 according to MLB.com.... named to Preseason All-American lists by Baseball America and Perfect Game....3-year ERA of 2.86 at Auburn...Named Alabama's Mr. Baseball in 2017.

CAIRO, Christian INF

HEIGHT: 5-10 BATS: R BORN: June 11, 2001 in Bakersfield, CA

WEIGHT: 170 THROWS: R RESIDES: Clearwater, FL

SIGNED BY: Steffan Segui OBTAINED: 4th Round Selection by Cleveland in 2019 MLB Draft

SCHOOL: Calvary Christian HS (FL)

CAREER HIGHLIGHTS: Son of former MLB player Miguel Cairo.... named 2019 Preseason All-American and First Team All-Florida Region by Perfect Game.

YEAR CLUB AVG G AB R н 2B 3B HR RBI SH SF HBP BB SO SB CS SLG OBP OPS F AZL Cleveland Red .178 146 26 7 25 .324 .536 10 46 26 3 0 9 0 40 212 1

CALL, Alex OF

HEIGHT: 5-11 BATS: R BORN: September 27, 1994 in Burnsville, MN WEIGHT: 188 THROWS: R

RESIDES: River Falls, WI

SIGNED BY: N/A OBTAINED: Acquired from the Chicago White Sox in exchange for Yonder Alonso SCHOOL: Ball State (12/14/18)

CAREER HIGHLIGHTS: Selected in the third round of the 2016 draft by the Chicago White Sox out of Ball State University.

YEAR CLUB HR RBI SH SF HRP BB CS SLG OBP OPS AVG G AR R н 2B 3R SO SB F .439 Great Falls 3 17 18 .444 .883 2016 Kannapolis .308 46 185 23 57 17 3 18 1 15 40 10 2 449 .361 .810 0 2017 Kannapolis .248 38 145 24 36 9 1 3 22 3 3 16 33 2 2 .386 .333 .720 3 1 Winston-Salem 244 10 41 2 10 3 5 0 0 1 3 11 2 366 .311 .677 AZL White Sox .059 13 51 8 3 0 0 6 0 2 5 0 .078 .180 .259 0 1 1 2018 Winston-Salem 256 56 195 35 50 11 3 5 28 2 3 1 35 52 4 6 .421 .368 .788 242 67 236 28 57 17 7 30 2 25 75 2 .411 325 .736 2 Birmingham 1 1 5 1 Akron 205 81 293 30 60 13 5 31 93 321 266 .587 Minor Lge. Totals 244 338 1253 169 306 74 10 26 157 10 13 23 142 327 30 21 .381 .329 .711 8

INF CAMINERO, Junior

HEIGHT: 6-0 BATS: R BORN: July 5, 2003 in Santo Domingo, DR

WEIGHT: 193 THROWS: R RESIDES: Santo Domingo, DR

OBTAINED: Non-Drafted Free Agent (7/5/19)

CANDELARIO, Elmson RHP

HEIGHT: 6-4 BATS: R

BORN: November 9, 2000 in Villa Riva, DR WEIGHT: 204 THROWS: R RESIDES: Villa Riva, DR

OBTAINED: Non-Drafted Free Agent (5/20/19)

CANTILLO, Joey LHP

HFIGHT: 6-4 BATS: L BORN: December 18, 1999 in Kailua, Hawaii

WEIGHT: 200 THROWS: L RESIDES: Kailua, Hawaii

OBTAINED: From SD Padres (8/31/2020) in nine-player trade.

CAREER HIGHLIGHTS: Signed as a 16th-round selection in the 2017 First-Year Player Draft, enters 2021 rated the 24th-best prospect in the Cleveland system (MLB Pipeline)... 2019 -entered the season ranked as the ninth-best prospect in the San Diego system (MLB com) following an outstanding 2019 campaign, posting a combined record of 10-4 with a 2.26 ERA in 22 starts between low-A Fort Wayne and high-A Lake Elsinore (111.2IP, 70H, 28ER, 34BB, 144SO, 179 avg)...led the Padres system in strikeouts (144) and after the season earned Midwest League postseason and low-A All-Star accolades (Baseball America)...Pitcher of week 3x during season and Pitcher of month in June. .

YEAR	CLUB	W-L	ERA	G	GS	CG	SHO	SV	IP	Н	R	ER	HR	HB	BB	SO	WP	BK	AVG	SLG	OBP
2017	AZL Padres	1-0	4.50	7	0	0	0	0	8.0	5	4	4	0	2	6	14	3	0	.179	.286	.351
2018	AZL Padres	2-2	2.18	11	9	0	0	0	45.1	33	18	11	0	3	12	58	12	0	.198	.240	.264
	Fort Wayne	0-1	9.82	1	1	0	0	0	3.2	4	4	4	0	0	3	5	0	0	.286	.357	.389
2019	Fort Wayne	9-3	1.93	19	19	1	1	0	98.0	58	24	21	3	3	27	128	2	0	.173	.229	.239
	Lake Elsinore	1-1	4.61	3	3	0	0	0	13.2	12	9	7	2	1	7	16	2	0	.222	.389	.317
2020	Cleveland/San Diego						/	ALTE	RNATE 1	RAINI	NG SI	TE									
Minor	Lge. Totals	13-7	2.51	41	32	1	1	0	168.2	112	59	47	5	9	55	221	19	0	.187	.252	.263
CAN	TU, Ulysses																				INF

HEIGHT: 5-11 BATS: R BORN: May 1, 1998 in Lake Worth, FL RESIDES: Fort Worth, TX WEIGHT: 215 THROWS: R

SIGNED BY: Blaze Lambert

SCHOOL: Hilo HS (HI)

OBTAINED: 6th Round Selection by Cleveland in 2016 MLB Draft SCHOOL: Boswell (TX)

YEAR	CLUB	AVG	G	AB	R	Н	2B	3B	HR	RBI	SH	SF	HBP	ВВ	SO	SB	CS	SLG	OBP	OPS	Ε
2016	AZL Cleveland	.202	30	109	11	22	2	0	1	9	1	0	3	12	42	0	0	.248	.298	.546	4
2017	Mahoning Valley	.254	54	209	17	53	10	0	4	25	0	1	3	17	66	0	0	.359	.317	.676	6
2018	Lake County	.173	69	237	27	41	12	0	8	20	1	0	5	24	78	0	0	.325	.263	.588	9
2019	Lake County	.111	15	45	2	5	1	0	0	2	2	0	1	8	10	0	0	.133	.259	.393	0
	AZL Cleveland Blu	e .324	11	34	8	11	6	0	1	5	0	0	1	9	9	0	0	.588	.477	1.066	4
	Mahoning Valley	.000	1	4	0	0	0	0	0	0	0	0	0	0	1	0	0	.000	.000	.000	0
Minor	Lge. Totals	.207	180	638	65	132	31	0	14	61	4	1	13	70	206	0	0	.321	.297	.619	23

CAPELLÁN, Bryant RHP HEIGHT: 6-5

BATS: R BORN: Jan. 3, 2002 in Santiago, DR RESIDES: Santiago, DR WEIGHT: 220 THROWS: R

OBTAINED: Non-Drafted Free Agent (10/28/19)

CARIPA, Erick OF

HEIGHT: 6-1 BATS: R BORN: January 29, 2003 in Ciudad Ojeda, VZ WEIGHT: 191 THROWS: R RESIDES: Ciudad Ojeda, VZ

OBTAINED: Non-Drafted Free Agent (7/4/19)

CARTER, Jodd OF

BORN: July 20, 1996 in Hilo, HI RESIDES: Hilo, HI HEIGHT: 5-10 BATS: R WFIGHT: 175 THROWS: R

SIGNED BY: Don Lyle OBTAINED: 24th Round Selection by Cleveland in 2014 MLB Draft

CAREER HIGHLIGHTS: 2018 - Led Lynchburg in home runs (10) and tied for team lead in RBI (52).

YEAR	CLUB	AVG	G	AB	R	Н	2B	3B	HR	RBI	SH	SF	HBP	BB	SO	SB	CS	SLG	OBP	OPS	Ε
2014	AZL Cleveland	.291	37	127	25	37	5	0	1	17	1	3	1	15	28	7	2	.354	.363	.717	2
2015	Mahoning Valley	.233	41	159	15	37	8	1	3	17	1	1	3	2	20	2	1	.352	.255	.607	5
	AZL Cleveland	.273	16	55	8	15	6	0	1	13	0	2	3	9	14	1	0	.436	.391	.828	1
2016	Lynchburg	.333	2	6	0	2	2	0	0	1	0	0	0	1	3	0	0	.667	.429	1.095	1
	Lake County	.276	38	145	18	40	5	0	2	11	0	0	2	20	36	2	0	.352	.371	.723	2
	Mahoning Valley	.242	28	99	10	24	7	1	2	12	0	2	4	8	33	0	0	.394	.319	.713	1
2017	Lynchburg	.239	115	385	51	92	17	4	11	46	5	2	4	47	125	9	5	.390	.326	.716	1
2018	Lynchburg	.244	103	365	54	89	20	3	10	52	4	3	4	47	96	11	6	.397	.334	.731	2
	Akron	.290	19	69	6	20	0	1	1	4	1	0	2	3	12	0	0	.362	.338	.700	0
2019	Lynchburg	.243	102	342	48	83	18	1	11	33	3	2	4	52	96	9	5	.398	.348	.745	4
Minor	Lge. Totals	.251	501	1752	235	439	88	11	42	206	15	15	27	204	463	41	19	.385	.335	.721	19

CASTRO, Alexandro

HEIGHT: 5-11 BATS: L BORN: February 6, 2001 in Villa Altagracia, DR RESIDES: Villa Altagracia, DR WEIGHT: 195 THROWS: L

OBTAINED: Non-Drafted Free Agent (10/25/19)

LHP

CED	EÑO, Oscai	r																		I	NF
н	EIGHT: 5-10 EIGHT: 174	В	ATS: HROV			R	ESIDI	ES: N	ust 2, lueva Non-l	Boliv	ia, V	Z			19)						
CEP	EDA, Adoni	s																			OF
	EIGHT: 5-11 EIGHT: 170		ATS: HROV			R	ESIDI	ES: S	ary 2 antiag Non-l	go, D	R		•		/21)						
CEL	ESTEN, Neh	nemias	s																	I	NF
	EIGHT: 6-1 EIGHT: 227		ATS: HROV			R	ESIDI	ES: S	ruary : anto I Non-I	Domi	ngo,	DR		(7/2/	16)						
YEAR 2017	CLUB DSL Cleveland	.241	G	AB 166	R	H	2B	3B	HR 3	RBI	SH 0	SF 1	HBP 4	BB 29	SO	SB	CS 1	.367	.365	.732	16
2018	DSL Cleveland	.163	13	43	2	7	2	1	0	6	0	1	0	8	12	0	1	.256	.288	.544	0
2019 Minor	DSL Cleveland Lge. Totals	.148	20 82	61 270	28	9 56	5 17	3	4	7 32	0 0	0 2	5	10 47	22 81	0 0	0 2	.311	.278	.589 .670	3 19
CLE	MMED Dal	rodu																			HP
		•	ATS:	R		В	ORN:	Janı	uarv 1	9. 19	96 in	Van	couve	er. W	A					K	пг
SI	LEMMER, Dakody HEIGHT: 6-3 WEIGHT: 213 THROWS: R SIGNED BY: Ryan Perry SCHOOL: Central Arizona College AR CLUB WL ERA G GS CG SHO SV IP H R ER HR HB BB SO WP BK AVG SLC 17 AZL Cleveland 1-0 7.71 17 0 0 0 0 18.2 21 18 16 0 4 13 21 3 0 .288 466 17 AZL Cleveland 0-1 0.00 3 0 0 0 1 3.0 2 2 1 0 0 0 1 1 5 0 0 .182 .182 18 Lake County 1-2 3.49 15 0 0 0 1 28.1 38 13 11 1 2 12 21 5 0 .325 .419																				
2016																					.418
2017					-	-	-	-					-	-	-		-				.250
	Mahoning Valley	2-0	1.7	77 13	0	0	0	3	20.	.1	13	7	4	0	0	2	22	3 1	.171	.211	.192
2019	Lake County	0-1			0	0	0	3	15.	-	13	7	5	0	2	5		0 0			.328
Minor	Lynchburg Lge. Totals	3-1 7-5			0 0	0	0 0	<u>0</u>	48. 133.		45 132	25 71	60	5	5 13	20 53 1	41 24 1	4 0 5 1	.250 .259	.422	.338 .340
COI	LADO, Mai	ick																		I	NF
	EIGHT: 5-11 EIGHT: 182		ATS: HROV			R	ESIDI	ES: S	ember antiaç Non-l	go, D	R		•	•							
CON	NTRERAS, A	Angel																		I	NF
	EIGHT: 5-9 EIGHT: 178		ATS: HROV			R	ESIDI	ES: C	ary 1 artag Non-I	ena,	Colo	mbia	1			ia					
CON	NTRERAS, J	Jeikol																		I	NF
	EIGHT: 6-0 EIGHT: 195		ATS: HROV			R	ESIDI	ES: S	l 14, 2 anto l Non-l	Domi	ngo,	DR									
	CLUB	AVG	G	AB	R	Н	2B	3B	HR	RBI	SH		НВР		SO	SB	cs	SLG	OBP	OPS	E
2017 2018	DSL Cleveland DSL Cleveland Co	.175 a-On 197	53 38	171 122	23 9	30 24	11 7	1	2	19 22	2	1	3	33 23	54 39	2	5 6	.287	.317	.604 .664	18 18
2010	DSL Cleveland	.190	18	58	6	11	4	0	0	10	0	1	0	11	20	1	2	.259	.314	.573	18
2019	AZL Cleveland Blu		3	4	1	1	0	0	0	0	0	0	0	1	3	0	0	.250	.400	.650	8
Minor	AZL Cleveland Re Lge. Totals	.253	29 141	99 454	12 51	25 91	6 28	2 4	7	16 67	0 2	7	0 4	7 6	42 158	0 5	1 14	.414	.306	.720 . 642	70
	NTRERAS, J	Inca																		P	HP
	EIGHT: 6-2		ATS:	R		В	ORN:	Mav	13, 20	02 in	San	to D	omin	go. D	R					1	111
	EIGHT: 175		HROV			R	ESIDI	ES: S	anto I Non-l	Domi	ngo,	DR									

COOPER, Michael INF HEIGHT: 6-4 BATS: I BORN: July 27, 1999 in Houston, TX WEIGHT: 175 THROWS: R RESIDES: Missouri City, TX OBTAINED: 33rd Round Selection by Cleveland in 2017 MLB Draft SIGNED BY: Kyle Van Hook SCHOOL: Ridge Point HS (TX) YEAR CLUB AVG G R 3B HR RBI SH SF HBP BB SO CS SI G OBP OPS AB н 2R SB F AZL Cleveland .219 45 169 19 9 4 3 0 2 2 17 33 .373 .295 .668 3 1 2018 AZL Cleveland Blue .278 39 158 23 44 7 0 3 22 0 10 36 2 0 .380 .318 .698 2 Mahoning Valley 9 27 0 6 2 0 0 2 0 0 0 2 6 1 0 .296 .276 .572 0 29 2019 Mahoning Valley 238 61 223 53 11 Λ 1 29 1 2 2 17 49 3 0 .336 295 .631 7 .243 154 577 71 140 29 8 7 80 1 8 5 46 124 7 0 .357 .300 .657 12 Minor Lge. Totals RHP CORDONES, Miguel HEIGHT: 6-6 BATS: R BORN: September 16, 1999 in San Pedro de Macoris, DR WEIGHT: 197 THROWS: R RESIDES: San Pedro de Macoris. DR OBTAINED: Non-Drafted Free Agent (10/13/18) YEAR CLUB CG SHO SV ID R FR HR HR RR AVG SLG OBP W-I FRA G GS SO WP BK 23 2019 DSL Cleveland 1-6 4.50 13 13 0 0 n 46.0 49 36 1 3 24 36 8 .278 .420 .365 COULTER, Kevin RHP HEIGHT: 6-5 BATS: R BORN: August 12, 1996 in Charlotte, NC WEIGHT: 227 THROWS: R RESIDES: Suwanee, GA SIGNED BY: Ethan Purser OBTAINED: 33rd Round Selection by Cleveland in 2019 MLB Draft SCHOOL: Mercer YEAR CLUB ΙP AVG SLG OBP W-L **ERA** G GS CG SHO SV н R ER HR HB BB SO WP BK 2019 AZL Cleveland Red 18 36.1 12 .216 .306 .287 0 0 29 9 2 0 14 47 1 0 CRUZ, Robert RHP HEIGHT: 6-0 BATS: R BORN: April 11, 2000 in Mao, DR WEIGHT: 197 THROWS: R RESIDES: Mao, DR OBTAINED: Non-Drafted Free Agent (1/20/18) YEAR CLUB W-I **ERA** G GS CG SHO SV ID R FR HR HB RR SO WP BK AVG SLG OBP 2018 DSI Co-On 0-3 8.58 8 0 0 2 35.2 35 34 10 15 17 4 0 359 464 447 DSL Cleveland 0-1 6.14 2 2 0 0 0 7.1 14 9 2 0 7 5 0 0 .412 .647 .512 5 DSL Cleveland 3-4 4 53 13 13 0 0 51 2 47 37 26 3 9 19 31 5 0 237 .379 .328 Minor Lge. Totals 3-8 6.18 25 23 n 0 2 94.2 116 81 65 5 19 41 53 0 .301 .436 .392 CUEVAS, Jansel RHP HEIGHT: 6-2 BATS: R BORN: Sept. 2, 2002 in Santo Domingo, DR WEIGHT: 220 THROWS: R RESIDES: Santo Domingo, DR OBTAINED: Non-Drafted Free Agent (11/28/19) CURRY, Xzavion RHP HEIGHT: 5-10 BATS: R BORN: July 27, 1998 in Orangeburg, SC WEIGHT: 200 THROWS: R RESIDES: Atlanta, GA SIGNED BY: Ethan Purser OBTAINED: 7th Round Selection by Cleveland in 2019 MLB Draft SCHOOL: Georgia Tech INF DE LA CRUZ, Moises HEIGHT: 5-8 BATS: S BORN: August 9, 2001 in Higuey, DR WEIGHT: 163 THROWS: R RESIDES: San Pedro de Macoris, DR OBTAINED: Non-Drafted Free Agent (8/12/17) YEAR CLUB AVG G AB R н 2B 3B HR RBI SH SF HBP RR SO SB CS SLG OBP OPS Е DSL Co-Op 42 152 33 4 0 13 0 15 43 9 3 .270 292 .561 14 DSL Cleveland .069 7 29 0 2 1 0 n 2 0 0 n 9 1 0 .103 .100 .203 14 2019 DSL Cleveland .169 54 166 21 28 3 2 n 15 1 0 3 30 55 9 1 .211 .307 .517 7 Minor Lge. Totals .182 103 347 43 0 30 0 107 .228 .513 35

DeGROAT, Jack RHP

HEIGHT: 6-1 BATS: R BORN: November 29, 1996 in Fairfax, VA

WEIGHT: 201 THROWS: R RESIDES: Purcellville, VA

SIGNED BY: Aaron Etchison OBTAINED: 11th Round Selection by Cleveland in 2018 MLB Draft

SCHOOL: Liberty

CAREER HIGHLIGHTS: Missed the 2018-19 seasons rehabbing from right elbow reconstruction...2017 Cape Cod League All-Star after fanning 30 batters in 15.0 innings.

DELGADO, Ravnel INF

HEIGHT: 6-1 BATS: S BORN: April 4, 2000 in Havana, Cuba

WEIGHT: 194 THROWS: R RESIDES: Miami Lakes, FL OBTAINED: 6th Round Selection by Cleveland in 2018 MLB Draft

SIGNED BY: Andrew Krause SCHOOL: Calvary Christian HS (Fla.)

YEAR CLUB AVG G R н 2R 3B HR RBI SH SF HRP BB SO SB CS SLG ORP OPS F 2018 AZL Cleveland Red .306 46 173 34 10 1 21 1 30 44 10 2 382 409 .790 .250 17 7 16 0 0 2 13 0 .313 .269 .581 2019 64 4 n 6 n 3 Lake County 1 1 240 53 200 19 48 11 2 2 17 0 3 0 21 60 4 .345 .308 .653 11 Mahoning Valley 5 .268 25 2 3 44 0 117 .344 .699 25 Minor Lge. Totals 116 437 60 117 1 4 53 16 6 .355

DEVERS, Jose INF

HEIGHT: 5-9 BATS: R BORN: May 17, 2003 in Samana, Dominican Republic

WFIGHT: 148 THROWS: R RESIDES: Samana, DR

OBTAINED: Signed to a minor league contract with Cleveland (7/2/19)

CAREER HIGHLIGHTS: Cousin of Rafael Devers

C DÍAZ, Lahiorne

HEIGHT: 5-10 BATS: R BORN: August 30, 2000 in Puerto Plata, Dominican Republic WEIGHT: 240 THROWS: R RESIDES: Puerto Plata, DR

OBTAINED: Signed to a minor league contract with Cleveland (3/29/19)

SF HBP BB YEAR CLUB AVG 3B HR RBI SH SO SB CS SLG OBP OPS AB Н 2B Ε 2019 DSL Co-Op .108 32 93 10 0 0 2 0 2 30 .118 .178 .296 6 1 6

DÍAZ, Olmandi RHP

HEIGHT: 5-10 BORN: July 27, 2002 in Puerto Plata, Dominican Republic BATS: R

WEIGHT: 155 THROWS: R RESIDES: Puerto Plata, DR

OBTAINED: Signed to a minor league contract with Cleveland (10/25/19)

DÍAZ, Yainer C

HEIGHT: 6-0 BATS: R BORN: September 21, 1998 in Azua, DR WFIGHT: 229 THROWS: R

RESIDES: Azua, DR

OBTAINED: Non-Drafted Free Agent (12/7/16)

CAREER HIGHLIGHTS: 2018 - Named Arizona League Postseason All-Star...led Cleveland organization in batting average (.355).

YEAR CLUB G RBI SH SF HRP OBP OPS AVG н 2B 3B HR BB SO SB CS SLG ΔR R Е DSL Cleveland .294 42 153 12 45 8 0 2 4 3 18 .379 .321 .700 9 .387 27 55 9 28 7 1 2018 AZI Cleveland Blue 355 11 155 Λ 2 1 1 18 1 503 890 AZL Cleveland Red .451 20 82 15 37 6 0 5 22 0 1 4 8 0 0 .707 .477 1.185 3 Mahoning Valley .274 34 135 13 37 6 2 18 0 4 0 0 .393 .293 .685 2 Minor Lge. Totals .331 137 525 67 174 29 7 10 89 1 4 6 18 66 1 .470 .358 .829 15

C DONOVAN, Joe

HEIGHT: 5-10 BATS: R BORN: January 20, 1999 in Maywood, IL WEIGHT: 180 THROWS: R RESIDES: Clarendon Hills, IL

SIGNED BY: Conor Glassey OBTAINED: Non-Drafted Free Agent (6/17/20) SCHOOL: Univ. of Michigan

OF

DRAPER, Zack LHP

HEIGHT: 6-3 BATS: L BORN: October 18, 1994 in Sandy, UT

WEIGHT: 219 THROWS: L RESIDES: West Jordan, UT

SIGNED BY: Conor Glassey OBTAINED: 30th Round Selection by Cleveland in 2017 MLB Draft

SCHOOL: College of Idaho

CAREER HIGHLIGHTS: 2019 - Finished tied for 3rd in the Midwest League in wins (9)... 2018 - Tied for 2nd in New York-Penn League in wins (7), tied for 5th in strikeouts (65), 6th in ERA (3.04) and tied for 7th in starts (13)...led Mahoning Valley in wins (7), ERA (3.04) and strikeouts (65).

YEAR	CLUB	W-L	ERA	G	GS	CG	SHO	SV	IP	Н	R	ER	HR	НВ	ВВ	SO	WP	BK	AVG	SLG	OBP
2017	Mahoning Valley	2-0	2.13	6	1	0	0	0	12.2	11	3	3	0	1	2	12	2	0	.224	.286	.269
	Lake County	0-0	5.40	1	0	0	0	0	1.2	4	1	1	0	0	0	3	2	0	.444	.556	.444
	AZL Cleveland	0-1	4.73	10	0	0	0	0	13.1	17	11	7	0	0	9	13	6	0	.340	.400	.433
2018	Lake County	0-1	3.38	3	2	0	0	0	13.1	12	5	5	1	0	3	9	3	0	.250	.333	.294
	Mahoning Valley	7-4	3.04	14	13	1	1	0	68.0	69	30	23	4	2	14	65	7	0	.261	.367	.301
2019	Lake County	9-4	3.12	26	12	0	0	0	101.0	106	42	35	8	6	36	89	4	0	.270	.390	.341
	Lynchburg	0-1	9.53	3	1	0	0	0	5.2	16	9	6	1	0	5	3	1	0	.485	.667	.553
	Akron	0-1	1.59	1	1	0	0	0	5.2	8	1	1	0	0	3	5	0	0	.348	.391	.423
Minor	Lge. Totals	18-12	3.29	64	30	1	1	0	221.1	243	102	81	14	9	72	199	25	0	.280	.387	.340

DURANGO, Luis OF

HEIGHT: 5-11 BATS: L BORN: April 8, 2003 in Panamá City, Panamá

WEIGHT: 131 THROWS: L RESIDES: Panamá City, Panamá

OBTAINED: Signed to a minor league contract with Cleveland (7/2/19)

CAREER HIGHLIGHTS: Father, Luis Durango Sr., played 13 years professionally and spent parts of three seasons in the big leagues with San Diego and Houston.

EICHHORN, Brian RHP

HEIGHT: 6-1 BATS: R BORN: August 15, 1997 in Savannah, GA

WEIGHT: 233 THROWS: R RESIDES: Richmond Hill, GA

SIGNED BY: CT Bradford OBTAINED: 9th Round Selection by Cleveland in 2018 MLB Draft

SCHOOL: Georgia Southern

YEAR CLUB ERA G GS CG SHO SV IP Н R ER HR HB BB SO WP BK AVG SLG OBP 2019 Mahoning Valley 14 52.0 4.50 0 0 0 65 33 26 5 7 17 49 6 Λ .307 .453 .376 8

HEIGHT: 6-4 BATS: R BORN: September 18, 1996 in Lancaster, PA

WEIGHT: 211 THROWS: R RESIDES: San Mateo, CA

SIGNED BY: Aaron Etchison OBTAINED: 31st Round Selection by Cleveland in 2018 MLB Draft

SCHOOL: Univ. of Michigan

ENGELMANN, Jonathan

SF HBP BB YEAR CLUB AVG R 3R HR RBI SH SO SI G OBP OPS G AB н 2_B SB CS F Mahoning Valley 2018 .400 3 4 3 0 4 0 .900 .455 0 0 8 3 .519 408 AZL Cleveland Red .315 35 108 23 34 6 2 4 24 0 6 25 .927 5 Lake County 259 49 174 19 45 8 0 3 21 0 2 6 15 36 10 2 356 .335 .691 4 Mahoning Valley 250 Δ 16 3 4 2 0 2 0 0 0 3 0 0 .563 .294 .857 Minor Lge. Totals .282 91 308 47 87 16 3 9 50 0 2 12 28 68 18 5 .442 .363 .804 10

ENRIGHT, Nic RHP

HEIGHT: 6-3 BATS: R BORN: January 8, 1997 in Richmond, VA

WEIGHT: 219 THROWS: R
SIGNED BY: Pete Loizzo OBTAINED: 20th Round Selection by Cleveland in 2019 MLB Draft

SCHOOL: Virginia Tech

YEAR CLUB **ERA** G GS CG SHO SV IP ER HR HB BB SO WP BK AVG SLG OBP 2019 AZL Cleveland Blue 0-3 0.50 15 0 0 0 n 18.0 11 6 1 8 26 1 0 .177 .274 .27 1 1

ESCOBEDO, Julian OF

HEIGHT: 5-11 BATS: L BORN: June 10, 1998 in Chula Vista, CA

WEIGHT: 190 THROWS: L RESIDES: San Diego, CA

SIGNED BY: David Compton OBTAINED: 17th Round Selection by Cleveland in 2019 MLB Draft

SCHOOL: San Diego State

YEAR CLUB RBI SH SF HBP BB SO SLG OBP OPS G R 2B 3B HR SB CS Ε 2 .424 AZL Cleveland Blue .327 28 107 31 35 8 2 16 0 0 Λ 18 12 8 1 495 .919 0 0 0 9 .213 Mahoning Valley 129 22 85 15 11 4 n 8 1 n 14 n n 176 389 1 Minor Lge, Totals 240 50 192 46 46 12 2 2 24 1 0 0 27 26 8 1 354 333 .687 1

ESPINO, Daniel RHP HFIGHT: 6-2 BATS: R BORN: January 5, 2001 in Panama City, Panama WEIGHT: 202 THROWS: R RESIDES: Tamarac, FL SIGNED BY: Ethan Purser OBTAINED: 1st Round Selection (24th overall) by Cleveland in 2019 MLB Draft SCHOOL: Georgia Premier Academy, Statesboro (GA) CAREER HIGHLIGHTS: Listed as the Cleveland #7 overall prospect according to MLB.com... pitched for the 18U Team Panama squad in the November 2018 COPABE Games in Chitré, Panama. YEAR CLUB W-L **ERA** GS CG SHO SV ER HR HB BB SO WP BK AVG SLG OBP G R 2019 AZL Cleveland Red .152 .261 .250 1.98 n 5 16 Mahoning Valley 0-2 6.30 3 3 0 0 0 10.0 9 8 7 0 5 18 3 0 225 .350 .311 2020 Cleveland ALTERNATE TRAINING SITE 0-3 3.80 2 186 302 278 Minor Lge. Totals 9 9 0 0 0 23.2 16 11 10 1 10 34 3 0 ESPINOLA, Christopher OF HEIGHT: 5-7 BORN: Sept. 19, 2003 in Bonao, DR WEIGHT: 170 THROWS: L RESIDES: Bonao, DR OBTAINED: Non-Drafted Free Agent (1/15/21) FARHAT, Cody OF HEIGHT: 5-11 BATS: R BORN: September 26, 1996 in Plano, TX WEIGHT: 193 THROWS: R RESIDES: Plano, TX SIGNED BY: Blaze Lambert OBTAINED: 23rd Round Selection by Cleveland in 2018 MLB Draft SCHOOL: Texas Tech YEAR CLUB HR RBI SH SF HBP BB OBP OPS G AB R Н 2B 3B SO SB CS SLG Ε 2018 AZL Cleveland Blue .271 70 19 3 11 3 .414 .363 .777 2019 Lake County 239 33 117 12 28 6 4 4 16 n 7 7 41 5 462 318 780 0 1 1 Lynchburg .175 21 63 6 11 2 0 0 4 2 2 4 26 0 206 .243 .449 0 Mahoning Valley 500 3 8 4 4 1 1 n n 0 n 1 4 n 1 1 875 692 1 567 n Minor Lge. Totals .240 77 258 32 62 14 6 5 30 2 2 13 22 78 9 4 .399 .328 .728 1 FELIZ, Daritzon LHP HEIGHT: 6-2 BORN: August 19, 1999 in Santo Domingo Centro, DR BATS: I WEIGHT: 194 THROWS: L RESIDES: San Pedro de Macoris, DR OBTAINED: Non-Drafted Free Agent (3/13/17) YEAR CLUB W-I FRA G GS CG SHO SV FR HR HR RR SO WP BK AVG SLG OBP 2017 DSL Co-Op 0-7 6.32 47 N 25 307 .436 .408 n n 2018 AZL Cleveland Red 1-3 7.64 10 8 0 0 33.0 46 32 28 6 22 36 6 0 338 .471 .448 AZL Cleveland Blue 4-5 5.85 n n n 52.1 63 41 34 18 290 456 .349 2019 0 Minor Lge. Totals 5-15 6.46 34 20 0 0 0 132.1 164 110 95 8 15 65 124 23 308 453 396 FERMÍN, Jose SS HEIGHT: 6-0 BATS: R BORN: March 29, 1999 in Puerto Plata, DR RESIDES: Puerto Plata, DR WFIGHT: 198 THROWS: R OBTAINED: Non-Drafted Free Agent (7/2/15) CAREER HIGHLIGHTS: Voted Best Defensive Infielder in Cleveland Farm System by Baseball America entering 2019 season YEAR CLUB AVG G AB R 2B 3B HR RBI SH SF HBP BB SO SB CS SLG OBP OPS Е 362 303 2016 DSL Cleveland 224 58 5 8 0 .665 4 2017 AZL Cleveland .229 45 166 24 38 11 14 2 2 7 5 19 5 2 .325 .278 .603 21 1 71 47 70 2 9 39 17 .382 .391 .773 8 2018 Mahoning Valley 279 251 12 4 26 5 3 26 4 393 9 374 Lake County 293 105 75 115 12 2 6 41 6 11 42 40 28 379 .753 17 Minor Lge. Totals .272 237 868 236 39 9 13 17 .357 .726 50 151 9 89 9 27 93 369 LHP FIGUEROA, Abraham HEIGHT: 6-0 BATS: I BORN: February 27, 2001 in Caracas, VZ WEIGHT: 218 THROWS: L RESIDES: Petare, VZ OBTAINED: Non-Drafted Free Agent (9/22/17) YEAR CLUB W-L **ERA** G GS CG SHO SV IΡ ER HR HB BB SO WP BK AVG SLG OBP 18 2018 DSL Co-Op 9.00 n 15 21 4 0 .316 .474 .500 DSL Cleveland 0-0 14.29 4 0 0 0 0 5.2 8 9 9 0 8 5 2 0 .348 .565 .516 2019 21 .569

1-0 9.87 14

3-2 10.18 0 0

0

1

31

0 0 17.1

38.0

19 3

43

5 3

48

48

20 10 7 0 306

49 26 13 0 .468

.316 .533 .488

DSL Cleveland

Minor Lge. Totals

																						_
	UEROA, Dani					_															F	RHP
	IEIGHT: 6-2 VEIGHT: 207		ATS: F HROW			R	ESIDI	ES: E	t. 25, 2 I Seib Non-I	o, DR					/18)							
YEAR	CLUB	W-L	. ER	A G	GS	CG	SHO	sv	IP	۱ ۱	Н 1	R I	ER	HR	НВ	ВВ	so	WP	вк	AVG	SLG	
2018	DSL Cleveland	0-0	3.9			0	0	0	23.				10	0	1	21	19	6	0	.231	.269	.400
2019	AZL Red	0-0	4.5		0	0	0	0	2. 22.			1	1	0	1	0	1	0 6	0	.250	.375	
Minor	DSL Cleveland Lge. Totals	2-1 2-1	5.5 4.7			0	0	1	47.				25	0	5	16 37	20 40	12	0	.247 .240	.287	.385 .390
FLO	ORES, David																				I	HР
	IEIGHT: 5-11 VEIGHT: 220		ATS: L HROW			R	ESIDI	ES: V	ember 'illa de Non-[Cura	, VZ											
YEAR	CLUB	W-L	. ER	A G	GS	CG	SHO	SV	IP	, ,	н і	RI	ER	HR	НВ	вв	so	WP	ВК	AVG	SLG	ОВР
2018	DSL Cleveland	0-1	7.9	4 7	0	0	0	0	11.	1 1	11 1	14	10	0	3	9	8	2	1		.348	
2019	DSL Cleveland	3-1	3.6	9 18	0	0	0	2	31.	2 2	29 1	15	13	1	4	12	32	4	0	.240	.322	.326
Minor	Lge. Totals	3-2	4.8	1 25	0	0	0	2	43.	0 4	10 2	29	23	1	7	21	40	6	1	.240	.329	.345
FLO	ORES, Jothson																					INF
											in Ma	raca	ay, V	Z								
	HEIGHT: 5-11 BATS: S BORN: October 6, 1998 in Maracay, VZ WEIGHT: 196 THROWS: R RESIDES: Maracay, VZ OBTAINED: Non-Drafted Free Agent (6/13/17)																					
YEAR	CLUB	AVG	G	AB	R	Н	2B	3B	HR	RBI	SH S	SF F	НВР	ВВ	so	SB	С	s	SLG	OBP	OPS	Е
2017	DSL Cleveland	.143	14	35	4	5	0	1	0	2	0	0	2	3	6	1	1		200	.250	.450	
2018	DSL Cleveland	.190	46	142	18	27	4	1	0	17		1	4	20	38	4			.232	.305	.538	
2019	AZL Cleveland Red		25	80	12	18	1	0	0	7		2	2	7	18	2			.238	.297	.534	
	AZL Cleveland Blue	.346	14 99	52 309	10 44	18 68	3 8	0 2	1	9 35		0 3	0 8	8 38	15 77	7			.462 . 269	.433	.895	
WITHOR	Lge. Totals	.220	99	309	44	00	٥		1	33	4	3	•	30	11			•	.209	.310	.307	
FLO	RES, Maikol																					OF
	IEIGHT: 5-11 VEIGHT: 179		ATS: L HROW			R	ESIDI	ES: C	. 11, 20 Suman Non-E	a, VZ				7/4/1	19)							
FOR	RRESTER, Jac	cob																			F	RHP
H W S	IEIGHT: 5-11 VEIGHT: 228 IGNED BY: Conor G CHOOL: Central Wa	B. Ti Slassey				R	ESIDI	ES: lo	ember dleyld 37th F	Park,	OR			-		l in 20	19 M	LB C	raft			
	ersonal/Miscellane leport	ous: S	on of I	Mike Fo	rrester	, one	of the	world	d's bes	t comp	petitive	e tim	ber s	sport	smen	who w	as o	nce p	rofile	d on TI	ne Col	bert
YEAR	CLUB	W-L	. ER	A G	GS	CG	SHO	sv	IP	1	н і	R I	ER	HR	НВ	ВВ	so	WP	вк	AVG	SLG	ОВР
2019	AZL Cleveland Red	0-0	4.0	0 10	0	0	0	0	9.	0 !	9	4	4	1	1	6	15	3	0	.257	.371	.381
FRA	ANCO, Logan																				F	RHP
	IEIGHT: 6-3 VEIGHT: 204		ATS: F			R	ESIDI	ES: A	11, 19 zua, D Non-E	R			ent (1/22	/18)							
YEAR	CLUB	W-L	. ER	A G	GS		SHO		IP			-	ER		НВ	ВВ	so	WP	вк	AVG	SLG	ОВР
2018	DSL Cleveland	1-0	8.2	0 13	0	0	0	0	26.	1 2	29 2	28	24	2	8	24	16	11	0	.284	.431	_
	DSL Co-Op	0-0	0.0		0	0	0	0	1.			0	0	0	0	2	2	0	0	.167	.167	.375
2019	DSL Cleveland	3-3	5.3			0		0	25.				15	0	1	14	18	8	1	.287		.376
Minor	Lge. Totals	4-3	6.5	8 28	0	0	0	0	53.	1 5	59 4	18	39	2	9	40	36	19	1	.282	.416	.417

FREEMAN, Ike INF

HEIGHT: 5-11 BATS: R BORN: June 17, 1998 in Charlotte, NC

WEIGHT: 191 THROWS: R RESIDES: Rockwell, NC

SIGNED BY: Pete Loizzo OBTAINED: 14th Round Selection by Cleveland in 2019 MLB Draft

SCHOOL: North Carolina

CAREER HIGHLIGHTS: 2019- Placed on IL from August 9-September 12 with right shoulder contusion... finished 3rd on UNC with a .305 battling average (68-223) as a sophomore in 2018, scoring 37 runs with 51 RBI to earn Third-Team All-ACC honors...voted as UNC's Most Valuable Position Player following the 2018 season.

YEAR	CLUB	AVG	G	AB	R	Н	2B	3B	HR	RBI	SH	SF	HBP	BB	SO	SB	CS	SLG	OBP	OPS	Ε
2019	Lake County	.103	12	39	4	4	0	0	0	4	0	1	1	4	13	0	1	.103	.200	.303	3
	AZL Cleveland Blue	e .217	21	69	7	15	3	0	0	9	0	0	3	3	18	1	1	.261	.280	.541	5
Minor	Lge. Totals	.176	33	108	11	19	3	0	0	13	0	1	4	7	31	1	2	.204	.250	.454	8

FRÍAS, Dayan INF

HEIGHT: 5-9 BATS: S BORN: June 25, 2002 in Cartagena, Colombia WEIGHT: 172 THROWS: R RESIDES: Cartagena, Colombia

OBTAINED: Non-Drafted Free Agent (7/2/18)

YEAR CLUB AVG G AB R 2B 3B HR RBI SH SF HBP BB SB CS SLG OBP OPS Ε 2019 DSL Cleveland .216 40 134 25 15 2 3 37 10 .291 .383 .674

FRIIS, Tyler INF

HEIGHT: 5-10 BATS: S BORN: February 12, 1996 in Auburn, WA

WEIGHT: 170 THROWS: R
SIGNED BY: Andrew Krause RESIDES: Auburn, WA
OBTAINED: 21st Round Selection by Cleveland in 2017 MLB Draft

SCHOOL: Indiana St.

SF HBP BB YEAR CLUB AVG G AΒ R 3B HR RBI SH SO SB CS SLG OBP OPS Ε Mahoning Valley 95 284 .276 .560 4 2017 221 3 11 18 3 2 2018 Lynchburg .153 20 59 8 9 3 0 n 6 2 n n 8 9 n n .203 254 .457 0 .742 266 59 214 32 57 12 2 3 27 n 2 1 31 26 8 5 383 359 11 Lake County .341 2019 250 26 72 11 18 3 0 5 0 0 1 9 12 4 333 .675 0 Akron 226 Lynchburg 37 133 11 30 9 17 0 0 23 26 5 4 .331 .338 .668 6 Minor Lge. Totals .236 175 573 74 135 30 3 6 66 3 5 3 78 91 20 12 .330 .328 .657 21

GADDIS, Hunter RHP

HEIGHT: 6-6 BATS: R BORN: April 9, 1998 in Canton, GA

WEIGHT: 234 THROWS: R RESIDES: Canton, GA

SIGNED BY: Ethan Purser OBTAINED: 5th Round Selection by Cleveland in 2019 MLB Draft

SCHOOL: Georgia State

CAREER HIGHLIGHTS: 2019- Led the Sun Belt in strikeouts with 112, the second-highest mark in Georgia State history...owns lowest career ERA in Georgia State history (3.81)...named Second Team All-Sun Belt Conference in 2018 and 2019...highest drafted player out of Georgia State in school history...played on the U.S. Collegiate National Team in 2017.

YEAR	CLUB	W-L	ERA	G	GS	CG	SHO	SV	IP	Н	R	ER	HR	НВ	ВВ	SO	WP	BK	AVG	SLG	OBP
2019	AZL Cleveland Blue	1-2	3.12	7	5	0	0	0	17.1	13	8	6	2	0	3	26	0	0	.206	.317	.242
	Mahoning Valley	0-1	2.30	6	6	0	0	0	15.2	11	8	4	0	0	4	27	2	0	.183	.217	.234
Minorl	ne Totals	1_3	2 73	13	11	0	0	0	33 N	2/	16	10	2	0	7	53	2	0	105	268	238

GALLAGHER, Nick RHP

HEIGHT: 6-3 BATS: R BORN: September 9, 1995 in Iowa City, IA

WEIGHT: 213 THROWS: R RESIDES: North Liberty, IA

SIGNED BY: Steve Abney OBTAINED: 16th Round Selection by Cleveland in 2017 MLB Draft

SCHOOL: Iowa

CAREER HIGHLIGHTS: 2019-Placed on IL from May 27-August 19 with a right shoulder strain... 2018 - Limited to 18 games due to right elbow strain that forced him to DL from July 5-August 18.

YEAR	CLUB	W-L	ERA	G	GS	CG	SHO	SV	IP	Н	R	ER	HR	HB	BB	SO	WP	BK	AVG SL	G OBP
2018	Lake County	2-2	4.00	18	6	0	0	1	54.0	55	33	24	6	2	14	54	5	2	.256 .41	9 .307
2019	Lake County	0-0	0.00	4	0	0	0	0	9.0	5	0	0	0	1	0	4	0	0	.172 .20	7 .194
	AZL Cleveland Red	0-1	27.00	3	0	0	0	0	2.2	7	8	8	1	0	2	3	1	0	.438 .87	5 .500
	AZL Cleveland Blue	1-0	0.00	3	0	0	0	0	3.0	1	0	0	0	0	0	4	0	0	.100 .10	0 .100
	Lynchburg	1-1	4.89	10	5	0	0	1	35.0	25	22	19	2	1	24	44	8	0	.198 .31	7 .331
Minor	Lge. Totals	4-4	4.43	38	11	0	0	2	103.2	93	63	51	9	4	40	109	14	2	.235 .38	1 .311

GARCÍA, Frederic RHP HEIGHT: 6-4 BATS: R BORN: December 17, 2000 in Azua, DR WEIGHT: 197 THROWS: R RESIDES: Azua, DR OBTAINED: Non-Drafted Free Agent (4/16/18) YEAR CLUB **ERA** GS CG SHO SV HR HB BB SO WP BK AVG SLG OBP DSL Co-Op 6.64 20 1 Λ 224 403 475 **N-1** n n Λ 15 DSL Cleveland 0-0 27.00 1 n 0 0 0 0.2 0 2 2 0 2 3 0 2 0 .000 .000 .714 2019 DSL Cleveland 0-3 7.84 18 0 0 31.0 39 33 27 4 20 20 320 .451 .442 Minor Lge. Totals 0-4 7.62 31 Δ n 0 1 52.0 54 57 44 5 8 58 35 34 2 .283 .429 .462 GARCÍA, Luis A. RHP HEIGHT: 6-1 BATS: R BORN: August 15, 2002 in Hato Mayor, Dominican Republic WEIGHT: 180 THROWS: R RESIDES: Hato Mayor, Dominican Republic OBTAINED: Non-Drafted Free Agent (11/18/19) GARCÍA, Luis D. RHP HEIGHT: 6-4 BATS: R BORN: June 23, 2000 in Maracaibo, VZ WEIGHT: 242 THROWS: R RESIDES: Maracaibo, VZ OBTAINED: Non-Drafted Free Agent (7/15/16) CAREER HIGHLIGHTS: 2019- Tied for the AZL lead with 7 wins and finished first with 66.1 innings pitched... finished in the top 10 in WHIP (6th, 1.03) and opponent batting average (8th, .215)... 2018 - Led AZL Cleveland Red in innings (48.0). YEAR CLUB W-L ERA G GS CG SHO SV ΙP R ER HR HB SO WP BK AVG SLG OBP BB DSL Cleveland 3-3 2.31 14 66.1 58 34 17 19 .236 .337 .303 2017 2018 AZL Cleveland Red 4-1 4.31 10 7 ŏ ŏ Ŏ 48.0 57 27 23 11 39 5 .300 .426 .337 19 215 300 .257 2019 AZL Cleveland Blue 2.58 66.1 44 Minor Lge. Totals 14-4 2.94 38 32 0 0 0 180.2 168 87 59 8 45 135 8 .246 .348 .296 GARCÍA, Mike RHP HEIGHT: 6-4 BORN: August 11, 2000 in Palo Negro, VZ BATS: R WEIGHT: 211 THROWS: R RESIDES: Maracay, VZ SIGNED BY: Antonio Caballero & Koby Perez OBTAINED: Non-Drafted Free Agent (8/11/16) CAREER HIGHLIGHTS: 2019- Placed on the IL from June 17-September 12 after undergoing right elbow surgery. AVG SLG OBP **ERA** G GS CG SHO SV IΡ R ER HR HB BB SO WP BK 2017 59.0 38 DSL Cleveland 3.81 n .274 .398 .346 1_7 n n Λ 4 5 34 .225 2018 DSL Cleveland 1-2 2.05 5 5 0 0 0 22.0 12 6 5 4 8 11 4 0 .169 .286 AZL Cleveland Red 4-0 3.12 0 0 0 26.0 25 9 9 2 4 9 41 3 0 .243 359 .328 2019 DID NOT PITCH (INJURY) Minor Lge. Totals 6-9 3.28 25 19 0 39 7 39 86 18 0 248 358 .33 0 0 107.0 99 53 13 GARCÍA, Victor RHP HEIGHT: 6-0 BORN: Feb. 8, 2003 in Constanza, Dominican Republic BATS: R WEIGHT: 178 THROWS: R RESIDES: Constanza, Dominican Republic OBTAINED: Non-Drafted Free Agent (7/2/19) GARCÍA, Yonaiker RHP HEIGHT: 6-0 BATS: R BORN: December 15, 2000 in Ocumare del Tuy, VZ WEIGHT: 201 THROWS: R RESIDES: Lander, VZ OBTAINED: Non-Drafted Free Agent (6/1/18) ID YEAR CLUB ERA GS CG SHO SV P FR HR HB RR SO WP BK AVG SLG OBP W-L G 2018 DSL Cleveland 10.80 2 0 0 0 1.2 0 2 2 0 2 1 .000 .000 .375 1 1 1 2019 DSL Cleveland 0-1 6.86 13 0 0 0 21.0 17 21 16 20 23 0 .218 .372 .415 Minor Lge. Totals 0-1 7.15 15 0 0 0 0 22.2 17 23 18 1 8 22 24 6 1 .205 .349 .412

GARZA, Justin RHP HEIGHT: 5-11 BATS: R BORN: March 20, 1994 in Glendora, CA WFIGHT: 168 THROWS: R RESIDES: Ontario, CA SIGNED BY: Jason Smith OBTAINED: 8th Round Selection by Cleveland in 2015 MLB Draft SCHOOL: Cal State Fullerton CAREER HIGHLIGHTS: 2019-Finished tied for 7th in the Carolina League in strikeouts (109)...2018- Named Carolina League Pitcher of the Week in consecutive weeks (April 9-15, 16-22)...limited to 18 starts due to two DL stints: May 4-22 (right elbow strain) and July 12-August 22 (left oblique strain)...2015- Reconstructive surgery on right elbow during college junior season (May 27)...All-American at CSF. ERA GS CG SHO SV ID SO WP BK AVG SLG OBP YEAR CLUB W-L G н R ER HR HB BB 2016 AZL Cleveland 0-2 7.00 6 4 0 9.0 12 8 6 9 .324 .378 .500 1 2017 Lake County 4-6 5.83 26 8 3 952 97 72 62 12 6 46 28 9 1 265 462 352 2018 Lynchburg 5-6 3.71 16 16 0 0 0 68.0 56 31 28 5 4 22 69 2 0 .227 .344 .297 2 2 0 n 7 Mahoning Valley 0.00 0 0 0 0 0 .091 .091 .091 2019 Lynchburg 6-9 4.99 29 20 0 0 119.0 126 74 66 13 10 56 109 11 0 .275 .428 .362 .259 .412 .346 15-23 4.91 50 n 4 298.2 185 163 26 131 280 23 Minor Lge. Totals 79 n 293 30 1 INF GENAO, Angel BORN: May 19, 2003 in Castillo, DR HEIGHT: 5.9 BATS: S WEIGHT: 135 THROWS: R RESIDES: Castillo, DR OBTAINED: Non-Drafted Free Agent (1/15/21) GERVACIO, Yeury LHP HEIGHT: 5-11 BATS: L BORN: July 1, 1999 in La Romana, DR WEIGHT: 187 THROWS: L RESIDES: Higuey, DR OBTAINED: Minor League Free Agent (6/14/18) YEAR CLUB W-L CG SHO S۷ ΙP HR HB ВВ SO WP BK AVG SLG OBP **ERA** G GS 2018 DSL Cleveland 2-1 5.93 9 4 0 0 0 27.1 34 22 18 2 3 14 26 0 0 .321 .443 .408 .200 .306 .293 2019 DSL Cleveland 1-4 3.55 12 12 n n 0 50.2 36 24 20 24 49 9 Minor Lge. Totals 3-5 4.38 16 0 0 0 78.0 70 46 38 5 4 38 75 9 .245 .357 .337 GÓMEZ, Henyer INF HEIGHT: 5-8 BATS: S BORN: August 26, 2002 in Loma de Cabrera, DR WEIGHT: 141 THROWS: R RESIDES: Loma de Cabrera. DR OBTAINED: Non-Drafted Free Agent (8/31/18) F

3B HR RBI SH SF HBP BB SLG OBP OPS YEAR CLUB G R SO SB CS AVG AB 2B 2019 DSL Cleveland .180 54 205 28 0 12 0 26 14 .249 .282 .531 12 37 6 4 3 61 GÓMEZ, Jhoan INF HEIGHT: 5-7 BATS: S BORN: Oct. 29, 2002 in Barlovento, Venezuela WFIGHT: 151 THROWS: R RESIDES: Barlovento, Venezuela OBTAINED: Non-Drafted Free Agent (7/2/19) GÓMEZ, Yorman RHP

WEIGHT: 177 THROWS: R RESIDES: Coro, VZ
OBTAINED: Non-Drafted Free Agent (7/4/19)

GONZÁLEZ, Esteban OF

BORN: Nov. 10, 2002 in Coro, VZ

HEIGHT: 5-7 BATS: L BORN: March 19, 2003 in Maracaibo, Venezuela
WEIGHT: 147 THROWS: R RESIDES: Maracaibo, Venezuela
OBTAINED: Non-Drafted Free Agent (7/2/19)

HEIGHT: 5-11

BATS: R

GONZÁLEZ, Gian Paul C HEIGHT: 5-10 BORN: January 11, 1996 in Bayamon, PR WEIGHT: 190 THROWS: R RESIDES: Toa Alta, PR SIGNED BY: Mike Soper OBTAINED: 20th Round by Cleveland in 2014 MLB Draft YEAR CLUB AVG G AΒ R н 2R 3R HR RRI SH SF HBP RR SB CS SLG ORP OPS Е 2014 AZL Cleveland 176 34 4 6 5 6 9 176 .300 .476 2 AZL Cleveland 274 26 84 9 23 2 0 n 2 3 9 27 1 n 298 361 658 0 Mahoning Valley 87 20 3 0 0 2 2 0 4 27 0 0 264 .264 5 2016 230 26 5 0 528 2017 Mahoning Valley .125 32 96 6 12 1 Λ Λ 7 Λ 1 3 9 29 n n .135 220 356 1 2018 Lynchburg 217 6 23 3 5 2 0 n 1 n n 2 9 n n 304 308 612 1 1 233 8 30 3 7 2 0 4 0 0 0 2 11 0 0 400 .281 .681 1 Lake County Akron .091 3 11 0 1 0 0 n 1 0 0 0 0 5 0 0 .091 .091 .182 1 Mahoning Valley .243 13 37 2 9 0 0 n 2 1 0 0 6 15 2 1 .243 .349 .592 0 2019 Akron .128 16 47 3 6 1 0 0 1 5 0 0 7 19 0 0 .149 .241 .390 1 31 Λ Λ Λ n n 065 094 158 2 Lake County 065 10 2 Λ Λ Λ 11 Λ Minor Lge. Totals .190 151 480 35 91 11 n 1 30 10 2 46 162 3 1 .219 .269 .488 14 GONZÁLEZ, Joab INF HEIGHT: 5-10 BORN: December 2, 1999 in Arecibo, Puerto Rico BATS: R WEIGHT: 172 THROWS: R RESIDES: Arecibo, Puerto Rico SIGNED BY: Garrick Chaffee OBTAINED: 24th Round by Cleveland in 2019 MLB Draft SCHOOL: New Mexico JC (NM) Ε YEAR CLUB G AB 2B 3B HR RBI SH SF HBP BB SO SB CS SLG OBP OPS AZL Cleveland Blue .375 13 32 3 0 0 4 .469 .447 .916 6 Mahoning Valley 200 37 115 23 13 0 9 38 3 0 252 256 508 4 20 2 .301 .600 10 Minor Lge. Totals 238 50 1/17 35 Λ 1 1 17 2 1 13 11 5 1 299 INF GONZÁLEZ, Marcos HEIGHT: 5-0 BORN: October 12, 1999 in San Cristobal, DR RATS- P WEIGHT: 183 THROWS: R RESIDES: Bani. DR OBTAINED: Non-Drafted Free Agent (7/2/16) YEAR CLUB AVG G AB 3B RBI SH SF HBP SO SB CS SLG OBP OPS Ε 2017 DSL Cleveland .274 56 31 59 0 24 28 .321 .371 .691 20 4

GONZÁLEZ, Oscar

.305 35 131 22 40 7 2 3 20 2 0 6 14 28 4 4 458 .397 .855 12

206

.279 102 380 57 106 15 2 5 48 3 2 9 54 67 21 8 368 380 .748 35

OF

HEIGHT: 6-4 WEIGHT: 236

AZL Cleveland Blue

Lake County

Minor Lge. Totals

2018

2019

BATS: R THROWS: R

11 34 4

BORN: January 10, 1998 in Sabana Grande de Palenque, DR

4 0 .324 .372 .696 3

11

RESIDES: San Cristobal, DR OBTAINED: Non-Drafted Free Agent (7/2/14)

0

7

CAREER HIGHLIGHTS: 2018 - Finished 4th in Midwest League in total bases (201)... 2017 - Named New York-Penn League Midseason All-Star... 2016 - Named Arizona League Most Valuable Player...tied for league lead with 8 home runs and led league with .566 slugging percentage.

4 0 0 0 9

YEAR	CLUB	AVG	G	AB	R	Н	2B	3B	HR	RBI	SH	SF	HBP	BB	SO	SB	CS	SLG	OBP	OPS	Ε
2015	DSL Cleveland	.203	70	256	25	52	17	1	4	38	0	4	3	19	65	1	3	.324	.262	.587	4
2016	Mahoning Valley	.000	1	3	0	0	0	0	0	0	0	0	0	1	1	0	0	.000	.250	.250	1
	AZL Cleveland	.303	40	145	30	44	10	2	#8	26	0	1	1	8	57	4	0	*.566	.342	.907	3
2017	Mahoning Valley	.283	55	237	20	67	16	0	3	34	0	2	2	5	61	0	0	.388	.301	.689	5
2018	Lake County	.292	114	462	52	135	25	1	13	52	0	4	2	12	107	5	6	.435	.310	.745	12
2019	Akron	.188	29	96	7	18	5	0	1	9	0	1	0	3	17	0	0	.271	.210	.481	3
	Lynchburg	.319	96	385	46	123	22	3	8	61	1	2	2	12	66	7	5	.455	.342	.796	3
Minor	Lge. Totals	.277	405	1584	180	439	95	7	37	220	1	14	10	60	374	17	14	.416	.305	.721	31

GREENE, Isaiah OF

HEIGHT: 6-1

WEIGHT: 180

BATS: L THROWS: L BORN: Aug. 29, 2001 in Riverside, CA RESIDES: Corona, CA

OBTAINED: Acquired with INF Andrés Giménez, INF Amed Rosario and RHP Josh Wolf from NY Mets for SS Francisco Lindor and RHP Carlos Carrasco. (1/7/2021)

CAREER HIGHLIGHTS: New York's second round pick in the recent 2020 MLB Draft (69th overall comp. selection from PHI) out of Corona (CA) High School. Senior season at Corona was limited to just five games, but the former University of Missouri committentered the draft as the 49th-rated amateur prospect (Baseball America) and is now rated 22nd overall in the Cleveland system (MLB Pipeline).

GUTIÉRREZ, Carlos INF

HEIGHT: 5-6 BATS: L BORN: June 18, 2004 in Barquisimeto, VZ WEIGHT: 135 THROWS: L RESIDES: Barquisimeto, VZ

OBTAINED: Non-Drafted Free Agent (1/15/21)

GUTIÉRREZ, Jhonneyver RHP

HEIGHT: 6-5 BATS: R BORN: December 24, 1998 in Distrito San Fernando, VZ WEIGHT: 200 THROWS: R RESIDES: San Fernando de Apure, VZ

NEIGHT: 200 THROWS: R RESIDES: San Fernando de Apure, VZ
OBTAINED: Non-Drafted Free Agent (11/24/15)

CAREER HIGHLIGHTS: 2018 - Tied for 3rd in Arizona League in innings (58.2) and led AZL Cleveland Blue in starts (10) and innings...2017 - Did not pitch (injured).

YEAR CLUB **ERA** G GS CG SHO SV ΙP R ER HR HB BB SO WP BK 2016 DSL Cleveland 3-5 5.50 0 54 0 41 33 29 30 8 0 .271 .360 .364 2017 INJURED -- DID NOT PLAY 2018 AZL Cleveland Blue 2-5 4.14 12 10 0 n n 58.2 64 40 27 3 4 18 42 3 2 .281 .395 .341 3 .233 .350 .361 2019 AZL Cleveland Blue 2-1 4.20 5 2 0 n n 15.0 14 7 2 9 14 1 0 .500 2-5 7.31 28 1 36 23 327 Mahoning Valley 8 6 8 .388 Minor Lge. Totals 9-16 5.19 38 33 0 0 156.0 172 111 90 7 16 64 101 15 2 .281 397 .36 0

HALPIN, Petey OF

HEIGHT: 6-0 BATS: L BORN: May 26, 2002 in San Mateo, CA

WEIGHT: 185 THROWS:R RESIDES: San Mateo, CA
SIGNED BY: Carlos Muniz OBTAINED: 3rd Round Selection (95th overall) by Cleveland in 2020 MLB Draft

SIGNED BY: Carlos Muniz OBTAINED: 3 SCHOOL: Mira Costa HS (Manhattan Beach, CA)

CAREER HIGHLIGHTS: Listed as the No. 23 prospect according to MLB.com entering the 2021 season... competed in the inaugural High School MLB All-star game in Cleveland in 2019

HANKINS, Ethan RHP

HEIGHT: 6-6 BATS: R BORN: May 23, 2000 in Atlanta, GA

WEIGHT: 238 THROWS: R RESIDES: The Villages, FL

SIGNED BY: CT Bradford OBTAINED: 1st Round Selection (35th overall) by Cleveland in 2018 MLB Draft

SCHOOL: Forsyth Central HS (GA)

CAREER HIGHLIGHTS: Listed as the No. 10 prospect in the Cleveland Farm System according to MLB.com entering the 2021 season.

YEAR CLUB **ERA** GS CG SHO SV ΙP ER HR HB BB SO WP BK AVG SLG OBP 308 .385 .357 2018 AZL Cleveland Red 0-0 6.00 0 0 0 0 2019 Lake County 0-3 4.64 5 5 n n n 21.1 20 12 11 3 1 12 28 1 1 .250 .400 .351 9 8 0 0 0 38.2 23 .217 .294 Mahoning Valley 1.40 10 6 4 18 43 3 0 .178 2020 ALTERNATE TRAINING SITE Minor Lge. Totals 0-3 2.71 16 15 0 0 0 63.0 47 24 19 4 6 30 77 4 .212 .293 .318

HART, Zach RHP

HEIGHT: 6-4 BATS: R BORN: May 17, 1997 in Hartford, CT WEIGHT: 237 THROWS: R RESIDES: Rindge, NH

SIGNED BY: Mike Kanen OBTAINED: 10th Round Selection by Cleveland in 2019 MLB Draft

SCHOOL: Franklin Pierce NH

VEAR CLIB W.J. FRA G. GS. CG. SHO. S.V. I.P. H. R. FR. HR. HR. BB. S.O. WP. BK.

YEAR CLUB ERA G GS CG SHO SV Н R ER HR HB BB SO WP BK AVG SLG OBP AZL Cleveland Red 2-0 3.44 9 0 18.1 18 6 2 .254 .408 .313 AZL Cleveland Blue 0-1 12.86 n n n 7.0 15 10 10 n 469 .844 .514 Minor Lge. Totals 2-1 6.04 13 0 0 0 25.1 33 23 17 4 1 9 36 3 .320 .544 .374

HARTSON, Brock RHP

HEIGHT: 6-2 BATS: R BORN: August 9, 1993 in Houston, TX WEIGHT: 198 THROWS: R RESIDES: Pearland, TX

SIGNED BY: Kyle Van Hook OBTAINED: 21st Round Selection by Cleveland in 2015 MLB Draft

SCHOOL: Univ. Texas-San Antonio

CAREER HIGHLIGHTS: 2018 - Retired from baseball, returned in 2019...2017 - Led Carolina League in ERA (3.06) and ranked 2nd in opponent batting average (.220)...named CL Midseason All-Star and tossed scoreless inning for Northern Division...also named CL Pitcher of the Week for August 7-13; tossed 6.0 innings and struck out 5 in win over Carolina...2016 - Began the season with Lake County and led the team with a 2.86 ERA (minimum 40.0 innings)...went 9-6 with a 3.20 ERA between Lake County and Lynchburg, the 5th-lowest ERA among all CLE Minor Leaguers.

YEAR	CLUB	W-L	ERA	G	GS	CG	SHO	SV	IP	Н	R	ER	HR	HB	BB	SO	WP	BK	AVG	SLG	OBP
2015	Mahoning Valley	4-1	1.66	14	3	0	0	0	38.0	27	12	7	1	0	15	29	6	0	.197	.241	.275
2016	Lynchburg	2-1	4.18	6	6	0	0	0	32.1	38	16	15	4	1	7	26	0	0	.290	.473	.329
	Lake County	7-5	2.86	20	10	1	0	0	94.1	87	36	30	7	2	20	69	3	0	.243	.383	.286
2017	Lynchburg	6-5	*3.06	23	19	0	0	1	129.1	104	51	44	11	5	31	88	3	0	.220	.336	.275
2019	Lake County	1-1	18.90	2	1	0	0	0	3.1	7	8	7	1	0	6	3	0	0	.438	.750	.591
	AZL Cleveland Red	0-0	9.00	1	1	0	0	0	2.0	3	2	2	0	0	1	4	0	0	.375	.500	.444
	Lynchburg	2-3	2.91	10	8	0	0	0	43.1	36	16	14	4	3	15	37	1	1	.226	.340	.305
Minor	Lge. Totals	22-16	3.13	76	48	1	0	1	342.2	302	141	119	28	11	95	256	13	1	.236	.360	.293

HEREDIA, Erick RHP HFIGHT: 6-4 BATS: R BORN: March 17, 1997 in Santo Domingo Centro, DR WEIGHT: 185 THROWS: R RESIDES: San Cristobal, DR OBTAINED: Minor League Free Agent (6/6/18) YEAR CLUB W-L **ERA** CG SHO SV R ER HR HB BB SO WP BK 2016 DSI Phillies 1 15 41 2 294 353 429 2 n 5 1 0 2017 DSL Phillies 0-6 3.67 13 12 0 0 0 49.0 54 36 20 0 7 26 39 10 0 .274 .350 .373 2018 DSL Cleveland 2-5 3.68 16 0 0 3 29.1 25 19 12 3 2 14 27 8 0 .227 .373 .320 DSL Cleveland 1-0 3.49 17 38.2 41 18 0 273 .407 .321 2019 15 Minor Lge. Totals 3-11 3.63 48 14 0 0 6 121.1 125 75 49 6 11 53 26 0 .264 .373 .347 HERNÁNDEZ, Allan RHP HEIGHT: 6-4 BATS: R BORN: July 19, 2001 in Annapolis, MD WEIGHT: 253 THROWS: R RESIDES: Miami, FL SIGNED BY: Jhonathan Leyba OBTAINED: 12th Round Selection by Cleveland in 2019 MLB Draft SCHOOL: Miami Christian HS (Miami, FL) ERA G GS CG SHO SV R ER HR HB BB SO WP BK AVG SLG OBP .265 .327 .464 6.57 12.1 15 9 0 4 15 16 9 C HERNÁNDEZ, Wilmer HEIGHT: 5-11 BATS: R BORN: Sept. 10, 2002 in Pimentel, DR WEIGHT: 175 THROWS: R RESIDES: Pimental, DR OBTAINED: Minor League Free Agent (8/22/19) LHP HERRIN, Tim HEIGHT: 6-6 BATS: I BORN: October 8, 1996 in Munsier, IN WEIGHT: 236 THROWS: L **RESIDES: Terre Haute, IN** SIGNED BY: Pete Loizzo OBTAINED: 29th Round Selection by Cleveland in 2018 MLB Draft SCHOOL: Indiana CAREER HIGHLIGHTS: 2019- Finished 6th in the New York-Penn League in saves (6). YEAR CLUB W-L ERA G GS CG SHO SV ΙP Н R ER HR HB BB SO WP BK AVG SLG OBP 2018 AZL Cleveland Blue 0-1 6.16 3 19.0 13 1 0 8 2 .354 .476 .407 2019 Lake County 1-0 4 85 12 n n n 1 26.0 22 15 14 3 1 12 19 4 n 234 351 324 Mahoning Valley 1-0 0.00 11 0 6 17.0 9 4 0 0 10 0 .150 .183 .177 Minor Lge. Totals 2-1 3.92 36 n n 0 10 62.0 60 36 27 4 22 51 .254 .352 .318 HICKMAN, Mason RHP HEIGHT: 6-6 BATS: R BORN: Dec. 23, 1998 in Salt Lake City, UT WEIGHT: 235 THROWS: R RESIDES: Hendersonville, TN SIGNED BY: Mike Bradford OBTAINED: 5th Round Selection by Cleveland in 2020 MLB Draft SCHOOL: Vanderbiilt HIDALGO, Reyden INF BORN: May 7, 2004 in Santa Teresa del Tuy, VZ HEIGHT: 5-7 BATS: L WEIGHT: 120 THROWS: R RESIDES: Santa Teresa del Tuy. VZ OBTAINED: Non-Drafted Free Agent (1/15/21) HILLMAN, Juan LHP HEIGHT: 6-1 BATS: L

BORN: May 15, 1997 in Winter Haven, FL WFIGHT: 215 THROWS: L RFSIDES: Gotha, FL

SIGNED BY: Mike Soper OBTAINED: 2nd Round Selection by Cleveland in 2015 MLB Draft

SCHOOL: Olympia HS (FL)

CAREER HIGHLIGHTS: 2019- Led the Carolina League in earned run average (3.85) and opponent batting average (.269), as well as tied for 4th in games started (25)... 2017 - Led Lake County with 7 wins, 137.2 innings pitched and 101 strikeouts...tied for 2nd in Midwest League in starts (26) and 3rd in innings... 2016 - Entered season ranked No. 11 prospectin CLE organization (Baseball America)...ranked 2nd in New York-Penn League in starts (15)... also led Mahoning Valley with 63 0 innings...New York-Penn League Mid-Season All-Star... 2015 - Name Perfect Game USA 1st Team Preseason All-American and Florida All-Region First Team...godson of former Major League pitcher Tom Gordon.

YEAR	CLUB	W-L	ERA	G	GS	CG	SHO	S۷	IP	Н	R	ER	HR	ΗВ	BB	SO	WP	BK	AVG	SLG	OBP
2015	AZL Cleveland	0-2	4.13	8	6	0	0	0	24.0	26	13	11	0	3	5	20	1	2	.286	.440	.337
2016	Mahoning Valley	3-4	4.43	15	15	0	0	0	63.0	66	36	31	5	6	24	47	3	1	.268	.423	.344
2017	Lake County	7-10	6.08	26	26	0	0	0	137.2	158	102	93	22	10	48	101	9	2	.290	.491	.355
2018	Lake County	6-12	5.18	26	26	0	0	0	128.2	140	95	74	7	6	52	110	21	2	.273	.411	.341
2019	Lynchburg	6-12	3.85	25	25	0	0	0	140.1	147	77	60	10	10	41	99	10	0	.269	.397	.328
Minor	Lge. Totals	22-40	4.90	100	98	0	0	0	493.2	537	323	269	44	35	170	377	44	7	.277	.432	.342

HOLLAND, Korey OF

HEIGHT: 6-0 BATS: R BORN: January 1, 2000 in Houston, TX

WEIGHT: 186 THROWS: R RESIDES: Houston, TX

SIGNED BY: Kyle Van Hook OBTAINED: 14th Round Selection by Cleveland in 2018 MLB Draft

SCHOOL: Langham Creek HS (TX)

YEAR CLUB HR RBI SH SF HRP BB SLG ORP AB P 3R SO SB CS OPS F AZL Cleveland Red .245 .298 .400 .698 2019 Mahoning Valley 212 18 165 35 1 2 1 26 53 5 2 201 333 624 259 58 12 293 .358 3 Minor Lge. Totals .224 79 17 Λ 23 6 40 23 Λ .652

OF **HOLMES**, Quentin

HEIGHT: 6-2 BATS: R BORN: July 7, 1999 in Queens, NY WFIGHT: 186 THROWS: R

RESIDES: Casa Grande, AZ

SIGNED BY: Mike Kanen OBTAINED: 2nd Round (64th overall) by Cleveland in 2017 MLB Draft

SCHOOL: Monsignor McClancy Memorial HS (NY)

CAREER HIGHLIGHTS: 2018 -Limited to seven games due to a left hamstring strain... amed Fastest Baserunner in CLE Farm System entering 2018 and 2019 by **Baseball America... 2017** - Tied for 1st on AZL Cleveland in stolen bases (5)... named 2016-17 **Gatorade** Player of the Year for New York and 2017 Rawlings Perfect Game Pre-Season All-American and member of U18 U.S. National Team.

Y	EAR	CLUB	AVG	G	AB	R	Н	2B	3B	HR	RBI	SH	SF	HBP	ВВ	so	SB	CS	SLG	OBP	OPS	Ε
20	017	AZL Cleveland	.182	41	159	22	29	5	3	2	15	1	1	0	8	61	5	4	.289	.220	.510	2
20	018	AZL Cleveland Blue	000. e	1	2	0	0	0	0	0	0	0	0	0	0	1	0	0	.000	.000	.000	0
		AZL Cleveland Red	.158	6	19	5	3	1	0	0	1	0	0	0	4	7	2	1	.211	.304	.515	0
20	019	Lake County	.175	112	412	54	72	15	4	6	26	2	4	5	36	159	23	9	.274	.247	.522	9
M	linor l	Lge. Totals	.176	160	592	81	104	21	7	8	42	3	5	5	48	228	30	14	.275	.241	.517	11

IDROGO, Cesar INF

HEIGHT: 5-11 BATS: S BORN: March 26, 2001 in San Antonio de Maturin, VZ WEIGHT: 195 THROWS: R RESIDES: San Antonio de Capayacuar, VZ OBTAINED: Non-Drafted Free Agent (7/2/17)

YEAR CLUB ORP AVG G AR P н 2R 3R HR RBI SH SF HRP BB SO SB CS SI G OPS F DSL Cleveland 45 165 18 8 28 2 16 .361 .797 AZL Cleveland Red .243 49 173 19 42 7 2 0 4 0 16 31 9 5 .306 .301 .607 5 Minor Lge. Totals .275 94 338 37 93 15 4 3 51 1 7 2 29 47 16 5 .370 .330 .700 10

JANCZAK, Jared RHP

HEIGHT: 6-0 BATS: R BORN: June 23, 1995 in Belton, TX WEIGHT: 213 THROWS: R RESIDES: Fort Worth, TX

SIGNED BY: Garrick Chaffee OBTAINED: 31st Round Selection by Cleveland in June, 2019 Draft

SCHOOL: Texas Christian

YEAR CLUB CG SHO SV HR HB BB SO WP BK AVG SLG OBP ERA G GS ID R ER 15.2 2019 AZL Cleveland Blue 4.02 15 0 16

RHP JENKINS, Liam

HEIGHT: 6-8 BATS: R BORN: April 9, 1997 in Mokena, IL

WEIGHT: 242 THROWS: R RESIDES: Mokena, IL

OBTAINED: 17th Round Selection by Cleveland in June, 2018 Draft SIGNED BY: Bob Mayer

SCHOOL: Louisville

YEAR CLUB CG SHO SV ΙP SO WP BK AVG SLG OBP ERA GS ER HR HB BB 4-0 4 91 14 22 0 18 37 3 0 .228 .266 .374 2018 AZL Cleveland Blue 0 0 3 16 2019 Mahoning Valley 0-6 4.03 14 11 0 0 58.0 55 35 26 0 6 31 44 255 .343 .359 4.28 11 0 0 0 38 0 9 47 8 .247 .322 .363 Minor Lge. Totals 4-6 80.0 73 48

JEREZ, Miguel C

HFIGHT: 6-2 BATS: R BORN: October 24, 1997 in Santo Domingo Centro, DR RESIDES: Santo Domingo Este, DR WFIGHT: 220 THROWS: R

OBTAINED: Non-Drafted Free Agent (3/21/16)

CAREER HIGHLIGHTS: 2018 - Named Most Valuable Player of Arizona League... Selected to Arizona League Postseason All-Star team...led Arizona League in home runs (14), total bases (101) and slugging percentage (.577), tied for 1st in RBI (37), finished 2nd in OPS (.937) and tied for 9th in doubles (11).

YEA	R CLUB	AVG	G	AB	R	Н	2B	3B	HR	RBI	SH	SF	HBP	BB	SO	SB	CS	SLG	OBP	OPS	Е
2016	DSL Cleveland	.208	38	125	14	26	6	1	1	14	0	1	1	22	31	3	2	.296	.329	.625	10
2017	 AZL Cleveland 	.218	30	110	11	24	8	0	1	12	0	0	1	8	37	1	0	.318	.277	.595	3
2018	8 AZL Cleveland Blue	.274	48	175	30	48	11	0	*14	#37	0	1	3	21	56	2	0	*.577	.360	.937	0
2019	Lake County	.176	80	262	30	46	11	0	10	36	0	2	9	33	96	1	0	.332	.288	.620	9
Mine	or Lge. Totals	.214	196	672	85	144	36	1	26	99	0	4	14	84	220	7	2	.387	.313	.700	22

JIMÉNEZ, Diarlin RHP

HEIGHT: 6-5 BATS: R BORN: March 18, 2000 in Santo Domingo Centro, DR THROWS: R RESIDES: Cristo Rey, DR WFIGHT: 232

OBTAINED: Non-Drafted Free Agent (12/21/16)

CAREER HIGHLIGHTS: 2019- Tied for second in the AZL in starts (12)... 2018 - Led Dominican Summer League in starts (15).

YEAR CLUB ERA GS CG SHO R ER HR HR RR AVG SLG OBP 2017 DSL Cleveland 4.98 *52 #36 20 298 .370 .361 10 65.0 12 2018 DSL Cleveland 1-5 3.18 15 *15 0 0 0 65.0 68 44 23 2 4 23 46 10 2 .260 .324 .325 2019 AZL Cleveland Blue 1-4 4.66 12 0 48.1 60 46 43 16 308 .405 .404 Minor Lge. Totals 6-15 4.24 37 0 0 0 178.1 207 142 84 5 18 71 136 6 .287 .363 .361

JIMÉNEZ, Pablo OF

HEIGHT: 6-3 BATS: R BORN: February 6, 1999 in Santo Domingo Centro, DR

RESIDES: Santo Domingo, DR WEIGHT: 205 THROWS: R OBTAINED: Non-Drafted Free Agent (7/2/15)

CAREER HIGHLIGHTS: 2018 - Tied for 9th in Arizona League in home runs (5).

2B 3B HR RBI SH SF HBP BB SO SB CS SLG OBP OPS Е 183 47 45 0 388 .303 .691 6 2016 DSI Cleveland 257 52 8 0 11 2 3 2017 DSL Cleveland 224 26 85 18 19 0 6 0 4 17 26 2 3 .282 .374 .656 8 2 .301 3 DSL Co-Op .253 25 87 13 22 2 14 0 0 5 17 0 .425 .726 2018 AZL Cleveland Red .208 22 23 n 425 267 602 0 3/ 106 19 6 1 5 0 1 1 8 50 2019 AZL Cleveland Blue .150 33 107 18 16 2 3 14 10 54 0 0 .308 250 558 3 Minor Lge. Totals .222 170 568 84 126 26 8 14 73 1 6 13 51 192 2 7 .370 .298 .667 15

RHP JONES, Jordan

HEIGHT: 6-1 BATS: R BORN: October 2, 1997 in Seattle, WA

WEIGHT: 201 THROWS: R RESIDES: Kent, WA

SIGNED BY: Conor Glassey OBTAINED: 16th Round Selection by Cleveland in 2019 MLB Draft

SCHOOL: Washington

ΙP YEAR CLUB **ERA** G GS CG SHO SV R ER HR HB BB SO WP BK AVG SLG OBP 2019 AZL Cleveland Blue 3-0 2.17 14 3 0 0 0 30 10 9 9 45 0 0 .227 .295 .282 1 1

KELLY, Kevin RHP

HEIGHT: 6-2 BORN: November 28, 1997 in Springfield, VA RATS: R

WEIGHT: 200 THROWS: R RESIDES: Springfield, VA SIGNED BY: Bob Mayer

> 1-0 2.08 14 0 0 0 2

OBTAINED: 19th Round Selection by Cleveland in the June, 2019 Draft SCHOOL: James Madison

YEAR CLUB ΙP HR HB W-I **ERA** G GS CG SHO SV Н R ER BB SO WP BK AVG SLG OBP AZL Cleveland Red 0.00 3 4.0 4 .267 .267 .267 AZL Cleveland Blue 1-0 2.70 11 0 0 0 0 13.1 14 0 19 0 0 .269 .365 .291 17.1

18 7 4 1 0 2 25 0 0

KRAUTH, Ben LHP

HEIGHT: 5-11 BATS: L BORN: March 10, 1994 in Concord, CA

WEIGHT: 179 THROWS: L RESIDES: Concord, CA

OBTAINED: 16th Round Selection by Cleveland in June, 2016 Draft SIGNED BY: Steve Abney

SCHOOL: Kansas

Minor Lge. Totals

CAREER HIGHLIGHTS: 2018 - Tied for 8th in Carolina League in appearances (38).

YEAR	CLUB	W-L	ERA	G	GS	CG	SHO	SV	IΡ	Н	R	ER	HR	HB	BB	SO	WP	BK	AVG	SLG	OBP
2016	AZL Cleveland	2-0	0.00	7	0	0	0	2	14.0	9	1	0	0	1	0	20	1	0	.184	.184	.196
	Lake County	0-0	3.00	2	0	0	0	0	3.0	3	1	1	1	0	1	1	0	0	.300	.600	.364
	Mahoning Valley	2-0	2.57	7	0	0	0	0	21.0	16	7	6	1	0	6	25	0	0	.213	.293	.272
2017	Lake County	4-2	1.75	23	2	0	0	0	61.2	43	14	12	4	1	30	72	0	0	.205	.305	.305
	Lynchburg	1-0	1.59	10	1	0	0	4	17.0	8	3	3	1	0	9	20	1	0	.145	.236	.266
2018	Lynchburg	4-2	1.99	38	0	0	0	2	68.0	47	18	15	2	2	25	100	3	0	.191	.268	.270
	Akron	0-0	0.00	1	0	0	0	0	2.0	3	1	0	0	0	1	0	0	0	.333	.556	.400
2019	Akron	1-3	4.66	34	0	0	0	1	56.0	50	33	29	9	2	32	53	1	0	.237	.417	.337
	Columbus	0-0	0.00	1	0	0	0	0	0.1	0	0	0	0	0	3	0	0	0	.000	.000	.750
Minor I	Lge. Totals	14-7	2.44	123	3	0	0	9	243.0	179	78	66	18	6	107	291	6	0	.207	.315	.296

.269 .343 .286

KRIEGER, Tyler INF

HEIGHT: 6-2 BATS: S BORN: January 16, 1994 in Laguna Hills, CA

WEIGHT: 190 THROWS: R RESIDES: Johns Creek, GA

SIGNED BY: Brad Tyler OBTAINED: 4th Round Selection by Cleveland in 2015 MLB Draft SCHOOL: Clemson

CAREER HIGHLIGHTS: 2020 - Appeared in 12 games last year during ML Spring Training camp. 2019 - Injuries and illness (gastro) limited him to just 61 games and a .208 (43-for-207) average... Was on IL in June with a left quad strain and then did not play after 7/11 due to an illness. 2018 - Finished 7th in hits (129) and 9th in at-bats (468) in Eastern League…Led Akron in hits (129) and tied for team lead in games played (123). **2017**- Played for Team Israel in the World Baseball Classic prior to season, helping them to a sixth place finish. 2016 - Entered the season ranked as the No. 20 prospect in the Cleveland organization by Baseball America. Recorded 23 game hitting streak from 5/20-6/13, the 3rd-longest streak in all of Minor Leagues. 2015 - Was shutdown after signing to rehab shoulder from previous 2013 surgery at Clemson, where he was named the 1th-best preseason ACC prospect for the 2015 draft by **Perfect Game**.

YEAR	CLUB	AVG	G	AB	R	Н	2B	3B	HR	RBI	SH	SF	ΗВ	BB	SO	SB	CS	SLG	OBP	OPS	Ε
2016	Lake County	.313	69	262	51	82	13	4	3	35	0	4	4	29	66	15	8	.427	.385	.812	11
	Lynchburg	.282	59	220	33	62	13	4	2	23	2	3	4	28	52	6	7	.405	.369	.773	5
2017	Akron	.225	119	418	55	94	25	2	6	43	5	7	8	42	107	12	6	.337	.303	.640	15
2018	Akron	.276	123	468	69	129	22	4	5	55	3	5	4	38	88	19	10	.372	.332	.704	4
2019	Akron	.211	48	161	24	34	6	1	3	17	3	2	3	16	40	8	3	.317	.291	.608	7
	Columbus	.196	13	46	4	9	1	0	1	3	0	0	0	6	13	2	0	.283	.288	.571	2
Minor	Lge. Totals	.260	431	1575	236	410	80	15	20	176	13	21	23	159	366	62	34	.368	.333	.701	44

WORLD BASEBALL CLASSIC RECORD

YEAR	CLUB	AVG	G	AB	R	Н	2B	3B	HR	RBI	SH	SF	HB	BB	SO	SB	CS	SLG	OBP	OPS	Е
2017	Team Israel	.167	6	18	1	3	0	0	0	4	0	0	1	6	4	0	0	-	-	-	0

KWAN, Steven OF

HEIGHT: 5-8 BORN: September 5, 1997 in Los Gatos, CA BATS: I

WFIGHT: 167 THROWS: L RESIDES: Fremont, CA

SIGNED BY: Conor Glassey OBTAINED: 5th Round Selection by Cleveland in the June, 2018 Draft

SCHOOL: Oregon State

CAREER HIGHLIGHTS: 2019- Finished 3rd in the Carolina League in batting average (.280), 5th in on-base percentage (.353), 3rd in hits (134), tied for 6th in doubles (26), tied for 3rd in triples (7), tied for 4th in total bases (183), and 4th in runs (68).

YEAR	CLUB	AVG	G	AB	R	Н	2B	3B	HR	RBI	SH	SF	HBP	BB	SO	SB	CS	SLG	OBP	OPS	Ε
2018	AZL Cleveland Blue	.350	13	40	8	14	2	1	0	4	0	0	1	9	3	2	0	.450	.480	.930	1
	Mahoning Valley	.333	4	12	1	4	1	0	0	1	0	0	0	2	2	1	0	.417	.429	.845	0
2019	Lynchburg	.280	123	479	68	134	26	7	3	39	1	5	4	53	51	11	7	.382	.353	.735	3
Minor	Lge. Totals	.286	140	531	77	152	29	8	3	44	1	5	5	64	56	14	7	.388	.365	.753	4

LABAUT, Randy LHP

HEIGHT: 6-1 BATS: L BORN: October 1, 1996 in Havana, Cuba

WEIGHT: 194 THROWS: L RESIDES: Tampa, FL

SIGNED BY: Ryan Perry OBTAINED: 35th Round Selection by Cleveland in June, 2019 Draft SCHOOL: Arizona

ERA G GS CG SHO SV IP ER HR HB BB SO WP BK AVG SLG OBP 2019 AZL Cleveland Blue 4-0 1.74 0 0 31.0 24 0 5 0 .209 .235 .238

INF LARA, Jesus

HEIGHT: 6-8 BATS: R BORN: June 23, 2002 in Maracay, VZ THROWS: R RESIDES: Maracay, VZ

OBTAINED: Non-Drafted Free Agent (7/2/18)

CAREER HIGHLIGHTS: 2019- Finished tied for 9th in the DSL with 46 walks in 58 games.

2B 3B HR RBI SH SF HBP BB SO SLG OBP OPS SB CS 2019 DSL Cleveland .203 58 197 40 27 4 12 46

LAVASTIDA, Bryan

C

HEIGHT: 6-0 BATS: R BORN: November 27, 1998 in Miami, FL WEIGHT: 198

THROWS: R REISDES: Hialeah, FL

SIGNED BY: Steffan Segui OBTAINED: 15th Round Selection by the Cleveland in the 2018 MLB Draft

SCHOOL: Hillsborough Community College (FL)

CAREER HIGHLIGHTS: Enters 2021 as the No. 29 prospect in the Cleveland farm system (MLB.com)...2019- Finished in the top 5 in the New York-Penn League in batting average (4th., .335), on-base percentage (3rd, .408), slugging percentage (4th, .483), OPS (2nd, .892), hits (5th, 70), doubles (2nd, 19), and runs (T-5th, 39).

YEAR	CLUB	AVG	G	AB	R	Н	2B	3B	HR	RBI	SH	SF	HBP	ВВ	SO	SB	CS	SLG	OBP	OPS	Е
2018	AZL Cleveland Blue	.292	33	120	23	35	4	1	1	20	2	1	4	22	23	5	5	.367	.415	.782	3
2019	Lake County	.333	1	3	1	1	0	0	0	0	0	0	0	1	1	0	0	.333	.500	.833	0
	Mahoning Valley	.335	58	209	39	70	19	3	2	38	0	3	3	25	27	3	3	.483	.408	.892	6
Minor I	_ge. Totals	.319	92	332	63	106	23	4	3	58	2	4	7	48	51	8	8	.440	.412	.851	9

C

LEÓN, David

HEIGHT: 5-10 BATS: L BORN: Feb. 2, 2004 in Maracay, VZ WEIGHT: 150 THROWS: R RESIDES: Maracay, VZ

OBTAINED: Non-Drafted Free Agent (1/15/21)

LINGOS, Eli LHP

HEIGHT: 6-0 BATS: L BORN: May 21, 1996 in Poway, CA
WEIGHT: 192 THROWS: I RESIDES: Temecula CA

WEIGHT: 192 THROWS: L
SIGNED BY: Ryan Perry
RESIDES: Temecula, CA
OBTAINED: 22nd Round Selection in June, 2018 Draft

SCHOOL: Arizona State

YEAR CLUB GS CG SHO SV ΙP HR HB SO WP BK AVG SLG OBP W-I FRA G н R FR RR 2018 AZL Cleveland Blue 2.61 0 3 20.2 19 7 6 34 .232 .293 .259 Mahoning Valley 1-0 4.76 5 0 Λ n Λ 111 6 6 0 0 2 13 2 0 .267 .400 .298 9 2019 Akron 0-1 7.20 2 1 Λ n Λ 10.0 9 8 2 0 4 4 Λ Λ .237 .500 .310 3-4 3.66 30 10 0 0 1 98.1 84 44 40 9 0 27 95 8 0 .226 .353 .277 Lake County Minor Lge. Totals 6-5 3.85 49 11 0 0 4 140.1 124 66 60 12 1 35 146 11 0 .231 .358 .278

LONGO, Mitch OF

HEIGHT: 6-0 BATS: L BORN: Jan. 12, 1995 in Mayfield, OH

WEIGHT: 201 THROWS: R RESIDES: Cleveland, OH
SIGNED BY: Junie Melendez OBTAINED: 14th Round Selection by Cleveland in the June, 2016 Draft

SCHOOL: Ohio University

CAREER HIGHLIGHTS: 2018- Led Lynchburg in hits (127), stolen bases (18), triples (5), total bases (189), games played (119) and runs (73)... Finished 3rd in Carolina League in runs (73), tied for 3rd in doubles (28), 7th in hits (127), tied for 8th in triples (5), 9th in total bases (189) and 9th in at-bats (461)... 2017- Tied for Lake County lead in stolen bases (18)... Missed most of first month of season on DL(hand injury)... Reached base safely in all 31 home games with Lake County... Named an org All-Star by MLB.com... Played three seasons at Ohio University... Finished his OU career with a .355 batting average... First team All-MAC in 2016 (.360 avg., 438 OBP) and was named 2015 MAC Player of the Year as the Bobcats won the MAC title and earned a berth in the 2015 NCAA Championship.

YEAR	CLUB	AVG	G	AB	R	Н	2B	3B	HR	RBI	SH	SF	HBP	BB	SO	SB	CS	SLG	OBP	OPS	Е
2016	Mahoning Valley	.307	38	137	21	42	9	1	1	15	0	2	2	8	17	4	0	.409	.349	.758	1
2017	Lake County	.361	55	202	37	73	18	2	4	25	0	3	4	23	35	18	1	.530	.431	.961	2
	Lynchburg	.563	5	16	8	9	2	0	0	3	0	0	0	4	2	2	0	.688	.650	1.338	0
2018	Lynchburg	.275	119	461	73	127	28	5	8	52	2	4	4	41	97	18	8	.410	.337	.747	5
2019	Akron	.248	90	327	43	81	17	4	5	29	2	1	5	30	73	11	2	.370	.320	.690	3
Minor	Lge. Totals	.290	307	1143	182	332	74	12	18	124	4	10	15	106	224	53	11	.423	.355	.779	11

LÓPEZ, Angel
HEIGHT: 5-9
RATS: R
BORN: March 14, 1997 in Santurce, PR

HEIGHT: 5-9 BATS: R BORN: March 14, 1997 in Santurce, PR WEIGHT: 194 THROWS: R RESIDES: Canovanas, PR

SIGNED BY: Bob Mayer OBTAINED: 13th Round Selection by Cleveland in June, 2017 Draft

SCHOOL: Northampton CC (PA)

CAREER HIGHLIGHTS: 2019-Placed on the IL from May 22-September 17 with a right finger strain... 2017-Hit. 411 (58-for-141) with a school-record 14 home runs and 62 RBI in 44 games his senior season...named First Team All-Region by NJCAA.

YEAR	CLUB	AVG	G	AB	R	Н	2B	3B	HR	RBI	SH	SF	HBP	BB	SO	SB	CS	SLG	OBP	OPS	Ε
2017	AZL Cleveland	.194	23	72	14	14	6	1	2	6	0	1	0	9	20	0	0	.389	.280	.669	4
2018	Lynchburg	.278	6	18	4	5	1	0	1	4	0	0	0	4	5	0	0	.500	.409	.909	0
	Mahoning Valley	.197	37	122	10	24	9	0	1	7	5	0	2	13	25	0	0	.295	.285	.580	4
2019	Lake County	.152	19	66	4	10	4	0	1	4	0	0	0	7	24	0	1	.258	.233	.490	1
	AZL Cleveland Blu	e .290	9	31	2	9	4	0	0	8	0	0	0	6	8	0	0	.419	.405	.825	2
Minor	Lge. Totals	.201	94	309	34	62	24	1	5	29	5	1	2	39	82	0	1	.333	.293	.627	11

LÓPEZ, Euclides															RHP
HEIGHT: 6-1 WEIGHT: 195		TS: R ROWS:	R		BORN: RESIDE					to Do	mingo, DF	2			
										gent	(2/22/18)				
YEAR CLUB	W-L	ERA	G	GS	CG SHO	SV	IP	Н	R	ER	HR HB	ВВ	SO	WP BK	AVG SLG OBP

												-	•								
YEAR	CLUB	W-L	ERA	G	GS	CG	SHO	SV	IP	Н	R	ER	HR	HB	BB	SO	WP	BK	AVG	SLG	OBP
2018	DSL Cleveland 2	0-3	11.09	14	0	0	0	1	18.2	27	24	23	1	5	24	15	12	0	.355	.566	.528
	DSL Cleveland	0-0	3.38	2	0	0	0	1	2.2	2	2	1	0	2	2	2	0	0	.222	.222	.429
2019	DSL Cleveland	0-2	3.57	15	0	0	0	4	17.2	16	10	7	0	0	12	21	7	1	.250	.313	.359
Minor	Lge. Totals	0-5	7.15	31	0	0	0	6	39.0	45	36	31	1	7	38	38	19	1	.302	.436	.454

LÓPEZ, Frank LHP

HEIGHT: 5-9 BATS: L BORN: July 25, 2002 in Santo Domingo, DR
WEIGHT: 160 THROWS: L RESIDES: Santo Domingo, DR
OBTAINED: Non-Drafted Free Agent (2/27/20)

,

HEIGHT: 5-6 BATS: S THROWS: R BORN: Aug. 20, 2004 in Santiago, DR RESIDES: Santiago, DR OBTAINED: Non-Drafted Free Agent (1/15/21)	LÓP	EZ, Jonathai	1																		I	NF
2016 DSL Cleveland 189 21 74 7 14 2 0 0 2 1 0 2 3 14 1 0 216 241 457 2017 DSL Cleveland 267 62 225 35 60 10 5 2 36 2 3 40 3 3 322 366 748 2018 AZL Cleveland Blue 280 14 50 11 14 0 2 0 7 0 0 1 3 12 2 0 0 2019 Azron 000 1 2 0 0 0 0 0 0 0 1 1 3 22 0 0 0 2019 Azron 000 1 2 0 0 0 0 0 0 0 0 1 1							R	ESID	ES: Š	anto	Domi	ngo,	DR		٠							
LÓPEZ, Robert	2016 2017 2018 2019 Minor I	DSL Cleveland DSL Cleveland DSL Cleveland AZL Cleveland Red AZL Cleveland Blue Akron Mahoning Valley Ge. Totals PEZ, Miguel	.189 .267 .203 .280 .000 .224	21 62 24 14 1 32 154	74 225 79 50 2 98 528	7 35 8 11 0	H 14 60 16 14 0 22 126	2B 2 10 3 0 0 5 20	3B 0 5 0 2 0 0 7	HR 0 2 0 0 0 0 2	2 36 4 7 0 12 61	1 2 1 0 0 1 5	SF 0 5 0 0 0 0 5	HBP 2 6 1 1 0 4 14	3 32 13 9 1 10 68	50 14 40 22 13 1 26	1 3 0 3 0 2	0 3 1 2 0 0	.216 .382 .241 .360 .000 .276	.241 .366 .323 .400 .333 .321	.457 .748 .563 .760 .333 .597	9 16 9 9 0 5 48
HEIGHT: 5-10	w	EIGHT: 135	1	HROV	VS: R								ee A	gent	(1/15/	21)						
HEIGHT: 5-11 BATS: L RESIDES: Bani, DR RESIDES: Cumana, Venezuela Resides: Bani, DR RESIDES: Cumana, Venezuela Resides: Bani, DR RESIDES: Cumana, Venezuela RESIDES: Cumana, Venezuela	Н	EIGHT: 5-10					R	ESID	ES: C	arac	as, VZ				(1/15/	21)						С
2018 DSL Cleveland	Н	HEIGHT: 5-10 WEIGHT: 150 WEIGHT: 206 WEIGH																				
2019 AZL Cleveland Red .201 47 154 14 31 6 2 4 13 0 1 1 5 46 1 3 .344 .230 .574																						E
MAESTRE, Jesus BORN: February 4, 2000 in Cumana, Venezuela RESIDES: Cumana, Venezuela OBTAINED: Non-Drafted Free Agent (7/2/16)												-										4
HEIGHT: 5-9 BATS: R THROWS: R RESIDES: Cumana, Venezuela Venezuela	Minor	Lge. Totals	.236	100	348	40	82	18	4	5	37	0	3	1	28	83	3	7	.353	.292	.646	8
WEIGHT: 160 THROWS: R RESIDES: Cumáná, Venezuela de l'(7/2/16) CAREER HIGHLIGHTS: 2018 - Named Mid-Season Dominican Suman Region (7/2/16) YEAR CLUB AVG G AB R H 2B 3B HR RBI SH SF HBP BB SO SB CS SLG OBP OPS 2017 DSL Cleveland .059 12 34 4 2 2 0 0 1 0 0 2 6 6 0 1 .118 .238 .356 DSL Co-Op .133 27 75 10 10 0 0 3 12 19 6 1 .133 .278 .411 2018 BSL Cleveland .329 25 76 14 .25 4 2 1 16 0 1 .19 6 1 .133 .278 .411 2018 BSL Cleveland 3	MAI	ESTRE, Jesus																			I	NF
YEAR CLUB AVG G AB R H 2B 3B HR RBI SF HBP BB SO SB CS SLG OBP OBP OBS 2017 DSL Cleveland .059 12 34 4 2 2 0 1 0 0 2 6 6 0 1 .118 .238 .356 DSL Co-Op .133 277 75 10 10 0 0 3 0 0 3 12 19 6 1 .133 278 .411 2018 DSL Cleveland .329 25 76 14 25 4 2 1 16 0 1 6 15 19 7 0 .474 .469 .943 2019 AZL Cleveland Blue .229 19 48 5 11 0 0 1 8 0 0 1 11	W	EIGHT: 160	Т	HROV	VS: R	م د ۲ د	R O	ESID BTAI	ES: (Non-	na, Ve Draft	nezu ed Fr	ela ee A	gent								
2017 DSL Cleveland .059 12 34 4 2 2 0 0 1 0 0 2 6 6 0 1 .118 .238 .356 DSL Co-Op .133 27 75 10 10 0 0 3 0 3 12 19 6 1 .133 .278 .411 2018 DSL Cleveland .329 25 76 14 25 4 2 1 16 0 1 6 15 19 7 0 .474 .469 .943 2019 AZL Cleveland Blue .229 19 48 5 11 0 0 1 18 0 0 1 11 16 3 1 .292 .383 .675																						_
	2017 2018	DSL Cleveland DSL Co-Op DSL Cleveland	.059 .133 .329	12 27 25	34 75 76	4 10 14	2 10 25	2 0 4	0 0 2	0 0 1	1 3 16	0 0 0	0 0 1	2 3 6	6 12 15	6 19 19	0 6 7	1 1 0	.118 .133 .474	.238 .278 .469	.356 .411 .943	7 7 4
Minor Lge. Totals .206 83 233 33 48 6 2 2 28 0 1 12 44 60 16 3 .275 .358 .633			.229	19 83	233	33	48	6	2	2	28	0	1	12	44	60	16	3	.292	.358	.633	2 6

MARABELL, Connor OF

HEIGHT: 6-1 BATS: L WEIGHT: 195 THROWS: R BORN: March 28, 1994 in Jacksonville, FL RESIDES: St. Johns, FL

SIGNED BY: Mike Bradford

OBTAINED: 25th Round Selection by Indians in June, 2015 Draft

SCHOOL: Jacksonville

CAREER HIGHLIGHTS: 2020- Appeared in 15 games as a non-roster player. 2019- Was second among organizational hitters in games, sixth in hits and tied for eighth in doubles. 2018- Named Eastern League Mid-Season All-Star and an Mil.B.com Organizational All-Star...Led the RubberDucks in batting average (295). OPS (822) and tied for the lead in RBI (64)...Played for Glendale in the Arizona Fall League, hitting. 294 with nine XBH and 10 RBI in 22 games. Attended Jacksonville University in 2014-2015 where he was second team all-Atlantic Sun Conference in 2015.

YEAR	CLUB	AVG	G	AB	R	Н	2B	3B	HR	RBI	SH	SF	HBP	BB	SO	SB	CS	SLG	OBP	OPS	Ε
2015	Mahoning Valley	.222	61	230	19	51	5	3	1	18	7	1	2	6	17	0	2	.283	.247	.529	3
2016	Lake County	.311	95	338	41	105	32	4	6	50	2	6	1	33	50	11	3	.482	.368	.850	1
	Lynchburg	.266	35	128	11	34	13	1	1	19	0	2	0	4	17	1	1	.406	.284	.690	1
2017	Lynchburg	.238	97	362	43	86	15	1	6	45	2	3	1	31	57	8	5	.334	.297	.631	7
	Columbus	.467	5	15	0	7	2	0	0	1	0	0	0	1	3	0	2	.600	.500	1.100	1
	Akron	.268	11	41	2	11	1	0	0	2	0	0	0	3	8	0	0	.293	.318	.611	1
2018	Akron	.296	89	345	52	102	23	4	11	64	2	4	3	23	58	4	3	.481	.341	.822	0
	Columbus	.214	31	117	12	25	8	1	2	9	0	0	0	3	16	1	0	.350	.233	.584	0
2019	Akron	.273	111	421	51	115	23	1	8	50	1	3	3	28	52	7	1	.390	.321	.710	3
	Columbus	.203	20	64	6	13	3	0	1	7	0	0	0	5	5	1	1	.297	.261	.558	0
Minor	Lge. Totals	.266	555	2061	237	549	125	15	36	265	14	19	10	137	283	33	18	.394	.312	.706	17

MARMAN, Kyle RHP

HEIGHT: 6-3 BATS: R BORN: March 3, 1997 in Cincinnati, OH

WEIGHT: 187 THROWS: R RESIDES: Orlando, FL

SIGNED BY: Andrew Krause OBTAINED: 13th Round Selection by Cleveland in June, 2018 Draft

SCHOOL: Florida Atlantic

YEAR CLUB ERA GS CG SHO SV ID R ER HR HB BB SO WP BK AVG SLG OBP G н 2019 Lake County 3.33 24 0 0 46.0 33 22 21 58 6 .200 .291 .289

MARTÍNEZ, Angel SS

HEIGHT: 6-0 BATS: S BORN: January 27, 2002 in Santo Domingo, DR

WEIGHT: 186 THROWS: R RESIDES: Santo Domingo, DR

OBTAINED: Non-Drafted Free Agent (7/2/18)

CAREER HIGHLIGHTS: Listed as the Cleveland No. 14 overall prospect according to MLB.com entering the 2021 season....Son of former MLB catcher Sandy Martinez.

YEAR CLUB AVG 2B 3B HR RBI SH SF HBP BB SO G AB R н SB CS SLG OBP OPS 2019 DSL Cleveland 306 56 222 37 68 27 29 29 .428 .402 .829

MATEO, Juan RHP

HEIGHT: 5-11 BATS: R BORN: Sept. 9, 1992 in San Pedro de Macoris, DR

WEIGHT: 190 THROWS: R
SCHOOL: Tennessee Wesleyan College OBTAINED: Non-Drafted Free Agent (3/6/20)

ODITATED. Note District Title Agent (0/0/20)

McCARTHY, Shane RHP

HEIGHT: 6-2 BATS: R BORN: July 29, 1996 in Fair Haven, NJ
WEIGHT: 215 THROWS: R RESIDES: Fair Haven. NJ

SIGNED BY: Mike Kanen OBTAINED: 18th Round Selection by Cleveland in June, 2018 Draft

SCHOOL: Seton Hall

YEAR CLUB CG SHO SV HR HB SO WP BK AVG SLG OBP W-L **ERA** GS IP R ER BB AZL Cleveland 9 18 240 .240 .278 0 0 0 21.0 Mahoning Valley 1-1 0.43 6 4 0 0 0 13 2 0 2 16 0 .178 .192 .211 4-3 4.14 0 50.0 29 23 .223 Lake County 11 11 n 0 42 4 2 18 61 2 1 340 298 AZL Cleveland Blue 0-0 0.00 4 n n n 12 0 4 0 n 0 0 15 0 n .105 .132 190 4 4 Minor Lge. Totals 2.36 30 19 0 0 1 103.0 77 34 27 4 5 26 112 5 206 .270 .267

McCARTY, Kirk LHP

HEIGHT: 5-10 BATS: L BORN: October 12, 1995 in Hattiesburg, MS

WEIGHT: 185 THROWS: L RESIDES: Hattiesburg, MS

SIGNED BY: Chuck Bartlett OBTAINED: 7th Round Selection by Indians in June, 2017 Draft

SCHOOL: Southern Mississippi

CAREER HIGHLIGHTS: 2018 - Led the organization and finished 3rd in the Midwest League in strikeouts (161).

YEAR CLUB **ERA** GS CG SHO S۷ IP HR HB BB SO WP BK AVG SLG OBP 2017 1 85 34 0 .213 .299 .279 Mahoning Valley 6 0 3 1 2018 Lynchburg 1-2 3.19 5 5 n n n 31.0 26 12 11 2 4 4 29 1 n .234 .333 .283 4-9 4.29 22 22 0 60 14 2 34 132 0 .270 .434 .322 Lake County 0 0 115.1 120 55 6 2019 3-7 5.66 13 13 n n n 55.2 75 37 35 2 0 16 60 3 0 .326 .439 .365 Lynchburg 121 108 Minor Lge. Totals 10-20 4.12 53 46 0 0 0 236.0 248 21 8 64 254 11 0 .272 .404 .322

MEDINA, Danny RHP

HEIGHT: 6-3 BATS: R BORN: Nov. 21, 2002 in Payita, DR

WEIGHT: 184 THROWS: R RESIDES: Payita, DR

OBTAINED: Non-Drafted Free Agent (7/2/19)

MEJIAS, Manuel

HEIGHT: 5-7 BATS: S BORN: June 13, 2004 in San Felipe, VZ

WEIGHT: 170 THROWS: R RESIDES: San Felipe, VZ

OBTAINED: Non-Drafted Free Agent (1/15/21)

MEI	ENDEZ, And	Irés																				C
	EIGHT: 5-11 EIGHT: 204		ATS: HRO	R WS: R		R	ESIDI	ES: E	21, 200 Barquis Acqui	imet	o, Ve	nez	uela				Math	nias	(11/20	/19)		
YFΔR	CLUB	AVG	G	AB	R	н	2B	3B	•		SH		НВР		SO	SB	C		SLG	OBP	OPS	Е
2018	AZL Brewers	.182	3	11	1	2	0	0	0	1	0	0	0	0	1	0	0		.182	.182	.364	0
	DSL Brewers	.290	41	138	21	40	6	3	1	18	1	4	4	17	17	4	2		.399	.374	.773	2
2019	AZL Brewers	.250	36	128	18	32	8	1	1	13	0	1	2	16	24	0	1		.352	.340	.692	8
Minor	Lge. Totals	.267	80	277	40	74	14	4	2	32	1	5	6	33	42	4	3	3	.368	.352	.720	10
MEN	NDOZA, Ange	el																				OF
	EIGHT: 5-9 EIGHT: 170		ATS: HRO	L WS: L		R	ESIDI	ES: V	ober 9, /alencia : Non-D	a, VZ					19)							
MEZ	ZA, Alan																				I	NF
	EIGHT: 5-9 EIGHT: 142		ATS: HRO	L WS: R		R	ESIDI	ES: S	tember Santo D Signe	omir	ıgo, I	DR			•		19)					
YEAR	CLUB	AVG	G	AB	R	н	2B	3B	HR	RBI	SH	SF	НВР	ВВ	so	SB	С	s	SLG	OBP	OPS	Е
2019	DSL Cleveland	.225	52	169	20	38	4	2	0	8	0	0	1	23	43	12	7	_	.272	.321	.593	4
MEZ	ZA, Wuilson																				R	HP
	EIGHT: 5-11 EIGHT: 170		ATS: HRO	R WS: R		R	ESIDI	ES: Z	ober 5, Zuila, B Non-D	obur	es, V	ene	zuela	1								
YEAR	CLUB	W-L	. Е	RA G	GS	CG	SHO	sv	IP.		Н	R	ER	HR	НВ	ВВ	so	WP	ВК	AVG	SLG	OBP
2016	DSL Cleveland	1-0	4.	30 18	3 0	0	0	2	29.1		33	21	14	1	2	13	25	6	0		.372	
2017	DSL Cleveland	1-0		33 14		0	0	3	27.0		16	11	7	1	2	16	21	3	0		.289	
2018 2019	AZL Cleveland Red			20 19 36 12		0	0	1	30.0 11.0		34 14	25 10	24 9	0	5 2	17 4	29 11	5 2	0	.276	.366	
	AZL Cleveland Red Lge. Totals	3-1		99 63		0	0	6	97.1	_	97	67	54	2	11	50	86	16	1		.354	
MIE	DNIK, Jake																				L	HP
W	EIGHT: 5-10 EIGHT: 180 IGNED BY: Andrew CHOOL: Florida Atl	T Kraus		L WS: L		R	ESIDI	ES: P	1, 1996 Parklan 20th R	d, FL			-		reland	d in Ju	ne, 2	018	Draft			
	AREER HIGHLIGHT	ΓS: 201	19- PI	aced or	the IL	from I	May 7-	May	15 with	a rig	ht sh	ould	er str	ain ar	nd froi	m June	18-	July !	9 with	a left r	otator	cuff
	CLUB	W-L		RA G			SHO				H	R	ER		НВ	BB		WP			SLG (
2018 2019	AZL Cleveland Lake County	0-1 3-1		93 13 56 20		0	0	1	18.2 31.2		15 29	7 12	4	0	0 2	2 12	25 33	2	0 1		.257	
2019	AZL Cleveland Red			00 3		0	0	0	4.0		29 2	0	0	0	0	0	აა 4	1	0		.286	
	Mahoning Valley	0-0		00 3	0	0	0	0	2.1	-	2	0	0	0	0	1	4	0	0	.222		.300
Minor	Lge. Totals	3-2	2.	06 39) 1	0	0	5	56.2	2 4	48	19	13	0	2	15	66	5	1	.223	.274	.278
MIK	OLAJCHAK,	Nic	k																		R	HP
W SI	EIGHT: 6-2 EIGHT: 206 IGNED BY: Andrew CHOOL: Sam Hous	T Kraus	e	R WS: R		R	ESIDI	ES: P	ember Parklan 11th R	d, FL						l in Ju	ne, 2	019	Draft			
YEAR	CLUB	W-L	. E	RA G			SHO				Н	R	ER		НВ	ВВ		WP			SLG (
2019	AZL Cleveland Blue			00 4	-	0	0	2	6.0		4	1	0	0	0	0	12	0	0		.292	
Minor	Mahoning Valley Lge. Totals	1-1 1-1		47 13 36 17		0	0	3 5	19.0 25. 0		10 14	3 4	1_ 1	<u>0</u>	0	3	24 36	0	0		.213 .235	.197
WIIIO	Lye. Iotais	1-1	U.	JU 1/	U	U	U	5	23.0	,	14	4	1	U	U	3	30	U	U	.103	.233	.109

MISIASZEK, Andrew LHP

HFIGHT: 6-1 BATS: R BORN: August 24, 1997 in Oceanside, NY

WFIGHT: 216 THROWS: L RESIDES: Oceanside, NY

SCHOOL: Northeastern

SIGNED BY: Mike Kanen OBTAINED: 32nd Round Selection by Cleveland in June, 2019 Draft

YEAR CLUB FRA GS CG SHO SV ID R FR HR HB RR SO WP BK AVG SLG OBP W-I G н AZL Cleveland Red 2-1 3.77 8 0 0 14.1 14 6 6 6 0 .264 .283 .311 Mahoning Valley 2-1 4.85 9 16 n 302 .566 .377 Minor Lge. Totals 4-2 4.28 17 0 0 27.1 30 16 13 2 0 12 30 7 0 .283 .425 .344

MOCK, Eric RHP

HFIGHT: 6-1 BATS: R BORN: July 12, 1996 in Reading, PA

WEIGHT: 214 THROWS: R RESIDES: Reading, PA

SIGNED BY: Bob Mayer OBTAINED: 25th Round Selection by Cleveland in June, 2019 Draft SCHOOL: Penn State

YEAR CLUB FRA GS CG SHO SV ΙP R HR HR RR SO WP BK AVG SLG OBP W-I н FR AZL Cleveland Blue 14.0 208 .377 6 6 .300 Mahoning Valley 1-1 3.66 0 0 19.2 22 11 8 8 18 0 0 278 .342 .367 Minor Lge. Totals 2-1 3.21 13 0 0 0 33.2 33 15 12 14 37 0 0 .250 .356 .340

INF MONTILLA, Jesus HEIGHT: 5-8 BATS: S BORN: Feb. 29, 2004 in La Victoria, VZ

WEIGHT: 130 THROWS: R RESIDES: La Victoria, VZ

OBTAINED: Non-Drafted Free Agent (1/15/21)

RHP MORILLO, Sergio HEIGHT: 6.3 RATS: R BORN: September 13, 1999 in La Vega, DR

WEIGHT: 208 THROWS: R RESIDES: Cotui, DR

OBTAINED: Non-Drafted Free Agent (6/13/17)

YEAR CLUB W-L **ERA** G GS CG SHO S۷ ΙP R ER HR HB ВΒ SO WP BK AVG SLG OBP Н 2017 DSL Cleveland 5.79 6 0 9.1 10 9 6 8 0 .303 .545 .455 DSL Co-Op 0-1 189.00 0 0 0.1 7 0 0 3 .800 1.000 .875 n 4 7 2 n 1 1 0.00 9 2018 DSL Co-Op 2 n 60 3 1 0 1 1 .150 .200 .292 DSL Cleveland 1-2 3.38 6 4 0 0 0 16.0 12 6 0 2 8 13 1 1 .218 .327 .333 AZI Cleveland Red 1-1 0.84 1 3 0 0 0 211 16 3 2 1 6 1 1 208 273 271 DID NOT PITCH (R Shoulder Injury) Minor Lge. Totals 2-7 3.57 19 11 0 0 0 53.0 45 27 21 6 28 41 8 2 .237 .347 .349

MORRIS, Cody RHP

HEIGHT: 6-4 BORN: November 4, 1996 in Columbia, MD BATS: R

WEIGHT: 212 THROWS: R RESIDES: Laurel, MD

SIGNED BY: Mike Bradford OBTAINED: 7th Round Selection by Cleveland in June, 2018 Draft SCHOOL: South Carolina

YEAR CLUB GS CG SHO SV ΙP R HR HB BB SO WP BK AVG SLG OBP **ERA** G ER 3.20 45 N 41 20 16 .241 .300 .293 n n n 56 4 n Lake County 2-2 5.52 11 11 0 0 44.0 54 31 27 17 55 6 0 298 .492 .360 Lynchburg 4.35 21 20 0 271 399 328 Minor Lge. Totals 7-4 0 0 89.0 95 51 43 7 5 27 111 10 0

RHP MOTA, Juan

HEIGHT: 6-4 BATS: R BORN: May 4, 1996 in Santo Domingo, DR RESIDES: Santo Domingo, DR WFIGHT: 265 THROWS: R

OBTAINED: Non-Drafted Free Agent (7/6/15)

CAREER HIGHLIGHTS: 2019- Placed on IL from May 17-May 31 with right finger blister... 2018 - Led the Scrappers in innings pitched and finished 2nd in strikeouts... 2017- Led the Arizona League with 73 strikeouts in 58.1 innings pitched (11.3 K/9)... also led the team in innings pitched, ranking 3rd in the AZL.

YEAR	CLUB	W-L	ERA	G	GS	CG	SHO	SV	IP	Н	R	ER	HR	HB	BB	SO	WP	BK	AVG	SLG	OBP
2016	DSL Cleveland	5-4	3.15	13	13	0	0	0	60.0	50	32	21	0	12	28	41	9	0	.225	.257	.342
2017	AZL Cleveland	3-5	4.94	14	8	0	0	0	58.1	53	44	32	3	9	32	*73	19	3	.235	.332	.349
2018	Mahoning Valley	4-6	5.53	15	15	0	0	0	68.1	76	48	42	2	12	18	63	8	3	.283	.383	.351
2019	Lake County	3-6	5.45	15	15	1	0	0	67.2	71	45	41	10	5	25	72	3	0	.273	.465	.346
	Lynchburg	3-4	3.71	8	8	0	0	0	43.2	34	23	18	3	6	24	41	3	0	.213	.313	.332
Minor	Lge. Totals	18-25	4.65	65	59	1	0	0	298.0	284	192	154	18	44	127	290	42	6	.250	.357	.345

MUÑOZ, Braunny RHP

HEIGHT: 6-1 BATS: R BORN: August 20, 2000 in Couti, DR

WEIGHT: 187 THROWS: R RESIDES: Couti, DR

OBTAINED: Non-Drafted Free Agent (2/12/18)

CAREER HIGHLIGHTS: 2019- Led AZL Cleveland Red in earned run average (2.91) and strikeouts (56).

YEAR	CLUB	W-L	ERA	G	GS	CG	SHO	SV	IP	Н	R	ER	HR	HB	BB	SO	WP	BK	AVG	SLG	OBP
2018	DSL Cleveland	5-2	2.84	14	14	0	0	0	63.1	52	28	20	1	2	21	51	6	0	.226	.313	.293
2019	AZL Cleveland Red	2-4	2.91	12	11	0	0	0	52.2	67	35	17	3	2	13	56	10	0	.300	.417	.342
Minor	Lge. Totals	7-6	2.87	26	25	0	0	0	116.0	119	63	37	4	4	34	107	16	0	.263	.364	.317

NARANJO, Joe

HEIGHT: 5-10 BATS: L BORN: May 11, 2001 in Whittier, CA

WEIGHT: 189 THROWS: L RESIDES: Chino. CA

SIGNED BY: David Compton

OBTAINED: 3rd Round Selection by Cleveland in June, 2019 Draft SCHOOL: Ruben S. Ayala HS (CA)

AVG 2B 3B HR RBI SH SF HBP BB SO SB CS SLG OBP OPS YEAR CLUB G AB 0 22 2019 AZL Cleveland Blue .266 48 177 25 21 0 1 44 0 .333 .345 .678

Ε

4

NAVARRO, Diego RHP

HEIGHT: 5-11 BATS: R BORN: Dec. 29, 2002 in Valencia, VZ WEIGHT: 191 THROWS: R RESIDES: Valencia, VZ

OBTAINED: Non-Drafted Free Agent (8/20/19)

NELSON, Hosea OF

HEIGHT: 6-0 BATS: L BORN: November 22, 1996 in Detroit, MI

WEIGHT: 225 THROWS: L RESIDES: Detroit, MI

SIGNED BY: Blaze Lambert OBTAINED: 9th Round Selection by Cleveland in June, 2016 Draft SCHOOL: Clarendon JC (TX)

CAREER HIGHLIGHTS: 2018 - Named New York-Penn League Mid-Season All-Star...named NYPL Player of the Month for July, hit .340 with five home runs and 22 RBI.

OBP OPS YEAR CLUB AVG G AΒ R 2B 3B HR RBI SH SF HBP BB SO SB CS SLG Е 2016 AZL Cleveland 222 15 .364 .310 .673 Mahoning Valley 2017 240 42 129 18 31 8 7 n 0 4 8 50 9 0 .341 .305 .646 3 233 63 232 27 54 8 36 0 6 12 80 2 .392 .287 .679 2018 Mahoning Valley 11 3 1 1 2019 Lake County 206 74 238 45 49 4 8 26 3 2 1 94 1 5 382 300 .683 3 Minor Lge. Totals .223 209 698 105 156 33 8 19 80 3 4 13 63 269 28 8 .375 .298 .674 9

NOBOA, Darlin RHP

HEIGHT: 6-2 BATS: R BORN: February 19, 2000 in Sabana Yegua, DR

WEIGHT: 191 THROWS: R RESIDES: Sabana Yegua, DR

OBTAINED: Non-Drafted Free Agent (5/11/18)

YEAR CLUB W-L ERA G GS CG SHO SV н R ER HR HB BB SO WP BK AVG SLG OBP 2018 DSL Cleveland 2.48 29.0 29 13 8 1 3 15 18 3 .276 .410 .379

2019 INJURED DID NOT PITCH (R Elbow Sprain)

NOEL, Jhonkensy INF

HEIGHT: 6-2 BATS: R BORN: July 15, 2001 in San Pedro De Macoris, DR WEIGHT: 241 THROWS: R RESIDES: San Pedro De Macoris, DR

CAREER HIGHLIGHTS: 2019 - Finished 2nd in the Arizona Rookie League in RBI (42)...2018 - Finished 3rd in the Dominican Summer League in home runs (10).

OBTAINED: Non-Drafted Free Agent (7/15/17)

YEAR CLUB G Н 2B 3B HR RBI SH SF HBP BB SB CS SLG OBP OPS AVG AB R SO F DSL Cleveland .243 34 34 2 14 58 .431 .357 .788 7 2019 AZL Cleveland Red .287 47 178 32 51 12 0 6 42 0 9 1 18 39 5 1 .455 .349 804 Minor Lge. Totals .263 111 396 66 104 23 0 16 76 2 10 18 43 97 11 .442 .353 .795 26

NOVA, Victor INF HFIGHT: 6-4 BATS: I BORN: January 6, 2000 in Santo Domingo, DR WEIGHT: 194 THROWS: R RESIDES: Santo Domingo, DR OBTAINED: Acquired from San Diego in a three-team trade which sent Trevor Bauer to the Cincinnati Reds(7/31/19) YEAR CLUB AVG G AB R 3B HR RBI SH SF HBP BB SO CS SLG OBP OPS Ε SB 2018 DSL Padres .197 .291 .661 2 2019 AZL Padres 1 330 26 91 22 30 2 3 17 2 Λ 15 22 7 .451 421 871 6 AZL Cleveland Red .246 16 57 15 14 0 0 3 11 15 2 0 263 .380 .643 3 Minor Lge. Totals 253 80 265 58 67 6 4 3 37 3 5 3 59 67 16 Λ 340 .389 .728 15 RHP OCA, Jose HEIGHT: 6-0 BORN: February 28, 1999 in Bolivar, Venezuela BATS: R WFIGHT: 150 THROWS: R RESIDES: Bolivar, Venezuela OBTAINED: Non-Drafted Free Agent (9/29/15) YEAR CLUB W-L ERA GS CG SHO BB SO WP BK AVG SLG OBP 2016 DSL Cleveland 3 82 264 347 0 38 21 4 3 325 2017 DSL Cleveland 0-2 8.78 11 n n n n 13.1 17 13 13 4 3 11 n 2 .315 .463 .393 2018 DSL Cleveland 3-1 2.54 0 0 0 28.1 20 11 8 0 1 6 24 3 .192 .269 .239 10 1 1 AZL Cleveland Red 1-0 3 63 9 n n 221 18 9 9 2 3 26 214 286 .256 Mahoning Valley 3-0 3.98 18 40.2 32 18 19 28 .213 .373 .320 Minor Lge. Totals 8-5 4.05 65 6 0 0 3 142.1 125 77 64 8 16 41 121 16 3 .233 .341 .304 OCKER, Nate RHP HEIGHT: 6-0 BORN: December 3, 1996 in Middletown, PA BATS: R WEIGHT: 200 THROWS: R RESIDES: Middletown, PA SIGNED BY: Pete Loizzo OBTAINED: 29th Round Selection by Cleveland in June, 2019 Draft SCHOOL: College of Charleston CAREER HIGHLIGHTS: 2019 - Finished tied for the third-most saves in the Arizona Rookie League (5). W-L ID R ER HR HB BB SO WP BK AVG SLG OBP ERA G GS CG SHO SV н AZL Cleveland Red 0-1 1.50 14 0 0 0 5 18.0 18 9 3 1 0 4 31 2 0 .250 .319 .282 OF OSTOS, Luis HEIGHT: 5-5 BATS: L BORN: March 6, 2002 in Maracaibo, VZ WEIGHT: 129 THROWS: L RESIDES: Maracaibo, VZ OBTAINED: Non-Drafted Free Agent (7/2/18) RBI SH YEAR CLUB AVG SF HBP BB SO SB CS SLG OBP OPS 2019 DSL Cleveland .216 0 2 0 0 0 235 .310 .546 PALACIO, Gaspar INF HEIGHT: 5-8 BATS: S BORN: March 2, 2000 in Cartagena, Colombia RESIDES: Cartagena, Colombia WEIGHT: 174 THROWS: R OBTAINED: Non-Drafted Free Agent (7/2/16) YEAR CLUB AVG AR R 2R 3B HR RBI SH SF HBP ВВ SO SB CS SI G OBP OPS F н 2017 DSL Cleveland .169 23 83 6 0 Λ 20 265 274 539 17 DSL Co-Op .176 29 85 12 15 4 2 0 6 11 22 5 5 .271 .276 .546 17 2018 DSL Cleveland 211 58 175 23 5 3 47 274 .281 555 37 Λ 15 3 17 6 5 17 2019 AZL Cleveland Blue .191 22 68 11 13 3 2 12 0 2 q 18 5 2 .338 .288 .626 6 AZL Cleveland Red .241 8 29 5 0 0 0 448 .313 .761 6 Minor Lge. Totals .195 140 440 60 86 16 9 3 40 2 6 4 51 123 .293 .282 .575 63 INF PALACIOS, Richard HEIGHT: 5-0 BORN: May 16, 1997 in Brooklyn, NY BATS: L WEIGHT: 174 THROWS: R RESIDES: Brooklyn, NY SIGNED BY: Aaron Etchison OBTAINED: 3rd Round Selection by Cleveland in June, 2018 Draft SCHOOL: Towson CAREER HIGHLIGHTS: 2019 - Missed the entire season due to right shoulder surgery. SF HBP BB YEAR CLUB AVG G AB R 3R RRI SH SO SB CS SLG ORP OPS Ε 2018 AZL Cleveland .438 5 16 4 0 2 6 0 0 0 6 2 2 0 875 591 1.466 2 7 2 n 742 Lake County 300 20 80 10 24 2 1 2 n n n 13 3 425 317 1 2 .589 Mahoning Valley 411 20 73 12 30 5 1 17 0 2 0 11 12 2 1 477 1.066 2 DID NOT PLAY (INJURED) Minor League Totals .361 45 169 26 30 2 0 19 27 7 1 .538 .421 960 5 61 6 0

PAR	RA, Samuel																				OF
Н	IEIGHT: 5-10 VEIGHT: 168		BATS: HROV			R	ESID	ES: N	larac	03 in I aibo , Draft	٧Z			(7/4/	19)						
PAS	TRANO, Jose	;																		ı	NF
W	EIGHT: 5-11 VEIGHT: 157	Т	BATS: HROV	VS: R	o No 2 r	R O	ESIDI BTAII	ES: N NED:	Non-	2002 i ay, VZ Draft	d Fr	ee A	gent	(7/4/1		and the	o No. F	nroono	at by MI	D Din	dina
	AREER HIGHLIGH	13. 201	- ING	iiiieu iii	e 140.5 p	nospe	CUITU	116 01	evelai	iu sys	leili D	у Баз	SUDAI	IAIII	iica	and the		prospec	JUN WIL	БГІРС	
	LINO, Joseph EIGHT: 6-0		BATS:	В		В	ODN.	A	uet E	2004	in Ca	nto	Domi		Ento	D.D.				I	NF
	VEIGHT: 181	_	HROV			R	ESID	ES: S	anto	2001 Domi Draft	ngo E	Este,	DR	-		DK					
YEAR	CLUB	AVG	G	AB	R	Н	2B	3B	HR	RBI	SH		НВР	ВВ	so	SB	cs	SLG	OBP	OPS	Е
2018 2019	DSL Cleveland DSL Cleveland	.164 .153	49 29	165 98	24 8	27 15	8	1	1	10 7	0	2	4	20 4	52 34	2	3	.242	.267	.509 .416	17 6
	Lge. Totals	.160	78	263	32	42	11	1	2	17	0	2	6	24	86	2		.232	.244	.476	23
PAZ	, Richard																			I	NF
	IEIGHT: 5-7 VEIGHT: 193		BATS: HROV			R	ESID	ES: C	arab	2001 i obo, \ Draft	enez/	uela									
YFAR	CLUB	AVG	G	AB	R	Н	2B	3B	HR	RBI			HBP		so	SB	cs	SLG	OBP	OPS	Е
2018	DSL Cleveland	.236	39	123	17	29	1	0	1	13	1	2	3	20	11	0	2	.268	.351	.620	6
2019	DSL Cleveland	.259	22	81	12	21	5	2	1	16	0	2	0	11	14	0	0	.407	.340	.748	3
Minor	AZL Cleveland Blue Lge. Totals	.188	15 76	48 252	33	9 59	7	<u>2</u>	0 2	5 34	2	4	3	2 33	7 32	0 0	3	.302	.220 .325	.428 .626	10
PEG	GUERO, Luis																			R	HP
	IEIGHT: 6-2 VEIGHT: 183		BATS: HROV			R	ESID	ES: E	l Vall	r 15, 1 e, DR Draft					/17)						
YEAR	CLUB	W-I	L EF	RA G	GS		SHO			P	Н	R	ER		нв	ВВ	so	WP BK	AVG	SLG (OBP
2017	DSL Cleveland	0-0				0	0	0		.0	6	4	3	0	0	1	3	0 0	.333		.368
2018 2019	DSL Cleveland AZL Cleveland Blue	5-2 2-0				0	0	3	41 13		41 17	26 15	24 9	4	4 1	20 16	32 14	8 0 3 1	.270 .288	.441 .356	.359
Minor	Lge. Totals	7-2	2 5.5	52 3	7 0	0	0	3	58	.2	64	45	36	5	5	37	49 1	1 1	.279	.419	.384
PEÑ	XA, Landy																			I	NF
	EIGHT: 5-10 VEIGHT: 176		BATS: HROV			R	ESID	ES: S	an Ju	r 6, 20 ıan, P Draft	R										
	CLUB	AVG	G	AB	R	Н	2B	3B	HR		SH		HBP		SO	SB		SLG	OBP	OPS	E
2019	AZL Cleveland Blue	.172	20	58	12	10	0	1	0	4	1	2	0	15	22	5	2	.207	.333	.540	3
	A, Ronald					_							_								OF
H	IEIGHT: 6-0 VEIGHT: 170		BATS: HROV			R	ESID	ES: S	anto	I, 200 Domi Draft	ngo,	DR		•							
W																				1	NF
	ALTA, Wilfri																				
PER	AALTA, Wilfri IEIGHT: 6-0 VEIGHT: 170	В	BATS: THROV			R	ESID	ES: C	ajabo	r 10, 2 on, DF Draft	₹		-							•	
PER H W	IEIGHT: 6-0	В	HROV	VS: R AB	R	R O H	ESID	ES: C	ajabo	on, DI Draft	₹	ee A	gent	(7/2/		SB		SLG	ОВР		E
PER H	EIGHT: 6-0 VEIGHT: 170 CLUB DSL Co-Op	AVG .233	HROV G 23	AB 90	14	R 0 H 21	BTAII 2B	ES: D NED: 3B 1	Non- HR 0	on, DF Draft RBI 7	ed Fr SH 0	ee A	gent HBP	(7/2/ BB	17) SO 23	3	3	.289	.310	OPS .599	20
PER H W	EIGHT: 6-0 VEIGHT: 170	AVG .233 .244	HROV	VS: R AB		R O H	ESIDI BTAII 2B	ES: C NED: 3B	ajabo Non- HR	on, DF Draft RBI	₹ ed Fr SH	ee A	gent HBP	(7/2/ ² BB	17) SO		3 8			OPS	

PÉREZ, Francisco LHP

HFIGHT: 6-2 BATS: I BORN: July 20, 1997 in Loma De Cabrera, DR WEIGHT: 212 THROWS: L RESIDES: Santo Domingo Este, DR OBTAINED: Non-Drafted Free Agent (12/12/14)

CAREER HIGHLIGHTS: 2019 - Had three separate IL stints with left elbow injuries...2018 - Finished 3rd in the Midwest League in innings pitched (139.1)...2017 - Led Mahoning Valley with 15 starts, setting a career high with 74.0 innings pitched...2016 - Led AZL Cleveland in innings (63.2), strikeouts (52) and tied for 1st in wins (5)...3rd-lowest ERA in the organization (2.69)...AZL Postseason All-Star.

YEAR	CLUB	W-L	ERA	G	GS	CG	SHO	SV	IP	Н	R	ER	HR	HB	BB	SO	WP	BK	AVG	SLG	OBP
2015	DSL Cleveland	2-2	2.49	13	12	0	0	0	50.2	49	18	14	0	1	19	48	3	0	.254	.342	.322
2016	AZL Cleveland	5-1	2.69	12	7	0	0	0	*63.2	48	22	19	1	3	17	52	8	2	.203	.292	.266
2017	Mahoning Valley	4-4	3.28	15	15	0	0	0	74.0	67	41	27	5	2	28	48	7	0	.238	.363	.309
2018	Lake County	8-10	4.07	26	25	0	0	0	139.1	125	69	63	8	6	54	111	13	2	.240	.346	.316
2019	AZL Cleveland Blue	1-1	1.47	6	5	0	0	0	18.1	6	5	3	2	3	6	29	3	0	.102	.220	.217
	Mahoning Valley	1-0	1.80	2	2	0	0	0	10.0	6	2	2	1	0	2	8	0	0	.176	.294	.222
Minor	Lge. Totals	21-18	3.24	74	66	0	0	0	356.0	301	157	128	17	15	126	296	34	4	.228	.333	.300

PÉREZ, Luis INF HEIGHT: 5-6 BORN: Feb. 7, 2004 in Caracas, VZ RATS: I WEIGHT: 140 THROWS: R RESIDES: Caracas, VZ

OBTAINED: Non-Drafted Free Agent (1/15/21)

LHP PÉREZ, Steven HEIGHT: 5-11 BORN: April 21, 2001 in San Fernando de Apure, VZ BATS: I WEIGHT: 180 THROWS: L RESIDES: San Fernando de Apure, VZ OBTAINED: Non-Drafted Free Agent (June 2, 2018)

YEAR CLUB W-L FRA G GS CG SHO S۷ ΙP н R FR HR HB RR SO WP BK AVG SLG OBP 2 04 2018 DSI Cleveland 0-1 8 4 n n n 172 17 5 4 1 3 11 18 3 n .250 .294 .378 0 2019 DSL Cleveland 1-4 2.97 14 14 0 0 57.2 51 23 19 2 4 23 48 4 0 .239 .347 .324 22 18 n n n 68 28 23 3 7 34 66 7 n .242 .335 .338 Minor Lge. Totals 1.5 2.75 75 1

PINTO, Aaron RHP HEIGHT: 6-0

BATS: L BORN: July 3, 1996 in West Covina, CA WEIGHT: 220 THROWS: R RESIDES: Stony Brook, NY

SIGNED BY: Mike Kanen

OBTAINED: 24th Round Selection by Cleveland in 2018 MLB Draft SCHOOL: SUNY Stony Brook

YEAR CLUB CG SHO ΙP R HR HB SO WP BK AVG SLG OBP W-L ERA G GS SV Н ER BB 2018 AZL Cleveland Blue 3-1 1.00 18.0 10 4 2 4 .164 .213 .215 ٥ n Λ 9.2 6 0 Λ Λ .250 .325 .262 AZL Cleveland Red 0 - 13.72 7 Λ 10 4 1 10 1 n 2 0 2019 Lake County 5-1 1 14 17 0 n 31 2 29 7 4 n 7 38 2 n .240 .298 .279 Lynchburg 1-0 1.90 25 1 0 0 3 42.2 29 12 9 2 3 13 44 4 0 .190 .301 .265 9-3 60 n n 7 102 0 78 29 19 2 3 25 n .208 .288 .261 Minor Lge. Totals 1 68 1 112 12

PINTO, Kenny LHP

HEIGHT: 6-0 BATS: L BORN: May 8, 2003 in Panama City, Panama WEIGHT: 192 THROWS: L RESIDES: Panama City, Panama OBTAINED: Non-Drafted Free Agent (7/2/19)

PLANCHART, Victor C

HEIGHT: 5-8 BATS: S BORN: May 17, 2001 in Anzoategui, VZ WEIGHT: 188 THROWS: R RESIDES: Anzoategui, VZ

OBTAINED: Non-Drafted Free Agent (8/10/17)

YEAR CLUB AVG HR RBI SH SF HBP OBP OPS G AB R Н 2B 3B BB SO SB CS SLG Е 43 2018 DSL Co-Op .301 43 143 15 13 1 0 18 0 2 2 26 25 2 0 .406 .410 .816 8 0 2019 DSL Cleveland .267 40 135 19 36 4 0 12 0 3 24 20 3 .311 .389 .700 13 Minor Lge. Totals .284 83 278 34 17 2 0 0 2 5 45 3 .360 .400 .760

DI ANEZ Alexfui																					OF
PLANEZ, Alexfri HEIGHT: 6-3 WEIGHT: 207	В	ATS:	R WS: R		R	RESID	ES: (Carac	as, Ve	nezu	ıela	cas, V									Or
VEAD OLUD	41/0	_	4.0	_								Agent		,	0.0			21.0	000	000	_
YEAR CLUB 2018 DSL Cleveland	.279	G 61	251	R 39	70	2B 18	3B 3	HR 9	40	<u>SH</u>	3 3	7 HBP	9 9	55 55	SB			SLG 482	.319	.801	_ <u>E</u>
2019 AZL Cleveland Blu		6	24	3	8	2	0	1	3	0	0	0	1	7	0			542	.360	.902	1
Minor Lge. Totals	.284	67	275	42	78	20	3	10	43	1	3	7	10	62	5	5 7		487	.322	.810	2
POLANCO, Bien	venid	0																		R	HP
HEIGHT: 6-1 WEIGHT: 170		ATS:	R WS: R		R	RESID	ES: F	uert	o Plat	a, DR		lata, D Agent		/19)							
POLANCO, Felix	(L	HP
HEIGHT: 6-2 WEIGHT: 191		ATS:	L WS: L		R	RESID	ES: F	uert	o Plat	a, DR		Plata Agent		/18)							
YEAR CLUB	W-I	L E	RA G	GS	G CG	SHC) SV		IP	Н	R	ER	HR	НВ	ВВ		WP	BK		SLG (
2019 DSL Cleveland	0-1	5.	57 1	5 0	0	0	1	2	1.0	19	17	13	0	4	13	24	8	1	.235	.309	.360
POLANCO, Rich	hard																			I	NF
HEIGHT: 5-9 WEIGHT: 150		ATS: HRO	S WS: R		R	RESID	ES: I	loca,				R Agent	(1/15	/21)							
PONTICELLI, T	homa	ıs																		R	HP
HEIGHT: 6-1 WEIGHT: 209 SIGNED BY: Don Ly SCHOOL: San Fran	T /le	ATS:	R WS: R		R	RESID	ES: N	lewb	ury Pa	ark, C	Α	ills, C		eland	l in Ju	ıne, 2	018 [Oraft			
YEAR CLUB	W-I	L E	RA G	GS	G CG	SHC	sv	,	IP	Н	R	ER	HR	НВ	ВВ	so	WP	вк	AVG	SLG (ЭВР
2018 AZL Cleveland	3-1		96 1		0	0	0		4.1	30	9	8	1	2	3	31	2	0		.404	
Lake County 2019 Lake County	1-0 3-4		00 1 07 2			0	0		4.0 2.1	2 99	0 60	0 52	0 15	0	1 46	4 73	0 11	0		.143 .	
Minor Lge. Totals	7-5	4.	48 30	6 15	0	0	3	12	0.2	131	69	60	16	5	50	108	13	0	.278	.456	.350
PRIES, Micah																					OF
HEIGHT: 6-4 WEIGHT: 208 SIGNED BY: David SCHOOL: Point Lor	T Compto	n	WS: R	rsity (0	R	RESID	ES: S	San Ď	iego,	CA		wport on by				ıne, 2	:019 I	Oraft			
2019 - Missed the en	tire seas	son du	ie to a ri	ght elb	ow sur	gery r	econ	struct	ion on	July 3	3.										
PURROY, Emer	son																			I	NF
HEIGHT: 5-9	В	ATS:	S		В	ORN	Feb	. 25, 2	2004 i	n Mad	capo	, VZ									
WEIGHT: 146	Т	HRO	WS: R						oo, VZ -Draft		ee A	Agent	(1/15	(21)							
QUEVEDO, Yojh	an																				
HEIGHT: 6-1 WEIGHT: 215		ATS:	R WS: R		R	RESID	ES: S	anta	Barba	ara, V	/ene	nta Ba zuela Agen			nezue	la					
YEAR CLUB	AVG	G	AB	R	Н	2B		HR				HBP		so				SLG	OBP	OPS	Е
2011 VSL Mariners 2012 VSL Mariners	.205 .318	19 35	44 110	8 15	9 35	0	0	0	4 15	1	0	0	7 5	8 8	0			205 436	.314	.518 .790	3 5
2012 VSL Mariners 2013 VSL Mariners	.295	59	210	48	35 62	14	1	3	48	0	3	3	20	16				436 414	.360	.790 .774	2
2014 AZL Mariners	.281	33	114	12	32	7	3	0	18	0	1	0	6	19	1	0) .	395	.314	.709	4
2015 Everett 2016 Everett	.238 .225	46 45	164 151	20 18	39 34	9	1	1	24 13	0 4	6	3	14 6	23 23	0			323 278	.299	.623 .533	2 10
2017 Clinton	.273	101	396	36	108	24	1	7	46	0	4	5	12	51	5	1	١.	391	.300	.691	13
2018 Frederick	.287	38	150	16 173	43 362	9 73	7	4	18 186	0 5	15	2 14	74 74	17 165				427 376	.312	.739	43
Minor Lge. Totals	.270	376	1339	1/3	302	13	1	18	100	Э	15	14	14	100	17	8		376	.312	.688	43

QUEZADA, Elian RHP

HEIGHT: 6-1 BATS: R BORN: July 24, 2001 in Santiago, DR

WEIGHT: 180 THROWS: R RESIDES: Santiago, DR

OBTAINED: Non-Drafted Free Agent (10/2/19)

RAMÍREZ, Jerson RHP

HEIGHT: 6-1 BATS: R BORN: Nov. 24, 1998 in Sabana Grande de Boya, DR WEIGHT: 200 THROWS: R RESIDES: Sabana Grande de Boya, DR

OBTAINED: Non-Drafted Free Agent (8/10/17)

CAREER HIGHLIGHTS: 2019 - Recorded the fourth-most saves in the New York-Penn League (7).

YEAR	CLUB	W-L	ERA	G	GS	CG	SHO	SV	IP	Н	R	ER	HR	HB	BB	SO	WP	BK	AVG	SLG	OBP
2018	DSL Cleveland	1-1	2.08	6	0	0	0	3	8.2	8	5	2	0	1	3	11	0	0	.242	.394	.324
	AZL Cleveland	4-2	2.01	14	0	0	0	4	22.1	15	10	5	0	3	13	30	3	0	.183	.220	.316
2019	Mahoning Valley	0-1	0.73	18	0	0	0	7	24.2	12	5	2	0	5	10	28	2	0	.148	.148	.276
Minor	Lge. Totals	5-4	1.46	38	0	0	0	14	55.2	35	20	9	0	9	26	69	5	0	.179	.219	.301

RAMÍREZ, Micael C

HEIGHT: 5-11 BATS: R BORN: June 8, 1999 in Miranda, Venezuela WEIGHT: 190 THROWS: R RESIDES: Miranda, Venezuela

OBTAINED: Non-Drafted Free Agent (5/29/17)

YEAR CLUB ΑB RBI SH AVG R н 2B 3B HR SF HBP BB SO SB CS SI G ORP OPS Е DSL Co-Op .430 .375 .805 5 304 79 24 8 14 8 2 393 1 2018 AZL Cleveland Red .338 24 77 10 26 1 9 0 0 6 11 1 1 .429 .821 0 2019 AZL Cleveland Blue .313 16 48 5 15 3 0 0 6 0 1 0 7 12 0 0 .375 .393 .768 .803 6 Minor Lge. Totals .319 204 30 65 13 2 29 0 2 33 417 .386

REEVES, Mitch OF

HEIGHT: 6-2 BATS: R BORN: November 18, 1994 in Merritt Island, FL

WEIGHT: 198 THROWS: R RESIDES: Winter Springs, FL

SIGNED BY: Steffan Segui OBTAINED: 32nd Round Selection by Cleveland in June, 2017 Draft

SCHOOL: Florida Southern

CAREER HIGHLIGHTS: 2019 - Named Carolina League Player of the Week from June 24-30... 2018 - Named New York-Penn League Mid-Season All-Star... 2017 - Led the AZL Cleveland in walks (23) and finished 2nd on the club in hits (39).

YEAR	CLUB	AVG	G	AB	R	Н	2B	3B	HR	RBI	SH	SF	HBP	BB	SO	SB	CS	SLG	OBP	OPS	Ε
2017	Mahoning Valley	.500	3	8	0	4	1	0	0	1	0	0	1	3	1	0	0	.625	.667	1.292	0
	AZL Cleveland	.291	43	134	18	39	8	0	4	19	1	1	1	23	42	2	3	.440	.396	.837	4
2018	Lake County	.286	12	42	6	12	1	1	1	6	0	0	2	6	6	0	0	.429	.400	.829	5
	Mahoning Valley	.274	60	219	29	60	12	0	4	36	0	3	5	22	42	4	1	.384	.349	.733	7
2019	Lake County	.257	59	214	32	55	14	0	6	37	0	2	4	28	54	5	2	.407	.351	.757	2
	Lynchburg	.295	63	227	25	67	16	1	2	29	1	3	2	39	53	1	2	.401	.399	.799	6
Minor	Lge. Totals	.281	240	844	110	237	52	2	17	128	2	9	15	121	198	12	8	.408	.377	.785	24

REYES, Tomas			LHP
HEIGHT: 5-11	BATS: L	BORN: September 23, 1999 in San Antonio de Guerra, DR	

WEIGHT: 175 THROWS: L RESIDES: San Antonio de Guerra, DR
OBTAINED: Non-Drafted Free Agent (7/2/18)

YEAR CLUB ΙP HR HB SO WP BK W-I FRA GS CG SHO R FR RR AVG SLG ORP G 2018 DSL Co-Op 3 27 n n 11.0 8 4 4 2 0 4 15 4 0 .186 .395 .255 2019 DSL Cleveland 5-5 3.05 14 14 0 0 65.0 52 29 22 3 3 19 59 6 1 .221 .315 .287 1 Minor Lge. Totals 3.08 22 0 1 76.0 60 33 26 5 3 23 74 10 .216 .327 .282

RHOLL, Kellen LHP

HEIGHT: 6-3 BATS: L BORN: May 13, 1996 in St. Paul, MN WEIGHT: 197 THROWS: L RESIDES: Hugo, MN

SIGNED BY: Blaze Lambert OBTAINED: 25th Round Selection by Cleveland in June, 2018 Draft

SCHOOL: Angelto State (TX)

YEAR	CLUB	W-L	ERA	G	GS	CG	SHO	SV	IΡ	Н	R	ER	HR	ΗВ	BB	SO	WP	BK	AVG	SLG	OBP
2018	AZL Cleveland	3-0	1.31	16	0	0	0	1	20.2	17	4	3	0	3	13	24	0	0	.233	.233	.367
2019	Lake County	3-5	1.62	29	0	0	0	2	50.0	44	12	9	0	6	31	70	3	0	.232	.258	.355
Minor I	ge. Totals	6-5	1.53	45	0	0	0	3	70.2	61	16	12	0	9	44	94	3	0	.232	.251	.358

RICHARDSON, Alonzo

INF

HEIGHT: 5-11

BATS: R THROWS: R

WEIGHT: 165 THROWS: R SCHOOL: Helix High School (La Mesa, CA) BORN: Oct. 7, 2002 in San Diego, CA RESIDES: Spring Valley, CA

OBTAINED: Non-Drafted Free Agent (6/19/20)

RIVAS, Kevin

INF

HEIGHT: 5-8 WEIGHT: 156 BATS: S THROWS: R BORN: April 7, 2003 in San Felipe, Venezuela

RESIDES: San Felipe, Venezuela

OBTAINED: Non-Drafted Free Agent (7/4/19)

RIVERA, Michael

C

HEIGHT: 5-9 WEIGHT: 213 BATS: R

BORN: December 12, 1995 in St. Petersburg, FL

THROWS: R RESIDES: Venice, FL

SIGNED BY: Steffan Segui

OBTAINED: 6th Round Selection by Cleveland in June, 2017 Draft

SCHOOL: Florida

CAREER HIGLIGHTS: 2019 - Had three separate IL stints with left knee and back injuries... 2018 - Suffered a right anterior thigh infection on April 23 and then landed on the DL with a right thumb fracture in June, received surgery on June 14 and missed the rest of the season.

YEAR	CLUB	AVG	G	AB	R	Н	2B	3B	HR	RBI	SH	SF	HBP	BB	SO	SB	CS	SLG	OBP	OPS	Е
2017	Mahoning Valley	.170	15	47	6	8	3	0	0	4	1	1	1	3	12	0	0	.234	.231	.465	1
2018	Lake County	.195	14	41	10	8	3	0	0	3	1	0	0	15	10	0	0	.268	.411	.679	3
2019	Lynchburg	.201	62	199	22	40	13	1	3	23	2	2	6	20	44	1	1	.322	.291	.612	1
Minor	Lge. Totals	.195	91	287	38	56	19	1	3	30	4	3	7	38	66	1	1	.300	.302	.601	5

RIVERA, Yefri

INF

HEIGHT: 5-8 WEIGHT: 142 BATS: S THROWS: R

BORN: Feb. 12, 2004 in San Pedro de Macoris, DR RESIDES: San Pedro de Macoris, DR

OBTAINED: Non-Drafted Free Agent (1/15/21)

ROCCHIO, Brayan

INF

HEIGHT: 5-9 WEIGHT: 164 BATS: S THROWS: R BORN: January 13, 2001 in Caracas, Venezuela

RESIDES: Caracas, Venezuela
OBTAINED: Non-Drafted Free Agent (7/2/17)

CAREER HIGHLIGHTS: Named No. 8 prospect in CLE Farm System by *MLB Pipeline* for 2021...2019 - Named New York-Penn League Player of the Week from August 19-25...named No. 5 prospect in CLE Farm System by *Baseball America*...finished tied for 7th in the New York-Penn League in hits (67), 8th in total bases (100) and 9th in stolen bases (14)...2018 - Finished third in the AZL in batting average (.343)...named AZL Postseason All-Star...named No. 9 prospect in CLE Farm System by *Baseball America*...ranked as the No. 1 prospect in the Arizona League by *Baseball America* following the 2018 season.

YEAR	CLUB	AVG	G	AB	R	Н	2B	3B	HR	RBI	SH	SF	HBP	BB	SO	SB	CS	SLG	OBP	OPS	Ε
2018	DSL Cleveland	.323	25	99	19	32	2	3	1	12	1	0	6	5	14	8	5	.434	.391	.825	4
	AZL Cleveland Red	.343	35	143	21	49	10	1	1	17	1	2	2	10	17	14	8	.448	.389	.836	8
2019	Mahoning Valley	.250	69	268	33	67	12	3	5	27	1	2	4	20	40	14	8	.373	.310	.683	23
Minor	Lge. Totals	.290	129	510	73	148	24	7	7	56	3	4	12	35	71	36	21	.406	.348	.754	35

RODRÍGUEZ, Adrian

RHP

HEIGHT: 5-11 WEIGHT: 167 BATS: R THROWS: R BORN: August 21, 2000 in Santo Domingo, DR

ROWS: R RESIDES: Moca, DR
OBTAINED: Non-Drafted Free Agent (6/2/19)

ΙP YEAR CLUB W-I ERA G GS CG SHO SV н ER HR HB BB SO WP BK AVG SLG OBP 2019 DSL Cleveland 1-2 6.32 9 0 14 11 3 2 274 387 308

RODRÍGUEZ, Eric

C

HEIGHT: 6-0 WEIGHT: 204 BATS: R THROWS: R BORN: July 28, 1998 in Bayamon, PR

RESIDES: San Juan, PR

OBTAINED: 21st Round Selection by Cleveland in June, 2018 Draft

SIGNED BY: Chuck Bartlett SCHOOL: George Wallace CC (AL)

YEAR	CLUB	AVG	G	AB	R	Н	2B	3B	HR	RBI	SH	SF	HBP	BB	SO	SB	CS	SLG	OBP	OPS	Ε
2018	AZL Cleveland	.200	23	80	9	16	2	0	2	8	1	0	1	9	18	0	0	.300	.289	.589	1
	Lake County	.286	2	7	0	2	0	0	0	1	0	0	0	0	0	0	0	.286	.286	.571	0
2019	Lake County	.138	10	29	3	4	1	0	1	4	0	0	1	4	8	0	0	.276	.265	.541	0
	Mahoning Valley	.140	14	43	2	6	3	0	0	3	1	1	0	4	6	0	0	.209	.208	.418	0
Minor	Lge. Totals	.176	49	159	14	28	6	0	3	16	2	1	2	17	32	0	0	.270	.262	.533	1

RODRÍGUEZ, Gabriel INF

HEIGHT: 6-3 BATS: R BORN: February 22, 2002 in Maturin, VZ WEIGHT: 197 THROS: R RESIDES: Carabobo, VZ

OBTAINED: Non-Drafted Free Agent (7/2/18)

CAREER HIGLIGHTS: Ranked No. 15 prospect in the Cleveland Farm System according to MLB Pipeline in 2021...2019 - Named #10 prospect in organization by MLB.com and Baseball America

YEAR	CLUB	AVG	G	AB	R	Н	2B	3B	HR	RBI	SH	SF	HBP	BB	SO	SB	CS	SLG	OBP	OPS	Ε
2019	AZL Cleveland Blue	e .215	18	65	7	14	3	0	0	10	0	1	3	4	22	1	1	.262	.288	.549	0
	DSL Cleveland	.238	38	143	25	34	7	4	3	29	0	4	8	15	27	3	1	.406	.335	.741	9
Minor	Lge. Totals	.231	56	208	32	48	10	4	3	39	0	5	11	19	49	4	2	.361	.321	.681	9

RODRÍGUEZ, Jhan RHP

HEIGHT: 6-0 BATS: R BORN: July 2, 1998 in Moca, DR

WEIGHT: 184 THROWS: R RESIDES: Moca. DR

OBTAINED: Non-Drafted Free Agent (3/23/16)

CAREER HIGHLIGHTS: 2019 - Converted to pitcher, slowed by right oblique and lower back strains.

YEAR	CLUB	AVG	G	AB	R	Н	2B	3B	HR	RBI	SH	SF	HBP	BB	SO	SB	CS	SLG	OBP	OPS	Е
2016	DSL Cleveland	.214	51	159	14	34	8	1	1	10	0	0	6	9	42	4	3	.296	.282	.577	21
2017	AZL Cleveland	.121	28	91	5	11	0	0	0	5	0	2	1	2	44	1	1	.121	.146	.267	6
2018	AZL Cleveland	.246	17	69	9	17	2	0	1	6	1	0	2	5	24	3	2	.319	.316	.635	8
	Lake County	.167	2	6	1	1	0	0	0	0	0	0	0	2	2	0	0	.167	.375	.542	2
	Mahoning Valley	.077	12	26	4	2	1	0	0	1	2	0	1	2	16	0	1	.115	.172	.288	2
2019							C	ONV	ERTE	D TO F	PITCH	HER									
Minor	Lge. Totals	.185	110	351	33	65	11	1	2	22	3	2	10	20	128	8	7	.239	.248	.487	39

RODRÍGUEZ, Johnathan

OF

OF

HEIGHT: 6-6 BORN: November 4, 1999 in Bayamon, PR

WEIGHT: 218 THROWS: R RESIDES: Toa Baja, PR

SIGNED BY: Juan Alvarez OBTAINED: 3rd Round Selection by Cleveland in 2017 MLB Draft

SCHOOL: Carlos Beltran Baseball Academy(PR)

CAREER HIGHLIGHTS: 2019 - Finished 5th in the New York-Penn League in extra-base hits (25), 9th in total bases (98) and tied for 9th in runs (36)...2018 - Led AZL Cleveland Blue in runs scored (36) and stolen bases (8)...named Best Outfield Arm in CLE Farm System entering 2018, 2019 and 2020 by Baseball America.

YEAR	CLUB	AVG	G	AB	R	Н	2B	3B	HR	RBI	SH	SF	HBP	BB	SO	SB	CS	SLG	OBP	OPS	Ε
2017	AZL Cleveland	.250	31	96	13	24	4	2	0	11	1	1	0	21	23	0	1	.333	.381	.715	3
2018	AZL Cleveland	.294	47	187	36	55	10	4	1	22	0	1	1	22	44	8	3	.406	.370	.776	3
2019	Mahoning Valley	.247	66	231	36	57	15	4	6	27	0	2	4	21	67	4	2	.424	.318	.742	4
Minor	Lge. Totals	.265	144	514	85	136	29	10	7	60	1	4	5	64	134	12	6	.401	.349	.750	10

RODRÍGUEZ, Juan OF

HEIGHT: 6-1 BATS: I BORN: April 8, 2003 in Maracaibo, VZ WEIGHT: 171 THROWS: L RESIDES: Maracaibo, VZ OBTAINED: Non-Drafted Free Agent (7/2/19)

RODRÍGUEZ, Simon HEIGHT: 5-11 BATS: L BORN: Sept. 23, 2002 in Maracay, VZ

WFIGHT: 159 THROWS: R RESIDES: Maracay, VZ OBTAINED: Non-Drafted Free Agent (7/4/19)

RODRÍGUEZ, Skeiling OF

HEIGHT: 5-11 BATS: L BORN: February 26, 2001 in Santiago, DR WEIGHT: 194 THROWS: R RESIDES: Santiago, DR

OBTAINED: Non-Drafted Free Agent (9/1/17)

YEAR	CLUB	AVG	G	AB	R	Н	2B	3B	HR	RBI	SH	SF	HBP	BB	SO	SB	CS	SLG	OBP	OPS	Е
2018	DSL Cleveland	.216	56	194	32	42	3	6	0	17	4	2	3	32	72	5	5	.294	.333	.627	5
2019	DSL Cleveland	.279	62	208	32	58	12	8	0	23	0	3	2	26	52	10	3	.413	.360	.773	5
Minor	Lge. Totals	.249	118	402	64	100	15	14	0	40	4	5	5	58	124	15	8	.356	.347	.702	10

ROLETTE, Joshua C

HEIGHT: 5-11 BATS: I WFIGHT: 197

BORN: May 21, 1996 in Kansas City, MO THROWS: R RESIDES: Shawnee, OK

SIGNED BY: Steve Abney

SCHOOL: Kansas State

OBTAINED: 39th Round Selection by Cleveland in June, 2017 Draft

CAREER HIGHLIGHTS: 2019 - Was on the IL from April 26-June 3 with a left hand fracture and from September 1-end of the season with a right ankle sprain.

YEAR	CLUB	AVG	G	AB	R	Н	2B	3B	HR	RBI	SH	SF	HBP	BB	SO	SB	CS	SLG	OBP	OPS	Е
2017	AZL Cleveland	.333	5	12	3	4	1	0	0	1	0	0	0	2	0	0	0	.417	.429	.845	0
2018	Lynchburg	.250	2	4	2	1	0	0	0	0	1	0	0	2	2	0	0	.250	.500	.750	0
	Lake County	.253	56	170	15	43	11	0	4	21	0	3	2	28	57	1	0	.388	.360	.748	5
2019	Lake County	.183	64	202	15	37	12	1	1	27	1	4	3	29	62	0	1	.267	.290	.557	2
Minor	Lge. Totals	.219	127	388	35	85	24	1	5	49	2	7	5	61	121	1	1	.325	.328	.653	7

ROLLER, Chris OF

HEIGHT: 6-0 BATS: R BORN: Oct. 8, 1996 in Austin, TX THROWS: R WFIGHT: 190 SCHOOL: McLennan Community College (Waco)

RESIDES: Austin, TX OBTAINED: Triple-A Phase Rule 5 Draft from LA Dodgers (12/10/2020)

G RBI SH SF HBP BB SO YEAR CLUB AVG AB 2B 3B SLG OBP OPS Ε 2017 AZL Dodgers 181 45 127 24 8 14 0 4 5 20 28 q .283 .308 .591 26 93 28 17 15 .425 1.016 2018 Ogden .312 29 9 5 0 4 28 6 3 .591 1 Great Lakes 233 28 86 6 20 1 0 7 2 2 10 31 6 .314 323 .637 1 2019 274 88 321 61 88 21 8 n 10 34 77 10 359 814 5 Great Lakes 44 3 3 455 9 Minor Lge. Totals 255 119 160 42 10 14 82 2 9 21 79 164 31 8 421 353 .774 187 627

ROMERO, Alan C

HEIGHT: 5-10 BATS: I WEIGHT: 165

THROWS: R

BORN: Oct. 27, 2001 in Ciudad Bolivar, VZ RESIDES: Ciudad Bolivar, VZ

OBTAINED: Non-Drafted Free Agent (11/20/19)

ROMERO, Sterling OF

HEIGHT: 5-11 WEIGHT: 169 BATS: L

THROWS: L

BORN: March 2, 2002 in Barahona, DR RESIDES: Barohuca, DR

OBTAINED: Non-Drafted Free Agent (7/2/18)

YEAR CLUB AVG G AB R 2B 3B HR RBI SH SF HBP BB SO SB CS SLG OBP OPS 2019 DSL Cleveland 5 0 0 0 0 0 0 1 5 .231 564

ROYALTY, Alex RHP

HEIGHT: 6-3 BATS: R WFIGHT: 200 THROWS: R SIGNED BY: Mike Bradford

BORN: March 19, 1997 in Raleigh, NC

RESIDES: Raleigh, NC

OBTAINED: 8th Round Selection by Cleveland in June, 2018 Draft

SCHOOL: UNC Wilmington

CAREER HIGHLIGHTS: 2019 - Led Lake County in innings pitched (111.0), starts (24), strikeouts (100) and complete games (2)...suffered a left ankle sprain and was on the IL from May 2-17.

YEAR	CLUB	W-L	ERA	G	GS	CG	SHO	sv	IP	Н	R	ER	HR	НВ	ВВ	SO	WP	BK	AVG	SLG	OBP
2018	AZL Cleveland	1-0	0.00	4	1	0	0	0	7.2	4	0	0	0	0	2	13	1	0	.167	.208	.231
	Mahoning Valley	0-0	2.40	5	5	0	0	0	15.0	17	6	4	0	0	3	16	0	0	.283	.367	.317
2019	Lake County	6-9	4.54	25	24	#2	0	0	111.0	110	65	56	7	21	49	100	11	3	.264	.374	.365
Minor	Lge. Totals	7-9	4.04	34	30	2	0	0	133.2	131	71	60	7	21	54	129	12	3	.261	.365	.354

RUBIO, Andy RHP HEIGHT: 6-4 BATS: R BORN: February 15, 2001 in Santiago, DR WFIGHT: 163 THROWS: R RESIDES: Santiago, DR

OBTAINED: Non-Drafted Free Agent (4/12/18) YEAR CLUB **ERA** G GS CG SHO IΡ

RR SO WP BK AVG SLG OBP DSL Co-Op 1-1 9.00 14 0 0 19.0 30 19 0 6 .353 .482 .457 24 1 18 16 0 2019 DSL Co-Op 0-1 794 9 n n n 11.1 11 14 10 0 14 15 6 0 .250 .364 .424 Minor Lae. Totals 1-2 8.60 23 0 0 0 30.1 41 38 2 0 32 31 12 318 442 445

RUVIERA, Jose RHP BORN: September 4, 2001 in Villa Gonzalez, DR HEIGHT: 6-3 BATS: R WEIGHT: 199 THROWS: R RESIDES: Villa Gonzalez, DR OBTAINED: Non-Drafted Free Agent (12/21/18) AVG SLG OBP YEAR CLUB ERA CG SHO SV ΙP R HR HB SO WP BK W-I G н ER BB GS 2019 DSL Co-Op 0-4 5.11 12 10 0 44.0 42 34 25 2 6 24 33 14 .247 .429 .358 n n 2 SADUY, Lexer OF HEIGHT: 5-11 BATS: L BORN: Oct. 14, 2002 in Caracas, VZ THROWS: L WFIGHT: 164 RESIDES: Caracas, VZ OBTAINED: Non-Drafted Free Agent (7/4/19) SANQUINTIN, Junior SS HEIGHT: 6-1 BATS: S BORN: January 8, 2002 in Bani, DR WEIGHT: 197 THROWS: R RESIDES: Bani, DR OBTAINED: Non-Drafted Free Agent (7/2/18) YEAR CLUB AVG G AB R 3B HR RBI SH SF HBP BB SO SB CS SLG OBP OPS Ε 297 16 8 19 4 422 357 .779 11 DSI Cleveland 64 n 5 7 DSL Co-Op 224 35 125 14 28 1 17 0 1 11 36 4 5 344 .295 .639 11 Minor Lge. Totals 249 51 189 47 12 1 3 28 n 1 16 51 Δ q 370 316 .686 22 22 3 CAREER HIGHLIGHTS: Enters 2021 ranked the 30th best prospect in the Cleveland Farm System according to MLB Pipeline. SANTOS, Felipito RHP HEIGHT: 6-3 BATS: R BORN: July 20, 1999 in El Valle, DR WEIGHT: 197 THROWS: R RESIDES: El Valle, DR OBTAINED: Non-Drafted Free Agent (1/2/19) YEAR CLUB ERA CG SHO SV ΙP ER HR HB BB SO WP BK AVG SLG OBP 2019 DSL Co-Op 0-10 13.93 15 8 52 60 49 8 38 16 .371 .571 .521 OF SARITA, Erickson HEIGHT: 5-8 BATS: L BORN: Nov. 9, 2002 in Ansonia, DR WEIGHT: 186 THROWS: L RESIDES: Ansonia, DR OBTAINED: Non-Drafted Free Agent (7/2/19) SCHNEEMAN, Daniel INF HEIGHT: 6-0 BATS: R BORN: January 23, 1997 in San Diego, CA WEIGHT: 180 THROWS: R RESIDES: Herriman, UT SIGNED BY: Ryan Perry OBTAINED: 33rd Round Selection by Cleveland in June, 2018 Draft SCHOOL: Brigham Young CAREER HIGHLIGHTS: 2019 - Was placed on the IL on July 22 with a left forearm strain and missed 11 days. R YEAR CLUB AVG G AB н 2B 3B HR RBI SH SF HBP BB SO SB CS SLG OBP OPS Ε 0 4 AZL Cleveland 206 41 136 29 28 8 1 3 14 2 0 37 2 346 .313 .658 Lake County .000 2 7 1 0 0 0 0 0 0 0 0 0 4 0 0 .000 .000 .000 1 Lake County .287 70 230 26 66 10 2 2 30 0 2 5 25 50 6 4 .374 .366 .740 6 2019 Minor Lge, Totals .252 113 373 56 18 3 5 1 4 5 91 8 Λ 357 340 .697 11 SCOLAMIERO, Clark OF HEIGHT: 6-1 BATS: L BORN: January 24, 1996 in Augusta, GA WEIGHT: 192 RESIDES: Simpsonville, SC THROWS: L SIGNED BY: David Compton OBTAINED: 22nd Round Selection by Cleveland in June, 2017 Draft SCHOOL: South Carolina CAREER HIGHLIGHTS: 2019 - Was on the IL from June 14-July 29 with a left wrist injury. YEAR CLUB AVG G 2B 3B HR RBI SH SF HBP BB SO SB cs SLG OBP OPS Е Mahoning Valley 42 21 30 0 36 2 .295 .348 .643 0 246 3 16 4 6 Mahoning Valley 27 3 2 .321 .313 .635 240 221 53 10 2 24 n 23 72 5 1 5 AZL Cleveland Blue .154 8 26 5 4 1 0 1 3 n n 0 6 8 1 n 308 313 620 0 AZL Cleveland Red .000 1 2 0 0 0 0 0 0 0 0 0 3 1 0 0 .000 .600 .600 0 .257 31 109 27 28 4 1 4 8 0 0 2 13 29 8 0 .422 .347 .769 1 Lake County .332 6 Minor Lge, Totals 240 143 480 80 115 19 3 47 0 3 61 146 20 3 .335 668

SCOTT, Adam LHP

HEIGHT: 6-4 BATS: I BORN: October 10, 1995 in Canandaigua, NY

WEIGHT: 220 THROWS: L RESIDES: Fort Mill, SC

SIGNED BY: Mike Bradford

OBTAINED: 4th Round Selection by Indians in June, 2018 Draft

SCHOOL: Wofford

CAREER HIGHLIGHTS: 2019- Split the season between A Lynchburg and AA Akron, leading the CLE PD system in strikeouts (148) and was fifth in IP (132.2)...Was a Carolina League All-Star before being promoted to Akron on 6/19. 2018- Pitched four years at Wofford College in Spartanburg, SC....Went 8-5 with a 3.14 ERA (36ER/103.1IP) in his senior season for the Terriers... Struck out conference-best 137 batters (8th among Division I pitchers) against just 18 walks; all-second team for the year... Concluded his collegiate career as the active Division I leader in SO (389) & IP (364.2).

YEAR	CLUB	W-L	ERA	G	GS	CG	SHO	SV	IP	Н	R	ER	HR	HB	BB	SO	WP	BK	AVG	SLG	OBP
2018	Lynchburg	0-0	0.00	2	0	0	0	0	4.0	3	0	0	0	1	4	4	1	0	.214	.214	.421
	AZL Indians	1-0	0.00	4	0	0	0	0	7.1	4	0	0	0	0	1	14	1	0	.148	.185	.179
	Lake County	0-1	2.45	5	0	0	0	0	11.0	10	3	3	1	0	1	15	0	0	.244	.463	.256
	Mahoning Valley	2-0	3.09	5	0	0	0	0	11.2	11	5	4	1	1	2	14	4	0	.244	.400	.292
2019	Lynchburg	3-7	3.45	12	12	0	0	0	57.1	58	35	22	4	5	20	74	5	0	.258	.391	.331
	Akron	4-6	3.94	14	14	0	0	0	75.1	70	36	33	9	6	21	74	1	1	.247	.406	.312
Minor	Lge. Totals	10-14	3.35	42	26	0	0	0	166.2	156	79	62	15	13	49	195	12	1	.246	.391	.312

SMITH, Cade RHP HEIGHT: 6-5 BATS: R

WEIGHT: 230 SCHOOL: Hawaii

BORN: May 9, 1999 in Abbotsford, BC, Canada RESIDES: Abbotsford East, BC, Canada THROWS: R OBTAINED: Non-Drafted Free Agent (6/18/20)

SMITH, Connor INF HEIGHT: 5-10 BATS: R BORN: April 22, 1997 in Midland, MI RESIDES: Midland, MI

WEIGHT: 180 THROWS: R SIGNED BY: Aaron Etchison SCHOOL: Western Michigan

OBTAINED: 30th Round Selection by Cleveland in June, 2018 Draft

SF HBP BB YEAR CLUB AVG G AB R 2B 3B HR RBI SH SO SB CS SLG OBP OPS Е 2018 AZL Cleveland 27 89 14 26 5 1 17 0 3 18 3 0 404 .381 .785 4 0 0 Lake County .000 4 14 n n n 0 n 8 0 .000 .067 .067 19 8 2 0 2 10 14 0 .333 2 Mahoning Valley .212 66 14 0 0 1 0 .268 .601 43 .279 2 2019 Akron .140 12 4 6 3 0 1 3 1 0 1 1 15 0 0 .178 457 241 53 170 20 41 6 3 0 17 2 6 33 2 2 312 335 647 7 Lake County 1 19 7 2// 25 82 20 2 0 0 5 n 2 26 2 268 .351 Lynchburg 12 0 .619 3 Minor Lge. Totals .231 140 464 53 107 18 4 4 52 2 5 13 48 114 7 3 .313 .317 .629 18

RHP SÓSA, Christian HEIGHT: 6-2 BATS: R BORN: January 2, 2001 in Moca, DR

WEIGHT: 209

THROWS: R

RESIDES: Moca, DR OBTAINED: Non-Drafted Free Agent (1/2/18)

YEAR CLUB W-L **ERA** G GS CG SHO SV ΙP Н R ER HR HB BB SO WP BK AVG SLG OBP 2019 DSL Cleveland 7.01 13 0 0 0 25.2 26 21 20 2 3 10 4 1 .255 .402 .342

SOTÉLDO, Victor RHP

HEIGHT: 6-0 WEIGHT: 195

BATS: R THROWS: R

BORN: August 27, 2001 in San Felipe, Venezuela RESIDES: San Felipe, Venezuela OBTAINED: Non-Drafted Free Agent (9/1/17)

STEPHENS, Jordan RHP

HEIGHT: 6-0 BATS: R BORN: Sept. 12, 1992 in Houston, TX

WEIGHT: 212 THROWS: R RESIDES: Alvin, TX

SCHOOL: Rice OBTAINED: Claimed off waivers from CWS (6/15/19)

CAREER HIGHLIGHTS: 2019- DFA'd on 8/30 and outrighted to Columbus roster on 9/2...2018- Was a non-roster invite to spring training with the White Sox and added to the 40-man roster that November after the season. Entered the season rated by Baseball America as the No. 16 prospect in the Chicago system...Was named All-Conference USA First-Team at Rice in 2015 ... Was sidelined most of 2014 after undergoing reconstructive right ellow surgery... Three-year ERA at Rice was 2.80 in 41 games/31 GS (60ER/192.2 IP)... 2015 - Fifth round pick of the White Sox.

YEAR	CLUB	W-L	ERA	G	GS	CG	SHO	SV	IP	Н	R	ER	HR	ΗВ	BB	SO	WP	BK	AVG	SLG	OBP
2015	AZL White Sox	0-0	0.61	9	1	0	0	0	14.2	7	1	1	0	1	2	18	2	0	.140	.140	.189
	Great Falls	0-0	0.00	2	0	0	0	0	3.0	2	0	0	0	0	1	3	1	0	.182	.182	.250
2016	Winston-Salem	7-10	3.45	27	27	0	0	0	141.0	129	59	54	12	6	48	155	11	0	.243	.364	.312
2017	Birmingham	3-7	3.14	16	16	0	0	0	91.2	84	38	32	4	9	35	83	8	0	.249	.356	.330
2018	Birmingham	4-3	2.95	7	7	0	0	0	39.2	37	18	13	1	3	12	40	4	0	.259	.385	.323
	Charlotte (SC)	4-7	4.71	21	21	0	0	0	107.0	114	62	56	11	7	42	99	4	0	.271	.420	.345
2019	Charlotte (SC)	3-4	8.60	9	6	0	0	0	37.2	57	38	36	8	3	14	27	3	0	.350	.632	.407
	Winston-Salem	0-0	4.50	1	1	0	0	0	2.0	1	1	1	1	0	0	4	0	0	.143	.571	.143
	Akron	2-1	1.96	9	1	0	0	0	23.0	20	6	5	3	0	5	29	1	0	.235	.400	.278
	Columbus	1-4	9.42	6	6	0	0	0	28.2	39	33	30	9	5	14	26	1	0	.322	.661	.411
Minor	Lge. Totals	24-36	4.20	107	86	0	0	0	488.1	490	256	228	49	34	173	484	35	0	.262	.415	.333

TAVERAS, Emilio

HEIGHT: 5-11 BATS: R BORN: Sept. 18, 2002 in Mao, DR WEIGHT: 194 THROWS: R RESIDES: Mao, DR

OBTAINED: Non-Drafted Free Agent (9/2/19)

TAVERAS, Heylin

HEIGHT: 6-1

WEIGHT: 173

HROWS: R

BORN: August 3, 1999 in Payita, DR

RESIDES: Santo Domingo, DR

OBTAINED: Non-Drafted Free Agent (2/22/18)

YEAR CLUB W-L **ERA** G GS CG SHO SV IP R ER HR HB BB SO WP BK AVG SLG OBP 2018 DSL Co-Op 7.88 32.0 31 2 3 19 19 9 2 .301 .415 .393 1 1 2019 DSL Cleveland 2-2 7.78 14 0 0 0 19.2 31 21 17 0 7 12 12 3 0 .360 .430 .472 AZL Cleveland Blue 0-0 9.00 2 0 .400 .600 .400 n n n 10 n n n n Minor Lge. Totals 3-3 7.86 34 0 0 2 52.2 70 53 46 2 10 31 32 12 2 .327 .425 .425

TEANEY, Jonathan RHP

HEIGHT: 6-2 BATS: R BORN: January 28, 1996 in Lancaster, CA

WEIGHT: 198 THROWS: R RESIDES: Palmdale, CA

SIGNED BY: Mike Bradford OBTAINED: 20th Round Selection by Cleveland in June, 2017 Draft

SCHOOL: San Diego

CAREER HIGHLIGHTS: 2019 - Was on the IL from May 8-June 8 with a right shoulder strain.

YEAR	CLUB	W-L	ERA	G	GS	CG	SHO	SV	IP	Н	R	ER	HR	HB	BB	SO	WP	BK	AVG	SLG	OBP
2017	Mahoning Valley	2-1	2.08	22	0	0	0	5	30.1	18	9	7	3	5	13	51	5	0	.171	.314	.293
2018	Lake County	3-3	5.94	43	0	0	0	8	53.0	46	44	35	4	1	42	76	7	1	.223	.340	.356
2019	Lynchburg	3-2	2.77	*46	0	0	0	4	55.1	53	25	17	6	4	35	53	6	0	.259	.395	.374
Minor	Lge. Totals	8-6	3.83	111	0	0	0	17	138.2	117	78	59	13	10	90	180	18	1	.227	.357	.351

TENA, Jose INF

HEIGHT: 5-11 BATS: L BORN: March 20, 2001 in Azua, DR
WEIGHT: 182 THROWS: R RESIDES: Sabana Grande de Palenque, DR
OBTAINED: Non-Drafted Free Agent (7/2/17)

CAREER HIGHLIGHTS: Ranked the No. 26 prospect in Cleveland's Farm System in 2021 (MLB Pipeline)...2019 - Finished 5th in the Arizona Rookie League in hits (62), tied for 7th in triples (6) and 10th in batting average (.325)...2018 - Named Dominican Summer League Mid-Season All-Star

YEAR	CLUB	AVG	G	AB	R	Н	2B	3B	HR	RBI	SH	SF	НВР	ВВ	so	SB	cs	SLG	OBP	OPS	Ε
2018	DSL Cleveland	.313	51	195	28	61	8	4	1	23	0	4	4	15	29	10	7	.410	.367	.777	8
2019	AZL Cleveland Red	.325	44	191	30	62	7	6	1	18	0	0	2	6	44	6	2	.440	.352	.792	12
Minor	Lge, Totals	.319	95	386	58	123	15	10	2	41	0	4	6	21	73	16	9	.425	.360	.785	20

TOLENTINO, Milan INF

HEIGHT: 6-0 BATS: L BORN: Nov. 17, 2001 in Mission Viejo CA

WEIGHT: 185 THROWS: R RESIDES: Mission Viejo, CA

SIGNED BY: Kyle Bamberger OBTAINED: 4th Round Selection (124th Overall) by Cleveland in 2020 MLB Draft

SCHOOL: Santa Margarita HS (CA)

CAREER HIGHLIGHTS: Father, Jose, is an Angels broadcaster and was on the 1983 CWS champion Texas Longhorns before embarking on a 15-year professional career that included one year in the big leagues (1991 HOU).

TORRES, Lenny RHP

HEIGHT: 6-1 BATS: R BORN: October 15, 2000 in Poughkeepsie, NY

WEIGHT: 188 THROWS: R RESIDES: Beacon, NY

SIGNED BY: Mike Kanen OBTAINED: 1st Round Selection (41st Overall) by Cleveland in 2018 MLB Draft

SCHOOL: Beacon HS (NY)

CAREER HIGHLIGHTS: Enters 2021 as the No. 12 prospect in the Cleveland Farm System (MLB Pipeline)...2019 - Missed the entire season due to reconstructive right elbow surgery...2018 - Named No. 9 prospect in the Cleveland Farm System by MLB Pipeline.

ΙP YEAR CLUB W-L ERA G GS CG SHO SV Н R ER HR HB BB SO WP BK AVG SLG OBP 2018 AZL Cleveland 1.76 6 0 0 15.1 0 2 22 5 2

2019 INJURED - DID NOT PITCH

TOVAR, Javier RHP

HEIGHT: 5-10 BATS: R BORN: Nov. 4, 2001 in Maracay, VZ

WEIGHT: 185 THROWS: R RESIDES: Maracay, VZ

OBTAINED: Non-Drafted Free Agent (10/18/19)

TUCKER, Carson INF

HEIGHT: 6-2 BATS: R BORN: Jan. 24, 2002 in Phoenix, AZ

WEIGHT: 180 THROWS: R RESIDES: Phoenix, AZ

SIGNED BY: Ryan Perry OBTAINED: 1st Round Selection (23rd Overall) by Cleveland in 2020 MLB Draft

SCHOOL: Mountain Pointe HS (Phoenix, AZ)

CAREER HIGHLIGHTS: Enters 2021 as the #13 prospect in the Cleveland Farm System (MLB Pipeline)...Younger brother of Pittsburgh Pirates INF/OF Cole Tucker.

TULLY, Tanner LHP

HEIGHT: 6-1 BATS: L BORN: November 30, 1994 in Elkhart, IN

WEIGHT: 201 THROWS: L RESIDES: Bristol, IN

SIGNED BY: Junie Melendez OBTAINED: 26th Round Selection by Cleveland in June, 2016 Draft

SCHOOL: THE Ohio State University

CAREER HIGHLIGHTS: 2019 - Led Akron and finished 10th in the Eastern League in innings pitched (129.1)... 2018 - Finished the year 2nd in the Carolina League in innings pitched... 2016 - Named a NYPL Mid-Season All-Star.

YEAR	CLUB	W-L	ERA	G	GS	CG	SHO	SV	IP	Н	R	ER	HR	HB	BB	SO	WP	BK	AVG	SLG	OBP
2016	Mahoning Valley	4-1	1.17	13	7	0	0	0	46.0	32	11	6	0	4	9	26	1	0	.192	.257	.249
2017	Columbus	1-0	3.86	1	1	0	0	0	7.0	8	3	3	0	0	1	3	0	0	.286	.429	.310
	Akron	1-1	4.32	3	3	0	0	0	16.2	25	12	8	2	0	5	4	2	0	.357	.514	.390
	Lynchburg	0-3	4.94	5	3	0	0	1	23.2	22	18	13	2	1	6	12	1	0	.250	.420	.296
	Lake County	4-6	3.16	16	8	1	0	1	77.0	73	37	27	10	5	10	76	5	0	.243	.407	.277
2018	Lynchburg	6-11	4.47	26	26	2	0	0	147.0	176	87	73	17	2	20	109	7	0	.297	.468	.319
2019	Akron	8-11	4.38	23	23	0	0	0	129.1	155	71	63	9	4	27	75	4	0	.298	.417	.333
	Columbus	1-1	4.91	3	3	0	0	0	14.2	15	8	8	2	0	2	14	2	0	.263	.421	.288
Minor	Lge. Totals	25-34	3.92	90	74	3	0	2	461.1	506	247	201	42	16	80	319	22	0	.278	.421	.310

TURNER, Matt LHP

HEIGHT: 6-4 BATS: L BORN: August 4, 1999 in Miami, FL

WEIGHT: 194 THROWS: L RESIDES: Miami, FL

SIGNED BY: Juan Alvarez OBTAINED: 11th Round Selection by Cleveland in June, 2017 Draft

SCHOOL: Miami Palmetto Sr. HS

CAREER HIGHLIGHTS: 2019 - Was named a MiLB.com CLE Organizational All-Star.

TEAR	CLUB	W-L	EKA	G	GS	CGS	нυ	٥v	IP	н	ĸ	EK	HK	нв	BB	50	WP	BK	AVG	SLG	OBP
2017	AZL Cleveland	1-2	6.75	10	3	0	0	2	24.0	36	23	18	1	2	8	22	5	1	.340	.491	.393
2018	AZL Cleveland	3-3	3.75	11	3	0	0	0	36.0	35	18	15	1	0	8	36	3	0	.250	.307	.289
2019	Lake County	2-1	2.74	9	9	0	0	0	42.2	43	17	13	3	1	14	29	3	1	.254	.408	.310
	Mahoning Valley	2-2	2.90	6	6	1	1	0	31.0	26	10	10	2	2	5	23	0	0	.222	.299	.264
Minor	Lge. Totals	8-8	3.77	36	21	1	1	2	133.2	140	68	56	7	5	35	110	11	2	.263	.374	.311

UREÑA, Dielmon RHP

HEIGHT: 6-6 BATS: R BORN: May 15, 2001 in Santiago, DR

WEIGHT: 170 THROWS: R RESIDES: Santiago, DR

OBTAINED: Non-Drafted Free Agent (10/25/19)

VALDÉS, Yordys INF

HEIGHT: 5-11 BATS: S BORN: August 16, 2001 in La Habana, Cuba

WEIGHT: 163 THROWS: R RESIDES: Hollywood, FL

SIGNED BY: Jhonathan Leyba OBTAINED: 2nd Round Selection (63rd overall) by Cleveland in 2019 MLB Draft

SCHOOL: McArthur HS (Hollywood, FL)

CAREER HIGHLIGHTS: Coached in high school by former Major Leaguer Oddibe McDowell and his father, Oscar, played outfield for the Cuban national team.

R Н 2B 3B HR RBI SH SF HBP BB SO SB CS SLG OBP OPS Е 162 17 29 3 2 2 15 .247 .498 8 2019 AZL Cleveland Blue .179 1 4 .251

VALERA, George OF

HEIGHT: 6-0 BATS: L BORN: November 13, 2000 in Queens, NY
WEIGHT: 196 THROWS: L RESIDES: San Pedro De Macoris, DR
OBTAINED: Non-Drafted Free Agent (7/2/17)

CAREER HIGHLIGHTS: 2021- Named No. 5 prospect in Cleveland Farm System by MLB.com...2019- Named No. 4 prospect in Cleveland Farm System by MLB.com and Baseball America...finished 7th in the New York-Penn League in home runs (8)...2018- Named No. 5 prospect in Cleveland Farm System by Baseball America and MLB Pipeline.

3B HR RBI SH SF HBP BB CS SLG OBP OPS Е YEAR CLUB AVG G AB R Н 2B SO SB 3 AZL Cleveland .333 6 18 4 6 6 0 3 556 409 .965 6 23 2 2 9 0 2 .366 0 2019 Lake County .087 1 0 3 0 0 .174 .192 Mahoning Valley .236 46 157 22 37 7 1 8 29 0 1 29 52 6 2 .446 .356 .802 1 2020 ALTERNATE TRAINING SITE Minor Lge. Totals .227 198 7 .424 .343 .767 4 58 27 45 8 2 9 38 0 2 2 34 64 5

VALLADARES, Randy

LHP

HEIGHT: 5-11 BATS: L BORN: July 6, 1994 in Caracas, VZ
WEIGHT: 155 THROWS: L RESIDES: Yaguaraparo, VZ

WEIGHT: 155 THROWS: L RESIDES: Yaguaraparo, VZ
OBTAINED: Non-Drafted Free Agent (4/30/13)

CAREER HIGHLIGHTS: 2019- Was on the IL from April 4-June 1 with a left elbow strain and August 5-26 with a left shoulder strain... 2018 - Named New York Penn League Mid-Season All-Star.

YEAR CLUB W-L **ERA** G GS CG SHO SV Н R ER HR HB BB SO WP BK AVG SLG OBP 2014 AZL Cleveland 1-2 3.70 14 0 3 24.1 16 14 10 0 14 19 3 .188 .259 .304 AZL Cleveland 21.1 23 2 .274 2015 0-0 3.80 14 Λ Λ Λ Λ 12 q 0 2 11 19 3 .333 .367 2016 Mahoning Valley 2-3 6.39 21 n n 0 25 1 39 20 18 0 30 0 355 418 438 Lake County 13.50 1 n 20 1 3 2 1 1 3 1 0 .143 .571 455 Mahoning Valley 3-2 2.70 19 0 0 0 2 30.0 28 11 9 3 20 26 3 4 .252 .324 .378 1 2018 Mahoning Valley 5-0 2.29 19 0 0 0 39.1 31 14 10 2 5 11 44 2 0 .212 .281 .290 2019 Lake County 0-0 0.73 7 Λ 0 1 12.1 7 3 1 1 3 Δ 13 2 Λ .159 .273 269 Lynchburg 1-0 1.50 12 0 0 0 0 18.0 15 6 3 0 1 11 20 1 0 .242 .258 .365 Columbus 0-0 0.00 1 Λ Λ n Λ 12 Λ Λ Λ Λ 2 Λ Λ 000 000 333 Minor Lge. Totals 12-7 3.25 108 ٨ 0 0 7 174.1 160 83 63 5 24 86 174 15 .245 .314 .351

VARGAS, Adalberto C

HEIGHT: 5-10 BATS: R BORN: September 28, 2001 in Santiago, DR WEIGHT: 170 THROWS: R RESIDES: Santiago, DR

OBTAINED: Non-Drafted Free Agent (7/2/19)

YEAR CLUB 2B 3B HR RBI SH SF HBP BB SO SB AVG AB н CS SLG OBP OPS 2019 DSL Cleveland .171 41 7 0 4 0 2 5 12 Λ .220 .292 511 4

VÁZQUEZ, Gregori RHP HEIGHT: 6-1 BATS: R BORN: September 8, 1997 in San Cristobal, DR WEIGHT: 210 THROWS: R RESIDES: Hatillo, DR OBTAINED: Non-Drafted Free Agent (9/15/14) CAREER HIGHLIGHTS: 2019 - Was limited to 10 appearances due to a right shoulder strain... 2018 - Finished 2nd in the Midwest League in innings pitched (148.0) and 5th in WHIP among qualifying starters (1.24)... 2017 - Posted a 2.38 ERA in a team-high 75.2 innings, leading all qualified pitchers in Cleveland organization... 2016 - Had 4th-lowest ERA in Cleveland organization... tied for the team lead in wins (5). W-L CG SHO SV ΙP ER HR HB SO WP BK YEAR CLUB FRA G GS Н R RR AVG SLG ORP 2015 DSL Cleveland 2.36 42.0 34 14 50 .218 .263 .263 8 54 3 .388 2016 AZL Cleveland 5-2 3.18 12 Λ Λ Λ 56.2 27 20 3 17 44 4 Λ 252 .315 2017 Mahoning Valley 5-3 2.38 14 14 0 0 0 75.2 67 20 20 5 5 13 57 0 0 238 .356 .283 2018 Lake County 6-7 4.07 28 23 0 0 1 148.0 144 76 67 17 5 40 94 5 3 255 .434 .307 2019 AZI Cleveland Blue 0-0 0.00 n 0 n n 10 0 n 0 0 0 2 0 n .000 .000 400 1 1 AZL Cleveland Red 0-0 4.50 1 0 0 0 n 2.0 1 1 0 0 0 0 n 167 333 143 Mahoning Valley 1-1 4 11 ۵ Λ n n 30.2 2/ 16 1/ 1 0 27 1 n .216 396 .261 154 133 Minor Lge. Totals 18-14 3.36 79 52 n n 5 356.0 324 29 16 273 11 .243 .386 .294 VÁZQUEZ, Samuel RHP HEIGHT: 6-3 BATS: R BORN: September 20, 1999 in Bonao, DR WEIGHT: 190 THROWS: R RESIDES: Bonao, DR OBTAINED: Non-Drafted Free Agent (1/20/18) YEAR CLUB W-L GS CG SHO ΙP н HR HB SO WP BK FRA G SV R FR RR AVG SLG ORP 2018 DSL Co-Op 2-4 5.88 12 12 0 0 0 41.1 51 34 27 1 3 21 34 8 2 298 .398 .385 2019 AZL Cleveland Blue 2-3 4.21 11 5 0 n 36.1 24 19 17 3 21 30 4 0 .190 .286 316 Minor Lge. Totals 5.10 23 17 0 0 77.2 53 44 3 6 42 64 12 2 253 .350 .355 VÁZQUEZ, Wardquelin RHP HEIGHT: 6-4 BATS: R BORN: July 25, 2001 in Santo Domingo, DR WEIGHT: 214 THROWS: R RESIDES: Santo Domingo, DR OBTAINED: Non-Drafted Free Agent (2/12/18) YEAR CLUB CG SHO ID HR HB WP BK W-L **ERA** G GS SV н BB SO AVG SLG OBP DSL Cleveland 291 2018 3 29 4 4 0 0 13.2 16 17 5 0 2 9 11 6 0 345 391 AZL Cleveland Blue .367 .617 .551 2019 1-1 10 43 10 4 n n 0 14 2 20 17 4 3 24 18 6 n 1-3 6.99 8 0 0 37 22 4 5 29 330 487 481 Minor Lge. Totals 14 n 28.1 38 33 12 0 VERGARA, Jhon RHP HEIGHT: 6-3 BATS: R BORN: April 4, 2000 in Lorica, Colombia WEIGHT: 199 THROWS: R RESIDES: Lorica, Colombia OBTAINED: Non-Drafted Free Agent (12/22/17) YEAR CLUB W-L **ERA** G GS CG SHO SV IF н R FR HR HB BB SO WP BK AVG SLG OBP 2018 DSL Co-Op 3-5 4.09 12 11 0 0 55.0 56 35 25 0 6 17 26 4 0 262 .336 .329 DSL Cleveland 0-2 8.44 3 3 0 0 0 10.2 21 11 10 2 0 2 10 0 1 .412 .647 .434 AZL Cleveland Blue 1-3 5.18 13 4 0 0 0 40.0 42 28 23 4 6 23 29 4 0 280 .480 .382 Minor Lge. Totals 4-10 4.94 18 0 105.2 74 58 6 12 8 .287 .427 .361 28 0 0 119 42 65 VICENTE, Adauri RHP HFIGHT: 6-2 BATS: R BORN: December 18, 2000 in Las Yayas, DR WEIGHT: 218 THROWS: R RESIDES: Las Yayas, DR OBTAINED: Non-Drafted Free Agent (7/2/18) YEAR CLUB W-L **ERA** G GS CG SHO SV ΙP н FR HR HB BB SO WP BK AVG SLG OBP 9.00 DSL Cleveland 8.0 8 4 .333 .410 .458 .314 .500 .468 2019 DSL Cleveland 1-0 10.80 n n 16.2 22 20 0 21 6 13 0 Minor Lge. Totals 2-0 10.22 20 0 0 0 0 24.2 35 32 28 0 3 28 10 13 .321 .468 .465 VILLALOBOS, Hugo RHP HEIGHT: 5-11 BATS: R BORN: July 27, 2001 in Panama City, Panama WEIGHT: 177 THROWS: R RESIDES: Panama City, Panama OBTAINED: Non-Drafted Free Agent (2/20/19) W-L ERA G GS CG SHO SV ΙP Н R ER HR HB BB SO WP BK AVG SLG OBP

3.07 16

0 0

29.1 21 13 10

3 0 10 35

0

2019 DSL Cleveland

VINICIO, Miguel RHP

HEIGHT: 6-3 BATS: R BORN: September 1, 1999 in Santo Domingo Centro, DR

WEIGHT: 186 THROWS: R RESIDES: Santo Domingo, DR

OBTAINED: Non-Drafted Free Agent (8/12/17)

YEAR CLUB ERA GS CG SHO SV ER HR HB ВВ SO WP BK AVG SLG OBP DSL Cleveland 0-4 3.86 30.1 18 .237 .360 .333 n 15 5 3 2019 AZL Cleveland Blue 4.42 36.2 38 18 18 32 .273 .424 .354 20 Minor Lge. Totals 3-6 4.16 10 n n 2 67.0 65 39 31 5 2 33 58 12 .257 .395 .344

WADE, Austen OF

HEIGHT: 6-0 BATS: L BORN: February 17, 1996 in Odessa, TX

WEIGHT: 197 THROWS: L
SIGNED BY: Blaze Lambert OBTAINED: 5th Round Selection by Cleveland in 2017 MLB Draft

SCHOOL: Texas Christian

2019 - Was placed on the IL with a hip strain on 5/10 and missed the remainder of the season (right hip labral repair surgery on 6/20/19).

YEAR	CLUB	AVG	G	AB	R	Н	2B	3B	HR	RBI	SH	SF	HBP	BB	SO	SB	CS	SLG	OBP	OPS	Е
2017	Mahoning Valley	.255	36	137	21	35	5	2	1	10	0	1	0	14	30	3	2	.343	.322	.665	1
2018	Lynchburg	.212	30	104	4	22	4	0	1	6	2	0	0	13	36	0	1	.279	.299	.578	0
	AZL Cleveland	.286	8	28	5	8	3	0	0	2	0	1	0	2	3	0	0	.393	.323	.715	0
	Lake County	.260	41	146	19	38	10	1	2	16	0	0	2	27	42	8	4	.384	.383	.766	2
2019	Lynchburg	.266	23	79	12	21	3	1	1	6	1	0	0	16	19	1	3	.367	.389	.757	0
Minor	Lge. Totals	.251	138	494	61	124	25	4	5	40	3	2	2	72	130	12	10	.348	.347	.695	3

WILSON, Billy OF

HEIGHT: 5-11 BATS: L BORN: May 28, 1996 in Vancouver, CA
WEIGHT: 197 THROWS: R RESIDES: Glendale, AZ

SIGNED BY: Carlos Muniz OBTAINED: 28th Round Selection by Cleveland in 2018 MLB Draft

SCHOOL: Loyola Marymount

CAREER HIGHLIGHTS: 2019 - Landed on the IL on 8/23 with a right calf strain and missed the remainder of the season... 2018 - Led the AZL in runs scored (40) and finished 2nd in home runs (10).

YEAR	CLUB	AVG	G	AB	R	Н	2B	3B	HR	RBI	SH	SF	НВР	ВВ	SO	SB	CS	SLG	OBP	OPS	Е
2018	Mahoning Valley	.200	3	10	1	2	0	0	0	1	0	0	1	0	3	1	0	.200	.273	.473	0
	AZL Cleveland	.219	48	169	*40	37	7	3	10	24	3	1	10	22	62	14	4	.473	.342	.815	3
2019	Lake County	.135	17	52	7	7	2	0	1	4	1	1	2	8	28	2	1	.231	.270	.501	1
	Mahoning Valley	.198	24	81	11	16	5	2	1	8	0	0	3	10	40	4	1	.346	.309	.654	0
Minor	Lge. Totals	.199	92	312	59	62	14	5	12	37	4	2	16	40	133	21	6	.391	.319	.710	4

WISELY, Alec RHP

HEIGHT: 5-9 BATS: R BORN: August 13, 1997 in Jacksonville, FL

WEIGHT: 183 THROWS: R RESIDES: Jacksonville, FL

SIGNED BY: Steffan Segui OBTAINED: 34th Round Selection by Cleveland in 2019 MLB Draft

SCHOOL: South Florida

ΙP HR HB SO WP BK YEAR CLUB **ERA** G GS CG SHO SV н R ER BB AVG SLG OBP 2019 AZL Cleveland Red .347 .408 .429 1-1 6.94 Λ 0 0 11.2 17 9 12 2 0

WOLF, Josh RHP

HEIGHT: 6-3 BATS: R BORN: Sept. 1, 2000 in Bellaire, TX

WEIGHT: 185 THROWS: R RESIDES: Bellaire, TX

SCHOOL: St. Thomas HS (TX)

OBTAINED: Acquired with INF Andrés Giménez, INF Amed Rosario and OF Isaiah Greene from NY Mets for SS Francisco Lindor and RHP Carlos Carrasco (1/7/21).

CAREERHIGHLIGHTS: 2019 - 53 rd overall selection in the 2019 MLB Draft (NYM, 2nd round) out of St. Thomas HS in Houston, TX.... Previously committed to Texas A&M, entered the 2019 draft rated as the 36th-overall amateur prospect in the draft (MLB-Pipeline) and posted a 3.38 ERA in five starts, striking out 36.4% of his 33 batters faced in his first taste of professional ball...enters 2021 as the 11th-best prospect in the CLE system (MLB-Pipeline).

ΙP YEAR CLUB W-L ERA G GS CG SHO SV Н R ER HR HB BB SO WP BK AVG SLG OBP 2019 GCL Mets 8.0 9 0-1 3.38 5 5 0 0 0 4 3 0 0 12 2

YANNUZZI, Yeffersson LHP

HEIGHT: 6-2 BATS: L WEIGHT: 175 THROWS: L

BORN: October 4, 1996 in Carabobo, Venezuela RESIDES: Carabobo, Venezuela

CAREER HIGHLIGHTS: 2018 - His 2.70 ERA between the AZL Cleveland and Mahoning Valley was best in CLE organization.

OBTAINED: Non-Drafted Free Agent (9/11/15)

YEAR	CLUB	W-L	ERA	G	GS	CG	SHO	SV	IP	Н	R	ER	HR	НВ	ВВ	SO	WP	BK	AVG	SLG	ОВР
2016	DSL Cleveland	0-4	3.31	13	5	0	0	0	35.1	31	15	13	0	1	26	30	8	1	.242	.344	.367
2017	DSL Cleveland	1-4	2.60	14	14	0	0	0	55.1	38	27	16	1	1	43	53	4	0	.202	.287	.353
2018	AZL Cleveland	3-0	2.21	8	6	0	0	0	36.2	31	11	9	3	2	15	42	2	1	.225	.326	.310
	Mahoning Valley	0-3	3.38	6	6	0	0	0	26.2	22	13	10	2	0	14	25	6	2	.220	.300	.316
2019	AZL Cleveland Blue	0-0	9.90	8	2	0	0	0	10.0	12	12	11	0	2	16	10	4	0	.343	.400	.556
Minor	Lge. Totals	4-11	3.24	49	33	0	0	0	164.0	134	78	59	6	6	114	160	24	4	.228	.317	.356

YOUNG, Daniel			LHP
HEIGHT: 6-3	BATS: L	BORN: May 27, 1994 in Boynton Beach, FL	
WEIGHT: 194	THROWS: L	RESIDES: Boca Raton, FL	
SCHOOL: Universit	ty of Florida	OBTAINED: Minor League Rule 5 Draft from TOR (12/12/19)	

YEAR	CLUB	W-L	ERA	G	GS	CG	SHO	SV	IP	Н	R	ER	HR	НВ	ВВ	so	WP	BK	AVG	SLG	OBP
2015	Vancouver	1-1	6.33	15	1	0	0	0	27.0	43	19	19	3	0	12	8	3	0	.394	.569	.440
2016	Lansing	2-1	2.70	21	0	0	0	0	23.1	25	11	7	2	2	10	18	2	0	.272	.391	.356
2017	Dunedin	2-0	2.08	26	0	0	0	4	30.1	22	7	7	1	4	9	27	2	0	.200	.273	.285
	New Hampshire	2-1	3.86	21	0	0	0	0	32.2	30	15	14	2	2	14	23	4	0	.236	.331	.319
2018	New Hampshire	2-0	4.13	40	0	0	0	2	56.2	63	32	26	3	4	19	48	2	0	.283	.390	.348
2019	New Hampshire	1-1	1.79	29	0	0	0	3	40.1	29	10	8	2	6	20	32	4	1	.204	.324	.325
	Buffalo	0-1	7.27	9	0	0	0	0	8.2	12	7	7	1	0	6	10	2	0	.316	.500	.409
Minor	Lge. Totals	10-5	3.62	161	1	0	0	9	219.0	224	101	88	14	18	90	166	19	1	.266	.383	.347

ZAPATA, Juan																			F	RHP
HEIGHT: 6-1 WEIGHT: 223		TS: R ROWS:	R		R	ESIDE	S: G	mber 19 urabo, D Non-Dra	R		•		/18)							
YEAR CLUB	W-L	ERA	G	GS	CG	SHO	SV	IP	Н	R	ER	HR	НВ	ВВ	so	WP	BK	AVG	SLG	OBP
2018 DSL Cleveland	1-4	6.10	14	2	0	0	1	31.0	34	26	21	3	0	11	27	4	0	.270	.429	.319
DSL Co-Op	0-0	0.00	3	0	0	0	0	3.1	8	0	0	0	0	1	2	1	0	.500	.688	.529
2019 AZL Cleveland Blue	1-6	4.93	12	10	0	0	0	49.1	70	32	27	1	3	13	39	8	0	.348	.423	.389
Minor Lge. Totals	2-10	5.16	29	12	0	0	1	83.2	112	58	48	4	3	25	68	13	0	.327	.437	.369

ПÍ
\Box
山
F
Ξ
$\tilde{\mathbf{S}}$
• 1
Œ
כל
\sim
\checkmark
E^{\not}
$\Gamma E \nearrow$
E^{\not}
LEA
IOR LE⊿
INOR LEA
MINOR LE
MINOR LEA
1 MINOR LE
MINOR LEA

AKBON TAKECOINTA TAKECOINTA																																	
NONI IZOZ																																	
alidMilio						@ St. Paul	@ St. Paul	@ St. Paul	@ St. Paul	@ St. Paul	@ St. Paul	OFF DAY	LOUISVILLE	LOUISVILLE	LOUISVILLE	LOUISVILLE	LOUISVILLE	LOUISVILLE	OFF DAY	@ Gwinnett	@ Gwinnett	@ Gwinnett	@ Gwinnett	@ Gwinnett	@ Gwinnett	OFF DAY	MEMPHIS	MEMPHIS	MEMPHIS	MEMPHIS	MEMPHIS	MEMPHIS	OFF DAY
10 PV	@ Detroit (1:10)	OFF DAY	@ Detroit (1:10)	@ Detroit (1:10)	KANSAS CITY (4:10)	OFF DAY	KANSAS CITY (1:10)	OFF DAY	DETROIT (7:10)	DETROIT (6:10)	DETROIT (1:10)	@ Chicago AL (8:10)	@ Chicago AL (8:10)	@ Chicago AL (8:10)	@ Chicago AL (2:10)	@ Cincinnati (7:10)	@ Cincinnati (4:10)	@ Cincinnati (1:10)	OFF DAY	CHICAGO AL (6:10)	CHICAGO AL (6:10)	NEW YORK AL (6:10)	NEW YORK AL (7:10)	NEW YORK AL (6:10)	NEW YORK AL (1:10)	MINNESOTA (6:10)	MINNESOTA (6:10)	MINNESOTA (1:10)	OFF DAY	@ Chicago AL (8:10)	@ Chicago AL (4:05)	@ Chicago AL (2:10)	@ Kansas City (8:10)
>	로	Ē	Sat	Sun	Mon	Tue	Wed	Thu	Œ	Sat	Sun	Mon	Tue	Wed	Thu	Œ	Sat	Sun	Mon	Tue	Wed	Thu	Ξ	Sat	Sun	Mon	Tue	Wed	Thu	Œ	Sat	Sun	Mon
DATE	1-Apr	2-Apr	3-Apr	4-Apr	5-Apr	6-Apr	7-Apr	8-Apr	9-Apr	10-Apr	11-Apr	12-Apr	13-Apr	14-Apr	15-Apr	16-Apr	17-Apr	18-Apr	19-Apr	20-Apr	21-Apr	22-Apr	23-Apr	V 24-Apr	Jed Sedi	ъф- 58-ч 10 С	ing 27-Apr	de :	ē 202	30-Apr	-May		3-May

LYNCHBURG	FREDERICKSBURG	FREDERICKSBURG	FREDERICKSBURG	FREDERICKSBURG	FREDERICKSBURG	FREDERICKSBURG	OFF DAY	@ Salem	@ Salem	@ Salem	@ Salem	@ Salem	@ Salem	OFF DAY	MYRTLEBEACH	MYRTLEBEACH	MYRTLEBEACH	MYRTLEBEACH	MYRTLE BEACH	MYRTLEBEACH	OFF DAY	@ Delmarva	@ Delmarva	@ Delmarva	@ Delmarva	@ Delmarva	@ Delmarva	OFF DAY	SALEM	SALEM	SALEM
LAKE COUNTY	@ Lansing	@ Lansing	@ Lansing	@ Lansing	@ Lansing	@ Lansing	OFF DAY	FORT WAYNE	FORT WAYNE	FORT WAYNE	FORT WAYNE	FORT WAYNE	FORT WAYNE	OFF DAY	@ Great Lakes	@ Great Lakes	@ Great Lakes	@ Great Lakes	@ Great Lakes	@ Great Lakes	OFF DAY	@ West Michigan	@ West Michigan	@ West Michigan	@ West Michigan	@ West Michigan	@ West Michigan	OFF DAY	DAYTON	DAYTON	DAYTON
AKRON	BINGHAMTON	BINGHAMTON	BINGHAMTON	BINGHAMTON	BINGHAMTON	BINGHAMTON	OFF DAY	@ Erie	@ Erie	@ Erie	@ Erie	@ Erie	@ Erie	OFF DAY	READING	READING	READING	READING	READING	READING	OFF DAY	@ Binghamton	@ Binghamton	@ Binghamton	@ Binghamton	@ Binghamton	@ Binghamton	OFF DAY	ERIE	ERIE	ERIE
COLUMBUS	@ Louisville	@ Louisville	@ Louisville	@ Louisville	@ Louisville	@ Louisville	OFF DAY	ОМАНА	ОМАНА	ОМАНА	ОМАНА	ОМАНА	ОМАНА	OFF DAY	@ Toledo	@ Toledo	@ Toledo	@ Toledo	@ Toledo	@ Toledo	OFF DAY	NASHVILLE	NASHVILLE	NASHVILLE	NASHVILLE	NASHVILLE	NASHVILLE	OFF DAY	@ Indianapolis	@ Indianapolis	@ Indianapolis
CLEVELAND	@ Kansas City (8:10)	@ Kansas City (8:10)	@ Kansas City (2:10)	CINCINNATI (7:10)	CINCINNATI (6:10)	CINCINNATI (1:10)	OFF DAY	CHICAGO NL (6:10)	CHICAGO NL (1:10)	@ Seattle (10:10)	@ Seattle (10:10)	@ Seattle (9:10)	@ Seattle (4:10)	@ Los Angeles AL (9:38)	@ Los Angeles AL (9:38)	@ Los Angeles AL (8:07)	OFF DAY	MINNESOTA (7:10)	MINNESOTA (4:10)	MINNESOTA (1:10)	@ Detroit (7:10)	@ Detroit (7:10)	@ Detroit (7:10)	@ Detroit (1:10)	TORONTO (7:10)	TORONTO (4:10)	TORONTO (1:10)	CHICAGO AL (6:10)	CHICAGO AL (6:10)	CHICAGO AL (1:10)	OFF DAY
DAY	Tue	Wed	Thu	Œ	Sat	Sun	Mon	Tue	Wed	Thu	ïΞ	Sat	Sun	Mon	Tue	Wed	Thu	Œ	Sat	Sun	Mon	Tue	Wed	Thu	Έ	Sat	Sun	Mon	Tue	Wed	Th
DATE	4-May	5-May	6-Мау	7-May	8-Мау	9-May	10-May	11-May	12-May	13-May	14-May	15-May	16-May	17-May	18-May	19-May	20-May	21-May	22-May	23-May	24-May	25-May	26-May	27-May	28-May	29-May	30-May	31-May	1-Jun	2-Jun	3-Jun

מחסחתו	LYNCHBURG	SALEM	SALEM	SALEM	OFF DAY	DELMARVA	DELMARVA	DELMARVA	DELMARVA	DELMARVA	DELMARVA	OFF DAY	@ Fredericksburg	@ Fredericksburg	@ Fredericksburg	@ Fredericksburg	@ Fredericksburg	@ Fredericksburg	OFF DAY	@ Salem	@ Salem	@ Salem	@ Salem	@ Salem	@ Salem	OFF DAY	DELMARVA	DELMARVA	DELMARVA	DELMARVA	DELMARVA
2021 MILLON LEAGOL SOILLDOLL	LAKECOUNTY	DAYTON	DAYTON	DAYTON	OFF DAY	@ Fort Wayne	@ Fort Wayne	@ Fort Wayne	@ Fort Wayne	@ Fort Wayne	@ Fort Wayne	OFF DAY	WEST MICHIGAN	WEST MICHIGAN	WEST MICHIGAN	WEST MICHIGAN	WEST MICHIGAN	WEST MICHIGAN	OFF DAY	@ Great Lakes	@ Great Lakes	@ Great Lakes	@ Great Lakes	@ Great Lakes	@ Great Lakes	OFF DAY	SOUTH BEND				
UZI MINON I	AKRON	ERIE	ERIE	ERIE	OFF DAY	@ Altoona	@ Altoona	@ Altoona	@ Altoona	@ Altoona	@ Altoona	OFF DAY	@ Bowie	@ Bowie	@ Bowie	@ Bowie	@ Bowie	@ Bowie	OFF DAY	ERIE	ERIE	ERIE	ERIE	ERIE	ERIE	OFF DAY	BOWIE	BOWIE	BOWIE	BOWIE	BOWIE
1	COLUMBUS	@ Indianapolis	@ Indianapolis	@ Indianapolis	OFF DAY	@ lowa	@ lowa	@ lowa	@ lowa	@ lowa	@ lowa	OFF DAY	TOLEDO	TOLEDO	TOLEDO	TOLEDO	TOLEDO	TOLEDO	OFF DAY	ST. PAUL	ST. PAUL	ST. PAUL	ST. PAUL	ST. PAUL	ST. PAUL	OFF DAY	@ Toledo				
	CLEVELAND	@ Baltimore (7:05)	@ Baltimore (4:05)	@ Baltimore (1:05)	OFF DAY	@ St. Louis (8:15)	@ St. Louis (8:15)	OFF DAY	SEATTLE (7:10)	SEATTLE (4:10)	SEATTLE (1:10)	BALTIMORE (7:10)	BALTIMORE (7:10)	BALTIMORE (7:10)	BALTIMORE (1:10)	@ Pittsburgh (7:05)	@ Pittsburgh (4:05)	@ Pittsburgh (1:05)	@ Chicago NL (8:05)	@ Chicago NL (8:05)	OFF DAY	@ Minnesota (8:10)	@ Minnesota (8:10)	@ Minnesota (2:10)	@ Minnesota (2:10)	DETROIT (7:10)	DETROIT (7:10)	DETROIT (7:10)	HOUSTON (7:10)	HOUSTON (7:10)	HOUSTON (7:15)
	DATE DAY	4-Jun Fri	5-Jun Sat		7-Jun Mon																						29-Jun Tue			2-Jul Fri	3-Jul Sat

	LYNCHBURG	DELMARVA	OFF DAY	@ Carolina	@ Carolina	@ Carolina	@ Carolina	@ Carolina	@ Carolina	OFF DAY	FREDERICKSBURG	FREDERICKSBURG	FREDERICKSBURG	FREDERICKSBURG	FREDERICKSBURG	FREDERICKSBURG	OFF DAY	@ Delmarva	OFF DAY	CAROLINA	CAROLINA	CAROLINA	CAROLINA	CAROLINA	CAROLINA	OFF DAY	@ Salem					
	LAKE COUNTY	SOUTHBEND	OFF DAY	@ Fort Wayne	@ Fort Wayne	@ Fort Wayne	@ Fort Wayne	@ Fort Wayne	@ Fort Wayne	OFF DAY	@ Lansing	@ Lansing	@ Lansing	@ Lansing	@ Lansing	@ Lansing	OFF DAY	GREAT LAKES	OFF DAY	@ Dayton	@ Dayton	@ Dayton	@ Dayton	@ Dayton	@ Dayton	OFF DAY	LANSING					
NOVIIII 170	AKKON	BOWIE	OFF DAY	@ Altoona	@ Altoona	@ Altoona	@ Altoona	@ Altoona	@ Altoona	OFF DAY	@ Harrisburg	@ Harrisburg	@ Harrisburg	@ Harrisburg	@ Harrisburg	@ Harrisburg	OFF DAY	RICHMOND	RICHMOND	RICHMOND	RICHMOND	RICHMOND	RICHMOND	OFF DAY	@ Erie	@ Erie	@ Erie	@ Erie	@ Erie	@ Erie	OFF DAY	ALTOONA
	COLUMBUS	@ Toledo	OFF DAY	INDIANAPOLIS	INDIANAPOLIS	INDIANAPOLIS	INDIANAPOLIS	INDIANAPOLIS	INDIANAPOLIS	ALL STAR BREAK	ALL STAR BREAK	ALL STAR BREAK	@ St. Paul	@ St. Paul	@ St. Paul	@ St. Paul	OFF DAY	IOWA	IOWA	IOWA	IOWA	IOWA	IOWA	OFF DAY	@ Nashville	@ Nashville	@ Nashville	@ Nashville	@ Nashville	@ Nashville	OFF DAY	ОМАНА
į	CLEVELAND	HOUSTON (1:10)	@ Tampa Bay (7:10)	@ Tampa Bay (7:10)	@ Tampa Bay (12:10)	KANSAS CITY (7:10)	KANSAS CITY (7:10)	KANSAS CITY (6:10)	KANSAS CITY (1:10)	ALL STAR BREAK	ALL STAR BREAK	ALL STAR BREAK	ALL STAR BREAK	@ Oakland (9:40)	@ Oakland (4:07)	@ Oakland (4:07)	@ Houston (8:10)	@ Houston (8:10)	@ Houston (8:10)	TAMPA BAY (7:10)	TAMPA BAY (7:10)	TAMPA BAY (7:10)	TAMPA BAY (1:10)	OFF DAY	ST. LOUIS (7:10)	ST. LOUIS (1:10)	OFF DAY	@ Chicago AL (8:10)	@ Chicago AL (7:10)	@ Chicago AL (2:10)	@ Toronto (3:07)	@ Toronto (7:07)
	DAIE	4-Jul Sun	5-Jul Mon	6-Jul Tue	7-Jul Wed	8-Jul Thu	9-Jul Fri	10-Jul Sat	11-Jul Sun	12-Jul Mon	13-Jul Tue	14-Jul Wed	15-Jul Thu	16-Jul Fri	17-Jul Sat		19-Jul Mon	20-Jul Tue	21-Jul Wed	22-Jul Thu	23-Jul Fri	24-Jul Sat	25-Jul Sun	26-Jul Mon	27-Jul Tue	28-Jul Wed	29-Jul Thu	_	31-Jul Sat	1-Aug Sun	2-Aug Mon	3-Aug Tue

TIPDOPE	LYNCHBURG	@ Salem	@ Salem	@ Salem	@ Salem	@ Salem	OFF DAY	DELMARVA	DELMARVA	DELMARVA	DELMARVA	DELMARVA	DELMARVA	OFF DAY	SALEM	SALEM	SALEM	SALEM	SALEM	SALEM	OFF DAY	@ Kannapolis	@ Kannapolis	@ Kannapolis	@ Kannapolis	@ Kannapolis	@ Kannapolis	OFF DAY	@ Myrtle Beach	@ Myrtle Beach	@ Myrtle Beach	@ Myrtle Beach
2021 IVIIIVON LEAGOE SCHEDOLE	LAKE COUNTY	LANSING	LANSING	LANSING	LANSING	LANSING	OFF DAY	WEST MICHIGAN	WEST MICHIGAN	WEST MICHIGAN	WEST MICHIGAN	WEST MICHIGAN	WEST MICHIGAN	OFF DAY	@ Dayton	@ Dayton	@ Dayton	@ Dayton	@ Dayton	@ Dayton	OFF DAY	GREAT LAKES	GREAT LAKES	GREAT LAKES	GREATLAKES	GREAT LAKES	GREAT LAKES	OFF DAY	@ South Bend	@ South Bend	@ South Bend	@ South Bend
ZUZI IMIINON	AKRON	ALTOONA	ALTOONA	ALTOONA	ALTOONA	ALTOONA	OFF DAY	@ Reading	@ Reading	@ Reading	@ Reading	@ Reading	@ Reading	OFF DAY	HARRISBURG	HARRISBURG	HARRISBURG	HARRISBURG	HARRISBURG	HARRISBURG	OFF DAY	@ Somerset	@ Somerset	@ Somerset	@ Somerset	@ Somerset	@ Somerset	OFF DAY	ALTOONA	ALTOONA	ALTOONA	ALTOONA
	COLUMBUS	ОМАНА	ОМАНА	ОМАНА	ОМАНА	ОМАНА	OFF DAY	TOLEDO	TOLEDO	TOLEDO	TOLEDO	TOLEDO	TOLEDO	OFF DAY	@ Omaha	@ Omaha	@ Omaha	@ Omaha	@ Omaha	@ Omaha	OFF DAY	@ Memphis	@ Memphis	@ Memphis	@ Memphis	@ Memphis	@ Memphis	OFF DAY	ST. PAUL	ST. PAUL	ST. PAUL	ST. PAUL
	CLEVELAND	@ Toronto (7:07)	@ Toronto (7:07)	DETROIT (7:10)	DETROIT (7:10)	DETROIT (1:10)	OFF DAY	OAKLAND (7:10)	OAKLAND (7:10)	OAKLAND (1:10)	@ Detroit (7:10)	@ Detroit (6:10)	@ Detroit (1:10)	@ Minnesota (8:10)	@ Minnesota (8:10)	@ Minnesota (1:10)	OFF DAY	LOS ANGELES AL (7:10)	LOS ANGELES AL (4:10)	LOS ANGELES AL (7:10)	OFF DAY	TEXAS (7:10)	TEXAS (7:10)	TEXAS (7:10)	BOSTON (7:10)		BOSTON (1:10)	OFF DAY	@ Kansas City (8:10)	@ Kansas City (8:10)	@ Kansas City (8:10)	@ Boston (7:10)
	DATE DAY	4-Aug Wed																													2-Sep Thu	

	LYNCHBURG	@ Myrtle Beach	@ Myrtle Beach	OFF DAY	SALEM	SALEM	SALEM	SALEM	SALEM	SALEM	OFF DAY	@ Fredericksburg	@ Fredericksburg	@ Fredericksburg	@ Fredericksburg	@ Fredericksburg	@ Fredericksburg														
	LAKE COUNTY	@ South Bend	@ South Bend	OFF DAY	DAYTON	DAYTON	DAYTON	DAYTON	DAYTON	DAYTON	OFF DAY	BELOIT	BELOIT	BELOIT	BELOIT	BELOIT	BELOIT														
101111111111111111111111111111111111111	AKRON	ALTOONA	ALTOONA	OFF DAY	@ Richmond	OFF DAY	SOMERSET	SOMERSET	SOMERSET	SOMERSET	SOMERSET	SOMERSET																			
4	COLUMBUS	ST. PAUL	ST. PAUL	OFF DAY	GWINNETT	GWINNETT	GWINNETT	GWINNETT	GWINNETT	GWINNETT	OFF DAY	@ Toledo	@ Toledo	@ Toledo	@ Toledo	@ Toledo	@ Toledo														
	CLEVELAND	@ Boston (4:10)	@ Boston (3:10)	MINNESOTA (6:10)	MINNESOTA (6:10)	MINNESOTA (6:10)	MINNESOTA (6:10)	MILWAUKEE (7:10)	MILWAUKEE (6:10)	MILWAUKEE (1:10)	OFF DAY	@ Minnesota (7:40)	@ Minnesota (7:40)	OFF DAY	@ New York AL (7:05)	@ New York AL (1:05)	@ New York AL (TBD)	KANSAS CITY (6:10)	KANSAS CITY (6:10)	KANSAS CITY (6:10)	CHICAGO AL (6:10)	CHICAGO AL (7:10)	CHICAGO AL (6:10)	CHICAGO AL (1:10)	OFF DAY	@ Kansas City (8:10)	@ Kansas City (8:10)	@ Kansas City (8:10)	@ Texas (8:05)	@ Texas (7:05)	@ Texas (3:05)
	DATE DAY	4-Sep Sat		e-Sep Mon	Sep Tue				l-Sep Sat	2-Sep Sun										22-Sep Wed						3-Sep Tue			1-Oct Fri		3-Oct Sun
	<u>a</u>	4	5	9	7	φ	6	10	=	12	13	14	15	16	17	18	15	20	21	22	23	24	25	26	27	28	25	36	-	2-	က်

2020 Season in Review



The 2020 Season featured some indelible images playing in empty ballpark

Day-by-Day	246-247
Final Major League Standings	
Runs by Inning	
Team Highlights	
Tribe Batting, Pitching	
Won-Lost Breakdown	

2020 CLEVELAND INDIANS SEASON IN REVIEW

SEASON RECAP: The Cleveland Indians posted their eighth consecutive winning season to earn the American League's No. 4 Seed, finishing the 2020 campaign with a record of 35-25 (.583)...finished T2nd place with Chicago-AL in the AL Central standings, but held the decisive head-to-head tie-breaker after win-ning 8 of 10 against the White Sox during the regular season...Tribe finished just 1.0 game behind 1st-place Minnesota (36-24) in a highly contested divisional race...Cleveland's .583 winning pct. was T4th-best in the AL behind Tampa Bay (.667, 40-20), Minnesota (.600) & Oakland (.600, 36-24). T6th-best in the Majors...club's .583 win pct, ranks among the 20 best in franchise history (19th overall since 1901, 8th-best in 27 seasons of Progressive Field Era, 3rd-best since 2013)... club's current streak of eight consecutive winning seasons from 2013-20 signals the longest such stretch for the Tribe since stringing together eight such campaigns from 1994-2001...Cleveland joins New York-AL as one of only two AL teams to finish above .500 in each of the last eight seasons, one of just four teams in the Majors to do so alongside Los Angeles-NL & St. Louis...in going a combined 673-519 from 2013-2020, Cleveland owns the AL's best winning pct. (.565) over the past eight seasons since TERRY FRANCONA was named the franchise's 42nd manager, also 2nd-best in the Majors behind only the Dodgers (.597, 714-481)...went 5-6 over first 11 games July 24-Aug. 3 before winning 21 of 30 from Aug. 4-Sept. 7...dropped season-high 8 straight, Sept. 8-16...finished year winning 9 of last 11 beginning Sept. 17...Tribe's longest winning streak of the year was 6G, 2x (8/14-20, 9/20-25)... Tribe went 23-17 against fellow AL Central opponents, 12-8 against the NL Central...had an 18-12 record at Progressive Field, winning 6 of first 8 and 6 of last 7; went 17-13 on the road, winning 10 straight away from home at one point from Aug. 8-29...finished season 13-6-1 in series play, going 7-3-0 at home, 6-3-1 on the road...Cleveland went 29-6 when scoring at least 3 runs...posted 12 come-from-behind wins and 4 walk-off wins...Cleveland used 39 different players during the regular season, incl. 18 pitchers and 21 position players.

BEST RECO	ORDS IN A.L	, 2020	HIGHEST WIN % II	N MAJOF	RS, 2013-20
Team	Win%	W-L	<u>Team</u>	Win%	W-L
Tampa Bay	.667	40-20	Los Angeles Dodgers	.597	714-481
Oakland	.600	36-24	Cleveland Indians	.565	673-519
Minnesota	.600	36-24	New York Yankees	.559	667-527
Cleveland	.583	35-25	St. Louis Cardinals	.558	665-527
Chicago	.583	35-25	Washington Nationals	.551	658-536
New York	.550	33-27	Boston Red Sox	.543	648-546
Toronto	.533	32-28	Chicago Cubs	.539	644-550

THE STORY OF OCTOBER | CLEVELAND POSTSEASON HISTORY: Cleveland embarked on its fourth Postseason escapade in the last five seasons having gone to the World Series in 2016 and ALDS in consecutive seasons in 2017 & 2018...It marked the club's 15th Postseason appearance since 1901...it was the club's 12th Postseason appearance since 1995, third-most in the A.L. behind **New York (22)** and **Boston** (13)...it also marked the fifth time in the Terry Francona era (eight seasons) the club has qualified for bonus play.

» The Indians are now 56-55 (.505) all-time in Postseason play after being swept by the Yankees in the AL Wild Card Series, Sept. 29-30...Tribe's 111 Postseason games played is 5th-most in the A.L. and 10th-most in the Majors... Cleveland was swept in its previous Postseason performance, dropping three games to Houston in the 2018 ALDS and have now lost eight straight playoff games and eight straight "deciding" games.

MICHELIN 5-'STAR'TERS RESTAURANT | 5-COURSE PITCHING: Tribe starters have tossed a league-leading 37 quality starts in 60 games, 7-more than the second-place Cubs with 30 QS...Cleveland went 24-13 when a starter turned in a quality start...Tribe had a starter go 6.0-or-more innings in a league-leading 43 of 60 games in 2020.

- » **Tribe MLB pitching ranks:** strikeouts (621, 1st), SO/BB ratio (3.96, 1st), ERA (3.29, 2nd), saves (20, 2nd), walks issued (157, 2nd), BB/9 (2.64, 2nd), WHIP (1.11, 2nd), SO/9 (10.43, 3rd) and average against (.233, 4th).
- » **Tribe MLB starting pitching ranks**: ERA (3.17, 1st), SO/BB ratio (4.24, 1st), innings (346.2, 1st), strikeouts (399, 1st), WHIP (1.08, 2nd), wins (23, 2nd), SO/9 (10.36), average against (.220, 4th) and BB/9 (2.44, 4th).

MAGIC #3: Tribe went 29-6 (.829) when scoring 3-or-more runs this year, the best win pct. when scoring 3-or-more runs in MLB... Additionally, the Tribe has held opponents to 3-or-fewer runs in a league-leading 38 games this season, ahead of Minnesota with 34 such games, and is 28-10 in those contests.

» Cleveland's 38 games of 3-or-fewer runs allowed through the first 60 games of the season is the most in club history since the Tribe had 44 such games in the first 60 games in 1968...the .829 win pct. when scoring 3-or-more runs is the best mark through 60 games in club history since the 1908 club's .875 (28-4) win pct.

2020 CLEVELAND INDIANS SEASON IN REVIEW

CY BIEBER: RHP SHANE BIEBER wrapped up his campaign for A.L. MVP and A.L. Cy Young on Sept. 23, bringing his strikeout total to 122 and lowering his ERA to 1.63...the 25-year-old led all MLB pitchers in the triple crown - wins (T1st, 8), ERA and strikeouts...becomes just the second Cleveland Indians pitcher to win the A.L. Triple Crown, joining Bob Feller who accomplished the feat in 1940...is the first MLB pitcher to pull the trick since Justin Verlander (A.L.) and Clayton Kershaw (N.L.) both did so in 2011, and is the first pitcher to lead MLB in all three categories since Minnesota's Johan Santana in 2006.

- » The right-hander tallied 8+ SO in all 12 starts this season, marking the 2nd-longest streak of tallying 8+ K's to start a season in MLB history behind only Randy Johnson, who did so in 15 consecutive games in 2000.
- » The 25-year-old finished with a 14.20 SO/9 ratio, the Bieber's 122 strikeouts through his first 12 starts of a season, is 6th-most for any pitcher through the first 12 starts in the modern era (*Elias*)...Tribe was 10-2 in his 12 starts.

				/		
	MLB PITO	CHING T	RIPLE CROWN WINNERS	S, 1913-2	2020	
Shane Bieber	2020	CLE	Hal Newhouser*	1945	DET	
Johan Santana	2006	MIN	Lefty Grove*	1931	PHI	
Dwight Gooden	1985	NYM	Lefty Grove*	1930	PHI	
Sandy Koufax*	1966	LA	Dazzy Vance*	1924	BRK	
Sandy Koufax*	1965	LA	Walter Johnson*	1918	WAS	
Sandy Koufax*	1963	LA	Grover Alexander*	1915	PHI	
*Denotes Hall o	f Famer		Walter Johnson *	1913	WAS	

JRaMVP MAGIC: JOSÉ RAMÍREZ put together an MVP-caliber season, catching fire in the month of September. hitting .366/.453/.841 with a 1.294 OPS with 10 home runs, 24 RBI, 19 extra-base hits and 18 runs scored...his last 11 hits of the season were extra-base hits (7 2B & 4 HR)...ranks among MLB leaders in September in home runs (10, T1st), OBP (.453, 1st), SLG (.841, 1st), OPS (1.294, 1st), total bases (69, T1st), doubles (9, T1st), AVG. (.366, 2nd), and RBI (24, 4th),

- » Launched his team-leading 17th home run of the season in the 10th inning on Sept. 22 against Chicago-AL to give the Tribe a walk-off, playoff clinching victory...became the second player in MLB history to hit a walk-off 3-run homer (or grand slam) while trailing to clinch a playoff berth for his team...the other was New York Giants Bobby Thomson with the 'Shot Heard 'Round the World' in 1951 (STATS).
- » AL RANKS: Runs (T1st, 45), XBH (T1st, 34), Multi-Hit G (T1st, 21), OPS (2nd, .993), TB (2nd, 133), Times On Base (2nd, 98), SLG (3rd, .607), HR (T3rd, 17), RBI (T3rd, 46), 2B (T3rd, 16), SB (5th, 10), OBP (6th, .386)

MANAGERIAL RUNDOWN: As he concludes his 20th season as an MLB manager - 8th with Cleveland, TERRY FRANCONA has now help lead his teams to winning records in 16 consecutive seasons (2004-20), tied with Earl Weaver (1968-85) for the 3rd-longest such streak in MLB history behind only Joe McCarthy (24, 1926-50) & Sparky Anderson (17, 1972-88)...was limited to 14 games in the dugout this season (8-6 team record; July 24-Aug. 1, Aug. 11-16) due to a variety of health complications...marks 10th playoff berth by a Francona-managed team.

» First Base Coach/Catching Instructor SANDY ALOMAR served as Acting Manager in Tito's absence, accruing a record of 27-19 in 46 games.

SOME SERIOUS SERIES STUFF: The Tribe finished the regular season 13-6-1 in series play, going 7-3 at home and 6-3-1 on the road...Indians finished the season winning three straight series.

COOKIE HISTORY: RHP CARLOS CARRASCO (1281 SO) moved him into fourth all-time on the Cleveland Indians career strikeout list this season, passing Charles Nagy, CC Sabathia, Early Wynn and Bob Lemon during the shortened season...Carrasco bounced back from health issues in 2019, posting a mark of 3-4 w/a 2.91 ERA in 12 starts (68.0IP, 55H, 22ER, 82SO)...He was named A.L. Comeback Player of the Year by the Sporting News and the MLBPA's Players Choice Award:

» AL RANKS: SO/9 (4th, 10.9), SO (6th, 82), ERA (7th, 2.91), IP (8th, 68.0), Opp AVG (9th, .221).

CLEVELAND HISTORY CAREER STRIKEOUTS

LVLLAIND IIIO I OIKI	OMINEELI
Player	SO
Bob Feller	2,581
Sam McDowell	2,159
Corey Kluber	1,461
Carlos Carrasco	1 305

2020 CLEVELAND INDIANS SEASON IN REVIEW

A.L. CENTRAL LOVE: Cleveland finished the year 23-17 against the A.L. Central, its fifth consecutive winning season against division foes...since 2016, the Tribe is 219-124 (.638) against A.L. Central opponents, the most wins against the division over that stretch.

» Since 2016, Tribe have posted a 3.21 ERA against the division, the lowest by any team against the A.L. Central over that stretch (min. 50 games).

<u>DAZZLING DEBUT:</u> RHP TRISTON McKENZIE made his MLB debut and first career start on August 22 vs. Detroit at the age of 23 (23 years and 20 days), having just had his 23rd birthday on August 2...the right-hander became the 8th-youngest starter to debut for the Tribe since 2000 and the 3rd-youngest this decade

» "Sticks" worked 6.0 innings, allowing just 2 hits and punching out 10 in his MLB debut, the 2nd-most SO in a Cleveland Indians debut:

MOST STRIKEOUTS IN AN INDIANS DEBUT

Player	SO	Date
Luis Tiant	11SO	July 19, 1964 (2)
Triston McKenzie	10SO	Aug. 22, 2020
Herb Score	980	April 15, 1955

- » Marked the most SO in a ML debut since Freddy Peralta tallied 13 K's on May 13, 2018 against Colorado.
- » McKenzie became the first Cleveland pitcher and 8th overall MLB starter (since 1893) to have 10+ SO and allow 2-or-fewer hits in a MLB debut (Elias), the first since Peralta in 2018 (5.2IP, 1H, 0R/ER, 13SO).

MLB DEBUT W/ 10+ SO AND 2-OR-FEWER HITS (since 1893)

2020 Triston McKenzie2018 Freddy Peralta2008 Johnny Cueto2002 Kazuhisa Ishii1997 Steve Woodard1965 Rudy May1960 Juan Marichal1915 Elmer Mays

<u>STREAKS SNAPPED:</u> Tribe pitching snapped a streak of allowing 4-or-fewer runs in 17 straight games to begin the year, the second-longest streak in MLB history to begin a campaign behind the 1981 Oakland Athletics who started the season with 21 consecutive games of allowing 4-or-fewer runs (*Elias*)...surpassed the long-est streak in franchise history as the 1947 team allowed 4-or-fewer runs in first 12 games.

4-OR-FEWER RUNS TO START SEASON

Year	Team	Games
1981	Oakland Athletics	21
2020	Cleveland Indians	16
2005	Florida Marlins	15

IT'S ALL ABOUT 'LOS: CARLOS SANTANA drew a league-leading 47 walks this year, the second time he has led the A.L. in walks...on August 6, Santana took sole control of second place for all-time walk leaders in Cleveland Indians history:

CLEVELAND ALL-TIME WALK LEADERS

 Player
 Career Walks

 Jim Thome
 1,008

 Carlos Santana
 858

 Tris Speaker
 857

STREAKING THROUGH DETROIT: The Indians won 20 consecutive games vs. Detroit ranging from April 11, 2019 until August 16 of this season...marked the longest win streak over Detroit in their club history (prev. high for CLE was a 16-game win streak from May 1, 1996-May 3, 1997).

» The 20-game win streak over Detroit marked the 2nd-longest win streak against a single opponent in MLB since the Divisional Era began in 1969:

LONGEST MLB WIN STREAKS OVER SINGLE OPPONENT

ream	Opponent	Stieak
Baltimore	Kansas City	23G (May 10, 1969-Aug. 2, 1970)
Cleveland	Detroit	20G (April 11, 2019-Aug. 16, 2020)
New York-AL	Baltimore	19G (April 4, 2019-Sept. 4, 2020)

				20	20 I	ND	ΙΔΝ	9	2 A T	TI	ИG						
BATTER	AVG	G	AB	R	H	2B	3B	HR	RBI	SH		HP	BB	SO	SB	CS	OPS
Allen, G	.160	15	25	3	4	1	0	1	4	1	0	1	1	9	1	0	.534
Arroyo, C	.000	1	0	0	0	0	0	0	0	0	0	0	0	0	0	0	.000
Chang, Y	.182	10	11	1	2	0	0	0	1	0	0	0	2	4	0	0	.490
DeShields, D	.252	37	107	10	27	3	2	0	7	4	0	0	9	29	3	2	.628
Freeman, M	.237	24	38	5	9	3	0	0	3	0	1	1	3	11	0	0	.618
Hedges, A	.083	6	12	0	1	0	0	0	0	0	0	0	0	5	0	0	.167
Hernandez, (C .283	58	233	35	66	20	0	3	20	1	0	2	24	57	0	0	.763
Johnson, D	.083	5	12	0	1	0	0	0	0	0	0	0	1	5	0	0	.237
León, S	.136	25	66	4	9	1	0	2	4	0	0	1	14	21	0	0	.539
Lindor, F	.258	60	236	30	61	13	0	8	27	0	2	4	24	41	6	2	.750
Luplow, J	.192	29	78	8	15	5	1	2	8	0	1	1	12	19	0	1	.663
Mercado, O	.128	36	86	6	11	1	0	1	6	1	1	0	5	27	3	0	.348
Naguin, T	.218	40	133	15	29	8	1	4	20	0	2	1	5	40	0	1	.632
Naylor, J	.230	22	61	9	14	3	0	0	2	0	0	0	4	8	0	0	.556
Pérez, R	.165	32	97	6	16	2	0	1	5	0	0	2	11	38	0	0	.480
Ramírez, J	.292	58	219	45	64	16	1	17	46	0	1	3	31	43	10	3	.993
Reyes, F	.275	59	211	27	58	10	0	9	34	0	5	1	24	69	0	0	.795
Santana, C	.199	60	206	34	41	7	0	8	30	0	1	1	47	43	0	0	.698
Santana, D	.157	24	70	6	11	3	0	2	12	0	0	1	13	25	0	0	.583
Taylor, B	.048	7	21	1	1	0	0	0	2	1	0	0	2	9	0	0	.178
Zimmer, B	.162	20	37	3	6	0	0	1	3	0	1	5	7	14	2	1	.603
	.228	60	1959	248	446	96	5	59	234	7	16	24	239	517	25	10	.689

2020 INDIANS PITCHING

PITCHER	W	L	ERA	G	GS	CG	SHO	o sv	ΙP	Н	R	ER	HR	НВ	ВВ	SO	WP	OPP AVG
Allen, L	0	0	3.38	3	0	0	0	0	10.2	12	4	4	1	1	7	7	1	.293
Bieber, S	8	1	1.63	12	12	0	0	0	77.1	46	15	14	7	1	21	122	5	.167
Carrasco, C	3	4	2.91	12	12	0	0	0	68.0	55	22	22	8	2	27	82	6	.221
Cimber, A	0	1	3.97	14	0	0	0	0	11.1	13	5	5	1	0	2	5	0	.289
Civale, A	4	6	4.74	12	12	1	0	0	74.0	82	39	39	11	3	16	69	0	.282
Clevinger, M	1	1	3.18	4	4	0	0	0	22.2	20	8	8	5	0	11	21	0	.247
Hand, B	2	1	2.05	23	0	0	0	16	22.0	13	8	5	0	2	4	29	1	.169
Hill, C	2	0	4.91	18	0	0	0	1	18.1	11	11	10	4	2	5	16	0	.175
Karinchak, J	1	2	2.67	27	0	0	0	1	27.0	14	9	8	1	0	16	53	5	.159
Leone, D	0	0	8.38	12	0	0	0	0	9.2	14	9	9	3	0	5	16	1	.333
Maton, P	3	3	4.57	23	0	0	0	0	21.2	23	14	11	1	4	6	32	1	.267
McKenzie, T	2	1	3.24	8	6	0	0	0	33.1	21	12	12	6	1	9	42	0	.179
Nelson, K	0	0	54.00	1	0	0	0	0	0.2	3	4	4	1	0	1	0	0	.600
Pérez, O	1	1	2.00	21	0	0	0	1	18.0	13	5	4	0	3	6	14	0	.210
Plesac, Z	4	2	2.28	8	8	0	0	0	55.1	38	14	14	8	1	6	57	0	.191
Plutko, A	2	2	4.88	10	4	0	0	1	27.2	30	15	15	5	1	7	15	0	.280
Quantrill, C	0	0	1.84	8	2	0	0	0	14.2	14	6	3	2	1	2	13	0	.246
Wittgren, N	2	0	3.42	25	0	0	0	0	23.2	18	9	9	4	5	6	28	0	.209
CLE TOTAL	35	25	3.29	60	60	1	7	20	536.0	440	209	196	68	27	157	621	20	.223

2020 INDIANS DAY-BY-DAY

			W/L	WINNING	LOSING					
GAM	E DATE	OPP.	SCORE	PITCHER	PITCHER	SAVE	TOG	W-L	POS	GB/A
1	7/24	vKC	W, 2-0	Bieber (1-0)	Duffy (0-1)	Hand (1)	2:58	1-0	T1st	
2	7/25	vKC	L, 2-3 (10)	r-Barlow (1-0)	r-Karinchak (0-1)	Holland (1)	2:52	1-1	T1st	
3	7/26	vKC	W, 9-2	Carrasco (1-0)	Bolaños (0-1)		3:04	2-1	T1st	
3	7/27	vCWS	PPD, rain	0: 1 (4.0)	0 (0.4)		0.45	2-1	T1st	
4	7/28(1)		W, 4-3	Civale (1-0)	Cease (0-1)	Hand (2)	3:15	3-1	4-4	.0.5
5 6	7/28(2) 7/29	vCWS vCWS	W, 5-3 L, 0-4	Plutko (1-0) r-Bummer (1-0)	Rodón (0-1) r-Hand (0-1)	Hill (1)	2:43 2:57	4-1 4-2	1st T2nd	+0.5 -0.5
7	7/30	@MIN	L, 0-4 W, 2-0	Bieber (2-0)	Berríos (0-1)	Karinchak(1)	2:52	5-2	12110 1st	+0.5
8	7/31	@MIN	L, 1-4	Dobnak (1-1)	Clevinger (0-1)	Rogers (2)	3:06	5-3	T2nd	-0.5
-			lace, 0.5 ga		.222 (55-248) .317				A (72.0 IP,	
9	8/1	@MIN	L, 0-3	Maeda (2-0)	Carrasco (1-1)	Rogers (3)	2:40	5-4	3rd	-1.5
10	8/2	@MIN	L, 1-3	r-Smeltzer (1-0)	Civale (1-1)	Romo (2)	2:54	5-5	T3rd	-2.5
11	8/3	@CIN	L, 2-3	Gray (3-0)	Plesac (0-1)	Iglesias (1)	2:33	5-6	4th	-3.5
12	8/4	@CIN	W, 4-2	Bieber (3-0)	r-Jones (0-1)	Hand (3)	2:59	6-6	T3rd	-3.5
13	8/5	vCIN	W, 2-0	Clevinger (1-1)	Antone (0-1)	Hand (4)	2:56	7-6	3rd	-3.5
14 15	8/6	vCIN	W, 13-0 L, 0-2	Carrasco (2-1)	Castillo (0-2)	Colomó (4)	2:53 2:48	8-6 8-7	2nd 4th	-2.5 -2.5
16	8/8	@CWS @CWS	L, 0-2 W, 7-1	Cease (2-1) Plesac (1-1)	Civale (1-2) r-Anderson (0-1)	Colomé (4)	3:11	9-7	3rd	-2.5 -1.5
17	8/9	@CWS	W, 5-4(10)	r-Maton (1-0)	r-Cordero (0-1)	Pérez (1)	3:20	10-7	3rd	-0.5
17	8/10	OFF DAY	1,0 1(10)		. 3014013 (0-1)	. 3102 (1)	10-7	3rd	-1.0	0.0
18	8/11	vCHC	L, 1-7	Lester (2-0)	Plutko (1-1)		3:14	10-8	3rd	-1.0
19	8/12	vCHC	L, 2-7	Hendricks (3-1)	Carrasco (2-2)		3:32	10-9	T3rd	-2.0
19	8/13	OFF DAY					10-9	T3rd	-2.0	
20	8/14	@DET	W, 10-5	Civale (2-2)	Nova (1-1)		2:55	11-9	2nd	-1.5
21	8/15	@DET	W, 3-1	Bieber (4-0)	Turnbull (2-1)	Hand (5)	3:12	12-9	2nd	-1.0
22	8/16	@DET	W, 8-5	r-Pérez (1-0)	r-Schreiber (0-1)		3:26	13-9	2nd	-1.0
22 23	8/17	OFF DAY	W 6 2/10\	r-Wittgren (1-0)	r Howard (1.1)	Hand (6)	13-9	2nd 14-9	-1.5 2nd	1.5
24	8/18 8/19	@PIT @PIT	W, 6-3(10)	CIVALE (3-2)	r-Howard (1-1) r-Neverauskas (0-3	Hand (6)	4:02 2:56	15-9	2nd	-1.5 -0.5
25	8/20	@PIT	W, 2-0	Bieber (5-0)	Williams (1-4)	Hand (7)	3:24	16-9	2nd	-0.5
26	8/21	vDET	L, 5-10	r-Garcia (1-0)	Plutko (1-2)	114114 (1)	3:18	16-10	2nd	-0.5
27	8/22	vDET	W, 6-1	McKenzie (1-0)	Boyd (0-4)		2:37	17-10	2nd	-0.5
28	8/23	vDET	L, 4-7	r-Norris (2-1)	Carrasco (2-3)		3:22	17-11	2nd	-1.5
29	8/24	vMIN	L, 2-3	Maeda (4-0)	Civale (3-3)	Rogers (7)	3:14	17-12	T2nd	-2.5
30	8/25	vMIN	W, 4-2	Bieber (6-0)	r-Alcala (1-1)	Hand (8)	2:52	18-12	T2nd	-1.5
31	8/26	vMIN	W, 6-3	r-Maton (2-0)	r-Romo (0-1)	Hand (9)	3:14	19-12	T2nd	-0.5
31	8/27	OFF DAY	W 14 0	= LI:II (1 O)	Dance Da Lean/0.3\	Diutico (1)	2,51	19-12	T2nd	-0.5
32 33	8/28 8/29	@STL @STL	W, 14-2 W, 2-1(12)	r-Hill (1-0) r-Wittgren (2-0)	Ponce De Leon(0-3) r-Reyes (1-1)	Plutko (1) Hand (10)	3:51 4:06	20-12 21-12	T1st 1st	+1.0
34	8/30	@STL	L, 2-7	WAINWRIGHT(3-0)	Civale (3-4)	rianu (10)	2:24	21-12	T1st	
35	8/31	@KC	L, 1-2	r-Barlow (2-1)	r-Karinchak (0-2)	Holland (2)	3:11	21-14	2nd	-1.0
		_		.0 game back	.220 (197-896) .32				A (242.0 IF	-
36	9/1	@KC	W, 10-1	Plesac (2-1)	Harvey (0-2)	,	3:10	22-14	T1st	
37	9/2	@KC	W, 5-0	McKenzie (2-0)	Junis (0-1)		2:29	23-14	1st	+1.0
37	9/3	OFF DAY		D (0.5)				23-14	1st	+0.5
38	9/4	vMIL	L, 1-7	Burnes (2-0)	r-Maton (2-1)		2:55	23-15	2nd	-0.5
39 40	9/5	vMIL	W, 4-3	r-Hand (1-1)	r-Hader (0-1)	Hand (11)	3:21	24-15	2nd	-0.5 0.5
40 41	9/6 9/7	vMIL vKC	W, 4-1 W, 5-2	Bieber (7-0) Plesac (3-1)	Anderson (2-3) Keller (3-2)	Hand (11) Hand (12)	3:13 2:52	25-15 26-15	2nd T1st	-0.5
42	9/8	vKC	L, 6-8	r-Holland (3-0)	r-Cimber (0-1)	Barlow (2)	3:13	26-16	T1st	
43	9/9	vKC	L, 0-3	Duffy (3-3)	Carrasco (2-4)	Holland (3)	3:03	26-17	2nd	-1.0
44	9/10	vKC	L, 1-11	Singer (2-4)	Civale (3-5)	(0)	2:48	26-18	3rd	-1.5
45	9/11	@MIN	L, 1-3	Maeda (5-1)	Bieber (7-1)	Rogers (9)	2:43	26-19	3rd	-2.5
46	9/12	@MIN	L, 4-8	Hill R (2-1)	Plesac (3-2)		2:56	26-20	3rd	-3.5
47	9/13	@MIN	L, 5-7	r-Thielbar (2-0)	McKenzie (2-1)	Romo (4)	3:43	26-21	3rd	-4.5
47	9/14	OFF DAY	1.50		D' (1.1)		0.4=	26-21	3rd	-5.0
48	9/15	@CHC	L, 5-6	r-Jeffress (4-1)	r-Pérez (1-1)		3:17	26-22	3rd	-6.0
49 50	9/16 9/17	@CHC	L, 2-3(10) W, 10-3	r-Adam (2-1) Bieber (8-1)	r-Maton (2-2) Mize (0-2)		3:20 3:04	26-23 27-23	3rd	-6.0 -6.0
51	9/17	@DET	w, 10-3 W, 1-0	Plesac (4-2)	r-Alexander (2-2)	Hand (13)	3:33	28-23	3rd 3rd	-5.0 -5.0
52	9/19	@DET	L, 2-5	r-Cisnero (3-3)	r-Maton (2-3)	Garcia B(3)	3:00	28-24	3rd	-6.0
53	9/20	@DET	W, 7-4	Carrasco (3-4)	Boyd (2-7)	32.00 D(0)	2:59	29-24	3rd	-5.0
		J	,	()	7- ()			-		

(xx) - extra inning game r - relief decision PITCHER IN CAPS - complete game

2020 INDIANS DAY-BY-DAY W/L WINNING LOSING HOME HOME GAME DATE OPP. SCORE PITCHER PITCHER TOG POS GB/A ATTEND DATE TOTAL 30-24 9/21 vCWS W, 7-4 Civale (4-5) Hand (14) -4.0 r-Fry (0-1) 3:14 3rd W, 5-3(10) r-Maton (3-3) r-Foster (5-1) 31-24 -3.0 55 9/22 vCWS 3:21 3rd 56 9/23 vCWS W, 3-2 r-Hand (2-1) r-Gonzalez (1-2) 3:14 32-24 3rd -2.5 r-Rodón (0-2) Hand (15) -2.0 57 9/24 vCWS W. 5-4 r-Hill (2-0) 2.48 33-24 3rd 58 9/25 vPIT W. 4-3 r-Plutko (2-2) r-Stratton (2-1) 3:18 34-24 T2nd -1.0 59 9/26 vPIT L, 0-8 Musgrove (1-5) Civale (4-6) 2:56 34-25 3rd -2.0 60 9/27 vPIT W, 8-6 r-Karinchak (1-2) r-Turley (0-3) Hand (16) 35-25 T2nd -1.0 3:00 SEPT.: 14-11, T2nd place, 1.0 game behind .238 (194-815) .310 OB% 105 RS (4.2 RS/G) 3.89 ERA (222.0 IP, 96 ER)

AMERICAN LEAGUE WILD CARD SERIES													
W/L WINNING					WINNING	LOSING	LOSING						HOME HOME
G	AME	DATE	OPP.	SCORE	PITCHER	PITCHER	SAVE	TOG	W-L	POS	GB/A	ATTEND	DATE TOTAL
1		9/29	vNYY	L, 3-12	Cole (1-0)	Bieber (0-1)		3:17	0-1				
2	-	9/30	vNYY	L, 9-10	r-Chapman (1-0)	r-Hand (0-1)		4:50	0-2				
		(xx) - e	extra innir	ng game	r - relief decision	PITCHER IN CA	APS - comple	te game					

2020 MAJOR LEAGUE STANDINGS

	EAGUE		N	NATIONAL LEAGUE						
CENTRAL	W	L	PCT	GB	CENTRAL	W	L	PCT	GB	
y Minnesota	36	24	.600	-	y Chi Cubs	34	26	.567	-	_
x CLEVELAND	35	25	.583	1.0	x St. Louis	30	28	.517	3.0	
*Chi White Sox	35	25	.583	1.0	* Cincinnati	31	29	.517	3.0	
Kansas City	26	34	.433	10.0	* Milwaukee	29	31	.483	5.0	
Detroit	23	35	.397	12.0	Pittsburgh	19	41	.317	15.0	
EAST	w	L	PCT	GB	EAST	W	L	PCT	GB	
y Tampa Bay	40	20	.667		y Atlanta	35	25	.583	-	_
x NY Yankees	33	27	.550	7.0	x Miami	31	29	.517	4.0	
*Toronto	32	28	.533	8.0	Philadelphia	28	32	.467	7.0	
Baltimore	25	35	.417	15.0	NY Mets	26	34	.433	9.0	
Boston	24	36	.400	16.0	Washington	26	34	.433	9.0	
WEST	W	1	PCT	GB	WEST	W	L	PCT	GB	
v Oakland	36	24	.600		z LA Dodgers	43	17	.717	-	_
x Houston	29	31	.483	7.0	x San Diego	37	23	.617	6.0	
Seattle	27	33	.450	9.0	San Francisco	29	31	.483	14.0	
LA Angels	26	34	.433	10.0	Colorado	26	34	.433	17.0	
Texas	22	38	.433	14.0	Arizona	25	35	.417	18.0	
* Mild Cord	22	30	.507	14.0	Alizolia	23	33	.417	10.0	

^{*} Wild Card

y - Division Winner

AL WILDCARD	W	L	PCT	GB
Chi White Sox	35	25	.583	1.0
Toronto	32	28	.533	8.0
Seattle	27	33	.450	9.0
Kansas City	26	34	.433	10.0
LA Angels	26	34	.433	10.0

x - Playoff Berth (2nd place finish)

2020 WON-LOST BREAKDOWN

		OME.			AD.			OTALS		
CEACON TOTAL C	W 40	L 12		W 47	13		W	L		PCT.
SEASON TOTALS	18			17			35	25		.583
A.L. EAST TOTALS	0	0		0	0		0	0		-
vs. Chicago White Sox	6 1	1 2		2 6	1		8 7	2		.800
Detroit Tigers Kansas City Royals	3	4		2	1 1		5	3 5		.700 .500
Minnesota Twins	2	1		1	6		3	7		.300
A.L. CENTRAL TOTALS	12	8		11	9		23	17		.575
A.L. WEST TOTALS	0	0		0	0		0	0		
vs. Chicago Cubs	0	2		0	2		0	4		.000
Cincinnati Reds	2	0		1	1		3	1		.750
Milwaukee Brewers	2	1		0	0		2	1		.667
Pittsburgh Pirates	2	1		3	0		5	1		.833
St. Louis Cardinals	0	0		2	1		2	1		.667
NATIONAL LEAGUE CENT		4		6	4		12	8		.600
July	4 5	2 5		1	1		5	3		.625
August Sept	5 9	5 5		11 5	6 6		16 14	11 11		.593 .560
	3	3		4	2		7	5		.583
Shutouts SHO - Individual	0	ა 0		0	0		0	0		.505
Extra Innings	1	1		3	1		4	2		.667
One-Run Decisions	5	2		3	4		8	6		.571
Two-Run Decisions	6	1		4	4		10	5		.667
Starters	11	8		12	9		23	17		.575
Relievers	7	4		5	4		12	8		.600
Day Games	5	1		4	3		9	4		.692
Night Games	13	11		13	10		26	21		.553
vs. RH Starters LH Starters	12 6	9		15 2	11 2		27 8	20 5		.574 .615
Doubleheaders	1	0		0	0		1	0		.013
Doubleffeaders		olit 0			lit 0			Split 0		
SCORE BY INNINGS 1 2 3 4	5 6	7 8	9 10+							
Cleveland(248) 31 22 32 26 Opponent (209) 13 24 23 28	23 31 21 24	40 17 22 34	16 10 15 5							
STARTS BY POSITION	2. 2.			STARTS B	Y BATTING	ORDER				
C 1B 2B G. ALLEN		<u>LF RF</u> 3 -	CF DH	G. ALLEN		1 2	3	4 5	6 7 - 1	* 8 9 - 5
Y. CHANG 2 D. DESHIELDS JR	1 -		32 -	Y. CHANG D. DESHIEL	DC ID	 - 1	-		- 1	
M. FREEMAN 1	2 2	3 -		M. FREEMA	N	- 3	-	- 2	1 2	
A. HEDGES 3 C. HERNANDEZ 57		: :		A. HEDGES C. HERNAN		13 14	-		: :	. 3 -
D. JOHNSON S. LEON 20		1 3	: :	D. JOHNSO	N		-		3 -	
F. LINDOR	- 58		- 2	S. LEON F. LINDOR		16 -	44			
J. LUPLOW		17 7 8 -	18 -	J. LUPLOW O. MERCAD	10	1 -	-	: :	13 10	
T. NAQUIN J. NAYLOR		- 32 16 -		T. NAQUIN J. NAYLOR		: :	-		30 1	1 -
R. PEREZ 30			- :	R. PEREZ				: :	- 6	24 -
J. RAMIREZ F. REYES	57 -	1 -	- 1 - 57	J. RAMIREZ F. REYES		- 42	16	- 58		
C. SANTANA - 60 - D. SANTANA	: :	7 16		C. SANTAN			-	60 -	6 17	
B. TAYLOR 7				D. SANTANA B. TAYLOR	٦.		-	: :		6 1
B. ZIMMER LINE-UPS USED: 48 IN 60 GAMES		4 3	6 -	B. ZIMMER			-		6 3	- 4

RECORDS/HISTORY

Bob Feller Act of Valor Award

In 2013, the Cleveland Indians, the United States Navy and the National Baseball Hall of Fame established the Bob Feller Act of Valor Award. The award was created to honor those whose actions, values and dedication to



our servicemen and women represent the dignity and integrity displayed by Feller himself. Mr. Feller was the first baseball player to enlist in World War II -- a day following the attack on Pearl Harbor -- and earned the rank of Chief Petty Officer after serving aboard the USS Alabama. The eighth Bob Feller Act of Valor Award was held via virtual broadcast from the studios of the Defense Media Activity in Fort Meade, MD on November 19, 2020 where Brooks Robinson, Craig Stammen, Aviation Ordnanceman Chief Lacresha L. Dowdell and Master Sergeant Herman A. Kruppa were honored. Each possesses the values, integrity and dedication to serving our country that Bob Feller himself displayed.

2013 Recipients Justin Verlander (Player) Yogi Berra (Hall of Famer) U.S. Navy Chief Hospital Corpsman Garth Sinclair (U.S. Navy rep)

2014 Recipients Nick Swisher (Player) Tommy Lasorda (Hall of Famer) U.S. Navy Chief Hospital Corpsman Carl Thompson (U.S. Navy rep)

2015 Recipients Jonathan Lucroy (Player) George Brett (Hall of Famer) Chief Petty Officer Genell Cody (U.S Navy rep) Staff Sergeant Rene Segura (U.S. Navy rep)

2016 Recipients Brad Ziegler (Player) Rod Carew (Hall of Famer) Chief PettyOfficer Chris Beeding (U.S Navy rep); Gunnery Sergeant Marshall Cleveland (U.S. Marines rep))

2017 Recipients Darren O'Day (Player) Tom Seaver (Hall of Famer) BMC SW/AW Edmundo Brantes (U.S Navy rep) Staff Sergeant Adam Plambeck (Marines) Jerry Coleman winner

2018 Recipients Sean Doolittle (Player) Johnny Bench (HOF) Aviation Ordnanceman Chief Shawn M. Wingle (USN) Gunnery Sergeant Johnathan S. Rose (Marines) Jerry Coleman winner

2019 Recipients Ian Kennedy (Player) Randy Johnson (HOF) Chief Petty Officer Jairo N. Guity (USN) MacMillan (Marines) Jerry Coleman winner

2020 Recipients Craig Stammen (Player) Brooks Robinson (HOF) Aviation Ordnanceman Chief Lacresha J. Dowdell (USN) Gunnery Sergeant Josh A. Gunnery Sergeant Herman A. Kruppa (Marines) Jerry Coleman winner

Records/History Cleveland Indians

All-Time Roster Attendance, Year-by-Year Awards	266-267
BATTING	
Hitting Streaks	289
Home Run Records	291-297
League Leaders	288
Miscellaneous/Cycle/8RBI games	291, 299
Records	
Team Leaders	
Top Ten	289-290
Year-by-Year	
FIELDING	
Records	310-312
Year-by-Year	300-301
Cleveland All-Star Review	
Finishes	266-267
Home-Road Breakdown	
Important Dates	351

Longest Tenure with Cleveland	271 299
PITCHING	
League Leaders	
Records	306-310
Team Leaders	
Top Ten	302-303
Twenty-Game Winners	
Year-by-Year	300-301
Record vs. Opponents	270
Retired Uniform Numbers	
Starts, Best and Worst	270
Streaks, Winning and Losing	

CLEVELAND INDIANS HALL OF FAME

The Cleveland Indians Hall of Fame was established in 1951 to recognize those players who achieved greatness in a Cleveland uniform. Selected by a committee consisting of baseball historians. writers, broadcasters and executives, inductees must have been active at least three seasons for Cleveland and be retired at least one year. It consists of 45 players.

In 2009, the Indians organization established the Distinguished Hall of Fame to honor those nonuniformed personnel whose contributions made a significant impact on the fortunes of the franchise.

Sandy Alomar (1990-2000) - C

Inducted in 2009

Set club record for home runs by a catcher (91) as the team leader during the most exciting decade in Indians history. The six-time All-Star led Cleveland to five consecutive (1995-99) A.L. Central Division titles. He won the 1990 A.L. Rookie of the Year Award and a Gold Glove after being acquired from San Diego. His best season of 1997 followed several injury-marred years. He homered and was MVP of the All-Star Game in Cleveland; batted .324 with 21 homers and 83 RBI to lead the Tribe to its second World Series in two years; and had five homers and 19 RBI in the 1997 postseason.

Earl Averill (1929-39) - OF

Inducted in 1951

The "Earl of Snohomish" was the third player to have their number retired (#3) by the Indians (1975). His 226 home runs with the Tribe was a club record until 1996. The six-time A.L. All-Star is the Tribe's all-time leader in runs (1,154), triples (121), RBI (1,084), total bases (3,200) and extra-base hits (724). He had a .322 average with 1,903 hits in 1.509 games for the Indians and hit .378 (A.L.-best 232 hits) in 1936. He was elected to National Baseball Hall of Fame in 1975

Carlos Baerga (1990-96, 1999) - 2B

Inducted in 2013

Dynamic talent and personality became fan favorite by leading team from 105 losses in 1991 to World Series in 1995. Three-time A.L. All-Star matched baseball Hall of Fame second basemen Rogers Hornsby, Nap Lajoie and Joe Morgan for hitting prowess over four-year span ('92-'95), hitting .315 with 75 home runs and 389 RBI. Switchhitter was the first Major Leaguer to hit homers from both sides of the plate in same inning, April 7, 1993. Hit .295 in 15 postseason games in 1995.

Jim Bagby Sr. (1916-23) - RHP

Inducted in 2007

"Sarge" went 122-85 with 131 complete games for Cleveland, including 23-13 with a 1.96 ERA in 1917. His "Fadeaway Pitch" found fame in 1920 while he led the A.L. in wins (31-12 record), complete games (30) and innings (339.2), helping the Indians win their first World Series. He was the first pitcher to hit a World Series homer – a three-run shot to the centerfield bleachers at League Park that helped beat Brooklyn, 8-1, in Game 5. His son Jim, Jr., went 55-54 for the Tribe (1941-45).

Albert Belle (1989-96) - OF

Inducted in 2016

One of baseball's most feared sluggers of the 1990s. Ranks in franchise top ten in Home Runs (2nd), RBI (10th), On-Base + Slugging (5th). Single-season franchise record holder in extra base hits with 103 in 1995 and Slugging PCT (.714) in 1994. In 1993 led MLB in RBI (129). In 1995 led MLB in Slugging Percentage (.690). Total Bases (377). Home Run s(50), Extra Base Hits (103), and tied for league lead in Doubles (52). In 1996 led A.L. in RBI (148). Fourtime All-Star with the Tribe. Only player in baseball history to hit 50 hrs and 50 doubles in the same season (1995).

Lou Boudreau (1938-50) - SS

Inducted in 1954

Most popular player of his era, the "Boy Manager" was driving force behind Tribe's 1948 World Series Title. The shortstop was A.L. MVP in 1948 (.355, 18 HR, 106 RBI). He was the winningest manager in club history (728-649) as player-manager from 1942-50. Boudreau made seven All-Star Game appearances and was the batting champion (.327) in 1944. He was the second Tribe player to have their uniform number (#5) retired. Among the clubs all-time leaders in games, runs, hits, doubles and extra-base hits. Lou was elected to the National Baseball Hall of Fame in 1970

The native Clevelander anchored hot corner in first decade of club's franchise history. He jumped his contract with the Chicago Cubs in 1901 to join Cleveland. He set a number of career highs (.304, 11 HR, 77 RBI, 104 runs) in 1902 and had a career-best 84 RBI in 1904. Led A.L. third baseman in fielding percentage four times and hit .272 in 1,231 games with the Indians. Led the club in doubles and triples three times, runs scored twice and is among Tribe leaders in triples and steals. Bradley hit for the cycle on September 24, 1903 at Washington. After his playing days, he became a long time scout for the Indians.

Jesse Burkett (1891-98) - LF

Inducted in 1951

Known by teammates as "Crab" he was a career .338 hitter. Two times he batted above .400. In 1896, he led the national league in games (133), plate appearances, at-bats (586), runs (160), hits (240) and batting average (.410). Led Cleveland to two temple cups, winning the series in 1895. In 1899, he was traded to the St. Louis Perfectos when owner Frank deHass Robinson dismantled the spiders. He was inducted into the baseball hall of fame in 1946 and is the only member whose primary team is listed as the Spiders.

Ray Chapman (1912-20) - SS

Inducted in 2006

Standout shortstop was fatally beaned by pitcher Carl Mays of the Yankees on August 16, 1920 at Polo Grounds in New York, and died the next day. "Chappie" had been Cleveland's starting shortstop since 1913 and batted .300 or better in three of his final seasons. His 52 steals in 1917 was a club record until 1980. Led A.L. in runs (84) and walks (84) in 1918 and led club in runs scored three times. Hit .278 with 233 stolen bases in 1,015 games and was a fine fielder. Ranks among Tribe leaders in steals and triples.

Rocky Colavito (1955-59, 1965-67) - OF

Inducted in 2006

Electrified fans with power bat and strong throwing arm. "The Rock" tied Major League record with four consecutive HR June 10, 1959 at Baltimore. He hit 300 homers faster than all but four players in the history of baseball. Led the A.L. with 42 HR in 1959 and 108 RBI in 1965. In 1966, Colavito led the A.L. in slugging (.620) in 1958, home runs (42) in 1959, RBI (108) in 1965, and walks (93) and fielding (1.000) in 1966. He's among Tribe's all-time leaders in home runs and slugging percentage, hitting 190 homers in 913 games for the club and 374 in his career (1955-68). The three-time A.L. All-Star (1959, 1965-66) was voted most memorable personality in club history in a poll conducted in 1975.

Stan Coveleski (1916-24) - RHP

Inducted in 1966

Fourth winningest pitcher in club history and was mound star of 1920 World Series, tying Series record with three wins and brought a championship to Cleveland with 3-0 victory in the seventh game vs. Brooklyn. He allowed just two runs (0.67 ERA) in the three complete-game victories the entire series. Won 20+ games in four consecutive seasons (1918-21). Coveleski pitched a club-record 19 innings on May 14, 1918. Went 172-123 with 2.80 ERA, 31 shutouts and 194 complete games in nine years with Indians and was elected to National Baseball Hall of Fame in 1969.

Larry Doby (1947-55, 1958) - OF

Inducted in 1966

First African-American player in A.L. history. He helped the Tribe to two A.L. pennants as an all-around star outfielder. Doby, 23, was signed by Bill Veeck in 1947 after starring with the Negro League Newark Eagles. Hit .318 in 1948 World Series, including a decisive home run in game four. The outfielder led the A.L. in homers (32) and runs (104) in 1952 and homers (32) and RBI (126) in 1954. Among Tribe's all-time leaders in HR, RBI, walks and slugging percentage. Was the fifth player to have uniform number retired (#14) by Indians and was elected to National Baseball Hall of Fame in 1998.

Bob Feller (1936-56) - RHP

Inducted in 1957

Feller is arguably the greatest pitcher in club history. He is the Tribe's all-time leader in wins (266), strikeouts (2,581), walks (1,764) starts (484), complete games (279) and innings (3,827). "Rapid Robert" led the A.L. in wins six times and strikeouts seven times. He set club single-season records for strikeouts (348), innings (371), shutouts (10) and complete games (36) in 1946. Feller pitched a club-record three no-hitters and 12 one-hitters. The eight-time A.L. All-Star tossed 44 career shutouts and was the first player to have his uniform number retired (#19) by the Indians. A true patriot, Bob proudly served in the U.S. Navy from 1941-45. He was elected to the National Baseball Hall of Fame in 1962.

Wes Ferrell (1927-33) - RHP

Inducted in 2009

The only pitcher in MLB history to win 20 or more games in each of his first four full seasons, he was 91-48 during that time (1929-32). Compiled a 102-62 record with 113 complete games during his career in Cleveland. Overall with six teams through 1933, he had a 193-128 record. Holds the MLB record for home runs by a pitcher (37). Overall, he hit .280 with 38 homers and 208 RBI. Though he twice won 25 games, his most complete season was 1931 with Cleveland. He had a 22-12 record, 27 complete games, three saves, nine homers, 30 RBI and a .319 batting average. Owns the third best winning pct. (.622) in club history (based on 1,000 or more innings pitched).

Elmer Flick (1902-10) - OF

Inducted in 1963

The speedy Bedford, Ohio native won 1905 A.L. batting title (.308). He led the league in triples three times (1905-'07) and steals twice. Ranks third in club history with 106 triples and sixth in steals (207). His career peaked from 1904-07 with four consecutive seasons batting over .300. The Tribe turned down Detroit's trade offer of Ty Cobb for Flick, who hit .299 in 935 games with Indians and .313 with 353 steals in his 13-year career. He was elected to the National Baseball Hall of Fame in 1963.

Mike Garcia (1948-59) - RHP

Inducted in 2007

"The Big Bear" had a 142-96 record and 21 saves for Cleveland as he joined Hall of Famers Bob Feller, Bob Lemon and Early Wynn in the Indians' famed "big four" rotation. A three-time All-Star (1952-54), he twice led the A.L. in ERA (2.36 as a rookie in 1949 and 2.64 in 1954 as Cleveland won 111 games and the A.L. pennant). Garcia won 18 or more games in four straight seasons from 1951-54.

Joe Gordon (1947-50, 1958-60) - 2B/Manager

Inducted in 2008

The acrobatic second baseman teamed with shortstop Lou Boudreau to form one of the finest double-play combinations in franchise history. "Flash" hit 32 home runs with 124 RBI in 1948 as the Indians were crowned World Series Champions. During his 11 year career, Gordon was a nine-time All-Star, including three times with Cleveland (1947-49). An inspirational leader, he became manager of the Indians in 1958 and guided the club to a second place finish in 1959. Gordon was involved in one of the most bizarre trades in baseball history when, as manager of the Indians in 1960, he was traded to Detroit for Tigers Manager Jimmy Dykes. It was the only time in baseball history that managers were traded.

Mel Harder (1927-47) - RHP

Inducted in 1951

Revered legend made his mark as a pitcher and pitching coach, wearing an Indians uniform for 36 consecutive seasons. His 20 consecutive seasons as Tribe player and 582 games pitched are club records. He had a 223-186 career record and is second to Bob Feller in innings pitched, wins and starts. Harder's 13 scoreless All-Star innings, over four games (1934-37), is a Major League record. He won 15 or more games eight times and led the Indians in wins five times, innings pitched and ERA four times. Harder was the Tribe's pitching coach for 16 seasons (1948-63) before becoming the fourth Indians player to have their uniform number retired (#18).

Mike Hargrove (1979-99) – 1B/Manager

Inducted in 2008

"Grover" spent 21 years with the Indians organization – including eight and a half seasons as the Tribe's manager (1991-99) and seven as a player (1979-85). He batted .325, .304 and .317 in his first three seasons with the Tribe, including a 23-game hitting streak in 1980. Hargrove compiled a 721-591 record as Indians manager, winning two A.L. pennants (1995 and 1997) and five consecutive A.L. Central Division Titles (1995-99). His 721 wins as manager ranked second to Lou Boudreau's 728 and his .550 winning percentage as Tribe skipper ranked third all-time to Boudreau and Al Lopez.

Jim Hegan (1941-57) - C

Inducted in 1966

Was the catcher for the great Tribe pitching staffs of the 1950s, including the championship teams of 1948 and 1954. Known as a brilliant defensive catcher and handler of pitchers. Hegan caught 100+ games each season from 1947-56 and holds the catchers' club record for games (1,491) and putouts (6,959). He led A.L. catchers in double plays four times, putouts three times and assists twice. Caught three no-hitters and six different 20-game winning pitchers with the Tribe. Was a five-time A.L. All-Star, playing in 1,526 games over his 14 seasons with the Indians.

Joe Jackson (1910-15) - OF

Inducted in 1951

"Shoeless" Joe Jackson, in 674 games, is the franchise leader in career batting average (.375). He set the club singleseason records for batting average (.408) and hits (233) in 1911. Jackson led the A.L. in hits (226) and triples (26) in 1912 and hits (197), doubles (36) and slugging (.551) in 1913. Considered one of the greatest pure hitters in baseball history, only Ty Cobb and Rogers Hornsby have a higher Major League lifetime batting average than Jackson's .356. He was traded to Chicago (A.L.) in 1915 and barred from MLB in 1921 for involvement in the 1919 Black Sox scandal.

Charlie Jamieson (1919-32) - OF

Inducted in 2016

Mne of the most beloved Cleveland players of his era. Known by fans and teammates as "Jamie" and "Ball Hawk." Ranks in franchise top ten in runs (4th), Hits (5th), Doubles (7th), At Bats (8th), Walks (9th), Total Bases (9th), Games Played (9th) Batting Average (10th), and Triples (10th). In 1923 led A.L. in Hits (222). Twice led MLB in singles (1923,1924). Member of 1920 World Series Champions. Cleveland celebrated "Charlie Jamieson Day" At League Park on May 11, 1929.

RECORDS/HISTORY

Joss is the owner of a perfect game, tossed on October 2, 1908 in the heat of a pennant race. The 1-0 win against Chicago ranks as one of baseball's all-time top pitching performances. Set the club record for ERA (1.16) in 1908. Throughout his time with the Tribe, he went 160-97, including a no-hitter against the White Sox on April 29, 1910, and is the Tribe's all-time leader in ERA (1.89) and shutouts (45), second in winning percentage (.623) and complete games (234). The righthander had four 20-win seasons (1905-1908), but died tragically in 1911 at the age of 31 of tubercular meningitis. He was elected to the National Baseball Hall of Fame in 1978.

Ken Keltner (1937-49) - 3B

Inducted in 1951

A seven-time All-Star at the hot corner with a glove and bat, Keltner made two brilliant defensive plays to help halt Joe DiMaggio's 56-game hitting streak in 1941 at Cleveland Stadium. He is the club's all-time leader at third base in games, putouts, assists and double plays. He totaled 163 homers, 850 RBI and .276 average in 1,513 games with the Indians. Had career highs of 31 HR, 119 RBI, 91 runs in 1948 and .325 average in 1939. He is also among the Tribe All-Time Leaders in games, at-bats, hits, doubles, home runs, total bases, RBI and extra-base hits.

Napoleon Lajoie (1902-14) - 2B

Inducted in 1951

An all-time great second baseman, he revived Cleveland baseball upon his arrival in 1902. He led the A.L. in batting average in 1903-04 and 1910. The team name of Naps from 1903 to 1914 was in his honor. He is the Tribe's all-time leader in hits (2,046) and at-bats (6,043) and among leaders in games, runs, doubles, triples, total bases, RBI, extrabase hits, batting average and steals. The player-manager from 1905-09, is a member of the 3,000 hit club and was elected to the National Baseball Hall of Fame in 1937.

Bob Lemon (1946-58) - RHP

Inducted in 1960

Conversion from position player to pitcher launched his Hall of Fame career that included 37 home runs and a no-hitter. A seven-time 20-game winner, led the A.L. in wins three times (1950, 1954-55). Trails only Bob Feller and Mel Harder in club wins (207), starts (350) and innings pitched (2,850). Lemon, a seven-time All-Star, went 207-108 with 22 saves in 460 games and is among the Tribe's All-Time Leaders in strikeouts, shutouts, winning pct. and complete games. He won two games in the 1948 Fall Classic and was the sixth Tribe player to have their number retired (#21). He was elected to the National Baseball Hall of Fame in 1976.

Kenny Lofton (1992-96, 1998-2001, 2007) - OF

Inducted in 2010

Among the most popular Indians ever as the catalyst atop the lineup of the great Cleveland clubs of the 1990s. Played 10 seasons becoming all-time club leader in stolen bases with 452. Ranks 3rd all-time in runs scored (975); 9th in hits (1,512); and 11th in walks (611). Led American League in stolen bases five straight season 1992-96. Established AL and club rookie record w/66 stolen bases in 1992. Led league in hits in 1994 w/160, and in triples in '95 w/13. Dynamic style and athletic ability earned him four gold gloves. Was a five-time A.L. All-Star. Member of Indians 100th Anniversary Starting Lineup.

Al Lopez (1951-56) - Manager

Inducted in 2006

"El Senor" guided Tribe to 1954 A.L. pennant and five second place finishes to the NY Yankees in six seasons at helm of Indians. Winning percentage of .617 (570-354) is best in club history. Earned 1,140 career wins as manager and is among the All-Time Major League leaders. The Hall of Famer was a standout catcher for 19 seasons, one with the Tribe (1947).

Sam McDowell (1961-71) - LHP

Inducted in 2006

"Sudden Sam" overpowered A.L. hitters, winning five strikeout titles (1965-66, 68-70). He twice topped 300 "Ks"- 325 in 1965 and 304 in 1970. An imposing lefthander - ranks second to Bob Feller in club history with 2,159 strikeouts in 2,109 innings. Among Tribe all-time leaders in ERA, shutouts, innings pitched and starts. The six-time A.L. All-Star went 122-109 with a 2.99 ERA in Cleveland and had a career-best 1.81 ERA in 1968.

Charles Nagy (1990-2000) - RHP

Inducted in 2007

A member of the 1988 US Olympic team and first-round draft pick, Charlie became a three-time A.L. All-Star (1992, 96, 99). He was Cleveland's most consistent starter, posting a 129-103 record for a team that won six A.L. Central Division Titles in seven years. The best years include 1992 (17-10, career-best 2.96 ERA, 10 complete games and three shutouts) and 1996 (17-5, 3.41 ERA). His single in 1992 was the first hit by a pitcher in an All-Star Game in 29 years. He currently ranks 10th in innings pitched and fifth in strikeouts in Indians history. Nagy was among the most popular players in the era, pitching in 15 postseason games, including the World Series in 1995 and 1997.

Steve O'Neill (1911-23) - C

Inducted in 1951

O'Neill spent his first 13 years of 17-year career in Cleveland, catching 149 of 154 regular season games in the 1920 Championship season. Had a streak of nine straight seasons (1915-23) with 100+ games behind the plate. He is the Tribe's career catching leader in assists and double plays. Hit .300 or better three straight seasons (1920-22). Played in 1,365 games for Indians and had a 199-168 record as the team's Manager from 1935-37.

Satchel Paige (1948-49) - RHP

Inducted in 1965

Daring signing of Paige by Bill Veeck made difference in the 1948 A.L. pennant race. The Negro League legend won six of his seven decisions down the stretch with a 2.48 ERA as a 42-year old rookie. His appearance in the 1948 World Series was the first ever by an African-American pitcher. He won hundreds of games from 1924 to 1948 before signing with the Indians. Paige was 10-8 with six saves in 52 games for the Tribe and was an all-time fan favorite, while pitching professionally into the 1960s. He was the first player inducted to the National Baseball Hall of Fame for his performance in the Negro Leagues (1971).

Gaylord Perry (1972-75) - RHP

Inducted in 2012

Perry is a Cooperstown Hall of Famer who was the first pitcher to win the Cy Young Award in each league. He won his first Cy Young Award in 1972 while with the Indians, winning 24 games with 1.92 ERA and 234 strikeouts. In his three-plus seasons with the Tribe. Perry went 70-57 with a 2.51 ERA and had a save in his only relief outing. He was a two-time All-Star with Indians during the 1972 and 1974 seasons. Overall, Perry was a five-time All-Star with a record of 314-265 in 22 seasons (5350IP/3534Ks).

Frank Robinson (1974-76) - 1B/DH/Manager

Inducted in 2016

In 1975 became the first African-American manager in Major League history. In his first game as player-manager hit a first-inning home run on opening day. April 8, 1975. Managed the tribe from 1975-1977 (186-189 Record), Managed sixteen total seasons in MLB. Played 21 seasons for five organizations (Cin, Bal, LAD, CAL, CLE) Elected to National Baseball Hall of Fame in 1982.

Al Rosen (1947-56) - 3B

Inducted in 2006

A stellar career was highlighted by an A.L. MVP season in 1953, the last Indian to do so. "Flip" came within one hit of winning the 1953 Triple Crown (.336 BA, 43 HR, 145 RBI), ending up losing the batting title that year by .001. He also led the AL that season in runs and hits (201). Rosen twice led the A.L. in homers and RBI (37 in 1950 and 105 in 1952, respectively being the other years). He had five straight 100+ RBI seasons from 1950-54 and is among the Tribe's All-Time Leaders in HRs and slugging percentage. In his last seven years (1950-56) before retiring at age 32, he averaged 27 homers, 86 runs, 102 RBI and a .287 average. The four-time A.L. All-Star was the hero of the 1954 All-Star Game in Cleveland when he hit two homers with five RBI.

Herb Score (1955-59) - LHP

Inducted in 2006

A dazzling pitching career, cut short by injury, preceded 30+ years as a beloved voice of Indians Baseball. The left-handed flame-thrower was the A.L. Rookie of the Year (16-10, 2.85 ERA) in 1955 and 20-game winner (20-9, 2.53 ERA) in 1956. The two-time All-Star led the majors in strikeouts both seasons (fanned 245 in 1955 and 263 in 1956). Having fanned 547 in his first 512 innings, Score never equaled his early success after being hit by a line drive on May 7, 1957, and retired in 1962 with a 55-46 mark. He began broadcasting Indians Baseball on TV in 1964, moved to radio booth in 1968 where he remained until his retirement after 1997 season, a total of 34 years as a Tribe broadcaster

Joe Sewell (1920-31) - SS

Inducted in 1951

After replacing Ray Chapman in 1920, the rookie helped the Indians to a pennant and World Series kick-starting his Hall of Fame career. Having amazing bat control, this shortstop set a league-record for fewest strikeouts (only four in 608 ABs in 1925; just 114 in a 7,132 career ABs) and played in 1,103 straight games (1922-1930). Sewell topped A.L. shortstops in fielding percentage three times and led the A.L. in doubles (45) in 1924. He's among the Tribe's all-time leaders in games, at-bats, runs, hits, doubles, total bases, RBI, extra-base hits, batting average and walks. His younger brother, Luke, played for the Tribe (1921-1932, 1939). Sewell was elected to the National Baseball Hall of Fame in 1977.

RECORDS/HISTORY

A Penobscot Indian from Old Town, Maine, Louis Sockalexis caused a nationwide sensation playing baseball in Cleveland in the spring of 1897 as the first American Indian to play professional baseball. Sockalexis was considered one of the top collegiate baseball players of his day, earning Hall of Fame honors at Holy Cross. "Sock" was known for his powerful bat, swiftness on the base paths, and his legendary long, accurate throws from the outfield. The Cleveland Indians organization is proud to acknowledge Louis Francis Sockalexis, a Native American who has left his mark on America's national pastime and inspired the nickname used to this very day.

Tris Speaker (1916-26) - OF

Inducted in 1951

The legendary center fielder, acquired from the Boston Red Sox for \$50,000, was an Indians star and leader throughout his career in Cleveland. A player-manager from 1919-1926, the "Gray Eagle" led the Indians to the 1920 World Championship. He won the 1912 MVP and A.L. batting title (.387) in 1916. He is the Tribe's all-time leader in doubles (486) and outfield assists (449) and had 3,515 hits for a career .344 average. Speaker is the all-time Major League leader with 792 doubles. He was elected to the National Baseball Hall of Fame in 1937.

Jim Thome (1991-2002, 2011) - 1B/3B

Inducted in 2016

Selected in 13th Round of the 1989 Draft and became Indians All-Time Home Run King (337). Ranks Seventh in Major League History with 612 home runs. Ranks in franchise top ten in Walks (1st), RBI (2nd), Slugging PCT (3rd), Total Bases (4th) and Runs (5th). Set single-season franchise record with 52 home runs in 2002 and 127 walks in 1999. Three-time All-Star with the Tribe. Hit the longest home run in Progressive Field History on July 2, 1999 (511ft).

Andre Thornton (1977-87) - 1B/DH

Inducted in 2007

One of the Indians' great sluggers, "Thunder" provided consistent offense for a decade. The two-time All-Star totaled 214 homers, 419 extra-base hits, 1,954 total bases and 749 RBI, playing in 1,225 games in a Tribe uniform. He hit for the cycle at Boston's Fenway Park on April 22, 1978. Thornton had 33 homers, 105 RBI in 1978; 32 homers, 116 RBI in 1982 and 33 homers, 99 RBI in 1984. His 119 home runs are the most by an Indians player at Cleveland Municipal Stadium. A man of deep faith, Andre was the recipient of the Roberto Clemente Award for playing excellence and exemplary community service in 1979.

Hal Trosky (1933-41) - 1B

Inducted in 1951

The slugging first baseman burst on the scene in 1934 with 35 HR, 142 RBI and a .330 BA. He held the club record for single-season RBI (162) from 1936 to 1999. Led the club in HR six times and RBI five times. In his 1,124 games with Cleveland (1933-41), Trosky totaled 216 homers, 911 RBI and a .313 average. He had career highs of 42 homers, 162 RBI, 124 runs and a .343 average in 1936. His career was curtailed after the 1941 season by migraine headaches.

Omar Vizquel (1994-2004) - SS

Inducted in 2014

Entertained fans with his dazzling defense, leaping throws and bare-handed plays during his 11 seasons in a Tribe uniform. Acrobatic shortstop won 8 of his 11 Gold Gloves with the Tribe, most in franchise history. In 2000 set franchise record for shortstops with just 3 errors and a .995 fielding pct. was a 3-time A.L. All-Star. fan favorite helped Tribe win 6 A.L. Central titles and 2 A.L. Pennants. owns franchise record for most sac flies (62), and ranks in top 10 in stolen bases (2nd), ABs (5th), runs (6th), hits (7th), doubles (8th), walks, total bases and games played (10th). Member of Indians 100th anniversary starting lineup.

Early Wynn (1949-57, 1963) - RHP

Inducted in 1972

The burly, tough hurler won 164 of 300 big league wins in an Indians uniform, including four 20-win seasons. For 10 years in Cleveland, his overall record with the Tribe was 164-102 with 10 saves and a 3.24 ERA. He led the club in innings pitched five times (1951, 1954-57) and strikeouts five times (1951-54, 1957). His 300th victory came in an Indians uniform on July 13, 1963 after a five-year stint with the White Sox. Wynn, a six-time All-Star (three with the Indians), was the Tribe's pitching coach from 1964-66. He was elected to the National Baseball Hall of Fame in 1972.

Cy Young (1889-99, 1909-11) - RHP

Inducted in 1951

The winningest pitcher in Major League Baseball History hailed from Newscomerstown, Ohio. "Cy" established his legend with the Cleveland Spiders of the National League. He led the Spiders to a Temple Cup Championship in 1895. From 1890 to 1898, Young won 241 games with the Spiders. After 10 years away from Cleveland, he returned to pitch in 63 games for the Indians (1909-11), winning 29 of his 511 big league victories. Young's complete career record included winning 20 or more games 15 times and 30 or more five times. He was elected to the National Baseball Hall of Fame in 1937, the second year players were inducted.

ALL-TIME ROSTER

Includes all players who have participated in one or more official American League Games with Cleveland from 1901 through 2020...a total of 1,916. Bold face denotes members of Top 100 Greatest Indians Roster as selected for the Indians 100th Anniversary season in 2001.

ABBOTT, Fred (1903-04) ABBOTT, Paul (1993) ABER, AI (1950-53) ABERNATHIE, Bill (1952) ABERNATHY, Ted (1963-64) ABLES, Harry (1909) ABREU, Winston (2009) ACCARDO, Jeremy (2012) ADAMS, Austin (2014-16) ADAMS, Bert (1910-12) ADCOCK, Joe (1963) AGEE, Tommie (1962-64) AGUILAR, Jesus (2014-16) AGUAYO, Luis (1989) AGUIRRE, Hank (1955-57) AKERFELDS, Darrel (1987) ALBERS, Matt (2013) ALDRETE, Mike (1991) ALEXANDER, Bob (1957) ALEXANDER, Gary (1978-80) ALEXANDER, Hugh (1937) ALLANSON, Andy (1986-89) ALLEN, Bob (1961-63, '66-67) ALLEN, Chad (2002) ALLEN, Cody (2012-18) ALLEN, Greg (2017-20) ALLEN, Johnny (1936-40) ALLEN, Logan (2019-20) ALLEN, Neil (1989) ALLEN, Rod (1988) ALLISON, Milo (1916-17) ALLRED, Beau (1989-91) ALOMAR, Roberto (1999-2001)

ALOMAR, Sandy (1990-2000) ALMONTE, Abraham (2015-17) ALONSO, Yonder (2018)

ALSTON, Del (1979-80) ALTIZER, Dave (1908) ALTOBELLI, Joe (1955, '57) ALVARADO, Luis (1974)

ALVIS, Max (1962-69)

AMARO, Ruben (1994-95) AMBRIZ, Hector (2010) ANDERSEN, Larry (1975, '77, '79)

ANDERSON, Brady (2002) ANDERSON, Brian (1996-97, '03)

ANDERSON, Bud (1982-83)

Annivers

ANDERSON, Cody (2015-19)

ANDERSON, Dwain (1974)

ANDERSON, Jason (2004)

ANDREWS, Ivy Paul (1937)

ANDREWS, Nate (1940-41)

ANTONELLI, John (1961)

APONTE, Luis (1984)

APPLETON, Pete (1930-32)

AQUINO, Greg (2009)

ARLIN, Steve (1974)

ARMSTRONG, Jack (1992)

ARMSTRONG, Mike (1987)
ARMSTRONG, Shawn (2015-17)
ARNSBERG, Brad (1992)
ARROYO, Christian (2020)

ASENCIO, Jairo (2012) ASHBY, Alan (1973-76) ASPROMONTE, Ken (1960-62)

ASSENMACHER, Paul (1995-99) ATCHISON, Scott (2014-15)

ATHERTON, Keith (1989) AUBREY, Michael (2008) AUSTIN, Rick (1970-71) AUTRY, Martin (1926-28)

AVEN, Bruce (1997, '02) AVERILL, Earl D.(1956, '58) AVERILL, Earl (1929-39)

AVILA, Bob (1949-58) AVILES, Mike (2013-15) AXFORD, John (2014) AYALA, Benny (1985) AYLWARD, Dick (1953)

AZCUE, Joe (1963-69)

B

BACSIK, Mike (2001)

BAERGA, Carlos (1990-96, '99)

BÁEZ, Danys (2001-03)

BAGBY, James, Sr. (1916-22)

BAGBY, James, Jr. (1941-45)

BAILES, Scott (1986-89)

BAILEY, Steve (1967-68)

BAINES, Harold (1999)

BAKER, Bock (1901)

BAKER, Frank (1969, '71)

BAKER, Howard (1912)

BALL, Neal (1909-12)

BALLINGER, Mark (1971)

BANDO, Chris (1981-88)
BANKS, George (1964-66)
BANNISTER, Alan (1980-83)
BARBARE, Walter (1914-16)
BARBEAU, William (1905-06)
BARD, Josh (2002-05)
BARFIELD, Josh (2007-09)
BARKER, Len (1979-83)

BARKER, Ray (1965) BARKLEY, Jeff (1984-85) BARNES, Brandon (2018) BARNES, Brian (1994)

BARNES, Rich (1983) BARNES, Scott (2012-13) BARNHART, Leslie (1928, '30)

BARTOSH, Cliff (2004) BASKETTE, James (1911-13) BASSLER, Johnny (1913-14)

BATES, Ray (1913)
BAUER, Rick (2008)
BAUER, Trevor (2013-19)
BAUERS, Jake (2019)

BAXES, Jim (1959) BAY, Harry (1902-08) BAYNE, William (1928)

BEALL, John (1913) BEAN, Belve (1930-31, '33-35)

BEARDEN, Gene (1947-50) BEARSE. Kevin (1990)

BECK, Ervin (1901) BECK, George (1914) BECKER, Heinz (1946-47)

BECKER, Joe (1936-37) BEDFORD, Gene (1925)

BEDGOOD, Phil (1922-23) BEEBE, Fred (1916) BEENE, Fred (1974-75)

BEHENNA, Rick (1983-85) BELISLE, Matt (2018) BELIVEAU, Jeff (2018)

BELL, Beau (1940-41) **BELL, Buddy (1972-78)**BELL, David (1995, '98)

BELL, Eric (1991-92) BELL, Gary (1958-67) BELL, Jay (1986-88)

BELLE, Albert (1989-96)

BELLIARD, Ronnie (2004-06) BEMIS, Harry (1902-10)

BENGE, Ray (1925-26)

BENJAMIN, Stan (1945) BENN, Henry (1914)

BENTON, AI (1949-50) BENTON, Butch (1985)

BERARDINO, John (1948-50, '52) BERE, Jason (2000, 2003)

BERE, Jason (2000, 2003) BERG, Moe (1931, 34)

BERGER, Charles (1907-10) BERGER, Louis W. (1932, '35-36)

BERGMAN, Alfred H. (1916)

BERNAZARD, Tony (1984-87) BERNHARD, William (1902-07)

BERROA, Geronimo (1998)

BERRY, Joe (1946) BERRY, Ken (1975)

BESCHER, Robert (1918)
BETANCOURT. Rafael (2003-09)

BEVACQUA, Kurt (1971-72)

BEVERLIN, Jason (2002) BIBBY, Jim (1975-77)

BIEBER, Shane (2018-20) BIELECKI, Mike (1993)

BIERBRODT, Nick (2003) BILLINGS, John (1913-18)

BIRAS, Stephen (1944) BIRMINGHAM, Joe (1906-14)

BISHOP, Lloyd (1914)

BISLAND, Rivington (1914) BLACK, Bud (1988-90, '95)

BLACK, Don (1946-48) BLAEHOLDER, George (1936) BLAIR, Willie (1991)

BLAKE, Casey (2003-08) BLANCO, Ossie (1974)

BLANDING, Fred (1910-14) BLANKS, Larvell (1976-78) BLYLEVEN. Bert (1981-85)

BOCHTE, Bruce (1977) BOCKMAN, Eddie (1947)

BOEHLING, Joe (1916-17, '20) BOHNET, John (1982)

BOLEY, Joe (1932) BOLGER, Jim (1959)

BOLTON, Cecil (1928)

BOND, Walter (1960-62) BONDS, Bobby (1979) BONNER, Frank (1902) BONNESS, William (1944) BOOKER, Richard (1966) BOOLES, Seabron (1909) BOONE, Aaron (2005-06) BOONE, James (1922-23) BOONE, Ray (1948-53) BORDERS, Pat (1997-99) BOROWSKI, Joe (2007-08) BOSMAN, Dick (1973-75) BOSS, Harley (1933) BOUCHER, Denis (1991-92) BOUDREAU, Lou (1938-50) BOURN, Michael (2013-15) BOWMAN, Abe (1914-15) BOWSFIELD, Ted (1960) BOYD, Gary (1969) BOYD, Jason (2003) BRACKEN, Jack (1901) BRADFORD, Buddy (1970-71) BRADLEY, Bill (1901-10) BRADLEY, Bobby (2019) BRADLEY, John (1916) BRADLEY, Milton (2001-2003) BRAGGINS, Richard (1901) BRANSON, Jeff (1997-98) BRANTLEY, Michael (2009-18) BRANYAN, Russ (1998-2002, '10) BRENNAN, Addison (1918) BRENNAN, Tom (1981-83) BRENNER, Delbert (1912) BRENTON, Lynn (1913, '15) BRENZEL, Willam (1934-35) BRESLOW, Craig (2008, '17) BREWINGTON, Jamie (2000) BREWSTER, Charles (1946) BRIDGES, Rocky (1960) BRIGGS, Dan (1978) BRIGGS, John (1959-60) BRISSIE, Lou (1951-53) BROACA, John (1939) BRODOWSKI, Dick (1958-59) BROHAMER, Jack (1972-75, '80) BRONKIE, Herman (1910-12) BROOKENS, Tom (1990) BROUSSARD, Ben (2002-06) BROWER, Frank (1923-24) BROWER, Jim (1999-2000) BROWN, Andrew (2006) BROWN, Clint (1928-35, '41-42) BROWN, Dick (1957-59)

BROWN, Jackie (1975-76) BROWN, Jordan (2010-11) BROWN, Larry (1963-71) BROWN, Lloyd (1934-37) BROWN, Walter (1927-28) BROWNE, Jerry (1989-91) BRUCE, Jay (2017) BUCK, Travis (2011) BUCKEYE, Garland (1925-28) BUELOW, Fred (1904-06) BULLINGTON, Bryan (2008) BURBA, Dave (1998-2001, '02) BURKS, Ellis (2001-03) BURCHART, Larry (1969) BURNETT, John (1927-34) BURNITZ, Jeromy (1995-96) BURNS, George (1920-21, '24-28) BURTON, Ellis (1963) BUSBY, Jim (1956-57) BUSKEY, Tom (1974-77) BUTCHER, Henry (1911-12) BUTCHER, John (1986) BUTLER, Bill (1972) BUTLER, Brett (1984-87) BYRD, Marlon (2016) BYRD, Paul (2006-08)

CABRERA, Asdrubal (2007-14) CABRERA, Melky (2018) CABRERA, Orlando (2011) CABRERA, Fernando (2004-07) CABRERA, Jolbert (1998 -2002) CAFFIE, Joe (1956-57) CAFFYN, Benjamin (1906) CAGE, Wayne (1978-79) CAIRNCROSS, Cameron (2000) CALDWELL, Bruce (1928) CALDWELL, Ray (1919-21) CALLAHAN, David (1910-11) CALVERT. Paul (1942-45) CAMACHO, Ernie (1983-87) CAMILLI, Lou (1969-72) CAMPBELL, Bruce (1935-39) CAMPBELL, Clarence (1940-41) CAMPER, Cardell (1977) CANDAELE, Casey (1996-97) CANDIOTTI, Tom (1986-91, '99) CANZLER, Russ (2012) CARBO, Bernie (1978) CARDENAL, Jose (1968-69) CARDENAS, Leo (1973) CARISCH, Fred (1912-14)

CARLIN, Luke (2010-12)

CARRASCO, Carlos (2009-20) CARRASQUEL, Chico (1956-58) CARREON, Camilo (1965) CARREON, Mark (1996) CARRERA, Ezequiel (2011-13) CARROLL, Jamey (2008-09) CARSON, Matt (2013) CARSON, Walter (1934-35) CARTER, Joe (1984-89) CARTER, Paul (1914-15) CARTY, Rico (1974-77) CASE, George (1946) CASEY, Sean (1997) CASIAN, Larry (1994) CASTILLO, Carmen (1982-88) CENTER, Earl (1942-43, '45-46) CERMAK, Edward (1901) CERONE, Rick (1975-76) CHAKALES, Bob (1951-54) CHAMBERLAIN, Joba (2016) CHAMBLISS, Chris (1971-74) CHANCE, Bob (1963-64) CHANCE, Dean (1970) CHANG, Yu (2019-20) CHAPMAN, Ben (1939-40) CHAPMAN, Ray (1912-20) CHAPMAN, Sam (1951) CHAPPELL, Larry (1916) CHARBONEAU, Joe (1980-82) CHECH, Charles (1908) CHEEVES, Virgil (1924) CHEN, Bruce (2015) CHISENHALL, Lonnie (2011-18) CHOO, Shin-Soo (2006-12) CHRISTOPHER, Mike (1992-93) CHRISTOPHER, Russ (1948) CHULK, Vinnie (2009) CHURN, Clarence (1958) CICOTTE, AI (1959) CIHOCKI, AI (1945) CIMBER, Adam (2018-20) CISSELL, Chalmer (1932-33) CIVALE, Aaron (2019-20) CLANTON, Ucal (1922) CLARK, Allie (1948-51) CLARK, Bryan (1985) CLARK, Dave (1986-89) CLARK, Harvey (1902) CLARK, James (1971) CLARK, Mark (1993-95)

CARLTON, Steve (1987)

CARR. Charles (1904-05)

CARNETT, Ed (1945)

CLARK, Robert (1920-21) CLARK, Terry (1997) CLARK, William (1924) CLARKE, Joshua (1908-09) CLARKE, Justin (1905-10) CLARKE, Sumpter (1923-24) CLARKSON, Walter (1907-08) CLEVINGER, Mike (2016-20) CLINE. Tv (1960-62) CLINGMAN, William (1903) CLINTON, Lou (1965) CLIPPARD, Tyler (2019) CLYDE, David (1978-79) CODIROLI, Chris (1988) COLAVITO, Rocky('55-59, '65-67) COLBERT, Vince (1970-72) COLE, A.J. (2019) COLE, Albert (1925) COLE, Alex (1990-92) COLEMAN, Gordon (1959) COLEMAN, Robert (1916) COLLAMORE, AI (1914-15) COLLARD, Earl (1927-28) COLLINS, Don (1980) COLLUM, Jackie (1962) COLÓN, Bartolo (1997-2002) COLÓN, Joe (2016) COMBS, Merrill (1951-52) COMER. Steve (1984) CONGALTON, William (1905-07) CONNALLY, George (1931-34) CONNATSER, Bruce (1931-32) CONNOLLY, Ed (1967) CONNOLLY, Joe (1922-23) CONNOR, Joseph (1901) CONSTABLE, Jim (1958) CONWAY, Jack (1941, 1946-47) CONYERS, Herb (1950) COOK, Dennis (1992-93, '95) CORA, Alex (2005) CORA, Joey (1998) CORDERO, Wil (1999, 2000-02) CORDOVA, Marty (2001) CORTES, David (2003) COUGHTRY, Marlan (1962) COUMBE, Fred (1914-19) COVELESKI, Stan (1916-24) COWGILL, Collin (2016) COX. Ted (1978-79) CRAGHEAD, Howard (1931-33) CRAIG, Rodney (1982) CRANDALL, Del (1966) CREEL, Keith (1985)

CRESSEND, Jack (2003-04) CRISP, Coco (2002-05; '16) CRISTALL, William (1901) CROCKETT, Kyle (2014-17) CROSBY, Ed (1974-76) CROSS, Frank (1901) CROWE, Trevor (2009-11) CRUCETA, Francisco (2004) CRUZ. Jacob (1998-2001) CRUZ, Victor (1979-80) CULLENBINE, Roy (1943-45) CULLOP, Henry (1927) CULLOP, Nick (1913-14) CULMER, Wil (1983) CULVER, George (1966-67) CUNNINGHAM, Aaron (2012) **CURRY, Tony (1966)** CURTIS, Chad (1997) CURTIS, Jack (1963) CYPERT, AI (1914)

D

DADE, Paul (1977-79) DAILEY, Bill (1961-62) DALENA, Pete (1989) DALEY, Bud (1955-57) DALY, Tom (1916) D'AMICO, Jeff (2004) DAMON, Johnny (2012) DASHNER, Lee (1913) **DAVALILLO**, Vic (1963-68) DAVIDSON, Homer (1908) DAVIS, Bill (1965-66) DAVIS, Harry (1912) DAVIS, Jason (2002-07) DAVIS, Kane (2000) DAVIS, Rajai (2016, 2018) DAVIS, Steve (1989) DAWLEY, Joe (2004) DAWSON, Joe (1924) DEAN, Alfred (1941-43) DeBERRY, Hank (1916-17) DEDMON, Jeff (1988) DELAHANTY, Frank (1907) de La HOZ, Mike (1960-63) DELLUCCI, Dave (2007-09) DeLUCIA, Rich (1999) DEMETER, Don (1967) DEMETER, Steve (1960) DeMOTT. Ben (1910-11) DEMPSEY, Rick (1987) DENNEY, Kyle (2004) DENNING, Otto (1942-43)

DENTE, Sam (1954-55) DePAULA, Sean (1999-2000, '02) DeROSA, Mark (2009) DESAUTELS, Gene (1941-43, '45) DeSHIELDS, Delino (2020) DesJARDIEN, Paul (1916) DETORE, George (1930-31) DETWILER, Ross (2016) DEVLIN, James (1944) DÍAZ, Bo (1978-81) DÍAZ. Einar (1996-2002) DÍAZ, Juan (2012) DÍAZ, Yandy (2017-18) DICKEN, Paul (1964, '66) DICKERSON, Chris (2014) DICKERSON, George (1917) DILLARD, Don (1959-62) DILLINGER, Harley (1914) DILONE, Miguel (1980-83) DiPOTO, Jerry (1993-94) DOANE, Walter (1909-10) DOBSON, Joe (1939-40) DOBSON, Pat (1976-77) DOBY, Larry (1947-55, '58) DOLJACK, Frank (1943) DONAHUE, Francis (1903-05) DONAHUE, Patrick (1910) DONALD, Jason (2010-12) DONALDSON, Josh (2018) DONNELLY, Brendan (2008) DONOHUE, Peter (1931) DONOVAN, Dick (1962-65) DONOVAN, Mike (1904) DONOVAN, Thomas (1901) DORAN, William (1922) DORMAN, Dwight (1928) DORNER, August (1902-03) DORSETT, Brian (1987) DORSETT, Calvin (1940-41, '47) DOWLING, Peter (1901) DRAKE, Logan (1922-24) DRAKE, Oliver (2018) DRAKE, Thomas (1939) DRESE, Ryan (2001-2002) DREW, Tim (2000-2001) DUFFY, Frank (1972-77) DUBOIS, Jason (2005) DUNCAN, Dave (1973-74) DUNCAN, Shelley (2010-12) **DUNLOP**, George (1913-14) DUNNING, Steve (1970-73)

DUNSTON, Shawon (1998)

DUNWOODY, Todd (2002)

DURBIN, Chad (2003-04, '11) DYBZINSKI, Jerry (1980-82) DYCK, James (1954)

 \mathbf{E} EAGAN, Charles (1901) EASTER, Luke (1949-54) EASTERLY, Jamie (1983-87) EASTERLY, Ted (1909-12) ECKERSLEY, Dennis (1975-77) EDMONDSON, George (1922-24) EDMONSON, Ed (1913) EDWARDS, Doc (1962-63) EDWARDS, Hank (1941-43, '46-49) EDWARDS, Jim (1922-25) EDWARDS, Jon (2018-19) EELLS, Harry (1906) EGAN, Arthur (1914-15) EGLOFF, Bruce (1991) EIBEL, Henry (1912) EICHELBERGER, Juan (1983) EICHRODT, Fred (1925-27) EISENSTAT, Harry (1939-42) ELARTON, Scott (2004-05, '08) ELDER, Dave (2002-03) ELLERBE, Frank (1924) ELLINGSEN, Bruce (1974) ELLIS, John (1973-75) ELLISON, George (1920) ELLSWORTH, Dick (1969-70) EMBREE, Alan (1992, '95-96) EMBREE, Charles ('41-42, '44-47) ENCARNACION, Edwin (2017-18) ENGEL, Joe (1919) ENGLE, Arthur (1916) ENZMANN, John (1918-19) ESCHEN, James (1915) ESCOBAR, Alex (2003-04) ESCOBAR, Jose (1991) ESPINOZA, Alvaro (1993-96) ESSEGIAN, Chuck (1961-62) ESSIAN, Jim (1983) EUNICK, Fernandas (1917) EVANS. Joe (1915-22) EVERETT, Adam (2011)

FAETH, Tony (1919-20) FAHR, Gerald (1951) FAIN, Ferris (1955) FALK, Bibb (1929-31) FALKENBERG, Fred (1908-11, '13) FANWELL, Harry (1910) FARMER, Ed (1971-73)

EVERS. Hoot (1955-56)

FARMER, Jack (1918) FARR, Steve (1984, 1994) FARRELL, John (1987-90, '95) FASANO, Sal (2008) FELLER, Bob (1936-41, '45-56) FERMÍN, Felix (1989-93) FERNANDEZ, Tony (1997) FERRARESE, Don (1958-59) FERRELL, Wesley (1927-33) FERRICK, Tom (1942, '46) FERRY, Alfred (1905) FEWSTER. Chick (1924-25) FIELDER, Cecil (1998) FINLEY, Chuck (2000-2002) FIROVA, Dan (1988) FISCHER, Carl (1937) FISCHLIN, Mike (1981-85) FISHER, Ed (1968) FISHER, Gus (1911) FITZGERALD, Ed (1959) FITZKE, Paul (1924) FITZMORRIS, AI (1977-78) FLAHERTY, Rvan (2019) FLANIGAN, Ray (1946) FLEMING, Les (1941-42, '45-47) FLICK, Elmer (1902-10) FLORES, Jesse (1950) FLOYD, Gavin (2015) FOILES, Hank (1953, '55-56, '60) FONSECA, Lew (1927-31) FORD, Ted (1970-71, '73) FOSSE, Ray (1967-72, '76-77) FOSTER, Alan (1971) FOSTER, Edward (1908) FOSTER, Roy (1970-72) FRANCISCO, Ben (2007-09) FRANCO, Julio (1983-88, '96-97) FRANCONA, Terry (1988) FRANCONA, Tito (1959-64) FRAZIER, George (1984) FRAZIER, Joe (1947) FREEMAN, Mike (2019-20) FREIBURGER, Vernon (1941) FREISLEBEN, Dave (1978) FRIDLEY, Jim (1952) FRIEND. Owen (1953) FRIERSON, Robert (1941) FROBEL, Doug (1987) FRY, Johnson (1923) FRYMAN, Travis (1998-2002) FUKUDOME, Kosuke (2011) FULLER, Vern (1964, '66-70)

FULTZ, Aaron (2007)

FUNK, Frank (1960-62)

DENNY, John (1980-82)

G GAFFKE, Fabian (1941-42) GAGLIANO, Ralph (1965) GALATZER, Milton (1933-36) GALEHOUSE, Dennis (1934-38) GALLAGHER, Charlie (1901) GALLAGHER, Dave (1987) GALLAGHER, Jackie (1923) GAMBLE, Oscar (1973-75) GANDIL, Charles (1916) GARBARK, Robert (1934-35) GARCIA, Karim (2001-2003) GARCIA, Mike (1948-59) GARDNER, Larry (1919-24) GARDNER, Ray (1929-30) GARDNER, Rob (1968) GARKO, Ryan (2005-09) GARLAND, Wayne (1977-81) GARNER, Perci (2016) GARRETT, Clarence (1915) GASSAWAY, Charles (1946) GEIGER, Gary (1958) GENINS, Frank (1901) GENTILE, Jim (1966) GEORGE, Charles (1935-36) GEORGE, Lefty (1912) GERKEN, George (1927-28) GERMANO, Justin (2010-11) GERUT, Jody (2003-05) GETTEL, AI (1947-48) GETZ, Gus (1918) GIAMBI, Jason (2013-14) GIL, Gus (1967) GILES, Brian (1995-98) GILL, John (1927-28) GIMENEZ, Chris (2009-10, '14, '16) GINN, Tinsley (1914) GINSBERG, Joe (1953-54) GINTER, Matt (2008) GLAVENICH, Luke (1913) GLEESON, James (1936) GLENDON, Martin (1903) GLIATTO, Salvador (1930) GLYNN, Bill (1952-54) GLYNN, Ed (1981-83) GOCHNAUR, John (1902-03) GOGOLEWSKI, Bill (1974) GOLDMAN, Jonah (1928, '30-31) GOMES, Yan (2013-18) GOMEZ. Chris (2007) GOMEZ, Jeanmar (2010-12)

GOMEZ, Ruben (1962)

GONZALES, Rene (1994)

GONZÁLEZ, Andy (2008) GONZÁLEZ, Carlos (2019) GONZÁLEZ, Denny (1989) GONZÁLEZ, Erik (2016-18) GONZÁLEZ, Jose (1991) GONZÁLEZ, Juan (2001, '05) GONZÁLEZ, Orlando (1976) GONZÁLEZ, Pedro (1965-67) GONZÁLEZ, Raul (2004) GOOCH, Lee (1915) GOOD, Wilbur (1908-09) GOODEN, Dwight (1998-99) GOODY, Nick (2017-19) GORDON, Don (1987-88) GORDON, Joe (1947-50) GORZELANNY, Tom (2016) GOSLING, Mike (2009) GOULD, AI (1916-17) GOZZO, Mauro (1990-91) GRABER, Rod (1958) GRAFFANINO, Tony (2009) GRAHAM, George (1902) GRAMLY, Tom (1968) GRANEY, Jack (1908, '10-22) GRANT, Edward (1905) GRANT, George (1927-29) GRANT, James (1943-44) GRANT, Jim (1958-64) GRASSO, Mickey (1954) GRAVES, Danny (1996, '06) GRAY, Gary (1980) GRAY, John (1957) GRAY, Ted (1955) GREEN, Gene (1962-63) GREGG, David (1913) GREGG, Vean (1911-14) GRIFFIN, Alfredo (1976-78) GRIGGS, Arthur (1911-12) GRIM, Bob (1960) GRIMES, Oscar (1938-42) GRIMSLEY, Jason (1993-95) GRIMSLEY, Ross (1980) GRISSOM, Marquis (1997) GROMEK, Steve (1941-53) GROOM, Robert (1918) GROTH, Ernie (1947-48) GRUBB, Harvey (1912) GRUBB, Johnny (1977-78) GRUDZIELANEK, Mark (2010) GUANTE, Cecilio (1990) GUILMET, Preston (2013) GUISTO, Louis (1916-17, 1921-23) GULLEY, Thomas (1923-24)

GUNKEL, Woodward (1916) GUTHRIE, Jeremy (2004-06) GUTIERREZ. Franklin (2005-08) GUTIERREZ, Ricky (2002-03) GUYER, Brandon (2016-18)

HAASE, Eric (2018-19) HAFNER, Travis (2003-12) HAGADONE, Nick (2011-15) HAGERMAN, Zeriah (1914-16) HALE, Bob (1960-61) HALE, Odell (1931, '33-40) HALL, Jimmie (1968-69) HALL. Mel (1984-88) HALL, Russell (1901) HALLA, John (1905) HALLMAN, Bill (1901) HALT, Alva (1918) HAMANN, Elmer (1922) HAMILTON, Jack (1969) HAMILTON, Steve (1961) HAMMOND, Walter (1915, '22) HAMNER, Granny (1959) HAND, Brad (2018-20) HAND, Rich (1970-71) HANEY. Chris (1999-2000) HANNAHAN, Jack (2011-12) HANSEN, Doug (1951) HARDER, Mel (1928-47) HARDY, Carroll (1958-60) HARDY, John (1903) HARGAN, Steve (1965-72) HARGROVE, Mike (1979-85) HARKNESS, Fred (1910-11) HARPER, Tommy (1968) HARRAH, Toby (1979-83) HARRELL, Billy (1955, '57-58) HARRELSON, Ken (1969-71) HARRIS, Billy (1968) HARRIS, Charles (1951) HARRIS, Joe (1917, 19) HARRIS, Mickey (1952) HARRISON, Roric (1975) HARSHMAN, Jack (1959-60) HARSTAD, Oscar (1915) HART, William (1901) HARTFORD, Bruce (1914) HARTLEY, Grover (1929-30) HARTMAN, Bob (1962) HARVEL, Luther (1928) HARVEY, Erwin (1901-02) HASSEY, Ron (1978-84) HATFIELD, Fred (1958)

HAUSER, Joe (1929) HAVENS, Brad (1988-89) HAWKINS, Wynn (1960-62) HAWORTH, Howard (1915) HAYES, Brett (2015) HAYES, Frank (1945-46) HAYES, Von (1981-82) HEAD. Jerad (2011-) HEATH, Jeff (1936-45) HEATON, Neal (1982-86) HEDGES, Austin (2020) HEDLUND, Mike (1965, '68) HEFFNER, Bob (1966) HEGAN, Jim (1941-42, '46-57) HEIDEMANN, Jack (1969-72, '74) HELD, Woodie (1958-64) HELF, Henry (1938, '40) HEMAN, Russ (1961) HEMPHILL. Charles (1902) HEMSLEY, Rollie (1938-41) HENDERSON, Bernard (1921) HENDRICK, George (1973-76) HENDRICK, Harvey (1925) HENDRYX, Tim (1911-12) HENGEL, Dave (1989) HENNIGAN, Phil (1969-72) HENRY, Earl (1944-45) HERGES, Matt (2009) HERMOSO, Angel (1974) HERNÁNDEZ, Anderson (2010) HERNANEZ, Cesar (2020) HERNANDEZ, Jeremy (1993) HERNÁNDEZ, Jose (1992, '05) HERNANDEZ, Keith (1990) HERNÁNDEZ, Roberto M. (2007) *HERNÁNDEZ, Roberto (2006-12) * CARMONA, Fausto (2006-11) HERRERA, Alex (2002-03) HERRMANN, Frank (2010-12) HERSHISER, Orel (1995-97) HESS, Otto (1902, '04-08) HEVING, Joe (1937-38, '41-44) HICKEY, John (1904) HICKMAN, Charles (1902-04, '09) HIGGINS, Bob (1909) HIGGINS, Dennis (1970) HIGGINS, Mark (1989) HILDEBRAND, Oral (1931-36) HILGENDORF, Tom (1972-74) HILL, Cam (2020) HILL, Glenallen (1991-93) HILL, Herb (1915)

HAUGER, John (1912)

HILL, Hugh (1903) HILL. Ken (1995) HILL, Rich (2013) HILLEGAS, Shawn (1991) HINCHMAN, Harry (1907) HINCHMAN, William (1907-09) HINTON, Chuck (1965-67, '69-71) HINZO, Tommy (1987, '89) HOAG, Myril (1944-45) HOCKETT, Oris (1941-44) HODAPP, John (1925-32) HODGE, Harold (1971) HOFFER, Bill (1901) HOFFMAN, Edward (1915) HOGAN, Harry (1901) HOGAN, Ken (1923-24) HOHNHORST, Ed (1910, '12) HOLLAND, Robert (1934) HOLLANDSWORTH, Todd (2006) HOLLINS, Dave (2001) HOLLOWAY, Ken (1929-30) HOLT, Tyler (2014-15) HOOD, Don (1975-79) HOOPER, Bob (1953-54) HORN, Sam (1993) HORTON, Tony (1967-70) HORTON, Willie (1978) HOSKINS, Dave (1953-54) HOUSE, TJ (2014-16) HOUSTON, Tyler (1999) HOUTTEMAN, Art (1953-57) HOWARD, Doug (1976) HOWARD, Ivan (1916-17) HOWARD, Thomas (1992-93) HOWELL, Millard (1940) HOWELL, Murray (1941) HOWRY, Bob (2004-05) HOWSER, Dick (1963-66) HOYT, James (2019) HUBBARD, Trenidad (1997) HUDLIN, Willis (1926-40) HUFF, David (2009-13) HUFF, Mike (1991) HUGHES, Roy (1935-37) HUISMANN, Mark (1987) HUMPHRIES, John (1938-40) HUNNEFIELD, William F. (1931) HUNTER, Billy (1958) HUNTER, Tommy (2016) HUNTER, William E. (1912)

INGLETT, Joe (2006) IOTT, Fred (1903) IRWIN, Thomas (1938)

J JACKSON, Austin (2017) JACKSON, Damian (1996-97) JACKSON, Jimmy (1905-06) JACKSON, Joe (1910-15) JACKSON, Michael W. (1973) JACKSON, Michael R. (1997-99) JACKSON, Randy (1958-59) JACKSON, Zach (2008-09) JACOBSON, Bill (1927) JACOBY, Brook (1984-92) JACOME, Jason (1997-98) JAMES, Chris (1990-91) JAMES, Dion (1989-90) JAMES, Lefty (1912-14) JAMES, William H. (1911-12) JAMIESON, Charles (1919-32) JASPER, Harry (1919) JEANES, Ernest (1921-22) JEFFCOAT, Mike (1983-85) JEFFERSON, Reggie (1991-93) JEFFERSON, Stan (1990) JESSEE, Dan (1929) JETER, John (1974) JIMENEZ, Houston (1988) JIMENEZ, Jose (2004) JIMENEZ, Ubaldo (2011-13) JOHN, Tommy (1963-64) JOHNSON, Alex (1972) JOHNSON, Bob (1974) JOHNSON, Chris (2015) JOHNSON, Cliff (1979-80) JOHNSON, Daniel (2020) JOHNSON, Elliot (2014) JOHNSON, Jason (2006) JOHNSON, Jerry (1973) JOHNSON, Larry D. (1972, '74) JOHNSON, Lou (1968) JOHNSON, Victor (1946) JOHNSTON, Doc (1912-14,'18-21) JONES, Doug (1986-91, '98) JONES, Hal (1961-62) JONES, Sam P. (1914-15) JONES, Sam (1951-52) JONES, Willie (1959) JORDAN, Scott (1988) JORDAN, Tom (1946)

JOSS, Adrian (1902-10)

JUDEN, Jeff (1997)

JUDY, Josh (2011)

JULIO, Jorge (2008)

JUNGELS, Ken (1937-38, '40-41)

JUSTICE, David (1997-2000)

JUDNICH, Walt (1948)

KAHL, Nick (1905) KAHLER, George (1910-14) KAISER, Bob (1971) KAISER, Jeff (1987-90) KAMIENIECKI, Scott (2000) KAMM, William (1931-35) KARDOW, Paul (1936) KARINCHAK, James (2019-20) KARR, Ben (1925-27) KARSAY, Steve (1998-2001) KAVANAGH, Martin (1916-18) KAZMIR, Scott (2013) KEARNS, Austin (2010-11) KEEDY, Pat (1989) KEEFE, David (1922) KEKICH, Mike (1973) KELLEY, Tom (1964-67) KELLY, Bob (1958) KELLY, Pat (1981) KELTNER, Ken (1937-44, '46-49) KENDALL, Fred (1977) KENNEDY, Bill (1948) KENNEDY, Bob (1948-54) KENNEDY, Vernon (1942-44) KENNEY, Jerry (1973) KENT, Jeff (1996) KEOUGH, Marty (1960) KERN, Jim (1974-78, '86) KIBBLE, John (1912) KILKENNY, Mike (1972-73) KILLIAN, Ed (1903) KINDALL, Jerry (1962-64) KINER, Ralph (1955) KING, Eric (1991) KING, Jim (1967) KINNEY, Dennis (1978) KIPNIS, Jason (2011-19) KIRBY, Wayne (1991-96) KIRKE, Jav (1914-15) KIRKLAND, Willie (1961-63) KIRSCH, Harry (1910) KISER, Garland (1991) KITTLE, Ron (1988) KITTRIDGE, Malachi (1906) KLEIN, Louis (1951) KLEINE, Harold (1944-45) KLEPFER, Ed (1915-17, '19) KLIEMAN, Ed (1943-48) KLIMCHOCK, Lou (1968-70) KLINE, Steven Jack (1974) KLINE, Steven J. (1997)

K

KAHDOT, Isaac (1922)

KLIPPSTEIN, John (1960) KLUBER, Corey (2011-19) KLUGMANN, Joe (1925) KNAUPP, Henry (1910-11) KNICKERBOCKER, William ('33-36) KNODE, Robert (1923-26) KOBAYASHI, Masa (2008-09) KOESTNER, Elmer (1910) KOMMINSK, Brad (1989) KONTOS, George (2018) KOPF, William, (1913) KOPLOVE, Michael (2007) KOTCHMAN, Casey (2012) KOTTARAS, George (2014) KOUZMANOFF, Kevin (2006) KRAKAUSKAS, Joe (1941-42, '46) KRALICK, Jack (1963-67) KRAMER, Tom (1991, '93) KRAPP, Gene (1911-12) KRAUSE, Harry (1912) KREUGER, Rick (1978) KRIVDA, Rick (1998) KROLL, Gary (1969) KRONER, John (1937-38) KRUEGER, Ernest (1913) KRUGER, Arthur (1910) KUBEL, Jason (2013) KUBISZYN, Jack (1961-62) KUENN, Harvey (1960) KUHN, Bernard (1924) KUHN, Kenny (1955-57) KUIPER, Duane (1974-81) KURTZ, Hal (1968) KUZAVA, Bob (1946-47)

LACEY, Bob (1981) LaCHANCE, George (1901) LACY, Osceola (1926) LAFFEY, Aaron (2007-10) LAJOIE, Napoleon (1902-14) LAKER, Tim (2001-04, '06) LAMB, Ray (1971-73) LAMBETH. Otis (1916-18) LAMPKIN, Tom (1988) LAND, Grover (1908-11, '13) LANDIS, Jim (1966) LANGFORD, Elton (1927-28) LANGWELL. Matt (2013) LANGSTON, Mark (1999) LaPORTA, Matt (2009-12) LARA, Juan (2006-07) LaROCCA, Greg (2002-03) LaROCHE, Dave (1975-77)

LARY, Lyn (1937-39) LASHER, Fred (1970) LASKEY, Bill (1988) LATMAN, Barry (1960-63) LATTIMORE, William (1908) LAW. Ron (1969) LAWRENCE, Jim (1963) LAWSON, Roxie (1930-31) LAWTON, Matt (2002-04) LAXTON, Bill (1977) LEBER, Emil (1905) LEDEE, Ricky (2000) LEE, Chen-Chang (2013-15) LEE. Clifford (1925-26) LEE, Clifton (2002-09) LEE, Dave (2003-04) LEE, Leron (1974-75) LEE, Mike (1960) LEE, Thornton (1933-36) LEEK. Gene (1959) LEHNER, Paul (1951) LEHR, Norman (1926) LEIBOLD, Harry (1913-15) LEITNER, George (1902) LEIUS, Scott (1996) LELIVELT, Jack (1913-14) LeMASTER, Johnnie (1985) LEMON, Bob (1941-42, '46-58) LEMON. Jim (1950, 1953) LEÓN, Eddie (1968-72) LEÓN, Sandy (2020) LEONARD, Joseph (1916) LEONE, Dominic (2020) LEVIS, Jesse (1992-95, '99) LEVSEN, Dutch (1923-28) LEWALLYN, Dennis (1981-82) LEWIS, Jensen (2007-11) LEWIS, Mark (1991-94, '01) LEWIS, Scott (2008-09) LIEBHARDT, Glenn (1906-09) LIEFER, Jeff (2005) LILLIBRIDGE, Brent (2012) LILLIQUIST, Derek (1992-94) LIND, Carl (1927-30) LINDE, Lyman (1947-48) LINDOR, Francisco (2015-20) LINDSAY, William (1911) LINDSEY, Jim (1922, '24) LINK, Fred (1910) LINTZ, Larry (1978) LIPSKI, Bob (1963) LIS, Joe (1974-76) LISTER, Peter (1907)

LOCKE, Bobby (1959-61) LOCKLIN, Stu (1955-56) LOFTON, Kenny (1992-96, LOGAN, Boone (2017) LOHR, Howard (1916) LOLICH, Ron (1972-73) LOLLAR, Sherm (1946) LOPEZ, AI (1947) LOPEZ, Albie (1993-97) LOPEZ, Jose (2012) LOPEZ, Luis (1991) LOPEZ, Marcelino (1972) LORD, Bristol (1909-10) LORRAINE, Andrew (2000) LOVULLO, Torey (1998) LOWDERMILK, Grover (1916) LOWE, Derek (2012) LOWE, Mark (2014) LOWENSTEIN, John (1970-77) LUDWICK, Ryan (2003-05) LUKE, Matt (1998) LUNA, Hector (2006) LUND, Gordon (1967) LUNDBOM, John (1902) LUNTE, Harry (1919-20) LUPLOW, AI (1961-65) LUPLOW, Jordan (2019-20) LUSH, William (1904) LUTZKE, Walter (1923-27)

LITTLE, Mark (2004)

LITTLETON, Larry (1981)

LIVINGSTON, Paddy (1901, '12)

M

LYON, Russell (1944)

MACHEMEHL, Charles (1971) MACK, Ray (1938-44, 46) MACKIEWICZ, Felix (1945-47) MADDERN, Clarence (1951) MAGALLANES, Ever (1991) MAGLIE, Sal (1955-56) MAGRANN, Tom (1989) MAGRUDER, Chris (2002-03) MAHONEY, Jim (1962) MAILS, John (1920-22) MAINE, Scott (2012) MAJESKI, Henry (1952-55) MALDONADO, Candy ('90, '93-94) MANNING, Rick (1975-83) MANSHIP, Jeff (2015-16) MANTO, Jeff (1990-91, '97-99) MARCUM, Shaun (2015) MARIS, Roger (1957-58)

MARSH, Fred (1949) MARSHALL, Evan (2018) MARSON, Lou (2009-13) MARTE, Andy (2006-10) MARTIN, Billy (1959) MARTIN, Leonys (2018-19) MARTIN, Morris (1958) MARTIN, Tom (1998-2000) MARTÍNEZ, Carlos (1991-93) MARTINEZ, Dennis (1994-96) MARTINEZ, Joe (2013) MARTINEZ, Michael (2015-17) MARTINEZ, Sandy (2004) MARTINEZ. Tony (1963-66) MARTINEZ, Victor (2002-09) MARTINEZ, Willie (2000) MASTERSON, Justin (2009-14) MASTNY, Tom (2006-08) MATHIAS, Carl (1960) MATON, Phil (2019-20) MAURER, Dave (2002) MAYE, Lee (1967-69) MEDINA, Luis (1988-89, '91) MEIXELL, Merten (1912) MEJÍA. Francisco (2017-18) MELE, Sam (1956) MELOAN, John (2008) MELTON, Bill (1977) MERCADO, Oscar (2019-20) MERCKER, Kent (1996) MERLONI, Lou (2004-06) MERRITT, Ryan (2016-17) MERULLO, Matt (1994) MESA, Jose (1992-98) MESSENGER, Andrew (1924) METIVIER, George (1922-24) METKOVICH, George (1947) MEYER, Lambert (1945-46) MICELI, Dan (2003) MICHAELS, Jason (2006-08) MIDDLETON, John (1922) MILACKI, Bob (1993) MILBOURNE, Larry (1982) MILJUS, John (1928-29) MILLER, Andrew (2016-18) MILLER, Bill (2019) MILLER, Edwin (1918) MILLER, Matt (2004-07) MILLER, Raymond (1917) MILLER, Robert (1970) MILLER, Walter (1924-31)

MILLIGAN, Randy (1993)

MILLS, Abbott (1911)

MILLS, Buster (1942, '46) MILLS, Frank (1914) MILLWOOD, Kevin (2005) MILNAR, AI (1936, 1938-43) MINGORI, Steve (1970-73) MINOSO, Minnie ('49, '51, '58-59) MITCHELL, Dale (1946-56) MITCHELL, Kevin (1997) MITCHELL, Willie (1909-16) MLICKI, Dave (1992-93) MOELLER, Dan (1916) MOHLER, Mike (2000) MONACO, Blas (1937, 1946) MONGE, Sid (1977-81) MONTAGUE, Ed (1928, '30-32) MOON, Leo (1932) MOORE. Adam (2015-16) MOORE, Barry (1970) MOORE, Earl (1901-07) MOORE, Edward (1934) MOORE, James (1928-29) MORA, Andres (1980) MORAN, Billy (1958-59, '64-65) MORGAN, Eddie (1928-33) MORGAN, Joe (1960-61) MORGAN, Nyjer (2014) MORIMANDO, Shawn (2016) MORMAN, Alvin (1997-98) MOROFF, Max (2019) MORONKO, Jeff (1984) MORRIS, Jack (1994) MORTON, Guy (1914-24) MOSES, Gerry (1972) MOSS, Brandon (2015) MOSS, Howard (1946) MOSSI, Don (1954-58) MOTA, Guillermo (2006) MUJICA, Edward (2006-08) MULHOLLAND, Terry (2002-03) MULLINS, Fran (1986) MUNCRIEF, Bob (1948) MURATA, Toru (2015) MURCHISON, Thomas (1920) MURPHY, David (2014-15) MURRAY, Eddie (1994-96) MURRAY, Heath (2002) MURRAY, Ray (1948, '50-51) MUTIS, Jeff (1991-93) MYATT, Glenn (1923-35) MYERS, Brett (2013) MYERS, Elmer (1919-20) MYETTE, Aaron (2003)

Mc McALEER, James (1901) McALLISTER, Zach (2011-18) McBRIDE, Bake (1982-83) McCABE, Ralph (1946) McCARTHY, Jack (1901-03) McCOSKY, Barney (1951-53) McCRAW, Tom (1972, 74-75) McCREA, Francis (1925) McDONALD, John (1999-04, '13) McDONNELL, Jim (1943-45) McDOWELL, Jack (1996-97) McDOWELL, Oddibe (1989) McDOWELL, Sam (1961-71) McGUIRE, James A. (1901) McGUIRE, James T. (1908, '10) McHALE, Martin (1916) McINNIS, John (1922) McKAIN, Harold (1927) McKENZIE, Triston (2020) McLEMORE, Mark (1990) McLISH, Cal (1956-59) McMAHON, Don (1964-66) McNEAL, John (1901)

McQUILLAN, George (1918)

McNULTY, Pat (1922, '24-27)

NABHOLZ, Chris (1994) NAGELSEN, Louis (1912) NAGELSON, Russ (1968-70) NAGY, Charles (1990-2002) NAHORODNY, Bill (1982) NAPOLI, Mike (2016) NAQUIN, Tyler (2016-20) NARAGON, Hal (1951, '54-59) NARLESKI, Ray (1954-58) NASH, Ken (1912) NAVARRO, Jamie (2000) NAYLOR, Josh (2020) NAYMICK, Mike (1939-40, '43-44) NEAL, Thomas (2012) NEEMAN, Cal (1963) NEHER, James (1912) NEIS. Bernie (1927) NELSON, Dave (1968-69) NELSON, Kyle (2020) NELSON, Rocky (1954) NETTLES, Graig (1970-72) NETZEL, Milo (1909) NEWCOMBE, Don (1960) NEWHOUSER, Hal (1954-55) NEWMAN, AI (2000)

NICHOLS, Rod (1988-92) NICHTING, Chris (2000) NIEHAUS, Richard (1920) NIEKRO, Phil (1986-87) NIELSEN, Milt (1949, '51) NIEMAN, Bob (1961-62) NILES, Harry (1910) NILL. George (1907-08) NIPPER, AI (1990) NISCHWITZ, Ron (1963) NIX. Jayson (2010) NIXON, Otis (1984-87) NIXON, Russ (1957-60) NIXON, Trot (2007) NOBOA, Junior (1984, '87) NOLES, Dickie (1986) NORRIS, Jim (1977-79) NUNAMAKER, Leslie (1919-22)

O

O'BRIEN, Jack (1901) O'BRIEN, Pete (1989) O'BRIEN, Peter (1907) O'DEA, Paul (1944-45) ODENWALD, Ted (1921-22) ODOM, John (1975) O'DONOGHUE, John (1966-67) OELKERS, Bryan (1986) OGANDO, Alexi (2018) OGEA, Chad (1994-98) O'HAGEN, Harry (1902) OHKA, Tomo (2009) OJEDA, Bobby (1993) OLIN, Steve (1989-92) OLIVER, Dave (1977) OLSON, Gregg (1995) OLSON, Ivan (1911-14) OLSON, Tyler (2017-19) O'NEILL, Steve (1911-23) ONSLOW, Edward (1918) OROSCO, Jesse (1989-91) ORTA, Jorge (1980-81) ORTIZ, Junior (1992-93) OSTDIEK, Henry (1904) OTERO, Dan (2016-19) OTIS, Harry (1909) OTTO, Dave (1991-92) OULLIBER, John (1933) OUTMAN, Josh (2014) OWCHINKO, Bob (1980)

P

PADGETT, Ernie (1926-27) PAGEL, Karl (1981-83) PAIGE, George (1911) PAIGE, Satchel (1948-49) PALMER, Lowell (1972) PAPISH, Frank (1949) PARKER, Harry (1976) PARONTO, Chad (2002-03) PARRISH, Lance (1993) PARSONS, Casey (1987) PASCHAL, Ben (1915) PASCUAL, Camilo (1971) PAUL, Mike (1968-71) PAVANO, Carl (2009) PAWLOSKI, Stan (1955) PAXTON, Mike (1978-80) PEARSON, Alexander (1903) PEARSON, Monte (1932-35) PECK, Hal (1947-49) PECKINPAUGH, Roger (1910, '12-13) PENA, Geronimo (1996) PENA, Orlando (1967) PENA. Tony (1994-96) PENNER, Kenneth (1916) PERALTA, Jhonny (2003-10) PERCONTE, Jack (1982-83) PEREZ, Chris (2009-13) PÉREZ, Eddie (2002) PÉREZ, Eduardo (2006) PÉREZ, Oilver (2018-20) PÉREZ, Roberto (2014-20) PÉREZ, Rafael (2006-12) PEREZCHICA, Tony (1991-92) PERKINS, Broderick (1983-84) PERLMAN, Jon (1988) PERRIN, William (1934) PERRING, George (1908-10) PERRY, Chan (2000) PERRY, Gaylord (1972-75) PERRY, Herbert (1994-96) PERRY, Jim (1959-63, '74-75) PESTANO, Vinnie (2010-14) PETERS, John (1918) PETERS, Russ (1940-44, '46) PETERSON, Cap (1969) PETERSON, Fritz (1974-76) PETTY, Jess (1921) PEZOLD, Larry (1914) PHELPS, Cord (2011-13) PHELPS, Josh (2004) PHELPS, Ken (1990) PHILLEY, Dave (1954-55) PHILLIPS, Adolfo (1972) PHILLIPS, Brandon (2002-05)

PHILLIPS, Bubba (1960-62)

PHILLIPS, Ed (1935)

PHILLIPS, Jason (2002-03) PHILLIPS, Thomas (1919) PICKERING, Ollie (1901-02) PIERETTI, Marino (1950) PIERSALL, Jim (1959-61) PINA. Horacio (1968-69) PINIELLA, Lou (1968) PINSON, Vada (1970-71) PITULA, Stan (1957) PIZARRO, Juan (1969) PLAWECKI, Kevin (2019) PLESAC, Zach (2019-20) PLUNK, Eric (1992-98) PLUTKO, Adam (2016, 2018-20) POAT, Ray (1942-44) PODBIELAN, Bud (1959) PODGAJNY, John (1946) POLCHOW, Louis (1902) POOLE, Jim (1995-96, '98-99) POPE. Dave (1952, 1954-56) PORTER, Dick (1929-34) PORTER, J.W. (1958) POST, Wally (1964) POTE, Lou (2004) POTT, Nelson (1922) POUNDS, William (1903) POWELL, John (1975-76) POWER, Ted (1992-93) POWER, Vic (1958-61) POWERS, Ellis (1932-33) POWERS, John (1960) PRICE, Bryan (2014) PRICE, John (1946) PRUITT, Ron (1976-81) PUIG, Yasiel (2019) PUTNAM, Zach (2011) PYTLAK, Frank (1932-40)

Q QUIRK, Jamie (1984) QUANTRILL. Cal (2020)

F

RADINSKY, Scott (2001)
RABBITT, Joe (1922)
RABURN, Ryan (2013-15)
RADATZ, Dick (1966-67)
RAFTERY, Thomas (1909)
RAGLAND, Tom (1973)
RAICH, Eric (1975-76)
RAINES, Larry (1957-58)
RAKERS, Jason (1998-99)
RAMÍREZ, Alex (1998-2000)
RAMÍREZ, Hanley (2019)
RAMÍREZ, José (2013-20)

NICHOLLS, Simon (1910)

RAMÍREZ, Manny (1993-2000) RAMÍREZ, Neil (2018-19) RAMOS, Domingo (1988) RAMOS, Pedro (1962-64) RAPADA, Clay (2013) RATH, Morris (1910) REDMOND, Mike (2010) REED. Jerry (1982-83, 1985) REED, Steve (1998-2001) REGALADO, Rudy (1954-56) REICH, Herman (1949) REILLEY, Alex (1909) REILLY, Thomas (1914) REINHOLZ, Arthur (1928) REISER, Pete (1952) REISIGL, Jacob (1911) REUSCHEL, Paul (1978-79) REYES, Anthony (2008-2009) REYES, Franmil (2019-20) REYNOLDS, Allie (1942-46) REYNOLDS, Bob (1975) REYNOLDS, Mark (2013) RHOADS, Robert (1903-09) RHODES, Arthur (2005) RHOMBERG, Kevin (1982-84) RICE, Edgar (1934) RIDDLEBERGER, Dennie (1972) RIDZIK, Steve (1958) RIGDON, Paul (2000) RIGGAN, Jerrod (2002-03) RINCON, Juan (2008) RINCON, Ricardo (1999-2002) RIPKEN, Billy (1995) RISKE, David (1999-2005) RITTER, Reggie (1986-87) RITTWAGE, Jim (1970) RIVAS, Luis (2007) ROA, Joe (1995-96) ROBBINS, Jake (2004)

ROBINSON, Eddie (1942, '46-48, '57')

ROBINSON, Frank (1974-76)

ROBINSON, Humberto (1959)

ROCCO, Mickey (1943-46)

ROCKER, John (2001)

RODGERS, Wilbur (1915)

RODRIGUEZ, Jefry (2019)

RODRIGUEZ, Nerio (2002)

RODRIGUEZ. Ricardo (2002-03)

ROBERTS, Bip (1997)

ROBERTS, Dave (1999-2001)

ROBERTSON, Daniel (2017)

ROBERTSON, Jeriome (2004)

RODRIGUEZ, Rich (2001) RODRIGUEZ, Rick (1988) ROGERS, Esmil (2012) ROHDE, Dave (1992) ROHN, Dan (1986) ROHR, Billy (1968) ROLLINS, Rich (1970) ROMAN, Jose (1984-86) ROMANO, John (1960-64) ROMERO, Niuman (2009) ROMERO, Ramon (1984-85) ROMO, Vicente (1968-69) ROOF, Phil (1965) ROSALES, Adam (2018) ROSAR, Buddy (1943-44) ROSELLO, Dave (1979-81) ROSEN, AI (1947-56) ROSENTHAL, Larry (1941) ROSS, Don (1945-46) ROSSMAN, Claude (1904, '06) ROTH, Robert (1915-18) ROTHEL, Robert (1945) ROTTINO, Vinny (2012) ROUSE, Mike (2007) ROY, Luther (1924-25) ROZEK, Dick (1950-52) RUDOLPH, Don (1962) RUHLE, Vern (1985) RUNDLES, Richard (2008-09) RUSSELL, Jack (1932) RUSSELL, Jeff (1994) RUSSELL, Lloyd (1938) RUSZKOWSKI, Hank (1944-45, '47) RUTHERFORD, Jim (1910) RYAN, Buddy (1912-13) RYAN, Jack (1908) RZEPCZYNSKI, Marc (2013-15)

S
SABATHIA, C.C. (2001-08)
SADLER, Carl (2002-03)
SALAS, Mark (1989)
SALAZAR, Danny (2013-19)
SALMON, Chico (1964-68)
SALVESON, John (1943, '45)
SANDERS, Ken (1973-74)
SANDS, Jerry (2015)
SANTANA, Carlos (2010-17, '19-20)
SANTANA, Domingo (2020)
SANTANA, Rafael (1990)
SANTIAGO, Jose G. (1954-55)
SANTIAGO, Jose R. (2003)
SANTOS, Angel (2003)
SANTOS, Omir (2013)

SAUERBECK, Scott (2005-06) SCHAEFER, Herman (1918) SCHAFFERNOTH, Joe (1961) SCHATZEDER, Dan (1988) SCHEIBECK, Frank (1901) SCHEINBLUM, Rich ('65, '67-69) SCHLUETER, Norman (1944) SCHRECKENGOST, Ossee (1902) SCHROM, Ken (1986-87) SCHULZE, Don (1984-86) SCHWARTZ, William (1904) SCORE, Herb (1955-59) SCOTT, Ed (1901) SCUDDER, Scott (1992-93) SEANEZ, Rudy (1989-91) SEDDON, Chris (2012) SEEDS, Robert (1930-32, '34) SEEREY, Pat (1943-48) SEGUI, David (2000) SEITZER, Kevin (1996-97) SELBY, Bill (2000, 2002-03) SELLERS, Justin (2014) SEPKOWSKI, Ted (1942, '46-47) SEWELL, Joe (1920-30) SEWELL, Luke (1921-32, '39) SEXSON, Richie (1997-2000) SEYFRIED, Gordon (1963-64) SHANER, Walter (1923) SHAUTE. Joe (1922-30) SHAW, Bryan (2013-17) SHAW, Jeff (1990-92) SHAY, Danny (1901) SHEAFFER, Danny (1989) SHIELDS, Francis (1915) SHILLING, James (1939) SHINAULT, Enoch (1921-22) SHIPKE, William (1906) SHOFFNER, Milburn (1929-31) SHOPPACH, Kelly (2006-09, '13) SHUCK, J.B. (2014) SHUEY, Paul (1994-2002) SIEBERT, Sonny (1964-69) SIKORSKI, Brian (2006) SIMPSON, Harry (1951-53, '55) SIMS, Duke (1964-70) SIPP, Tony (2009-12) SITTON, Carl (1909) SIZEMORE, Grady (2004-11) SKALSKI, Joe (1989) SKINNER, Joel (1989-91) SLATTERY, John (1903) SLOCUM, Brian (2006, 2008)

SLOCUMB, Heathcliff (1993)

SMILEY, John (1997) SMITH, AI (1953-57, '64) SMITH, Alfred (1940-45) SMITH, Charles (1902) SMITH, Clarence (1916-17) SMITH. Clav (1938) SMITH, Elmer (1914-17, '19-21) SMITH. Joe (2009-13. '17) SMITH, Josh (2019) SMITH, Robert (1959) SMITH. Rov (1984-85) SMITH, W. Roy (2001-02) SMITH. Sherrod (1922-27) SMITH Syd (1910-11) SMITH, Tommy (1973-76) SMITH, Willie (1967-68) SNYDER, Cory (1986-90) SNYDER, Earl (2002) SNYDER, Russ (1968-69) SODD, William (1937) SOLTERS, Julius (1937-39) SORENSEN, Lary (1982-83) SORENSEN, Zach (2003) SORRELLS, Ray (1922) SORRENTO, Paul (1992-95) SOTHORON, Allen (1921-22) SOTO, Giovanni (2015) SOUTHWORTH, William (1913, '15) SOWERS. Jeremy (2006-10) SPEAKER, Tris (1916-26) SPEECE, Byron (1925-26) SPEED. Horace (1978-79) SPEIER, Justin (2000-01) SPENCER, Roy (1933-34) SPENCER, Shane (2003) SPIKES, Charlie (1973-77) SPILLNER, Dan (1978-84) SPRADLIN, Jerry (1999) SPRING, Jack (1965) SPRINGER, Steve (1990) SPRINZ, Joe (1930-31) SPURGEON, Fred (1924-27) STAMETS, Eric (2019) STANFORD, Jason (2003-07) STANGE, Lee (1964-66) STANLEY, Fred (1971-72) STANTON, Mike (1980-81) STARK, Monroe (1909) STARNAGLE, George (1902) STEEN, Bill (1912-15) STEINER, Jim (1945) STEPHENS, Bryan (1947)

CLEVELAND INDIANS ALL-TIME ROSTER (continued)

STEPHENSON, Riggs (1921-25) STEVENS, Dave (1999) STEVENS, Lee (2002) STEWART, Sammy (1987) STEWART, Scott (2004) STEWART, Walter (1935) STIGMAN, Dick (1960-61) STIRNWEISS, George (1951-52) STODDARD, Tim (1989) STOVALL, George (1904-11) STOVALL, Jesse (1903) STREIT, Oscar (1902) STRICKLAND, George (1952-57, STRICKLAND, Jim (1975) STRIKER, Jake (1959) STROM, Brent (1973) STROMME, Floyd (1939) STUBBS, Drew (2013) SUAREZ, KEN (1968-69, '71) SUCHE, Charles (1938) SUDAKIS, Bill (1975) SULLIVAN, Dennis (1908-09) SULLIVAN, James (1923) SULLIVAN, Paul (1939) SULLIVAN, William (1936-37) SUMMA, Homer (1922-28) SUSCE, George (1941-44) SUTCLIFFE, Rick (1982-84) SUTHERLAND, Darrell (1968)

SWISHER, Nick (2013-15) T TABLER, Pat (1983-88)

SUTTON, Drew (2010)

SWARZAK, Anthony (2015)

SWINDELL, Greg (1986-91, '96)

SWINDELL, Joshua (1911, '13)

SWAN, Russ (1994)

TADANO, Kazuhito (2004-05) TALBOT, Mitch (2010-11) TALLET, Brian (2002-03, '05) TAM, Jeff (1999) TANNER, Chuck (1959-60) TASBY, Willie (1962-63) TAUBENSEE, Eddie (1991, '01) TAVAREZ, Julian (1993-96) TAYLOR, Beau (2020) TAYLOR, Ben (2018) TAVENER, John (1929) TAYLOR, Luther (1902) TAYLOR, Ron (1962) TAYLOR, Sam (1963)

TEBBETTS, Birdie (1951-52)

TEDROW, Allen (1914) TEMPLE, John (1960-61) TERRY, Ralph (1965) THIELMAN, John (1907-08) THOMAS, Carl (1960) THOMAS, Chester (1918-21) THOMAS, Fay (1931) THOMAS, Gorman (1983) THOMAS, Stan (1976) THOMAS, Valmy (1961) THOMASON, Arthur (1910) THOME, Jim (1991-2002, '11) THOMPSON, Rich (1985) THOMPSON, Ryan (1996) THONEY, Jack (1902-03) THORNTON, Andre (1977-79,'81-87) TIANT, Luis (1964-69) TIDROW, Dick (1972-74)

TIEFENAUER, Bob ('60, '65, '67) TIMMERMAN, Tom (1973-74) TINGLEY, Ron (1988) TIPTON, Joe (1948, '52-53) TODD, Jess (2009-10) TOLSON, Charles (1925) TOMANEK, Dick (1953-54, '57-58) TOMLIN, Josh (2010-18) TOREGAS, Wyatt (2009) TORKELSON, Chester (1917)

TORRES, Rosendo (1973-74) TOWNSEND, Jack (1906) TRABER, Billy (2003)

TREADWAY, Jeff (1993) TRESH, Mike (1949) TRILLO, Manny (1983)

TROSKY, Hal (1933-41) TROUPPE, Quincy (1952)

TUCKER, Ollie (1928) TUCKER, Scooter (1995) TUCKER, Thurman (1948-51)

TURCHIN, Edward (1943) TURNER, Chris (1999) TURNER, Matt (1994)

TURNER, Terry (1904-18) TYNER, Jason (2008) TYRIVER, Dave (1962)

UHLAENDER, Ted (1970-71) UHLE, George (1919-28, '36) UJDUR, Jerry (1984) UNDERHILL, Vern (1927-28) UNSER, Dell (1972)

UPP. George (1909)

UPSHAW, Cecil (1974)

UPSHAW, Willie (1988) URIBE, Juan (2016) URSHELA, Giovanny (2015, '17) USHER, Bob (1957) USSAT, Bill (1925, 1927)

VAIL, Mike (1978) VALBUENA, Luis (2009-11) VALDEZ, Efrain (1990-91) VALDEZ, Sergio (1990-91) VALENTINETTI, Vito (1957) VALO, Elmer (1959) VAN CAMP, AI (1928) VANDE BERG, Ed (1987) VANDER MEER, John (1951) VARNEY, Lawrence (1902) VASBINDER, M. Calhoun (1902) VAZQUEZ, Ramon (2005-06) VELANDIA, Jorge (2008) VELAZQUEZ, Andrew (2019) VELEZ, Otto (1983) VERAS, Jose (2009) VERNON, Mickey (1949-50, '58) VERSALLES, Zoilo (1969) VERYZER, Tom (1978-81) VIDAL, Jose (1966-68) VILLONE, Ron (1998) VINSON, Ernest (1904-05) VIZCAINO, Jose (1996) VIZCAINO, Luis (2009)

VIZQUEL, Omar (1994-2004) VON OHLEN, Dave (1985) VOSMIK, Joe (1930-36)

VUKOVICH, George (1983-85)

W

WADDELL, Tom (1984-85, '87) WAGNER, Leon (1964-68) WAGNER, Paul (1999) WAITS, Rick (1975-83) WAKEFIELD, Howard (1905, '07) WALKER, Edward (1902-03) WALKER, Fred (1912) WALKER, Gerald (1941) WALKER, James (1912, '15) WALKER, Jerry (1963-64) WALKER, Mike (1988, '90-91) WALTERS, AI (1924-25) WALTERS, Zach (2014-15) WAMBSGANSS, Bill (1914-23) WARD, Aaron (1928) WARD, Colby (1990) WARD, Preston (1956-58)

WARD, Turner (1990-91)

WARDLE, Curt (1985) WASDELL, Jim (1946-47) WASHINGTON, Ron (1988) WATSON, Mark (2000) WAYENBERG, Frank (1924) WEATHERLY, Rov (1936-42) WEATHERS, Dave (1997) WEAVER, Floyd (1962, 65) WEBB. James (1938-39) WEBB, Ryan (2015) WEBBER, Les (1946, 48) WEBSTER, Mitch (1990-91) WEBSTER, Ray (1959) WEIGEL, Ralph (1946) WEIK, Dick (1950, 53) WEILAND, Robert (1934) WEINGARTNER, Elmer (1945) WELF, Oliver (1916) WENSLOFF, Charles (1948) WERTZ. Bill (1993-94) WERTZ, Vic (1954-58) WEST, James (1905, 11) WESTBROOK, Jake (2001-10) WESTLAKE, Wally (1952-55) WEYHING, August (1901) WHEELER, Dan (2012) WHEELER, Ed (1945) WHISENANT, Pete (1960) WHITE, Alex (2011) WHITE, Rick (2004) WHITEHILL, Earl (1937-38) WHITEN, Mark (1991-92, '98-00) WHITFIELD, Fred (1963-67) WHITSON, Ed (1982) WICKANDER, Kevin ('89-90,'92-93) WICKMAN, Bob (2000-06) WIGHT, Bill (1953, 55) WIHTOL, Sandy (1979-80, '82) WILCOX, Milt (1972-74) WILHELM, Hoyt (1957-58) WILIE, Denney (1915) WILKINS, Eric (1979) WILKINSON, Roy (1918) WILKS, Ted (1952-53) WILLARD, Jerry (1984-85) WILLIAMS, Alva (1918) WILLIAMS, Brian (2000) WILLIAMS, Dick (1957) WILLIAMS, Eddie (1986-88)

WILLIAMS, Fred (1945)

WILLIAMS, Matt (1997)

WILLIAMS, Reggie (1988)

WILLIAMS, Stan (1965, '67-69)

WILLIAMS, Walt (1973)
WILLIS, Les (1947)
WILLS, Frank (1986-87)
WILSON, Arthur (1921)
WILSON, Bob (1960)
WILSON, Enrique (1997-2000)
WILSON, Francis (1928)
WILSON, Jim (1985)
WILSON, Nigel (1996)
WINCHELL, Fred (1909)
WINEGARNER, Ralph (1930, '32, '34-36)
WINFIELD, Dave (1995)

WINN, George (1922-23) WISE, Rick (1978-79) WITT, Bobby (2000) WITTGREN, Nick (2019-20) WOHLERS, Mark (2002) WOJNA, Ed (1989) WOLF, Ernest (1912) WOLFF, Roger (1947) WOOD, Blake (2013-14) WOOD, Hunter (2019) WOOD, Joe (1917-22) WOOD, Kerry (2009-10) WOOD, Robert (1901-02) WOOD, Roy (1914-15) WOODARD, Steve (2000-01) WOODESHICK, Hal (1958) WOODLING, Gene (1943, '46,

WORKMAN, Charles (1938, '41)
WORRELL, Tim (1998)
WORTHINGTON, Craig (1992)
WRIGHT, Albert (1935)
WRIGHT, Clarence (1902-03)
WRIGHT, Jamey (2010)
WRIGHT, Jaret (1997-2002)
WRIGHT, William (1909)
WYATT, Loral (1924)
WYATT, Whitlow (1937)

WYNN, Early (1949-57, '63)

YEAGER, George (1901)
YETT, Rich (1986-89)
YINGLING, Earl (1911)
YORK, Michael (1991)
YOTER, Elmer (1924)
YOUNG, Bobby (1955-56)
YOUNG, Cliff (1993)
YOUNG, Cy (1909-11)
YOUNG, Ernie (2004)
YOUNG, George (1913)
YOUNG, Matt (1993)

YOUNG, Mike (1989) YOWELL, Carl (1924-25)

7

ZIMMER, Bradley (2017-20)
ZINN, James (1929)
ZOLDAK, Sam (1948-50)
ZUBER, William (1936, '38-40)
ZUVELLA, Paul (1988-89)
ZUVERINK, George (1951-52)

COACHES ADAIR, Rick, 1992-93 AKER, Jack, 1986-87 ALOMAR, Jr., Sandy, 2010-20 APPLING, Luke, 1961 ATCHISON, Scott, 2018-19 BAKER, Del. 1943-44 BARNETT, Mike, 2020 BASSLER, Johnny, 1938-40 BELCHER, Tim, 2010-11 BELL. Buddy. 1994-1995. 2003-05 BERE, Jason, 2015-2017 BOLEK, Ken, 1992-93 BONDS, Bobby, 1984-87 BROWN, Mike, 2002 BRYANT, Clav. 1967,1974 BUDZINSKI, Mark, 2018 BUMBRY, AI, 1998, 2002 CALLAWAY, Mickey, 2013-17 CASH, Kevin, 2013-14 CHITI, Dom.1990-93 CLARK, Ron. 1992-93 COLAVITO, Rocky, 1973, 1976-78 COMER, Steve, 1987 CUCCINELLO, Tony, 1952-56 DATZ, Jeff, 2002-09 DAUER, Rich, 1990-91 DAVENPORT, Jim. 1989 DEAL, Ellis, 1970-71 DOBY, Larry, 1974 DUNCAN, Dave, 1979-81 EASTER, Luke, 1969 EDWARDS, Doc. 1985-87 ESTRADA, Chuck, 1983 EVERS, Walter, 1970 FALK, Bibb, 1933 FARRELL, Kerby, 1970-71 FELIX, Ruben, 2004-06 FIELDS, Bruce, 2011-12 FITZGERALD, Ed. 1960 FLOWERS, Jake, 1951-52 GARCIA, Dave, 1975-76, 1979

GHARRITY, Patsy, 1933-35

GRAHAM, Brian, 1999 HADDIX, Harvey, 1975-78 HARDER, Mel, 1948-63 HARGROVE, Mike, 1990-91 HARRAH, Toby, 1996 HARTENSTEIN, Chuck, 1979 HARTLEY, Grover, 1928-30 HEMUS, Solly, 1965 HERNANDEZ, Chuck, 2009 HOFMAN, Bobby, 1971-72 ISAAC, Luis, 1988-91, 1994-2008 JONES, Clarence, 1999-2001 KATT, Rav. 1962 KELLER, Dave, 2001-03 KOENIG, Fred. 1986 KRESS, Ralph, 1953-60 LEMON, Bob, 1960 LIPON, John, 1968-71 LITTLE, Grady, 2000-01 LOBE, Bill, 1952-56 LUTZ, Joe, 1972-73 MACKENZIE, Gordie, 1991-92 MANUEL, Charlie, 1988-89, MATHEWS, Harry, 1926-27 McCALLISTER, Jack, 1920-26 McCRAW, Tom, 1975, 1980-82 McGAHA, Mel. 1961 McKECHNIE, William, 1948-49 McMAHON, Don, 1983-85 MELILLO, Oscar, 1939-50 MILLER, Dave, 2012 MILLS, Brad, 2013-19 MILLS. Buster, 1946 MOELLER, Joe, 1978 MORALES, Jose, 1990-93 MULLIN, Pat. 1967 MURRAY, Eddie, 2002-05 NAPOLEON, Ed. 1983-85 NELSON, Dave, 1992-97 NEWMAN, Jeff, 1992-99 NIEBLA, Ruben, 2012, 2020 NOSSEK, Joe. 1977-81 NUNNALLY, Jon 2010-11 O'NEIL, Mickey, 1930 O'NEILL. Steve. 1949 OTERO, Reggie, 1966 PACHECO, Tonv. 1974 PARKER, Salty, 1962 POLE, Dick, 2000-01 QUATRARO, Matt. 2014-17 QUEEN, Mel. 1982

GORYL, John, 1982-88, 1997-98

RADINSKY, Scott, 2010-12 REGAN, Phil. 1994, 1999 RICE, Del. 1967 RIGGLEMAN, Jim, 2000 RIVERA, Luis, 2006-09 ROBERTS, Dave, 1987 RODRIGUEZ, Victor, 2018-20 ROTH, Frank, 1923-25 RUEL, Harold, 1948-50 SANFORD, Jack, 1968-69 SARBAUGH, Mike, 2013-20 SCHANG, Wally, 1936-38 SEWELL, Luke, 1939-41 SHANKS, Howie, 1928-32 SHELTON, Derek, 2005-09 SHOTTON, Burt, 1942-45 SIMMONS, Al. 1950-51 SKINNER, Joel, 2001-09 SMITH, Steve, 2010-12 SOMMERS, Dennis, 1980-85 SPAHN, Warren, 1972-73 SPENCER, Tom, 1988-89 STANKY, Eddie, 1957-58 STRICKLAND, George, 1963-69 SUSCE, George, 1941-49 SWEENEY, Brian, 2020 THOMPSON, Robby, 2002, 2005 TOLMAN, Tim. 2010-11 TORBORG, Jeff, 1975-77 UHLAENDER, Ted, 2000-01 UHLE, George, 1936-37 VALO, Elmer, 1963-64 VAN BURKLEO, Ty, 2013-20 WIEDENBAUER, Tom. 2012 WHITE, Joyner, 1959-60 WHITEHILL, Earl, 1941 WILEY, Mark, 1988-91, 1995-98 WILKS, Ted, 1960 WILLIAMS, Billy, 1990-91 WILLIS, Carl, 2003-09, 2018-20 WOLGAMOT, Earl, 1931-33 WYNN, Early, 1964-66 ZWILLING, Dutch, 1941

CLEVELAND FINISHES, 1901-2020

Year	Position	W	L	GB	Pct.	Manager	A.L. Champ	Attendance	Home	Road
1901	Seventh	54	82	29.0	.397	James R. McAleer	Chicago	131,380	28-39	26-43
1902	Fifth	69	67	14	.507	William R. Armour	Philadelphia	275,395	40-25	29-42
1903	Third	77	63	15	.550	William R. Armour	Boston	311,280	49-25	28-38
1904	Fourth	86	65	7.5	.570	William R. Armour	Boston	264,749	44-31	42-34
1905	Fifth	76	78	19	.494	Napoleon Lajoie	Philadelphia	316,306	41-36	35-42
1906	Third	89	64	5	.582	Napoleon Lajoie	Chicago	325,733	47-30	42-34
1907	Fourth	85	67	8	.559	Napoleon Lajoie	Detroit	382,046	46-31	39-36
1908	Second	90	64	.5	.584	Napoleon Lajoie	Detroit	422,242	51-26	39-38
1909	Sixth	71	82	27.5	.464	Lajoie - James McGuire	Detroit	354,627	39-37	32-45
1910	Fifth	71	81	32	.467	James McGuire	Philadelphia	293,456	39-36	32-45
1911	Third	80	73	22	.523	McGuire - Geo. Stovall	Philadelphia	406,296	46-30	34-43
1912	Fifth	75	78	30.5	.490	Harry Davis - J.L. Birmingham	Boston	336,844	41-35	34-43
1913	Third	86	66	9.5	.566	J.L. Birmingham	Philadelphia	541,000	45-32	41-34
1914	Eighth	51	102	48.5	.333	J.L. Birmingham	Philadelphia	185,997	32-47	19-55
1915	Seventh	57	95	44.5	.375	Birmingham - Lee Fohl	Boston	159,285	27-50	30-45
1916	Sixth	77	77	14	.500	Lee Fohl	Boston	492,106	44-33	33-44
1917	Third	88	66	12	.571	Lee Fohl	Chicago	477,298	44-34	44-32
1918	Second (a)		54	2.5	.575	Lee Fohl	Boston	#295,515	38-22	35-32
1919	Second	84	55	3.5	.604	Fohl - Tris Speaker	Chicago	538,135	44-25	40-30
1920	FIRST	98	56	(+ 2)	.636	Tris Speaker	CLEVELAND	912,832	51-27	47-29
1921	Second	94	60	4.5	.610	Tris Speaker	New York	748,705	51-26	43-34
1922	Fourth	78	76	16	.507	Tris Speaker	New York	528,145	44-35	34-41
1923	Third	82	71	16.5	.536	Tris Speaker	New York	558,856	42-36	40-35
1924	Sixth	67	86	24.5	.438	Tris Speaker	Washington	481,905	37-38	30-48
1925	Sixth	70	84	27.5	.455	Tris Speaker	Washington	419,005	37-39	33-45
1926	Second	88	66	3	.571	Tris Speaker	New York	627,426	49-31	39-35
1927	Sixth	66	87	43.5	.431	Jack McAllister	New York	373,138	35-42	31-45
1928	Seventh	62	92	39	.403	Roger Peckinpaugh	New York	375,907	28-49	34-43
1929	Third	81	71	24	.533	Roger Peckinpaugh	Philadelphia	536,210	44-32	37-39
1930	Fourth	81	73	21	.526	Roger Peckinpaugh	Philadelphia	528,657	44-33	37-40
1931	Fourth	78	76	30	.506	Roger Peckinpaugh	Philadelphia Philadelphia	483,027	45-31	33-45
1932	Fourth	87	65	19	.572	Roger Peckinpaugh	New York	468,953	43-33	44-32
1933	Fourth	75	76	23.5	.497	Peckinpaugh-W. Johnson	Washington	387,936	45-32	30-44
1934	Third	85	69	16	.552	Walter Johnson	Detroit	391,338	47-31	38-38
1935	Third	82	71	12	.536	Johnson - Steve O'Neill	Detroit	397,615	48-29	34-42
1936	Fifth	80	74	22.5	.519	Steve O'Neill	New York	500,391	49-30	31-44
1937	Fourth	83	71	19	.539	Steve O'Neill	New York	564,849	50-28	33-43
1938	Third	86	66	13	.566	Oscar Vitt	New York	652,006	46-30	40-36
1939	Third	87	67	20.5	.565	Oscar Vitt	New York	563,926	44-33	43-34
1940	Second	89	65	1	.578	Oscar Vitt	Detroit	902,576	51-30	38-35
1941	Fourth (b)	75	79	26	.487	Roger Peckinpaugh	New York	745,948	42-35	33-44
1942	Fourth	75	79	28	.487	Lou Boudreau	New York	459,447	39-39	36-40
1943	Third	82	71	15.5	.536	Lou Boudreau	New York	438,894	44-33	38-38
1944	Fifth (c)	72	82	17	.468	Lou Boudreau	St. Louis	475,292	39-38	33-44
1945	Fifth	73	72	11	.503	Lou Boudreau	Detroit	558,182	44-33	29-39
1946	Sixth	68	86	36	.442	Lou Boudreau	Boston	1,057,289	36-41	32-45
1947	Fourth	80	74	17	.519	Lou Boudreau	New York	1,521,978	38-39	42-35
1948	FIRST	97	58	(+1)	.626	Lou Boudreau	CLEVELAND	#2,620,627	48-30	49-28
1949	Third	89	65	8	.578	Lou Boudreau	New York	2,233,771	49-28	40-37
1950	Fourth	92	62	6	.597	Lou Boudreau	New York	1,727,464	49-28	43-34
1951	Second	93	61	5	.604	Al Lopez	New York	1,704,984	53-24	40-37
1952	Second	93	61	2	.604	Al Lopez	New York	1,444,607	49-28	44-33
1953	Second	92	62	8.5	.597	Al Lopez	New York	1,069,176	53-24	39-38
1954	FIRST	111	43	(+8)	.721	Al Lopez	CLEVELAND	1,335,472	53-24	39-38
1955	Second	93	61	` 3 ′	.604	Al Lopez	New York	1,221,780	49-28	44-33
1956	Second	88	66	9	.571	Al Lopez	New York	865,467	46-31	42-35
1957	Sixth	76	77	21.5	.497	Kerby Farrell	New York	722,256	40-37	36-40
1958	Fourth	77	76	14 .5	.503	Bobby Bragan - Joe Gordon	New York	663,805	42-34	35-42
1959	Second	89	65	5	.578	Joe Gordon	Chicago	1,497,976	43-34	46-31

BEST OWNERSHIP START

The Indians have never finished first in the first year of a new ownership. The Dolan ownership was only the second in club history to debut with a second place finish. Cleveland finished second in 1953 under the new ownership group with Myron H. "Mike" Wilson, Jr. as its president.

Year	Position	W	L	GB	Pct.	Manager	A.L. Champ	Attendance	Home	Road
1960	Fourth	76	78	21	.494	Gordon - Jimmie Dykes	New York	950,985	39-38	37-40
1961	Fifth	78	83	30.5	.484	Jimmie Dykes	New York	725,547	40-41	38-42
1962	Sixth	80	82	16	.494	Mel McGaha	New York	716,076	43-38	37-44
1963	Fifth (d)	79	83	25.5	.488	Birdie Tebbetts	New York	562,507	41-40	38-43
1964	Sixth (e)	79	83	20	.488	Birdie Tebbetts	New York	653,293	41-40	38-43
1965	Fifth	87	75	15	.537	Birdie Tebbetts	Minnesota	934,786	52-30	35-45
1966	Fifth	81	81	17	.500	Tebbetts - George Strickland	Baltimore	903,359	41-40	40-41
1967	Eighth	75	87	17 16.5	.463 .534	Joe Adcock	Boston	662,980	36-45	39-42 43-38
1968 1969*	Third	86 62	75 99	46.5	.385	Alvin Dark Alvin Dark	Detroit	857,994 619,970	43-37 33-48	43-36 29-51
	Sixth	76	86	32	.469		Baltimore			33-48
1970 1971	Fifth Sixth	60	102	32 43	.370	Alvin Dark	Baltimore Baltimore	729,752 591,361	43-38 29-52	33-46 31-50
1971	Fifth (g)	72	84	43 14	.462	Dark - John Lipon Ken Aspromonte	Oakland	626,354	43-34	29-50
1973	Sixth	71	91	26	.438	Ken Aspromonte	Oakland	615,107	34-47	37-44
1974	Fourth	77	85	14	.475	Ken Aspromonte	Oakland	1.114.262	40-41	37-44
1975	Fourth	79	80	15.5	.497	Frank Robinson	Boston	977,039	41-39	38-41
1976	Fourth	81	78	16	.509	Frank Robinson	New York	948,776	44-35	37-43
1977	Fifth	71	90	28.5	.441	Robinson - Jeff Torborg	New York	900,365	37-44	34-46
1978	Sixth	69	90	29	.434	Jeff Torborg	New York	800,584	42-36	27-54
1979	Sixth	81	80	22	.503	Torborg - Dave Garcia	Baltimore	1,011,644	47-34	34-46
1980	Sixth	79	81	23	.494	Dave Garcia	Kansas City	1,033,827	44-35	35-46
1981	Sixth (g)	52	51	7	.505	Dave Garcia	New York	661,395	25-29	27-22
1982	Sixth (f)	78	84	17	.481	Dave Garcia	Milwaukee	1,044,021	41-40	37-44
1983	Seventh	70	92	28	.432	Mike Ferraro - Pat Corrales	Baltimore	768,941	36-45	34-47
1984	Sixth	75	87	29.5	.463	Pat Corrales	Detroit	734,079	41-39	34-48
1985	Seventh	60	102	39.5	.370	Pat Corrales	Kansas City	655,181	38-43	22-59
1986	Fifth	84	78	11.5	.519	Pat Corrales	Boston	1,471,805	45-35	39-43
1987	Seventh	61	101	37	.377	Corrales - Doc Edwards	Minnesota	1,077,898	35-46	26-55
1988	Sixth	78	84	11	.481	Doc Edwards	Oakland	1,411,610	44-37	34-47
1989	Sixth	73	89	16	.451	Edwards - John Hart	Oakland	1,285,542	41-40	32-49
1990	Fourth	77	85	11 34	.475	John McNamara	Oakland	1,225,240	41-40	36-45
1991 1992	Seventh Fourth	57 76	105 86	34 20	.352 .469	McNamara - Mike Hargrove Mike Hargrove	Minnesota Toronto	1,051,863 1,224,274	30-52 41-40	27-53 35-46
1993	Sixth	76	86	19	.469	Mike Hargrove	Toronto	2,177,908	46-35	30-51
1994#	Second (g)		47	1	.584	Mike Hargrove	None	1,995,174	35-16	31-31
1995	FIRST (g)	100	44	(+30)(h)	.694	Mike Hargrove	CLEVELAND	2,842,745	54-18	46-26
1996	FIRST	99	62	(+14.5)	.615	Mike Hargrove	New York	3.318.174	51-29	48-33
1997	FIRST	86	75	(+6)	.534	Mike Hargrove	CLEVELAND	3,404,750	44-37	42-38
1998	FIRST	89	73	(+9)	.549	Mike Hargrove	New York	3,467,299	46-35	43-38
1999	FIRST	97	65	(+21.5)	.599	Mike Hargrove	New York	*#3,468,460	47-34	50-31
2000	Second	90	72	5	.556	Charlie Manuel	New York	#3,456,278	48-33	42-39
2001	FIRST	91	71	(+6)	.562	Charlie Manuel	New York	3,175,523	44-36	47-35
2002	Third	74	88	20.5	.457	Manuel - Joel Skinner	Anaheim	2,616,940	39-42	35-46
2003	Fourth	68	94	22	.420	Eric Wedge	New York	1,730,001	38-43	30-51
2004	Third	80	82	12	.494	Eric Wedge	Boston	1,814,401	44-37	36-45
2005	Second	93	69	6	.574	Eric Wedge	Chicago	2,013,763	43-38	50-31
2006 2007	Fourth FIRST	78 96	84 66	18 (+8)	.481 .593	Eric Wedge	Detroit Boston	1,997,995	44-37 51-29	34-47 45-37
2007	Third	81	81	7.5	.500	Eric Wedge Eric Wedge	Tampa Bay	2,275,916 2,169,722	45-36	36-45
2009	Fourth (i)	65	97	21.5	.401	Eric Wedge	New York	1,776,904	35-46	30-43
2010	Fourth	69	93	25	.426	Manny Acta	Texas	1,394,812	38-43	31-50
2011	Second	80	82	15	.494	Manny Acta	Texas	1,840,835	44-37	36-45
2012	Fourth	68	94	20	.420	Acta - Sandy Alomar	Detroit	1,603,596	37-44	31-50
2013	Second (j)	92	70	1 (+0.5)	.568	Terry Francona	Boston	1,572,926	51-30	41-40
2014	Third	85	77	5	.525	Terry Francona	Kansas City	1,437,393	48-33	37-44
2015	Third	81	80	13.5	.503	Terry Francona	Kansas City	1,388,905	39-41	42-39
2016	FIRST	94	67	(+8)	.584	Terry Francona	CLEVELAND	1,591,667	53-28	41-39
2017	FIRST	102	60	(+17)	.630	Terry Francona	Houston	2,048,138	49-32	53-28
2018	FIRST	91	71	(+13)	.562	Terry Francona	Boston	1,926,701	49-32	42-39
2019	Second	93	69	8	.574	Terry Francona	Houston	1,738,642	49-32	44-37
2020	Second (k)		25	1 540	.583	Terry Francona	Tampa Bay	n/a	18-12	17-13
TOTAL		1012	9062		04. F:61. 4	F. Civille Od. Coverable 7. Fischalle O		51	11/-4184 4	1395-4878

TOTALS 9512 9062 .512 FINISHES: First-13; Second-19; Third-19; Fourth-24; Fifth-15; Sixth-21; Seventh-7; Eighth-2

HIGHEST PERCENTAGE: .721 in 1954 (American League record). LOWEST PERCENTAGE: .333 in 1914.

- (a) Short season because of World War I. Two games forfeited on Labor Day, (b) Tied with Detroit for 4th,
- (c) Tied with Philadelphia for 5th, (d) Tied with Detroit for 5th, (e) Tied with Minnesota for 6th, (f) Tied with Toronto for 6th, (g) Shortened due to labor dispute, (h) Major League record, (i) Tied with Kansas City for 4th, (j) First AL WildCard
- (k) Tied with Chicago-AL; season shortened due to COVID-19 pandemic without fans

^{*}Two division play established (East and West), #Three division play established (East, Central and West)#Led League in Attendance

RETIRED NUMBERS

BOB FELLER



19 RETIRED 1957

- Played 18 seasons with club, 1936-56, after debuting at age of 17 in 1936. Elected to Hall of Fame in 1962.
- Club's all-time leader in shutouts (46), starts (484), IP (3,827), wins (266) and SO(2,581), recording a 3.25 ERA in 570 games.
- Franchise record 8 All-Star games (started the 1941 and 1946 contests). Won 20-or-more games 6 times.
- Led AL in SO 7 times (in 1946 won 26 games and struck out a club record 348 in 371.1 innings).
- 3 no-hitters. Lost three years of his career serving in the Navy during World War 2(1942-44), seeing limited action in 1945.

LOU BOUDREAU



RETIRED 1970

- Played 15 seasons, 1938-52, 13 with the Indians. Tribe player-manager from 1942-1950, led the Indians to their last World Championship in 1948. Elected to Hall of Fame in 1970.
- At 728-649, he remains the all-time winningest manager in Tribe history. Also managed in Boston from 1952-54, KC from 1955-57 and the Cubs in 1960.
- 7 All-Star games, 3 as a starter. In 1944, led the A.L. with a .327 average and led the league in doubles 3 times.
- Indians all-time top 10 in games, ABs, hits, runs, doubles, RBI and extra-base hits. Hit .355 with 106 RBI in 1948.

EARL AVERILL



RETIRED
1975

- Played 13 seasons, 1929-41, 11 of those with the Indians. Native of Snohomish, WA.
- Batted .331 as a rookie year and retired with a .318 lifetime average. 6 -time AL All-Star, starting 3 times.
- OF led AL with 232 hits and 15 triples in 1936. His 140 runs in 1931 are a club single-season record.
- All-time franchise leader in runs (1,154), triples (121), RBI (1,084), extra-base hits (724) & total bases (3,200).
- · Elected to Baseball Hall of Fame in 1975.

MEL HARDER



18 RETIRED 1990

- Played 20 seasons, 1928-47, the most by any player in Indians history.
- 223-186 record and a 3.80 ERA, appearing in club record 582 games (223 wins are second).
- 4-time AL All-Star (1934-37). Reached double figures in victories 14 times.
- Indians all-time top-10 in IP, shutouts, wins, strikeouts and games. Pitching coach, 1948-63 (36 years with club).

LARRY DOBY



14 RETIRED 1994

- Became first African American player in AL on July 3, 1947, spending 10 seasons with Cleveland over a 13-year MLB career.
- Helped lead the club to their last World Series title in 1948, hitting .318 in the WS. In 1950, he was recognized as the game's best CF by The Sporting News.
- Led the AL in HR(32) & RBI (126) in 1954 & was a 7-time AL All-Star, 1949-1955. Elected to Hall of Fame in 1998.
- Was a standout for the Newark Eagles of the Negro National League, AL's first African American manager in 1978 with CWS.

BOB LEMON



21RETIRED
1998

- Spent entire 15-year career with Cleveland, 1941-58.
 Converted to pitcher after 3-year stint in the Navy during WW2.
- Seven 20-win seasons are most in club history, ranking 3rd in career wins (207), IP (2850.0), starts (350) and SHO (31). Is fourth in club history in strikeouts (1277).
- Went 20-14 with a 2.82 ERA and led AL in complete games (20), shutouts (10) and innings pitched (293.2IP) in 1948 and went 2-0 in the World Series. Clubbed 37 career homers.
- Led AL in wins 3 times and innings, 4 times. 7-time AL All-Star, named The Sporting News Pitcher of the Year in 1948, 1950 & 1954. Managed for 8 seasons, led Yankees to the 1978 WS title. Elected to the Hall of Fame in 1976...

RETIRED NUMBERS

FRANK ROBINSON



20RETIRED 2017

- Managed the Indians from 1975-77, breaking the managerial color barrier when hired by Nick Mileti and Phil Seghi. He guided his clubs to a 186-189 record.
- Played for 5 teams from 1956-1976 and remains the only player to win league MVP honors in both the NL and AL (1961/1966). Won the 1966 Triple Crown, was a member of two WS title teams (BAL in 1966 and 1970).
- Amassed the 4th-most career home runs (586) at the time of his retirement (he is currently 10th all-time). The 14-time All-Star was elected to the Baseball Hall of Fame in 1982.
- · In addition to Cleveland, managed 16 total seasons.

JIM THOME



25 RETIRED 2018

- Spent 13 seasons with Cleveland, 1991-2002 & again in 2011. 5-time All-Star, appeared in 55 postseason games with club.
- Finished his career as club's all-time leader in career home runs (337) & walks (1008) & ranks 2nd in club history in career RBI (937) and third in on-base pct. (.414) and OPS (.980).
- Owns two of the top three single-season home run marks in the history of the club (club-record 52 in 2002; 49 in 2001).
- Retired following the 2012 season and currently ranks eighth in the history of MLB in career home runs (612) and seventh in walks (1747). Elected to Hall of Fame in 2018.

THE FANS



455 RETIRED 2001

- Commemorating a then Major League record 455 consecutive sellouts in Progressive Field, June 12, 1995-April 2, 2001.
- Sold out all 401 home dates over five straight campaigns, 1996-2000.
- Sellout streak ended on April 4, 2001 and the number 455 was retired on April 22, 2001.

JACKIE ROBINSON



42RETIRED
1997

- Broke the MLB color barrier on April 15, 1947 with the Brooklyn Dodgers. Inducted into the Hall of Fame in 1962.
- Was the 1947 NL Rookie of the Year and 1949 NL Most Valuable Player.
- Six-time NL All-Star from 1949-54 over 10-year career from 1947-56. Won the 1949 NL batting crown (.342).
- · Played in six World Series (title in 1955).

LONGEST TENURE WITH CLEVELAND

Player	Years of Service	Player	Years of Service	Player	Years of Service
Mel Harder Bob Feller Terry Turner Bob Lemon Willis Hudlin Jack Graney Jim Hegan	1928-47 (20) 1936-41, '45-56(18) 1904-18 (15) 1941-42, '46-58(15) 1926-40 (15) 1908, 1910-22(14) 1941-42, '46-57(14)	Lou Boudreau Steve O'Neill Steve Gromek Luke Sewell Charles Nagy Glenn Myatt Jim Thome	1938-50 (13) 1911-23 (13) 1941-53 (13) 1921-32, '39 (13) 1990-2002 (13) 1923-35 (13) 1991-2002, '11(13)	Player Sandy Alomar Earl Averill Carlos Carrasco Guy Morton Dale Mitchell Tris Speaker Sam McDowell	Years of Service 1990-2000 (11) 1929-39 (11) 2009-11, '13-20(11) 1914-24 (11) 1946-56 (11) 1916-26 (11) 1961-71 (11)
Charlie Jamiesor Nap Lajoie	1902-14 (13)	Ken Keltner Mike Garcia	1937-44, '46-49(12) 1948-59 (12)	George Uhle Omar Vizquel Joe Sewell	1919-28, '36 (11) 1994-2004(11) 1920-30 (11)

FELLER DEBUT

July 19, 2001 marked the 65th anniversary of Bob Feller's debut with the Indians on July 19, 1936. Bob took his big league bow in a relief appearance at Washington. The next month, Bob made his starting debut and recorded 15 strikeouts as Cleveland beat the St. Louis Browns 4-1 at League Park.

Indians All-Time Records vs. Opponents

OPPONENTS	WON	LOST	PCT.
Baltimore Orioles (1901-1902)	20	20	.500
Baltimore Orioles/Milwaukee (1901)/St. Louis ('02-'53)	1140	866	.568
Boston Red Sox	1046	987	.515
Chicago White Sox	1090	1099	.498
Detroit Tigers	1122	1128	.499
Houston Astros	38	28	.576
Kansas City Royals	387	347	.527
Los Angeles Angels of Anaheim	323	328	.496
Minnesota Twins/Washington Senators (1901-60)	1162	1022	.532
New York Yankees		1106	.441
Oakland A's/Philadelphia A's ('01-54)/KC A's('55-'67).	1035	918	.530
Seattle Mariners		183	.557
Tampa Bay Rays		68	.585
Texas Rangers/Washington Senators (1961-71)		346	.487
Toronto Blue Jays		210	.505
Arizona Diamondbacks	9	10	.474
Atlanta Braves		8	.467
Chicago Cubs		14	.462
Cincinnati Reds		51	.564
Colorado Rockies	12	13	.480
Los Angeles Dodgers		7	.417
Miami Marlins		11	.500
Seattle Pilots (1969)/Milwaukee Brewers (1970-2020)		208	.501
Washington Nationals (2005-20)/Montreal (1969-2004)		11	.421
New York Mets		13	.278
Philadelphia Phillies		11	.421
Pittsburgh Pirates		22	.511
St. Louis Cardinals		11	.621
San Diego Padres		6	.600
San Francisco Giants	********	10	.333
Totals	9512	9062	.512

INDIANS BEST AND WORST STARTS BEST STARTS AFTER 15 GAMES							
1966	14-1						
1925, 1930, 1935, 1938,1941, 1948, 1959, 1998, 2002, 2011	11-4						
BEST STARTS AFTER 20 GAMES							
1941, 1988 1966, 1999 1913, 1920, 1921, 1940, 1942, 1948, 1959, 1995	16-4 15-5						
	14-0						
WORST STARTS AFTER 15 GAMES	1_1/						
1969 1901, 1902, 1987	4-11						
WORST STARTS AFTER 20 GAMES	WORST STARTS AFTER 20 GAMES						
1969 1901 1902	3-17 4-16 5-15						

Cleveland Indians Managers

	MANAGER	YEARS	WON	LOST	PCT
	James R. McAleer (36)	1901	54	82	.397
2.	William R. Armour (32)	1902-1904	232	195	.543
3.	Napoleon Lajoie (30)	1905-1909	397	330	.546
4.	James McGuire (45)	1909-1911	91	117	.438
5.	George Stovall (33)	1911	74	62	.544
6.	Harry Davis (38)	1912	54	71	.432
7.	J. L. Birmingham (28)	1912-1915	170	191	.471
8.	Lee Fohl (38)	1915-1919	327	310	.513
9.	Tris Speaker (31)	1919-1926	617	520	.543
10.	Jack McCallister (48)	1927	66	87	.431
	Roger Peckinpaugh (37)	1928-1933 & 1941	490	481	.505
12.	Walter Johnson (45)	1933-1935	180	168	.517
13.	Steve O'Neill (44)	1935-1937	199	168	.542
14.	Oscar Vitt (48)	1938-1940	262	198	.570
	Lou Boudreau (24)	1942-1950	728	649	.529
	Al Lopez (42)	1951-1956	570	354	.617
17.	Kerby Farrell (43)	1957	76	77	.497
18.	Bobby Bragan (40)	1958	31	36	.463
	Joe Gordon (43)	1958-1960	184	151	.549
	Jimmie Dykes (63)	1960-1961	105	115	.477
	Mel McGaha (35)	1962	80	82	.494
	Birdie Tebbets (50)	1963-1966	311	298	.511
	George Strickland (40)	1966	15	24	.385
	Joe Adcock (39)	1967	75	87	.463
	Alvin Dark (46)	1968-1971	266	321	.453
	John Lipon (48)	1971	18	41	.305
	Ken Aspromonte (40)	1972-1974	220	260	.458
	Frank Robinson (39)	1975-1977	186	189	.496
	Jeff Torborg (35)	1977-1979	157	201	.439
	Dave Garcia (58)	1979-1982	247	244	.503
	Mike Ferraro (38)	1983	40	60	.400
	Pat Corrales (42)	1983-1987	280	355	.441
	Doc Edwards (50)	1987-1989	173	207	.455
	John Hart (41)	1989	8	11	.421
	John McNamara (57)	1990-1991	102	137	.427
	Mike Hargrove (41)	1991-1999	721	591	.550
	Charlie Manuel (56)	2000-2002	220	190	.537
	Joel Skinner (41)	2002	35	41	.461
	Eric Wedge (35)	2003-2009	561	573	.495
	Manny Acta (40)	2010-2012	214	266	.446
	Sandy Alomar Jr. (46)	2012	3	3	.500
42.	Terry Francona (53)	2013-2020	673	519	.565

(Age when took over Tribe)

TOP WINNING PCT.

- 1. Al Lopez, .617 (570-354)
- 2. Oscar Vitt, .570 (262-198)
- 3. Terry Francona, .565 (673-519)
- 4. Mike Hargrove, .550 (721-591)
- 5. Joe Gordon, .549 (184-151)
- 6. Nap Lajoie, .546 (397-330)

TOTAL WINS

- 1. Lou Boudreau (728-649)
- 2. Mike Hargrove (721-591)
- 3. Terry Francona (673-519)
- 4. Tris Speaker (617-520)
- 5. Al Lopez (570-354)
- 6. Eric Wedge (561-573)

Cleveland Indians Winning and Losing Streaks

(10 games or more)

Longest Overall Winning Streaks						
August 24-Sept. 14, 2017(A.L Record)						
June 17-July 1, 2016						
August 1-15, 1951 April 18-May 2, 1942						
July 8-21, 1922						
May 23-June 4, 1982 September 8-20, 1954 May 13-23, 1954 April 25-May 5, 1941						
September 19-29, 2013(ended season) August 17-27, 2008 April 3-13, 2002 April 28-May 9, 2001 June 11-20, 1994 April 26-May 7, 1986 July 23-31, 1979 April 11-28, 1966** June 13-22, 1965 May 30-June 8, 1961 May 25-June 4, 1931 September 12-21, 1919 September 14-24, 1917 August 30-Sept. 9, 1911						

Longest Home Winning Streaks

18 Games	May 13-June 19, 1994
16 Games	July 19-August 23, 1951
14 Games	April 13-May 10, 2011 August 18-September 10, 1995 May 13-30, 1954
13 Games	May 31-June 22, 1965 April 6-May 17, 1996 June 1-July 5, 2016
11 Games	August 4-30, 1902 April 23-May 5, 1941 August 6-19, 1954 July 21-August 21, 1955 July 11-August 1, 2013 Aug. 24-Sept. 14, 2017

M = 40 L = 40 4004

September 9-23, 1908 June 27-July 28, 1954 May 19-June 16, 2014 10 Games

Longest Road Winning Streaks

14 Games	Aug. 28-Sept. 21, 2017
12 Games	July 8-21, 1922
11 Games	April 17-May 16, 2001 Aug. 30-Sept. 23, 1938
10 Games	September 14-24, 1917 September 12-21, 1919 August 8-September 5, 2008 August 8-29, 2020

**Start of season

22 Games Aug. 24-Sept. 14, 2017 (Cleveland Indians)

21 Games Sept. 4-27, 1935 (Chicago Cubs)

20 Games Aug. 13-Sept. 4, 2002 (Oakland A's)

19 Games June 29-July 17, 1947 (NY Yankees) Aug. 2-23, 1906 (Chicago White Sox)

18 Games May 27-June 14, 1953 (NY Yankees) June 16-July 4, 1904 (NY Giants)

*Occurred over 27 games and included a 9.0-IP tie game on Sept. 18, 1916 vs. Pittsburgh (G2) that was re-played the next day. The tie came after winning 12 straight games.

Longest Overall Losing Streaks (club history)

12 Games May 7-21, 1931

11 Games July 27-August 7, 2012

September 13-24, 2009 September 2-16, 1928 September 10-22, 1909 May 5-17, 1901

10 Games June 28-July 9, 2008

June 17-27, 1979 May 30-June 10, 1973 April 16-27, 1969 July 27-August 7, 1905

Longest Home Losing Streaks

11 Games May 8-21, 1931

Longest Road Losing Streaks

15 Games August 30-October 4, 2009 (a) 12 Games July 14-August 4, 1963

June 21-July 12, 1991 May 24-June 10, 2013

11 Games September 10-22, 1909 August 11-24, 1916

10 Games July 19-August 5, 2012 June 22-July 18, 2008

(a) Lost a total of 16-straight games from August 30, 2009-April 5, 2010

Longest Overall Winning Streaks (MLB History) Sept. 7-30, 1916 (NY Giants)

Opening Day Line-Ups, 1901-2020

	3 ,		/			
■ 1901, April 24 Blues (2) at Chicago (8)	■ 1907, April 11 Naps (0) at Detroit (2)		■ 1913, April 11 Chicago (1) at Naps (3)		■ 1919, April 25 Indians (2) at Detroit (4)	
Ollie Pickering RF Jack McCarthy LF Frank Genins CF Candy LaChance 1B Bill Bradley 3B Erve Beck 2B Bill Hallman SS Bob Wood CA Bill Hoffer P	George Stovall Terry Turner Nap Lajoie Bunk Congalton Bill Bradley Joe Birmingham	CF 1B SS 2B RF 3B LF CA P	Doc Johnston Ray Chapman Ivy Olson Joe Jackson Nap Lajoie Joe Birmingham Jack Graney Grover Land Vean Gregg	1B SS 3B RF 2B CF LF CA P	Jack Graney Ray Chapman Tris Speaker Elmer Smith Larry Gardner Bill Wambsganss Doc Johnston Steve O'Neill Stan Coveleski	LF SS CF RF 3B 2B 1B CA P
■ 1902, April 23 Broncos (2) at St. Louis (5)	■ 1908, April 14 St. Louis (2) at Naps (1)		■ 1914, April 14 Naps (2) at Chicago (5)		■ 1920, April 14 St. Louis (0) at Indians (5))
Ollie Pickering CF Jack McCarthy F Erwin Harvey See Schreckengost 1B Frank Bonner 2B Bill Bradley 3B John Gochnaur SS Harry Bemis CA Earl Moore P	Nig Ćlarke Joe Birmingham	LF 3B 1B 2B SS CA CF RF	Doc Johnston Terry Turner Joe Jackson Nap Lajoie Jack Graney Ivy Olson Joe Birmingham Steve O'Neill Willie Mitchell	1B 3B RF 2B LF SS CF CA P	Jack Graney Ray Chapman Tris Speaker Elmer Smith Larry Gardner Bill Wambsganss Doc Johnston Steve O'Neill Stan Coveleski	LF SS CF RF 3B 2B 1B CA P
■ 1903, April 22 Naps (2) at Detroit (4)	■ 1909, April 14 Naps (4) at St. Louis (2)		■ 1915, April 14 Indians (5) at Detroit (1)		■ 1921, April 13 Indians (2) at St. Louis (4))
Harry Bay CF Bill Bradley 3B Nap Lajoie 2B Charlie Hickman 1B Elmer Flick RF Jack McCarthy LF John Gochnaur SK Harry Bemis CA Addie Joss P	George Stovall N Clarke Bris Lord	LF 3B SS 2B 1B CA CF RF	Nemo Leibold Terry Turner Ray Chapman Joe Jackson Jack Graney Walter Barbare Pete Shields Steve O'Neill Willie Mitchell	CF 2B SS RF LF 3B 1B CA P	Charlie Jamieson Doc Johnston Tris Speaker Elmer Smith Larry Gardner Joe Sewell Riggs Stephenson Steve O'Neill Stan Coveleski	LF 1B CF RF 3B SS 2B CA P
■ 1904, April 14 Naps (6) at Chicago (1)	■ 1910, April 14 Naps (9) at Detroit (7)		■ 1916, April 12 St. Louis (6) at Indians (1)	■ 1922, April 12 Detroit (4) at Indians (7)	
Elmer Flick RF Harry Bay CF Bill Bradley 3B Nap Lajoie 2B Charlie Hickman 1B Billy Lush LF Terry Turner SS Harry Bemis CA Bill Bernhard P	Nig Clarke	LF 3B 2B 1B RF CA CF SS	Jack Graney Ray Chapman Braggo Roth Tris Speaker Chick Gandil Terry Turner Joe Evans Steve O'Neill Willie Mitchell	LF SS RF CF 1B 2B 3B CA P	Joe Evans Bill Wambsganss Tris Speaker Stuffy McInnis Joe Sewell Larry Gardner Joe Wood Les Nunamaker Guy Morton	LF 2B CF 1B SS 3B RF CA P
■ 1905, April 15 Detroit (2) at Naps (6)	■ 1911, April 12 Naps (3) at St. Louis (12)		■ 1917, April 11 Indians (6) at Detroit (4)		■ 1923, April 18 Chicago (5) at Indians (6)	
Rube Vinson LF Harry Bay CF Jim Jackson RF Nap Lajoie 2B Bill Bradley 3B Terry Turner SS Charlie Carr 1B Harry Bemis CA Earl Moore P	Nap Lajoie Ted Easterly George Stovall	LF 3B CF 2B RF 1B CA SS P	Jack Graney Ray Chapman Tris Speaker Braggo Roth Bill Wambsganss Lou Guisto Terry Turner Steve O'Neill Stan Coveleski	LF SS CF RF 2B 1B 3B CA P	Charlie Jamieson Bill Wambsganss Tris Speaker Lou Guisto Homer Summa Joe Sewell Rube Lutzke Steve O'Neill Stan Coveleski	LF 2B CF 1B RF SS 3B CA P
■ 1906, April 17 Naps (3) at St. Louis (1)	■ 1912, April 11 Detroit (2) at Naps (3)		■ 1918, April 18 Detroit (2) at Indians (6)		■ 1924, April 15 Indians (3) at Detroit (4)	
Harry Bay CF Bill Bradley 3B Elmer Flick RF Nap Lajoie 2B Terry Turner SS Jim Jackson LF George Stovall 1B Fritz Buelow CA Otto Hess P	Ivy Olson Joe Jackson Nap Lajoie Buddy Ryan Eddie Hohnhorst Terry Turner	LF SS CF 2B RF 1B 3B CA P	Ed Miller Ray Chapman Tris Speaker Braggo Roth Bill Wambsganss Marty Kavanagh Terry Turner Steve O'Neill Stan Coveleski	RF SS CF LF 2B 1B 3B CA P	Charlie Jamieson Riggs Stephenson Tris Speaker Joe Sewell George Burns Homer Summa Rube Lutzke Glenn Myatt Joe Shaute	LF 2B CF SS 1B RF 3B CA P

■ 1925, April 14 Indians (21) at St. Louis	(14)	■ 1931, April 14 Chicago (4) at Indians (5)	■ 1937, April 20 Indians (3) at Detroit (4)		■ 1943, April 21 Detroit (0) at Indians (1)	
Charlie Jamieson Freddy Spurgeon Tris Speaker Joe Sewell Glenn Myatt Riggs Stephenson Ray Knode Chick Fewster Sherry Smith	LF 3B CF SS CA RF 1B 2B P	Johnny Burnett Lew Fonseca Earl Averill Johnny Hodapp Bibb Falk Bob Seeds Bill Hunnefield Luke Sewell Wes Ferrell	3B 1B CF 2B RF LF SS CA P	Lyn Lary Roy Hughes Earl Averill Hal Trosky Moose Solters Odell Hale Bruce Campbell Frankie Pytlak Mel Harder	SS 3B CF 1B LF 2B RF CA P	Lou Boudreau Hank Edwards Ken Keltner Jeff Heath Roy Cullenbine Otto Denning Buddy Rosar Ray Mack Jim Bagby	SS CF 3B LF RF 1B CA 2B P
■ 1926, April 13 Indians (2) at Detroit (1)		■ 1932, April 13 Indians (6) at Detroit (5)		■ 1938, April 19 St. Louis (6) at Indians (2))	■ 1944, April 19 Indians (1) at Chicago (3)	
Charlie Jamieson Freddy Spurgeon Tris Speaker Joe Sewell George Burns Homer Summa Rube Lutzke Luke Sewell George Uhle	LF 2B CF SS 1B RF 3B CA P	Dick Porter Johnny Hodapp Earl Averill Ed Morgan Joe Vosmik Willie Kamm Luke Sewell Ed Montague Wes Ferrell	RF 2B CF 1B LF 3B CA SS P	Lyn Lary Bruce Campbell Odell Hale Moose Solters Earl Averill Hal Trosky Ken Keltner Frankie Pytlak Johnny Allen	SS RF 2B LF CF 1B 3B CA P	Lou Boudreau Mike Rocco Roy Cullenbine Paul O'Dea Ken Keltner Pat Seerey Rusty Peters Jim McDonnell Al Smith	SS 1B RF LF 3B CF 2B CA P
■ 1927, April 12 Chicago (2) at Indians (3)	■ 1933, April 12 Indians (4) at Detroit (1)		■ 1939, April 21 Detroit (1) at Indians (5)		■ 1945, April 17 Chicago (5) at Indians (2))
Charlie Jamieson Freddy Spurgeon Homer Summa George Burns Joe Sewell Bernie Neis Luke Sewell Rube Lutzke George Uhle	LF 2B RF 1B SS CF CA 3B P	Dick Porter Bill Knickerbocker Earl Averill Bill Cissell Joe Vosmik Ed Morgan Willie Kamm Roy Spencer Clint Brown	RF SS CF 2B LF 1B 3B CA P	Skeeter Webb Ben Chapman Earl Averill Jeff Heath Hal Trosky Ken Keltner Frankie Pytlak Jim Shilling Bob Feller	SS CF RF LF 1B 3B CA 2B P	Mike Rocco Myril Hoag Eddie Carnett Lou Boudreau Pat Seerey Roy Cullenbine Al Cihocki Hank Ruszkowski Allie Reynolds	1B CF RF SS LF 3B 2B CA P
■ 1928, April 11 Indians (8) at Chicago (2)	■ 1934, April 17 St. Louis (2) at Indians (5	j)	■ 1940, April 16 Indians (1) at Chicago (0)		■ 1946, April 16 Indians (1) at Chicago (0)	
Charlie Jamieson Lew Fonseca Ed Morgan Joe Sewell George Burns Homer Summa Johnny Hodapp Luke Sewell	LF 2B CF SS 1B RF 3B	Sam Rice Frankie Pytlak Earl Averill Joe Vosmik Hal Trosky Willie Kamm Eddie Moore	RF CA CF LF 1B 3B	Lou Boudreau Roy Weatherly Ben Chapman Hal Trosky Jeff Heath Ken Keltner	SS CF RF 1B LF 3B	George Case Bob Lemon Hank Edwards Les Fleming Ken Keltner Lou Boudreau Frankie Hayes	LF CF RF 1B 3B
George Uhle	CA P	Bill Knickerbocker Oral Hildebrand	2B SS P	Rollie Hemsley Ray Mack Bob Feller	CA 2B P	Ray Mack Bob Feller	SS CA 2B P
■ 1929, April 16 Detroit (4) at Indians (5)		Bill Knickerbocker	SS P	Rollie Hemsley Ray Mack	2B P	Ray Mack	CA 2B P
■ 1929, April 16		Bill Knickerbocker Oral Hildebrand 1935, April 16	SS P	Rollie Hemsley Ray Mack Bob Feller 1941, April 15	2B P	Ray Mack Bob Feller 1947, April 15	CA 2B P
■ 1929, April 16 Detroit (4) at Indians (5) Jackie Tavener Carl Lind Earl Averill Joe Sewell Dick Porter Lew Fonseca Charlie Jamieson Luke Sewell	SS 2B CF 3B RF 1B LF CA P	Bill Knickerbocker Oral Hildebrand ■ 1935, April 16 Indians (2) at St. Louis (1 Roy Hughes Joe Vosmik Earl Averill Hal Trosky Odell Hale Bruce Campbell Boze Berger Glenn Myatt	SS P SS LF CF 1B 3B RF 2B CA	Rollie Hemsley Ray Mack Bob Feller ■ 1941, April 15 Chicago (4) at Indians (3) Roy Weatherly Ken Keltner Lou Boudreau Hal Trosky Gee Walker Jeff Heath Ray Mack Rollie Hemsley	2B P CF 3B SS 1B LF RF 2B CA	Ray Mack Bob Feller ■ 1947, April 15 Chicago (2) at Indians (0) Hal Peck Dale Mitchell Lou Boudreau Eddie Robinson Joe Gordon Pat Seerey Ken Keltner Jim Hegan	CA 2B P RF CF SS 1B 2B LF 3B CA P

■ 1949, April 19 Indians (1) at St. Louis (5)	■ 1955, April 12 Chicago (1) at Indians (5)	■ 1961, April 11 Indians (9) at Detroit (5)	■ 1967, April 11 Indians (3) at Kansas City (4)
Dale Mitchell LF Larry Doby CF Lou Boudreau SS Joe Gordon 2B Mickey Vernon 1B Ken Keltner 3B Bob Kennedy RF Jim Hegan CA Bob Feller P	Al Smith R Bobby Avila 2 Larry Doby C Al Rosen 3 Ralph Kiner L Vic Wertz 1! George Strickland Jim Hegan Bob Lemon F	3 Tito Francona L Jimmy Piersall C 3 Willie Kirkland R F Woody Held S 3 Vic Power 1 S Bubba Phillips 3 A Johnny Romano C	Max Alvis 3B Leon Wagner LF FFed Whitfield 1B Chuck Hinton RF Gus Gil 2B Duke Sims CA A Larry Brown SS
■ 1950, April 18 Detroit (7) at Indians (6)	■ 1956, April 17 Indians (1) at Chicago (2)	■ 1962, April 10 Indians (4) at Boston (0)	■ 1968, April 10 Indians (9) at Chicago (0)
Dale Mitchell LF Larry Doby CF Mickey Vernon 1B Luke Easter RF Joe Gordon 2B Lou Boudreau SS Al Rosen 3B Jim Hegan CA Bob Lemon P	Gene Woodling L Bobby Avila 2 Al Smith R Al Rosen 3 Vic Wertz 1 Jim Busby C Chico Carrasquel S Jim Hegan C Bob Lemon F	3	B Vern Fuller 2B Jose Cardenal CF Duke Sims CA A Tony Horton 1B S Vic Davaililo RF B Max Alvis 3B B Larry Brown SS
■ 1951, April 17 Indians (2) at Detroit (1)	■ 1957, April 16 Chicago (3) at Indians (2)	■ 1963, April 9 Indians (5) at Minnesota (4)	■ 1969, April 8 Indians (2) at Detroit (6)
Dale Mitchell LF Bobby Avila 2B Luke Easter 1B AI Rosen 3B Larry Doby CF Bob Kennedy RF Ray Boone SS Jim Hegan CA Bob Lemon P	Al Smith C Bobby Avila 3 Vic Wertz R Rocky Colavito R Roger Maris L Chico Carrasquel S Jim Hegan 2 George Strickland 2 Herb Score F	3 Tony Martinez S 3 Tito Francona L F Fred Whitfield 11 F Johnny Romano C S Ellis Burton R A Max Alvis 3 B Woodie Held 22	S Larry Brown SS Richie Scheinblum RF B Tony Horton 1B A Jimmie Hall LF Joe Azcue CA Zoilo Versalles 3B Vern Fuller 2B
■ 1952, April 15 Indians (3) at Chicago (2)	■ 1958, April 15 Kansas City (5) at Indians (0)	■ 1964, April 14 Minnesota (7) at Indians (6)	■ 1970, April 7 Baltimore (8) at Indians (2)
Harry Simpson RF Bobby Avila 2B Larry Doby CF Luke Easter 1B Al Rosen 3B Jim Fridley LF Ray Boone SS Jim Hegan CA Early Wynn P	Chico Carrasquel S Roger Maris R Minnie Minoso L Larry Doby C Mickey Vernon 1I Russ Nixon C Fred Hatfield 3 Billy Moran 2 Herb Score F	F Vic Davalillo C F Leon Wagner L F Max Alvis 3 B Fred Whitfield 1 A Tito Francona R B Johnny Romano C B Woody Held 22	F Ted Uhlaender CF Roy Foster LF B Tony Horton 1B B Ray Fosse CA F Jack Heidemann SS A Graig Nettles 3B B Eddie Leon 2B
■ 1953, April 14 Chicago (0) at Indians (6)	■ 1959, April 10 Indians (6) at Kansas City (4)	■ 1965, April 13 Indians (7) at California (1)	■ 1971, April 6 Indians (2) at Detroit (8)
Ray Boone SS Bobby Avila 2B Larry Doby CF Luke Easter 1B AI Rosen 3B Dale Mitchell LF Harry Simpson RF Jim Hegan CA Bob Lemon P	Jimmy Piersall C Billy Martin 2 Minnie Minoso L Rocky Colavito R Russ Nixon C Vic Power 1 Woody Held 3 George Strickland S Gary Bell F	Chuck Hinton	B Graig Nettles 3B F Roy Foster LF F Ray Fosse CA B Ken Harrelson 1B F Eddie Leon 2B B Ted Ford RF B Buddy Bradford CF
■ 1954, April 13 Indians (8) at Chicago (2)	■ 1960, April 19 Detroit (4) at Indians (2)	■ 1966, April 11 Indians (5) at Washington (2)	■ 1972, April 15 Milwaukee (5) at Indians (1)
Bobby Avila 2B Dave Philley RF Bill Glynn 1B AI Rosen 3B Larry Doby CF Wally Westlake LF George Strickland SS Jim Hegan CA Early Wynn P	John Temple 2 Harvey Kuenn C Walter Bond R Tito Francona L Russ Nixon C Vic Power 11 Woody Held S Bubba Phillips 3 Gary Bell F	F Max Alvis 3 Leon Wagner L F Rocky Colavito R A Chuck Hinton 1 B Pedro Gonzalez 2 S Larry Brown S Del Crandall C	B Eddie Leon 2B F Alex Johnson LF F Graig Nettles 3B B Chris Chambliss 1B B Ray Fosse CA B Buddy Bell RF A Frank Duffy SS

■ 1973, April 7 Detroit (1) at Indians (2)		■ 1979, April 5 Boston (7) at Indians (1)		■ 1985, April 8 Indians (4) at Detroit (5)		■ 1991, April 8 Indians (2) at Kansas City	v (4)
Rosendo Torres George Hendrick Chris Chambliss John Ellis Charlie Spikes Dave Duncan Buddy Bell Jack Brohamer Leo Cardenas Gaylord Perry	RF CF 1B DH LF CA 3B 2B SS P	Toby Harrah Jim Norris Bobby Bonds Andre Thornton Gary Alexander Ted Cox Duane Kuiper Tom Veryzer Horace Speed Rick Wise	3B DH RF 1B CA LF 2B SS CF P	Brett Butler Julio Franco Mel Hall Joe Carter Pat Tabler Brook Jacoby George Vukovich Chris Bando Tony Bernazard Bert Blyleven	CF SS LF DH 1B 3B RF CA 2B P	Alex Cole Jerry Browne Chris James Albert Belle Sandy Alomar Brook Jacoby Carlos Baerga Felix Fermin Mitch Webster Greg Swindell	CF 2B DH LF CA 1B 3B SS RF P
■ 1974, April 6 Indians (1) at New York (6)	■ 1980, April 11 Indians (2) at California	(10)	■ 1986, April 7 Indians (6) at Baltimore (4)	■ 1992, April 6 Indians (0) at Baltimore (2)
John Lowenstein Oscar Gamble George Hendrick John Ellis Charlie Spikes Chris Chambliss Buddy Bell Frank Duffy Angel Hermoso Gaylord Perry	LF DH CF CA RF 1B 3B SS 2B P	Rick Manning Toby Harrah Mike Hargrove Gary Alexander Jorge Orta Ron Hassey Joe Charboneau Duane Kuiper Tom Veryzer Dan Spillner	CF 3B 1B DH RF CA LF 2B SS P	Brett Butler Joe Carter Julio Franco Andre Thornton Brook Jacoby Pat Tabler Tony Bernazard Mel Hall Andy Allanson Ken Schrom	CF RF SS DH 3B 1B 2B LF CA P	Kenny Lofton Glenallen Hill Carlos Baerga Albert Belle Paul Sorrento Mark Whiten Sandy Alomar Brook Jacoby Mark Lewis Charles Nagy	CF DH 2B LF 1B RF CA 3B SS P
■ 1975, April 8 New York (3) at Indians (5)	■ 1981, April 11 Milwaukee (5) at Indians	; (3)	■ 1987, April 6 Indians (3) at Toronto (7)		■ 1993, April 5 New York (9) at Indians (1)
Oscar Gamble Frank Robinson George Hendrick Charlie Spikes Boog Powell John Ellis Buddy Bell Jack Brohamer Ed Crosby Gaylord Perry	LF DH CF RF 1B CA 3B 2B SS P	Miguel Dilone Rick Manning Mike Hargrove Joe Charboneau Toby Harrah Jorge Orta Bo Diaz Alan Bannister Tom Veryzer Bert Blyleven	DH CF 1B LF 3B RF CA 2B SS P	Tony Bernazard Brett Butler Julio Franco Joe Carter Andre Thornton Brook Jacoby Pat Tabler Cory Snyder Chris Bando Tom Candiotti	2B CF SS LF DH 3B 1B RF CA P	Kenny Lofton Felix Fermin Carlos Baerga Albert Belle Paul Sorrento Reggie Jefferson Carlos Martinez Glenallen Hill Sandy Alomar Charles Nagy	CF SS 2B LF 1B DH 3B RF CA P
■ 1976, April 10 Detroit (3) at Indians (1)		■ 1982, April 10 Texas (8) at Indians (3)		■ 1988, April 4 Indians (3) at Texas (4)		■ 1994, April 4 Seattle (3) at Indians (4)	
Rick Manning Duane Kuiper Buddy Bell Boog Powell George Hendrick Rico Carty Charlie Spikes Alan Ashby Frank Duffy Dennis Eckersley	CF 2B 3B 1B RF DH LF CA SS P	Miguel Dilone Toby Harrah Mike Hargrove Andre Thornton Bake McBride Ron Hassey Rick Manning Jack Perconte Jerry Dybzinski Rick Waits	LF 3B 1B DH RF CA CF 2B SS P	Julio Franco Willie Upshaw Pat Tabler Joe Carter Mel Hall Brook Jacoby Cory Snyder Jay Bell Andy Allanson Greg Swindell	2B 1B DH CF LF 3B RF SS CA P	Kenny Lofton Omar Vizquel Carlos Baerga Albert Belle Eddie Murray Candy Maldonado Sandy Alomar Manny Ramírez Mark Lewis Dennis Martinez	CF SS 2B LF 1B DH CA RF 3B P
■ 1977, April 7 Indians (5) at Boston (4)		■ 1983, April 4 Indians (8) at Oakland (5	5)	■ 1989, April 3 Milwaukee (1) at Indians	(2)	■ 1995, April 27 Indians (11) at Texas (6)	
Rick Manning Duane Kuiper Jim Norris Rico Carty Andre Thornton Bill Melton Buddy Bell Ray Fosse Frank Duffy Dennis Eckersley	CF 2B RF DH 1B 3B LF CA SS P	Mike Hargrove Toby Harrah Bake McBride Andre Thornton George Vukovich Manny Trillo Rick Manning Ron Hassey Julio Franco Rick Sutcliffe	1B 3B RF DH LF 2B CF CA SS P	Oddibe McDowell Jerry Browne Joe Carter Pete O'Brien Cory Snyder Dave Clark Brook Jacoby Andy Allanson Felix Fermin Greg Swindell	LF 2B CF 1B RF DH 3B CA SS P	Kenny Lofton Omar Vizquel Carlos Baerga Albert Belle Eddie Murray Jim Thome Manny Ramírez Paul Sorrento Tony Pena Dennis Martinez	CF SS 2B LF DH 3B RF 1B CA P
■ 1978, April 8 Kansas City (5) at Indians	 s (8)	■ 1984, April 3 Indians (9) at Texas (1)		■ 1990, April 12 Indians (4) at New York (6)	■ 1996, April 2 New York (7) at Indians (1)
Paul Dade Duane Kuiper Johnny Grubb Andre Thornton Willie Horton Larvell Blanks Buddy Bell Rick Manning Ron Pruitt Wayne Garland	RF 2B LF 1B DH SS 3B CF CA P	Brett Butler Tony Bernazard Julio Franco Andre Thornton Pat Tabler Brook Jacoby Ron Hassey George Vukovich Otis Nixon Rick Sutcliffe	CF 2B SS DH 1B 3B CA RF LF P	Mitch Webster Jerry Browne Candy Maldonado Cory Snyder Keith Hernandez Chris James Brook Jacoby Sandy Alomar Rafael Santana Bud Black	CF 2B LF RF 1B DH 3B CA SS P	Kenny Lofton Omar Vizquel Carlos Baerga Albert Belle Eddie Murray Julio Franco Manny Ramírez Sandy Alomar Scott Leius Dennis Martinez	CF SS 2B LF DH 1B RF CA 3B P

_	■ 2003, March 31 Indians (5) at Baltimore (6))	■ 2009, April 6 Indians (1) at Texas (9)		■ 2015, April 6 Indians (0) at Houston (2)
S B B F F B H A	Milton Bradley Omar Vizquel Matt Lawton Ellis Burks Karim García Travis Hafner Casey Blake Josh Bard Brandon Phillips CC Sabathia	CF SS LF DH RF 1B 3B CA 2B P	Grady Sizemore Mark DeRosa Victor Martinez Travis Hafner Jhonny Peralta Shin-Soo Choo Kelly Shoppach Ben Francisco Asdrúbal Cabrera Cliff Lee	CF 3B 1B DH SS RF CA LF 2B P	Michael Bourn Jason Kipnis Michael Brantley Carlos Santana Yan Gomes Brandon Moss Ryan Raburn Lonnie Chisenhall José Ramírez Corey Kluber	CF 2B LF 1B CA RF DH 3B SS P
	■ 2004, April 5 Indians (4) at Minnesota (7	")	■ 2010, April 5 Indians (0) at White Sox	(6)	■ 2016, April 5 Boston (6) at Indians (2)	
SHEF FBABB	Matt Lawton Omar Vizquel Jody Gerut Ben Broussard Casey Blake Victor Martínez Travis Hafner Ron Belliard Coco Crisp CC Sabathia	LF SS RF 1B 3B CA DH 2B CF P	Asdrúbal Cabrera Grady Sizemore Shin-Soo Choo Travis Hafner Jhonny Peralta Matt LaPorta Mark Grudzielanek Lou Marson Michael Brantley Jake Westbrook	SS CF RF DH 3B 1B 2B CA LF P	Rajai Davis Jason Kipnis Francisco Lindor Mike Napoli Carlos Santana Yan Gomes Marlon Byrd Juan Uribe Collin Cowgill Corey Kluber	CF 2B SS 1B DH CA LF 3B R
_	■ 2005, April 4 Indians (0) at Chicago (1)		■ 2011, April 1 Chicago (15) at Indians (10)	■ 2017, April 3 Indians (8) at Texas (5)	
S B B F F B H A	Coco Crisp Ronnie Belliard Travis Hafner Victor Martinez Aaron Boone Casey Blake Ben Broussard José Hernandez Jhonny Peralta Jake Westbrook	CF 2B DH CA 3B RF 1B LF SS P	Michael Brantley Asdrúbal Cabrera Shin-Soo Choo Carlos Santana Travis Hafner Orlando Cabrera Austin Kearns Matt LaPorta Jack Hannahan	CF SS RF CA DH 2B LF 1B 3B	Carlos Santana Francisco Lindor Michael Brantley Edwin Encarnacion José Ramírez Yan Gomes Tyler Naquin Yandy Díaz Abraham Almonte Corey Kluber	DH SS LF 1B 2B C CF 3B RF P
	■ 2006, April 12 Indians (4) at Chicago (10	0)	■ 2012, April 5 (16.0IP Toronto (7) at Indians (4))	■ 2018, March 29 Indians (1) at Seattle (2)	
S B F B H F B A	Grady Sizemore Jason Michaels Jhonny Peralta Travis Hafner Victor Martinez Eduardo Pérez Ronnie Belliard Aaron Boone Casey Blake CC Sabathia	CF LF SS DH CA 1B 2B 3B RF P	Michael Brantley Asdrubal Cabrera Shin-Soo Choo Carlos Santana Travis Hafner Shelley Duncan Casey Kotchman Jason Kipnis Jack Hannahan Justin Masterson	CF SS RF CA DH LF 1B 2B 3B P	Francisco Lindor Jason Kipnis José Ramírez Yonder Alonso Edwin Encarnacion Lonnie Chisenhall Yan Gomes Tyler Naquin Bradley Zimmer Corey Kluber	SS 2B 3B 1B DH RF C LF CF P
	■ 2007, April 2 Indians (12) at Chicago (5	5)	■ 2013, April 2 Indians (4) at Toronto (1))	■ 2019, March 28 Indians (0) at Minnesota	(2)
S B F F B H B A	Grady Sizemore Trot Nixon Travis Hafner Victor Martinez Casey Blake David Dellucci Jhonny Peralta Josh Barfield Andy Marte CC Sabathia	CF RF DH CA 1B LF SS 2B 3B P	Michael Bourn Asdrúbal Cabrera Jason Kipnis Nick Swisher Michael Brantley Carlos Santana Mark Reynolds Lonnie Chisenhall Drew Stubbs Justin Masterson	CF SS 2B 1B LF CA DH 3B RF P	Leonys Martin José Ramírez Tyler Naquin Carlos Santana Hanley Ramírez Jake Bauers Roberto Pérez Brad Miller Eric Stamets Corey Kluber	CF 3B RF 1B DH LF C 2B SS P
	■ 2008, March 31 Chicago (8) at Indians (10	D)	■ 2014, March 31 Indians (2) at Oakland (0))	■ 2020, July 24 Indians (2) vs. Kansas Ci	ity (0)
SHBBBF.F	Grady Sizemore Jason Michaels Travis Hafner Victor Martinez Jhonny Peralta Ryan Garko Asdrúbal Cabrera Franklin Gutierrez Casey Blake CC Sabathia	CF LF DH CA SS 1B 2B RF 3B	Nyjer Morgan Nlok Swisher Jason Kipnis Carlos Santana Michael Brantley Ryan Raburn Asdrúbal Cabrera David Murphy Yan Gomes	CF 1B 2B 3B LF DH SS RF CA	Cesar Hernandez José Ramírez Francisco Lindor Carlos Santana Franmil Reyes Jordan Luplow Domingo Santana Roberto Pérez Oscar Mercado	2B 3B SS 1B DH LF RF C CF
	FSSBBFFBBAP FSSBFBBABP FSSBBFFBBAP FSSBBFFBBAP FSSBFFBBBAP FSSBBBBBFFA	Indians (5) at Baltimore (6) Milton Bradley Omar Vizquel Matt Lawton BB Hils Burks Arim García Travis Hafner Casey Blake DH Josh Bard DA Brandon Phillips CC Sabathia 2004, April 5 Indians (4) at Minnesota (7) Matt Lawton Omar Vizquel Jody Gerut Ben Broussard Casey Blake Victor Martínez Arravis Hafner Ron Belliard Coco Crisp CC Sabathia 2005, April 4 Indians (0) at Chicago (1) Cravis Hafner BB Ronussard Coco Crisp CC Sabathia 2005, April 4 Indians (0) at Chicago (1) Cravis Hafner BB Aron Boone Casey Blake Ben Broussard José Hernandez José José Hernandez José Hernandez José José Hernandez José Jos	Indians (5) at Baltimore (6) CF Omar Vizquel Milton Bradley Matt Lawton F Karim Garcia FF Travis Hafner BB Casey Blake CA Brandon Phillips CC Sabathia P 2004, April 5 Indians (4) at Minnesota (7) CF Omar Vizquel SS OH Josh Bard CA Brandon Phillips CC Sabathia P 2004, April 5 Indians (4) at Minnesota (7) CF Omar Vizquel SS OH Josh Bard CA Brandon Phillips CC Sabathia P 2005, April 4 Indians (0) at Chicago (1) CF CC Sabathia P 2005, April 4 Indians (0) at Chicago (1) CF CC Sabathia P 2005, April 4 Indians (0) at Chicago (1) CF CC Sabathia P 2006, April 12 Indians (4) at Chicago (10) CF Grady Sizemore CA Arron Boone SB F Casey Blake BB Broussard Indians (4) at Chicago (10) CF CC Sabathia P 2006, April 12 Indians (4) at Chicago (10) CF Grady Sizemore CF Jason Michaels LF Jhonny Peralta SS P Jake Westbrook P 2006, April 2 Indians (12) at Chicago (5) CF Grady Sizemore CF Jason Michaels LF Anonie Belliard CA Eduardo Pérez Indians (12) at Chicago (5) CF Grady Sizemore CF Jason Michaels LF Ronnie Belliard CA Casey Blake RF CC Sabathia P 2007, April 2 Indians (12) at Chicago (5) CF Grady Sizemore CF Jason Michaels LF Ronnie Belliard CA Casey Blake RF CC Sabathia P 2007, April 2 Indians (12) at Chicago (5) CF Grady Sizemore CF Jason Michaels LF Ronnie Belliard CA Casey Blake RF CC Sabathia P 2007, April 2 Indians (12) at Chicago (5) CF Grady Sizemore CF Jason Michaels LF Ronnie Belliard CA Casey Blake RF CC Sabathia P 2008, March 31 Chicago (8) at Indians (10) RF Travis Hafner DH Victor Martinez CA CAsey Blake RF CC Sabathia P 2008, March 31 Chicago (8) at Indians (10) RF Travis Hafner CH CF Jason Michaels LF Travis Hafner CH CF Jason Michaels LF Travis Hafner CH CA Casey Blake RF CC Sabathia P 2007, April 2 Indians (12) at Chicago (5) CF Grady Sizemore CF Jason Michaels LF Travis Hafner CH CF Jason Michaels LF Travis Hafner CH CF Jason Michaels LF Travis Hafner CH CF Jason Michaels LF Travis Haf	Indians (5) at Baltimore (6) Fig. Milton Bradley Fig. Omar Vizquel Fig. Bills Burks Bills Matt Lawton Fig. Fig. Travis Hafner Fig. Travis Hafner Fig. Travis Hafner Fig. Casey Blake Bills Josh Bard CA A Brandon Phillips Fig. Casey Blake Bills Josh Bard CA A Brandon Phillips Fig. Casey Blake Bills Josh Bard CA A Brandon Phillips Fig. Casey Blake Bills Josh Bard CA A Brandon Phillips Fig. Casey Blake Bills Josh Bard CA CA CA CA CA CA CA CA CA C	Indians (5) at Baltimore (6) Milton Bradley CF CSS Omar Vizquel SS DE BIB Burks DH LF Karim Garcia RF Travis Hafner BR RE Casey Blake SB CC Sabathia P ### 2004, April 5 Indians (4) at Minnesota (7) Indians (5) at David Mark SS Omar Vizquel	Indians (f) at Baltimore (6) Indians (f) at Rexas (9) Indians (f) at Houston (2) Indians (f) at Michael Bourn Jason Kipnis Jason Kipn

AWARDS

Most Valuable Player Award (BBWAA, 1931-2020)*

George Burns, 1926*	216 H, 64 2B, 115 RBI, .358 avg
Lou Boudreau, 1948	116 R, 106 RBI, .355 avg, 9 SO
Al Rosen, 1953	. 115 R, 43 HR, 145 RBI, .336 avg

^{*} Known as "League Award", 1922-28

Manager of the Year Award (BBWAA, 1983-2020)

Eric Wedge, 2007	96-66 record
Terry Francona, 2013	92-70, AL WC
Terry Francona, 2016	94-67 record

CY Young Award (BBWAA, 1956-2020)

Gaylord Perry, 1972	24 W, 1.92 ERA, 342.IP
CC Sabathia, 2007	
Cliff Lee, 2008	22-3, 2.54 ERA, 223.1IP
Corey Kluber, 2014	
Corey Kluber, 2017	18-4, 2.25 ERA, 265 SO
Shane Bieber, 2020	8-1. 1.63 ERA. 122 SO

Rookie of the Year Award (BBWAA, 1947-2020)

Herb Score, P 1955	2.85 ERA, 245 SO, 16 W
Chris Chambliss, 1B 1971 114	H, .275 AVG, .749 OPS
Joe Charboneau, OF 1980	23 HR, 87 RBI, .846 OPS
Sandy Alomar. C 1990	.290 AVG. 9 HR. 66 RBI

Rawlings Gold Glove Winners (1957-2020)

		9			(/	
1958	Vic Power	1B	1994	Kenny Lofton	OF	2000	Omar Vizquel	SS
1959	Vic Power	1B	1994	Omar Vizquel	SS	2000	Travis Fryman	3B
1959	Minnie Minoso	OF	1995	Kenny Lofton	OF	2001	Roberto Alomar	2B
1960	Vic Power	1B	1995	Omar Vizquel	SS	2001	Omar Vizquel	SS
1961	Vic Power	1B	1996	Kenny Lofton	OF	2007	Grady Sizemore	OF
1961	Jimmy Piersall	OF	1996	Omar Vizquel	SS	2008	Grady Sizemore	OF
1964	Vic Davalillo	OF	1997	Omar Vizquel	SS	2016	Francisco Lindor	SS
1970	Ray Fosse	С	1997	Matt Williams	3B	2019	Francisco Lindor	SS
1971	Ray Fosse	С	1998	Omar Vizquel	SS	2019	Roberto Pérez	С
1976	Rick Manning	OF	1999	Roberto Alomar	2B	2020	Cesar Hernandez	2B
1990	Sandy Alomar	С	1999	Omar Vizquel	SS	2020	Roberto Pérez	С
1993	Kenny Lofton	OF	2000	Roberto Alomar	2B	2020	Team Award	AL

Sporting News/Hillerich and Bradsby Silver Slugger Winners (1980-2020)

1984	Andre Thornton	DH	1997	Matt Williams	3B	2014	Michael Brantley	OF
1988	Julio Franco	2B	1997	David Justice	OF	2014	Yan Gomes	С
1993	Albert Belle	OF	1999	Roberto Alomar	2B	2017	José Ramírez	3B
1993	Carlos Baerga	2B	1999	Manny Ramírez	OF	2017	Francisco Lindor	SS
1994	Carlos Baerga	2B	2000	Roberto Alomar	2B	2018	José Ramírez	3B
1994	Albert Belle	OF	2000	Manny Ramírez	OF	2018	Francisco Lindor	SS
1995	Albert Belle	OF	2001	Juan González	OF	2019	Carlos Santana	1B
1995	Manny Ramírez	OF	#2004	Victor Martínez	С	2020	José Ramírez	3B
1996	Albert Belle	OF	2008	Grady Sizemore	OF			
1996	Jim Thome	3B	2011	Asdrúbal Cabrera	SS			

Shared award with Detroit's Ivan Rodriguez

AMERICAN LEAGUE HANK AARON AWARD WINNER (MLB, 1999-2019)

Manny Ramírez, 1999

Comeback Player of the Year Award (MLB, 2005-2020)

Cliff Lee, P, 2008 Carlos Carrasco, P, 2019 Roberto Clemente Award (MLB, 1971-2020)

Andre Thornton, 1979 Jim Thome, 2002 Carlos Carrasco, 2019

The Sporting News Awards

ine Sporting	News Awards
MLB Player of the Year (1936-2020)	A.L. Player of the Year (1944-2020)
Johnny Allen 1937 Bob Feller 1940 Lou Boudreau 1948 Al Rosen 1953 Albert Belle 1995	Lou Boudreau 1948 Luke Easter 1952 Al Rosen 1953 Bobby Avila 1954
A.L. Rookie Player of the Year (1946-2020)	A.L. Rookie Pitcher of the Year (1944-1991)
Roy Foster 1970 Chris Chambliss 1971 Joe Charboneau 1980 Sandy Alomar, Jr. 1990 Jody Gerut 2003	Herb Score 1955 Dick Tidrow 1972 Dennis Eckersley 1975 Julian Tavarez 1995 CC Sabathia 2001
A.L. Pitcher of the Year (1944-2020)	A.L. Fireman of the Year (1960-2020)
Bob Lemon 1948 Bob Lemon 1950 Bob Feller 1951 Bob Lemon 1954 Dick Donovan 1962 Sam McDowell 1970	Jose Mesa
CC Sabathia 2007 Cliff Lee 2008 Corey Kluber 2016 Shane Bieber 2020	Andre Thornton 1982 Cliff Lee 2008 Carlos Carrasco 2020
MLB Executive of the Year (1936-2020)	A.L. Manager of the Year (1936-2020)
Bill Veeck, 1948 John Hart. 1994 John Hart. 1995 Mark Shapiro 2005 Mark Shapiro 2007 Chris Antonetti 2017	Mike Hargrove

A.L. PLAYER OF THE MONTH (MLB, 1974-2020)							
Brook JacobyJune, 1990 Albert BelleJune, 1994 Manny RamírezMay, 1995	Player Month Manny Ramírez April, 1992 Jim Thome July, 2001 Travis Hafner June, 2005 Travis Hafner August, 2006	Francisco Lindor					
A.L. PITCHER	Shin-Soo Choo						
Sid Monge July, 1979 Rick Sutcliffe Sept., 1982 Charles Nagy May, 1996 Orel Hershiser June, 1996 Charles Nagy Sept., 1996	CC Sabathia May, 2006 Fausto Carmona Sept., 2007 Cliff Lee April, 2008 Cliff Lee August, 2008 Ubaldo Jiménez Sept., 2013 Corey Kluber Sept., 2014	Danny SalazarJune, 2016 Corey KluberAugust, 2016 Corey KluberJune, 2017 Corey KluberAugust, 2017 Corey KluberSept., 2017					

Cleveland BBWAA BOB FELLER "Man of the Year" Award

Cleveland BBWAA "Frank Gibbons/Steve Olin Good Guy" Award

1968 1969 1970 1971 1972 1973 1974 1975 1976 1977 1978	Alvin Dark Lou Klimchock Larry Brown Hank Peters Dino Lucarelli Bob Gill Harold Bossard Marshall Bossard Boog Powell Jim Warfield Cy Buynak Duane Kuiper	1981 1982 1983 1984 1985 1986 1987 1988 1989 1990 1991	Mike Seghi Dennis Sommers Don McMahon Andre Thornton Mike Hargrove Johnny Goryl Andre Thornton Doc Edwards Tom Candiotti Bud Black Brook Jacoby Mike Hargrove	2001 2002 2003 2004	Charles Nagy Joel Skinner Ellis Burks Casey Blake	2008 2009 2010 2011 2012 2013 2014 2015 2016 2017 2018	Luis Isaac Jamey Carroll Manny Acta Chris Perez Manny Acta Jason Giambi Terry Francona Mike Aviles Terry Francona Josh Tomlin Cody Allen
1977	Cy Buynak	1991 1992	Brook Jacoby		Casey Blake Aaron Boone		Cody Allen Carlos Carrasco

WAHOO CLUB PLAYER OF THE YEAR

(Anno	unced by Wahoo Club. Voted by p	olayers 1963-2015; fan vote 2016	-present)
(Anno 2019	2005 Bob Wickman 2004 Victor Martinez 2003 Jody Gerut 2002 Jim Thome 2001 Roberto Alomar 2000 Travis Fryman 1999 Manny Ramírez 1998 Manny Ramírez 1997 Sandy Alomar 1996 Charles Nagy 1995 Albert Belle Jose Mesa 1994 Kenny Lofton 1993 Albert Belle	1990	-present) 1975
2006 Grady Sizemore Travis Hafner	1992 Carlos Baerga 1991 Carlos Baerga	1977 Buddy Bell 1976Alan Ashby	1963 Jerry Kindall

A CLEAN SWEEP

Prior to the 2001 Seattle Mariners, the last team to lead its league in batting average, earned run average, and fielding average in the same season was the 1948 World Champion Cleveland Indians. Cleveland also led the AL in all three categories in 1906. The only other teams to accomplish this feat are the New York Giants (1904, 1931), Chicago Cubs (1906, 1945), Philadelphia Athletics (1910), and St. Louis Cardinals (1944, 1946). (Based on data from **Total Baseball**, Sixth Edition.)

PLAYERS ENSHRINED IN BASEBALL'S HALL OF FAME AT COOPERSTOWN, N.Y. WHO PLAYED/MANAGED FOR THE CLEVELAND INDIANS

(1901-present)

EDITOR'S NOTE: Former Indians General Manager Billy Evans was elected to the Hall of Fame in January, 1973. Former owner Bill Veeck was elected in 1991. Walter Johnson managed the club from 1933-35 and Hank Greenberg was General Manager from 1950-57.

PLAYER	YEAR ELECTED	PLAYER	YEAR ELECTED
Walter Johnson, Mgr	1936	Hoyt Wilhelm	1985
Nap Lajoie	1937	Gaylord Perry	1991
Tris Speaker	1937	Hal Newhouser	1992
Cy Young	1937	Steve Carlton	1994
Bob Feller	1962	Phil Niekro	1997
Elmer Flick	1963	Larry Doby	1998
Sam Rice	1963	Dave Winfield	2001
Stanley Coveleski	1969	Eddie Murray	2003
Lou Boudreau	1970	Dennis Eckersley	
Satchell Paige	1971	Billy Southworth	
Early Wynn	1972	Dick Williams	
Earl Averill	1975	Joe Gordon	
Ralph Kiner	1975	Roberto Alomar	
Bob Lemon	1976	Bert Blyleven	
Joe Sewell	1977	Jim Thome	
Al Lopez, Mgr	1977		
Addie Joss	1978	Jack Morris	
Frank Robinson	1982	Harold Baines	2019

GOLD AT SECOND, SHORT, AND THIRD

With 3 Gold Glove infielders in 2000 (Robbie Alomar, Omar Vizquel, and Travis Fryman), the Indians joined a select circle. Only one other franchise has had the Gold Glove winners at second base, shortstop, and third base in the same season. In 1969 and 1971, the Orioles captured Gold Gloves at all three positions (Second Baseman Dave Johnson, Third Baseman Brooks Robinson, Shortstop Mark Belanger) and did so again from 1973-75 (Second Baseman Bobby Grich, Robinson, Belanger).

CONSECUTIVE WINNING SEASONS FOR THE INDIANS

Only once have the Indians had a stretch of winning seasons longer than the run of eight years from 1994-2001. Cleveland had a winning record for 10 consecutive seasons from 1947 through 1956.

Indians All-Time Career Top Ten in Batting

GAMES		AT BA	TS	RUN	s	HITS		
Turner	1619	Lajoie	6034	Averill	1154	Lajoie	2052	
Lajoie	1614	Averill	5909	Speaker	1079	Speaker	1965	
Boudreau		Turner	5787	Lofton		Averill		
Hegan	1526	Boudreau	5754	Jamieson	942	Sewell	1800	
Speaker		Vizquel	5708	Thome	928	Jamieson	1753	
Keltner	1513	Keltner	5655	Vizquel	906	Boudreau	1706	
Sewell	1513	Sewell	5621	Lajoie		Vizquel	1616	
Averill	1510	Jamieson	5551	Sewell		Keltner		
Jamieson	1483	Speaker	5546	Boudreau	823	Lofton	1512	
Vizquel	1478	Lofton	5045	Doby	808	Turner	1472	
DOUBLES	 }	TRIPL	ES	HOME R	UNS	TOTAL E	BASES	
Speaker	486	Averill	121	Thome	337	Averill	3200	
Lajoie		Speaker		Belle		Speaker		
Averill		Flick		Ramírez		Lajoie		
Sewell		Jackson		Averill		Thome		
Boudreau		Heath		Trosky		Keltner		
Keltner		Chapman		Santana		Trosky		
Jamieson		Graney		Doby		Boudreau		
Vizquel		Lajoie		Thornton		Sewell		
Trosky		Turner		Hafner	200	Jamieson	2251	
Santana		Bradley		Rosen		Vizquel	2162	
		Jamieson	74					
DUNG DATTE	D.INI	WAD DOOD	AVEDO#	OTOL EN E	14050	14/41	1/0	
RUNS BATTE		BWAR POS P		STOLEN E		WAL		
Averill	1084	Lajoie	79.8	Lofton	452	Thome	1008	
Averill	1084 937	Lajoie Speaker	79.8 74.3	Lofton Vizquel	452 279	Thome	1008	
Averill Thome Lajoie	1084 937 919	Lajoie Speaker Boudreau	79.8 74.3 61.6	Lofton Vizquel Turner	452 279 254	Thome Santana Speaker	1008 881 857	
Averill Thome Lajoie Trosky	1084 937 919	Lajoie Speaker Boudreau Averill	79.8 74.3 61.6 50.9	Lofton Vizquel Turner Lajoie	452 279 254	Thome	1008 881 857 766	
Averill Thome Lajoie Trosky Speaker	1084 937 919 911 886	LajoieSpeakerBoudreauAverill	79.8 74.3 61.6 50.9 48.6	Lofton Vizquel Turner Lajoie Chapman	452 279 254 240 238	Thome	1008 881 857 766 725	
Averill	937 919 911 886 868	LajoieSpeakerBoudreauAverill.Lofton.Thome	79.8 74.3 61.6 50.9 48.6 48.0	Lofton	452 279 254 240 238 207	Thome	1008 881 766 725 712	
Averill	937 919 911 886 868	Lajoie	79.8 61.6 50.9 48.6 48.0 45.4	Lofton		Thome		
Averill	1084 937 919 911 886 868 850 804	Lajoie	79.8 74.3 61.6 50.9 48.6 48.0 45.4 43.2	Lofton		Thome		
Averill	1084 937 919 911 886 868 850 804	Lajoie	79.8 61.6 50.9 48.6 45.4 43.2 38.5	Lofton		Thome		
Averill	1084 937 919 911 886 868 850 804	Lajoie	79.8 61.6 50.9 48.6 45.4 43.2 38.5 34.9	Lofton		Thome		
Averill	1084 937 919 911 886 868 850 804	Lajoie	79.8 61.6 50.9 48.6 45.4 43.2 38.5 34.9	Lofton		Thome		
Averill	1084 937 919 911 886 850 804 776 751	Lajoie		Lofton		Thome		
Averill	1084 937 919 911 886 850 804 776 751	Lajoie		Lofton		Thome		
Averill	1084937919911886850850776751 CT.*592580	Lajoie		Lofton		Thome		
Averill	1084937919911886850804776751 CT.*592580566	Lajoie		Lofton		Thome		
Averill Thome	1084937919911886850804776751 CT.*5925805566551	Lajoie		Lofton		Thome		
Averill	1084937919911886850804776751 CT.*592580566551542	Lajoie	79.8 74.3 61.6 50.9 48.6 48.0 45.4 38.5 34.9 34.9 7ERAGE* 375 354 340 327	Lofton		Thome		
Averill	1084937919911886850804776751 CT.*592580566551542542	Lajoie	79.8 74.3 61.6 50.9 48.6 48.0 45.4 43.2 38.5 34.9 34.9 ZERAGE* 375 354 340 327 323	Lofton		Thome		
Averill	1084937919911886850804776751 CT.*592580566551542526	Lajoie		Lofton		Thome		
Averill	1084937919911886850804776751 CT.*592580566551542526526	Lajoie	79.8 74.3 61.6 50.9 48.6 48.0 45.4 43.2 38.5 34.9 34.9 ZERAGE* 375 354 340 327 323 323 322 320	Lofton		Thome		
Averill	1084 937 919 911 886 868 850 776 751 CT.* 592 580 566 551 542 526 520 515	Lajoie	79.8 74.3 61.6 50.9 48.6 48.0 45.4 43.2 38.5 34.9 34.9 ZERAGE* 375 354 340 327 323 323 322 320 318	Lofton		Thome		

#Source: Baseball-Reference

*Based on 2,000 career plate appearances with Cleveland

All-Time Single-Season Top 10 in Batting

GAMES	AT BATS	RUNS	HITS
Wagner (1964)163	Carter (1986) 663	Averill (1931)140	Jackson (1911)233
Sizemore (2006/07) 162	Lofton (1996)662	R.Alomar (1999)138	Averill (1936)232
Howser (1964)162	Lindor (2018)661	Speaker (1920)137	Lajoie (1910)227
Colavito (1965)162	Franco (1984) 658	Averill (1936)136	Jackson (1912)226
Harrah (1982)162	Baerga (1992)657	Sizemore (2006)134	Hodapp (1930)225
Carter (1986/89)162	Sizemore (2006) 655	Speaker (1923)133	Jamieson (1923) 222
Alvis (1967)161	Rocco (1944) 653	Lofton (1996)132	Speaker (1923)218
Butler (1986)161	Carter (1989)651	M. Ramírez (1999) 131	Burns (1926)216
Thornton (1982)161	Lindor (2017)651	Jamieson (1923)130	Vosmik (1935)216
Baerga (1992)161	Lind (1928) 650	Lindor (2018)129	Trosky (1936)216
Jacoby (1985)161	, ,	,	
DOUBLES	TRIPLES	HOME RUNS	TOTAL BASES
Burns (1926)64	Jackson (1912)26	Thome (2002)52	Trosky (1936)405
Speaker (1923)59	Mitchell (1949)23	Belle (1995)50	Averill (1936) 385
J. Ramírez (2017)56	Bradley (1903)22	Thome (2001)49	Belle (1995)377
Sizemore (2006)53	Flick (1906)22	Belle (1996)48	Belle (1996)375
Speaker (1921)52	Vosmik (1935)20	M. Ramírez (1998)45	Trosky (1934)374
Speaker (1926)52	Heath (1941)20	M. Ramírez (1999)44	Rosen (1953)367
Belle (1995)52	Jackson (1911)19	Rosen (1953)43	Averill (1931)361
Lajoie (1910)51	Flick (1905)18	Hafner (2006)42	Averill (1932)359
Burns (1927)51	Flick (1907)18	Trosky (1936)42	Morgan (1930)351
Hodapp (1930)51	Heath (1938)18	Colavito (1959)42	Speaker (1923) 350
RUNS BATTED IN	EXTRA BASE HITS	STOLEN BASES	WALKS
M. Ramírez (1999)165	Belle (1995)103	Lofton (1996)75	Thome (1999)127
Trosky (1936)162	Trosky (1936)96	Lofton (1993)70	Thome (1996)123
Belle (1996)148	Sizemore (2006)92	Lofton (1992)66	Thome (2002)122
	0120111010 (2000)	2011011 (1002)	
Rosen (1953)145	J. Ramírez (2017)91		Thome (1997)120
' '	, ,	Dilone (1980)61 Lofton (1994)60	Thome (2000)118
Rosen (1953)145	J. Ramírez (2017)91	Dilone (1980)61	Thome (2000)
Rosen (1953)145 M. Ramírez (1998)145	J. Ramírez (2017)91 Trosky (1934)89	Dilone (1980)61 Lofton (1994)60	Thome (2000)
Rosen (1953)145 M. Ramírez (1998)145 Averill (1931)143 Trosky (1934)142 González (2001)140	J. Ramírez (2017)91 Trosky (1934)89 Belle (1996)89 Speaker (1923)87 Averill (1934)85	Dilone (1980)	Thome (2000)
Rosen (1953)145 M. Ramírez (1998)145 Averill (1931)143 Trosky (1934)142 González (2001)140 Morgan (1930)136	J. Ramírez (2017)91 Trosky (1934)89 Belle (1996)87 Speaker (1923)87 Averill (1934)85 Morgan (1930)84	Dilone (1980)	Thome (2000)
Rosen (1953)145 M. Ramírez (1998)145 Averill (1931)143 Trosky (1934)142 González (2001)140	J. Ramírez (2017)91 Trosky (1934)89 Belle (1996)89 Speaker (1923)87 Averill (1934)85	Dilone (1980)	Thome (2000)
Rosen (1953)145 M. Ramírez (1998)145 Averill (1931)143 Trosky (1934)142 González (2001)140 Morgan (1930)136	J. Ramírez (2017)91 Trosky (1934)89 Belle (1996)87 Speaker (1923)87 Averill (1934)85 Morgan (1930)84	Dilone (1980)	Thome (2000)
Rosen (1953)145 M. Ramírez (1998)145 Averill (1931)143 Trosky (1934)142 González (2001)140 Morgan (1930)136	J. Ramírez (2017)91 Trosky (1934)89 Belle (1996)87 Speaker (1923)87 Averill (1934)85 Morgan (1930)84 Averill (1932)83	Dilone (1980)	Thome (2000)
Rosen (1953)145 M. Ramírez (1998)145 Averill (1931)143 Trosky (1934)142 González (2001)140 Morgan (1930)136 Speaker (1923)130 SLUGGING PCT.*	J. Ramírez (2017)91 Trosky (1934)89 Belle (1996)87 Averill (1934)85 Morgan (1930)84 Averill (1932)83 BATTING AVERAGE *	Dilone (1980)	Thome (2000)
Rosen (1953)145 M. Ramírez (1998)145 Averill (1931)143 Trosky (1934)142 González (2001)140 Morgan (1930)136 Speaker (1923)130 SLUGGING PCT.* Belle (1994)714	J. Ramírez (2017)91 Trosky (1934)89 Belle (1996)87 Averill (1934)85 Morgan (1930)84 Averill (1932)83 BATTING AVERAGE * Jackson (1911)408	Dilone (1980)	Thome (2000)
Rosen (1953)145 M. Ramírez (1998)145 Averill (1931)143 Trosky (1934)142 González (2001)140 Morgan (1930)136 Speaker (1923)130 SLUGGING PCT.* Belle (1994)714 M. Ramírez (2000)697	J. Ramírez (2017)91 Trosky (1934)89 Belle (1996)87 Averill (1934)85 Morgan (1930)84 Averill (1932)83 BATTING AVERAGE * Jackson (1911)408 Jackson (1912)395	Dilone (1980)	Thome (2000)
Rosen (1953)145 M. Ramírez (1998)145 Averill (1931)143 Trosky (1934)142 González (2001)140 Morgan (1930)136 Speaker (1923)130 SLUGGING PCT.* Belle (1994)	J. Ramírez (2017)91 Trosky (1934)89 Belle (1996)87 Averill (1934)85 Morgan (1930)84 Averill (1932)83 BATTING AVERAGE * Jackson (1911)408 Jackson (1912)395 Speaker (1925)389	Dilone (1980)	Thome (2000)
Rosen (1953)	J. Ramírez (2017)91 Trosky (1934)89 Belle (1996)87 Speaker (1923)87 Averill (1934)85 Morgan (1930)84 Averill (1932)83 BATTING AVERAGE * Jackson (1911)408 Jackson (1912)395 Speaker (1925)389 Speaker (1920)388	Dilone (1980)	Thome (2000)
Rosen (1953)	J. Ramírez (2017)91 Trosky (1934)89 Belle (1996)87 Speaker (1923)87 Averill (1934)85 Morgan (1930)84 Averill (1932)83 BATTING AVERAGE * Jackson (1911)408 Jackson (1912)395 Speaker (1925)389 Speaker (1920)388 Speaker (1916)386	Dilone (1980)	Thome (2000)
Rosen (1953)	J. Ramírez (2017)91 Trosky (1934)89 Belle (1996)87 Averill (1934)85 Morgan (1930)84 Averill (1932)83 BATTING AVERAGE * Jackson (1911)408 Jackson (1912)395 Speaker (1925)389 Speaker (1925)388 Speaker (1916)386 Lajoie (1910)384	Dilone (1980)	Thome (2000)
Rosen (1953)	J. Ramírez (2017)91 Trosky (1934)89 Belle (1996)87 Averill (1934)85 Morgan (1930)84 Averill (1932)83 BATTING AVERAGE * Jackson (1911)408 Jackson (1912)395 Speaker (1925)389 Speaker (1925)388 Speaker (1916)386 Lajoie (1910)384 Speaker (1923)380	Dilone (1980)	Thome (2000)
Rosen (1953)	J. Ramírez (2017)91 Trosky (1934)89 Belle (1996)89 Speaker (1923)87 Averill (1934)85 Morgan (1930)84 Averill (1932)83 BATTING AVERAGE * Jackson (1911)408 Jackson (1912)395 Speaker (1925)389 Speaker (1925)389 Speaker (1916)386 Lajoie (1910)384 Speaker (1923)380 Speaker (1923)380 Speaker (1923)380	Dilone (1980)	Thome (2000)
Rosen (1953)	J. Ramírez (2017)91 Trosky (1934)89 Belle (1996)87 Averill (1934)85 Morgan (1930)84 Averill (1932)83 BATTING AVERAGE * Jackson (1911)408 Jackson (1912)395 Speaker (1925)389 Speaker (1925)388 Speaker (1916)386 Lajoie (1910)384 Speaker (1923)380	Dilone (1980)	Thome (2000)

*Minimum of 500 at-bats or qualified for batting title

Indians Year-by-Year Batting Stats

YEAR	AVG	АВ	R	Н	2B	3B	HR	SLG	SB
1901	.271	4833	667	1311	197	68	12	.348	125
1902	@.289	4840	686	@1401	248	68	33	.389	140
1903	.265	4773	639	1265	@231	*95	31	.373	175
1904	@.260	5152	@647	1340	@225	90	27	@.354	178
1905	@.255	5166	567	@1318	211	@72	18	.334	188
1906	@.279	@5425	@663	@1514	@240	73	12	@.357	203
1907 1908	.241 .239	5068 5108	530 568	1221 1221	182 188	68 58	11 18	.310 .309	193 177
1908	.239	5048	493	1216	173	81	10	.313	174
1910	.244	@5390	548	1316	188	64	9	.308	189
1911	.282	5321	691	1501	@238	81	20	.369	209
1912	.273	5132	677	1403	219	77	12	.353	194
1913	.268	5031	633	1349	206	74	16	.348	191
1914 1915	.245 .240	@5157 5034	538	1262	178	70 70	10 20	.312	167
1915	.240	5054 5064	539 630	1210 1264	169 @233	79 66	20 16	.317 .331	138 160
1917	.245	4994	584	1224	@218	64	13	.322	*210
1918	@.260	4166	@504	1084	@176	@67	9	@.341	@165
1919	.278	4565	636	1268	@254	72	24	@.381	113
1920	.303	5196	@857	1574	<u>@300</u>	*95	35	.417	73
1921	*.308	5383	925	1656	@355	90	42	.430	51
1922 1923	.292 @.301	5293 5290	768 @888	1544 @1594	@320 @301	73 75	32 59	.398 .420	90 79
1924	.296	5332	755	1580	306	73 59	41	.399	85
1925	.297	5436	782	1613	285	58	52	.399	90
1926	.289	5293	738	1529	@333	49	27	.386	88
1927	.283	5202	668	1471	@321	52	26	.379	65
1928	.285	@5386	674	1535	299	61	34	.382	50
1929 1930	.294 .304	5187 5439	717 890	1525	294	79 59	62 72	.417 .431	75 51
1930	.304	5445	885	1654 1612	@* 358 @321	69	71	.431	63
1932	.285	5412	845	1544	@310	74	78	.413	52
1933	.261	5240	654	1366	218	77	50	.360	36
1934	.287	5396	814	1550	340	46	100	.423	52
1935	.284	5534	776	1573	@324	77	93	.421	63
1936	@.304	@5646	921	@*1715	@357 304	82 76	123 103	.461 .423	66
1937 1938	.280 .281	5353 5356	817 847	1499 1506	@300	@89	113	.423	78 83
1939	.280	5316	797	1490	@291	@79	85	.413	72
1940	.265	5361	710	1422	287	61	101	.398	53
1941	.256	5283	677	1350	249	@84	103	.393	63
1942	.253	5317	590	1344	223	58	50	.345	69
1943	.255	5269	600	1344	@246	45	55	.350	47
1944 1945	.266 .255	@5481 4898	643 557	@1458 1249	270 216	50 48	70 65	.372 .359	48 19
1946	.245	5242	537	1285	233	56	79	.356	57
1947	.259	@5367	687	1392	@234	51	112	.385	29
1948	@.282	@5446	840	@1534	242	54	@155	.431	54
1949	.260	5221	675	1358	194	58	112	.384	44
1950	.269	5263	806	1417	222	46	@164	.422	40
1951 1952	.256 .262	5250 5220	696	1346 1399	208 211	35 49	@140	.389	52 46
1952	.202	5330 5285	@763 770	1426	201	49 29	@148 @160	@.404 .410	46 33
1954	.262	5222	746	1368	188	39	@156	.403	30
1955	.257	5146	698	1325	195	31	148	.394	28
1956	.244	5148	712	1256	199	23	153	.381	40
1957	.252	5171	682	1304	199	26	140	.382	40
1958	.258	5201	694	1340	210	31	161	.403	50
1959	@.263	5288	@745 667	1390	216	25	@167	@.408	33
1960	.267	@5296	667	@1415	218	20	127	.388	58

YEAR	AVG	AB	R	Н	2B	3B	HR	SLG	SB
1961	@.266	@5609	737	@1493	@257	39	150	.406	34
1962	.245	5484	682	1341	202	22	180	.388	35
1963	.239	5496	635	1314	214	29	169	.381	59
1964	.247	5603	689	1386	208	22	164	.380	@79
1965 1966	.250 .237	5469 5474	663 574	1367 1300	198 156	21 25	156 155	.379 .360	109 53
1967	.235	5461	559	1282	213	35	131	.359	53
1968	.234	5416	516	1266	210	36	75	.327	115
1969	.237	5365	573	1272	173	24	119	.345	85
1970	.249	5463	649	1358	197	23	183	.394	25
1971	.238	5467	543	1303	200	20	109	.342	57
1972	.234	5207	472	1220	187	18	91	.330	49
1973	.256	5592	680	1429	205	29	@158	.387	60
1974	.255	5474	662	1395	201	19	131	.370	79
1975	.261	5404	688	1409	201	25	@153	.392	106
1976	.263	5412	615	1423	189	38	85	.359	75
1977	.269	5491	676	1476	221	46	100	.380	87
1978	.261	5365	639	1400	223	45	106	.379	64
1979	.258	5376	760	1388	206	29	138	.384	143
1980	.277	5470	738	1517	221	40	89	.381	118
1981	.263	3507	431	922	150	21	39	.351	@119
1982	.262	5559	683	1458	225	32	109	.373	151
1983	.265	5476	704	1451	249	31	86	.369	109
1984	.265	5643	761	1498	222	39	123	.384	126
1985	.265	5527	729	1465	254	31	116	.385	132
1986	@.284	*5702	@831	@1620	270	@45	157	@.430	@141
1987	.263	5606	742	1476	267	30	187	.422	140
1988	.261	5505	666	1435	235	28	134	.387	97
1989	.245	5463	604	1340	221	26	127	.365	74
1990	.267	5485	732	1465	266	41	110	.391	107
1991	.254	5470	576 674	1390	236	26	79	.350	84
1992	.266	5620	674	1495 1547	227	24	127	.383	144
1993	.275 .290	5619	790		264	31	141	.409	159
1994 1995	.290 @.291	4022 5028	@679 @840	@1165 @1461	@240 279	20 23	@167	*@. 484 @.479	131 @132
1995	@.293	5681	952	@1665	335	23	@207 218	.475	160
1997	.286	5556	868	1589	301	22	220	.467	118
1998	.272	5616	850	1530	334	30	198	.448	143
1999	.289	5634	*@1009	1629	309	32	209	.467	@147
2000	@.288	5683	950	1639	310	30	221	.470	113
2001	.278	5600	897	1559	294	37	212	.458	79
2002	.249	5423	739	1349	255	26	192	.412	52
2003	.254	5572	699	1413	296	26	158	.401	86
2004	.276	5676	858	1565	345	29	184	.444	94
2005	.271	5609	790	1522	337	30	207	.453	62
2006	.280	5619	870	1576	351	27	196	.457	55
2007	.268	5604	811	1504	305	27	178	.428	72
2008	.262	5543	805	1455	339	22	171	.424	77
2009	.264	5568	773	1468	314	28	161	.417	84
2010	.248	5487	646	1362	290	20	128	.378	91
2011	.250	5509	704	1380	290	26	154	.396	89
2012	.251	5525	667	1385	266	24	136	.381	110
2013	.255	5465	745	1391	290	23	171	.410	117
2014	.253	5575	669	1411	284	23	142	.389	104
2015	.256	5439	669	1395	303	29	141	.401	86
2016	.262	5484	777	1435	308	29	185	.430	@134
2017	.263	5511	818	1449	333	29	212	.449	88
2018	.259	5595	818	1448	298	19	216	.435	@135
2019	.250	5425	769	1354	286	18	*223	.432	103
2020	.228	1959	248	446	96	5	59	.372	25

^{*} Team Record, @ Led League

Indians Team Batting Leaders, 1901-2020

			D 441 A		- ·		DD!		1114		0.0	
Year 1901	Home Rui	ns 6	McCarthy		Runs Sco Pickering	red 102	RBI Beck	79	Hits	169	SB Pickering	36
1902	Beck Bradley	11	Hickman	.321 .378	Bradley	104	Hickman	94	Pickering Bradley	187	Pickering Pickering Bay	22 22
1903 1904	Hickman Lajoie	12 6	Lajoie Lajoie	*.344 *.376	Bradley Flick	101 97	Hickman Lajoie	97 *102	Bay Lajoie	169 *208	Bay Bay	*45 +38
1905	Flick Turner Flick	6 4 4	Flick	*.308	Bay	90	Flick	64	Bay	166	Flick Bay	+38 36
1906 1907	Congalton Flick	3	Lajoie Flick	.355 .302	Flick Flick	*98 78	Lajoie Lajoie	91 63	Lajoie Flick	*214 166	Flick Flick	+39 41
1908	Hinchman	6	Stovall	.292	Lajoie	77	Lajoie	74	Lajoie	168	Clarke	37
1909	Hinchman Stovall	2 2	Lajoie	.324	Stovall	60	Hinchman		Lajoie	152	Stovall	25
1910	Lajoie	4	Lajoie	.384	Lajoie	94	Lajoie	76	Lajoie	*227	Turner	31
1911 1912	Jackson Jackson	7	Jackson Jackson	.408 .395	Jackson Jackson	126 121	Jackson Lajoie	83 90	Jackson Jackson	233 +226	Jackson Jackson	41 35
1913	Jackson	7	Jackson	.373	Jackson	109	Jackson Jackson	90 71	Jackson	*197	Chapman	29
1913	Jackson	3	Jackson	.338	Graney	63	Jackson	53	Jackson	153	Chapman	24
1915	Roth	*4	Jackson	.331	Chapman	101	Chapman Smith		Chapman	154	Chapman	36
1916	Graney	5	Speaker	*.386	Graney	106	Speaker	79	Speaker	*211	Speaker	35
1917	Graney Smith	5 3 3	Speaker	.352	Chapman	98	Roth	72	Speaker	184	Chapman	52
1918	Wood	5	Speaker	.318	Chapman	*84	Wood	66	Speaker	150	Roth	35
1919	Smith	9	Johnston	.305	Speaker	83	Gardner	79	Gardner	157	Johnston	21
1920	Smith	12	Speaker	.388	Speaker	137	Gardner	118	Speaker	214	Johnston Chapman	13 13
1921	Smith	16	Speaker	.362	Speaker	107	Gardner	120	Gardner	187	Wambsganss	
1922 1923	Speaker	11 17	Speaker Speaker	.378 .380	Wambsgans Speaker	133	Wood Speaker	92 +130	Jamieson Jamieson	183 *222	Wambsganss Jamieson	19
1923	Speaker Speaker	9	Jamieson	.359	Sewell	99	Sewell	106	Jamieson	213	Jamieson	21
1925	Speaker	12	Speaker	.389	Jamieson		Sewell	98	Sewell	204	Burns	16
1926	Speaker	7	Burns	.358	Spurgeon	101	Burns	114	Burns	+216	J. Sewell	17
1927	Hodapp	5	Burns	.319	Burns	84	Sewell	92	Sewell	180	Burns	13
1928	Burns	.5	J. Sewell	.323	Lind	102	Hodapp	73	Lind	191	Lind	8
1929	Averill	18	Fonseca	*.369	Averill	110	Fonseca	103	Fonseca	209	Fonseca	19
1930 1931	Morgan Averill	<u>26</u> 32	Hodapp	.354 .351	Morgan	122 95	Morgan Averill	136 143	Hodapp Averill	*225 209	Averill Kamm	10 13
1931	Averill Averill	32	Morgan Cisell	.320	Boudreau Averill		Averill	124	Averill	198	Cissell	18
1933	Averill	11	Averill	.301	Averill	83	Averill	92	Averill	180	Cissell	6
1934	Trosky	35	Vosmik	.341	Averill	128	Trosky	142	Trosky	206	Kamm Pytlak	6 11
1935	Trosky	26	Vosmik	.348	Averill	109	Trosky	113	Vosmik	*216	Hale	15
1936	Trosky	42	Averill	.378	Averill	136	Trosky	*162	Averill	*232	Hughes	20
1937	Troský	32	Solters	.323	Averill	121	Troský	128	Solters	190	Lary	18
1938	Keltner	26	Heath	.343	Trosky	106	Keltner	113	Trosky	185	Lary	23
1939	Trosky	25	Trosky	.335	Chapman	101	Trosky	104	Keltner	191	Chapman	18
<u>1940</u> 1941	Trosky Heath	25 24	Weatherly Heath	.303 .340	Boudreau Boudreau	97 95	Boudreau Heath	101 123	Boudreau Heath	185 199	Chapman Heath	13 18
1942	Fleming	14	Fleming	.292	Hockett	85	Fleming	82	Keltner	179	Hockett	12
1943	Heath	18	Cullenbine	.289	Hockett	70	Heath	79	Hockett	166	Hockett	13
1944	Cullenbine	16	Boudreau	*.327	Cullenbine	98	Keltner	91	Boudreau	191	Boudreau	11
1945	Heath	15	Meyer	.292	Rocco	81	Heath	61	Meyer	153	Mackiewicz	5
1946	Seerey	26	Edwards	.301	Edwards		Boudreau Seerey	62	Boudreau	151	Case	*28
1947	Gordon	29	Mitchell	.316	Gordon	89	Gordon	93	Boudreau	165	Gordon	7
1948	Gordon	32	Boudreau	.355	Boudreau	116	Gordon	124	Mitchell	204	Mitchell	13
1949	Doby	24	Mitchell	.317	Doby	106	Doby	85	Mitchell	*203	Mitchell Doby	10 10
1950	Rosen	*37	Doby	.326	Doby		Rosen	116		164	Doby	8
1951 1952	Easter	27 *32	Avila Mitchell	.304 .323	Doby	*104		103 *105	Avila Avila	165 179	Avila Avila	14 12
1952	Doby Rosen	*43	Mitchell Rosen	.336	Doby Rosen	*115	Rosen Rosen	*145	Rosen	201	Avila	10
1954	Doby	*32	Avila	* .341	Avila		Doby	*126	Avila	189	Avila	9
1955	Doby	26	Smith	.306	Smith	*123		81	Smith	186	Smith	11
1956	Wertz	32	Smith	.274	Smith	87		106	Smith	144	Avila	17
1957	Wertz	28	Woodling	.321	Wertz		Wertz	105	Wertz	145	Smith	12
1958	Colavito	41	Colavito	.303	Minoso		Colavito	113	Minoso	168	Minoso	14
1959	Colavito	+42	Francona	.363	Power	102	Colavito	111		172	Power	9
* Led Am	erican League								Power	172		

* Led American League +Tied for American League lead

Year	Home Run	ıs	Batting Ave	rage	Runs Sco	red	RBI		Hits		SB	
1960	Held	21	Kuenn	.308	Francona	84	Power	84	Power	167	Piersall	18
1961	Kirkland	27	Piersall	.322	Francona	87	Kirkland	95	Francona	178	Temple	9
1962	Romano	25	Francona	.272	Francona	82	Romano	81	Francona	169	Kirkland	9
1963	Alvis	22	Alvis	.274	Alvis	81	Alvis	67	Alvis	165	3 tied	9
1964	Wagner	31	Chance	.279	Howser	101	Wagner	100	Howser	163	Davalillo	21
1965	Wagner	28	Davalillo	.301	Colavito	92	Colavito	*108	Colavito	170	Davalillo	26
1966	Colavito	30	Wagner	.279	Wagner	70	Whitfield	78	Wagner	153	Salmon	10
			· ·		· ·				Ü		Hinton	10
1967	Alvis	21	Davalillo	.287	Alvis	66	Alvis	70	Alvis	163	Salmon	10
1968	Horton	14	Maye	.281	Cardenal	78	Horton	59	Cardenal	150	Cardenal	40
1969	Harrelson	27	Horton	.278	Harrelson	83	Horton	93	Horton	174	Cardenal	36
1970	Horton Nettles	27 26	Fosse	207	Nettles	81	Pinson	82	Pinson	164	Pinson	7
1971	Nettles	28	Uhlaender	.307	Nettles	78	Nettles	86	Nettles	156	Pinson	25
1972	Nettles	17	Chambliss	.292	Nettles	65	Nettles	70	Nettles	141	McCraw	12
1973	Spikes	23	Chambliss	.273	Bell	86	Spikes	73	Bell	169	Williams	9
1974	Spikes	22	Gamble	.291	Gamble	74	Spikes	80	Spikes	154	Lowenstein	36
1975	Powell	27	Carty	.308	Hendrick	82	Hendrick	86	Bell	150	Manning	19
			-				Powell	86			Kuiper	19
1976	Hendrick	25	Carty	.310	Bell	75	Carty	83	Carty	171	Manning	16
1977	Thornton	28	Bochte	.304	Thornton	77	Carty	80	Kuiper	169	Norris	26
1978	Thornton	33	Kuiper	.283	Thornton	97	Thornton	105	Bell	157	3 tied	12
1979	Thornton	26	Harrah	.279 .341	Harrah	99 100	Thornton	93	Bonds	148 180	Bonds	34
1980 1981	Charboneau Diaz	23 7	Dilone	.317	Harrah Harrah	64	Charbonea	49	Dilone	105	Dilone Dilone	61 29
1982	Thornton	32	Hargrove Harrah	.304	Harrah	100	Hargrove Thornton	116	Harrah Harrah	183	Dilone	33
1983	Thornton	17	Tabler	.291	Harrah	81	Franco	80	Franco	153	Franco	32
1300	Thomas	17	Tubici	.201	Harran	01	Tranco	00	Tranco	100	Tanoo	02
1984	Thornton	33	Vukovich	.304	Butler	108	Thornton	99	Franco	188	Butler	52
1985	Thornton	22	Butler	.311	Butler	106	Franco	90	Butler	184	Butler	47
1986	Carter	29	Tabler	.326	Carter	108	Carter	*121	Carter	200	Butler	32
1987	Snyder	33	Franco	.319	Butler	91	Carter	106	Tabler	170	Butler	33
1988	Carter	27	Franco	.303	Franco	88	Carter	98	Franco	186	Carter	27
1989	Carter	35	Browne	.299	Carter	84	Carter	105	Browne	179	Browne	14
1990	Maldonado	22	James, C.	.299	Browne	92	Maldonad	0 95	Jacoby	162	Cole	40
1991 1992	Belle Belle	28 34	Cole	.295	Baerga Lofton	80 96	Belle Belle	95 112	Baerga	171 205	Cole Lofton	27 *66
1992	Belle	38	Baerga Lofton	.325	Lofton	116	Belle	*129	Baerga Baerga	200	Lofton	*70
1994	Belle	36	Belle	.357	Lofton	105	Belle	101	Lofton	*160	Lofton	*60
1995	Belle	*50	Murray	.323		+121	Belle	+126	Baerga	175	Lofton	*54
1996	Belle	48	Franco	.322	Lofton	132	Belle	*148	Lofton	210	Lofton	*75
1997	Thome	40	Justice	.329	Thome	104	Williams	105	Ramírez	184	Vizquel	43
1998	Ramírez	45	M. Ramírez	.294	M. Ramírez		M. Ramírez	z 145	Lofton	169	Lofton	54
1999	Ramírez	44	M. Ramírez	.333	R. Alomar	*138	M. Ramírez		Vizquel	191	Vizquel	42
2000 2001	Ramírez	38	Ramírez	.351 .336	R. Alomar	111	M. Ramíre		R. Alomar	189	R. Alomar	<u>39</u> 30
2001	Thome	49	R. Alomar	.336	R. Alomar	113	Gonzalez	140	R. Alomar	193	R. Alomar	
2002 2003	Thome Gerut	52 22	Thome	.304 .321	Thome Blake	101 80	Thome Gerut	118 75	Vizquel Blake	160 143	Vizquel	18 17
2003	Blake	28	Bradley Hafner	.311	Lawton	109	Hafner	109	Belliard	169	Bradley Lawton	23
2004	Hafner	28	Tallie	.011	Lawton	103	Tialliei	103	Delliala	103	Lawton	20
2005	Hafner	33	V. Martínez	.305	Sizemore	111	Hafner	108	Sizemore	185	Sizemore	22
2006	Hafner	42	V. Martínez	.316	Sizemore	*134	Hafner	117	Sizemore	190	Sizemore	22
2007	V. Martinez	25	V. Martínez	.301	Sizemore	118	Martinez	114	Sizemore	174	Sizemore	33
2008	Sizemore	33	Peralta	.276	Peralta	104	Sizemore	90	Sizemore	170	Sizemore	38
							Garko	90				
2009	Choo	20	Cabrera	.308	Choo	87	Choo	86	Choo	175	Choo	21
2010	Choo	22	Choo	.300	Choo	<u>81</u>	Choo	90	Choo	165	Choo	22
2011	Santana	27	A. Cabrera	.273	A. Cabrera	87	A. Cabrera		A. Cabrera	165	A. Cabrera	17
2012	Santana	18	Brantley	.288	Choo	88	Santana	76 76	Choo	169	Kipnis	31
2013	Swisher	22	Brantley	.284	Kipnis	86	Kipnis Kipnis	84	Kipnis	160	Kipnis	30
2013	Santana	27	Brantley	.327	Brantley	94	Brantley	97	Brantley	200	Brantley	23
2015	Santana	19	Brantley	.310	Kipnis	86	Santana	85	Kipnis	171	Brantley	15
2016	Santana	34	J. Ramírez	.312	Lindor	99	Napoli	101	Lindor	182	Davis	*43
	Napoli	34										
2017	Encarnacion		J. Ramírez	.318	J. Ramírez	107	Encarnacio		J. Ramírez	186	Zimmer	18
2018	J. Ramírez	39	Brantley	.309		+129	Encarnacio		Lindor	183	J. Ramírez	34
2019	Santana	34	Lindor	.284	Santana	110	Santana	93	Lindor	170	J. Ramírez	24
2020	J. Ramírez	1/	J. Ramírez	.292	J. Ramírez	+45	J. Ramirez	z 46	Hernandez	66	J. Ramírez	10

^{*} Led American League +Tied for American League lead

American League Batting Leaders

BATTING AVERAGE (7)	HOME RUNS (7)	SLUGGING PERCENTAGE (13)
Nap Lajoie1903344	Braggo Roth(&) 19157	Nap Lajoie1903518
Nap Lajoie1904376	Al Rosen195037	Nap Lajoie1904552
Elmer Flick 1905308	Larry Doby195232	Elmer Flick1905462
Tris Speaker 1916386	Al Rosen	Joe Jackson 1913551
	Larry Doby 195432	Tris Speaker 1916502
Lew Fonseca 1929369	Rocky Colavito 1959 42*	Larry Doby 1952541
ou Boudreau 1944327	Albert Belle 1995 50 &Started season with CWS	Al Rosen
341 3ob Avila1954	&Started Season With CWS	Rocky Colavito 1958620 Albert Belle 1995690
		Manny Ramírez 1999663
HITS (14)	TWO-BASE HITS (24)	Manny Ramírez 2000697
Charles Hickman(&) 1902193	Nap Lajoie 190449	Jim Thome 2002677
Nap Lajoie1904208	Nap Lajoie 1906 48	Travis Hafner 2006659
Nap Lajoie1906214	Nap Lajoie 1910	
Nap Lajoie1910227	Joe Jackson 1913 39 Jack Graney 1916 41	RUNS SCORED(10)
oe Jackson 1912 226*	Tris Speaker 191641	Elmer Flick 1906 98
oe Jackson 1913 197	Tris Speaker 191833	Ray Chapman 1918 84
ris Speaker 1916211	Tris Speaker 192050	Larry Doby 1952 104
	Tris Speaker 192152	Al Rosen
Charlie Jamieson 1923222	Tris Speaker 1922 48	Al Smith
George Burns 1926216*	Tris Speaker 1923 59	Roberto Alomar 1999 138
ohn Hodapp 1930225	Joe Sewell192445*	Grady Sizemore 2006 134
oe Vosmik1935216	George Burns 1926 64	Francisco Lindor 2018 129*
arl Averill 1936 232	John Hodapp 193051	José Ramírez 202045*
ale Mitchell 1949 203	Joe Vosmik 193547	
Cenny Lofton 1994 160	Lou Boudreau 194145	STOLEN BASES (11)
Also played with Boston in 1902	Lou Boudreau 194445 Lou Boudreau 194745	Harry Bay 190345
	Tito Francona 194736	Harry Bay 1904 38
ONE-BASE HITS (9)	Albert Belle 199552*	Elmer Flick 1904 38
ap Lajoie1910165	Grady Sizemore200653	Elmer Flick
is Speaker 1916 160	Michael Brantley 201545	George Case 194628
harlie Jamieson 1923 172	José Ramírez 2017 56	Kenny Lofton 1992 66 Kenny Lofton 1993 70
harlie Jamieson 1924168	Cesar Hernanez 2020 20	Kenny Lofton 1994 60
		Kenny Lofton 199554
ale Mitchell 1948 162	THREE-BASE HITS(15)	Kenny Lofton 1996 75
ale Mitchell 1949 161	Elmer Flick 1905 18	Rajai Davis 2016 43
arlos Baerga 1992 152	Elmer Flick 1906 22	
enny Lofton 1993 148	Elmer Flick190718	RUNS BATTED IN (12)
enny Lofton1994107*	Joe Jackson 191226	Nap Lajoie
	Joe Vosmik 193520	Tris Speaker 1923 130*
ON-BASE PCT (7)	Earl Averill	Hal Trosky 1936 162 Al Rosen
lap Lajoie1904413	Jeff Heath	Al Rosen 1952 145
oe Jackson 1911468	Jeff Heath	Larry Doby 1954 126
ris Speaker1916470	Dale Mitchell 194923	Rocky Colavito 1965 108
ris Speaker1922474	Bob Avila195211	Joe Carter 1986 121
ris Speaker1925479	Vic Power 1958 10	Albert Belle 1993 129
	Brett Butler 198614	Albert Belle 1995 126*
arry Doby	Kenny Lofton 1995 13	Albert Belle 1996 148
ike Hargrove 1981424	Michael Bourn 2014 10*	Manny Ramírez 1999 165
WALKS (10)	TOTAL BASES (9)	EXTRA-BASE HITS (11)
ack Graney 191794	Nap Lajoie1904305	Nap Lajoie190469
ay Chapman 191884	Nap Lajoie 1910 304	Nap Lajoie191062
- * · · · · · · · · · · · · · · · · · ·	Joe Jackson1912331	Hal Trosky 193696
ack Graney 1919 105	Hal Trosky 1936 405	Al Rosen 1953 75
Roy Cullenbine(&) 1945 113	Al Rosen	Rocky Colavito 195870
Rocky Colavito 1965 93	Al Rosen	Rocky Colavito 195966
lim Thome1997120	Rocky Colavito 1959301	Albert Belle 199473*
im Thome1999127	Albert Belle 1994 294 Albert Belle 1995 377	Albert Belle 1995 103
im Thome 2002 122	AIDER Delle 1990 3//	Grady Sizemore 2006 92
Carlos Santana 2014 113	* Tind for American Leaves lead	José Ramírez 2017 91 José Ramírez 2020 34*
Carlos Santana 2020 47	* Tied for American League lead	0036 Maiiiii 62 2020 34
&Also played with Detroit		
a prayou mai Dodon		

RECORDS/HISTORY

Home Run Leaders/Milestone Seasons

SINGLE-SEASON HOME RUN LEADERS BY POSITION
C John Romano 1962 25 1B Jim Thome 2001 & '02 48 2B Joe Gordon(a) 1948 32 SS Francisco Lindor 2018 38 3B Al Rosen 1953 43 LF Albert Belle 1995 50 CF Earl Averill 1931,'32 32 CF Larry Doby 1952, '54 32 CF Grady Sizemore 2008 32
RF Manny Ramírez 1998 45 DH Travis Hafner 2006 39 P Wes Ferrell (a) 1931 9 (a) A.L. Record

	EER HOME RUN LEA BY POSITION	
С	Sandy Alomar	91
1B	Jim Thome	218
2B	Jason Kipnis	117
3B	Al Rosen	173
SS	Francisco Lindor	132
LF	Albert Belle	204
CF	Earl Averill	225
RF	Manny Ramírez	219
DH	Travis Hafner	
PH	Fred Whitfield	8

CAREER HOME RUN LEADERS PROGRESSIVE FIELD +

MULTI-HOMER GAMES, CAREER
(+) Playing for Cleveland only (*) Miguel Cabrera leads opponents(24)
Francisco Lindor 67
Albert Belle 68
Grady Sizemore 68
Travis Hafner98
Carlos Santana 104
Manny Ramírez 122
Jim Thome 1/8

MULTI-HOMER	
Jim Thome	26
Albert Belle	26
Hal Trosky	25
Manny Rámírez.	22
Ioo Cartor	21

MULTI-HOMER GAM	
Manny Ramírez 8	(1998)
Albert Belle 8	(1995)
Hal Trosky 7	(1937)
7 tied at 6	(Lindór 2018)

200-HIT SEASONS (28) Joe Jackson 1911 233			
Joe Jackson	1911	233	
Earl Averill	1936	232	
Nap Lajoie	1910	227	
Joe Jackson			
John Hodapp	1930	225	
Charlie Jamieson.		222	
Tris Speaker	1923	218	
George Burns			
Joe Vosmik			
Hal Trosky			
Nap Lajoie	1906	214	
Tris Speaker	1920	214	
Charlie Jamieson.			
Tris Speaker			

HITTING ST	
OF AT LEAS	1006 31
Sandy Alomar	
Bill Bradley	
Joe Jackson	
Hal Trosky	1936 28
Tris Speaker	1916 27
Bruce Campbell	1938 27
Harry Bay	
Casey Blake	
Matt Williams	
Nap Lajoie	
Charlie Jamieson	1923 23
Tris Speaker	
Charlie Jamieson	
Dale Mitchell	
Ray Fosse	
Mike Hargrove	
George Burns	
John Hodapp	. 193022
Dale Mitchell	. 194722
Al Smith	
John Romano	. 196122
Julio Franco	. 198822
Marty Cordova	
Michael Brantley	
Nap Lajoie	
Terry Turner	
Dick Porter	
Odell Hale	193621
Hal Trosky	193821
Dale Mitchell	
Larry Doby	194821
Larry Doby	195121
Dale Mitchell	195321
Joe Carter	198621
Julio Franco	198821
Albert Belle	. 199621

30-HR, 30-SB SEASONS (3) Joe Carter....... 1987...32 hr/31 sb Grady Sizemore... 2008...33 hr/38 sb José Ramírez.... 2018...39 hr/34 sb

200-HIT SEAS		
Kenny Lofton	1996.	210
Lew Fonseca		
Earl Averill	1931.	209
Nap Lajoie		
Hal Trosky	1936.	206
Carlos Baerga	1992	205
Joe Sewell	1925.	204
Ed Morgan	1930.	204
Dale Mitchell	1948.	204
Dale Mitchell	1949.	203
Al Rosen	1953.	201
Joe Carter	1986	200
Carlos Baerga		
Michael Brantley		

30-OR-MORE HOM	IE RUNS, S	eason
Earl Averill		
Earl Averill		
Hal Trosky		
Earl Averill		
Hal Trosky		
Hal Trosky		
Joe Gordon		
Ken Keltner		
Al Rosen	. 1950	. 37
Larry Doby	1952	.32
Luke Easter	. 1952	. 31
Al Rosen		
Larry Doby	. 1954	. 32
Vic Wertz Rocky Colavito	. 1956	. 32
Rocky Colavito	. 1959	.42
Leon Wagner	. 1964	. 31
Rocky Colavito	. 1966	.30
Andre Thornton	. 1978	. 33
Andre Thornton	. 1982	. 32
Andre Thornton	. 1984	. 33
Cory Snyder	. 1987	.33
Joe Carter		
Brook Jacoby	. 1987	.32
Joe Carter	. 1989	. 35
Albert Belle		.34
Albert Belle	. 1993	.38
Albert Belle	. 1994	.36
Albert Belle	. 1995	.50
Manny Ramírez	. 1995	. 31
Albert Belle	. 1996	.48
Jim Thome	. 1996	.38
Manny Ramírez	. 1996	. 33
Jim Thome	. 1997	.40
David Justice	. 1997	. 33
Matt Williams	. 1997	.32
Manny Ramírez Jim Thome	. 1998	.45
Jim Thome	. 1998	.30
Manny Ramírez	. 1999	.44
Jim Thome	. 1999	.33
Richie Sexson	. 1999	.31
Manny Ramírez	. 2000	.38
Jim Thome	. 2000	. 37
Jim Thome	2001	.49
Juan Gonzalez	. 2001	.35
Jim Thome	2002	.52
Ellis Burks	2002	.32
Travis Hafner		
Travis Hafner		
Grady Sizemore	2008	.33
Mike Napoli	. 2016	.34
Mike Napoli Carlos Santana	. 2016	.34
Edwin Encarnacion	2017	.38
Francisco Lindor	. 2017	.33
José Ramírez	2018	.39
Francisco Lindor	2018	.38
Edwin Encarnacion	2018	.32
Carlos Santana	2019	.34
Francisco Lindor		

Milestone Seasons

315 AVERAGE (or	higher: 9	9 tot)
.315 AVERAGE (or Bill Bradley	1902	340
Charley Hickman	1902	380
Nap Lajoie	1903	344
Nap Lajoie	1904	381
Nap Lajoie	1906	355
	1909	
Nap Lajoie	1910	383
	1911	
Joe Jackson Nap Lajoie	1912	393
Joe Jackson	1912	373
	1913	
	1914	
Tris Speaker	1916	
Tris Speaker	1917	352
Tris Speaker	1918	
Elmer Smith		
Steve O'Neill	1920	321
Tris Speaker	1920	388
Joe Sewell		
Larry Gardner	1921	319
Tris Speaker	1921	362
	1922	
Tris Speaker	1922 1923	3/8
Charlie Jamieson Homer Summa	1923	344
Homer Summa	1923 1923	321
Joe Sewell	1923	200
Tris Speaker Charlie Jamieson	1924	359
Joe Sewell	1924	317
	1924	
George Burns	1925	336
Joe Sewell	1925	336
Tris Speaker	1925	389
George Burns	1926	358
Joe Sewell	1926	
George Burns	1927	319
Joe Sewell	1927	316
Joe Sewell	1928	324
Johnny Hodapp Bibb Falk	1928	323
BIDD Falk	1929 1929	313
	1929 1929	
Lew Fonseca	1929	
	1930	
Ed Morgan	1930	
Ed Morgan Earl Averill	1930	339
Johnny Hodapp	1930	
Ed Morgan	1931	351
Earl Averill	1931	333
Joe Vosmik Bill Cissell	1931	320
Bill Cissell	1932	320
Bill Knickerbocker Hal Trosky	1934	317
Hal Trosky	1934	330
Joe Vosmik	1935	349
Earl Averill	1936	378
Hal Trosky	1936	343
Odell Hale	1936	Jlb
Moose Solters Earl Averill	1931	JZJ
Hal Trosky	1938	330
Jeff Heath	1038	3/12
Hal Trosky	1930	335
Ken Keltner	1939	325
Ken Keltner Jeff Heath	1941	340

Dale Mitchell Dale Mitchell Lou Boudreau Dale Mitchell Larry Doby Dale Mitchell Larry Doby Dale Mitchell Al Rosen Bobby Avila Gene Woodling Jimmy Piersall Miguel Dilone Mike Hargrove Pat Tabler Julio Franco Carlos Baerga Kenny Lofton Albert Belle Kenny Lofton Albert Belle Eddie Murray Kenny Lofton David Justice Manny Ramírez Manny Ramírez Omar Vizquel Roberto Alomar Manny Ramírez		3163363363317326331333143173213213213213213213213233317323333333333
Manny Ramírez Omar Vizquel	1998 1999	333
Manny Ramírez Travis Fryman Juan Gonzalez	2000 2000	351
Roberto Alomar Victor Martinez Michael Brantley	2001 2006 2014	336 316 327
Jose Ramírez	2017	318

100-RBI SE	ASONS (9	93)
Nap Lajoie	1904	102
Larry Gardner	1920	118
Tris Speaker	1920	107
Elmer Smith	1920	103
Larry Gardner	1921	120
Tris Speaker		
Joe Sewell		
Joe Sewell		106
George Burns	1926	114
Lew Fonseca		
Eddie Morgan	1930	136
Johnny Hodapp	1930	121
Earl Averill	1930	119
Earl Averill		143
Joe Vosmik	1931	117
Earl Averill	1932	124
Hal Trosky	1934	142
Earl Averill	1934	113
Odell Hale		
Hal Trosky	1935	113
Joe Vosmik		
Odell Hale	1935	101
Hal Trosky	1936	162
Earl Averill		
Hal Trosky	1937	128
Julius Solters		
Ken Keltner	1938	113
Jeff Heath		
Hal Trosky	1938	110
Hal Trosky	1939	104

100-RBI SI	EASONS	404
Lou Boudreau		. 101
Jeff Heath		
Joe Gordon	1948	
Ken Keltner		
Lou Boudreau		
Al Rosen		
Luke Easter		
Larry Doby		
Luke Easter		
Al Rosen		
Al Rosen		
Larry DobyAl Rosen	. 1952	. 104
Al Rosen	1953	. 145
Larry Doby	1053	
Larry Doby	. 1954	
Al Rosen	1954	. 102
Vic Wertz		
Vic Wertz	. 1957	.105
Rocky Colavito	. 1958	. 113
Rocky Colavito	. 1959	. 111
Leon Wagner	. 1964	.100
Rocky Colavito		.108
André Thornton	. 1978	
Andre Thornton	. 1982	.116
Joe Carter	1986	121
Joe Carter		
Joe Carter		
Albert Belle		.112
Carlos Baerga		105
Albert Belle		
Carlos Baerga		
Albert Belle		
Albert Belle		126
Manny Ramírez	. 1995	. 107
Albert Belle		1/12
Jim Thome		
Manny Ramírez		112
Matt Williams		
Jim Thome		
David Justice		. 102
	. 1997	1/15
Manny Ramírez	1000	
Manny Ramírez		100
Roberto Alomar Richie Sexson	. 1999	
Jim Thome		. 100
Manny Ramírez	. 2000	. 122
Travis Fryman	. 2000	.106
Jim Thome	. 2000	. 106
Juan Gonzalez	. 2001	. 140
Jim Thome	. 2001	. 124
Roberto Alomar	. 2001	. 100
Jim I nome	. ZUUZ	. 118
Travis Hafner	. 2004	. 109
Victor Martínez Travis Hafner	. 2004	. 108
Iravis Hafner	. 2005	. 108
Iravis Hafner	. 2006	. 11/
Victor Martínez Travis Hafner	. 2007	. 114
Travis Hafner	. 2007	. 100
Mike Napoli	2016	101
Edwin Encarnacion	. 2017	. 107
Edwin Encarnacion	. 2018	. 107
José Ramírez	. 2018	. 105

Milestone Games/Seasons

100-RUN SEA	SONS (93)	
Ollie Pickering	1901	102
Bill Bradley	1902	104
Bill Bradley	1903	
loo lookoon		
Joe Jackson		
Joe Jackson		121
Joe Jackson	1913	
Ray Chapman		101
Tris Speaker	1916	102
Jack Graney	1916	106
Tris Speaker	1920	137
	1921	
Larry Gardner		101
	1921	
Charlie Jamieson	1923	
Tris Speaker	1923	
Charlie Jamieson	1925	109
Freddy Spurgeon	1926	101
Carl Lind	1928	102
Earl Averill	1929	
Dick Porter	1930	
Johnny Hodapp	1930	
Ed Morgan	1930	
Earl Averill	1930	102
Earl Averill	1931	140
Joe Vosmik	1932	106
Dick Porter	1932	
Earl Averill		116
Earl Averill	1934	
Hal Trosky	1934	
Earl Averill	1935	
Earl Averill	1936	136
Odell Hale	1936	126
Roy Hughes	1936	112
Hal Trosky	1936	
Lyn Lary		110
Hal Trosky	1937	
Earl Averill		121
Jeff Heath		104
Hal Trosky		106
Earl Averill	1938	101
Ben Chapman	1939	101
Lou Boudreau		116
Larry Doby	1949	
Al Rosen	1950	
Larry Doby	1950	
Larry Doby		104
Al Rosen	1952	
Bobby Avila	1952	102
Al Rosen	1953	115
Bobby Avila		112
Al Smith	1954	
	1955	
Vic Power	1959	
Dick Howser		101
Toby Harrah	1980	100
Toby Harrah	1982	100
Drott Dutlor	100/	100
Brett Butler	1985	106
Brett Butler	1986	108
Konny Loffon	1002	116
Carlas Da	1993	110
Carlos Baerga	1993	105
Kenny Lofton	1994	105
Kenny Lofton Albert Belle	1995	121
Jim Thome	1996	122
Albert Belle	1996	124
Kenny Lofton	1996	132
Kenny Lofton Jim Thome	1007	10/
JIII THOME	1331	104

n e	G	i a	m	е	S	/	0
4	OO DUN	CEA	CONC	100	MIT	٠	
Manr	00-RUN by Ramin by Lofton by Ramin by Ramin by Ramin by Ramin by Ramin by Lofton	SEA rez	50NS . 1998	(CC	и I 1) 08	
Kenn	y Lofton		. 1998		1	01	
Jim T	home		1999 1000)	1	01	
Robe	rto Alon	nar	1999	' 	1 1	38	
Oma	r Vizque	l	. 1999)	1	12	
Kenn	y Lofton	l	. 1999 2000))	1 1	10 07	
Oma	r Vizque	1	2000	,)	1	01	
Robe	rto Alon	nar	2000		1	11	
Jim I	nome Thome		2000 2001	·····	1 1	0b 01	
Robe	erto Alon home	nar	. 2001		1	13	
Jim T	home Lawton		2002		1	01	
Grad	v Sizem	ore	2004	· · · · · · · · · · · · · · · · · · ·	1 1	11	
Travi	y Sizem s Hafner	r	. 2006		1	00	
Grad	y Sizem y Sizem	ore	2006 2007		1 1	34 18	
Jhon	ny Peral y Sizem	ta	2007	······ }	1 1	04	
Grad	y Sizem	ore	2008		1	01	
Jose José	Ramíre: Ramíre:	Z 7	2017 2018		1 1	U/ 10	
Franc	cisco Lin	dor	2018		1	29	
Franc	cisco Lin	idor	2019		1	01	
	s Santa						
	radley Averill Hale	CYCL	ES (9)				
Bill B	radley Vorill		9/24/1	903 1033	at V	VSI PH	1
Odell	Hale		7/12/1	938	at V	VSF	Ϊ
I arrv	L)obv		6/4/	1952	at I	ત્ર()⊱	S
Andre	Horton e Thornto	 nn	11 4/22/	1970 1978) at at f	30.9 BAI	S
Travis	s Hatner		8/14/	200.	3 at	MIP	V
Rajai	Davis Bauers .		7/2/2	2016	at	TOF	?
Nan	CYCLES Lajoie Freema	, OPF	ONEN	ITS ((10)	DI	
Nap i Buck	Lajoie Freemai	n	.7/30/ 6/21/19	1901 903 י	VS. Vs. F	209 309	S
SKI IV	ieillio	5/	23/192	y vs	. SI	L(Z	()
Jimm	ie Foxx		8/14/	1933	VS	PH	11
Budd	Walker y Rosar Culbers		. 4/20/ . 7/19/	193 <i>1</i> 1940	at I	NΥ	ı Y
Leon	Culbers	on	.7/3/19	943	vs. I	309	3
Hoot	Evers	II	9/7/ וצכוד	1950 1085	at	DE.	ľ
Mark	Evers be McDo Teixeira		. 8/17/	2004	at	ΤΕ)	X
Tony	BOTH SID Bernaza	rd	LEA	L, G	/1/1	98	Ö
Carlo	s Baerga	a		4	/ 8/1	199	3
Rohe	Murray	 ar		4/. 7/	21/1 16/2	1994 200	1 1
Victor	rto Alom r Martíne	Z		7/	16/2	2004	4
Victor	r Martíne s Santar	Z		6	3/1/2	200	7
Vario Nick	is Santar Swisher	ıa		9/ 9/	13/2 15/2	201 201:	3
Carlo	Swisher s Santar	na		7/	27/2	2014	4
.losé	Ramírez	,		6/	17/2	M1.	7
José	Ramírez Ramírez s Santar	· · · · · · · · · · · · · · · · · · ·		9	1 3/2	201	7
Carlo	s Santar	na		7/	24/2	201	7
Carlo	s Santar cisco Lin	าล		8/	15/2	201	7
José	Ramírez	uUI		9/	24/2	2019	9
José	Ramírez	<u>.</u>		7/	26/2	202	0
José	Ramírez			8	3/6/2	2020	J

THREE-HOME RUN	GAMES, CLE (33)
Earl Averill9/17	7/1930 vs. WSH(1)
*Hal Trosky5/30	0/1934 vs. CWS(2)
Hal Trosky	7/5/1937 at STL(1)
*Ken Keltner	.5/25/1939 at BOS
Pat Seerey	. 7/13/1945 at NYY
*Larry Doby	.8/2/1950 vs. WSH
Bob Avila	.6/20/1951 at BOS
Al Rosen	4/29/1952 at PHI
*Bill Glynn	7/5/1954 at DFT(1)
Rocky Colavito (4) *Willie Kirkland7/	6/10/59 at BAL
*Willie Kirkland7/9	9/1961 vs. CWS(2)
Tony Horton5/2	24/1970 vs. NYY(2)
*George Hendrick	6/19/1973 vs. DET
Joe Carter	.8/29/1986 at BOS
Cory Snyder	5/21/1987 vs. MIN
Joe Carter	.5/28/1987 at BOS
*Brook Jacoby	.7/3/1987 vs. CWS
*Joe Carter	6/24/1989 at TEX
Joe Carter	7/19/1989 at MIN
Albert Belle	9/6/1992 vs. SEA
Carlos Baerga	. 6/17/1993 at DET
*Jim Thome 7	7/22/1994 vs. CWS
*Albert Belle	9/19/1995 at CWS
Matt Williams	4/25/1997 at MIL
*Manny Ramírez	9/15/1998 vs. TOR
Manny Ramírez	.8/25/1999 at OAK
Ellis Burks	6/19/2001 vs. MIN
Jim Thome	7/6/2001 vs. STL
Victor Martínez	7/16/2004 at SEA
Travis Hafner	7/20/2004 at ANA
Shin-Soo Choo	
Lonnie Chisenhall	6/9/2014 at TEX
Edwin Encamacion	5/ 2/2018 vs. TEX
*Consecutive at bats	
THREE HOME BUILD	CAMES ODD/27)
THREE-HOME RUN Joe Hauser	8/2/102/1 vs DUA
Goose Goslin F	10/2/ 1024 VO. 171A

*Consecutive at bats
THREE-HOME RUN GAMES, OPP (27)
THREE-HOME RUN GAMES, OPP (27) Joe Hauser8/2/1924 vs. PHA
Goose Goslin 6/19/1925 vs. WSH
Jimmie Foxx7/10/1932 vs. PHA
Ted Williams 7/14/1946(1) at BOS
Joe DiMaggio 5/23/1948(1) vs. NYY
Ted Williams 6/13/1957 vs. BOS
Rocky Colavito7/5/1962 vs. DET
Steve Boros8/6/1962 vs. DET
Bob Allison 5/17/1963 vs. MIN
Ken Harrelson 6/14/1968 vs. BOS
Bobby Murcer6/24/1970(2) at NYY
Carney Lansford9/1/1979 vs. CAL
Otto Velez5/4/1980(1) at TOR
Mark McGwire 6/27/1987 vs. OAK
Mickey Brantley9/14/1987 at SEA
Wally Joyner10/3/1987 at CAL
Cecil Fielder6/6/1990 vs. DET
Joe Carter8/23/1993 at TOR
Mike Stanley8/10/1995(1) at NYY
Bobby Higginson 6/24/2000(2) vs. DET
Carlos Pena5/19/2003 vs. DET
Larry Walker6/25/2004 vs. COL
Paul Konerko7/7/2009 at CWS
Dan Johnson 10/3/2012 vs. CWS
Max Kepler8/1/2016 vs. MIN
Eddie Rosario6/3/2018 at MIN
Max Kepler6/6/2019 vs. MIN

CLUB BATTING/SEASON

Highest batting average	1921	Most sacrifice hits	195 1906
Lowest batting average	1968	Most sacrifice flies	74 1980
	.2282020 (60G)	Most HBP	103 2008
Highest slugging pct	4841994(113G)	Most bases on balls	7431999
	.4791995(144G)	Most strikeouts	13322019
Lowest slugging pct	1910	Fewest strikeouts	3312x, 1926
Most games	1641964	Most stolen bases	210 1917
Most at-bats	5702 1986	Fewest stolen bases	191945
Fewest at-bats	4773 1903	Most caught stealing	92 1920
Most runs	10091999	Most grounded into double play	165 1980
Fewest runs	1972	Fewest grounded into double play	94 1941
Most hits	17151936	Most left on base	12602000
Fewest hits	12101915	Fewest left on base	995 1959
Most singles	12181925	Most times shutout	24 1914
Most doubles	1930	Most .300 hitters	9 1921
Fewest doubles	156 1966	Most players w/30SB	3 3x, 1987
Most triples	1920	Most games held to one hit (or fewer)	4 1915
Fewest triples	2x, 2019	Most games held hitless	2 1910
Most extra-base hits	576 1996	Most players, 10 HR	10 3x, 2019
Most total bases	2700 1996	Most players, 20 HR	2001
Most RBI	1999	Most players, 100 RBI	1999
Fewest RBI	1972	Most players, 70 RBI	7 2004
Most sacrifices	262 1917	Most players, 50 RBI	9 4x, 2005
Excludes 2020 60-game season	totals	Most players, 250 total bases	5 2x, 2016

MOST	CONSECUTIVE	EGAM	ES PLAYED	, CLUB HISTOF	RY
Player	Dates	Games	Player	Dates	Games
Joe Sewell	9/13/1922-4/30/1930	1103	Harry Bay	6/5/1902-9/15/1904	368
Earl Averill	4/14/1931-6/25/1935	673	Bill Bradley	8/1/1903-8/28/1905	320
Toby Harrah	8/19/1979-4/16/1983	473	Joe Sewell	9/12/1920-9/8/1922	312
Larry Gardner	4/25/1919-10/1/1921	446	Elmer Flick	9/1/1902-10/3/1904	309
Grady Sizemore	8/26/2005-4/26/2008	382	Mike Hargrove	6/16/1979-6/6/1981	306

Pos.	Player	Year	No.
С	Victor Martinez	2004	101
1B	Hal Trosky	1936	162
2B	Joe Gordon	1948	124
SS	Joe Sewell	1923	109
3B	Al Rosen	1953	145
ĹF	Albert Belle	1996	142
CF	Earl Averill	1931	143
RF	Manny Ramírez	1999	165
DH	Travis Hafner	2006	110

BIG INNINGS

The five highest scoring innings in Indians history are:
14 runs on April 18, 2009 at New York Yankees, second inning
14 runs on June 18, 1950 vs. Philadelphia As, first inning 13 runs on July 7, 1923 vs. Boston, sixth inning 13 runs on April 10, 1977 at Boston, eighth inning 12 runs on September 10, 1999 at Chicago, sixth inning

CLUB BATTING/GAME, Inning, DH

HITS	Most runs, season opener* 21vs. St. Louis, 4/ 14/1925	Most intentional walks, game, 9 innings 4many, 8/ 20/1993 at Boston
9 Inning	MOST AT-BATS, GAME	Most intentional walks, ext. inning game
29vs. St. Louis, 8/12/1948 (G2)		5many, vs. Boston, 5/17/1980
Extra innings*	9 innings	STRIKEOUTS
33vs. Philadelphia, 7/10/1932(18IP)	55 at St. Louis, 8/12/1948 (G2)	
Inning	Most at-bats, game, extra innings	Most strikeouts, game, 9 innings
13 at New York (AL), 4/18/2009	83vs. Philadelphia, 7/ 10/1932	17 3x, last 9/16/2013 at KC
Most Extra Base Hits, Inning	Most players, two or more runs in one inning	Most strikeouts, game, extra innings
8 at New York (AL), 4/18/2009	52x, at NYY, 4/18/2009	21 at Seattle, 9/ 28/1986
Most hits, pinch-hitter*	Runs scored in all 9 innings*	Most successive strikeouts
42x, vs. Boston, 9/21/1967	vs. Boston, 7/7/1923, G1 (Did not bat	7vs. Kansas City, 8/ 29/2010
Most hits, shutout loss	in 9th)	Longest game without a strikeout
14vs. Washington, 7/10/28	LONGEST GAMES	16 innings, vs. New York, 6/7/1936
Fewest hits, extra-inning game* 1vs.Chicago, 9/6/1903	Longest game, innings	STOLEN BASES
	22 at Minnesota, August 31, 1993	Most stolen bases, game
Most players five or more hits, 9.0 IP	Longest game, time, 9 innings, road	84x, vs. LA Angels, 8/12/2016
22x, 5/14/2014 at Toronto	4:22 at New York-AL, May 29, 2010	Most steals, opponent, game
Most players 5 or more hits, ext. innings	Longest game, time, 9 innings, home	9 at Washington, 8/18/1910
3 vs Philadelphia 7/10/1932	4:19 April 28, 2009 vs. Boston	Most caught stealing, game
3vs. Philadelphia, 7/10/1932 (18 innings)	Longest game, time extra innings	6 at Washington, 7/10/1920 (G2)
Most plate appearances, inning	6:36 vs. Minnesota, May 7, 1995	Most caught stealing, game, opponent
172x, at New York-AL, 4/18/2009	Longest 1-0 game won	45x, last 4/24/1976 vs Oakland
	15 innings, vs. Baltimore, 5/14/1961	Most sacrifice hits, game
Most players at least one hit, 9 IP	Longest 1-0 game lost	72x, at New York-AL, 7/10/ 1914 (G1)
14,vs. St. Louis, 8/ 12/1948	17 innings, at Chicago (AL), 9/ 13/1967	
Fewest at bats, game, 9 innings*	LONG HITS	Most sacrifice hits, inning
23 at Chicago (AL), 5/9/1961	Most singles, game	3
RUNS	24vs. New York, 7/ 29/1928	Most grounded into double play, game
Inning	Most extra base hits, game*	6 2x, last at CWS, 8/7/ 2009
142x, at New York-AL, 4/18/2009 (2nd inning)	5 at Minnesota, 7/13/1996	Most sacrifice flies, game
Most runs, inning by opponent	Most doubles, game*	4 6x, vs. Anaheim, 7/28/ 1997
13	12vs, Minnesota, 7/13/1996	Fewest hits DH
(8th inning)	Most triples, game	2vs. Boston, 4/12/1992 (0 & 2)
Most runs, inning with two out*	6 6/ 3, 1916 vs. Boston	Most hit by pitcher, game
13,vs. Boston, 7/7/1923	Most triples, inning	4
Most consecutive unanswered runs		LEFT ON BASE
35 8/28 to 9/1/2004	3many, last 6/ 24/2016 at Detroit (4th inn.)	Most LOB game, 9 innings
Most runs, game	Most triples with bases filled, game	18 at Kansas City, 5/ 1/1985
27,vs. Boston, 7/7/1923 (G1)	2vs. New York, 7/27/1978	Most LOB game, extra innings
Most runs, combined, ext inning game	Most total bases, game	24vs. Philadelphia, 7/ 10/1932
35vs. Philadelphia, 7/10/1932	502x, New York-AL, 4/18/2009	Most LOB game, shutout game, 9 IP
(18 innings)	WALKS	142x, vs. CWS, 7/ 9/1931
Most runs, start of game, none out	Most bases on balls, game	
8,2x, vs. KC, 5/ 9/1995	18vs. Boston, 5/ 20/1948	Most LOB game, shutout game, extra innings 1
Most runs, shutout game	Most bases on balls, doubleheader	6vs. KC on 9/15/ 1966
22 at New York, 8/31/2004	23vs. Philadelphia, 6/ 18/1950	Most consecutive games,
Most runs, shutout game by opponent	Most bases on balls, inning	10 or more hits
21 at Detroit, 9/ 15/1901	7vs. Philadelphia, 6/18/1950	18 1925 (tied MLB Record)
Most runs, game, both clubs, 9 innings	Most bases on balls, bases loaded, gm	Most consecutive games, scoring
35, at St. Louis, 4/14/1925, Cleveland 21, St. Louis 14,	5 6/6/1949 vs. PHI	first run
	Most bases on balls, bases loaded, inning	16 July 2013
Most runs, doubleheader shutout	4 many, last vs. CIN, 5/17/2016	•
23vs. Boston, 6/23/1931	,,,,,	

^{*} American League Record

INDIVIDUAL LIFETIME BATTING RECORDS

Highest batting average. Highest slugging pct Highest on-base pct Most seasons Most games Most consecutive games Most at bats Most runs Most hits Most singles Most doubles		Manny RamírezTris SpeakerTerry TurnerJoe SewellNap LajoieEarl AverillNap LajoieNap LajoieTris Speaker	Most grounded into double play	337 13 724 3200 1084 	Jim Thome Manny Ramírez Earl Averill Earl Averill Jim Thome Jim Thome Menument
Most doubles Most triples Most sac flies Most sac hits	121 62	Earl Averill Omar Vizquel	Most stolen bases Most caught stealing Most pinch hits Most hit by pitch	110(41	Charlie Jámieson Dale Mitchell
WIOSt 300 HILS	554	ray Onapinan	moot me by piton		

ALL-TIME ROOKIE RECORDS

Highest batting average	408	Joe Jackson	1911
		Joe Jackson	
Most doubles	45	Hal Trosky/Joe Jackson	1934/1911
		Joe Jackson	
Most homers (LH)	35	Hal Trosky	1934
Most homers (RH)	37	Al Rosen	1950
Most total bases	374	Hal Trosky	1934*
		Joe Jackson	
Most runs batted in	142	Hal Trosky	1934
Most at-bats (LH)	625	Hal Trosky	1934
Most at-bats (RH)	650	Carl Lind	1928
Most bases on balls (LH)	106	Les Fleming	1942
		Al Rosen	
Most strikeouts (LH)	101	Bob Chance	1964
Most strikeouts (RH)	123	Cory Snyder	1986
Most stolen bases	66	Kenny Lofton	1992*
* Led American League		·	

INDIANS WHO HAD SIX HITS IN ONE GAME

Player	Date	Player	Date
Erwin Harvey (9)	April 25, 1902	Jim Fridley (9)	April 29, 1952
Frank Brower (9)	August 7, 1923	Jorge Orta (9)	June 15, 1980
George Burns (9)	June 19, 1924	Carlos Baerga #	April 11, 1992
John Burnett*#	July 10, 1932	Omar Vizquel (9)	August 31, 2004
Bruce Campbell (9)	July 2, 1936		
*Collected 9 hits in 11 times at	t bat in 18-inning game for M.L. red	ord; # Extra inning game.	

INDIANS WHO HAVE HIT HOMERS IN FIRST AT BAT OF THE SEASON

Charlie Jamieson, 1925 Julio Franco, 1988 Grady Sizemore, 2007

INDIANS WHO HAVE HIT HOMERS IN FIRST M.L. AT BAT

Earl Averill - April 16, 1929 vs. Detroit Jay Bell — September 29, 1986 at Minnesota Kevin Kouzmanoff — September 2, 2006 at Texas

INDIANS WHO HAVE HAD 8 OR MORE RBI IN ONE GAME

Chris James (9), on May 4, 1991 Lonnie Chisenhall (9), on June 9, 2014 Earl Averill (8), on July 12, 1930

Pat Seerey (8), on July 13, 1945 Bill Glynn (8), on July 5, 1954 (G1) Manny Ramírez (8), on September 24, 1999 Ben Broussard (8), on April 27, 2006 vs. Boston

Individual Batting/Season

		,
Highest batting avg. (season)408 Joe Jackson (1911)	Most extra-base hits, switch hitter 91 José Ramírez (2017)	Most sacrifice hits (no SF)46 Bill Bradley (1907)
Highest slugging pct714 Albert Belle (1994)	Fewest extra base hits 10 Felix Fermin (1989) (a)	Most sacrifice flies16 Juan Gonzalez (2001)
Highest on-base pct	Most total bases405 Hal Trosky (1936)	Most hit by pitch20 Ryan Garko (2007)
Most games163 Leon Wagner (1964)	Fewest RBI, season (502 PA min.)21 Felix Fermin (1989)	Most stolen bases75 Kenny Lofton(1996)
Most at bats (LH)662 Kenny Lofton (1996)	Josh Clarke (1908) Most RBI (LH)162	Most caught stealing27 Tris Speaker (1916)
Most at bats (RH)663 Joe Carter (1986)	Hal Trosky (1936) Most RBI (RH)165	Most grounded into double play 28 Julio Franco (1986)
Most at-bats, switch hitter661 Francisco Lindor (2018)	Manny Ramírez (1999) Most RBI (switch-hitter)120	Fewest grounded into double play2 4x, Michael Bourn (2013)
Most hits	Roberto Alomar (1999)	Longest hitting streak31 Nap Lajoie (1906)
Most 200 hit seasons	Most runs	Consecutive games, 1 or more RBI11 Odell Hale (13), 1935; Larry Gardner (24), 1920
Most hits and walks311 Tris Speaker (1920, 1923)	Robbie Alomar (1999)(c) Most bases on balls (LH)127	Most pinch-hits19 Bob Hale (1960)
Most hits home (since 1918) 135 Earl Averill (1936)	Jim Thome (1999) Most intentional walks18	Most consecutive pinch-hits5 Jerry Browne (1991); Bob Hale (1960)
Most hits road (since 1918)119 Lou Boudreau (1948)	2x, Jim Thome (2002) Most bases on balls (RH)109 Andre Thornton (1982)	Most consecutive games, no strikeouts115 Joe Sewell (1929) (a)
Most singles172 Charley Jamieson (1923)	Most bases on balls (SH)113 Carlos Santana (2014)	20 or more doubles, triples,HR Jeff Heath (1941) (a)
Most doubles64 George Burns (1926)	Most strikeouts (LH)185 Jim Thome (2001)	50 doubles, ten triples, 25 home runs Grady Sizemore (2006)
Most doubles, switch hitter 56 José Ramírez (2017)	Most strikeouts (RH)194 Mike Napoli (2016)	Most five-hit games, season3 Joe Carter (1986)
Most triples26 Joe Jackson (1912) (a)	Fewest strikeouts4 Joe Sewell (1925, 1929)(c)	Tris Speaker (1923) Most games, four extra base hits,
Most extra-base hits 103 Albert Belle (1995)	Most sac hits (including SF)67 Ray Chapman (1917) (b)	season2 G George Burns (1924), Lou Fonseca
(a) Ties American League Record, (b) Majo	r League Record, (c) American League Record	(1929), Francisco Lindor (2018)(a)

INDIANS WHO HIT FOUR HOMERS IN ONE GAME

Rocky Colavito on June 10, 1959 in Baltimore

FOUR STRAIGHT HOME RUNS IN ONE INNING (6TH INNING)

July 31, 1963 vs. California Angels

Woodie Held, Pedro Ramos, Tito Francona, Larry Brown

INDIANS WHO HIT TWO GAME-TYING AND/OR GO-AHEAD HR, SAME GAME

Larry Doby (8/30/1958 at KC); Willie Kirkland (6/14/1963 vs. WSH); Ben Broussard (9/13/2005 vs. OAK); Yan Gomes (9/1/2015 at TOR); Michael Brantley (9/10/2015 vs. DET)

TEAM HOME RUN RECORDS

Most, Season (221) -- 2019 Most Grand Slam Homers (14) — 2006 (Tied MLB record) Most Pinch-Hit Homers (9) — 1965 and 1970

Most Homers in a Game (8) — at Milwaukee (April 25, 1997), at Seattle (July 16, 2004) Consecutive Game Home Run Streak (19) — 2000 (May 7-28) Most Homers in Consecutive Games (40 in 19 games) — 2000

Individual Batting/Game, inning

Most at-bats11 ^(a) Johnny Burnett, July 10, 1932 vs. Philadelphia;	Most bases on balls, game6 ^(a) Andre Thornton, May 2, 1984 (extra innings) at BAL				
Ed Morgan, July 10, 1932 vs. Philadelphia Most at-bats, doubleheader29(a)	Most walks, 9.0 IP game5, many players last by Jim Norris, July 8, 1977 vs. Toronto				
Ted Uhlaender, Sept. 14, 1971 vs. Washington(29.0IP)	Most strikeouts, game5(a) 4x, last by Jim Thome, April 9, 2000 at Tampa Bay				
Most runs	Most strikeouts, two consecutive games8(a)				
Most hits, 9.0 inning game	Pedro Ramos, August 19 and 23, 1963 Most GIDP, game				
Most hits, extra inning game9 John Burnett, July 10, 1932 vs. Philadelphia	last on April 9, 2004 by Jody Gerut at Kansas City				
Most hits, two consecutive games	Most stolen bases, game5 Alex Cole, 5/3/1992 vs. CAL and 8/1/1990 vs. KC; Kenny Lofton, September 3, 2000 vs. Baltimore				
Most consecutive hits11 Tris Speaker, July 8-10, 1920	Most stolen bases of home, game				
Most one base hits, extra inning game7 ^(b) John Burnett, July 10, 1932 vs. Philadelphia	Most sacrifice bunts, game4 ^(a)				
Most one base hits, doubleheader8(a) Earl Averill, May 7, 1933 vs. NY Yankees	Ray Chapman, August 31, 1919 vs. CWS; Felix Fermin, August 22, 1989 vs. SEA				
Most doubles, game	Most sacrifice flies, game2 many players, last Edwin Encarnacion, July 6, 2018				
Most consecutive doubles, game4 ^(a) Lou Boudreau, 7/14/46 vs BOS(1); Vic Wertz,	Two doubles, one inning Duane Kuiper, August 30, 1981 vs. Seattle				
9/26/56 vs KC; Sandy Alomar, 6/6/1997 at MIN	Double/triple, one inning Jerry Browne, May 4, 1991 at Oakland				
Most triples3, five players ^(a) last done by Ben Chapman, July 3, 1939 at Detroit	Two home runs, one inning Carlos Baerga, April 8, 1993 vs. NY Yankees Home run/double, one inning				
Most triples with bases filled2 ^(a) Duane Kuiper, July 27, 1978 at NYY (2)					
Most total bases, game16 ^(a) Rocky Colavito, June 10, 1959 at Baltimore	Josh Donaldson, September 28, 2018 at KC Home run/triple, one inning				
Most extra base hits, game	Luis Rivas, September 26, 2007 vs. Seattle(G1) Most total bases, inning8 Carlos Baerga, April 8, 1993 vs. NY Yankees				
Kelly Shoppach, July 30, 2008 vs. Detroit; (3 doubles and 2 home runs)	Most extra base hits, inning				
José Ramírez, Sept. 3, 2017 at Detroit; (3 doubles and 2 home runs)	Most RBI, inning6 ^(a) Matt Williams, August 27, 1997 at Anaheim				
Same game, two hits, one inning2 ^(a) John Hodapp, July 24, 1928 vs. NY Yankees	Most bases on balls, inning2, many times last by Michael Brantley, Sept. 15, 2018 vs. DET				
Most consecutive extra base hits	Most strikeouts, inning2, many times last by Edwin Encarnacion, April 30, 2017 vs. SEA				
games) (3 doubles and 4 home runs) Most extra bases on long hits12(a)	Most runs scored, consecutive games				
Rocky Colavito, June 10, 1959 at Baltimore Most RBI, game9	Most hit by a pitch, game3 Austin Kearns, July 5, 2010 at Texas				
Chris James, May 4, 1991 at Oakland Lonnie Chisenhall, June 9, 2014 at Texas	Most intentional walks, game4 Jeff Heath, July 14, 1941 vs. Boston				
Most RBI, doubleheader11 Earl Averill, 9/17/30 (DH, tied AL record) vs. WSH	Most times reached base, via error3 5x, last Luke Carlin, May 29, 2012 vs. KC				
Most RBI, two consecutive games12 Hal Trosky, Sept. 15-16, 1936 vs. Boston Vic Wertz, Sept. 13-14, 1957 at Boston	(a) Ties American League Record				

⁽b) Major League Record

⁽c) American League Record

Club Home Runs

Most, game	Most, season223 2019 (162 games)
Most, game (home)7 vs. Philadelphia, April 30, 2013	Most allowed, season219 1987 (162 games)
Most, game by opponents7 Milwaukee, April 29, 1980;	Most, season, home133 1970 (81 games)
Oakland, July 6, 1990; Texas, August 1, 2003	Most, season, road
Most, inning4 vs. Los Angeles, July 31, 1963; at Seattle, July 16, 2004	Most pinch-hit, season
at Detroit, June 26, 2016	Most by pitcher (1949)11
Most, inning by opponent4 vs. Detroit, May 27, 1957; vs. Detroit, July 29, 1974;	Most lead-off homers, season
vs. Kansas City, June 29, 2001 Most, individual players, game6	Most grand slams, season,14 (c) 2006 (162 games)
at Seattle, July 16, 2004 at New York-AL, April 18, 2009 vs. Philadelphia, April 30, 2013	Most grand slams allowed, season,17 2008 (162 games)
Three consecutive home runs12	Most extra innings, season9, 196
last done at Texas, June 18, 2019 Most in succession, game4	Most consecutive games with HR19 May 7-28, 2000 (40 HR)
vs. Los Angeles, July 31, 1963 Most home runs, start of game2	Most consecutive games with HR, start of season14 March 31-April 17, 2002 (21 HR)
vs. Detroit, June 19, 1971; at Kansas City, July 21, 2002 at Kansas City, May 23, 2007 vs. Chicago, September 22, 2011 vs. New York-AL, July 8, 2016	Most home runs in consecutive games in which home runs were made
vs. New York-AL, July 8, 2016 vs. Detroit, September 15, 2018	Most consecutive games, two or more HR May 13-21, 1962
Most home runs, start of season5 * at Texas, April 27, 1995	Most players 30 home runs
Most shutout game, no other runs4	
vs. New York, August 2, 1956	Most players 20 home runs
4 home runs/4 runs scored, game 4x, last vs. New York, April 23, 1987	Most players 10 home runs10
Most grand slams, game2	2009, 2013 and 2019 (162 games)
at Minnesota, April 22, 1988; at Toronto, September 24, 1999 vs. LA Angels, July 25, 2017	Most players, three or more home runs in a game, season
Most grand slams, game, opponent2 Minnesota, July 18,1962; Detroit, June 24, 1968;	Most home runs, 4 consecutive games17 July 19-22, 1994
Baltimore, August 14, 1998	Most players, two or more home runs in a game
Most pinch-hit, game	last on August 15, 2019 at New York-AL (Ramírez/Santana)

TRIBE TRIOS WITH OVER 100 HOME RUNS

The Indians have eight seasons in which three players have combined for more than 100 home runs. In 1995, Albert Belle (50), Manny Ramírez (31), and Jim Thome (25) combined for 106 home runs. Paul Sorrento also hit 25 home runs in 1995. In 1996, Belle (48), Thome (38), and Ramírez (33) combined for 121 home runs. In 1997, Thome (40), David Justice (33), and Matt Williams (32) combined for 105 home runs. In 1998, Ramírez (45), Thome (30), and Travis Fryman (28) combined for 103 home runs. In 1999, Ramírez (44), Thome (33), and Richie Sexson (31) combined for 108 home runs. In 2001, Jim Thome (49), Juan Gonzalez (35), and Roberto Alomar (20) combined for 104. In 2002, Thome (52), Ellis Burks (32) and Karim Garcia (16) combined to hit 100, in 2017 Edwin Encarnacion (38), Francisco Lindor (33) and Jose Ramírez (29) did it. The same trio achieved the feat in 2018 as well: Lindor (38), Ramírez (39) and Encarnacion (32)

Individual Home Runs

Most, game	Most, two months31 Albert Belle, August-September, 1995
Most, inning	Most, lead-off9 Francisco Lindor, 2018
Most, two games	Most grand slams, season6 ^(d) Travis Hafner, 2006
Albert Belle, Sépt. 18 (2), Sept. 19 (3), 1995; Matt Williams, April 25 (3), April 26 (2), 1997; Manny Ramírez, Sept. 15 (3), Sept. 16 (2), 1998;	Most "walk-off" HR, season3 Tito Francona (1959), Cory Snyder (1987), Albert Belle (1996) and Jim Thome (2001)
Travis Hafner, July 19 (2), July 20 (3), 2004 at ANA Most, three games6 ^(d)	Most consecutive pinch-hit home runs2 Gary Alexander, July 5 & 6, 1980 vs. NYY
Manny Ramírez, Sept. 15 (3), Sept. 16 (2), Sept. 17 (1) 1998	Most seasons, 20 or more9 Jim Thome, 1994-2002
Most, five games	Most consecutive seasons, 20 or more9 Jim Thome, 1994-2002
Most home runs, consecutive at bats4 ^(d)	Most seasons, 30 or more7 Jim Thome, 1996-2002
Manny Ramírez, Sept. 15-16, 1998, Willie Kirkland, July 9-13, 1961, Rocky Colavito, June 10, 1959 at BAL	Most consecutive seasons, 30 or more7 Jim Thome, 1996-2002
Most consecutive games with HR7 Jim Thome, June 25-July 3, 2002	Home run in first plate appearance with Indians Earl Averill, April 16, 1929 vs. DET; Jay Bell, September 29, 1986 at MIN
Most, three or more in a game, season2 Joe Carter, June 24 (@TEX), July 19,1989 (@MIN)	Kevin Kouzmanoff, September 2, 2006 at Texas George Kottaras, May 4, 2014 vs. CWS
Most, three or more in a game, career4 Joe Carter, 1989 (2), 1987, 1986	Home run in first two plate appearances with CLE George Kottaras, May 4, 2014 vs. CWS
Most, multi-home run games, season8 Manny Ramírez, 1998; Albert Belle, 1995	Most home runs, first 2 major league games2 Earl Averill, April 16 and 17, 1929; Manny Romfort Scattember 23, 1003;
Most, multi-home run games, career26 Jim Thome and Albert Belle	Manny Ramírez, September 23, 1993; Josh Bard, August 23 and 24, 2002; Kevin Kouzmanoff, September 2 and 3, 2006
Most, both sides of plate, same inning2 Carlos Baerga, April 8, 1993 vs. NY Yankees	Most by two players, season86 Albert Belle (48) and Jim Thome (38), 1996
Most grand slams, two consecutive games2 ^(d) Jim Busby, July 5 (@DET)and 6(@KC), 1956	Doubleheader, hitting HR in each game4 Earl Averill, Sept. 17, 1930 vs. Washington
Most season (LH)	Longest game ended by HR19 innings three times, last Carlos Santana, July 1, 2016 at Toronto
Most season (RH)50 Albert Belle, 1995	Most homers, extra innings2(c) Willie Kirkland (11th/19th)June 14, 1963 vs WSH(G2)
Most season (switch hitter)39 José Ramírez, 2018	Most pinch hit HRs
Most season, rookie	Most pinch hit grand slams, season2 Ben Broussard, 2004
Most, home30 Hal Trosky, 1936; Jim Thome, 2001, 2002	Most consecutive games, start of the season3 Grady Sizemore, 2007
Most, road26 Albert Belle, 1996	(c) Tied American League Record, (d) Tied Major League Record
HOME RUNS, BY MONTH, INDIV. Albert Belle Sept/Oct, 1995 17 Albert Belle August, 1995 14 Hal Trosky July, 1937 13 Jim Thome June, 1997 12 Andre Thomton. June, 1984 12 Al Rosen May, 1954 12 Albert Belle May, 1996 12	t/Oct. 51 2019. May 47 ust 50 1987 Sept/Oct 43 47 1964 July 43 5 50 1985 August 43 49 2003 August 43
Albert Belle April. 19969	

Miscellaneous Records

FATHERS AND SONS WHO PLAYED FOR CLEVELAND

Howard Earl (1929-39) and Earl Douglas Averill (1956, 1958) Jim, Sr. (1916-22) and Jim Bagby, Jr. (1941-45) Tito (1959-64) and Terry Francona (1988) Buddy (1972-78) and David Bell (1995, 1998) Camilo (1965) and Mark Carreon (1996) Dave (1973-74) and Shelley Duncan (2010-12)

BROTHERS WHO PLAYED FOR CLEVELAND

Joey (1998) and Alex Cora (2005)
Sandy (1990-2000) and Robert Alomar (1999-2001)
Dick (1957-59) and Larry Brown (1963-71)
Vean (1911-14) and Dave Gregg (1913)
Bill (1907-09) and Harry Hinchman (1907)
Jim (1959-63, 1974-75) and Gaylord Perry (1972-75)
Herbert (1994-96) and Chan Perry (2000)
Joe (1920-30) and Luke Sewell (1921-32, 1939)
Jesse (1903) and George Stovall (1904-11)
Jolbert Cabrera (1998-2002) and Orlando Cabrera (2011)

HOME EIEI	D HOMEDS	(4004 2020)

			Home Field	Indians Season
Year	Indians	Opponents	Total	Total
1994	(c)87	44	131	167
1995	99	60	159	207
1996	102	75	177	218
1997	96	89	185	220
1998	104	83	187	198
1999	110	109	219	209
2000	122	87	209	221
2001	116	84	200	212
2002	95	76	171	192
2003	69	72	141	158
2004	70	94	164	184
2005	91	78	169	207
2006	94	74	168	196
2007	100	68	168	178
2008	89	65	154	171
2009	66	72	138	161
2010	64	70	134	128
2011	89	69	158	54
2012	64	85	149	136
2013	87	78	165	71
2014	72	72	144	142
2015	61	88	149	141
2016	99	102	201	185
2017	95	90	185	212
2018	107	103	210	216
2019	107	113	220	223(b)
2020	25	35	60	59

(b) Cleveland Record (c) 1st year at Progressive Field

INDIANS MISCELLANEOUS RECORDS

Most players, season 59: 2002 Most pitchers, season 32: 2000 (American League Record) Most position players, season 31; 1912 Most players, 9.0 IP game 24, 2x, last Oct. 1, 2017 vs. Chicago-AL Most players, extra inning game 27, Sept. 9, 1989 vs. Toronto (16.0 IP) Fewest players, season 24: 1904 Longest game, innings 22; at Minnesota, August 31, 1993 4:22, at New York-AL, Longest game, time, 9 IP, road May 29, 2010 4:19; April 28, 2009 Longest game, time, 9 IP, home vs.Boston Longest game, time extra innings 6:36; vs. Minnesota, May 7, 1995 Longest winning streak 22; 2017 (American League record) Longest losing streak Largest deficit overcome@ 12 runs. August 5, 2001 vs. Seattle Largest blown lead@ 12 runs; 15-3, at PHI, June 15, 1925 @ Tied Major League Record Largest margin of victory 24: vs. Boston. July 7, 1923 (27-3 win) 21; at Minnesota Largest margin of defeat June 4, 2002 (23-2 loss) 21; at Detroit, Sept. 15, 1901 (21-0 loss) Youngest to play for Indians Bob Feller; 17 y/o 1936 Oldest to play for Indians Phil Niekro: 48 v/o. 1987 Most home wins 59; 1954 27: 1915 Fewest home wins 52; 1971, 1991 18: 1954 Most home losses Fewest home losses Best home record 59-18; 1954 29-52; 1971 Worst home record

Indians games, 20 innings or more

22; at Minnesota, August 31, 1993

Most road wins

Fewest road wins

Most road losses Fewest road losses

Best road record Worst road record

21; at Chicago, 5/26/1973 (completed on 5/28/73 Chicago)

53; 2017 19; 1914

59; 1985 25; 1954

52-25; 1954 19-55; 1914

20; vs. Washington, September 14, 1971 (game 2) (completed on 9/20/71 at Washington)

Indians games, longest by time

6:36, May 7, 1995 vs. Minnesota (17IP) 6:30, April 11, 1992 vs. Boston (19IP) 6:17, August 31, 1993 at Minnesota (22IP) 6:15, Sept. 14, 1971 vs. Washington (20IP) 6:13, July 1, 2016 at Toronto (19IP) 4:50, Sept 30, 2020, G2 ALWC vs. New York-AL (9 IP+, longest 9.0IP in MLB history, regular or postseasony

Year-by-Year Pitching and Defense Stats

YEAR	ERA	RUNS	CG	SHO	SV	BB	SO	E	DP	FLD%
1901	4.12	@831	122	7	@4	464	334	329	99	.942
1902	3.28	667	116	@16	3	411	361	287	96	.950
1903	2.73	579	@125	@20	1	*271	521	322	@99	.946
1904	2.22	482	*141	20	0	285	627	255	86	.959
1905	2.85	587	@140	16	0	334	555	233	84	.963
1906	@2.09	482	@133	*27	4	365	530	@217	@111	@.967
1907	2.26	525	127	20	5	362	513	264	@137	.960
1908	@*2.02	457	108	18	5	328	548	257	95	.962
1909	2.40	532	110	15	5 3	348	568	278	@110	.957
1910	2.88	657	92	13	5	488	617	248	112	.964
1911	3.36	712	93	6	6	552	675	302	@108	.954
1912	3.30	681	94	7	7	523	622	287	124	.954
1913	2.54	536	93	18	5	502	689	242	124	.962
1914	3.21	@709	69	9	3	666	688	300	@119	.953
1915	3.13	670	62	11	10	518	610	280	82	.957
1916	2.90	602	65	9	16	467	537	232	130	.965
1917	2.52	543	73	20	@22	438	451	242	136	.964
1918	2.64	*447	78	5	@13	343	364	207	82	.962
1919	2.94	537	80	10	@10	362	432	201	102	.965
1920	3.41	642	94	11	7	@401	466	184	124	.971
1921	3.90	712	81	@11	14	@431	475	204	124	.967
1922	4.59	817	76	@14	7	464	489	202	147	.968
1923	3.91	746	77	@10	11	465	407	226	143	.964
1924	4.40	814	@87	7	7	503	315	205	130	.967
1925	4.49	817	@93	6	9	493	345	210	146	.967
1926	3.40	612	@96	@11	4	@450	381	173	153	.972
1927	4.27	766	72	5	8	508	366	201	146	.968
1928	4.47	@830	71	4	15	511	416	221	@187	.965
1929	4.05	736	80	8	10	488	389	198	@162	.968
1930	4.88	@915	68	5	14	528	442	237	156	.962
1931	4.63	833	76	6	9	561	470	232	143	.963
1932	4.12	747	94	6	8	@446	439	191	129	.969
1933	@3.71	669	@74	@12	7	465	437	156	127	.974
1934	4.28	763	72	8	19	582	554	172	164	.972
1935	4.15	739	67	12	@21	@457	498	177	147	.972
1936	4.83	862	74	6	12	607	619	178	154	.971
1937	4.39	768	64	4	15	566	630	159	153	.974
1938	4.60	782	68	5	@17	681	@717	151	145	.974
1939	4.08	700	69	10	13	602	614	180	148	.970
1940	@3.63	637	72	@13	22	512	686	@149	164	@.975
1941	3.90	668	68	10	19	660	617	@142	158	@.976
1942	3.59	659	61	12	11	560	448	163	175	.974
1943	3.15	577	64	14	20	606	585	157	@183	.975
1943	3.65	@677	48	7	@18	621	524	165	@192	@.974
1945	3.31	548	76	14	12	501	497	@126	149	@.977
1946	3.62	638	63	16	13	649	789	147	147	.975
1947	3.44	588	55	13	@29	628	590	@104	178	@.983
1948	@3.22	568	66	@26	@30	625	593	114	183	@.982
1949	@3.36	574	65	10	19	@611	594	@103	192	@.983
1950	@3.75	654	69	11	16	647	674	129	160	.978
1951	@3.38	594	@76	10	19	577	642	@134	151	.978
40.50	_ ^ ^	606		19	18		074	· 4	4.44	075
1952 1953	3.32	627	@80 @81	11	15	556 519	586	155 127	141 @ *197	.975 .979
1953	@2.78	504	@77	12	36	486	678	127	148	.979
1954		601	@77 45	15		558	@877	@108	152	@.981
	3.39 @3.32				@36			129		
1956		581 722	@67	@17 7	24	564	@845		130	.978
1957	4.06 3.73	722 635	46 51	7 2	23	618 604	807 766	153 152	154 171	.974 .974
1958		635 646			20	604 635		127		
1959	3.75	646	@58	7 10	23		799 771		138	.978
1960	3.95	693 merican League	32	10	30	636	771	128	165	.978

*Team Record, # American League Record, @ Led League

YEAR	ERA	RUNS	CG	SHO	sv	ВВ	so	Е	DP	FLD%
1961	4.15	752	35	12	23	599	801	139	142	.977
1962	4.14	745	45	12	31	594	780	139	168	.978
1963	3.79	702	40	14	25	478	@1018	143	129	.977
1964	3.75	693	37	16	37	565	@1162	118	149	.981
1965	3.30	613	41	13	41	500	@1156	@114	127	@.981
1966	3.23	586	49	15	28	489	@1111	138	132	.978
1967	3.25	613	49	14	27	559	@1189	116	138	.981
1968	@2.66	504	48	@23	32	540	@1157	127	130	.979
1969	3.94	717	35	7	22	681	1000	145	153	.976
1970	3.91	675	34	8	35	689	@1076	133	168	.979
1971	4.28	@747	21	7	32	770	937	116	159	.981
1972	2.92	519	47	13	24	534	846	116	157	.981
1973	4.58	826	55	9	21	602	883	139	174	.978
1974	3.80	694	45	9	27	479	650	146	157	.977
1975	3.84	703	37	6	32	599	800	134	156	.978
1976	3.47	615	30	@17 8	@46	533	928	121	159	.980
1977	4.10	739	45		30	550	876	130	145	.979
1978 1979	3.97 4.57	694 805	36 28	6 7	28 32	568 570	739 781	123 134	142 149	.980 .978
1980	4.68	@807	35	8	32	552	843	105	149	.983
1981	3.88	442	33	10	13	311	569	87	91	.978
1982	4.11	748	31	9	30	589	882	123	129	.980
1983	4.43	785	34	8	25	529	794	122	174	.980
1984	4.26	766	21	7	35	545	803	146	163	.977
1985	4.91	@861	24	7	28	547	702	141	161	.977
1986	4.58	@841	31	7	34	605	744	157	148	.975
1987	5.28	@957	24	8	25	606	849	153	128	.975
1988	4.16	731	35	10	46	442	812	124	131	.980
1989	3.65	654	23	13	38	@452	844	118	126	.981
1990	4.26	737	12	10	47	518	860	117	146	.981
1991	4.23	759	22	8	33	@441	862	149	150	.976
1992	4.11	746	13	7	46	566	890	141	@176	.978
1993	4.58	813	7	8	45	591	888	148	@174	.976
1994	4.36	562	@17	5	21	404	666	90	119	.980
1995	@3.83	607	10	@10	@50	@445	926	101	142	.982
1996	@4.34	769	13	@9	46	484	1033	124	156	.980
1997	4.73	815	4	3	39	575	1036	106	159	.983
1998	4.44	779	9	4	47	563	1037	110	146	.982
1999	4.90	860	3	6	46	634	@1120	106	154	.983
2000	4.84	816	6	5	34	666	@1213	*@72	147	*@.988
2001	4.64	821	3	4	42	573	1218	107	137	.982
2002	4.91 4.21	837	9	4	34	603	1058	113	161	.981
2003	4.21	778 957	5 8	7 8	34 32	501 570	943 1115	126	178	.980
2004		857 642	6	o 10	ა∠ * 51	579 413		106 106	152 156	.983 .983
2005 2006	@3.61 4.41	782	@13	13	24	429	1050 948	118	165	.981
2007	4.41	704	9	9	@49	@410	1047	92	167	.985
2007	4.45	761	10	13	31	444	986	94	182	.985
2009	5.06	865	5	6	25	598	986	97	170	.984
2010	4.30	752	10	4	34	572	967	110	179	.982
2011	4.23	760	2	4	38	463	1024	110	130	.982
2012	4.78	@845	2	6	43	543	1086	96	157	.984
2013	3.82	662	3	16	38	554	1379	98	135	.983
2014	3.56	653	6	15	40	464	@1450	116	139	.981
2015	3.67	640	@11	10	38	425	@1407	79	136	.987
2016	3.84	676	5	11	37	461	@1398	89	126	.985
2017	@3.30	564	@7	@19	37	@406	*\$@1614	@76	167	@.987
2018	3.77	648	@5	@17	41	407	1544	83	123	.986
2019	3.76	657	@6	@16	42	450	1508	83	111	.985
2020	@3.29	196	1	@7	20	@157	@621	30	46	.986

^{*} Team Record, \$ Major League Record, # American League Record, @ Led League

All-Time Career Top Ten in Pitching

ERA*	SAVES	SHUTOUTS	INNINGS
Joss1.89	Allen 149	Joss45	Feller 3827.0
Rhoads2.39	Wickman 139	Feller44	Harder 3426.1
Bernhard2.45	D. Jones 129	Coveleski31	Lemon2850.0
Moore2.58	C. Perez 124	Lemon 31	Hudlin 2557.2
G. Perry2.71	Mesa104	Garcia27	Coveleski2502.1
Coveleski2.80	Jackson94	Harder25	Joss2327.0
Tiant2.84	Hand58	Wynn24	Wynn2286.2
W. Mitchell2.89	Narleski53	McDowell22	Uhle2200.1
McDowell2.99	Borowski51	Tiant21	Garcia2138.0
Bagby3.03	Olin48	Morton19	McDowell2109.2
		Rhoads19	
GAMES	LOSSES	BASE ON BALLS	WINNING PCT.*
Harder582	Harder 186	Feller 1764	Lee
Feller 570	Feller 162	Lemon 1251	Kluber628
Hudlin 475	Hudlin 151	Harder1118	Colon
Lemon460	Lemon 128	McDowell1072	Joss
Allen456	Coveleski123	Wynn 877	Ferrell
G. Bell419	Uhle119	Hudlin832	Feller
Garcia397	McDowell109	Uhle709	Lemon
Shaw 378	Nagy103	Garcia696	Wynn
Plunk 373	Wynn 102	G. Bell670	Sabathia
Betancourt 371	Joss97	Coveleski 616	Garcia597
WINS	STRIKEOUTS	COMPLETE GAMES	GAMES STARTED
Feller266	Feller2581	Feller279	Feller484
Harder223	McDowell2159	Joss234	Harder433
Lemon207	Kluber1461	Coveleski194	Lemon350
Coveleski172	Carrasco1305	Lemon188	Hudlin320
Wynn 164	Lemon 1277	Harder 181	Coveleski305
Joss160	Wynn 1277	Uhle166	Nagy297
Hudlin 157	Sabathia 1265	Hudlin154	Wynn296
Uhle147	Nagy1235	Wynn144	McDowell295
Garcia142	Harder1161	Moore137	Garcia281
Nagy 129	G. Bell1104	Bagby 131	Uhle267
BWAR PITCHERS	STRIKEOUTS/9.0IP	WALKS & HITS/IP (WHIP)	Joss260
Feller65.2	Kluber9.80	Joss968	
Coveleski56.7	Carrasco9.45	Kluber1.086	
Harder48.5	Bauer9.43	Perry1.104	
Joss47.7	McDowell9.21	Bernhard1.126	
McDowell42.5	Tiant7.81	Tiant1.143	
Lemon 37.6	Colon	Rhoads1.193	
Wynn 36.1	Sabathia 7.45	Carrasco1.196	
Kluber32.2	*Source: Basel		
Hudlin	*Based on 1,00	00 or more innings with franchise	
Garcia31.1			

All-Time Single-Season Top Ten in Pitching

ERA*	GAMES	SAVES	STRIKEOUTS
Joss (1908)1.16	Shaw (2014)80	Mesa (1995) 46	Feller (1946)348
Joss (1904) 1.59 Tiant (1968) 1.60	Shaw (2017) 79 Howry (2005) 79	Borowski (2007)45	McDowell (1965) 325
Bieber (2020) +1.63	Allen (2013)77	Wickman (2005)45	McDowell (1970) 304
Joss (1909)1.71	Monge (1979)	Jones (1990)	McDowell (1968) 283 McDowell (1969) 279
Joss (1906) 1.72	Allen (2014)	Mesa (1996)39	Kluber (2014)269
Chech (1908)1.74 Moore (1903)1.74	Shaw (2016)75	Jackson (1999)39	Kluber (2017)265
Rhoads (1908) 1.77	Shaw (2015) 74	C. Perez (2012) 39	Tiant (1968)264
Rhoads (1906) 1.80	Baez (2003)73 Perez (2008)73	Jones (1988) 37	Score (1956)263
Gregg (1911) 1.80 +60-game season	Rzepczynski (2014) 73	C. Perez (2011) 36	Feller (1940) 261
INNINGS	SHUTOUTS	COMPLETE GAMES	STARTS
Feller (1946)371.1	Feller (1946) 10	Feller (1946)36	Uhle (1923)44
Uhle (1923)357.2	Lemon (1948) 10	Bernhard (1904) 35	Feller (1946) 42
Perry (1973)344.0	Joss (1906)9	Joss (1907)34 Hess (1906)33	Perry (1973) 41
Feller (1941)343.0	Joss (1908)9	Uhle (1926)32	Coveleski (1921)40 Uhle (1922)40
Perry (1972)342.2 Bagby (1920)339.2	Coveleski (1917)9 Tiant (1968)9	Joss (1903)31	Feller (1941)40
Joss (1907)338.2	Bagby (1917)8	Joss (1905)31	Perry (1972)40
Hess (1906)333.2	three tied at 7(Perry 1973)	Rhoads (1906)	Tidrow (1973)40
Joss (1908)325.0		Four tied at 30	McDowell (1970) 39
Perry (1974) 322.1			Six tied at 38
WINS	LOSSES	WINNING PCT.#	BASE ON BALLS
Bagby (1920) 31	Dowling (1901)22	Allen (1937)938 (15-1)	Feller (1938)208
Joss (1907)27	Tiant (1969)20	Bieber (2020)+.889 (8-1) Lee (2008)880 (22-3)	Feller (1941) 194
Uhle (1926)27	Kahler (1912)19	Kluber (2017)818 (18-4)	Score (1955)
Feller (1940) 27 Uhle (1923) 26	Milnar (1941)	Feller (1954)813 (13-3)	Feller (1946) 153 McDowell (1971) 153
Feller (1946)26	Perry (1973) 19 Garland (1977) 19	Lee (2005)783 (18-5)	Lemon (1950) 146
Ferrell (1930)25	Wise (1978) 19	Colón (1999)783 (18-5)	Feller (1939) 142
Feller (1941)25	STRIKEOUTS/9.0IP*	Klepfer (1917)778 (14-4) Bernhard(1902)773 (17-5)	Krapp (1911) 138
Joss (1908)24	Bieber (2020)+14.20	Nagy (1996)773 (17-5)	Lemon (1949) 137
Coveleski (1919,1920) 24	Kluber (2017)11.71	Sabathia (2001) .773 (17-5)	Wynn (1952) 132
Feller (1939) 24	Bauer (2018) 11.34	WAR DITCHER	McDowell (1965) 132
Perry (1972)24	Bieber (2019)10.88 Carrasco (2020)+10.85	WAR PITCHERS Perry (1972)10.8	
	Carrasco (2018) 10.83	Feller (1946)10.0	
	McDowell (1965) 10.71	Feller (1940)9.9	
+60-game season	Carrasco (2015) 10.58	Coveleski (1918) 9.9	
· oo-game season	McDowell (1966) 10.42	Feller (1939)9.2	
	Kluber (2014) 10.27 Carrasco (2017)10.17	Bagby (1920)	
*Qualitied for ERA title	#min. 15 decisions	Uhle (1926)8.9	
	*Source: Baseball-Reference		

THE WINNINGEST DECADE

Cleveland won 904 games during the 1950s (1950-1959), the winningest decade in club history. Cleveland's 823 wins in the 1990s (1990-1999) were one win short of matching the 1930s (1930-1939) as the second winningest decade in franchise history.

Team Pitching Leaders, 1901-2020

					3			,			
Year	Wins Moore 3 tied Moore Bernhard Joss Rhoads Joss Joss Young Falkenberg Gregg Gregg Falkenberg Mitchell Morton Bagby Coveleski	10.11	ERA	0.00	Innings Pi	tched	Strikeouts		Complete (Sames	Saves
1901	Moore	16-14	Moore	2.90	Dowling	256.1	Moore	99	Moore	28	
1902	3 tied	17	Remhard	2 20	Moore	293.0	Jowing	106	Moore	29	
1903	Moore	19-9	Moore	*1.74	Joss	283.2	Moore	148	Joss	31	
1904	Bernhard	23-13	Joss	*1.59	Bernhard	320.2	Moore	139	Bernhard	35	
1905	Joss .	20-12	Joss	2.01	Joss	286.0	Joss	132	Joss	31	
1906	Rhoads	22-10	Joss	1./2	Hess	333.2	Hess	167	Hess	33	
1907 1908	JOSS	+27-11 24-11	JOSS	*1.03	JOSS	338.Z 325.0	JOSS	127	JOSS	34 20	
1909	Young	19-15	Joss	1.10	Young	294.1	Berger	162	Young	30	
1910	Falkenberg	14-13	Young	2.53	Falkenberg	256.2	Falkenberg	107	Falkenberg	18	
1911	Gregg	23-7	Gregg	*1.80	Gregg	244.2	Krapp	132	Gregg	22	
1912	Gregg	20-13	Gregg	2.59	Gregg	2/1.1	Gregg	184	Gregg	26	
1913	raikenberg	23-10	Milchell	1.91	Gregg	200.2	Gregg	166	Gregg	23	
1914	Mitchell	12-17	Steen	2 60	Mitchell	257.0	Mitchell	179	Mitch-ell	16	
1915	Morton	16-15	Morton	2.14	Morton	240.0	Mitchell	149	Morton	15	
1916	Bagby	16-16	Bagby	2.61	Bagby	272.2	Bagby	88	Bagby	14	
1017	Dank	00.40	0	4.04	Dankii	200.0	Morton	422	Da ala.	00	
1917 1918	Coveleski	23-13	Coveleski	1.01	Coveleski	320.2 311.0	Morton	123	Coveleski	26 25	
1919	Coveleski	24-12	Coveleski	2.61	Coveleski	286.0	Coveleski	118	Coveleski	24	
1920	Bagby	*31-12	Coveleski	2.49	Bagby	*339.2	Coveleski	*133	Bagby	*30	
1920 1921 1922	Coveleski	23-13	Coveleski	3.37	Coveleski	315.0	Coveleski	99	Coveleski	28	
1922	Uhle	22-16	Coveleski	3.32	Uhle	287.1	Morton	102	Uhle	23	
1923 1924	Unie Shaute	20-10	Coveleski	3.02	Shauta	283 N	Unie Shauta	109	Unie Shaute	*29 21	
1925	Buckeve	13-8	Miller	3.02	Smith	237.0	Uhle	68	Smith	+22	
.020	Bagby Bagby Coveleski Coveleski Bagby Coveleski Bagby Coveleski Uhle Uhle Uhle Uhle Uhle Uhle Uhle Hudlin Hudlin Ferrell Ferrell Ferrell Ferrell Ferrell Ferrell Hildebrand Harder Allen Allen Harder	13-11		0.0.	01111111	201.0	00		· · · · · · ·		
1926	Uhle	*27-11	Uhle	2.83	Uhle	*318.1	Uhle	159	Uhle	*32	
1927	Hudlin	18-12	Miller	3.21	Hudlin	264.2	Uhle	69	Hudlin	18	
1928 1929	Hudiin	21 10	Hudlin	4.U4 3.34	Snaute	253.2	Snaute	100	Snuate	21 22	
1930	Ferrell	25-13	Ferrell	3.34	Ferrell	296.1	Ferrell	143	Ferrell	25	
1931	Ferrell	22-12	Ferrell	3.75	Ferrell	276.1	Ferrell	123	Ferrell	+27	
1932	Ferrell	23-13	Ferrell	3.66	Ferrell	287.2	Ferrell	105	Ferrell	26	
1933	Hildebrand	16-11	Pearson	*2.33	Harder	253.0	Hildebrand	90	Ferrell	16	
1934 1935	Harder	20-12	Harder	2.61	Harder	255.1	Pearson	140	Pearson	19 17	
1936	Allen	20-10	Allen	3.29	Allen	243 0	Allen	165	Allen	19	
1937	Allen	15-1	Allen	2.55	Harder	233.2	Feller	150	Allen	14	
	Harder	15-12									
1938			Harder	3.83	Feller	277.2	Feller	*240	Feller	20	
1939	Feller	17-11	Follor	2 05	Follor	*206.2	Follor	*246	Feller	+24	
1940	Feller	*27-11	Feller	*2.63	Feller	*320.2	Feller Feller Feller Harder Reynolds	*261	Feller	*31	
1941	Feller	*25-13	Feller	3.15	Feller	*343.0	Feller	*261 *260	Feller	*31 28	
1942	Bagby	17-9	Bagby	2.96	Bagby	270.2	Harder	. 74	Raghy	16	
1943	Smith	17-7 17-14	Smith	2.55	Bagby	^2/3.0	Reynolds	^151	Bagby	16	
1944	Bagby Harder	11 17	Gromek		Gromek		Gromek		Harder	12	
1544	riardor	12 10	Oromok			200.2	Oromok	110	Gromek	12	
1945	Gromek	19-9	Gromek	2.55	Gromek	251.0	Reynolds	112	Gromek	21	
1946	Feller Feller	+26-15	Feller Feller	2.18	Gromek Feller Feller Lemon	*371.1	Feller Feller Feller	*348	Feller Feller	*36	
1947 1948		^20-11	Feller Bearden	2.68	Feller	*299.0	Feller	*164	Feller Lemon	20 *20	
1940	Lemon	20-7	Dearueii	2.43	Lemon	293.2				20	
1949	Lemon	22-10	Garcia	2.36	Lemon	279.2	Lemon	138	Lemon	22	
1950	Lemon	*23-11	Wynn	*3.20	Lemon	*288.0	Lemon Lemon	*170	Lemon	+22	
1951	Bearden Lemon Lemon Feller Wynn Lemon Wynn	*22-8	Wynn	3.02	Wynn	*274.1	Wynn Wynn Wynn Wynn Wynn	133	Wynn	21	
1952 1953	VVynn	23-12	Garcia	2.3/	Lemon	*286.2	Wynn	133	Lemon	*28 23	
1953	Lemon	+23-7	Garcia	*2.64	Wynn	*270.2	Wynn	155	Lemon	+21	
	Wynn	+23-11	Ju. 014	2.01	,	0.2	,	.00	_0		
1000	Femon	110-10	vvyiiii	2.02	vvyiiii	200.0	Score		Wynn	16	
1956	Score	20-9	Score	2.53	Wynn	277.2	Score	*263	Lemon	+21	
	Wynn	20-9									
1957	Lemon Wynn	20-14 14-17	Narleski	3 00	Wynn	263.0	Wynn	*184	Wynn	13	
1958	McLish	16-8	McLish	2.99	McLish	225.2	Grant	111	McLish	13 13	
1959	McLish	19-8	J. Perry	2.65	McLish	235.1	Score	147	McLish	13	
1960	J. Perry	+18-10	J. Perry	3.62	J. Perry Grant	261.1		120	Perry	10	
1961	Grant	15-9	Grant	3.86	Grant	244.2	Dell	163	Grant Bell	11 11	
1962	Donovan	20-10	Donovan	3.59	Donovan	250.2	Latman	117	Donovan	16	
	marican I aan										

^{*} Led American League +Tied for American League lead

³⁰⁴ Cleveland Indians

Year	Wins		ERA		Innings Pit	ched	Strikeout	s	Complete Gan	nes	Saves	
1963	Kralick Grant	13-9 13-14	Kralick	2.92	Grant	229.1	Ramos	169	Kralick Grant	10 10		
1964	Kralick	12-7	McDowell		Kralick	190.2	McDowell	177	Tiant	9		
1965 1966	McDowell Siebert	17-11 16-8	McDowell Hargan	2.48	McDowell Bell	273.0 254.1	McDowell McDowell	*325 *225	McDowell Bell	14 12		
1967 1968	Hargan	14-13 21-9	Siebert Tiant		McDowell McDowell	236.1 269.0	McDowell McDowell	236 *283	Hargan Tiant	15 19		
1969	Tiant McDowell	18-14	McDowell	2.94	McDowell	285.0	McDowell	*279	McDowell	18	Williams	12
1970 1971	McDowell McDowell	20-12 13-17	McDowell McDowell	2.92 3.40	McDowell -	+305.0 214.2	McDowell McDowell	*304 192	McDowell McDowell	<u>19</u> 8	Higgins Hennigan	<u>11</u> 14
1972	G. Perry +	-24-16	G. Perry	1.92	G. Perry	342.2	Perry	234	Perry	*29	Mingori	10
1973 1974	G. Perry G. Perry	19-19 21-13	G. Perrý G. Perry	2.51		344.0 322.1	Perry Perry	238 216	Perry Perry	*29 28	Hilgendorf Buskey	6 17
1975 1976	Peterson Dobson	14-8 16-12	Eckersley Bibby	2.60	Eckersley Dobson	186.2 217.1	Eckersley Eckersley	152 200	Perry Eckersley	10	LaRoche LaRoche	17 21
1977	Eckersley	14-13	Eckersley	3.53	Garland	282.2	Eckersley	191	Garland	21	Kern	18
1978 1979	Waits Waits	13-15 16-13	Waits Wise		Waits Wise	230.1 231.2	Wise Monge	106 108	Waits Wise	15 9	Kern Monge	13 19
1980	Barker	19-12	Barker	4.17	Barker	246.1	Wise Barker	108 *187	Waits	9	Monge	14
1981	Blyleven	11-7	Blyleven	2.88	Blyleven	159.1	Barker	*127	Barker	9	Spillner	7
1982	Barker	15-11			Barker		Barker	187	Blyleven Barker	10		21
1983 1984	Sutcliffe Blyleven	17-11 19-7	Sorensen Blyleven		Sutcliffe Blyleven	243.1 245.0	Sutcliffe Blyleven	160 170	Sutcliffe Blyleven	10 12	Spillner Camacho	8 23
1985	Heaton Blyleven	9-17 9-11		3.26	Heaton		Blyleven	129	Blyleven		Waddell	9
1986	Cándiotti	16-12	Candiotti		Candiotti	252.1	Candiotti	167			Camacho	20
1987 1988	3 tied Swindell	7 18-14	Candiotti Swindell		Candiotti Swindell	201.2 242.0	Candiotti Swindell	111 180	Candiotti Swindell	7 12	Jones Jones	8 37
1989	Swindell Candiotti	13-6 13-10	Candiotti		Black	222.1	Farrell	132	Farrell	7	Jones	32
1990	Candiotti	15-11	Black	3.53	Swindell	214.2	Swindell	135	Black	5	Jones	43
1991 1992	Nagy Nagy	10-15 17-10	Swindell Nagy	3.48 2.96	Swindell Nagy	238.0 252.0	Swindell Nagy	169 169	Swindell Nagy	7 10		17 29
1993 1994	Mesa Clark	10-12 11-3	Mesa Nagy	4.92 3.45	Mesa Martinez	208.2 176.2	Mesa Nagy	118 108	Mesa Martinez	3 7	Plunk Russell	15 5
	Martinez	11-6									Shuey	5
1995	Hershiser Nagy	16-6 16-6	Martinez		Martinez	187.0	Nagy	139	Martinez	3	Mesa	*46
1996	Nagy	17-5	Nagy	3.41	Nagy	222.0	Nagy	167	McDowell Nagy	5 5	Mesa	39
1997 1998	Nagy Burba	15-11 15-10	Nagy Colón	4.28 3.71	Nagy Nagy	227.0 210.1	Nagy Colón	149 158	4 tied Colón	1	Mesa Jackson	16 40
	Nagy	15-10 18-5			0,					1		39
1999 2000	Colón Burba	16-6	Colón Colón		Burba Finley		Burba Colón	174 212	3 tied Finley	3	Jackson Karsay	20
2001	Finley Sabathia	16-11 17-5	Colón	4.09	Colón	222.1	Colón	201	3 tied	1	Wickman	32
2002 2003	Sabathia Sabathia	13-11 13-9	Sabathia Sabathia	4.37 3.60		210.0 197.2	Sabathia Sabathia	149 141	Colón Sabathia	4	Wickman Baez	20 25
2004	Westbrook	14-9	Westbrook		Westbrook			161	Westbrook		Wickman	13
2005	Lee Lee	14-8 18-5	Millwood	*2.86	Westbrook	210.2	Sabathia	161	Westbrook	2	Wickman	+45
2006 2007	Westbrook Sabathia	15-10 19-7	Sabathia %Hernandez	3.22	Westbrook	211.1	Sabathia Sabathia	172 209	Sabathia Sabathia	*6 4	Wickman Borowski	15 *45
	%Hernandez	19-8										
2008 2009	Lee Huff	*22-3 11-8		*2.54 #3.14	Lee	223.1 152.0	Lee Lee	170 107	Lee Lee	4	Lewis Wood	13 20
2010 2011	%Hernandez Masterson	13-14 12-10	%Hernandez Masterson	3.77	Hernandez% Masterson	6 210.1 216.0	Masterson Masterson	140 158	%Hernandez Masterson	4	C. Perez	23 36
	Tomlin	12-7							Carrasco	1		
2012	Masterson		Masterson		Masterson			159	Masterson Lowe	1	C. Perez	39
2013 2014	Masterson Kluber	14-10 +18-9	Jimenez Kluber		Masterson Kluber		Masterson Kluber	195 269	Masterson Kluber	3	C. Perez Allen	25 24
2015	Salazar	14-10 14-12			Kluber		Kluber	245	Kluber		Allen	34
2016	Carrasco Kluber	18-9	Kluber		Kluber		Kluber	227			Allen	32
2017	Kluber Carraasco	+18-4	Kluber	*2.25	Kluber	203.2	Kluber	265	Kluber	+5	Allen	30
2018	Kluber		Bauer	2.21	Kluber	*215.0	Carrasco	231	Kluber Carrasco	+2 +2	Allen	27
2019	Bieber		Bieber		Bieber		Bieber		Bieber	+3	Hand	34
2020	Bieber	r8-1	Bieber	1.63	Bieber	77.1	Bieber	122	Civale	1	Hand	*16

^{*} Led American League # Only 152.0 innings +Tied for American League lead % Pitched under the name, Fausto Carmona, 2006-11

CLUB PITCHING/SEASON

Games won, season	Fewest hits allowed 1087 1968
Games lost, season	Most hits allowed16631930
Highest winning pct., season7211954	Most runs allowed
Lowest winning pct., season3291991	Fewest runs allowed
Games won, month26 Aug. 1954+	Most earned runs allowed835
Games Lost, month	Most home runs allowed219
Lowest ERA2.021908	Fewest home runs allowed (since 1949)80 1976
Highest ERA5.28	Fewest home runs allowed (since 1901) 8 1907
Most complete games1411904	Most bases on balls
Fewest complete games 2 2011-12	Fewest bases on balls
Most shutouts won27	Fewest bases on balls (since 1920)406 2017
Most shutouts lost	Most strikeouts
Most consecutive shutouts42X, 8/15-20/48	Most strikeouts, starters1066 2017-18
Most consecutive shutout innings478/15-20/1948	Most strikeouts, relievers548 2017
Most 1-0 games won 7 7 1989	Fewest strikeouts
Most 1-0 games lost 7 2x, 1955	Fewest wild pitches10
Most one-run games, lost	Most no-hit games2
Most shutouts won from one club81965(WSH)	Most one-hit games
Most saves	Consecutive years w/ no-hit games3 1946-48
Fewest saves	Most sacrifice flies allowed73
Most IP1487.21964	Most games, 10 or more strikeouts92
+Excludes 2020 60-game season	Most individual starts, 10 or more SO30 2018
CLUB PITC	HING/GAME
0202 1110	
Most hits allowed, 9.0 inning game	Most strikeouts, nine innings19 3x, at Minnesota (day), August 17, 2017
at Filiadeiphia, July 25, 1929 at Minnesota, June 4, 2002	Most strikeouts, extra innings21
	vs. Detroit, September 18, 1966
Most hits allowed, extra inning game27 at Washington, May 16, 1933	Most pitchers, 9.0 game9

Most hits allowed, 9.0 inning game	Most strikeouts, nine innings
Most hits allowed, extra inning game27 at Washington, May 16, 1933	Most strikeouts, extra innings21 vs. Detroit, September 18, 1966 Most nitchers 90 game
Most runs allowed vs. Boston, August 21, 1986	Most pitchers, 9.0 game9 2x, vs. Chicago-NL, June 17, 2015 Most pitchers, extra-inning game10 4x, at Minnesota, last Sept. 10, 2016 (12IP)
Most runs allowed, inning	4x, at Minnesota, last Sept. 10, 2016 (12IP) Most innings pitched, extra-inning game21 at Minnesota, August 31, 1993
Most runs allowed, no outs	Most walks, 9.0 game
Most wild pitches, game	Most walks, extra innings19 vs. Washington, September 14, 1971
Most home runs allowed, inning	Most intentional walks, 9.0 game5 at Washington, September 2, 1970
9x, last at Toronto, Sept. 8, 2018 Most total bases allowed, game43 at Philadelphia, July 25, 1929	Most intentional walks, extra inning game5 3x, last July 16, 1991 vs. Oakland
Most total bases allowed, extra-inning game40 2x, last at Chicago-AL, August 16, 2011	Most balks, game
Most earned runs allowed22 vs. Boston, August 21, 1986 at Minnesota, June 4, 2002	Most hit by pitch
Most home runs allowed7	Most consecutive one-hit, nine inning games2 vs. New York, September 25 and 26, 1907 Most consecutive games, 10 or more SO13 Aug. 3-17, 2017 (MLB Record)
Milwaukee, April 29, 1980 Oakland, July 6, 1990 Texas, August 1, 2003	Aug. 3-17, 2017 (MLB Record) Most consecutive games, 12 or more SO8 Aug. 9-17, 2017 (MLB Record)
	- , ,

OTHER NEAR "NO-HITTERS"

May 9, 1901: RHP Earl Moore throws 9.0 hitless innings, allows 2 hits in 10th inning of 4-2 loss against Chicago-AL June 30, 1901: LHP Pete Dowling tosses 1-hit SHO at MILW...7th inning hit all'd may or may not have been later changed by scorer. Aug. 30, 1910 (G2): New York-AL RHP Tom Hughes hurls 9.0 hitless IP; allows hit in 10th; lost 5-0 in 11.0 innings at Hilltop Park Aug. 20, 1912 (G2): Washington RHP Carl Cashion spins 6.0-inning no-hitter in 2-0 win over Cleveland in Griffith Stadium. April 12, 1992 (G1): Boston LHP Matt Young tosses 8.0 hitless innings in a complete game effort, walk-ing 6 in a 2-1 Cleveland win in Cleveland Stadium...Kenny Lofton had 4 steals as the club stole 6 bags on the day (120 pitches/63 K/57 balls).

American League Pitching Leaders

EARNED RUN A		
Earl Moore		
Addie Joss	. 1904	1.59
Addie Joss		
Vean Gregg	. 1911	1.80
Stanley Coveleski		
Stanley Coveleski	1923	2.76
Monte Pearson	. 1933	2.33
Bob Feller		2.61
Gene Bearden	. 1948	2.43
Early Wynn	1950	3.20
Mike Garcia	1954	2.64
Sam McDowell	1965	2.18
Luis Tiant		
Rick Sutcliffe		
Kevin Millwood		
Cliff Lee		
Corey Kluber		
Shane Bieber		
Onano Diebei	. 2020	1.00

WINS	S (21)	
Addie Joss	1907	27*
Jim Bagby	1920	31
George Uhle	1923	26
George Uhle	1926	27
Bob Feller	1939	24
Bob Feller		
Bob Lemon		
Bob Feller		
Early Wynn		
Bob Lemon		
Bob Lemon		
Jim Perry		
Gaylord Perry	1972	24*
Cliff Lee	2008	22
Corey Kluber	2014	18*
Corey Kluber		
Carlos Carrasco.		
Shane Bieber		

INNINGS PI	TCHED	(16)
George Uhle		
Bob Feller	. 1939	296.2
Bob Feller	. 1940	320.1
Bob Feller	. 1941	343.0
Jim Bagby, Jr		
Bob Feller		
Bob Feller	. 1947	299.0
Bob Lemon	. 1948	293.2
Bob Lemon	. 1950	288.0
Early Wynn	. 1951	274.1
Bob Lemon		
Bob Lemon	. 1953	286.2
Early Wynn	. 1954	270.2
Sam McDowell	. 1970	305.0*
CC Sabathia		
Corey Kluber		

WINNING PCT. (9)
Bill Bernhard 1902783 (18-5)
Ed Klepfer 1917765 (13-4)
Jim Bagby1920721 (31-12)
George Uhle1926711 (27-11)
Johnny Allen1937938 (15-1)
Bob Feller1951733 (22-8)
Cliff Lee2005783 (18-5)
Cliff Lee2008880 (22-3)
Shane Bieber 2020889 (8-1)

STRIKE	OUTS (21)	
Stan Coveleski	1920	133
Bob Feller	1938	240
Bob Feller	1939	246
Bob Feller	1940	261
Bob Feller		
Allie Reynolds	1943	151
Bob Feller		
Bob Feller	1947	196
Bob Feller	1948	164
Bob Lemon	1950	170
Herb Score	1955	245
Herb Score	1956	263
Early Wynn	1957	184
Sam McDowell		
Sam McDowell	1966	225
Sam McDowell	1968	283
Sam McDowell	1969	279
Sam McDowell	1970	304
Len Barker	1980	187
Len Barker	1981	127
Shane Bieber	2020	122

COMPLETE	GAMES (23)
Jim Bagby	. 1920	30
George Uhle	. 1923	30
Sherry Smith	. 1925	22*
George Uhle	. 1926	32
Wes Ferrell	. 1931	27*
Bob Feller	1939	24*
Bob Feller	1940	31
Bob Feller		
Bob Lemon		
Gaylord Perry		
Gaylord Perry	1072	29
Tom Candiotti		
Jake Westbrook		
CC Sabathia		
Corey Kluber		
Corey Kluber		
Corey Kluber		
Carlos Carrasco .		
Shane Bieber	. 2019	3*

GAMES PI		
Jim Bagby	1918	45*
Jim Bagby		
Johnny Humphries.		
Bob Feller	1940	43
Bob Feller	1941	44
Joe Heving	1944	63
Bob Feller	1946	48
Ed Klieman	1947	58
Ray Narleski	1955	60
Bryan Shaw	2014	80
Bryan Shaw	2016	75
Bryan Shaw		
•		

Di yan Shaw		13
SHUTOL Addie Joss	JTS (34)	
Addie Joss	1902	5
Stan Coveleski George Uhle Stan Coveleski Clint Brown Oral Hildebrand Mel Harder	1922	5
Stan Coveleski	. 1923	5
Clint Brown	1930	3*
Oral Hildebrand	1933	6
Mel Harder	1934	6*
DOD FEIIEI	1940	4
Al Milnar	1940	4*
Bob Feller	1941	6
Bob Feller	1946	10
Bob Feller	1947	5
Bob Lemon	1948	10
Mike Garcia	1952	6*
Mike Garcia	1954	5*
Herb Score		
Jim Perry	1960	4*
Dick Donovan	1962	5*
Sam McDowell	1966	5*
Luis Tiant	1966	5*
Steve Hargan	1967	6*
Luis Tiant	1968	9
C.C. Sabathia	2006	2*
Jeremy Sowers	2006	2*
Jake Westbrook	2006	2*
Paul Byrd	2007	2*
Cliff Lee	2008	2*
CC Sabathia	2008	3*
Justin Masterson	2013	3*
Corey Kluber	2016	2
Corey Kluber	2017	2*
Corev Kluber	2018	1*
Mike Clevinger	2018	1*
Shane Bieber	2019	2*

^{*} Tied for American League lead

Milestone Games/Seasons

NO-HIT GAMES	OPPONENTS (11)
Chief Bender	5/12/1910 at PHI
Joe Benz	5/31/1914 at CWS
Joe Bush	8/26/1916 at PHI
Vern Kennedy	8/31/1935 at CWS
Monte Pearson8	3/27/1938 @NYY(G2)
Allie Reynolds7/	12/1951 vs. NYY(G2)
Dave Morehead	9/16/1965 at BOS
Dean Chance8/2	25/1967 vs. MIN(G2)
Dave Stieb	9/2/1990 vs. TOR
Jim Abbott	9/4/1993 at NYY
Ervin Santana	7/27/2011 vs. LAA

15-STRIKEOUT GAMES, INDIANS (21
19 Luis Tiant 7/3/1968 vs MIN(10
18 Corey Kluber 5/13/2015 vs STL(8
18 Bob Feller 10/2/1938 vs DET (9
17 Bob Feller 9/13/1936 vs PHI(9, g1
16 Bob Feller 8/25/1937 vs BOS(9, g1
16 Herb Score 5/1/1955 vs BOS(9, g2
16 Sam McDowell 9/4/65 @BAL(10
16 Luis Tiant8/22/1967 vs. CAL(9
16 Sam McDowell5/1/68 vs OAK(9
16 Luis Tiant 9/9/1968 @MIN(9
15 Bob Feller 8/23/1936 vs STL(9
15 Herb Score5/19/56 vs. WSH(9
15 Pedro Ramos7/31/63 vs LAA(8.1
15 Sam McDowell6/5/65 vs DET(10
15 Sonny Siebert6/17/65 vs WSH(9
15 Sam McDowell 7/12/68 @OAK(8.2
15 Sam McDowell 5/6/70 @CWS(8.1
15 Sam McDowell7/6/70 vs WSH(8.2
15 Greg Swindell 5/10/1987 vs KC(9
15 Carlos Carrasco 9/25/2015 @KC(9
15 Shane Bieber 6/19/2019 vs BAL(9

	15-STRIKEOUT G	
15	Zack Greinke	.8/25/2009 @KC(8
15	Mark Langston	6/25/86 @SEA(9
15	Jorge Rubio	10/2/66 @CAL(9
15	Mickey McDermott.	7/28/51@BOS(16
15	Ed Walsh* 10)/2/1908 vs CWS(8
15	Rube Waddell8	/19/1904 @PHI(11
*Δ	ddia loss Parfact	Gamo (IP

9.0IP, CG, 1-HITTI	ERS, INDIANS (10)**
Bert Blyleven	7/13/1984 @TEX
	8/3/1987 vs. NYY
Charles Nagy	8/8/1992 at BAL
Tom Kramer	5/24/1993 vs. TEX
	9/18/2000 @NYY
Billy Traber	7/8/2003 vs. NYY
Josh Tomlin	6/28/2014 at SEA
Corey Kluber	8/14/2015 @MIN
	9/25/2015 @KC
Shane Bieber	7/24/2019 @TOR
**Since Barker Perl	fect Game(5/15/1981)

FOUR STRIKEOUTS, ONE INNING (7) Guy Morton...... 6/11/1916 vs PHI(7) Lee Strange......9/2/1964 @WSH(7) Mike Paxton 7/21/1978 vs. SEA(5) Steve Farr/Eric Plunk .. 4/11/94 @CAL(9) Paul Shuey5/14/1994 vs DET(9) Chuck Finley4/16/2000 vs TEX(3) Justin Masterson......8/4/11 @BOS(2) (Inning)

200 STRIKEOUT	S, SEA	SON (33)
Bob Feller	348	1946
Sam McDowell	325	1965
Sam McDowell	304	1970
Sam McDowell	283	1968
Sam McDowell	279	1969
Corey Kluber	269	2014
Corey Kluber	265	2017
Luis Tiant	264	1968
Herb Score	263	1956
Bob Feller		
Bob Feller		
Shane Bieber		
Bob Feller		
Corey Kluber	245	2015
Herb Score		
Bob Feller		
Gaylord Perry	238	1973
Sam McDowell	236	1967
Gaylord Perry	234	1972
Carlos Carrasco	231	2018
Corey Kluber	227	2016
Carlos Carrasco	226	2017
Sam McDowell	225	1966
Corey Kluber	222	2018
Trevor Bauer	221	2018
Luis Tiant	219	1967
Gaylord Perry	216	1974
Carlos Carrasco	216	2015
Bartolo Colón	212	2000
C.C. Sabathia	209	2007
Mike Clevinger	207	2018
Bartolo Colón	201	2001
Dennis Eckersley.	200	1976

20 GAME WINNERS	1001 2	020 (EQ)
Earl Moore	, 1901-2 1003	20 (36) 20-8
Earl Moore Bill Bernhard Addie Joss	1905 1004	22 12
Addio loss	1904	20 10
Pob Phodos	1900	20-12
Bob RhodesAddie Joss	1900	22-10
Addle Joss	1900	21-9
Otto Hess	1906	20-17
Addie Joss	1907	27-11
Addie Joss Vean Gregg	1908	24-11
Vean Gregg	1911	23-7
Vean Gregg Cy Falkenberg	1912	20-13
Cy Falkenberg	1913	23-10
Vean Gregg	1913	20-13
Jim Bagby	1917	23-13
Stanley Coveleski Stanley Coveleski	1918	22-13
Stanley Coveleski	1919	24-12
Jim Bagby	1920	31-12
Stanley Coveleski	1920	24-14
Ray Caldwell Stanley Coveleski	1920	20-10
Stanley Coveleski	1921	23-13
George Uhle	1922	22-16
George Uhle	1923	26-16
Joe Shaute	1924	20-17
George Uhle	1926	27-11
Wes Ferrell	1929	21-10
Wes Ferrell	1929 1930	25_13
Wes Ferrell	1931	22-12
Wes Ferrell	1032	23_13
Mel Harder	103/	20-10
Mel Harder	1035	20-12
Johnny Allen	1935	20 10
Bob Feller	1930 1020	24.0
Dob Feller	1939 1040	27 11
Bob Feller	1940 1041	Z/-II
Dob Feller	1941	
Bob Feller	1940	
Bob Feller	1947	20-11
Gene Bearden	1948	20-7
Bob Lemon	1948	20-14
Bob Lemon	1949	22-10
Bob Lemon		
Bob Feller	1951	22-8
Mike Garcia	1951	20-13
Early Wynn	1951	20-13
Early Wynn	1952	23-12
Mike Garcia	1952	22-11
Bob Lemon	1952	22-11
Bob Lemon	1953	21-15
Bob Lemon	1954	23-7
Farly Wynn	1954	23-11
Herb Score	1956	20-9
Early Wynn	1956	20-9
Bob Lemon	1956	20-14
DICK DUNOVAIL	190Z	ZU- IU
Luis Tiant	1968	21-9
Sam McDowell	1970	20-12
Gaylord Perry	1972	24-16
Gaylord Perry	1974	.21-13
Gaylord Perry	2008	22-3
Corev Kluber	2018	20-7
Oorcy Muber		0 /

RECORDS / HISTORY

Individual Career Pitching Records

Most games won266	Bob Feller	Most one-hit games12	Bob Feller
Most vears winning		Most seasons20	Mel Harder ('28-'47)
Most years winning 20 or more games7	Bob Lemon	Most games58	2 Mel Harder
Most defeats186	Mel Harder	Most bases on balls176	4 Bob Feller
Most games started484	Bob Feller	Most hit by pitcher95	George Uhle
Most completed games279	Bob Feller	Most strikeouts258	1 Bob Feller
Most innings pitched3827	Bob Feller	Most shutouts45	Addie Joss
Most no-hit games3	Bob Feller	Most saves14	9 Cody Allen
Most home runs allowed224	Bob Feller	Most Relief Appearances45	6 Cody Allen

Individual Pitching/Game & Inning

THAIVIAGAI I ITOIIII	ng/ounic & mining
Most innings pitched19 Stan Coveleski, May 24, 1918 at NY Yankees	Most strikeouts, two consecutive games (RHP) (b)32 Luis Tiant, June 29 (13) and July 3 (19), 1968
Most hits allowed23 Bock Baker, April 28, 1901 at CWS	Most strikeouts, two consecutive games (LHP)30 Sam McDowell, May 1 (16)and May 6 (14), 1968
Most home runs, inning (c)4 Cal McLish, 5/22/1957 @BOS / Dave Burba, 6/29/2001 vs. KC	Most strikeouts, three consecutive games 41 Luis Tiant, June 23 (9), June 29 (13), July 3 (19), 1968
Most home runs, game5 Luis Tiant, 4/18/69 @BOS / Gary Bell, 4/29/62 vs. MIN	Most hit batters, game3 17 times, last by Trevor Bauer, May 21, 2019 vs. OAK
Most runs allowed, game15 Bob Feller, August 26, 1938 vs. New York (game1)	Most hit batters, inning (c)3 Bud Black, July 8, 1988 vs. CAL, fourth inning
Most base on balls, game11 6x, last by Sam McDowell, July 4, 1964 at CWS	Most balks, game3 Milburn Shoffner, May 12, 1930 at Philadelphia
Most intentional walks, game5 Sam McDowell, September 2, 1970 at Washington	Most balks, inning (c)3 Milburn Shoffner, May 12, 1930 at Philadelphia
Most consecutive home runs allowed, inning3 last by Carl Pavano, July 27, 2009 at LA Angels	Most wild pitches4 four times, last Jake Westbrook, April 5, 2010 @CWS
Most strikeouts, 9.0 IP game	Most consecutive games pitched8 Ed Klieman, July 18-22, 1948
Most strikeouts, extra inning game19 Luis Tiant, July 3, 1968 vs. Minnesota	Most consecutive innings without a walk48 Paul Byrd, April 26—June 6, 2007
Most consecutive strikeouts7 Corey Kluber, May 4, 2014 vs. Chicago-AL	Most consecutive starts, 8 or more strikeouts14 Corey Kluber, June 1-Aug. 13, 2017
Three strikeouts, one inning, 9 pitches Justin Masterson, June 2, 2014 vs. Boston (4th inn.)	Most consecutive starts, 10 or more strikeouts5 two times, both Kluber, last July 15-Aug. 8, 2017
Carlos Carrasco, July 7, 2017 vs. Detroit (5th inning) Zach Plesac, Sept. 18, 2020 vs. Detroit (2nd inning) Most consecutive strikeouts to start game	Most consecutive starts, 11 or more strikeouts5 Corey Kluber, July 15-Aug. 8, 2017
Bartolo Colon, July 26, 2000 at Toronto	, , ,
Most consecutive walks to start game (c)4 Bartolo Colon, June 29, 2000 at Kansas City	Most consecutive starts, 12 or more strikeouts3 Corey Kluber, July 15-29, 2017 b) Ties American League Record, (c) Ties Major League Record

All-Time Rookie Records Individual Season Pitching

Individual Pitching/Season

	<u> </u>
Most games (LHP)76 Sid Monge, 1979	Most strikeouts (LHP)325 Sam McDowell, 1965
Most games (RHP)80 Bryan Shaw, 2014	Most strikeouts (RHP)348 Bob Feller, 1946
Most games started44 George Uhle, 1923	Most bases on balls208 Bob Feller, 1938 (b)
Most complete games36 Bob Feller, 1946	Most wild pitches18 Sam McDowell, 1967; Otto Hess, 1905
Most innings pitched371 Bob Feller, 1946	Most hit batsmen24 Otto Hess, 1906
Most wins (LHP)23 Vean Gregg, 1911	Most balks8 Tom Candiotti. 1989
Most wins (RHP)31 Jim Bagby, Sr., 1920	Most hits allowed378 George Uhle, 1923
Most consecutive wins	Most runs allowed167 George Uhle, 1923
Most consecutive road wins16 Cal McLish, 1958-59	Most earned runs allowed150 George Uhle, 1923
Most wins, relief12 Sid Monge, 1979; Dan Spillner, 1982	Most home runs allowed37 Luis Tiant, 1969
Most losses, LHP22 Pete Dowling, 1901	Most sacrifice hits25 Bob Feller, 1946
Most losses, RHP20 Luis Tiant, 1969	Most sacrifice flies16 Wes Ferrell and Mel Harder, 1930
Most consecutive losses13 Guy Morton, 1914	Most grand slams allowed, season3 Mel Harder, 1938; Cliff Lee, 2005
Most losses, relief11 Frank Funk, 1961	Lowest ERA (LHP)1.80 Vean Gregg, 1911
Most saves (LHP)34 Brad Hand, 2019	Lowest ERA (RHP)1.16 Addie Joss, 1908
Most saves (RHP)46 Jose Mesa, 1995	Highest winning percentage0.938 Johnny Allen (15-1), 1937 (b)
Most consecutive saves38 Jose Mesa, 1995	Most GS with HR allowed in consecutive starts15 Josh Tomlin, June 9-August 30, 2016
Most games finished65 Mike Jackson, 1999	Lowest winning percentage0.071 Guy Morton (1-13), 1914; Steve Hargan (1-13), 1971
Most shutouts	Most 1-0 games won3 Addie Joss, 1908; Stan Coveleski, 1917;
Most shutout losses	Addie Joss, 1908; Stan Coveleski, 1917; Jim Bagby, Jr., 1943; Bob Feller, 1946; Greg Swindell, 1988, Justin Masterson, 2013
Most consecutive shutouts4 Luis Tiant, 1968	Most low-hit (no-hit, one-hit) games
Most consecutive shutout innings41 Luis Tiant, 1968	Consecutive one-hitters2 Sam McDowell, April 25-May 1, 1966
Most consecutive shutout innings, relief35 Al Benton, 1949	Most pitchers with at least 150 strikeouts4 3x, 2018 (Last done; Bauer/Carrasco/Kluber/Clevinger)(c)
Most consecutive hitless innings22.1 Dennis Eckersley, 1977	Most pitchers with at least 175 strikeouts4 2018 (Bauer/Carrasco/Kluber/Clevinger) (a; w/'90 Mets)
Donnio Londroldy, 1011	Most pitchers with at least 200 strikeouts4 2018 (Bauer/Carrasco/Kluber/Clevinger) (a)
	(a) Major League Records, (b) American League Records, (c) tied American League Record

Club Fielding/Season

Highest fielding pct	988	2000	Most errorless games	102	2018
Lowest fielding pct	941	1901	Most double plays	197	1953
Most putouts	4463	1964	Fewest double plays	77	1915
Fewest putouts	3907	1945	Most passed balls	35	1958
Most assists	2206	1907	Fewest passed balls	2	2019
Fewest assists	1322	2019	Consecutive errorless gam	es 11	1967/1979
Most total chances	6563	1910	Consec. games, 1 or more	DP 25	1953
Fewest total chances	5470	1945	Most times 5 or more DP	· 3	1970
Most errors	336	1901			
Fewest errors	72	2000			

Club Fielding/Game

Most double plays6	Most assists, infield	22
vs. California, July 10, 1988;	at Minnesota, May 15, 2012	
vs. Detroit, September 27,1952 vs. Washington, August 5, 1948 vs. Kansas City, April 21, 2009	Most assists, outfieldvs. St. Louis, May 1, 1928	5
Most putouts, infield25 vs. Boston, August 9, 1922	rewest assistsvs. New York, July 4, 1945	0
Most putouts, outfield18 vs. St. Louis, September 28, 1929	Most errors, inningvs. Chicago, September 20, 1905	7
vs. ot. Louis, deptember 20, 1020	Most assists, inningvs. Philadelphia, August 17, 1921	10

Individual Fielding/Game

Wost putouts, second baseman	Most assists, third baseman10 Ken Keltner, September 13, 1948 vs. St. Louis		
Most putouts, third baseman7 Bill Bradley, Sept. 21, 1901 & May 13, 1909 vs. BOS	Most assists, shortstop12 Lou Boudreau, September 14, 1939 at Boston		
Most putouts, outfielder1 Harry Bay, July 19, 1904 (12 innings) at Boston	Most assists, outfielder4 Sam Langford, May 1, 1928 vs. St. Louis		
Most assists, catcher, inning3 Carlos Santana, August 28, 2012 vs. Oakland	Most assists, outfielder, inning2 Frank Baker, August 5, 1969 Gene Woodling, July 18, 1957		
Most putouts, pitcher6 Bert Blyleven, June 24, 1984 at Seattle	Juan Gonzalez, April 28, 2001 Russell Branyan, August 6, 2001 Casey Blake, September 13, 2006		
Most assists, pitcher, inning3 Joe Smith, Sept. 18, 2011 at Minnesota	Shin-Soo Choo, April 24, 2011 Lonnie Chisenhall, Sept. 10, 2015 vs. Detroit		
Most assists, first baseman6 Pat Tabler, June 24, 1984 at Seattle	Most double plays, shortstop5 Julio Franco, June 9, 1984 vs. Seattle		
Most assists, second baseman13 Bobby Avila, July 1, 1952 (19 innings) vs. St. Louis	Most double plays, first baseman Eddie Robinson, August 5, 1948 vs. Washington		
Most assists, second baseman(inning)4 Jason Kipnis, June 22, 2014 vs. Detroit	Ryan Garko, April 21, 2009 vs. KC		

RECORD FOR ERRORS BY A PITCHER

Jason Davis' six errors in 2003 equaled the club record for errors by a pitcher in single-season...Equaled Otto Hess' 1906 club mark of six.

Most double plays, second baseman, extra inning game	Most errors, catcher, inning	
Joe Gordon, August 31, 1949 vs. Philadelphia (G1) Most double plays, second baseman, 9.0 IP5		
Carlos Baerga, September 13, 1991 at Baltimore Most errors, second baseman, inning3		
Bill Wambsganss, May 15, 1923 vs. Washington Most errors, shortstop, inning4	Best double play combo Ray Mack, Lou Boudreau, 245 DPs,1943	
Ray Chapman, June 20, 1914 vs. NYY Most errors, third baseman, inning3 Andy Marte, June 10, 2010 vs. Boston	Most unassisted double plays, outfielder2 Tris Speaker, 1918 and Jose Cardenal, 1968	

Individual Fielding/Season

First Base	Record	Player	Year	Catchers	Record Player	Year
		.Hal Trosky		Games	. 152Jim Hegan	1949
		.Mickey Vernon		Putouts	. 1082Roberto Pérez	2019
		.Charles Hickman		Assists	. 175Steve O'Neill	1915
		. Boog Powell('75)/Carlos San			. 24Jack Clark	
		.Chick Candil			. 2Jim Hegan	
		.Mickey Vernon			. 1139Yan Gomes	
		Player				
		.Carlos Baerga		Double plays .	. 36Steve O'Neill	1916
		.Nap Lajoie .Johnny Hodapp		Outfielders	Record Player	Year
		.Erwin Beck		Games	. 162Rocky Colavito	1965
		.Nap Lajoie		Putouts	. 448Brett Butler	1984
		.Nap Lajoie		Assists	. 32Joe Jackson	1911
		.Carlos Baerga			. 22Jack Graney	
Third Base	Record	Player	Year		. 0Rocky Colavito	
		.Bill Bradley			. 0Michael Brantley	
		.Graig Nettles			,	
Errors	. 43	.Bill Bradley	1908		. 465Brett Butler	
		.Ken Keltner			. 10Tris Speaker	1916
		.Graig Nettles		Consecutive		
		.Graig Nettles		errorless games.	2817yler Naquin2	016-20
		Player		Pitchers	Record Player	Year
		.Ray Chapman		Games	80Bryan Shaw	2014
		.Terry Turner			. 36Larry Sorenson	
		John Gochnaur			. 143Addie Joss	
		Omar Vizquel				
Consecutive	. 097	.Ray Chapman	1915	Errors	. 6Otto Hess Jason Davis	2003
errorless games.	. 95	Omar Vizquel 199	9-2000	Double plays .	. 15Bob Lemon	1953
Double plays .	. 134	Lou Boudreau	1944			

POSITION	RECORD	PLAYER	YEAR
First baseman	.997	Boog Powell/Carlos Santana	1975/2015
Second baseman	.993	Roberto Alomar	2001
Third baseman	.984	Willie Kamm	1933
Shortstop	.995	Omar Vizquel	2000
Outfielders	1.000(b-c)	Rocky Colavito/Michael Brantley	1965/2013
Catchers	.997`	Roberto Pérez	2019

HERITAGE PARK



The Cleveland Indians honor Frank Robinson, the first African American manager in Major League history, with the unveiling of a statue as the centerpiece of Heritage Park on May 27, 2017. Members of the 2017 team look on as Robinson addresses a crowd that includes family members, friends, Indians front office members and Hall-of-Famer Hank Aaron.

Located in the center field area of the ballpark, Heritage Park is available to all fans before, during and after all home games and is also available daily for special events throughout the season. Fans are able to explore and honor the rich 120-year history of the franchise as Heritage Park houses three distinct areas honoring the club's past – the Indians Hall of Fame (membership is below), a two-tiered monument park setting that honors 45 of the greatest names in club history, 38 memorable moments in club history placed throughout the area at ground level and the Top 100 Indians Roster as selected during the 100th Anniversary Celebration in 2001. The top-tier rotunda area (pictured above) honors the 19 members of the Indians Hall of Fame who are also enshrined in Cooperstown.

INDIANS DISTINGUISHED HALL OF FAME

(Established 2009)

Bill Veeck/Owner – 1946-49	Inducted in 2009
Richard E. Jacobs/Owner – 1986-2000	Inducted in 2009
Cy Slapnicka/GM & Scout – 1935-61	Inducted in 2010
Jim Warfield/Athletic Trainer - 1965-2002	Inducted in 2012
Jack Graney/OF - 1908-22; Announcer - 1933-53	Inducted in 2012
John Hart/General Manager - 1991-2001	Inducted in 2013
Jimmy Dudley/Announcer - 1948-67	Inducted in 2014
Mike Hegan/Legacy; Announcer - 1989-2011	Inducted in 2014
Hank Peters/President 1987-1991	Inducted in 2015
Dennis Lehman/Executive Vice President - 1988-2019	Inducted in 2019

CLEVELAND ALL-STAR REVIEW

TOP THREE ALL-STAR CROWDS

72.086 at Cleveland Stadium on August 9, 1981 69,831 at Cleveland Stadium on July 8, 1935 68.751 at Cleveland Stadium on July 13, 1954

GAME ONE AT CLEVELAND STADIUM - July 8, 1935, American League 4, National League 1

A crowd of 69,831 - the largest throng to see an All-Star Game (until 1981 in Cleveland) - packed the lakefront Stadium for just the third Mid-Summer Classic in history. The partial American League crowd was thrilled to a 4-1 junior circuit victory, the A.L.'s third straight All-Star win.

Jimmy Foxx belted a two-run homer in the first inning, and the American Leaguers coasted to the win as Lefty Gomez and Mel Harder baffled the National League hitters.

GAME TWO AT CLEVELAND STADIUM - July 13, 1954, American League 11, National League 9

In a spectacular slugfest that set All-Star marks for runs and hits by the two clubs, the American League edged the National, 11-9. The slugfest produced six home runs, including four by the A.L. The Indians' Al Rosen clubbed a pair of homers, while he and his Cleveland teammates, Bobby Avila and Larry Doby, combined for eight RBI.

The 1954 contest was a wild seesaw contest that saw the lead change six times before the A.L. pulled out the 11-9 win with a three-run rally in the eighth. Ironically, it was Nellie Fox's broken-bat single over second base with the bases loaded in the eighth that provided the margin of victory.

GAME THREE AT CLEVELAND STADIUM - July 9, 1963, National League 5, American League 3

After four years as a double feature, the All-Star Game went to a single performance and saw the National League utilize its speed and gain its first Cleveland Stadium win, 5-3.

Willie Mays was easily the game's outstanding performer, going 1-for-3 with two RBI, two runs scored, two stolen bases, a walk and the game's most scintillating catch, 44,160 fans saw the action.

GAME FOUR AT CLEVELAND STADIUM - August 9, 1981, National League 5, American League 4

An all-time record All-Star Game crowd of 72.086 welcomed back baseball from the 50-day players strike and saw the National League edge the American, 5-4. The 72,086 fans gave Cleveland the top three crowds in All-Starhistory.

Gary Carter clubbed two home runs, including a seventh inning solo shot to put the National Leaguers ahead to stay. Cleveland's Lenny Barker faced just six batters in his two innings of work, striking out one.

GAME FIVE AT JACOBS FIELD - July 8, 1997, American League 3, National League 1

Indians host the 68th Mid-Summer Classic for a fifth time as Sandy Alomar hit a 2-out, 2-run homer off SF LHP Shawn Estes in the 7th inning, breaking a 1-1 tie. Alomar sent 44.945 fans home happy, becoming the first Indian ever to win an ASG MVP and the first player in MLB history to be named MVP in his home park.

Randy Johnson and Greg Maddux started the contest, and a total of 14 pitchers were used. Edgar Martinez and Javy Lopez also homered in the game, which took just 2:36 minutes to play.

GAME SIX AT PROGRESSIVE FIELD - July 9, 2019, American League 4, National League 3

Indians host the 90th Mid-Summer Classic for a record sixth time as Shane Bieber joined Sandy Alomar as the only Indians All-Star Game MVP's, striking out the side in the fifth inning. Former Indian Michael Brantley opened the scoring with an RBI double in the second inning and Jorge Polanco added an RBI single in the fifth. Joey Gallo tacked on the last run with a towering home run in the seventh. Brad Hand allowed a pair of runs in a dicey eighth inning and Aroldis Chapman closed it out.

CLEVELAND PLAYERS SELECTED FOR ALL-STAR GAME (117)

1933: Ferrell, Hildebrand, Averill. 1934: Harder, Averill. 1935: Harder, Averill, VOSMIK. 1936: Harder, AVERILL. 1937: Harder, AVERILL. 1938: Allen, Feller, AVERILL. 1939: Hemsley, Feller. 1940: Feller, Milnar, Hemsley, Boudreau, Keltner, Mack. 1941: FELLER, Boudreau, Keltner, HEATH. 1942: Bagby, BOUDREAU, KELTNER. 1943: Bagby, Smith, Boudreau, Rosar, KELTNER, Heath. 1944: Boudreau, Cullenbine, Hockett, KELTNER. 1945: No Game. 1946: FELLER, HAYES, KELTNER. 1947; Feller, Hegan, BOUDREAU, Gordon, 1948; Feller, Lemon, BOUDREAU, GORDON, KELTNER, 1949; Lemon, Hegan, Doby, Gordon, Mitchell. 1950: Feller, Lemon, Hegan, DOBY. 1951: Hegan, Lemon, Doby. 1952: AVILA, Doby, Garcia, Hegan, Lemon, MITCHELL, Rosen. 1953: Doby, Garcia, Lemon, ROSEN. 1954: AVILA, Doby, Garcia, Lemon, ROSEN. 1955: Avila, Doby, Rosen, Score, Smith, Wynn. 1956: Score, Narleski, Wynn. 1957: Mossi, Wertz, Wynn. 1958: Narleski, Vernon. 1959: COLAVITO, McLish, MINOSO, Power. 1960: G. Bell, Kuenn, Power, Stigman. 1961: Francona, Latman, J. Perry, ROMANO, TEMPLE. 1962: Donovan, Romano. 1963: Grant. 1964: Kralick. 1965: Colavito, Alvis, McDowell, Davalillo. 1966: G. Bell, Colavito, McDowell, Siebert. 1967: Alvis, Hargan. 1968: Azcue, McDowell, TIANT. 1969: McDowell. 1970: Fosse, McDowell. 1971: Fosse, McDowell. 1972: G. Perry. 1973: B. Bell. 1974: G. PERRY, Hendrick. 1975: Hendrick. 1976: LaRoche. 1977: Eckersley, Kern. 1978; Kern. 1979; Monge. 1980; Orta. 1981; Barker. Diaz. 1982; Harrah. Thornton. 1983; Sutcliffe. TRILLO. 1984; Thornton. 1985: Blyleven. 1986: Jacoby, Schrom. 1987: Tabler. 1988: Jones. 1989: Swindell, Jones. 1990: ALOMAR, Jones, Jacoby. 1991: S. ALOMAR. 1992: S. ALOMAR, Baerga, Nagy. 1993: Baerga, Belle. 1994: Belle, Lofton. 1995: BAERGA, BELLE, Lofton, Martinez, Mesa, Ramírez. 1996: BELLE, LOFTON, S. Alomar, Mesa, NAGY. 1997: S. Alomar, JUSTICE, Thome. 1998: S. Alomar, Colon, LOFTON, Ramírez, THOME, Vizquel. 1999: R. ALOMAR, LOFTON, Nagy, M. Ramírez, THOME, Vizquel. 2000: R. ALOMAR, Finley, FRYMAN, M. Ramírez. 2001: GONZALEZ, R. Alomar. 2002: Vizquel. 2003: Sabathia. 2004: V. Martinez, Belliard, Sabathia, Westbrook, Lawton. 2005: Wickman. 2006: Sizemore. 2007: Sizemore, Sabathia, V. Martinez. 2008: LEE, Sizemore. 2009: V. Martinez. 2010: Carmona. 2011: Cabrera**, C. Perez. 2012: Cabrera, C. Perez. 2013: Masterson, Kipnis. 2014: Brantley. 2015: Kipnis 2016: Salazar, Lindor, Kluber 2017: RAMÍREZ, Kluber, Lindor, Brantley, Miller. 2018: RAMÍREZ, Bauer, Brantley, Gomes, Kluber, Lindor. 2019: SANTANA, Lindor, Hand, Bieber

CAPS - starters


**started as injury replacement

Number of Times Selected for the All-Star Game (As an Indian)

Bob Feller8	Omar Vizquel3	Shane Bieber1	Ray Mack1
Lou Boudreau7	Early Wynn3	Bert Blyleven1	Dennis Martinez1
Larry Doby7	Johnny Allen2	Fausto Carmona1	Justin Masterson1
Ken Keltner7	Max Alvis2	Bartolo Colon1	Cal McLish1
Bob Lemon7	Jim Bagby, Jr2	Roy Cullenbine1	Andrew Miller1
Sandy Alomar6	Gary Bell2	Vic Davilillo1	Al Milnar1
Earl Averill6	Asdrubal Cabrera2	Bo Diaz1	Orestos Minoso1
Sam McDowell6	Ray Fosse2	Dick Donovan1	Sid Monge1
Jim Hegan5	Jeff Heath2	Dennis Eckersley1	Don Mossi1
Kenny Lofton5	Rollie Hemsley2	Wes Ferrell1	Jorge Orta1
Albert Belle4	George Hendrick2	Chuck Finley1	Jim Perry1
Mel Harder4	Brook Jacoby2	Tito Francona1	Buddy Rosar1
Francisco Lindor4	Jim Kern2	Travis Fryman1	Danny Salazar1
Manny Ramírez4	Jason Kipnis2	Yan Gomes1	Carlos Santana1
Al Rosen4	Jose Mesa2	Juan Gonzalez1	Ken Schrom1
Roberto Alomar3	Dale Mitchell2	Jim Grant1	Sonny Siebert1
Bobby Avila3	Ray Narleski2	Brad Hand1	Al Smith1
Carlos Baerga3	Chris Perez2	Steve Hargan1	Alfred Smith1
Michael Brantley3	Gaylord Perry2	Toby Harrah1	Dick Stigman1
Rocky Colavito3	Vic Power2	Frank Hayes1	Rick Sutcliffe1
Mike Garcia3	José Ramírez2	Oral Hildebrand1	Greg Swindell1
Joe Gordon3	John Romano2	Oris Hockett1	Pat Tabler1
Doug Jones3	Herb Score2	David Justice1	Johnny Temple1
Corey Kluber3	Andre Thornton2	Jack Kralick1	Luis Tiant1
Victor Martinez3	Joe Azcue1	Harvey Kuenn1	Manny Trillo1
Charles Nagy3	Len Barker1	Dave LaRoche1	Mickey Vernon1
CC Sabathia3	Trevor Bauer1	Barry Latman1	Joe Vosmik1
Grady Sizemore3	Buddy Bell1	Matt Lawton1	Vic Wertz1
Jim Thome3	Ron Belliard1	Cliff Lee1	Jake Westbrook1
			Bob Wickman1

LIVE LOOK-INS AND ANALYSIS B TONIGH

5 LIVE GAMES EACH WEEK



OUR NATIONAL PASTIME ALL THE TIME









1920 WORLD SERIES REVIEW

vs. BROOKLYN ROBINS - INDIANS win best-of-nine series, 5-2

Game #1 - Tuesday, October 5 - at BROOKLYN

Catcher Steve O'Neill drove in two runs with a pair of doubles as the Indians won the series opener 3-1. Hall of Famerighthander Stan Coveleski tossed a neat five hitter while walking only one. Rightfielder Joe Wood knocked in the Tribe's other run, also with a double.

 CLEVELAND
 020 100 000
 3 5 0

 BROOKLYN
 000 000 100
 1 5 1

 WP - Coveleski
 LP - Marquard

Att. 23.573

Game #2 - Wednesday, October 6 - at BROOKLYN

Hall of Famer Burleigh Grimes opened his World Series career with a shutout as the Dodgers evened the series with a 3-0 victory. Rightfielder Tommy Griffith drove in two runs on a pair of hits, one of them a double. Leftfielder Zack Wheat had the other Dodger RBI.

 CLEVELAND
 000 000 000 00 0 7 1

 BROOKLYN
 101 010 00x 3 7 0

 WP - Grimes
 LP - Bagby

Att. 22.559

Game #3 - Thursday, October 7 - at BROOKLYN

Lefthander Sherry Smith's three-hitter gave Brooklyn a 2-1 win and a two-games-to-one advantage in the series. The Dodger runs were driven in by Zack Wheat and centerfielder Hy Myers. The Tribe's lone run was unearned.

 CLEVELAND
 000 100 000
 1 3 1

 BROOKLYN
 200 000 000
 2 6 1

 WP - S. Smith
 LP - Caldwell

Att. 25,088

Game #4 - Saturday, October 9 - at CLEVELAND

The Indians exploded for 12 hits in a 5-1 win that evened the series at two games apiece. Stan Coveleski won his second series decision tossing his second straight five-hitter. Second baseman Bill Wambsganss, shortstop Joe Sewell, and centerfielder-manager Tris Speaker led the attack with two hits apiece.

BROOKLYN 000 100 000 1 5 1 **CLEVELAND** 202 001 00x 5 12 2

WP - Coveleski LP - Cadore

Att. 25,734

Game #5 - Sunday, October 10 - at CLEVELAND Indian second baseman Bill Wambsganss made the only unassisted triple play in World Series history as the Tribe regained the lead in the series with an 8-1 win.. Jim Bagby, a 31-game winner for the Tribe in the regular season, picked up the victory and helped his own cause with a home run. Rightfielder Elmer Smith hit the first grand slam home run in World Series history.

 BROOKLYN
 000
 000
 001
 1
 13
 1

 CLEVELAND
 400
 310
 00x
 8
 12
 2

 WP - Bagby
 LP - Grimes

Att. 26,884

Game #6 - Monday, October 11 - at CLEVELAND Lefthander Walter (Duster) Mails hurled a nifty three-hit, 1-0 shutout as the Tribe moved to within one victory of the world championship. First baseman George Burns drove in the

 BROOKLYN
 000 000 000
 0 3 0

 CLEVELAND
 000 001 00x
 1 7 3

 WP - Mails
 LP - S. Smith

game's only run, doubling in Tris Speaker.

Att. 27.194

Game #7 - Tueseday, October 12 - at CLEVELAND

Stan Coveleski notched a record tying third series victory, a 3-0 shutout, leading the Indians to their first world championship. The win was Coveleski's third five-hitter and the second straight shutout by Tribe pitching. Leftfielder Charlie Jamieson drove in one run with a double and Tris Speaker knocked in another with a triple.

 BROOKLYN
 000 000 000
 0 5 2

 CLEVELAND
 000 110 10x
 3 7 3

 WP - Coveleski
 LP - Grimes

Att. 27.525

LIKE FATHER, LIKE SON

Three members of the 1948 World Champion Cleveland Indians fathered sons who later also played in the World Series. Jim Hegan's son, Mike, played for the Yankees in the 1964 World Series, Ray Boone's son, Bob, played in the 1980 World Series, and Bob Kennedy's son, Terry, played in the 1984 World Series. Ray's grandson, Bret, appeared in the 1999 World Series for the Braves.

(Source: The Great Book of Baseball Knowledge by David Nemec, 1999)

1948 AMERICAN LEAGUE PENNANT PLAYOFF GAME

vs. BOSTON RED SOX - INDIANS win A.L. pennant with an 8-3 victory

The 1948 regular season came to a close with the Indians and Boston Red Sox in a first-place tie with identical records of 96-58. This made necessary the first championship playoff game in American League history, and only the second ever playoff in major league history.

Monday, October 4 - at Boston (AL)

Rookie southpaw Gene Bearden, pitching with just one day's rest, fired a five-hitter, enabling the Indians to advance to the World Series with an 8-3 championship playoff victory. Lou Boudreau went four for four at the plate, belting two home runs and scoring three times. Third baseman Ken Keltner had three hits including a homer, double and three RBI. Larry Doby doubled twice and Jim Hegan drove in a run with an infield out. Second baseman Bobby Doerr had a two run homer for the Red Sox.

 CLEVELAND
 100 410 011
 8 13 1

 BOSTON (AL)
 100 002 000
 3 5 1

 WP - Bearden
 LP - Galehouse

1948 WORLD SERIES REVIEW

vs. BOSTON BRAVES - INDIANS win best-of-seven series, 4-2

Game #1 - Wednesday, October 6 - at BOSTON

Bob Feller pitched a masterful two-hitter but the Indians went down to defeat in the series opener 1-0. Johnny Sain allowed the Indians just four hits in picking up the win for the Braves. Rightfielder Tommy Holmes drove in the game's lone run in the eighth inning.

 CLEVELAND
 000 000 000
 0 4 0

 BOSTON
 000 000 01x
 1 2 2

 WP - Sain
 LP - Feller

Att. 40,135

Game #2 - Thursday, October 7 - at BOSTON

The Tribe bounced back with a 4-1 win behind the eight-hit pitching of Bob Lemon. Centerfielder Larry Doby and shortstop-manager Lou Boudreau paced the hitters with two hits apiece, including a double and RBI for each man. Second baseman Joe Gordon also drove in a run.

 CLEVELAND
 000 210 001
 4 8 1

 BOSTON
 100 000 000
 1 8 3

 WP - Lemon (CG)
 LP - Spahn

Att. 39.633

Game #3 - Friday, October 8 - at CLEVELAND

Lefty Gene Bearden, a 20-game winner during the regular season, hurled a five-hitter leading the Tribe to a 2-0 victory. He also had two hits including a double. Catcher Jim Hegan knocked in a run for the Tribe with a fourth inning single.

 BOSTON
 000 000 000
 0 5 1

 CLEVELAND
 001 100 00x
 2 5 0

 WP - Bearden
 LP - Bickford

Att. 70.306

Game #4 - Saturday, October 9 - at CLEVELAND

In yet another pitcher's battle before a World Series record crowd, the Tribe's Steve Gromek outdueled Johnny Sain for a 2-1 win. Lou Boudreau drove in one run with a double while Larry Doby drove in the other with a 410-foot home run. The Braves' lone tally came across on a homer by leftfielder Marv Rickert.

 BOSTON
 000 000 100
 1 7 0

 CLEVELAND
 101 000 00x
 2 5 0

 WP - Gromek
 LP - Sain

Att. 81.897

Game #5 - Sunday, October 10 - at CLEVELAND

Another record-breaking crowd was on hand at Municipal Stadium hoping to see the Indians wrap up the series but they wentaway disappointed. The Braves unleashed 12 hits in a 11-5 win. Every player in Boston's lineup, including starting pitcher Nels Potter, had at least one hit. Jim Hegan and leftfielder Dale Mitchell had circuit clouts for the home team.

 BOSTON
 301 001 600
 11 12 0

 CLEVELAND
 100 400 000
 5 6 2

 WP - Spahn
 LP - Feller

Att. 86,288

Game #6 - Monday, October 11 - at BOSTON

The Indians win their second world championship with a hard-fought 4-3 victory, Bob Lemon notched his second series triumph with relief help from Gene Bearden. First baseman Eddie Robinson had two hits and an RBI. Joe Gordon belted a homer to drive in a run, while Lou Boudreau and Jim Hegan also had RBI.

 CLEVELAND
 001 002 010
 4 10 0

 BOSTON
 000 100 020
 3 9 0

 WP - Lemon
 LP - Voiselle

Att. 40.103

1954 WORLD SERIES REVIEW

vs. NEW YORK GIANTS - GIANTS win best-of-seven series, 4-0

Game #1 - Wednesday, September 29 - at NEW YORK

A pinch-hit home run with one out in the tenth inning by Dusty Rhodes lifted the Giants to a 5-2 victory. The blast spoiled a four for five plate performance by the Indians Vic Wertz. Willie Mays helped send the game into extra frames with his famous over-the-shoulder catch of Wertz' 460-foot drive in the eighth inning.

 CLEVELAND
 200 000 000 0
 2 8 0

 NEW YORK
 002 000 000 3
 5 9 3

 WP - Grissom
 LP - Lemon

Att. 52,751

Game #2 - Thursday, September 30 - at NEW YORK

Despite Al Smith's homer leading off the game and the combined four- hit pitching of Early Wynn and Don Mossi, the Giants won game two 3-1. Dusty Rhodes was once again the hitting hero, belting a homer and single to drive in two runs. Southpaw Johnny Antonelli held the Tribe to eight hits to pick up the victory.

 CLEVELAND
 100 000 000
 1 8 0

 NEW YORK
 000 020 10x
 3 4 0

 WP - Antonelli
 LP - Wynn

Att. 49,099

Game #3 - Friday, October 1 - at CLEVELAND
Ruben Gomez and Hoyt Wilhelm combined on a four-hitter
leading the Giants to a 6-2 victory and a three-games -to none
series lead. Once again, Dusty Rhodes came off the bench
to deliver a key hit, this one a single that knocked in two runs.
Willie Mays had three hits and two RBI for the winners. Vic
Wertz' homer and Al Smith's bases-loaded walk accounted
for the Tribe's two runs

 NEW YORK
 103 011 000
 6 10 1

 CLEVELAND
 000 000 110
 2 4 2

 WP - Gomez
 LP - Garcia

Att. 71,555

Game #4 - Saturday, October 2 - at CLEVELAND

With a 7-4 win in game four, the Giants became the second NL team to sweep a series in four straight games. In winning their fifth World Series, New York defeated a Cleveland squad that had won a record 111 games in the regular season. Leftfielder Monte Irvin and catcher Wes Westrum each had two RBI for the Giants. Three of the Indians' runs came on Hank Majeski's fifth inning pinch-hit HR. Pinch-hitter Rudy Regalado knocked in the Tribe's other run with a single.

 NEW YORK
 021 040 000
 7 10 3

 CLEVELAND
 000 030 100
 4 6 2

 WP - Liddle
 LP - Lemon

 Att. 78.102

1995 DIVISION SERIES REVIEW

vs. BOSTON RED SOX - INDIANS win best-of-five series, 3-0

Game #1 - Tuesday, October 3 (N) - at CLEVELAND

Tony Pena's 2-out, 13th inning solo homer off Zane Smith gave the Tribe the 5-4 victory in their first playoff game since October 2, 1954. Game also featured home runs by John Valentin, Tim Naehring and Luis Alicea. Albert Belle's homer in the 11th inning tied the game, 4-4, and led to Boston manager Kevin Kennedy claiming Belle's bat for illegalities (bat later found clean). Roger Clemens and Dennis Martinez started. Belle went 2-5 with a 2B, HR and 3 RBI. Luis Alicea was 4-5 with a 2B, HR and an RBI.

 BOSTON
 002
 000
 010
 010
 0
 4
 11
 2

 CLEVELAND
 000
 003
 000
 010
 1
 5
 10
 2

 WP - KHill
 LP - ZSmith
 T: 5:01
 Att. 44,218

 HR: BOS - JValentin, Naehring, Alicea; CLE - Belle, Pena

Game #2 - Wednesday, October 4 (N) - at CLEVELAND

Tribe bests Red Sox, 4-0, as Orel Hershiser shutout the Sox for 7.1 innings, allowing just 3 hits with 7 strike outs. With the win Orel improved to 5-0 lifetime in the post-season. Eddie Murray homered and tripled (2-4, 2 RBI) off Eric Hanson while Omar Vizquel doubled in 2 runs in the 5th inning to break a 0-0 tie. Mesa, Tavarez & Assenmacher completed the shutout. Red Sox held to just 3 hits in the loss.

 BOSTON
 000 000 000
 0 3 1

 CLEVELAND
 000 020 02x
 4 4 2

 WP - Hershiser
 LP - Hanson
 T: 2:33
 Att. 44,264

 HR: CLE - Murray

Game #3 - Friday, October 6 (N) - at BOSTON Indians complete the sweep in Fenway Park with 8-2 win. Jim Thome's 2-run homer off Tim Wakefield in the 2nd inning opened the scoring, for the game Thome collected 3 RBI. The Tribe plated 5 in the 6th with RBIs from Sorrento, Alomar, Vizquel (2) and Baerga. Charles Nagy went 7 innings, allowing just 4 hits and 1 earned run. Mo Vaughn and Jose Canseco were a combined 0-27 in the series.

 CLEVELAND
 021 005 000
 8 11 2

 BOSTON
 000 100 010
 2 7 1

 WP - Nagy
 LP - Wakefield
 T: 3:18
 Att. 34,211

HR: CLE - Thome

1995 LEAGUE CHAMPIONSHIP SERIES REVIEW

vs. SEATTLE MARINERS - INDIANS win best-of-seven series, 4-2

Game #1 - Tuesday, October 10 (N) - at SEATTLE Mariners take Game 1 as rookie Bob Wolcott holds the Tribe 2 runs on 8 hits over 7.0 innings. Mike Blowers homer in the 2nd and a Sojo double in the 7th that broke a 2-2 tie provided the Seattle offense.

 CLEVELAND
 001 000 100
 2 10 1

 SEATTLE
 020 000 10x
 3 7 0

 WP - Wolcott
 LP - Martinez
 T: 3:07
 Att. 57, 065

 HR: CLE - Belle; SEA - Blowers

TIN. OLL Boile, OLA Biowers

Game #2 - Wednesday, October 11 (N) - at SEATTLE Orel Hershiser (8.0IP, 4H, 1R/ER) notched his 2nd win of the post-season and improved to 6-0 in his career. Manny Ramirez was 4-4 with 2 homers, 2 RBI and became first Indian ever to hit 2 homers in a post-season game.

 CLEVELAND
 000 022 010
 5 12 0

 SEATTLE
 000 001 001
 2 6 1

 WP - Hershiser
 LP - Belcher
 T: 3:14 Att. 58, 144

 HR: CLE - Ramirez (2); SEA - Buhner, Griffey, Jr.

Game #3 - Friday, October 13 (N) - at CLEVELAND Jay Buhner's 2-out, 3-run homer in the 11th inning off Eric Plunk was the Tribe's first extra inning loss of the season (14-0). Nagy started and pitched 8 strong innings (5H, 2R/1ER) vs Randy Johnson, (8.0IP, 4H, 2R).

 SEATTLE
 011
 000
 000
 03
 5
 9
 1

 CLEVELAND
 000
 100
 010
 00
 2
 4
 2

 WP - Charlton
 LP - Tavarez
 T: 3:18
 Att. 43,643

 HR: SEA - Buhner (2)

Game #4 - Saturday, October 14 (N) - at CLEVELAND

The Indians, who played without Albert Belle and Sandy Alomar, scored 3 times in the first inning, 2 coming on a HR by Eddie Murray off Benes. Ken Hill shut out the M's on 5 hits over 7 innings.

 SEATTLE
 000 000 000
 0 6 1

 CLEVELAND
 312 001 00x
 7 9 0

 WP - K. Hill
 LP - An. Benes T: 3:30
 Att. 43,686

 HR: CLE - Murray, Thome

Game #5 - Sunday, October 15 (N) - at CLEVELAND Mariners took a 2-1 lead into the bottom of the 6th inning before a Jim Thome, 2-run blast off Chris Bosio put the Tribe ahead to stay at 3-2. LCS MVP Orel Hershiser picked up his second win of the series.

 SEATTLE
 001 010 000 2
 2
 5
 2

 CLEVELAND
 100 002 00x 3
 3 10 4

 WP - Hershiser
 LP - Bosio T: 3:37 Att. 43,607

 HR: CLE - Thome

Game #6 - Tuesday, October 17 (N) - at SEATTLE Indians assure their first World Series appearance in 41 years as Dennis Martinez (7.0IP, 4H, 0R) notched his first career post-season win. Indians got to Randy Johnson in the 5th inning on a Lofton single, then put the game away in the 8th

post-season win. Indians got to Randy Johnson in the 5th inning on a Lofton single, then put the game away in the 8th by notching 3 runs (PB by Dan Wilson allowed 2 to score as Lofton scored from 2nd base). In the series the Tribe starters were 4-1 with a 1.28 ERA.

 CLEVELAND
 000
 010
 030
 4
 8
 0

 SEATTLE
 000
 000
 000
 0
 4
 1

 WP - Martinez
 LP - Johnson
 T: 2:54
 Att. 58,489

 HR: CLE - Baerga

LONG TIME BETWEEN STARTS

When Dennis Martinez started in the second game for Cleveland in the 1995 World Series, he set a record for the longest time between his first and second World Series starts. His first World Series start came 16 years earlier with the Orioles in 1979. Another former Tribe pitcher, Steve Carlton, had held the record with 13 seasons between his first World Series start (with the Cardinals in 1967) and his second (with the Phillies in 1980). (Source: **The Great Book of Baseball Knowledge** by David Nemec, 1999)

MISSING TWENTY

The 1995 Indians are one of just four teams in AL history to win 100 or more games without a 20-game winner. The others were the 1984 Tigers, 1941 Yankees, and 1915 Red Sox. Cleveland's win leaders in 1995 were Charles Nagy and Dennis Martinez, each with 16 wins. Nine NL teams have won 100 or more games without a 20-game winner. (Source: The Great Book of Baseball Knowledge by David Nemec, 1999)

1995 WORLD SERIES REVIEW

vs. ATLANTA BRAVES - BRAVES win best-of-seven series, 4-2

Game #1 - Saturday, October 21 (N) - at ATLANTA Greg Maddux (9.0IP, 2H, 2R/0ER) was masterful as Atlanta scored in the 2nd on a solo HR by Fred McGriff and 2 in the 7th on a fielders choice and a squeeze bunt by Rafael Belliard. The loss was Hershiser's first career post-season loss in 8 decisions.

 CLEVELAND
 100 000 001 2 2 0

 ATLANTA
 010 000 20x 3 3 2

 WP - Maddux
 LP - Hershiser T: 2:37 Att. 51,876

HR: CLE - Murray; ATL - McGriff

Game #2 - Sunday, October 22 (N) - at ATLANTA

Game's decisive moment came in 6th inning when Javy Lopez hit a 2-run homer off Dennis Martinez, breaking a 2-2 tie.

 CLEVELAND
 020 000 100
 3 6 2

 ATLANTA
 002 002 00x
 4 8 2

 WP - Glavine
 LP - Martinez
 T: 3:17
 Att. 51,877

 HR: CLE - Murray; ATL - Lopez

Game #3 - Tuesday, October 24 (N) - at CLEVELAND

Eddie Murray's single in the 11th inning won it for the Tribe as Jose Mesa worked the final 3 innings for the victory. First World Series victory for Tribe since 1948.

ATLANTA 100 001 130 00 6 12 1
CLEVELAND 202 000 110 01 7 12 2
WP - Mesa LP - Pena T: 4:09 Att. 43,584

HR: ATL - Klesko, McGriff

Game#4-Wednesday, October 25 (N) - at CLEVELAND

Braves take a 3 games to 1 advantage over the Tribe and Ken Hill with a 5-2 victory. The Braves broke a 1-1 tie in the 6th inning with a 3 spot, 2 coming on a 2-out single by David Justice to right field.

ATLANTA 000 001 301 5 11 1
CLEVELAND 000 001 001 2 6 0
WP - Avery LP - Hill T: 3:14 Att. 43,578
HR: ATL - Klesko; CLE - Belle, Ramirez

Game #5 - Thursday, October 26 (N) - at CLEVELAND

The Indians beat the Braves and Maddux, 5-4, sending the series back to Atlanta. The Tribe opened the scoring in the first on a 2-run, opposite field homer by Belle. The Indians broke the 2-2 tie in the 6th on singles by Jim Thome & Manny Ramirez.

ATLANTA 000 110 002 4 7 0
CLEVELAND 200 002 01x 5 8 1
WP - Hershiser LP - Maddux T: 2:33 Att. 43,595
HR: ATL - Polonia, Klesko; CLE - Belle, Thome

Game #6 - Saturday, October 28 (N) - at ATLANTA

The Braves captured their first championship since 1957 as Series MVP Tom Glavine and Mark Wohlers held the Tribe to a season-low 1 hit (bloop single by Tony Pena in the 6th). The game's only run came in the 6th inning on a lead-off, solo HR by David Justice off Jim Poole. For the series, Atlanta pitchers held the Tribe bats in check with a .179 batting average.

 CLEVELAND
 000 000 000 00 0 1 1

 ATLANTA
 000 001 00x 1 6 0

 WP - Glavine
 LP - Poole
 T: 3:02
 Att. 51,875

 HR: ATL - Justice

1996 DIVISION SERIES REVIEW

vs. BALTIMORE ORIOLES - ORIOLES win best-of-five series, 3-1

Game #1 - Tuesday, October 1 (D) - at BALTIMORE

Brady Anderson led off the game with a HR as the Tribe knotted the score in the 2nd on a Manny Ramirez HR but relinquished the lead for good in the bottom half of the 2nd on BJ Surhoff's 1st of 2HR on the day. Baltimore put the game away in the 6th as they scored 5 times, four coming on a Bobby Bonilla grand slam off Paul Shuey.

 CLEVELAND
 010
 200
 100
 4
 10
 0

 BALTIMORE
 112
 005
 10x
 10
 12
 1

 WP - Wells
 LP - Nagy
 T: 3:25
 Att 47,644

 HR: CLE - Ramirez; BAL - Anderson, Surhoff (2), Bonilla

Game #2 - Wednesday, October 2 (D) - at BALTIMORE

O's took 4-0 lead as Scott Erickson shut out the Tribe on 3 hits over the first 5.0 innings. Three Oriole runs in the 5th came on Brady Anderson's 2nd HR of the series, a 2-out 1B by Cal Ripken and a double to left by Eddie Murray. Tribe scored 3 in the 6th, two on a homer by Albert Belle off Scott Erickson.

 CLEVELAND
 000 003 010 4 8 2

 BALTIMORE
 100 030 03x 7 9 2

 WP - Benitez
 LP - Plunk T: 3:27 Att. 48,970

 HR: CLE - Belle; BAL - Anderson

Game #3 - Friday, October 4 (D) - at CLEVELAND

Tribe tied it at 4-4 in the bottom of the 4th on a Seitzer 2-out single. Score remained tied until the bottom of the 7th when Albert Belle hit a grand slam HR off Armando Benitez after Jesse Orosco walked the bases loaded.

 BALTIMORE
 010
 300
 000
 4
 8
 2

 CLEVELAND
 120
 100
 41x
 9
 10
 0

 WP - Assenmacher
 LP - Orosco
 T: 3:44
 Att 44,250

 HR: BAL - Surhoff; CLE - Ramirez, Belle

Game #4 - Saturday, October 5 (D) - at CLEVELAND

Tribe's season ends on Roberto Alomar's 12th inning HR off Jose Mesa. In the game the Indians set an all-time playoffrecord by striking out 23 Orioles, 12 of them by starter Charles Nagy (6.0IP, 6H, 2R, 12S0). Tribe was held hitless over the final 5.0 innings. In the series the Indians hit .245 (35-143) as a team with a team ERA of 5.84 (37.0IP, 43H, 24ER).

 BALTIMORE
 020 000 001 001 001 4 14 1

 CLEVELAND
 000 210 000 000 3 7 1

 WP - Benitez
 LP - Mesa T: 4:41 Att 44,280

 HR: BAL - Palmiero, Bonilla, Alomar

1997 DIVISION SERIES REVIEW

vs. NEW YORK YANKEES - INDIANS win best-of-five series, 3-2

Game #1 - Tuesday, September 30 (N) at NEW YORK

Indians scored 5 runs in the first inning off David Cone (3.1IP, 7H, 6R), three coming on a homer by Sandy Alomar. Yankees blew the game open in the 6th, scoring 5 runs on a Rey Sanchez single followed by back-to-back-to-back homers by Raines (2-run), Derek Jeter & Paul O'Neill. Yankees became the first team in post-season history to hit 3 straight homers.

 CLEVELAND
 500
 100
 000
 6
 11
 0

 NEW YORK
 010
 115
 00x
 8
 11
 0

 WP - Mendoza
 LP - Plunk
 T: 3:28
 Att. 57,398

 HR: CLE - Alomar: NYY - T. Martinez. Raines. Jeter. O'Neill

Game #2 - Thursday, October 2 (N) at NEW YORK

The Yankees took a 3-0 1st inning lead off Jaret Wright (6.0IP, 3H, 3R/ER, 4BB, 5SO). In the start Wright became the youngest pitcher in Division Series history (21Y, 9M, 4D). The Indians rallied back for 5 runs off Pettitte (5.0IP, 9H, 7R) with 2 outs on 5 hits. The Indians added 2 in the 5th inning on a 2-run HR by Matt Williams that chased Pettitte.

 CLEVELAND
 000 520 000
 7 11 1

 NEW YORK
 300 000 011
 5 7 2

 WP - Wright
 LP - Pettitte
 T: 3:32
 Att. 57,360

 HR: NYY - Williams, Jeter; CLE - Williams

Game #3 - Saturday, October 4 (night) at CLEVELAND

Wells (9.0IP, 5H, 1R/ER, 0BB, 1SO) outstanding as NY opened the scoring in the first inning on a Paul O'Neill single. The big blow came in the 4th as Charles Nagy (3.2IP, 2H, 5R/4ER, 6BB, 1SO) walked the bases full and was removed with 2 outs in favor of Chad Ogea, who allowed a grand slam to Paul O'Neill.

 NEW YORK
 101
 400
 000
 6
 4
 1

 CLEVELAND
 010
 000
 000
 1
 5
 1

 WP - Wells
 LP - Nagy
 T: 2:59
 Att. 45,274

 HR: NYY - O'Neill
 The control of the control of

Game #4 - Sunday, October 5 (night) at CLEVELAND

Indians overcome a 2-1 deficit in the bottom of the 8th inning, 4 outs from elimination. Mariano Rivera relieved with 1 out in the 8th before Sandy Alomar hit a 2-0 fastball into the RF seats. The Indians plated the game-winning run in the 9th inning on an Omar Vizquel infield single off Ramiro Mendoza's glove scored Marquis Grissom.

 NEW YORK
 200
 000
 000
 2
 9
 1

 CLEVELAND
 010
 000
 011
 3
 9
 0

 WP - Jackson
 LP - Mendoza
 T: 3:22
 Att. 45,231

 HR: CLE - Justice. Alomar

Game #5 - Monday, October 6 (night) at CLEVELAND

Jaret Wright (5.1IP, 8H, 3R/2ER) won for the 2nd time as The Indians broke the ice with 3 runs in the 3rd inning on a 2-out, 2-run 2B by Manny Ramirez followed by an RBI single by Matt Williams. The Yankees threatened in the 7th, but Jim Thome made a great diving stop on an O'Neill grounder in the hole.

 NEW YORK
 000
 021
 000
 3
 12
 0

 CLEVELAND
 003
 100
 00x
 4
 7
 2

 WP - Wright
 LP - Pettitte
 T: 3:29
 Att. 45,203

UNASSISTED TRIPLE PLAYS INVOLVING THE INDIANS

From 1901 until 1994, every unassisted triple play in American League history involved the Cleveland Indians. Cleveland's Neal Ball was credited with the first unassisted triple play in AL history on July 19, 1909. Three Tribe players (Frank Brower on September 14, 1923; Homer Summa on May 31, 1927; and Joe Azcue on July 29, 1968) have hit into unassisted triple plays. Cleveland's Bill Wambsganass turned the only unassisted triple play in World Series history on October 10, 1920. The first unassisted triple play in AL history not involving the Indians was on July 15, 1994 when Boston's John Valentin turned three against Minnesota.

PENNANT CLINCH DATES

1920: October 2, win at Detroit (game 153) 1948: October 4, win at Boston (game 155)

1954: September 18, win at Detroit (game 147)

1934. September 16, will at Detroit (game 147)

1995: September 8, win vs. Baltimore (game 123)

1996: September 17, win at Chicago (game 150)

1997: September 23, win vs. Yankees (game 155)

1998: September 16, win at Minnesota (game 150)

1999: September 8, loss at Texas (game 139) 2001: September 30, win vs. Minnesota (game 155)

2007: September 23, win vs. Oakland (game 155)

2016: September 26, win at Detroit (game 156)

2017: September 16, win vs. Kansas City (game 149, *Minnesota loss vs. Toronto that night)

1997 LEAGUE CHAMPIONSHIP SERIES REVIEW

vs. BALTIMORE ORIOLES - INDIANS win best-of-seven series, 4-2

Game #1 - Wednesday, October 8 (N) at BALTIMORE Indians drop game one after Anderson robs Ramirez of HR in the 1st inning and follows catch with lead- off HR off Chad Ogea on the first pitch of game. Erickson allowed just 4 singles over his 8.0 shutout innings.

 CLEVELAND
 000 000 000 00
 0 4 1

 BALTIMORE
 102 000 00x
 3 6 1

 WP - Erickson
 LP - Ogea
 T: 2:33
 Att. 49,029

 HR: BAL - Anderson. R. Alomar

Game #2 - Thursday, October 9 (N) at BALTIMORE Indians steal the split with a 5-4 victory on Marquis Grissom's 3-run homer in the top of the 8th inning off Armando Benitez, erasinga 4-2 Oriolelead. Indiansopened the scoring with 2 in the first inning on a 2-run homer by Manny Ramirez off Jimmy Key.

 CLEVELAND
 200
 000
 030
 5
 6
 3

 BALTIMORE
 020
 002
 000
 4
 8
 1

 WP - Assenmacher
 LP - Benitez
 T: 3:53
 Att. 49,131

 HR: CLE - Ramirez, Grissom; BAL - Ripken

Game #3 - Saturday, October 11 (D) at CLEVELAND Indians win in the 12th inning on a missed squeeze bunt by Omar Vizquel that scored Marquis Grissom, who was awarded a steal of home. The game featured 33 strikeouts, which set a new LCS record and equaled the post-season record set by the same two clubs in Game 4 of the Division Series the year before. Mike Mussina's 15Ks established a new ALCS record.

 BALTIMORE
 000 000 001 000 1 8 1

 CLEVELAND
 000 000 100 001 2 6 0

 WP - Plunk
 LP - Myers
 T: 4:51
 Att. 45,047

Game #4 - Sunday, October 12 (N) at CLEVELAND Overcame a 5-2 deficit with 4 runs in the 5th inning, scoring twice on a wild pitch. The Indians got their first two runs on a homer by Sandy Alomar (3-5, 4RBI). The O's tied it in the 9th at 7-7 off Jose Mesa. The Indians won it in the bottom of the 9th on a 2-out single by Sandy Alomar off Benitez.

BALTIMORE 014 000 101 7 12 2
CLEVELAND 020 140 001 8 13 0
WP - Mesa LP - Mills T: 3:32 Att. 45,081
HR: CLE - Alomar. Ramirez: BAL - Anderson. Baines. Palmeiro

Game #5 - Monday, October 13 (N) at CLEVELAND Ogea (8.0IP, 6H, 2R) solid again in second start of the series but loses for the 2nd time. Orioles took a 2-0 lead in the 3rd inning on a 2-out, 2-run bases loaded single by Geronimo Berroa.

 BALTIMORE
 002 000 002
 4 10 0

 CLEVELAND
 000 000 002
 2 8 1

 WP - Kamieniecki
 LP - Ogea
 T: 3:08
 Att 45,068

 HR: BAL - Davis

Game #6 - Wednesday, October 15 (D) at BALTIMORE Indians capture 5th AL Pennant with their 4th one-run win in the series (LCS record). The scoreless tie was broken in the 11th inning on a solo homer by Tony Fernandez with 2 outs on a 2-0 slider from Armando Benitez. The game was started by Charles Nagy (7.1IP, 9H, 0R, 3BB, 4SO) and Mike Mussina (8.0IP, 1H, 0R, 1BB, 10SO). Marquis Grissom was named MVP of the ALCS.

 CLEVELAND
 000
 000
 000
 01
 1
 3
 0

 BALTIMORE
 000
 000
 000
 0
 0
 10
 0

 WP - Anderson
 LP - Benitez
 T: 3:52
 Att 49,075

 HR: CLE - Fernandez

1997 WORLD SERIES REVIEW

vs. FLORIDA MARLINS - MARLINS win best-of-seven series, 4-3

Game #1 - Saturday, October 18 (N) at FLORIDA The Marlins broke the game open in the 4th inning with 4 runs off Hershiser, 3 on a homer by Moises Alou.

 CLEVELAND
 100 011 010 01 4 11 0

 FLORIDA
 001 420 01x 7 7 1

 WP - Hernandez
 LP - Hershiser T: 3:19 4t. 67,245

 HR: CLE - Ramirez, Thome; FLA - Alou, Johnson

Game #2 - Sunday, October 19 (N) at FLORIDA The Indians win their first World Series road game since 1948. The game was tied at 1-1 until the 5th inning before the Indians scored 3 times on a single by Marquis Grissom and a 2-run, 2-out single by Bip Roberts.

Game #3 - Tuesday, October 21 (N) at CLEVELAND The Marlins overcome a 7-3 deficit off the Indians bullpen with a 7-run 9th inning. The game was the 2nd highest scoring game and the 2nd longest9-inning game (4:12) in WS history behind G4 of the 1993 Fall Classic (Toronto 15, Philadelphia 14, 4:14).

 FLORIDA CLEVELAND
 101 102 207 14 16 3 200 320 004 11 10 3 WP - Cook
 14 16 3 11 10 3 4tt 44,880

 WP - Chook
 LP - Plunk
 T: 4:12 Att 44,880

 HR: CLE - Thome; FLA - Sheffield, Daulton, Eisenreich

Game#4 - Wednesday, October 22 (N) at CLEVELAND Indians even series, jumping to an early 6-0 lead on their way to a 10-3 win. Opened the game with 3 runs in the first inning on a 2-run homer by Manny Ramirez (1-4, 2RS). Brian Anderson earned the save.

 FLORIDA
 000
 102
 000
 3
 6
 2

 CLEVELAND
 303
 001
 12x
 10
 15
 0

 WP - Wright
 LP - Saunders
 T: 3:15
 Att. 44,877

 HR: CLE - Ramirez, Williams; FLA - Alou

Game #5 - Thursday, October 23 (N) at CLEVELAND Tribe took a 4-2 edge into the 6th inning before a 4-run outburst by the Marlins put the game away. Hershiser solid until the 6th with 2 outs when Moises Alou (3-5, 2RS, 4RBI, SB) hit a 3-run homer.

 FLORIDA
 020
 004
 011
 8
 15
 2

 CLEVELAND
 013
 000
 003
 7
 9
 0

 WP - Hermandez
 LP - Hershiser
 T: 3:39
 Att. 44,888

 HR: CLE - Alomar;
 FLA - Alou
 Att. 44,888

Game #6 - Saturday, October 25 (N) at FLORIDA Chad Ogea (5.0IP. 4H, 1R/ER) became first Indian since Lemon in 1948 to record two WS wins and went 2-3 w/a 2B & 2 RBI off Kevin Brown.

 CLEVELAND FLORIDA
 021 010 000 4 7 0 000 010 000 1 8 0 MP - Ogea
 4 7 0 1 8 0 LP - Brown

 T: 3:15
 Att. 67,498

Game #7 - Sunday, October 26 (N) at FLORIDA Jose Mesa's blown save in the 9th and Edgar Renteria's 2-out, RBI single in the 11th led the Marlins to the WS title in only their 5th year in existence. Jaret Wright (6.1IP, 2H, 1R/ER, 5BB, 7SO) started, and was outstanding...Indians put their 2 runs on the board in the 3rd on a 2-out single to center by Tony Fernandez. Livan Hernandez was named series MVP.

 CLEVELAND FLORIDA
 002 000 000 00 2 6 2 000 000 101 01 3 8 0

 WP - Powell HR: FLA - Bonilla
 LP - Nagy
 T: 4:10
 Att. 67,204

vs. BOSTON RED SOX - INDIANS win best-of-five series, 3-1

Game #1 - Tuesday, September 29 (D) at CLEVELAND Mo Vaughn & Nomar Garciaparra single-handedly defeated the Indians, as the Tribe lost the opening game of a playoff series for the 7th straight time. Vaughn went 3-5 w/a 2B, 2 HR & 7

RBI as he and Garciaparra hit 3-run homers off Wright (4.1IP, 7H, 6R/ER). The 7 RBI by Vaughn equaled a playoff record.

BOSTON 300 032 030 11 12 0 **CLEVELAND** 000 002 100 3 7 0 WP - Martinez LP - Wright T: 3:16 Att. 45.185 HR: CLE - Thome, Lofton; BOS - Vaughn (2), Garciaparra

Game#2-Wednesday, September 30(D) at CLEVELAND

Game starts with a bang as Mike Hargrove is ejected after the first 3 pitches of the game from Doc Gooden by HP umpire Joe Brinkman. Gooden (0.1IP, 1H, 2R/ER, 2BB, 1SO) was ejected after a close play at home plate on a Garciaparra 2-run double. Burba (5.1IP, 4H, 3R/ER) relieved Doc and was outstanding. Indians scored 5 runs in the 2nd inning to take a 6-1 lead.

ROSTON 201 002 000 151 001 01x **CLEVELAND** 9 9 1 WP - Burba LP - Wakefield T: 3:25 Att 45 229

HR: CLE - Justice

Game #3 - Friday, October 2 (D) at BOSTON Charles Nagy (8.0IP, 4H, 1R/ER) picks up his 2nd career post-season win. Indians, who were held to just 5 hits on the day, hit four solo home runs to set a new post-season. single-game club record.

CLEVELAND 000 011 101 4 5 0 3 6 0 BOSTON 000 100 002 WP - Nagy T: 2:27 LP - Saberhagen

Att 33.114

HR: CLE - Thome, Ramirez (2), Lofton; BOS - Garciaparra

Game #4 - Saturday, October 3 (D) at BOSTON Indians win the series to advance to the ALCS for the 3rd time in four seasons. Indians overcame a sterling pitching performance from Boston starter Pete Schourek (5.1IP, 2H, 0R, 4BB, 1SO) to post their 3rd straight victory over the BoSox. Indians swept Boston in 3 games of the 1995 Division Series. Bartolo Colon (5.2IP, 5H, 1R/ER, 3BB, 3SO) started by Tribe, who overcame a 1-0 deficit on a 2-run double by David Justice off Gordon.

CLEVELAND 000 000 020 2 5 0 BOSTON 000 100 000 1 6 0 WP - Reed LP - Gordon T: 3:00 Att 33.537 HR: BOS - Garciaparra

1998 LEAGUE CHAMPIONSHIP SERIES REVIEW

vs. NEW YORK YANKEES - YANKEES win best-of-seven series, 4-2

Game #1 - Tuesday, October 6 (N) at NEW YORK Indians drop their 8th straight opening game of a playoff series dating back to the 1995 ALCS at Seattle. Yankees scored 5 runs

in the 1st inning (new ALCS record) off Jaret Wright (0.2IP, 5H, 5R/ER) in the shortest start of his major league career. David Wells was masterful, taking a 3-hit shutout into the 9th inning before yielding a 2-run HR to Manny Ramirez.

CLEVELAND 000 000 002 2 5 0 **NEW YORK** 500 001 10x 7 11 0 WP - Wells LP - Wright T: 3:31 Att. 57,138 HR: CLE - Ramirez; NYY - Posada

Game #2 - Wednesday, October 7 (D) at NEW YORK

David Cone & Charles Nagy started and were outstanding as the two teams went into the 12th inning in a 1-1 tie. Tie was broken after Fryman reached first on a bunt single followed by a throwing error by Tino Martinez that scored pinch-runner Enrique Wilson all the way from the first base as Chuck Knoblauch argued. Kenny Lofton added a 2-run bases loaded single.

000 100 000 003 4 8 1 CLEVELAND **NEW YORK** 000 000 100 000 1 7 1 WP - Burba LP - Nelson T: 4:28 Att. 57,128 HR: CLE - Justice

Game #3 - Friday, October 9 (N) at CLEVELAND

Bartolo Colon (9.0IP, 4H, 1R/ER) tossed a 4-hitter, becoming the first Indians pitcher since Bob Lemon in Game 1 of the 1954 World Series to throw a complete game. The Indians hit an ALCS record-tying 4 homers as Jim Thome (2-4, 3RBI) became the 2nd Indian ever (Manny Ramirez did it twice) to hit 2 homers in a post-season game.

NEW YORK 100 000 000 1 4 0 020 040 00x **CLEVELAND** 6 12 0 WP - COLON LP - Pettitte T: 2:53 Att 44 904 HR: CLE - Whiten, Ramirez, Thome (2)

Game #4 - Saturday, October 10 (N) at CLEVELAND Orlando Hernandez (7.0+IP, 3H, 0R) was masterful as Stanton & Rivera combined on the shutout. The Yankees scored a run in the 1st inning on a solo HR by Paul O'Neill.

NEW YORK 4 4 0 100 200 001 CLEVEL AND 000 000 000 0 4 3 WP - Hernandez LP - Gooden T: 3:31 Att. 44.981 HR: NYY - O'Neill

Game #5 - Sunday, October 11 (D) at CLEVELAND ALCS series MVP David Wells (7.1IP, 7H, 3R/ER) picked up his 2nd win of the series as he struck out a post-season career high 11. The Yankees scored 3 runs in the first inning off loser Chad Ogea (1.1IP, 4H, 4R/ER), 2 coming on a single by Chili Davis (2-5, 3RBI). Jaret Wright (6.0IP, 2H, 1R/ER, 7BB) relieved Ogea and yielded only a solo HR to Davis.

NEW YORK 310 100 000 5 6 0 CLEVELAND 200 001 000 3 8 0 WP - Wells LP - Ogea T: 3:33 Att. 44,966 HR: NYY - Davis; CLE - Lofton, Thome

Game #6 - Tuesday, October 13 (N) at NEW YORK Yankees won their 35th American League pennant as they jumped out to a 2-0 lead off starter and loser Charles Nagy (3.0IP, 8H, 6R/3ER). Chased Nagy on a 3-run HR by Scott Brosius in the 3rd after an Enrique Wilson throwing error. Game featured a Jim Thome grand slam in the 5-run 5th. Omar Vizquel snapped a 46-game career postseason errorless streak.

CLEVELAND 000 050 000 5 8 3 NEW YORK 213 003 00x 9 11 1 LP - Nagy T: 3:31 WP - Cone Att. 57.142 HR: NYY - Brosius: CLE - Thome

vs. BOSTON RED SOX - RED SOX win best-of-five series, 3-2

Game #1 - Wednesday, October 6 (N) at CLEVELAND

The Indians defeated the Red Sox, 3-2, on a dramatic, 9th inning single by Travis Fryman off Rich Garces that scored Manny Ramirez (0-3, 2RS) to snap the infamous Game 1 losing streak at 8 games ('95 ALCS to '98 ALCS). It was Fryman's first career postseason RBI in his 11th career contest. Pedro Martinez (4.0IP, 3H, 0R) & Bartolo Colon (8.0IP, 5H, 2R/ER, 11SO) were locked in a classic pitchers duel before Martinez left before the top of the 5th with a muscle strain in his back.

 BOSTON
 010
 100
 000
 2
 5
 1

 CLEVELAND
 000
 002
 001
 3
 6
 1

 WP - Shuey
 LP - Lowe
 T: 2:53
 Att. 45,182

 HR: CLE - Thome;
 BOS - Garciaparra

Game #2 - Thursday, October 7 (D) at CLEVELAND

Indians scored six runs in the 3rd inning off loser Bret Saberhagen on a 2-run triple by Omar Vizquel, a double by Robbie Alomar (3-4, 2 2B, 2RBI) and a 3-run homer by Harold Baines. Jim Thome sealed the victory with a grand slam in the 4th inning off John Wasdin, becoming the first player in MLB History to hit two career grand slams in the postseason. Charles Nagy (7.0IP, 5H, 1R/ER) notched his 3rd career playoff win over the Boston. The Indians set ALDS and club record's for runs in an inning (6) and tied ALDS and club record for runs in a playoff game (11).

 BOSTON
 001
 000
 000
 1
 6
 0

 CLEVELAND
 006
 500
 00x
 11
 8
 0

 WP - Nagy
 LP - Saberhagen T: 2:47
 Att. 45,184

 HR: CLE - Thome, Baines
 Baines

Game #3 - Saturday, October 9 (D) at BOSTON

The Red Sox scored six runs in the 7th inning to break a 3-3 tie, two coming on a John Valentin double and three on a home run by Brian Daubach off Ricardo Rincon (0.2IP, 2H, 3R/ER, HR). Dave Burba (4.0IP, 1H, 0R) started for the Tribe before leaving after 4.0IP with a 1-0 lead due to a strained tendon in his right forearm. Jaret Wright (2.0+IP, 4H, 5R) relieved and was the pitcher of record after walking and hitting a batter to start the 7th inning.

 CLEVELAND
 000 101 100 3 9 1

 BOSTON
 000 021 60x 9 11 2

 WP - Lowe
 LP - Wright
 T: 3:08
 Att. 33,539

HR: BOS - Valentin, Daubach

Game #4 - Sunday, October 10 (N) at BOSTON

The Red Sox lambasted the Tribe pitchers for 23 runs on 24 hits, both post-season records for a single-game in MLB History. The previous record for runs scored was 18 by the New York Yankees in the 1936 World Series against the New York Giants. The Sox chased starter and loser Bartolo Colon (1.0-IP, 6H, 7R/ER, 2HR) with 2 in the 1st inning (John Valentin two-run HR, 4-5, 2HR, 7RBI) and five in the 2nd inning on a double by Trot Nixon (2-3, 4RBI) & a 3-run homer by Jose Offerman (3-5, 3RS, 5RBI). The Red Sox scored two or more runs in seven of their 8.0 innings.

 CLEVELAND
 110
 040
 001
 7
 8
 0

 BOSTON
 253
 530
 32x
 23
 24
 0

 WP - Garces
 LP - Colon
 T: 3:49
 Att. 33,898

 HR: CLE - Cordero; BOS - Valentin (2), Offerman, Varitek

Game #5 - Monday, October 11 (N) at CLEVELAND

Sox close out series, becoming just the 2nd team ever in Division Series play to come back from two games down to start the series ('95 Mariners). Sox scored 44 runs over the final three games, outscoring the Tribe, 44-18. Troy O'Leary was the hero of the night, going 2-for-4 w/2HR & another postseason record tying 7 RBI, hitting a grand slam in the 3rd inning off starter Charles Nagy (3.0+IP, 6H, 8R/7ER; first in Red Sox history) and a three run HR in the 7th inning off Paul Shuey after intentional walks to Nomar Garciaparra (2-3, 3RBI). The 3-run shot in the 7th broke an 8-8 tie. Pedro Martinez (6.0IP, 0H, 0R, 3BB, 8SO) got the win in relief of Saberhagen (1.0+IP, 4H, 5R/ER).

 BOSTON
 205
 100
 301
 12
 10
 0

 CLEVELAND
 323
 000
 000
 8
 7
 1

 WP - Martinez
 LP - Shuey
 T: 3:12
 Att. 45,114

 HR: CLE - Thome (2), Fryman; BOS - O'Leary (2), Garciaparra

OTHER ALL-TIME TEAMS

Several all-time Indians teams have been chosen over the years. In 1951, an all-time team was chosen in conjunction with the 50th anniversary of the American League. The players chosen for that team were: Hal Trosky (1B), Nap Lajoie (2B), Joe Sewell (SS), Ken Keltner (3B), Tris Speaker (OF), Earl Averill (OF), Joe Jackson (OF), Steve O'Neill (C), Cy Young (P), and Mel Harder (P). These players also comprised the first 10 inductees to the Cleveland Indians Hall of Fame.

ALL-STAR FRANCHISE

Cleveland is the only franchise to host five all-star games since the inception of the mid-summer classic in 1933. The San Francisco/New York Giants, Chicago White Sox, Pittsburgh Pirates, Cincinnati Reds, and Minnesota Twins/Washington Senators have all hosted the game four times. Only two cities, New York (7) and Chicago (6) have played host to the All-Star Game more often than Cleveland.

vs. SEATTLE MARINERS - MARINERS win best-of-five series, 3-2

Game #1, Tuesday, October 9 (D) at SEATTLE Bartolo Colon (8.0IP, 6H, 0R, 2BB, 10SO) picks up his 2nd career post-season win. It marked the 8th shutout in Indians post-season history and the 3rd against the Mariners. The Indians scored 3 runs in the 4th inning on 5 hits off loser Freddy Garcia (5.1IP, 9H, 4R/ER) on RBI singles from Gonzalez, Fryman and Cordova. Burks homered in the 8th inning.

 CLEVELAND
 000 301 010 5 11 1

 SEATTLE
 000 000 000 00 0 6 6 1

 WP - Colon
 LP - Garcia T: 3:05 Att. 48,033

 HR: CLE - Burks

Game #2, Thursday, October 11 (D) at SEATTLE Seattle jumped all over Chuck Finley (4.1IP, 5H, 5R/ER) in the first inning on 2-run homers by Mike Cameron and Edgar Martinez before Finley recorded an out. It was Finley's first ever postseason start and his first playoff appearance since the 1986 campaign. Jamie Moyer (6.0+IP, 5H, 1R/ER, 1BB, 4SO), 2-0 vs. the Tribe in the regular season, shutdown the Tribe again.

 CLEVELAND
 000
 000
 100
 1
 6
 0

 SEATTLE
 400
 010
 00x
 5
 6
 0

 WP - Moyer
 LP - Finley
 T: 2:41
 Att. 48,052

 HR: SEA - Cameron, Bell, Martinez

Game #3, Saturday, October 13 (D) at CLEVELAND Indians set club postseason single-game records for runs (17), hits (19) and margin of victory (15) as 21-year old C.C. Sabathia (6.0+IP, 6H, 2R/IER) won his first-ever postseason start. Roberto Alomar went 3-for-4 w/2RS & 3RBI and Omar Vizquel went 4-for-6 with a double, triple and franchise postseason record

6RBI, including a 2-run triple in the 2nd.

SEATTLE 100 000 100 2 7 3

CLEVELAND 224 013 05x 17 19 0

WP - Sabathia LP - Sele T: 3:24 Att. 45,069

HR: CLE - Lofton, Gonzalez, Thome

Game #4, Sunday, October 14 (D) at CLEVELAND M's staved off elimination, erasing a 1-0 Tribe lead with 3 runs in the 7th inning off loser Colon (6.2IP, 6H, 3R/ER, 4BB, 3SO) on 3 hits and 2 walks, including a sac fly by David Bell followed by RBI singles from Ichiro Suzuki (3-5, RS) & Mark McLemore. The Indians opened the scoring in the 2nd inning on a solo homer by Gonzalez, but registered just 4 hits off Garcia (6.1IP, 2R/1ER, 5SO).

 SEATTLE
 000
 000
 312
 6
 11
 0

 CLEVELAND
 010
 000
 100
 2
 5
 2

 WP - Garcia
 LP - Colon
 T: 3:16
 Att. 45,025

 HR: CLE - Gonzalez; SEA - Martinez

Game #5, Monday, October 15 (D) at SEATTLE Indians get bounced in the first round for the second-straight postseason. Jamie Moyer (6.0IP, 3H, 1R/ER, 1BB, 6SO) won his second start of the series over Finley (4.1IP, 4H, 2R/ER, 4BB, 7SO) as the M's opened the scoring in the 2nd inning on a bases loaded, 2-out single from McLemore. The Indians managed just 1 hit from the 4th inning thru the end of the game. Ichiro (3-4, RS) was outstanding in the series, hitting .600 (12-20) w/4RS, a double & 2 RBI. Alomar (4-21), Lofton (2-19), Thome (3-19) & Fryman (3-17) all hit under .200 for the Tribe. The Indians scored 4 runs in their 3 losses and take away game three's 17-run outburst the Indians hit .197 (26-132) as a team w/9RS in the other 4 games.

 CLEVELAND
 001
 000
 000
 1
 4
 0

 SEATTLE
 020
 000
 10x
 3
 9
 1

 WP - Moyer
 LP - Finley
 T: 3:18
 Att. 47,867

2007 DIVISION SERIES REVIEW

vs. NEW YORK YANKEES - INDIANS win best-of-five series, 3-1

Game #1, Thursday, October 4 (N) at CLEVELAND Indians score 8 runs in 4.2IP off Wang in their first post-season game since 2001. Indians got 4HR and scored 5 runs in the 5th inning to put the game away on a 2-run HR by Martinez (3-5, 2RS) and a 2-run double by Blake. Ryan Garko HR'd in the 8th inning and went 3-4 w/3RS & 2RBI. Scored 8 runs with 2 outs for Sabathia (5.0IP, 4H, 3R/ER, 6BB, 5K). Damon led off game w/a HR.

 NEW YORK
 100
 110
 000
 3
 5
 0

 CLEVELAND
 301
 052
 01x
 12
 14
 0

 WP - C.C. Sabathia
 LP - C. Wang
 T: 3:44
 Att. 44,608

 HR: NYY - Damon, Cano; CLE - Cabrera, Martinez, Hafner, Garko

Game #2, Friday, October 5 (N) at CLEVELAND Hafner RBI single in the 11th capped win as Tribe scored tying run in the 8th inning after Chamberlain WP. Cabrera HR'd in the 3rd inning off a dominant Carmona (9.0IP, 3H, 1R/ER, 2BB, 5K). Petitite (6.1IP, 7H, 0R) started for NYY. Perez 2.0IP, 0H, 0R.

 NEW YORK
 001 000 000 000 00
 1 3 0

 CLEVELAND
 000 000 010 01 2 9 1
 2 9 1

 WP - R. Perez
 LP - Vizcaino T: 4:23 T Att. 44,732

 HR: NYY - Cabrera

Game #3, Sunday, October 7 (N) at NEW YORK Damon 3-run HR in the 4-run 5th inning off Westbrook (5.0IP, 9H, 6R/ER) was the key hit of the game. Cano had RBI single in the 3-run 6th. Tribe scored in each of the first 3.0IP off Clemens (2.1IP, 4H, 3R/ER) before Hughes (3.2IP, 2H, 0R) settled the game down for NYY. Nixon HR, 2B 2RBI. Damon 3-4, 4RBI. Matsui 2-2. 3RS.

 CLEVELAND
 111
 000
 010
 4
 9
 1

 NEW YORK
 001
 043
 00x
 8
 11
 1

 WP - Hughes
 LP - Westbrook
 T: 3:38
 Att. 56,358

 HR: CLE - Nixon; NYY - Damon

Game #4, Monday, October 8 (N) at NEW YORK Indians advance to the ALCS for the first time since 1998 behind pitching of Byrd (5.0IP, 8H, 2R/ER) and hitting of Sizemore (led off game w/HR, 2-3, 2RS) and Martinez (2-5, 2RBI). 2-run 1B by Martinez in the 4th inning put the game away. Wang 1.0IP, 5H, 4R/ER) on 3-days rest. Borowski recorded the save. All HR for 3 NYY hitters were solo shots.

 CLEVELAND
 220
 200
 000
 6
 13
 0

 NEW YORK
 010
 001
 101
 4
 12
 0

 WP - Byrd
 LP - Wang
 T: 4:03
 Att. 56,315

 HR: CLE - Sizemore; NYY - Cano, A Rodriguez, Abreu

2007 LEAGUE CHAMPIONSHIP SERIES REVIEW

vs. BOSTON RED SOX - RED SOX win best-of-seven series, 4-3

Game #1, Friday, October 12 (N) at BOSTON Beckett (6.0IP, 4H, 2R/ER, 7K) very good save a Hafner HR in the 1st inning. Sabathia (4.1IP, 7H, 8R/ER, 5BB) wild again, allowing 2-run double by Lowell in the 4-run 3rd inning and a 2-run single by Kielty in the 3-run 5th inning. Ramirez (2-2, 2RS, 3RBI) had 2 bases loaded walks in the game as he and Ortiz (2-2, 2RS) reached safely in all 10 PA's. Youkilis 2-4, 3RS.

100 001 010 104 032 00x CLEVELAND 10 12 0 BOSTON LP - Sabathia T: 3:35 Att. 36,986 WP - Beckett HR: CLE - Hafner

Game #2, Saturday, October 13 (N) at BOSTON Nixon pinch-hit RBI single in the 11th inning off Lopez opened the flood gates after Gagne (0.1IP, 1H, 2R) opened the inning. Garko and Peralta had RBI singles in the inning and Gutierrez' 3-run HR capped it off. Tribe got a 3-run HR from Peralta (3-5, 3RS, 4RBI) in the 4th inning off Schilling (4.2IP, 9H, 5R). Sizemore 3-5, 3RS, solo HR in the 5th inning. Carmona 4.0IP, 4H, 4R, 5BB. Martinez 3-4, 2RS, RBI. Lewis & Betancourt 2.1IP, 0R. Mastny retired Ramirez, Ortiz and Lowell in the 10th inning.

CLEVELAND 100 311 000 07 13 17 0 003 030 000 00 BOSTON 6 10 0 T: 5:14 WP - Mastny LP - Gagne Att. 37.051 HR: CLE - Peralta, Sizemore, Gutierrez; BOS - Ramirez, Lowell

Game #3, Monday, October 15 (N) at CLEVELAND Lofton 2-run HR in the 2nd inning, his first with the Indians, started the scoring and Cabrera added RBI single in the 2-run 5th inning off Matsuzaka (4.2IP, 6H, 4R). Westbrook 6.2IP, 7H, 2R/ER. Varitek 2-run HR in the 7th inning. Betancourt and Borowski (SV) closed it out.

BOSTON 2 7 0 000 000 200 CLEVELAND 020 020 00x WP - Westbrook LP - Matsuzaka T: 3:28 Att. 44,382 HR: CLE - Lofton; BOS-Varitek

Game #4, Tuesday, October 16 (N) at CLEVELAND Indians scored 7 runs off Wakefield (4.2IP, 5H, 5R) and Delcarmen in the 5th inning on solo HR by Blake, 3-run HR by Peralta and RBI singles by Martinez and Blake. Byrd (5.0IP, 6H, 2R) won his 2nd game of the 2007 postseason.

000 003 000 000 070 00X BOSTON CLEVELAND 9 LP - Wakefield T: 3:12 WP - Byrd Att. 44,008 HR: CLE - Blake; Peralta; BOS-Youkilis, Ortiz, Ramirez

Game #5, Thursday, October 18 (N) at CLEVELAND Beckett (8.0IP, 5H, 1R/ER, 11K) wins 2nd game of the series as Sox got to Sabathia (6.0IP, 10H, 4R/ER, 6K) with 2 runs in the 7th inning to put the game away. Youkilis (2-4, 3RS, 3RBI) HR'd in the first off Sabathia and had RBI triple in the 7th inning. Ortiz had 2 SF's.

101 000 230 100 000 000 BOSTON 7 12 1 CLEVELAND WP - Beckett 6 LP - Sabathia T: 3:46 Att. 44,588 HR: BOS-Youkilis

Game #6, Saturday, October 20 (N) at BOSTON Drew (3-5, 2RS, 5RBI) grand slam in the first inning with 2 outs off Carmona (2.0IP, 6H, 7R/ER) was the big blow. Sox added 6 in the 3rd inning off Carmona and Perez on another Drew single and a 2-run double by Lugo. Martinez solo HR in the 2nd inning. Youkilis 3-4, 2RS, RBI. Laffey's effort (4.2IP, 1H, 0R 3K) saved the open. 1H, 0R, 3K) saved the open.

CLEVELAND 010 000 100 2 6 2 BOSTON WP - Schilling 406 000 02x 12 13 0 LP - Carmona T: 3:09 Att. 37,163 HR: BOS - Drew; CLE - Martinez

Game #7, Sunday, October 21 (N) at BOSTON Red Sox advance to the World Series, winning the last 3 games by a combined score of 30-5. Scored in first 3.0 frames off a stout Westbrook (6.0IP, 9H, 3R/ER), the only Tribe pitcher to go 6.0IP vs. the Sox in the series. Red Sox blew the game open in the 7th and 8th innings off Betancourt and Lewis, including a 2-run HR by Pedroia in the 7th and another 2-run double by Pedroia (3-5, 3RS, 5RBI) and 2-run HR by Youkilis. Tribe had 1st and 3rd in the 7th inning with 1-out in a 3-2 game and did not score.

CLEVELAND 000 110 000 111 000 26x 2 10 1 11 15 1 BOSTON WP - Matsuzaka LP - Westbrook T: 3:33 Att. 37,165 HR: BOS - Pedroia, Youkilis

2013 AMERICAN LEAGUE WILD CARD GAME

Wednesday, October 2 - vs. Tampa Bay in Cleveland

Indians season ended abruptly in second-ever AL Wild Card one-game playoff after winning their final 10 regular season games... Alex Cobb (6.2IP, 8H, 0R, 1BB, 5K) weaved in and out of trouble as the Rays got a second inning HR from Delmon Young and a 2-run double in the 4th inning from Desmond Jennings off loser Danny Salazar (4.0+IP. 4H, 3R/ER, 2BB, 4K)...Lonnie Chisenhall went 3-for-4 and Yan Gomes and Carlos Santana eached doubled w/a pair of hits.

> TAMPA BAY 001 200 001 4 8 0 000 000 000 0 9 1 **CLEVELAND** WP - Cobb LP - Salazar T: 3:40 Att. 43,579

HR: TB - Young

vs. BOSTON RED SOX - INDIANS win best-of-five series, 3-0

Game #1 - Thursday, October 6 (N) at CLEVELAND Indians connect for three homers in the second inning off A.L. Cy Young winner Rick Porcello and hold off Sox, who hit three home runs of their own off Trevor Bauer and Bryan Shaw. Kipnis single in the 5th provided the deciding run.

 BOSTON
 101
 010
 010
 4
 10
 0

 CLEVELAND
 013
 010
 00x
 5
 10
 0

 WP - Miller
 LP - Porcello
 T: 3:33
 Att. 37,762

 HR: CLE - Perez, Kipnis, Lindor; BOS - Benintendi, Holt, Leon

Game #2 - Friday, October 7 (D) at CLEVELAND Kluber (7.0IP, 3H, 0R, 7SO) masterful in his Postseason debut as the Indians plate 3 in the 2nd inning off David Price (3.1IP, 5ER), including a 3-run shot by Lonnie Chisenhall that was the game's biggest blow.

 BOSTON
 000 000 000
 00 3 1

 CLEVELAND
 040 101 00x
 6 9 0

 WP - Kluber
 LP - Price
 T: 3:19
 Att 37,842

HR: CLE - Chisenhall

Game #3 - Monday, October 10 (N) at BOSTON After a Sunday rainout, the Indians clinch series in Fenway Park behind pitching of Josh Tomlin (5.0IP, 4H, 2R) and clutch 2-run homer from Coco Crisp in the 6th inning off Drew Pomeranz that put Indians ahead, 4-1. Hanley Ramirez RBI single off Shaw tightened things before Cody Allen notched the last 4 outs for the tough save.

2016 LEAGUE CHAMPIONSHIP SERIES REVIEW

vs. TORONTO BLUE JAYS - INDIANS win best-of-seven series, 4-1

Game #1 - Friday, October 14 (N) at CLEVELAND Kluber again masterful, tossing 6.1 scoreless innings while fanning 6 batters as Miller (1.2IP) and Allen (1.0IP) finish the shutout. Indians scored all their runs on a Lindor 2-run homer in the 6th off Estrada (CG).

 TORONTO
 000
 000
 000
 0
 7
 0

 CLEVELAND
 000
 002
 00x
 2
 6
 0

 WP - Kluber
 LP - ESTRADA T: 2:44
 Att. 37,727

 HR: CLE - Lindor

Game #2 - Saturday, October 15 (D) at CLEVELAND Josh Tomlin (5.2IP, 3H, 1R) sharp again in tense affair, Indians got a solo homer from Carlos Santana in the second inning and an RBI single from Lindor in the 3rd. Miller and Allen nailed down the final 9 outs to seal the win.

 TORONTO
 001 000 000 000 1 3 3 1

 CLEVELAND
 011 000 00x 2 4 0
 2 4 0

 WP - Tomlin
 LP - Happ HR: CLE - Santana
 T: 2:44 Att. 37,870

Game #3 - Monday, October 17 (N) at TORONTO

Bauer, pitching with stitches in his right pinkie finger from previous drone accident, removed in the first inning due to excessive bleeding. The Indians 'pen, six relievers in all, combined to allow just 2 runs and 7 hits over the last 8.1IP. Allen (1.2IP) and Miller (1.1IP) again got the last 9 outs. Napoli was the offensive star with a run-scoring double in the first and a solo homer in the 4th. Kipnis homer in the 6th broke a 2-2 tie and was the decisive blow.

 CLEVELAND
 100 102 000 4 7 0

 TORONTO
 010 010 000 2 7 0

 WP - Shaw
 LP - Stroman T: 3:23 Att. 49,507

HR: CLE - Napoli, Kipnis; TOR - Saunders

Game #4 - Tuesday, October 18 (N) at TORONTO Circumstancesdid not allow the Indians to complete the sweep on this day in Rogers Centre as Aaron Sanchez stifled the Indians bats for 2 hits and 1 run over 6.0IP. Kluber (5.0IP, 4H, 2R) was valiant on short rest, allowing a solo HR to Donaldson in the 3rd inning and an RBI single by Carrera in the 5th. Shaw error in the 7th opened up the game.

 CLEVELAND
 000 010 000
 1 2 1

 TORONTO
 001 100 21x
 5 9 0

 WP -Sanchez
 LP -Kluber
 T: 3:01
 Att. 49,142

 HR: TOR - Carrera, Donaldson

Game #5 - Wednesday, October 19 (D) at TORONTO Ryan Merritt (4.1IP, 2H, 0R) enters Indians Postseason lore with a sterling performance in a spot start "trickled" down from Bauer's 0.2IP start in game 3. Merritt, who entered the game with 1 MLB start under his belt, got the first 13 outs before way to Shaw (1.0IP), Miller (2.2IP) and Allen (1.0IP). Miller was named MVP of the series with 7.2 shutout innings. Santana and Crisp each homered off Estrada after Napoli run-scoring double in the first inning.

 CLEVELAND
 101
 100
 000
 3
 6
 0

 TORONTO
 000
 000
 000
 0
 6
 1

 WP - Shaw
 LP - Estrada
 T: 2:37
 Att. 48,800

 HR: CLE - Crisp, Santana

328 Cleveland Indians

2016 WORLD SERIES REVIEW

vs. CHICAGO CUBS - CUBS win best-of-seven series, 4-3

Game #1, Tuesday, October 25 (N) at CLEVELAND Indians take game 1 behind more stellar pitching from Kluber (6.0IP, 4H, 0R, 9K) and a huge night from Roberto Perez (4 RBI), who joined Ramirez and Thome as the lone Indians players with multi-homer Postseason games. Lindor & Jose Ramirez each had 3 hits, Andrew Miller another scoreless 2.0 IP.

CHICAGO-NL 000 000 000 0 7 0 CLEVELAND 200 100 03x 6 10 0 WP - Kluber LP - Lester T: 3:37 Att. 38.091 HR: CLE - Perez (2)

Game #2, Wednesday, October 26 (N) at CLEVELAND

Chilly temps (43 degrees) and Jake Arrieta dominated Indians hitters, who scored their only run on a wild pitch in the 6th. Bauer (3.2IP, 6H, 2R) took the loss in his first extended start since the ALDS. Schwarber, Zobrist each went 2-for-4 with a run, RBI and a walk as Indians pitchers walked 8 on the night.

CHICAGO-NL 101 030 000 CLEVELAND 000 001 000 1 4 2 WP - Bauer LP - Arrieta T: 4:04 Att. 38.172

Game #3, Friday, October 28 (N) at CHICAGO Indians used 17 players in epic, 1-0 affair as Tomlin (4.2IP, 2H, 0R), Miller (1.1), Shaw (1.2) and Allen (1.1) combined on the 5-hit shutout, the club's fifth of the Postseason. Indians lone run came in the 7th on a two-out, pinch-hit RBI single from Coco Crisp off Carl Edwards, Jr.

CLEVELAND 000 000 100 8 1 CHICAGO-NL 000 000 000 0 5 0 WP - Miller LP - Edwards T: 3:23 Att. 41,703

Game #4, Saturday, October 29 (N) at CHICAGO Indians storm to a 3-1 lead behind another stellar outing from Kluber (6.0IP, 5H, 1R, 1BB, 6SO). Santana's solo homer in the 2nd got things started for the Indians as Kipnis put the game away in the 7th with a 3-run homer off Travis Wood. Miller's scoreless Postseason innings streak ended a 16.0 IP after a Fowler homer in the 8th inning.

CLEVELAND 021 001 300 7 10 0 CHICAGO-NL 100 000 010 2 7 2 LP - Lackey T: 3:16 Att. 41,700 WP - Kluber HR: CLE - Santana, Kipnis; CHI - Fowler

Game #5, Sunday, October 30 (N) at CHICAGO Cubs win nail biter to stay alive behind the pitching of Jon Lester (6.0IP, 4H, 2R) and Aroldis Chapman, who was called on in the 7th inning for the last 8 outs of the game. Trevor Bauer (4.0IP, 6H, 3R) deserved better, allowing all 3 runs in the 4th inning on a Bryant solo homer, Russell, single and Ross sac fly. Indians got a homer from Jose Ramirez in the 2nd inning and an RBI single from Lindor in the 6th.

CLEVELAND 010 001 000 2 CHICAGO-NL 000 300 00x 3 7 0 WP - Lester LP - Bauer T: 3:27 Att. 41.711 HR: CLE - Ramirez: CHI - Bryant

Game #6, Tuesday, November 1 (N) at CLEVELAND Series shifts to Cleveland and Cubs maintain momentum,

getting 3 runs in the first off Tomlin (2.1IP, 6H, 6R) on a Bryant solo homer and 2-run double by Russell (6 RBI), who added a grand slam in the 3rd inning off Otero that put the game out of reach. Indians clawed back to 7-2 after a Kipnis homer in the 5th and forced Chapman to record 4 outs late in the game.

CHICAGO-NL 304 000 002 9 13 0 CLEVELAND 000 110 001 3 6 1 LP - Tomlin T: 3:29 Att. 38.116 WP - Arrieta HR: CLE - Kipnis; CHI - Bryant, Rizzo, Russell

Game #7, Wednesday, November 2 (N) at CLEVELAND Indians fall short after epic game 7, extra-inning battle after battling back from a 6-3 deficit to tie the game in the 8th inning on a 2-run homer by Rajai Davis off Chapman that nearly brought the house down. Cubs scored 4 times off an ineffective Kluber over the first 4 frames, including solo homers from Fowler and Baez. Indians scored a pair of runs in the 5th inning on a single wild pitch from Jon Lester, who came into the game in relief. The Cubs broke the 6-6 tie after a 17-minute rain delay prior to the top of the 10th inning on an RBI double by Ben Zobrist and an RBI single by Miguel Montero. Davis added an RBI single in the 10th inning as the Indians came up just short and the Cubs won their first World Series since 1908.

100 221 000 2 CHICAGO-NL 8 13 3 CLEVELAND 001 020 030 1 7 11 1 WP - Chapman LP - Shaw T: 4:28 Att. 38,104 HR: CLE - Davis; CHI - Fowler, Ross, Baez

vs. NEW YORK-AL - YANKEES win best-of-five series, 3-2

Game #1 - Thursday, October 5 (N) at CLEVELAND Trevor Bauer (6.2IP, 2H, 0R) sharp and Jay Bruce 2-run home run in the 4th inning off Sonny Gray was the key hit of the contest. Bruce added a sac fly in the 5th inning for his 3rd RBI. Miller and Allen recorded the final 7 outs in the win.

000 000 000 0 3 0 NEW YORK-AL 010 310 00x 4 5 0 CLEVELAND WP - Bauer LP - Gray T: 3:26 Att. 37.612

HR: CLE - Bruce

Game #2 - Friday, October 6 (N) at CLEVELAND

Indians win epic, extra-inning game, overcoming an 8-3 deficit after Kluber (2.2IP, 7H, 6R/ER) was knocked out in the 3rd inning. Lindor grand slam off Green cut the lead to 8-7, Jay Bruce homered in the 8th off Robertson and Yan Gomes singled in the 13th to score Austin Jackson for the win. Indians bullpen allowed just 2 runs over 10.1IP with Shaw recording 2.2 shutout innings and Tomlin recording the final 6 outs for the win. Equaled longest Postseason game in Indians club history. (3.1IP, 5ER), including a 3-run shot by Lonnie Chisenhall that was the game's biggest blow.

NEW YORK-AL 204 020 000 0000 8 11 3 CLEVELAND 210 004 010 0001 9 9 2 WP - Tomlin LP - Betances T: 5:08 Att 37,681 HR: CLE - Lindor, Bruce; NYY - Sanchez, Bird, Hicks

Game #3 - Sunday, October 8 (N) at NEW YORK-AL Pitcher's duel decided by a Greg Bird solo homer in the 7th inning off Andrew Miller after a strong start from Carlos Carrasco (5.21P, 3H,0R). Tanaka (7.0IP, 3H, 0R, 7SO) confounded Indians hitters all night and Chapman recorded the final 5 outings (4SO) for the save.

000 000 000 CLEVELAND 0 5 0 **NEW YORK-AL** 000 000 10x 1 5 0 WP - Tanaka LP - Miller T: 3:17 Att 48,614

HR: NYY - Bird

Game #4 - Monday, October 9 (N) at NEW YORK-AL Indians commit a season-high 4 errors and allow 6 unearened runs, both 2017 season-highs and Postseason club records. Urshela made 2 errors, including a costly miscue in the 4-run 2nd inning, Aaron Judge 2-run double was the big blow. Santana and Perez homered for Cleveland and Sanchez added a solo shot off Shaw late in the game. Bauer (4R/0ER/1.2IP) started on 3 days of rest.

CLEVELAND 000 210 000 **NEW YORK-AL** 041 011 00x WP - Severino LP - Bauer T: 3:47 Att 47,316 HR: CLE - Perez, Santana; NYY - Sanchez

Game #5 - Wednesday, October 11 (N) at CLEVELAND Indians season comes to a screeching halt after Didi Gregorius hits a pair of homers off a rested Corey Kluber (3ER/3.2IP) over the first 3 frames. Indians scored both runs in the 4th off Sabathia on RBI singles by Perez and Urshela. Indians made 3 more errors, including 2 in the 9th that contributed to two more Yankee runs (Gardner RBI single sealed it).

NEW YORK-AL 102 000 002 8 0 2 CLEVELAND 000 020 000 5 3 WP - Robertson LP - Kluber T: 3:38 Att 37,802 HR: NYY - Didi Gregorius (2)

2018 DIVISION SERIES REVIEW

vs. HOUSTON - ASTROS win best-of-five series, 3-0

Game #1 - Friday, October 5 (D) at HOUSTON Houston opens the series behind three solo homers by Alex Bregman, George Springer and Jose Altuve off loser Corey Kluber (4.2IP, 4ER), taking an early 4-0 lead and never looking back. Justin Verlander (5.1IP, 2H, 2ER, 7SO) and three Astros relievers combined on a 3-hitter. Indians scored a pair of runs in the 6th inning on a wild pitch and José Ramírez ground out.

CLEVELAND 000 002 000 2 3 0 7 12 0 HOUSTON 000 220 21X WP - Verlander LP - Kluber T: 3:36 Att. 43,514 HR: HOU - Bregman, Springer, Altuve, Maldonado

Game #3 - Saturday, October 6 (D) at HOUSTON Houston pitching behind outstanding performance from Gerrit Cole (7.0IP, 3H, 1R, 0BB, 12SO) and two relievers again hold Indians to just 3 hits and a .100 average (6-for-60) over the first two games. Carrasco (5.11P, 6H, 2R) pitched well before an Altuve infield single in the 6th eventually set up a 2-run double by Marwin Gonzalez (4-for-4) off Andrew Miller that changed the game. Bregman homered off Bauer in the 7th.

1 3 0 CLEVELAND 001 000 000 HOUSTON 000 002 10X 3 9 0 WP - Cole LP - Carrasco T: 3:12 Att 43,520 HR: CLE - Lindor; HOU - Bregman

Game #3 - Monday, Oct. 8, 2018 (D) at CLEVELAND Astros complete the sweep in convincing fashion, scoring 10 runs over the last 3.0 IP to erase a 2-1 Indians lead. Lindor's 2nd homer of the series in the 5th inning broke a 1-1 tie before Houston scored 3 times in the 7th after a Bauer error and 2-run double by Gonzalez. Springer mashed a pair of solo shots and Correa added his only hit of the series, a 3-run shot in the 6-run 8th off Allen and Hand. Mike Clevinger (5.0IP, 3H, 1R, 9SO) fanned the most batters ever in a starting club postseason debut and Dallas Keuchel (5.0IP, 4H, 2R) was impressive as well.

13 0 HOUSTON 000 010 361 11 CLEVELAND 001 010 001 3 WP - McHugh LP - Bauer T: 4:02 Att 37,252 HR: HOU - Springer (2), Correa; CLE - Lindor

2020 WILD CARD SERIES REVIEW

vs. NEW YORK-AL - YANKEES win best-of-three series, 2-0

Game #1 - Tuesday, Sept. 29 (N) at Cleveland Yankees ambushed Cy Young winner Shane Bieber for 9 hits and 7 runs over 4.2 innings, including a 2-run HR by Aaron Judge in the 1st and a 2-run HR from Gleyber Torres in the 5th. Brett Gardner and DJ LeMahieu added RBI hits in the 4th inning. Torres went 4-for-5 with 3 runs and 3 RBI...Josh Naylor went 4-for-4 and homered off Gerrit Cole (7.0IP, 6H, 2R/ER, 13K).

NEW YORK-AL 201 220 401 12 15 0 CLEVELAND 001 100 001 3 8 0 WP - Cole **LP** - Bieber **T**: 3:17 Att. n/a HR: NYY - Judge, Torres, Gardner, Stanton; CLE-Naylor Game #2 - Tuesday, Sept. 30 (N) at Cleveland Game for the ages featured six lead changes, the last of which came in the 9th inning as the Yankees erased a 9-8 Cleveland lead off closer Brad Hand, who did not have a blown save in the regular season. Yankees loaded the bases in the 9th and got a sac fly from Gary Sánchez and an RBI single from DJ LeMahieu. Cleveland took a 4 -0 lead in the first (Naylor 2-run 2B) only to have NYY crawl back against a tired Carlos Carrasco, who lost his legs during a first inning rain delay. Gio Urshela's fifth inning grand slam off James Karinchak was the game-altering blow although Cleveland later took leads on 2-run doubles from José Řamírez (5th inning) and Jordan Luplow (7th inning). The game was the longest 9.0-inning affair in MLB history, regular or postseason.

NEW YORK-AL 010 412 002 10 8 0 400 020 210 CLEVELAND 9 10 2 WP - Chapman LP - Hand **T**: 4:50 Att n/a HR: NYY - Stanton Urshela, Sánchez

20	20) C	LE	VE	LAN	ID	AL	W	/ILD	C	A	RD	SE	RI	ES	S	TAT	S	
BATTER	ΑV			AB	R	Н	2B	3	B HF		RBI	SH		HP	ВВ		SB	CS	OPS
DeShields, D			2	7	2	2	0		•	0	0	0	0	0	1	2	0	0	.661
Hedges, A	.00		1	1	0	0	0		-	0	0	0	0	0	0	1	0	0	.000
Hernandez, C			2	8	2	3	1		-	0	1	0	0	0	1	3	0	0	.944
León, S	.00		2	1	0	0	0			0	0	0	0	0	0	0	0	0	.000
Lindor, F	.12		2	8	1	1	1		-	0	0	0	0	0	1	3	0	0	.472
Luplow, J	.50		1	2	0	1	1		-	0	2	0	0	0	0	0	0	0	1.500
Mercado, O	.00		1	1	0	0	0			0	0	0	0	0	0	1	0	0	.000
Naquin, T	.12		2	8	0	1	0		-	0	1	0	0	0	0	4	0	0	.250
Naylor, J	.71		2	7 6	3	5 2	3		•	1	3	0	0	0	0	0	0	0	2.286
Pérez, R Ramírez, J	.33		2	о 7	0 1	3	0			0	1 4	0	0	1	2	2	0	0	.762 1.413
Reyes, F	.00		2	7	2	0	0		-	0	0	0	0	0	2	5	0	0	.222
Santana, C	.00		2	8	1	0	0		-	0	0	0	0	0	1	3	0	0	.111
oantana, o	.25		2	71	12	18	9		•	1	12	0	0	1	8	25	0	0	.760
	0	•	-	•			·		•		-	٠	·	•	·		·	٠	OPP
PITCHER	W	L	ER	A (GS GS	CG	SHO	sv	ΙP	ŀ	1 1	R	ER	HR	НВ	В	B SO	WF	
Bieber, S	0	1	13.50)	1 1	0	0	0	4.2		9	7	7	2	0	2	. 7	0	.391
Carrasco, C	0	0	12.00)	1 1	0	0	0	3.0		2	4	4	1	0	3	6	0	.182
Cimber, A	0	0	40.50)	1 0	0	0	0	0.2		2	3	3	0	0	1	0	0	.667
Hand, B	0	1	27.00)	1 0	0	0	0	0.2		3	2	2	0	0	1	1	0	.750
Hill, C	0	0	9.00)	1 0	0	0	0	2.0		3	2	2	2	0	0	2	0	.333
Karinchak, J	0	0	in	f	1 0	0	0	0	0.0		1	1	1	1	0	2	. 0	0	1.000
Maton, P	0	0	2.70) :	2 0	0	0	0	3.1		1	1	1	0	0	1	1	0	.100
McKenzie, T	0	0	10.80)	1 0	0	0	0	1.2		1	2	2	1	0	2	2	0	.143
Pérez, O	0	0	0.00)	1 0	0	0	0	0.1		1	0	0	0	0	0	0	0	.500
Quantrill, C	0	0	0.00)	1 0	0	0	0	0.1		0	0	0	0	0	1	1	0	.000
Wittgren, N	0	0	0.00)	1 0	0	0	0	1.1		0	0	0	0	0	2	3	0	.000
0	0	2	11.00)	2 2	0	0	0	18.0	2	3 2	22	22	7	0	15	23	0	.307

Baltimore Orioles

A.L. East Division

Oriole Park at Camden Yards 333 West Camden Street Baltimore, MD 21201 (888) 848-2473



www.orioles.com

Executive VP and General Manager	Mike Elias
Manager3rd Season in Baltimore/Ove	•
2020: 25-35, 15.0GB, 4th	A.L. East

Stadium (Year Opened)	Camden Yards (1992)
Capacity	45,474

CLEVELAN	ID VS. BALTII	MORE LAST 1	0 YEARS
Year	Home	Road	Totals
2010	1-2	2-1	3-3
2011	3-0	2-2	5-2
2012	1-3	3-1	4-4
2013	2-1	2-2	4-3
2014	2-1	2-2	4-3
2015	1-2	0-3	1-5
2016	1-2	0-3	1-5
2017	3-0	3-1	6-1
2018	2-1	3-1	5-2
2019	3-1	1-2	4-3

All-Time Record: 449-411 vs. Orioles (1954-present) 1140-866 (.568) vs. BAL/SLB (1902- 53)/MLA (1901)

LONGEST WINNING STREAK

CLE: 17 games (5/21/1954 - 9/6/1954) **BAL**: 11 games (6/26/1928 - 5/17/1929)

LAST CLEVELAND SWEEP

at CLE	at BAL
3-Game: 9/8-9/10/2017	4/17-4/19/2001
4-Game: 4/8-4/11/1971	5/10-5/12/1968

LAST BALTIMORE SWEEP

at CLE	at BAL
3-Game: 4/10-4/12/1987	7/22-7/24/2016
4-Game: 9/24-9/26/1971	5/26-5/29/1972

Boston Red Sox

A.L. East Division

Fenway Park 4 Yawkey Way Boston, MA 02215 (617) 226-6000



www.redsox.com

Chief Baseball Officer	Chaim Bloom							
Manager3rd Season in Bosto								
2020: 24-36, 16.0GB, 5th A.L. East								

2020: 24-36, 16.0GB, 5th A.L. East
Stadium (Year Opened)Fenway Park (1912)
Capacity37,755 (Night) / 37,305 (Day)

CLEVEL	AND VS. BOST	ON LAST 10	YEARS
Year	Home	Road	Totals
2010	2-2	2-2	4-4
2011	4-2	2-2	6-4
2012	2-2	1-3	3-5
2013	0-3	1-3	1-6
2014	3-0	2-2	5-2
2015	3-0	1-2	4-2
2016	1-2	1-2	2-4
2017	2-2	1-2	3-4
2018	2-1	2-2	4-3
2019	1-2	2-1	3-3

All-Time Record: 1046-987

LONGEST WINNING STREAK

CLE: 11 games (4/12/1996 - 6/25/1996) BOS: 11 games, two times (last 9/7/1985 - 8/22/1986)

LAST CLEVELAND SWEEP

at CLE	at BOS
3-Game: 10/2-10/4/2015	6/23-6/25/1975
4-Game: 6/16-6/19/1994	4/12-4/15/1996

LAST BOSTON SWEEP

at CLE	at BOS
3-Game: 4/16-4/18/2013	4/13-4/15/1993
4-Game: 8/27-8/30/1990	10/1-10/4/2009

Chicago White Sox

Senior Vice President General Manager

A.L. Central Division

U.S. Cellular Field 333 West 35th Street Chicago, IL 60616

(312) 674-1000



Rick Hahn

www.whitesox.com

00101	 		
Manager		Tony LaRussa	

9th Season in Chicago-AL (522-510)/34th overall (2728-2365) 2020: 35-25, 1.0 GB, T2nd A.L. Central (A.L. Wildcard)

Stadium (Year Opened)......Guaranteed Rate Field (1991)

CLEVELAND VS. CHICAGO LAST 10 YEARS

Year	Home	Road	Totals
2011	3-6	4-5	7-11
2012	3-6	4-5	7-11
2013	8-1	9-1	17-2
2014	7-2	3-7	10-9
2015	3-6	6-4	9-10
2016	6-3	5-5	11-8
2017	5-4	8-2	13-6
2018	8-1	6-4	14-5
2019	5-5	3-6	8-11
2020	6-1	2-1	8-2

All-Time Record: 1090-1099

LONGEST WINNING STREAK

CLE: 14 games (6/28/2013-9/25/2013) CWS: 12 games (7/6/1941 - 4/17/1942)

LAST CLEVELAND SWEEP

at CLE	at CWS
3-Game: 6/18-6/20/2018	5/17-19/1999
4-Game: 9/21-9/24/2020	9/4-7/2013

LAST CHICAGO SWEEP

at CLE	at CWS
3-Game: 8/30-9/1/2010	5/26-5/28/2014
4-Game: 7/23-7/26/2015	7/5-7/8/1984

Detroit Tigers

A.L. Central Division

Comerica Park 2100 Woodward Avenue Detroit, MI 48201

(313) 471-2000



www.tigers.com

Executive	VP, Basebal	I Operations &	GM	Al Avila
-----------	-------------	----------------	----	----------

Manager A.J. Hinch 1st Season in Detroit/8th Overall (570-452) 2020: 23-35, 12.0 GB, 5th A.L. Central

Stadium (Year Opened)...... Comerica Park (2000)

Capacity.......41,083

CLEVELAND VS. DETROIT LAST 10 YEARS

Year	Home	Road	Totals 6-12 10-8 4-15 8-11 7-11 14-4 13-6 13-6
2011	5-4	1-8	
2012	6-3	4-5	
2013	1-9	3-6	
2014	4-6	4-5	
2015	3-6	4-5	
2016	7-2	7-2	
2017	6-3	7-3	
2018	8-2	5-4	
2018	8-2	5-4	
2019	10-0	8-1	
2019	1-2	6-1	18-1 7-3

All-Time Record: 1122-1128

LONGEST WINNING STREAK

CLE: 20 games (4/11/2019 - 8/16/2020) DET: 10 games, two times (8/11/2011 - 9/28/2011)

LAST CLEVELAND SWEEP

at OLL	albei
3-Game: 9/17-19/2019 4-Game: 7/15-18/2019	8/14-16/2020 9/1-3/2017 (only time)

LAST DETROIT SWEEP

al CLE	al DE I
3-Game: 4/10-4/12/2015 4-Game: 8/5-8/8/2013	9/12-9/14/2014 8/5-8/7/1986

Houston Astros

A.L. West Division

Union Station at Minute Maid Park 501 Crawford, Suite 400 Houston, TX 77002

(713) 259-8000

www.astros.com

General Manager	James Click
Manager	Dusty Baker
1st Season in Ho	uston (29-31)
24th season Overa	ill (1892-1667)
2020: 29-31, 7.0 GA, 2nd A.I	West (A.L. Wildcard)

Stadium (Year Opened)	Minute Maid Park (2000)
Capacity	41,168

CLEVELAND	VS. HOU	STON SERIES	HISTORY
Year	Home	Road	Totals
1998	1-2	0-0	1-2
1999	0-0	1-2	1-2
2000	2-1	0-0	2-1
2001	0-0	1-2	1-2
2012	0-0	1-2	1-2
2013	4-0	2-1	6-1
2014	2-1	3-1	5-2
2015	3-1	2-1	5-2
2016	2-2	1-2	3-4
2017	2-1	3-0	5-1
2018	2-2	1-2	3-4
2019	1-2	2-2	3-4

All-Time Record: 38-28

LONGEST WINNING STREAKS

CLE: 6 games (4/20/2013-9/22/2013) HOU: 4 games (6/27/1998 - 7/19/1999)

LAST	CLEVELAND SWE	EΡ
------	---------------	----

at CLE	at HOU
3-Game: none	5/19-21/2017
4-Game: 9/19-9/22/2013	none

LAST	HOL	JSTON	SWEEP
------	-----	-------	-------

	at CLE	at HOU
3-Game:	none	none
4-Game:	none	none

Kansas City Royals

A.L. Central Division

Kauffman Stadium One Royal Way Kansas City, MO 64129 (816) 921-8000



www.royals.com

Senior VP Baseball Operations & GM	1 Dayton Moore
Manager	Mike Matheny
2nd Season in Kansas	City (26-34)
9th Season Overall ((617-508)
2020: 26-34, 10.0GB, 4th	A.L. Central

2020. 20-34, 10.00B, 4til A.L. Celitral
Stadium (Year Opened)Kauffman Stadium (1973)
Capacity37,903

CLEVELAND VS. KANSAS CITY LAST 10 YEARS Year Home Road 2011 6-3 6-3 12-6 2012 4-5 4-5 8-10 4-6 2013 6-3 10-9 2014 6-4 4-5 10-9

2015 4-6 5-4 9-10 2016 9-1 5-4 14-5 2017 7-3 5-4 12-7 2018 6-3 6-4 12-7 2019 6-3 6-4 12-7 2020 3-4 2-1 5-5

All-Time Record: 387-347

LONGEST WINNING STREAK

CLE: 10 games (7/21/2005 - 9/24/2005) KC: 9 games (6/1/1973 - 8/15/1973)

LAST CLEVELAND SWEEP

at CLE 3-Game: 7/2-4/2019 4-Game: 6/2-6/5/2016 7/2-7/4/2018 none

LAST KANSAS CITY SWEEP

at CLE	at KC
3-Game: 6/24-6/26/2003	4/12-14/2019
4-Game: 6/15-6/17/1973	none

Los Angeles Angels

A.L. West Division

Angel Stadium 2000 Gene Autry Way Anaheim, CA 92806 (714) 940-2000



www.angels.com

General Manager.....Perry Minasian ManagerJoe Maddon 4th Season in LAA (53-58) 18th Season Overall (1278-1102)

2020: 26-34, 10.0 GB, 4th A.L. West Stadium (Year Opened)......Angel Stadium (1966)

Capacity.......45,517

CLEVELAND VS. LOS ANGELES LAST 10 YEARS

Year	Home	Road	Totals
2010	2-1	3-3	5-4
2011	1-2	2-4	3-6
2012	4-2	1-2	5-4
2013	1-2	3-0	4-2
2014	2-2	0-3	2-5
2015	3-0	1-2	4-2
2016	4-0	2-1	6-1
2017	3-0	3-0	6-0
2018	2-1	1-2	3-3
2019	3-0	3-0	6-0

All-Time Record: 323-328

LONGEST WINNING STREAK

CLE: 12 games (6/12/2016 - 4/2/2018) **LAA**: 7 games, three times (8/18/02 - 8/8/03)

LAST CLEVELAND SWEEP

at CLF 3-Game: 8/2-4/2019 4-Game: 8/11-8/14/2016 at I AA 9/9-11/2019

none

LAST LOS ANGELES SWEEP

at CLF 3-Game: 9/3-9/5/2004 4-Game: 7/28-7/30/1997

at LAA 4/28-4/30/2014 5/13-5/16/1982

Minnesota Twins

A.L. Central Division

Target Field 1 Twins Way Minneapolis, MN 55403 (612) 659-3400



www.twinsbaseball.com

Executive VP, Chief Baseball Officer......Derek Falvey

ManagerRocco Baldelli 3rd Season in Minnesota/Overall (137-85)

2020: 36-24, 1.0 GA, 1st A.L. Central

Stadium (Year Opened)......Target Field (2010)

CLEVELAND VS. MINNESOTA LAST 10 YEARS

Year	Home	Road	Totals
2011	6-3	5-4	11-7
2012	3-6	3-6	6-12
2013	6-3	7-3	13-6
2014	6-4	5-4	11-8
2015	4-6	3-6	7-12
2016	5-5	5-4	10-9
2017	3-6	9-1	12-7
2018	6-4	4-5	10-9
2019	4-5	6-4	10-9
2020	2-1	1-6	3-7

All-Time Record: 452-428 vs. MIN Twins (1961-present) 1162-1022 (.532) vs. WSH (1901-60) & MIN

LONGEST WINNING STREAK

CLE: 12 games (7/24/1956 - 5/18/1957) **MIN**: 11 games, two times (last 8/20/1945 - 5/7/1946)

LAST CLEVELAND SWEEP

3-Game: 8/29-8/31/2016 4-Game: 4/8-4/11/2002 4/17-4/20/2017 6/16-6/18/2017

LAST MINNESOTA SWEEP

at CLE 3-Game: 6/23-6/25/2017 9/11-9/13/2020 6/7-6/10/1991 4-Game: none

New York Yankees

A.L. East Division

Yankee Stadium One East 161st Street Bronx, NY 10451 (718) 293-4300



www.yankees.com

Senior VP, General Manager Brian Cashmar	١

Manager Aaron Boone 4th Season in New York/Overall (236-148)

2020: 33-27, 7.0GB, 2nd A.L. East (A.L. Wildcard)

Stadium (Year Opened)	Yankee Stadium (2009)
Capacity	46.537

CLEVELAND VS. NEW YORK LAST 10 YEARS Year Home Road Totals 2010 1-3 1-3 2-6 2011 2-1 1-3 3-4 0-3 1-5 2012 1-2 2013 1-3 0-3 1-6 2014 2-2 2-1 4-3 5-2 2015 2-1 3-1 2016 1-3 1-2 2-5 2017 2-2 3-0 5-2 2018 2-2 0 - 32-5 2019 2-1 2-2 4-3

All-Time Record: 873-1106

LONGEST WINNING STREAK

CLE: 13 games (7/13/1908 - 9/23/1908) NYY: 13 games (7/2/1976 - 7/7/1977)

LAST CLEVELAND SWEEP

at CLE	at NYY
3-Game: 9/11-9/13/1970	8/28-8/30/2017
4-Game: 6/15-6/17/1962	6/3-6/6/1913

LAST NEW YORK SWEEP

at CLE	at NYY
3-Game: 8/10-8/12/2007	5/4-5/6/2018
4-Game: 6/21-6/23/1996	7/17-7/20/2003

Oakland Athletics

A.L. West Division

Oakland Coliseum 7000 Coliseum Way Oakland, CA 94621

(510) 638-4900

www.oaklandathletics.com



Executive \	/P, Baseball OperationsBilly Beand
Manager	Bob Melvin
Ū	11th Season in Oakland (767-688)
	18th Season Overall (1260-1196)
	2020: 36-24, 7.0 GA, 1st A.L. West

Stadium (Year Opened)	Oakland Coliseum (1968)
Capacity	46,847

CLEVELAND VS. OAKLAND LAST 10 YEARS				0 YEARS	
	Year	Home	Road	Totals	
	2010	2-4	1-2	3-6	
	2011	3-1	2-1	5-2	
	2012	0-4	2-4	2-8	
	2013	4-0	1-2	5-2	
	2014	0-3	2-1	2-4	
	2015	1-2	2-2	3-4	
	2016	3-0	1-2	4-2	
	2017	3-1	0-3	3-4	
	2018	1-2	1-2	2-4	
	2019	0-3	1-2	1-5	

All-Time Record: 242-283 vs. OAK A's (1968-present) 1035-918 (.530) vs. PHA (1901-54)/KCA (1955-67)

LONGEST WINNING STREAK

CLE: 15 games (7/6/1943 - 5/21/1944) **OAK**: 15 games (6/12/1914 - 9/20/1914)

LAST CLEVELAND SWEEP

at CLE	at OAK
3-Game: 7/29-7/31/2016	4/10-4/12/2000
4-Game: 5/6-5/9/2013	4/26-4/29/1999

LAST OAKLAND SWEEP

at CLE	at OAK
3-Game: 5/20-5/22/2019	7/14-7/16/2017
4-Game: 8/27-8/30/2012	9/17-9/20/2009

Seattle Mariners

A.L. West Division

T-Mobile Park 1250 First Avenue South Seattle, WA 98134

(206) 346-4000



www.mariners.com

Executive VP & GM	, Baseball Operations	Jerry Dipoto
-------------------	-----------------------	--------------

Manager	Scott Servais
6th season in Seattle/Over	rall (348-360)

2020: 27-33, 9.0GB, 3rd A.L. West

Stadium (Year Opened)	. T-Mobile Park (1999)
Capacity	47,480

CLEVELAND VS. SEATTLE LAST 10 YEARS

V			_,
Year	Home	Road	Totals
2010	1-2	2-2	3-4
2011	2-4	3-0	5-4
2012	2-0	2-4	4-4
2013	4-0	1-2	5-2
2014	1-2	1-2	2-4
2015	1-2	3-1	4-3
2016	1-2	2-2	3-4
2017	2-1	2-1	4-2
2018	1-3	1-2	2-5
2019	2-1	3-0	5-1

All-Time Record: 230-1823

LONGEST WINNING STREAK

CLE: 8 games (9/26/1986 - 6/13/1987) **SEA**: 8 games (7/15/1990 - 7/12/1991)

LAST CLEVELAND SWEEP

at CLE	at SEA
3-Game: 8/18-8/20/2000	4/15-4/17/2019

4-Game: 5/17-5/20/2013 none

LAST SEATTLE SWEEP

at CLE	at SEA
3-Game: 8/29-8/31/2008	8/20-8/22/2012
4-Game: none	none

Tampa Bay Rays

A.L. East Division

Tropicana Field One Tropicana Drive St. Petersburg, FL 33705

(727) 825-3137



www.raysbaseball.com

ManagerKevin Cash 6th Season in Tampa Bay/Overall (454-416)
2020: 40-20, 7.0GA, 1st A.L. East
Stadium (Year Opened)Tropicana Field (1998)

President, Baseball Operations Matt Silverman

CLEVELAND VS. TAMPA BAY LAST 10 YEARS Home Road Year Totals

icui	HOHIC	Nouu	iotais
2010	1-2	1-5	2-7
2011	1-2	1-2	2-4
2012	2-2	2-2	4-4
2013	1-2	1-2	2-4
2014	2-1	2-1	4-2
2015	1-2	4-0	5-2
2016	3-0	2-1	5-1
2017	1-2	3-1	4-3
2018	1-2	1-2	2-4
2019	1-3	0-3	1-6

All-Time Record: 96-68

LONGEST WINNING STREAK

CLE: 7 games, two times (4/22/2007 - 8/18/2007) TB: 6 games (5/21/2004 - 8/14/2005)

LAST CLEVELAND SWEEP

at CLE	atib
3-Game: 6/20-6/22/2016	8/22-8/24/2003
4-Game: 5/25-5/28/2009	6/29-7/2/2015

LAST TAMPA BAY SWEEP

at CLE	at TB
3-Game: 8/12-8/14/2005	8/30-9/1/2019
4-Game: none	none

Texas Rangers

A.L. West Division

Globe Life Field 734 Stadium Drive Arlington, TX 760111





www.texasrangers.com

President, Baseball Operations	/GM Jon Daniels
Manager3rd Season in Texa 2020: 22-38, 14.00	s/Overall(100-122)
Stadium (Year Opened)	

CLEVELAND VS. TEXAS LAST 10 YEARS

Capacity......40,518

Year	Home	Road	Totals
2010	1-2	1-2	2-4
2011	0-4	1-5	1-9
2012	3-3	1-2	4-5
2013	3-0	2-1	5-1
2014	3-0	3-1	6-1
2015	1-2	2-1	3-3
2016	1-2	1-3	2-5
2017	3-1	3-0	6-1
2018	2-1	2-1	4-2
2019	2-1	2-2	4-3

All-Time Record: 329-346

LONGEST WINNING STREAK

CLE: 8 games (6/7/2014 - 5/16/2015) TEX: 13 games (4/26/1978 - 4/17/1979)

LAST CLEVELAND SWEEP

LAGI GLLVLLAND GIVLLI		
at CLE	at TEX	
3-Game: 8/1-8/3/2014 4-Game: none	4/3-4/5/2017 none	
4-Gaille. Holle	HOHE	

LAST TEXAS SWEEP

at CLE	at TEX
3-Game: 9/8-9/9/2009	9/13-9/15/2011
4-Game: 6/2-6/5/2011	none

Toronto Blue Jays

A.L. East Division

Rogers Centre 1 Blue Jays Way Suite 3200, Gate 9 Toronto, Ontario M5V 1J1

(416) 341-1000

www.bluejays.com



	•
Manager	Charlie Montoyo
3rd Season in To	pronto/Overall (99-123)
2020: 32-28, 8.0 GB, 3	rd A.L. East (A.L. Wildcard)

Executive VP & GM. Baseball Operations......Ross Atkins

Stadium (Year Opened)	Rogers Centre (1989)
Canacity	49 286

CLEVELAND VS. TORONTO LAST 10 YEARS Totals Year Home Road 2010 4-3 2-1 6-4 2011 1-3 2-1 3-4 2012 1-2 1-2 2-4 2-1 4-2 2013 2-1 2-4 2014 1-2 1-2 2015 2-2 1-2 3-4 4-3 2016 2-1 2-2 3-0 2017 1-2 4-2 2018 3-4 1-2 2-2 2019 4-0 2-1 6-1

All-Time Record: 214-210

LONGEST WINNING STREAKS

CLE: 7 games, two times (8/4/2004 - 5/14/2005) **TOR**: 13 games (6/12/1991 - 4/21/1992)

LAST CLEVELAND SWEEP

at CLE	at TOR
3-Game: 7/21-7/23/2017	8/8-8/10/2008
4-Game: 4/4-7/2019	6/20-6/23/1977

LAST TORONTO SWEEP

at CLE	at TOR
3-Game: 5/3-5/5/2010	9/9-9/11/2002
4-Game: 9/5-9/8/1991	6/21-6/24/1991

Chicago Cubs

N.L. Central Division

Wrigley Field 1060 W. Addison Street Chicago, IL 60613-4397 (773) 404-2827 www.cubs.com



CLEVE	LAND VS.	CHICAGO-NL	SINCE	2006
		_		

Year	Home	Road	Totals
2006	1-2		1-2
2009		0-3	0-3
2015	1-1	1-1	2-2
2018	1-1	2-0	3-1
2020	0-2	0-2	0-4

All-Time Record: 12-14

LONGEST WINNING STREAKS

CLE: 3 games (8/31/1997-6/23/1998) **CHI**: 4 games (2x, current, 8/14/2020-9/20/2020)

LAST CLEVELAND SWEEP

at CLE at CHI 3-Game: none none

LAST CHICAGO SWEEP

at CLE 3-Game: none 6/19-6/21/2009

Milwaukee Brewers

N.L. Central Division

Miller Park One Brewers Way Milwaukee, WI 53214 (414) 902-4191 www.brewers.com



CLEVELAND VS. MILWALIKEE SINCE 2000

CLLVELAND VO. MILWAUKEE SINCE 2000					
Year	Home	Road	Totals		
2000		3-0	3-0		
2001	1-2		1-2		
2006		0-3	0-3		
2009	0-3		0-3		
2015	2-0	1-1	3-1		
2018	2-0	1-1	3-1		
2020	2-1		2-1		

All-Time Record: 209-208

LONGEST WINNING STREAKS

CLE: 7 games (8/22/1969 - 6/4//1970) MIL: 8 games (6/14/2001 - 7/21/2015)

LAST CLEVELAND SWEEP

at CLE 3-Game: 5/17-5/19/1994 6/5/-6/7/2000

LAST MILWAUKEE SWEEP

at CLF at MII 3-Game: 6/15-6/17/2009 6/16/-6/18/2006

Cincinnati Reds

N.L. Central Division

Great American Ball Park 100 Joe Nuxhall Way Cincinnati, OH 45202 (513) 765-7000 www.reds.com



CLEVELAND VS. CINCINNATI LAST 10 YEARS

Year 2011 2012 2013 2014 2015 2016 2017 2018 2019 2020	Home 3-0 3-0 2-0 1-1 3-0 2-0 1-1 1-2 1-1 2-0	Road 2-1 0-3 0-2 0-2 2-1 2-0 1-1 3-0 2-0	Totals 5-1 3-3 2-2 1-3 5-1 4-0 2-2 4-2 3-1 3-1
--------------------------------------------------------------------------------------	----------------------------------------------------------------------------	---------------------------------------------------------------------	------------------------------------------------

All-Time Record: 66-51

LONGEST WINNING STREAKS

CLE: 6 games (two times, last 7/18/2015-5/19/2016) **CIN**: 4 games three times (7/3/2011 -6/14/2012)

3-Game: 5/22-5/24/2015

LAST CLEVELAND SWEEP

at CLE at CIN

LAST CINCINNATI SWEEP

8/13-8/15/2018

at CLE at CIN 3-Game: 6/12-6/14/2012 none

Pittsburgh Pirates

N.L. Central Division

PNC Park at North Shore 115 Federal Street Pittsburgh, PA 15212 (412) 323-5000 www.pirates.com

2012

2015

2018

2020



CLEVEL	AND VS. PITTS	BURGH SIN	CE 2000
Year	Home	Road	Totals
2000	3-0		3-0
2001		0-3	0-3
2003		1-2	1-2
2006	2-1	0-0	2-1
2009		1-2	1-2
2010		1-2	1-2
2011	3-0		3-0

All-Time Record: 23-22

1-2

3-0

LONGEST WINNING STREAKS

CLE: 5 games (7/25/2018 - 9/25/2020) PIT: 5 games (6/15/2001 - 6/21/2003)

1-2

1-2

2-1

LAST CLEVELAND SWEEP

3-Game: 6/17-6/19/2011

8/18-8/20/2020

LAST PITTSBURGH SWEEP

at CLE 3-Game:

none

6/15-6/17/2001

St. Louis Cardinals

N.L. Central Division

Busch Stadium 700 Clark Street St. Louis, MO 63102 (314) 345-9600 www.cardinals.com



CLEVELAND VS. ST. LOUIS SERIES HISTORY

2000 2-1 2-1 2001 2-1 2-1 2-1 2006 2-1 2-1 2-1 2009 2-1 2-1 2-1 2012 2-1 2-1 2-1 2015 1-2 1-2 2-1 2018 1-2 2-1	7 8 0 1 6 9 2 5 8	98 2 90 - 91 2 96 - 99 2 12 - 15 1	 -0 -1 -1	2-1 2-1 2-1 2-1 1-2	2-1 2-1 2-1 2-1 1-2 2-1
2020 2-1 2-1				. –	

All-Time Record: 18-11

LONGEST WINNING STREAKS

CLE: 4 games (6/3/2000 - 7/7/2001) STL: 3 games, (5/14/2015-6/26/2018)

LAST CLEVELAND SWEEP

3-Game: none none

LAST ST. LOUIS SWEEP

at CLE at STL 3-Game: none none

MEDIA GAME DAY INFORMATION

MEDIA RELATIONS DEPARTMENT

Tel: 216/420-4380, Fax: 216/420-4430

ADMISSION TO PROGRESSIVE FIELD

Media must enter the park through the Media Gate, located at the Terrace Club entrance (green awning/Left Field Gate) on Eagle Avenue, on the north side of the ballpark facing the arena.

CLUBHOUSES

The Indians' clubhouse and the visitors' clubhouse are located on the Service Level of the ballpark.

Pre-game: The Indians clubhouse will be open for a required 50 minute time frame designated by the club;s Comunications Department. Typically for a 7:10pm game the clubhouse would be open from 3:10-4:00pm ET. Day games it is typically open, 10:10-11:00am ET.

Post-game: Clubhouses will be open to working media with clubhouse credentials no later than 10 minutes after the final out has been made.

Doubleheaders: In between games of a traditional DH, the clubhouse will be closed to the media. However, the manager and select personnel will be available in the multipurpose room between games. Clubhouse is open for 45 minutes between games of a "day/night" doubleheader.

CREDENTIALS

Credentials for access to Progressive Field will be issued to legitimate news-gathering agencies only. The Indians manage all credential requests through MLB's Club Credentialing System at credentials.mlb.com. Media outlets that do not currently have a profile in this system may contact the Indians Communications Departmentat216-420-4380 for assistance. Requests must be made at least 24 hours in advance of the game date. Credentials must be picked up at the Terrace Club Media Gate (print, radio, on-air talent) or Employee Gate D (TV Crew). No credentials will be mailed.

GAME NOTES

Game notes and statistics are available in the Press Box at least two hours prior to game time.

FIELD

Properly credentialed media will be permitted on the field until one hour prior to game time. Media should enter the field through the gates located at the outfield side of the first and third base dugouts. Media must stay on the track surrounding the batting cage during batting practice. Photographers with field photo credentials will be permitted in the first and third base photo boxes during the game.

INFORMATION GUIDES

Indians record and info guides and media guides of other clubs (while supplies last) are available upon request in the press box.

PRESS BOX

Located in the center of the Press Suite Level. Take the Ontario Street Elevator to Level 4 (the Press Level). Enter through glass double doors and the Press Box entrance is the single door to the right.

PRESS DINING

Located in the center of the Press Suite Level behind the Main Press Box.

Pre-game: The media dining room will be open two hours prior to the game until one hour after scheduled game time serving a full meal. Any credentialed media will have access to the Press Club at a cost of \$11.00 per person. Call the Media Relations Department for more information.

During game: Beverages, along with some cold snacks, will be served at no cost throughout the game.

TELEPHONES

There are complimentary courtesy phones throughout the main press box that have access to 216, 440 and 330 local calls, in addition to toll free numbers.

If you need access to long distance, have specific broadcast needs or need the ability to receive incoming calls, you can order a telephone through AT&T. Please contact AT&T Business Office at (800) 480-8088. Please allow at least five days for them to have your line installed.

PRE-GAME WORKOUT/GATE SCHEDULE AT PROGRESSIVE FIELD

	12:10	1:10	4:10	6:10	7:10	8:10
Pitchers Stretch	9:00	10:00	1:00	3:00	4:00	5:00
Pos Player Stretch	9:15	10:10	1:15	3:15	4:15	5:15
Manager Avail	10:00	11:00	1:15	3:00	4:00	5:00
Starters Hit	9:30	10:30	1:30	3:30	4:30	5:30
Extra Men Hit	10:00	11:00	2:00	4:00	5:00	6:00
Visitors Stretch	10:10	11:10	2:10	4:10	5:10	6:10
Visitors Hit	10:30	11:30	2:30	4:30	5:30	6:30

GATE TIMES: Gates open 1 hour prior to the game to begin 2021

LAST TIME IT HAPPENED...

HITTING

Last Indian, 6 hits in one game: OMAR VIZQUEL, August 31, 2004 at New York-AL.

Last time opponent, 6 hits in one game: RAFAEL DEVERS, August 13, 2019 vs. Boston.

Last time opponent, 9 RBI in one game: JIMMIE FOXX, August 14, 1933 vs. Philadelphia-AL.

Last time opponent, 8 RBI in one game: KEN GRIFFEY, July 8, 2000 vs. Cincinnati.

Last time opponent, 7 RBI in one game: OMAR INFANTE, Sept. 17, 2015 vs. Kansas City

Last Indian with 5 (or more) walks in a game: ANDRE THORNTON (6BB), May 2, 1984 at Baltimore.

Last Indian with 3 intentional walks in a game: JIM THOME, May 12, 1998 at Tampa Bay.

Batter with 8 straight hits: FRANMIL REYES, Aug. 31-Sept. 2, 2020

Batter with 9 straight hits: JORGE ORTA, June 14-16, 1980.

Last batter at least 0-for-33: PAT TABLER, 1987...FRANKLIN GUTIERREZ was 0 for 32 in 2008.

Two extra base hits, one inning: JOSH DONALDSON, September 28, 2018 at KC (7th inning)...HR/2B.

Two walks in one inning: MICHAEL BRANTLEY, Sept. 15, 2018 vs. Detroit

Two triples in one game: GREG ALLEN, May 29, 2019 at Boston.

11 doubles game: 11 doubles, July 1, 2018 at Oakland.

Six steals, game: August 12, 2016 vs. LA Angels (tied club record with 8 stolen bases).

Four strikeouts; one inning (Cleveland batting): April 17, 2016 vs. NY Mets (9th inning).

Shutout in three straight games: June 12-14, 1991...Did not score in 31 straight IP in 1985 (7/2-5) and in 35.1IP straight from 7/9-14/1965.

Last time came back from 6-run deficit in the 9th inning: May 25, 2009 vs. Tampa Bay...Trailed, 10-4, entering the 9th.

Shutout in Major League debut by opposing pitcher: September 3, 2002 at Detroit...ANDY VAN HEKKEN

Non-pitcher pitching: MIKE FREEMAN, June 29, 2019 at Baltimore...28th non-pitcher.

Back-to-back triples: September 2, 2017 at Detroit (Zimmer and Jose Ramirez).

Back-to-back triples allowed: August 3, 2016 vs. Minnesota (Dozier/Mauer).

Pitcher with an RBI: CARLOS CARRASCO, May 9, 2018 at MIL Pitcher with 2 hits: JOSH TOMLIN, May 19, 2016 @CIN

Pitcher with a home run: CC SABATHIA, June 21, 2008 at LA Dodgers (HR off Chan Ho Park).

Pitcher with a grand slam: STEVE DUNNING, May 11, 1971 vs. Oakland in the 5th inning.

Grounded Into triple play: TOBY HARRAH, May 31, 1980 vs. Seattle; 3-6-4 triple play.

HOME RUNS

Inside the park home run at home: JASON KIPNIS, August 24, 2018 at Kansas City (Maurer)...There have been 7 by Indians batters in Progressive Field

Two grand slams, one game: July 26, 2017 vs. LA Angels...Third time in franchise history...BRADLEY ZIMMER (2nd inning) and EDWIN ENCARNACION (11th inning).

Pinch-hit grand slam: LONNIE CHISENHALL...April 14, 2017 vs. Detroit (Francisco Rodriguez).

Home run leading off season: GRADY SIZEMORE, April 2, 2007 at Chicago-AL off Jose Contreras...3rd time in club history.

First two batters of game leading off with home runs: FRANCISCO LINDOR/MICHAEL BRANTLEY, Sept. 15, 2018 vs. Detroit (Michael Fulmer).

Both teams, home runs to lead-off game: September 14, 2015 vs. KC (Jason Kipnis/Alex Gordon).

Three home runs in a row: June 18, 2019 at Texas, JAKE BAUERS, ROBERTO PÉREZ and TYLER NAQUIN (7th inning).

Four home runs in one inning: JUAN URIBE, TYLER NAQUIN, MIKE NAPOLI and LONNIE CHISENHALL. June 26, 2016 at Detroit (5th inning) off Justin Verlander.

Three home runs hit, one inning: Aug. 15, 2019 at New York Yankees (1st inning)

Home runs from both sides of the plate in the same game: JOSÉ RAMÍREZ, Aug. 6, 2020 vs. Cincinnati.

Last two batters of game hit homers: JOSÉ RAMÍREZ and TYLER NAQUIN, August 19, 2016 vs. Toronto off Roberto Osuna.

Home run in Major League debut: ROBERTO PÉREZ; July 10, 2014 vs. NY Yankees.

First Major League home being a grand slam: KEVIN KOUZMANOFF; September 2, 2006 at Texas off Edinson Volquez.

PITCHING

Three home runs allowed, one inning: April 15, 2016 vs. NY Mets, 5th inning off Cody Anderson.

Four home runs allowed, one inning: June 29, 2001 vs. Kansas City...MIKE SWEENEY, JERMAINE DYE, RAUL IBANEZ and CARLOS BELTRAN in the 4th inning off DAVE BURBA.

Last opposing pitcher with 14 strikeouts: JOSE FERNANDEZ, August 2, 2013 at Miami. ZACK GREINKE fanned 15 Indians on August 25, 2009 at KC.

Shutout in 1st Major League game: LUIS TIANT, July 19, 1964 at New York; 3-0; 4-hitter.

Complete game doubleheader shutouts: LUIS TIANT/SAM McDOWELL, Sept 30, 1964 vs. Boston; 5-0 and 3-0.

Three consecutive shutouts: JOHN DENNY, August 28 (vs. Seattle 1-0), Sept. 2 (vs. Oakland 2-0) and Sept. 6 (2-0 vs. CAL), 1981.

Four consecutive shutouts: LUIS TIANT, April 28 (2-0 at Washington), May 4 (2-0 vs. Minnesota), May 7 (8-0 at New York), and May 12 (2-0 at Baltimore), 1968.

Three straight consecutive team game shutouts (individual or combined): August 25-27, 2017 vs. Kansas City ...Club record is 4, Aug. 15-20, 1948.

Last Indian w/at least 27.0IP consecutive scoreless innings: CLIFF LEE, April 13-30, 2008.

Last Indian w/at least 29.1IP consecutive scoreless innings: DAN SPILLNER, 1982.

Last Indians starting pitcher w/3 consecutive starts of at least 10K: SHANE BIEBER, Aug. 15-25, 2020.

Last Indians starting pitcher w/5 consecutive starts of at least 10K: COREY KLUBER, July 15-August 8, 2017. (club record)

Last Indian to win at least 15 straight decisions: GAYLORD PERRY, 1974.

Last Indian to win at least 11 straight decisions: CLIFF LEE, 2008.

Complete game in first Major League start: JOHN FARRELL, August 21, 1987 (2nd game) vs. Detroit; 8-3 win.

Last Indian to pitch 10.0 innings in a start: DENNIS MARTINEZ, May 6, 1994 at Baltimore (10.0IP).

Last time Indians pitchers tossed back-to-back complete games: TREVOR BAUER, COREY KLUBER, June 21-22, 2016 vs, TB.

Last time Indians pitchers tossed back-to-back-to-back complete games: TREVOR BAUER, COREY KLUBER, CARLOS CARRASCO, July 28-30, 2015.

Last Indians pitchers to throw consecutive complete game/shutouts (back-to-back games): April 16 and 18, 1981 at Milwaukee (Wayne Garland 1-0, Bert Blyleven 5-0).

Last pitcher with consecutive complete games: COREY KLUBER, August 3-8, 2017.

Last Indians pitcher with 3 consecutive complete games: GREG SWINDELL, July 14-29, 1988 (4 consecutive).

Last Indians rookie to throw a CG shutout: JEREMY SOWERS, July 28, 2006 vs. Seattle.

Last pitcher to walk 5 straight batters: JASON DAVIS, April 24, 2005 at Seattle.

Last time CG/SHO by opponent individual pitchers in consecutive games: BRITT BURNS (Chicago-AL) and MIKE SMITHSON (Minnesota) on July 3-4, 1985.

 $\textbf{Last time CG by opponent individuals in consecutive games}: SHAWN \ ESTES \ and \ BRANDON \ WEBB, June \ 18-19, 2005 \ vs. \ Arizona.$

SERIES SWEEPS

Three-game sweep at home: Sept. 17-19, 2019 vs DET Three-game sweep on the road: Aug. 18-20, 2020 at PIT

Four-game road sweep: Sept. 4-7, 2017 at Chicago-AL

Five-game sweep: June 11-14, 1954 vs. Boston

Swept in 3-game series at home: May 20-22, 2017 vs. Oakland

Swept in 3-game series on road: Sept. 11-13, 2020 at MIN

Four-game sweep at home: Sept 21-24, 2020 vs CWS

Swept in 4-game series at home: July 23-26, 2015 vs. CWS

Swept in 4-game series on road: October 1-4, 2009 at Boston

MISCELLANEOUS

Last time made 5 errors/gm: July 27, 2011 vs. LA Angels

Last time made 6 errors/gm: August 28, 1991 vs. MIN

Last time turned 6 DPs/gm: 6, April 21, 2009 vs. Kansas City

Last time turned 5 DPs/gm: Sept. 3, 2017 at Detroit

Last time hit into 6 DPs/gm: 6, August 7, 2009 at CWS

Last time hit into 5 DPs/gm: April 23, 2010 at Oakland

Largest deficit overcome: 12 runs, August 5, 2001 vs. Seattle...Down 12-0 and 14-2 in the 7th inning...Won 15-14, in 11.0IP.

Triple play turned: July 1, 2014 at Los Angeles. 32nd in club history. Fly ball to Brantley in LF, who threw out Gordon out at home plate, Gomes then threw Puig out at second base after double review.

Hit into triple play: SANDY ALOMAR, September 1, 2000 vs. Baltimore...Popped into 6-4-3 triple play...26th triple play turned against the Indians in club history.

Steal of home: LEONYS MARTIN, June 15, 2019 at Detroit (top 8th).

Straight steal of home: LEONYS MARTIN, June 15, 2019 at Detroit (top 8th).

Steal of home allowed: CHRIS OWINGS, April 12, 2019 at KC Royals, bottom 6th (double steal).

Youngest to play for Indians: BOB FELLER, pitcher, 1936; 17 years old.

Oldest to play for Indians: PHIL NIEKRO, pitcher, 1987; 48 years old.

Tie game: August 26, 1986 vs. Toronto (6-6)...Called after 9.0 innings due to rain...Ernie Camacho blew a 6-3 lead in 9th inn.

Last time 3 straight extra inning games: June 17-20, 2009 (club record is four straight, May 1-5, 1910).

SPRING TRAINING INFORMATION

DEVELOPMENT COMPLEX

GOODYEAR BALLPARK

2601 South Wood Blvd. Goodyear, AZ 85338

1933 South Ballpark Way Goodyear, AZ 85338



CLUB CONTACTS

Team Operations Office	(623) 302-5678
Bart Swain, Director, Baseball Information	(216) 420-4386
Court Berry-Tripp, Director, Communications and Player Relations	(216) 420-4391
Austin Controulis, Manager, Communications	(216) 420-4436
Press Box	(623) 882-3148
Ticket Office Main	(623) 882-3130
Tickets(62	23) 882-3130 / (800) 745-3000

RECENT SPRING ATTENDANCE RECORDS

Year	Home Attendance	Total Attendance	Record
2008	87,301 (15)	218,224 (32)	15-14-3
2009	99,824 (18)	247,184 (35)	12-20-3
2010	61,240 (14)	187,978 (31)	19-9-3
2011	59,744 (16)	154,231 (31)	15-14-2
2012	74,836 (16)	187,186 (32)	7-22-3
2013	77,590 (17)	194,805 (35)	17-16-2
2014	67,445 (15)	191,928 (31)	20-9-2
2015	85,874 (16)	209,917 (33)	14-18-1
2016	87,079 (16)	235,207 (34)	18-12-4
2017	101, 517 (16) B	206,435 (36)	17-16-3
2018	97,010 (15)	267,427 (35) B	19-13-3
2019	88,812 (15)	231,278 (34)	17-14-3
2020	44,147 (8)	106,990 (19)	10-12 *

Note: 1995 was strike year. STI Replacement players, STZ Regular players; B - All-Time Spring High * includes 3-0 in Summer Camp; 7-12 in Cactus League play

2021 INDIANS SPRING EXHIBITION SCHEDULE

DAY	DATE	OPPONENT	SITE	R/TV/INTERNET	AZ TIME
Sunday	February 28	Cincinnati	Goodyear		1:05 pm
Monday	March 1	Kansas City	Goodyear		1:05 pm
Tuesday	March 2	@Seattle	Peoria		1:10 pm
Wednesday	March 3	Arizona	Goodyear		1:05 pm
Thursday	March 4	@Milwaukee	Maryvale		1:10 pm
Friday	March 5	@Chicago-NL	Sloan (Mesa)		1:05 pm
Saturday	March 6	Chicago-AL	Goodyear		1:05 pm
Sunday	March 7	@Oakland	Mesa		1:05 pm
Monday	March 8	Seattle	Goodyear		1:05 pm
Tuesday	March 9	@Texas	Surprise		1:05 pm
Wednesday	March 10	Los Angeles-AL	Goodyear		1:05 pm
Thursday	March 11	@San Diego	Peoria		1:10 pm
Friday	March 12	Los Angeles-NL	Goodyear		1:05 pm
Saturday	March 13	@San Francisco	Scottsdale		1:05 pm
Sunday	March 14	OFF			
Monday	March 15	Oakland	Goodyear		1:05 pm
Tuesday	March 16	@Los Angeles-AL	Tempe		1:10 pm
Wednesday	March 17	@Cincinnati	Goodyear		6:05 pm
Thursday	March 18	Chicago-NL	Goodyear		1:05 pm
Friday	March 19	@Colorado	Salt River		1:10 pm
Saturday	March 20	@Chicago-AL	Glendale		1:05 pm
Sunday	March 21	Texas	Goodyear		1:05 pm
Monday	March 22	Milwaukee	Goodyear		1:05 pm
Tuesday	March 23	San Francisco	Goodyear		1:05 pm
Wednesday	March 24	@Arizona	Salt River		6:10 pm
Thursday	March 25	OFF			
Friday	March 26	Colorado	Goodyear		1:05 pm
Saturday	March 27	@Los Angeles- NL	Glendale		12:05 pm
Sunday	March 28	San Diego	Goodyear		1:05 pm
Monday	March 29	@Kansas City	Surprise		12:05 pm
Tuesday	March 30	@Arizona	Chase Field		12:40 pm

All games 1:05PM Arizona (MST) time unless otherwise noted ALL CAPS indicate home games (ss)—split squad (WTAM) indicates games broadcast on NewsRadio WTAM 1100 AM, Cleveland Indians Radio Network and indians.com; (WMMS) indicates games broadcast on WMMS 100.7 FM, Cleveland Indians Radio Network and indians.com (99X) indicates games broadcast on 99.1 FM, Cleveland Indians Radio Network and indians.com.

Indians Spring Training Sites

Goodyear, AZ	2009-current	Lakeland, FL	1923-1927	Alexandria, LA	1910-1911
Winter Haven, FL	1993-2008	Dallas, TX	1921-1922	Macon, GA	1907-1909
Tucson, AZ	1947-1992	New Orleans,LA	1916-1920	New Orleans, LA	1905-1906
Clearwater, FL	1946	San Antonio, TX	1915	San Antonio, TX	1904
Lafayette, IN	1943-1945	Athens, GA	1914	New Orleans, LA	1902-1903
Ft. Myers, FL	1940-1942	Pensacola, FL	1913		
Louisiana	1928-1939	New Orleans, LA	1912		

INDIANS BROADCAST HISTORY

The early days of baseball play-by-play broadcasting in Cleveland were highlighted by change. Broadcasting legend Tom Manning, known for his field announcing at League Park, was heard over radio station WTAM from 1929-31 covering most home games. Ellis Vander Pyl started the 1932 season on WHK, but was quickly replaced by another broadcasting legend, former Tribe player Jack Graney. For the next decade, when Tribe baseball was on the air, Graney was at the mike. His noteworthy partners included Gil Gibbons, Pinky Hunter and Lou Henry. In 1945, no Cleveland baseball broadcasts were heard because of radio network committments. Permanent radio play-by-play of Indians games was established in 1946 when Bill Veeck purchased the team. Before the sale, no games were broadcast in 1946. Soon after the Veeck purchase, four stations carried the Tribe game of June 28, 1946 (Graney and Bob Neal on WGAR, Earl Harper on WJW, Don Campbell on WHK, and Manning on WTAM).

YEAR	RADIO	TV	YEAR	RADIO	TV
1947	WGAR Jack Graney Van Patrick		1964	WERE Jimmy Dudley Harry Jones	WJW Bob Neal Herb Score
1948	WJW Jack Graney Jimmy Dudley	WEWS Van Patrick	1965-1967	WERE Jimmy Dudley Bob Neal	WJW Harry Jones Herb Score
1949	WJW Jack Graney Jimmy Dudley	WEWS Bob Neal Tris Speaker	1968	WERE Bob Neal Herb Score	WJW Harry Jones Mel Allen
1950	WERE Jack Graney Jimmy Dudley	WXEL Jack Graney Jimmy Dudley	1969-1971	WERE Bob Neal Herb Score	WJW Harry Jones Dave Martin
1951	WERE Jack Graney Jimmy Dudley	WXEL Hal Newell	1972	WERE Bob Neal Herb Score	WJW Harry Jones Rocky Colavito
1952-1953	WERE Jack Graney Jimmy Dudley	WXEL Bob Neal Red Jones	1973-1974	WWWE Herb Score Joe Tait	WJW Harry Jones Mudcat Grant
1954-1955	WERE Jimmy Dudley Ed Edwards	WXEL Ken Coleman Jim Britt	1975-1976	WWWE Herb Score Joe Tait	WJW Rocky Colavito Bob Brown
1956	WERE Jimmy Dudley Tom Manning	WEWS Ken Coleman Jim Britt	1977	WWWE Herb Score Joe Tait	WJW Harry Jones Mudcat Grant
1957	WERE Jimmy Dudley Bob Neal	WEWS Ken Coleman Jim Britt	1978	WWWE Herb Score Joe Tait	WJW Jim Mueller Eddie Doucette
1958-1960	WERE Jimmy Dudley Bob Neal	WEWS Ken Coleman Bill McColgan	1979	WWWE Herb Score Joe Tait	WJW Joe Castiglione Fred McLeod
1961	WERE Jimmy Dudley Bob Neal	WJW Ken Coleman Harry Jones	1980-1981	WWWE Herb Score Nev Chandler	WUAB Joe Tait Bruce Drennan
1962-1963	WERE Jimmy Dudley Harry Jones	WJW Ken Coleman Bob Neal	_		

YEAR	RADIO	TV	YEAR	RADIO	TV
1982	WWWE Herb Score Nev Chandler	WUAB Joe Tait Bruce Drennan	1998-1999	WTAM Tom Hamilton Dave Nelson Mike Hegan	WUAB Jack Corrigan Mike Hegan
		Ten TV Joe Castiglione Bob Feller		·	Fox Sports Ohio Rick Manning John Sanders
1983	WWWE Herb Score Nev Chandler	WUAB Joe Tait Reggie Rucker	2000-2001	WTAM Tom Hamilton Mike Hegan Matt Underwood	WUAB Jack Corrigan Mike Hegan
		Sports Ex Bob Feller Jack Corrigan			Fox Sports Ohio Rick Manning John Sanders
1984	WWWE Herb Score Nev Chandler	Denny Schreiner WUAB Joe Tait Reggie Rucker	2002-2005	WTAM Tom Hamilton Matt Underwood Mike Hegan	Fox Sports Net Rick Manning John Sanders Mike Hegan
1985-1987	WWWE Herb Score Steve Lamar	WUAB Joe Tait Jack Corrigan	2006	WTAM Tom Hamilton Matt Underwood Mike Hegan	SportsTime Ohio Rick Manning John Sanders Mike Hegan
1988	WWWE Herb Score Paul Olden	WUAB Jack Corrigan Steve Lamar			WKYC Rick Manning Jim Donovan
1989	WWWE Herb Score	WUAB Jack Corrigan	2007-2008	WTAM Tom Hamilton Mike Hegan	SportsTime Ohio Matt Underwood Rick Manning
1990	Paul Olden WWWE Herb Score	Mike Hegan WUAB Jack Corrigan	-		WKYC Rick Manning Jim Donovan
	Tom Hamilton	Mike Hegan SportsChannel Rick Manning	2009	WTAM Tom Hamilton Mike Hegan	STO/WKYC Matt Underwood Rick Manning Al Pawlowski
		Dan Coughlin	2010-11	WTAM	STO/WKYC
1991-1997	WWWE Herb Score Tom Hamilton	WUAB Jack Corrigan Mike Hegan		Tom Hamilton Mike Hegan Jim Rosenhaus	Matt Underwood Rick Manning Al Pawlowski
	TOTH HAMILION	Mike Hegan SportsChannel Rick Manning John Sanders	2012-21	WTAM Tom Hamilton Jim Rosenhaus	STO/WKYC Matt Underwood Rick Manning

BROADCASTERS AND WRITERS HONORED BY THE NBHOF

The equivalent of Hall of Fame induction for broadcasters and sportswriters is the Ford C. Frick Award and the J. G. Taylor Spink Award, respectively. Three individuals have been honored for their coverage of the Indians. Tribe play-by-play voice Jimmy Dudley received the Frick award in 1997. Gordon Cobbledick (1977) and Hal Lebovitz (2000) have been honored with the Spink award.

THE FIRST TELECAST

The first local telecast of an Indians' game took place on May 15, 1948 as Cleveland met the White Sox in an afternoon game at Cleveland Municipal Stadium. The game was telecast on WEWS-TV, Cleveland's only TV station at the time. The announcer was Van Patrick.

ITEMS OF INTEREST

FIRST-YEAR PLAYER DRAFT

Major League clubs meet once a year for the purpose of drafting high school, college and junior college eligible players. High school players become eligible following completion of their senior year or after withdrawing from and remaining out of school for at least 365 days; college players become eligible following completion of their junior or senior years or if they are at least 21 years old (within 45 days of the completion of the draft) and between school years; and junior college players become eligible following their freshmen or sophomore years.

Selection of a player in the first-year player draft (Monday, June 3, 2019) entitles the club to the exclusive right of negotiation with that player through July 12 at 5PM ET, the signing deadline, for all draft picks other than college seniors (or other players who have utilized all of their NCAA eligibility) for whom the club has the exclusive right of negotiation for approximately one year.

If a first or second round draft pick (or a free agent compensation pick between the first and second rounds) does not sign by the July 12 signing deadline, the selecting club receives the subsequent pick in the following year's draft.

ROOKIE QUALIFICATIONS

A player shall be considered a rookie unless, during a previous season or seasons, he had a) exceeded 130 at-bats or 50 innings pitched in the Major Leagues; or 2) accumulated more than 45 days on the active roster of a Major League club or clubs during the period of a 25-player limit (excluding time in the military service and time on the disabled list).

SAVE RULE

Rule 10.19 – The official scorer shall credit a pitcher with a save when such pitcher meets all four of the following conditions 1) he is the finishing pitcher in a game won by his club; and 2) he is not the winning pitcher; and 3) he is credited with at least 1/3 of an inning pitched; and 4) he satisfies one of the following conditions: a) enters the game with a lead of no more than three runs and b) pitches for at least one inning, c) enters the game, regardless of the count, with the potential tying run either on base, or at bat, or on deck (that is, the potential tying run is either already on base or is one of the first two batsmen he faces); or d) pitches for at least three innings.

MAJOR LEAGUE SERVICE

- · Is credited for each day a player appears on an active roster or Major League disabled or suspended list.
- · In the case of a player called up from the Minor Leagues, is credited beginning with the date he physically reports.
- In the case of a Major League player who is traded and reports in the normal course, service is not interrupted.
- In the case of a Major League player sent down to the Minor Leagues, is credited through the date of the assignment.
- In the case of a player who is unconditionally released, is credited through the date waivers are requested.
- In the case of the player designated for release or assignment (MLR 2), is credited after the designation, through
 the date of the actual assignment or the request for unconditional release waivers.
- For a player who appears on his club's opening day roster, is credited as of the earliest scheduled opener, without regard to the actual opening date of his own club.
- Is credited at the rate of 172 days per "year," though the season is actually 183 days long
- Is not credited during any period or periods of optional assignment totaling 20 days or more during a single season.

MAJOR LEAGUE ROSTER LIMITS

The Major League active roster is limited to 26 players from opening day through August 31 except in the case of a doubleheader. Beginning in 2012, roster limits were expanded to 26 for any doubleheader except for a rescheduled doubleheader when it occurs on the day after the canceled game or a doubleheader in which one game is the continuation of a suspended game. The active roster limit is 40 players from September 1 through the end of season.

BATTING-PITCHING QUALIFICATIONS

To qualify for the American League batting championship, a player must have 502 or more plate appearances. (3.1 for each of the 162 scheduled games.) Pitchers must work 162 or more innings to qualify for the earned run average title.

DEFINITION OF A NIGHT GAME

Any game scheduled to start after 5:01PM will be considered a night game. Twi-night doubleheaders shall be included in doubleheader statistics and shall be considered two night games for single-admission doubleheaders starting after 4:00PM. When afternoon and night games are played on the same date with separate admissions, the games shall be day and night and count as single games.

CONSECUTIVE GAME HITTING STREAKS

A consecutive-game hitting streak shall not be terminated if all the player's plate appearances (one or more) result in a base on balls, hit batsman, defensive interference or a sacrifice bunt. The streak shall terminate if the player has a sacrifice fly and no hit.

HOW TO FIGURE

BATTING AVERAGE

Divide the total number of hits collected by a player by the total number of at-bats (i.e.Player A is 12for-40 or .300).

SLUGGING PERCENTAGE

Divide the number of total bases by the total number of at-bats (i.e. Player A's 12 hits include six singles (6), one double (2), two triples (6) and three home runs (12) for 26 total bases in 40 at bats and a .650 slugging percentage).

EARNED RUN AVERAGE

The total number of earned runs allowed by a pitcher is divided by the total number of innings pitched and then multiplied by nine for his per game average (i.e. Pitcher B has allowed 12 earned runs in 45 innings of work for a 2.40 ERA).

FIELDING AVERAGE

The sum of putouts and assists is divided by the sum of putouts, assists and errors (i.e. Player Chas made 16 putouts and 24 assists and two errors. That's 40 putouts and assists divided by 42 chances for a fielding average of .952).

WON-LOST PERCENTAGE

Divide the number of victories by the total number of games played (i.e. 22 wins and 18 losses produce a winning percentage of .550).

ON-BASE PERCENTAGE

The sum of hits plus total bases on balls plus hitby-pitches is divided by the sum of at-bats plus total bases on balls, hit-by-pitches and sacrifice flies (Does not include being awarded first base on interference or obstruction).

MAGIC NUMBER

Determine the number of games yet to be played, add one, then subtract the number of games ahead in the the loss column of the standings from the closest opponent.

OPS

OPS equals On-Base Percentage plus Slugging Percentage. OPS is a simple way to get an overall summary of a batter's production. It combines the two most important factors in offense-reaching base (OBP) and advancing runners (SLG), and as a result it tracks with very closely with runs scored, better than using just OBP or SLG by itself.

OTHER ALL-TIME TEAMS

Several all-time Indians teams have been chosen over the years. In 1951, an all-time team was chosen in conjunction with the 50th anniversary of the American League. The players chosen for that team were: Hal Trosky (1B), Nap Lajoie (2B), Joe Sewell (SS), Ken Keltner (3B), Tris Speaker (OF), Earl Averill (OF), Joe Jackson (OF), Steve O'Neill (C), Cy Young (P), and Mel Harder (P). These players also comprised the first 10 inductees to the Cleveland Indians Hall of Fame.

2021 MAJOR LEAGUE IMPORTANT DATES

FEBRUARY 17

First date players may be placed on the 60-Day Injured List\

MARCH 2

First date to renew Major League contracts

MARCH 11

Last date to renew Major League contracts

MARCH 16

Last date to assign an injured player to a Minor League club, if applicable

MARCH 17

By 4:00 PM ET, each Club must submit its proposed Alternate Training Site details to MLB

MARCH 22

Last date a XX(B) player signed to a Minor League contract qualifies for a Retention Bonus

By 4:00 PM ET, each Club must submit a list of no more than 75 total Tier 1 and Tier 2 individuals the Club wishes to designate in access Tiers 1 and 2 for the 2021 Championship Season.

MARCH 29

The earliest date that a Club may backdate a placement on the 10-day Injured List

APRIL 1

Official opening of 2021 Season - rosters reduced to 26 by 12:00 pm ET

Clubs will submit a list of up to 28 players that will be assigned to either the Class AAA affiliate or the Alternate Training Site by 12:00 pm ET

APRIL 8

First date 10-day Injured List players may be reinstated, if applicable

APRIL 11

First date optioned players may be recalled, if applicable

MAY 31

First date that players on the 60-day Injured List may be reinstated, if permissible

JULY 11 - 13

2021 MLB Draft, Atlanta, GA

JULY 30

Trade deadline - 4:00 p.m. ET

AUGUST 1

Signing deadline for Rule 4 drafted players – 5:00 pm ET

AUGUST 31

Post-season eligibility lists are established at 11:59 pm ET

SEPTEMBER 1

Active Major League player limit increased from 26 to 28

OCTOBER 3

Last day of the 2021 championship season

OCTOBER 4

All players on optional assignment must be recalled

All players on the 7-day and 10-day Injured Lists must be reinstated

BASED ON END OF WORLD SERIES

1st Day After Eligible XX(B) players become free agents

First date players may be traded between Major League Clubs

4th Day After Last date to request waivers on draft-excluded players until next spring

5th Day After Last date to reinstate players from the Major League and Minor League 60-day Injured Lists

Last date to outright potential Minor League free agent without Major League contract, if applicable

Last date for former Club to tender qualifying offer to $\mathsf{XX}(\mathsf{B})$ players

Domestic Minor League Player Limit Increases to 190 Players

15th Day After Last date for XX(B) players to accept qualifying offer from former Club

NOVEMBER 19

Reserve lists for all Major and Minor League levels filed by 6:00 pm ET

DECEMBER 1

Last date to request outright waivers to assign player prior to Rule 5 Draft, provided player does not need to be tendered

DECEMBER 2

Tender deadline

DECEMBER 8

Major League Rule 5 Draft - Winter Meetings, Orlando. FL



2021 SEASON SCHEDU

APRIL

SUN	MON	TUE	WED	THU	FRI	SAT
				1 1:10	2	3 1:10
				DET		DET
4 • 1:10	5 • • 4:10	6	7	8	9 97:10	10 -6:10
DET	KC		KC		DET	DET
11 1:10	12 08:10	13 .810	14 • 8:10	15 02:10	16 • 7:10	17 • 410
DET	CWS	CWS	CWS	CWS	CIN	CIN
18 • 1:10	19	20 6:10	21 6:10	22 6:10	23 7:10	24 6:10
CIN		CWS	CWS	NYY	NYY	NYY
25 1:10	26 6:10	27 6:10	28 1:10	29	30 • 8:10	
NVV	MIN	MIN	MIN	100	CWS	

JULY

SUN	MON	TUE	WED	THU	FRI	SAT
				7:10	2 7:10	3 47.15
				HOU	HOU	HOU
4 1:10	5 07:10	6 07:10	7 • 12:10	8 7:10	9 7:10	10 6:10
HOU	TB	TB	TB	KC	KC	KC
11 1:10	12	13	14	15	16 9:40	17 0407
KC		ALL-STA	R BREAK		DAK	DAK
18 •4:07	19 08:10	20 . 8:10	21 08:10	22 7:10	23 • 7:10	24 7:10
DAK	HOU	HOU	HOU	TB	TB	TB
25 1:10	26	27 7:10	28 110	29	30 • 8:10	31 •7:10
TB		STL	STL		CWS	CWS

MAY

SUN	MON	TUE	WED	THU	FRI	SAT
						1 • 0 4:05
						CWS
2 02:10	3 08:10	4 .8:10	5 08:10	6 02:10	7 7:10	8 • 6:10
CWS	KC	KC	KC	KC	CIN	CIN
		11 6:10				
CIN		CHC	CHC	SEA	SEA	SEA
16 •4:10	17 9.38	18 99.58	19 •8:07	20	21 7:10	22 4:10
		LAA				MIN
MIN 30	24 o 7:11	25 • 7:10	26 07:10	27 • t10	28 7:10	29 4:10
MIN 30	24 • 7:11 DET 31	25 • 7:10 DET	26 • 7:10 DET	DET	28 7:10 TDR	29 4:10 TOR

AUGUST

SUN	MON	TUE	WED	THU	FRI	SAT
1 • 2:10				5 • 7:07		1
CWS	TOR	TOR	TOR	TOR	DET	DET
8 • 1:10	9	10 7:10	11 7:10	12 • 1:10	13 • 7:10	14 • 6:10
DET		DAK	DAK	DAK	DET	DET
15 • 1:10	16 .810	17 08:10	18 •1:10	19	20 7:10	21 4:10
DET	MIN	MIN	MIN		LAA	LAA
22 • 7:10	23	24 7:10	25 -7:10	26 7:10	27 7:10	28 • 4:05
LAA		TEX	TEX	TEX	BOS	BOS
29 1:10	20	31 08:10				

.IIINF

20 •1:05 21 PIT Ch	• 205 22 • 205 IC CHC		-	25 • 8:10 MIN	T-10.00
13 1:10 14 SEA B/	AL BAL	BAL	BAL	PIT	PIT
	STL	STL		SEA	SEA
	CWS	CWS		BAL	BAL
SUN M		WED 1:10	THU	FRI 4 • 7:05	SAT

SEPTEMBER/OCTOBER

SUN	MON	TUE	WED 1 0 8:10	THU 2 •8:10	FRI 3 • 7:10	SAT 4 04:10
			KC	KC	BOS	BOS
		2			10 • 7:10 MIL	0.00
		14 •7:40			17 •7:05	
19 •1:05	20 6 10 KC				24 1.10 CWS	
26 138 CWS 3	27	28 •8:10 KC	29 • 810 KC	30 • 8:10 KC	1 • 8:05 TEX	2 •7:0 TEX





















PROGRESSIVE